


2023 MINNESOTA TWINS MEDIA GUIDE





MIKE RADCLIFF 1956-2023 He wasn't ever the loudest voice in the room, but he certainly was THE MOST

was THE MOST RESPECTED.

-Terry Ryan, former General Manager

He's the definition of how you can impact people, how you can impact who you work with... HE WAS

THE GOLD STANDARD

for literally everybody. -Sean Johnson, VP of Amateur Scouting

When people think about the Twins' scouting culture, most people will say a lot of kind things, to this day. We take no credit for it. IT'S WHAT MIKE STARTED [36] YEARS AGO.

-Sean Johnson, VP of Amateur Scouting You could ask Mike about just about any player in the country, and he'd tell you his life story, where he went to school, his strengths and weaknesses. It was amazing... NO ONE WAS EVER GOING TO OUTWORK HIM.

-Rob Antony, VP & Special Assistant to Baseball Operations

Mike had a knack of being able to decipher what a guy's going to do when he's 23, 24 and 25. He probably was THE

SMARTEST MAN IN THE

any occasion. And he knew what he was doing, and he had just one of those instincts that 'This guy's going to be something.' And he was correct on many fronts when we were picking our players.

-Terry Ryan, former General Manager

NOTABLE DRAFTEES UNDER RADCLIFF

A.J. Pierzynski ('94, 3rd Rd)
Corey Koskie ('94, 26th Rd)
Doug Mientkiewicz ('95, 5th Rd)
Jacque Jones ('96, 2nd Rd)
Michael Cuddyer ('97, 1st Rd)
J.C. Romero ('97, 21st Rd)
Justin Morneau ('99, 3rd Rd)
Jason Kubel ('00, 12th Rd)
Joe Mauer ('01, 1st Rd)

Denard Span ('02, 1st Rd) Jesse Crain ('02, 2nd Rd) Pat Neshek ('02, 6th Rd) Scott Baker ('03, 2nd Rd) Glen Perkins ('04, 1st Rd) Trevor Plouffe ('04, 1st Rd) Matt Garza ('05, 1st Rd) Ben Revere ('07, 1st Rd)

CAREER TIMELINE

1987

Hired as an area scout with the Twins

1988

Promoted to Midwest Supervisor

1994-2007

Served as Twins Scouting Director, managing 27 fulltime and 34 parttime scouts

2007-2023

Served as Vice President of Player Personnel

HONORS

2011

Named Scout of the Year in Midwest by his peers in the MLB

2014

Inducted into the Professional Scouts Hall of Fame

2016

Recipient of the George Genovese Lifetime Achievement Award in Scouting

2021

Inducted to Killebrew Root Beer Professional Scouts Hall of Fame

2021

Herb Carneal Lifetime Achievement Award



CLASS OF 2023





TABLE OF CONTENTS

| Accelerator by Techstars | 498 | Home Run Data, continued | Ta |
|---|---------|---|------------|
| All-Star Game | | Inside-the-Park | |
| Boxscores, '65, '85, '14 | 491-493 | Last By Twins Pitcher | 343 |
| Futures Game, Twins | 490 | Leadoff Homers, Twins Career | 288 |
| Home Run Derby, Twins | 490 | Longest, Twins | 243 |
| Players, Twins | 494 | Longest Estimated, Target Field | 59 |
| American League Leaders, Twins | 319 | Three, Game | |
| Anniversary Teams | | Two, Game | 289 |
| 25th Season | | Two, Inning | 289 |
| 40th Season | | IDEA Council | 18 |
| All-Metrodome Team | | Interleague History, Twins | 262 Tr |
| 50 Greatest Twins | 515 | Logos, Twins | 10 |
| Attendance Data | | Major League Baseball Directory | 246 Uı |
| Annual, Home/Road | 26/ | Media Policies | F01 |
| Consecutive Streaks | | Regular Season | |
| Crowds of 50,000-plus Hammond Stadium, All-Time | 268 | Metropolitan Stadium. | |
| Home Highs | | Minor Leagues | 511 Ye |
| Opponents' Highs in Minnesota | | Affiliate History | |
| Target Field Top Attendance Figures | 268 | Affiliates and Statistics | 10-421 |
| Misc. Attendance Facts & Figures | 267 | Awards, Twins, 20224 | |
| Awards | 207 | Bios, Minor League Coordinators4 | |
| Robert O. Fishel Award | 522 | Bios, Players4 | 29-468 |
| John Gordon Award | | Dominican Academy4 | 21-422 |
| Killebrew Community Service Award | | Organization Information | 406 |
| Twins Annual | 314-316 | Recap, 2022 | 407 |
| Twins Individual and Organization | 317-318 | Scouting & Minor League Directors | 426 |
| Twins Tradition | 17 | Schedules, 2023 | 423 |
| BBWAA, Twin Cities Chairpeople and Chapter | 522 | Stadiums and Attendance | 407 |
| Batting Data | | Trainers | 409 |
| Annual Team Figures | 264 | Opening Day | |
| Average, .300 | 278 | Information3 | 31, 336 |
| Career, Twins | | Lineups3 | 132-334 |
| Cycle Performances | 99 | Starters, Opening Day | 334 |
| 4+, 5+ & 6-Hit Games, Twins | | Starts, Opening Day | 334 |
| Hits, 200 in Season | 272 | Pitching Data | |
| Hitless Streaks | 283 | Annual Team Figures | 265 |
| Hitting Streaks | | Career, Twins | 285 |
| Pinch-Hitting All-Time, Twins | 242 | Low-Hit Games | |
| Pinch-Hitting Yearly Leaders, Twins | | Position Players | |
| Pitchers | 358 | Rookies, Top Ten | |
| Rookies, Top Ten | 2/9 | Scoreless Innings Streak, Twins Starters | 2/0 |
| Top Ten, Season & Career Twins Pinch-Hitters, 2022 | 2/4-2/0 | Shutout Information | 33-230 |
| | | 20-Game Winners, Twins | 70-276 |
| Yearly Leaders, Twins | 200 | 200 Innings Pitched, Twins | 205 |
| Communications, Twins | 523 | Yearly Leaders | |
| Operations/Clubhouse/Performance Staff | | Postseason | 233 |
| Coaches, 2023 Twins | 35_45 | Boxscores & Stats | 00-403 |
| Front Office Executives | | Clinching Dates | 201 |
| Baldelli, Rocco | | Records | 95-398 |
| Players, 2023 Twins | 53-226 | Leaders, Batting/Pitching | 399 |
| Pohlad, Jim | | Records | |
| Pohlad, Joe | | Date, Record By, 1961-22 Franchise, 1901-20223 | 282 |
| St. Peter, Dave | 21 | Franchise, 1901-2022 | 21-327 |
| Falvey, Derek | 28 | Home & Road, Annual | 283 |
| Levine, Thad | 28 | Monthly, All-Time2 | 81-282 |
| Broadcast | | Twins Individual, Game | 269 |
| Broadcasters, 2023 | 518-520 | Twins Individual, Season | |
| Radio Affiliates | 517 | Twins Team, Game2 | 1/0-2/1 |
| Radio Production Crew | | Twins Team, Season | |
| Spanish Language Radio Broadcast | 519 | Retired Numbers, Twins4 | 99-501 |
| Television Production Crew | 520 | Roster | 97-301 |
| Treasure Island Baseball Network | | All-Time, Twins | .97-301 |
| Teams, Year-by-Year | | Built, 2023 Roster | 20 521 |
| Community, Twins | 496-497 | 40-Man Spring, 2023 | |
| Draft Picks, Twins First Round | 427 | Invites, 2023 | |
| Draft, Twins 2022 | 428 | Rules | 170 |
| Fielding Data | 000 | Earned Runs | |
| Annual Team Figures | 266 | | |
| Triple Plays Front Office Directory | 91 | Rookie Qualifications | 100 170 |
| Hall of Fame | 13-1/ | Schedule Schedule | 1/6 |
| National Baseball Info | 528 520 | 2023 Regular SeasonInside Bac | k Cover |
| Twins | 502 510 | Target Field Workout | 521 |
| Home Run Data | 302-310 | Scouting Staff | 426 |
| By Position, 2022 | 235 | Senators/Twins Franchise History | 20-327 |
| Both Sides of Plate, Twins | 357 | Spring Training Information 5 | 24-527 |
| Centerfield Suite Homers | 372 | Lee County Sports Complex | 523 |
| Grand Slams, Twins | | Standings | |
| Grand Slam Records, Twins | 291 | Major League, 2022 | 241 |
| Home & Road, Annual | | | |
| In First Game | 42 | Yearly, Twins | 35-372 |
| Individual Breakdown, 2022 | | Target Field | - 1 |
| Inning, 3-or-more | | Accolades4 | 78-480 |
| | | | |

| larget Field, continued | |
|---------------------------------|---------|
| Concerts | |
| Information | 472-473 |
| Firsts | 474 |
| Non-Baseball Events | 476-477 |
| Records | 475 |
| Renovations | 483-486 |
| Seating Diagram | 488 |
| Statues | 481 |
| Target Field Station | |
| Frades, Twins 1961-2022 | |
| Last Trade With, Twins | 313 |
| Jniforms | |
| History of Uniforms | 8-11 |
| New Uniforms | |
| Sleeve Patches | |
| Uniform Numbers, All-Time Twins | 302-307 |
| /ear in Review. 2022 | |
| At a Glance, Twins | 243 |
| Extra-Inning Games | |
| Day-By-Day | |
| Designated Hitters, Twins | |
| Final Stats | |
| Highs & Lows | |
| Pacesetters, Twins | |
| Transactions, Twins | |
| Vs. Left-handers | |
| Vs. Right-handers | |
| | |
| ADEAS OF INTEDI | - (-) |

| 20 HR/20 SB, Twins |
|--|
| AL Central History |
| Arizona Fall League, Twins |
| Baseball America Top 10 Prospects, Twins70 |
| Biggest Innings, Twins |
| Birthdates, Twins95 |
| Calculating Baseball Statistics |
| Clinching Dates, Twins |
| Coaches, 1961-2336 |
| Come From Behind Wins, Twins |
| Entire Career With Twins |
| Instagram, Twins |
| Leaders by Games, Twins, All-Time230 |
| Longest Games By Inning, Twins |
| Longest Games By Time, Twins |
| Longest 9-inning Game, Twins |
| Losing Streaks, Twins |
| Magic Number |
| Managers, 1961-23, Twins34 |
| Milestone Wins, Twins |
| Minnesota Natives, Twins208 |
| Miscellaneous Baseball Terminology221 |
| MLB.com Top 30 Prospects, Twins |
| Oldest Twins |
| Opposition, Top Hitters/Pitchers261 |
| Pitching and Hitting Coaches, Twins |
| Pronunciation Guide, Twins51 |
| RBI, 100-Plus Seasons |
| Record by Decade, Franchise |
| Roberto Clemente Award23 |
| Runs, Most Scored in a Game, Twins |
| Spanish Terminology |
| Straight Steal of Home, Twins |
| Ten-or-More Years with Twins354 |
| Twins Leadership History |
| Twitter, Twins |
| Winning Streaks, Twins |
| Wins, Consecutive vs. Opponent |
| World Baseball Classic 2023, Twins145 |
| Youngest Twins in Debut43 |

| MEDIA GUIDE SECTIONS | | |
|-----------------------------|---------|--|
| Uniforms | 4-12 | |
| Front Office Directory/Bios | 13-30 | |
| Coaches and Staff | 31-52 | |
| Player Bios | 53-226 | |
| 2022 Year In Review | | |
| Opponents | 245-262 | |
| History and Records | 263-328 | |
| Year To Year | | |
| Twins In Postseason | 373-404 | |
| Minor Leagues and Scouting | 405-470 | |
| Target Field | | |
| All-Star Game | | |
| Miscellaneous | 495-532 | |

The 2023 Minnesota Twins Media Guide was researched, written and edited by Dustin Morse, Mitch Hestad, Matt Hodson, Elvis Martinez, Nina Zimmerman, Alyssa Gomez, Andrew Polk, Erik Bremer and Dukes Knutson and is based on information available through February 24, 2023. All statistics were provided by Major League Baseball and are onsidered unofficial. Artwork courtesy or Rachel Haselhorst to Michai Tweeten I.mages courtesy of Brace Hemon, Wayne Krydusha, Mike Janes, Getty Images, MIB Photos, Mortenson Construction and Populous. The information contained is copyrighted and prepared for the use of members of the media. Those wishing to use any of the enclosed material for commercial purposes should contact the Minnesotal Twins Communications department.



HOME UNIFORM





ROAD UNIFORM





HOME ALT UNIFORM



MINNESOTA

HOME/ROAD ALT UNIFORM





1961-71 Home



1961-71 Road



1972 Home



1972 Road



1973-86 Home



1973-86 Road



1987-2009 Home



1987-2009 Road



1997 Home Alternate



1997-2009 Road Alternate



1999-2009 Home Alternate



2009 Home Alternate



2006-10 Home Alternate



2010-13 Home Alternate



2010-14 Home



2010-18 Home Alternate



2010-22 Road



2011-22 Road Alternate



2015-22 Home * Kasota Gold outlines TC on hat



Home Alternate

* Kasota Gold outlines TC on hat



2019-22 Home Alternate * Kasota Gold outlines TC on hat



2020-22 Home Alternate



Present Home



Present Road



Present Home Alternate



Present Home Alternate



Present Road Alternate

HISTORY OF THE TWINS PRIMARY LOGO



1961-75



1976-86



1987-93



1994-2009 * Change of red in PMS tone



2010-22



PRESENT

SLEEVE PATCHES



Home 1961-86 Road 1961-71, 73-86



1969



Road 1972




1986



Home 1987-93



Road 1987-93



1991



1994



Home 1994-2001



Road 1994-2009

MINNESOTA



1997



2000



2000 Memorial (Calvin R. Griffith)



2001



Post-September 11, 2001



Home 2002-09



2004 Memorial (Eloise Pohlad)



2005



2006 Memorial



2007 Memorial (Herb Carneal)



August 1, 2008 (135W Collapse)



Home 2009 (Metrodome Final Season)



Alternate Home 2009-18



2009 Memorial (Carl Pohlad)



Home 2010-14 Alt Home 2010-13



Road 2010-22 Alt Road 2011-22



Home and Alternate 2010



Road and Alternate 2010

MLB 150



2011 Memorial (Harmon Killebrew)



2014





Sept. 9, 2016 Memorial (Jacob Wetterling)



2017



2019





2020

NOTE: Some patches worn temporarily/few games



2021 Memorial (Mike Bell)



July 16, 2022



Home and Road Present



Home Alternate Present



Home and Road Alternate Present



TWINS LIVE BEFORE AND AFTER EVERY GAME





MINNESOTA TWINS BASEBALL CLUB





1 Twins Way

Minneapolis, MN 55403 Telephone (612) 659-3400
Ticket Information: (612) 33-TWINS or 1-800-33-TWINS @Twins • facebook.com/twins • www.twinsbaseball.com



EXECUTIVE BOARD

BILL POHLAD JIM POHLAD

BOB POHLAD

JOE POHLAD

DAVE ST. PETER

ADMINISTRATION

| Control Owner | |
|--|------------------------------------|
| Executive Chair | Joe Pohlad |
| President & Chief Executive Officer | |
| President, Baseball Operations | Derek Falvey |
| Executive Vice President, Chief Administrative Officer/Chief Financial Officer | Kip Elliott |
| Executive Vice President, Chief Business Officer | Meka Morris |
| Senior Vice President, Chief Technology Officer | John Avenson |
| Senior Vice President, Consumer Revenue | Mike Clough |
| Senior Vice President, General Counsel | Mary Giesler |
| Senior Vice President, Operations | Matt Hoy |
| Senior Vice President, Chief Strategy Officer | Jason Lee |
| Senior Vice President, Human Resources | Leticia Silva |
| Senior Vice President, General Manager | Thad Levine |
| Senior Director, Ballpark Development and Planning | Dan Starkev |
| Deputy General Counsel | Mari Guttman |
| Senior Associate Counsel | Wyatt Littles |
| Senior Executive Assistant | Danielle Berg |
| Executive Assistants | Tina Flowers, Rachel Snyder |
| Special Assistants Bert Blyleven, Rod Carew, Kent Hrbek, | Tom Kelly, Jack Morris, Tony Oliva |

| Special Assistants | | Ilna Flowers, Rachel Snyder |
|---|---|--|
| Vice President, Assistant General Manager | Special Assistants | Bert Blyleven, Rod Carew, Kent Hrbek, Tom Kelly, Jack Morris, Tony Oliva |
| Vice President, Assistant General Manager. Vice President, Special Assistant to Baseball Operations. Rob Antony Vice President, Hitting Development & Acquisitions Nice President, Amateur Scouting Sean Johnson Vice President, Baseball Operations Strategy & Innovation Josh Kalk Special Assistants to Baseball Operations. Michael Cuddyer, LaTroy Hawkins, Torii Hunter Paul Molitor, Justin Morneau Special Assistant, Player Personnel Kevin Goldstein Pitching Development & Acquisitions Specialist Matt Daniels Senior Advisor, Scouting. Deron Johnson Senior Director, Team Travel Mike Herman Director, Baseball Research Dane Sorensen Director, Baseball Technology. Sean Harlin Director, Player Development. Drew MacPhail Director, Player Development Director, Player Education Amanda Daley Director, Minor League & High Performance Assistant Director, Baseball Operations Nick Beauchamp Assistant Director, Baseball Operations Nick Beauchamp Assistant Director, Baseball Player Procurement Tommy Bergjans, Frankie Padulo Assistant Director, Florida & Dominican Operations. Victor Gonzalez Assistant Director, Florida & Dominican Operations. Victor Gonzalez Assistant Director, Player Development Research Josh Ruffin Manager, Scouting Research Ezra Wise | В | ASEBALL OPERATIONS |
| Vice President, Special Assistant to Baseball Operations | Vice President, Assistant General Manager | Daniel Adler |
| Vice President, Hitting Development & Acquisitions | | |
| Vice President, Hitting Development & Acquisitions | Vice President, Special Assistant to Baseball (| Operations Rob Antony |
| Vice President, Baseball Operations Strategy & Innovation Special Assistants to Baseball Operations | | |
| Special Assistants to Baseball Operations | Vice President, Amateur Scouting | Sean Johnson |
| Special Assistant, Player Personnel Kevin Goldstein Pitching Development & Acquisitions Specialist Matt Daniels Senior Advisor, Scouting Deron Johnson Senior Director, Team Travel Mike Herman Director, Baseball Research Dane Sorensen Director, Baseball Technology Senior Director, Latin America Scouting & U.S. Integration Fred Guerrero Director, Player Development Director, Player Development Director, Professional Player Procurement Brad Steil Director, Player Education Amanda Daley Director, Minor League & High Performance Brian Maloney Assistant Director, Amateur Scouting Tim O'Neil Assistant Director, Baseball Operations Nick Beauchamp Assistant Director, Baseball Research Kevin Wright Assistant Director, Professional Player Procurement Tommy Bergjans, Frankie Padulo Assistant Director, Professional Player Procurement Tommy Bergjans, Frankie Padulo Assistant Director, Florida & Dominican Operations Victor Gonzalez Assistant Director, Florida & Dominican Operations Victor Gonzalez Assistant Director, Player Development Research Martijn Verhoeven Assistant Director, Player Development Research Josh Ruffin Manager, Scouting Research Ezra Wise | Vice President, Baseball Operations Strategy 8 | & Innovation |
| Special Assistant, Player Personnel Kevin Goldstein Pitching Development & Acquisitions Specialist | Special Assistants to Baseball Operations | Michael Cuddyer, LaTroy Hawkins, Torii Hunter |
| Pitching Development & Acquisitions Specialist | | Paul Molitor, Justin Morneau |
| Senior Advisor, Scouting | | |
| Senior Director, Team Travel | | |
| Director, Baseball Research | | |
| Director, Baseball Technology | | |
| Director, Latin America Scouting & U.S. Integration | · · · · · · · · · · · · · · · · · · · | |
| Director, Player Development | | |
| Director, Professional Player Procurement | , | |
| Director, Player Education | | |
| Director, Minor League & High Performance | | |
| Assistant Director, Amateur Scouting | | |
| Assistant Director, Baseball Operations | , 0 | , |
| Assistant Director, Baseball Research | | |
| Assistant Directors, Player Development | | |
| Assistant Director, Professional Player Procurement | | |
| Assistant Director, Florida & Dominican Operations | | |
| Assistant Director/Coach, Sports Science | | • |
| Assistant Director, Player Development Research | | |
| Manager, Scouting Research | | |
| | | |
| manager, minor league operations | 0 / 0 | |
| | manager, millor League Operations | Jason Daviia |

RACERALL OPERATIONS (CONTINUED)

| | ALL OPERATIONS (CONTINUED) |
|---|---|
| | |
| | Hailey Leviton |
| | Andreina Salas Guzmán |
| | David Jeffrey |
| | |
| Coordinator, Amateur Scouting | Annika Mau |
| Coordinators, Professional Player Procureme | ntZane MacPhee, Chris Mitchell |
| | Lisa Maria Tolentino |
| | Holden Bridge |
| Analysts, Baseball Research | Jake Bensky, Santiago Caride, Andrew Ettel, Grey Wilburn, Monica Williams |
| | |
| | |
| | James Barber, Colin Robertson |
| Analyst, Scouting Research | |
| Supervisor, Language & Culture Developmen | tLinda Merlo |
| | |
| | BALLPARK OPERATIONS |
| | |
| | |
| | Patrick Forsland |
| | Jeff Beahen |
| | |
| | |
| | Quinn Handahl |
| | Larry DiVito |
| | Bryan Johnson |
| Manager Event Security | Ryan HeitherRandy Hofstad |
| | |
| | |
| Manager Tours & Event Support | Ivan Cardona |
| Manager, Jours & Event Support | Michelle Bubon |
| | Reid Olson |
| | Lauren Harvey |
| | |
| | |
| | Brenda Wu |
| Associate Target Field Events | Passe, Kylie |
| | Ryan Rikkola |
| | Dan Deephouse, Aaron Goldenstein, Taylor McCabe |
| | Jason Bifulk |
| Flectrician/Maintenance Mechanic | |
| Maintenance Mechanic/Painter | |
| | BRAND PARTNERSHIPS |
| | Sean Moore |
| | |
| | |
| * | ĕ |
| | Will Clayton Philicia Douglas |
| | |
| Sonior Manager Padio Partnerships 9 Admir | |
| | |
| | Ann Miller, Trevor Wallace |
| Manager, Partnership Pagasah & Ctartaria | |
| Manager, Farthership Research & Strategy | |
| | |
| Account Specialists, Parthership Activation | Meghan McNaney, Justine Miller, Cole Vande Vegte |
| | BROADCAST |
| | Andrew Halverson |
| Radio Network Producer | Mark Genosky |

BROADCAST (CONTINUED)

| | ST (CONTINUED) |
|--|---|
| Radio Network Play-by-Play | Cory Provus |
| Radio Network Play-by-Play/Analyst | Dan Gladden |
| | Kris Atteberry |
| | Kyle Hammer |
| | Dick Bremer |
| lelevision Analysts | LaTroy Hawkins, Justin Morneau, Glen Perkins, Roy Smalley |
| | |
| Spanish Radio Analyst | Tony Oliva |
| Spanish Radio Engineer | Blake LaBarre |
| BUSINESS ST | RATEGY & ANALYTICS |
| Senior Director, Strategy & Insights | Brandon Johnson |
| | Chris Iles |
| | Lisa Moschkau |
| | Angela Hawkins, Jeffrey Yang |
| Senior Analyst, Strategy & Insights | Eric Gebeke |
| Senior Manager, CRM & Business Intelligence | Tomas Benzo |
| | Hannah Luehman |
| | UBHOUSE |
| Equipment Manager | Rod McCormick |
| Visiting Clubhouse Manager | Marcus McKenzie |
| Assistant Manager, Home Clubhouse | Tim Burke |
| Assistant, Home Clubhouse | Frank Hanzlik |
| Head Performance Chef | |
| Bullpen Catchers | Anderson De La Rosa, Connor Olson |
| COMMUNI | TY ENGAGEMENT |
| Vice President, Community Engagement | Nancy O'Brien |
| Senior Director, Community Engagement & Executive Director | ector, Minnesota Twins Community Fund Kristin Rortvedt |
| Director, Community Engagement/Events | Julie Vavruska |
| Manager, Youth Engagement | |
| | Blair Kelly |
| | Steven Alexander |
| Coordinators, Community Engagement | Mackenzie Bongard, Wesley Jones, Viridiana Arevalo Martinez |
| Coordinator, Youth Baseball & Softball | Kobi Allen |
| | R PROCUREMENT |
| Vice President, Finance | Andy Weinstein |
| Senior Director, Procurement | Bud Hanley |
| Director, Accounting | Lori Windschitl |
| Senior Manager, Accounting | Matt Fernholz |
| Senior Manager, Financial Planning & Analysis | Mike Kramer |
| Senior Manager, Procurement | Mike Sather |
| Senior Manager, Ticket Accounting | Jerry McLaughlin |
| | Lyndsey Taylor |
| Senior Coordinator, Accounts Payable | Amy Fong-Christianson |
| Coordinator, Procurement | |
| HUMAN | I RESOURCES |
| Senior Director, Compensation & Benefits | Lori Beasley |
| Director, Inclusion & People Development | Cecilia Lettner |
| Senior Human Resources Generalist | Holly Corbin |
| Senior Administrator, Payroll | Molly Partyka |
| Benefits Specialist | Kate Rollwagen |
| Human Resources Specialist/Recruiter | Emily van der Hagen |
| Human Resources Information Systems | Katy Maring |
| | Rafael Lewis |
| | |
| | COMMUNICATIONS |
| BRAND MARKETING | Heether Walet |

| MARKETING & COM | MUNICATIONS (CONTINUED) |
|--|--|
| Senior Manager, Authentics & Retail Marketing | Venika Streeter |
| Senior Manager, Owned Marketing & Social Content | Brea Prokop |
| Senior Manager, Project Lead | |
| | Heather Rajeski |
| | Mac Slavin |
| Manager, Paid Marketing & Content | Abby Martinson |
| | Kassie Dunnihoo |
| Coordinator, Brand Marketing | Sadie Keller |
| COMMUNICATIONS & CONTENT | |
| Vice President, Communications & Content | Dustin Morse |
| | Sam Henschen |
| Director, Business Communications | Matt Hodson |
| Director, Creative Productions & Content | Jake Schmidt |
| Senior Manager, Baseball Communications | Mitch Hestad |
| Senior Manager, Gameday Entertainment & Design | Jeremy Loosbrock |
| Manager, Scoreboard & Event Production | Jim Diehl |
| Manager, Content & Photography | Brace Hemmelgarn |
| Senior Motion Graphics Producer | |
| | Peter Nelson |
| | Rachel Haselhorst, Micah Tweeten |
| Coordinator, Communications | Nina Zimmerman |
| Coordinator, Creative Content | Dalton Browne |
| Coordinator, Motion Graphics | Robin Gerke |
| | Daniel Coomey |
| | Clyde Doepner |
| MEDICAL & P | ERFORMANCE STAFF |
| Director, Medical High Performance | Dr. Chris Camp |
| Medical Director, Emeritus | Dr. John Steubs |
| | Dr. Corey Wulf |
| | Amy Beacom, Rahul Kapur, David Olson |
| Major League Sports Psychologist | Dr. Justin Anderson, Carlos Coto |
| | Anabel Carter, Omar Figueroa, Dr. Jaimie Rubin |
| | Nick Paparesta |
| Assistant Major League Athletic Trainers | |
| Director, Strength and Conditioning | lan Kadish |
| Major League Physical Therapist | Adam Diamond |
| Coordinator, Minor League Athletic Iraining | Bryan Housand |
| Coordinator, Millior League Medical Administration | |
| Miner League Dhysical Therepiete | Nick Coberly, Christian Hintz, Danielle Honnette, Edwin Porras |
| Managa Therapiet | Kelli Bergheim |
| | Kara Lynch |
| | |
| | |
| | CHNOLOGY |
| | Jeremy Raadt |
| | |
| | Wade Navratil |
| Director, Information Security | |
| | Tony Persio |
| | Ryan Schmit Shelley Andrew |
| Saniar Data Engineer Rusiness Systems | |
| Senior Data Engineer, Baseball Systems | Josh Kragness |
| Senior Data Cuality Engineer Resental Systems | Brad Ankrom, Jared Parish, Hans Van Slooten |
| | Nick Winegar |
| Neveloner Rasehall Systems | Anthony Metcalfe |
| Developer Rusiness Systems | Aittiony wetcarre |
| | Bilal Ghandour |
| Toomiology Oyotomo nuministrator | |

TECHNOLOGY (CONTINUED)

| | Dat (CONTINUED) |
|--|---|
| | Alex Manton |
| | John Edman |
| | Michael Clark |
| Technology Operations Specialist | |
| | Heather Bjoin |
| Junior Data Engineer, Business Systems | Lin Pierce |
| TICKET | r operations |
| Vice President, Ticket Operations | Paul Froehle |
| Senior Director, Ticket Operations/Technology | Mike Stiles |
| Director, Florida Business Operations | Mark Weber |
| | Ashley Geldert |
| Manager, Ticket Operations/Solutions | |
| | |
| | Kelton Splett |
| Senior Coordinator, Ticket Operations | Nick Doncits |
| Coordinator, Call Center/Fan Services | Briar Reichenbach |
| ,, | ALES & SERVICE |
| | Eddie Eixenberger |
| Senior Director Suites & Premium Seating | P.J. Williams |
| Senior Director Ticket Service & Retention | Eric Hudson |
| Senior Director Ticket Strategy & New Business | |
| Director, Group Sales & Service | Phil McMullen |
| Director, Season Membership & Retention | Craig Gumz |
| Director, New Business Development | Bryan Van Den Bosch |
| Manager, Inside Sales | Jack Heruth |
| Manager, Premium & Club Seating | Alex Hover |
| Manager, Suites & Premium Seating | Emily Hagen |
| Manager, Suite & Premium Sales | Todd Krulewich |
| | Ben Gorman, Jeff Hackenmueller, Quinn Hammond, Luke Phifer |
| | Luis Breazeale, Peter Farley |
| Senior Premium Sales & Service Executive | Cory Johnson |
| Senior Season licket Sales & Service | Brian Bessler, Andrea McLaughlin |
| Business Development Executives | Tyrone Mattison, Dani Mestelle, Major Postma |
| Group licket Sales & Service Executives | Nate Anderson, Jake Langer, Ryan Thomson, Dominic Toeller |
| Canan Tighet Calan & Carries Executives | Gaby Kuehn, Shannon Stagliano Victoria Cole. Nick Sarnicki. Shea Swanson |
| | Stefan Driedger |
| | Joe Morin |
| | Jenna Bohanski, Nicole Hanson |
| | Jake Beeson, Sydney Blackburn, Anne Colwell, Carter Elliott |
| | Andrew Praml, Jackie Quach, Evan Wong |
| | Junion Francis Quadri, Evali Hong |

*THE TWINS TRADITION *

PASSION

We come from diverse backgrounds and are united by the common bond of baseball. We are committed to winning on the field, delighting our fans, and growing the game that we love.



HUSTLE

Every day, we bring it — effort, pure and simple — on and off the field. We never give up.

HFART

Our team is compassionate, loyal and authentic. We are devoted to giving back to Twins Territory and inspiring each member of our community.

FUN

From our clubhouse to our front office, we strive to deliver magic moments that bring unbridled joy to everyone throughout Twins Territory.

TWINS TRADITION AWARD

Given annually to a Twins employee who best exemplifies the four pillars of the Twins Tradition.

2012 - Jim Rantz, Senior Director of Minor League Operations

2013 - Lori Beasley, Director of Payroll

2014 - Patrick Forsland, Director of Guest Services

2015 — Mike Stiles, Director of Box Office 2016 — Beth Vail Palm, Manager of Marketing Communications

2016 – Beth Vall Palm, Manager of Marke 2017 – Larry DiVito, Head Groundskeeper

2018 - Bilal Ghandour, Technology Operations Specialist

2019 - Chelsey Falzone, Community Relations Coordinator

2020 - Sam Henschen, Director of Game Day Experience

2021 – Leticia Silva, Senior Vice President of Human Resources 2022 – Laura Day, Executive Vice President, Chief Business Officer

THE TWINS' COMMITMENT TO DIVERSITY & INCLUSION

Twins Diversity & Inclusion Statement: Cultivating diverse voices, perspectives and experiences to build a better us.

We commit to respect and celebrate our differences through the common connection of baseball. Our unique perspectives and experiences foster a welcoming, inclusive and collaborative environment that enhances the development of our employees and enriches our organization. We are accountable to create and maintain an environment where everyone feels valued, respected and empowered to freely express their authentic selves.



Twins IDEA (Inclusion, Diversity, Equity, Action) Council Mission Statement:

- Twins' IDEA Council strives to be a change leader in diversity, equity
 and inclusion by recognizing and empowering the strength of our unique
 perspectives and experiences. We will work to forge pathways and
 enact internal policy that changes the attitudes of conformity with the
 fundamental principles of humanity, respect, social justice, and equity.
- Foremost among these, we endeavor to cultivate the type of environment where people of all backgrounds can thrive. In pursuit of this goal, we will aim to engage in difficult conversation, aid in reshaping long-held beliefs, and harmonize these values and actions to provide opportunities in employment, development, and promotion.

GUIDING PRINCIPLES

- Unity
- Honesty
- Empathy
- Accountability
- Short Term vs. Long Term

IDEA COUNCIL MEMBERS

| Eric Hudson (Co-chair) | Senior Director, Ticket Service & Retention |
|----------------------------|---|
| Venika Streeter (Co-chair) | Senior Manager, Authentics Retail |
| Kobi Allen | Coordinator, Youth Baseball & Softball |
| John Avenson | Senior Vice President, Chief Technology Officer |
| Ivan Cardona | Manager, Tours & Event Support |
| Kevin Goldstein | Special Assistant, Player Personnel |
| | Deputy General Counsel |
| Lauren Harvey | Specialist, Target Field Events |
| | Senior Manager, Brand Partnerships |
| Josh Kalk | Vice President, Baseball Operations Strategy & Innovation |
| Jason Lee | Senior Vice President, Chief Strategy Officer |
| Tyrone Mattison | Business Development Executive |
| Linda Merlo | Supervisor, Language & Culture Development |
| | Professional Scout |



JIM POHLAD

2023 marks Jim Pohlad's 40th season with the Minnesota Twins, owned by the Pohlad family since 1984. As Control Owner, Jim serves as the club's primary liaison with Major League Baseball.

In addition to his position with the Twins, Jim oversees Pohlad Companies' Sports and Entertainment Group, Real Estate (United Properties) Group and the Pohlad Investment Management Group. He also serves on several committees for Major League Baseball.

Through his leadership role on the board of the Pohlad Family Foundation, Jim is engaged in programs that work to reduce disparities among families and youth experiencing homelessness in the Twin Cities. In 2020, the Pohlad Family announced a \$25 million commitment to racial justice efforts. Jim, along with his brothers, Bill and Bob, were

named People of the Year in 2022 by *Twin Cities Business* magazine.

Jim resides with his family in the city of Minneapolis.



TWINS LEADERSHIP HISTORY

OWNERSHIP

Carl R. Pohlad Family, 1984-present Calvin R. Griffith Family, 1961-84

PRESIDENTS/CEO'S

Dave St. Peter, 2002-present Jerry Bell, 1987-2002 Chris Clouser, 2000 Howard Fox, 1984-87 Calvin Griffith, 1961-84

CHIEF BASEBALL OFFICERS, PRESIDENTS OF BASEBALL OPS

Derek Falvey, 2016-present

GENERAL MANAGERS

Thad Levine, 2016-present Terry Ryan, 1994-2007, 2011-16 Bill Smith, 2007-11 Andy MacPhail, 1986-94 Howard Fox, 1985-86 Calvin Griffith, 1961-84



JOE POHLAD



Joe Pohlad was named Executive Chair in November 2022 and provides leadership to all facets of the Twins organization on behalf of the Pohlad family, which has proudly owned the Twins since 1984.

Joe began his career at the Pohlad Companies with the Twins in 2007. Upon graduating from Stonehill College in Easton, MA with a B.A. in communications, he has held various positions within the Twins organization, including in the areas of marketing, communications, baseball and operations. He was named to *Twin Cities Business'* list of "100 People to Know" in 2020.

In 2015, Joe became CEO of Go Media, home to radio station Go 96.3. Under Joe's leadership, Go Media diversified its format and reach in the Twin Cities region. He led

the transition of 96.3 from a classic rock and Twins Baseball format to modern alternative and, with the purchase of 95.3, launched a modern hip hop station in 2016.

Joe resides in Edina, MN, with his wife, Sara, and their sons Sam, Noah and Isaac.







DAVE ST. PETER



Dave St. Peter was named the fourth president in Minnesota Twins history on November 26, 2002. St. Peter also assumed the Chief Executive Officer title on December 21, 2016 and continues to oversee the team's day-to-day operations, strategic planning and interaction with Major League Baseball.

St. Peter played a central role in the approval, design, construction and opening of Target Field, which was named 2011 Sports Facility of the Year by the *Sports Business Journal* (SBJ). He also has played leadership roles in securing the 2022 Discover NHL Winter Classic® for Target Field, a New Year's Day extravaganza described in the Star Tribune as a "postcard for Minnesota"; construction of a new player-development Academy in the Dominican Republic; hosting the 2014 Major League Baseball All-Star Game, which earned finalist honors from SBJ for "Event of the Year"; expansion of the Lee County Sports

Complex in Fort Myers, FL – named Ballpark Digest's 2015 "Major Ballpark Renovation of the Year"; as well as forging the team's partnership with Hennepin County on the design and programming of Minnesota's award-winning intermodal – Target Field Station. In 2020, St. Peter led the Twins' effort to build a new, player development-focused

partnership with the St. Paul Saints.

In 2023, St. Peter begins his 34th year with the Twins. He joined the organization as an intern in 1990 and over his first decade with the franchise held a variety of positions including Pro Shop Manager, Communications Manager, Vice President of Corporate Communications and Senior Vice President of Business Affairs. As the club president, the Twins established a new single-season franchise attendance record in 2010 by attracting more than 3.2 million fans to Target Field, while the team was recognized by ESPN as having the best stadium experience in all of professional sports. St. Peter's leadership has been integral to the team's Diversity, Equity and Inclusion commitment; development of the "Magic Moments" customer service initiative: the "Go Twins, Go Green" environmental stewardship platform; expansion of the Treasure Island Baseball Network; aggressive community outreach; and expansive alumni involvement — including creation of the Twins Hall of Fame.

St. Peter has been part of a leadership team helping the franchise advance to postseason play nine times since 2002, including eight American League Central Division titles. During St. Peter's leadership tenure, the Twins have twice been named "Organization of the Year" by Baseball America (2002 and '04). In 2006, the entire Twins organization was recognized as the Star Tribune's "Sports Person of the Year", while in 2002, the franchise received the Atlanta Sports Council's Horizon Award as the "Professional Sports Organization of the Year." The Twins organization was a finalist for SPUS 2010. "Them of the Year" was a finalist for SPUS 2010.

SBJ's 2019 "Team of the Year" Award.

The "Twins Tradition" of Passion, Hustle, Heart and Fun has flourished under St. Peter's stewardship. Seven times, the Twins have been honored by the *Star Tribune* as one of the "Top 100" workplaces in Minnesota. In 2011, the Twins were celebrated by the Minneapolis Parks and Recreation Board with its "Living the Dream" Award. The Twins Community Fund, which celebrated its 30th year in 2021, was honored in 2000 with the Greater Minneapolis Chamber of Commerce's Quality of Life Award and in 2006 with a Project EverGreen Stewardship Award. In 2016, the Minneapolis Regional Chamber of Commerce presented the Twins with an "Honored Company" Award in recognition of outstanding community service. Since 2012, the Twins have been a Yellow Ribbon Company in recognition of the club's support for veterans as well as active-duty soldiers. In 2019, the U.S. Green Building Council selected the Twins as a recipient of the prestigious Greenbuild Leadership Award recognizing excellence in the creation of healthier, more sustainable buildings and communities.

Individually, St. Peter has been named to the SBJ's and Minneapolis-St. Paul Business Journal's "Forty under 40" lists. In 2018, he was recognized by the Positive Coaching Alliance as Minnesota's Triple-Impact Competitor Business Executive of the Year. In 2022, Northern Star Scouting recognized St. Peter with the Spurgeon Award in appreciation for service as a

role model for youth through career excellence and community service.

At the league level, St. Peter serves as a Trustee on the MLB-MLBPA Player Pension Committee. In the community, St. Peter co-chairs Minnesota Sports and Events. He also serves on the boards of the YMCA of the North, NuLoop Partners and the University of North Dakota Alumni Association & Foundation.

St. Peter was born in Bismarck, North Dakota, and graduated from the University of North Dakota in 1989. Dave has three grown sons — Jack, Eric and Ben — and makes his home in Chanhassen, MN.





KIP ELLIOTT

EXECUTIVE VICE PRESIDENT, CHIEF ADMINISTRATIVE OFFICER / CHIEF FINANCIAL OFFICE



Kip Elliott enters his 32nd year with the Twins in 2023 and was named to his current title on December 21, 2016. He was previously Executive Vice President, Business Administration and Chief Financial Officer since January 2012, after serving as Chief Financial Officer since January 1999.

Elliott joined the Twins in May 1992 as Accounting Manager and held the position of Controller from 1995-98. He was named Senior Vice President on August 28, 2006. He was employed by the public accounting firm of Coopers and Lybrand from 1989-92.

Elliott, who was named the 2010 "CFO of the Year" by the Minneapolis/St. Paul Business Journal, is responsible for overseeing the Twins' finance, procurement, technology, and

ballpark operations departments, including management of the organization's annual financial reporting and its financial relationship with Major League Baseball. As part of the senior management team, he also plays a key role in the structuring and implementation of the club's strategic plan, as well as the ongoing facility planning for Target Field, the Lee County Sports Complex and the player-development Academy in the Dominican Republic.

Elliott serves as a trustee on MLB's Non-Uniformed Personnel Pension Plan Committee and the Minor League Baseball Health & Welfare Plan, and is a member of MLB's Insurance Task Force. Additionally, he serves on the Meet Minneapolis Board of Directors, participates in the MLB — ACP Military Mentoring Program, is a member of the University of Northern lowa Accounting Advisory Council and serves on the Finance Committee of the Hudson Hockey Association.

Elliott, a certified public accountant, was raised in rural Fredericksburg, IA, and graduated summa cum laude from the University of Northern Iowa in 1989.



MEKA MORRIS EXECUTIVE VICE PRESIDENT, CHIEF BUSINESS OFFICER



Meka Morris, who joined the Twins as the club's first-ever Senior Vice President & Chief Revenue Officer in August 2021, was elevated to Executive Vice President, Chief Business Officer in November 2022. In her role, Morris leads the organization's collaborative efforts to drive continued business growth and development, with a specific focus on the exploration and optimization of potential new and evolving revenue streams.

Morris' key responsibilities are aimed at aligning and advancing the organization's revenue-generating platforms — inclusive of Twins Baseball and Target Field, but also expanding beyond the ballpark and traditional industry boundaries. She has direct oversight of, and provides strategic guidance for, the club's efforts and initiatives in business intelligence and analytics, innovation, brand partnerships, ticketing, suites and

premium inventory, marketing and communications, broadcast, game entertainment, and Target Field's non-baseball events. Prior to joining the Twins, Morris served as Chief Revenue Officer for Tappit, a global payment and data ecosystem for events, sports stadiums, and venues. She successfully led the company's business expansion into North America, landing deals with the Kansas City Chiefs, Jacksonville Jaguars, Cincinnati Reds and San Antonio Spurs, to name a few, while striking a strategic partnership with LEARFIELD. An established sports and entertainment executive, Morris also built an extensive track record of success working in sales and marketing-focused leadership roles for LEARFIELD, Legends Hospitality, Live Nation Entertainment, the Charlotte Hornets, the Oakland Raiders and the Cleveland Cavaliers.

A native of Boston, MA, Morris earned her B.S. in journalism and strategic communications from the University of Kansas, where she was a track and field athlete for the Jayhawks. Her late father, Boston Celtics legend Jo Jo White, had a stellar 12-year NBA career and was inducted into the Naismith Memorial Basketball Hall of Fame in 2015.

Meka, her husband, Shaun, and their dog, Tyson, reside in Minneapolis.



JOHN AVENSON SENIOR VICE PRESIDENT, CHIEF TECHNOLOGY OFFICER



John Avenson, who begins his 30th season with the Twins in 2023, was elevated to Senior Vice President, Chief Technology Officer in January 2021. Prior to being promoted to Vice President in December 2006, Avenson served as Director of Baseball IS/Network.

Avenson oversees and manages the purposes of technology for all disciplines of the organization. John and his team develop and deliver baseball, business and broadcast solutions that elevate the fan experience and team performance. His group designs, implements and operates innovative technology infrastructure at Target Field, the Lee County Sports Complex and the Twins' Dominican Republic Development Academy. He was named a Chief Information Officer of the Year by the Minneapolis/St. Paul Business Journal

Orbie Awards in 2013 and 2018. In 2021, John's collaboration with the Large Venue Tech Collective was recognized with a Minnesota Technology Association Tekne award in the Vibrant Tech Ecosystem/Partnership category. He currently serves as Board Chair on the Advisory Board of the TwinsCitiesClO Leadership Association.

A veteran of the Persian Gulf War, Avenson served with the United States Marine Corps, where he maintained aircraft information for RF-4B and F/A-18 squadrons.

A graduate of the University of Minnesota with a degree in Computer Science, Avenson and his family reside in Minnetonka. MN.



MIKE CLOUGH SENIOR VICE PRESIDENT, CONSUMER REVENUE



Mike Clough, who enters his 15th season with the Twins in 2023 and sixth as a member of the senior leadership team, leads the club's guest-facing business strategies as the organization's first-ever Senior Vice President, Consumer Revenue. He is responsible for the Twins' ticket sales and service efforts, which includes oversight of season, premium, group and single-game ticket holder relationships, along with the club's revenue strategies associated with the Target Field events business.

Clough originally joined the organization in 2009 and has served in the roles of Senior Director, Ticket Sales & Service from 2009 to 2013, Vice President, Ticket Sales & Service from 2014 to 2016, Senior Vice President, Ticket Sales & Service from 2016-19 and Senior Vice President, Ticket Sales & Brand Partnerships from 2019-21. At the league level, he

serves on both Major League Baseball's Ticketing and Diversity in Ticketing committees.

Prior to joining the Twins, Clough served in a leadership role with the NHL's Tampa Bay Lightning from 2003-09, and a five-year, sales-focused stint with the New York Islanders from 1998-2003. Clough is on the Board of Directors for the Positive Coaching Alliance of Minnesota and is also a 2015 Twin Cities Finest honoree as recognized by the Cystic Fibrosis Foundation.

A native of Long Island, NY, Clough graduated with a degree in sports management from Robert Morris University, where he was a leadership grant recipient and was also a member of the men's soccer team.

Mike and his family reside in Maple Grove, MN.

ROBERTO CLEMENTE AWARD

Since 1971, Major League Baseball has annually presented an award that recognizes a player who best exemplifies the game of baseball through sportsmanship, community involvement and positive contributions to his team.

In 1973, following the tragic death of Roberto Clemente, the award was named to honor the man whose spirit and goodwill will always be remembered. The 12-time All-Star and Hall of Famer was killed in a plane crash in 1972 delivering food and medical supplies to earthquake victims in Nicaragua. The award recognizes those individuals who truly understand the value of helping others.

A panel of baseball dignitaries, including Vera Clemente and the Commissioner, annually selects the winner from a list of 30 candidates, one from each Major League Baseball Club. The winner of the national Roberto Clemente Award is announced during a pre-game ceremony at the World Series. Past winners include Jim Thome, Rod Carew (Twins - 1977), Dave Winfield (Twins - 1994), Kirby Puckett (Twins - 1996), Tony Gwynn, Willie Mays, Brooks Robinson, Al Kaline, Willie Stargell, Lou Brock, Phil Niekro, Gary Carter, Ozzie Smith, Derek Jeter, Albert Pujols, Edgar Martínez, John Smoltz, Craig Biggio, Cal Ripken, Jr., David Ortiz, Clayton Kershaw, Yadier Molina and many more.

The 2022 Minnesota Twins Roberto Clemente Award nominee was Byron Buxton and the winner was Los Angeles Dodgers third baseman Justin Turner.



MARY GIESLER SENIOR VICE PRESIDENT, GENERAL COUNSEL



Mary Giesler joined the Twins organization as its first General Counsel on March 24, 2014. She was promoted to Senjar Vice President, General Counsel in December 2016. As the organization's chief legal officer, Giesler oversees a team that provides legal counsel and strategic oversight on all business-related matters, while serving as the club's liaison with Major League Baseball's legal department.

Since joining the Twins, Giesler has led the club's legal efforts for the public-private development of Target Field Station, a unique transit hub with public gathering spaces immediately adjacent to Target Field; the construction of a new player-development Academy in the Dominican Republic, which opened in January 2017; and significant affiliate transactions resulting from 2020's restructuring of the Major and Minor League Baseball player development model. In 2021, she was named Notable General Counsel by *Twin Cities Business*.

Prior to joining the Twins organization, Giesler was a long-time partner at the Minneapolis-based law firm of Kaplan, Strangis and Kaplan (KSK), where she served a variety of clients in the areas of public-private partnerships, corporate governance, mergers and acquisitions, and securities law matters. Through her work at KSK, Giesler played a key role in the negotiation and preparation of many agreements that were integral to the approval, design, construction and opening of Target Field. Prior to joining KSK, Giesler spent eight years at the Minneapolis firm of Lindquist & Vennum. In 2014, she was named an Attorney of the Year by Minnesota Lawyer.

Giesler received her law degree from William Mitchell College of Law and her B.A. from Gustavus Adolphus. She currently serves on the Board of Directors for the Minneapolis Regional Chamber.

A native of Aitkin, MN, she and her fiancé, Loren, make their home in St. Paul, MN.



MATT HOY SENIOR VICE PRESIDENT, OPERATIONS



Matt Hoy, who begins his 38th year with the Twins in 2023, was named Senior Vice President, Operations on January 18, 2012. His responsibilities include oversight of ballpark operations, guest and premium services, security, office services, grounds, maintenance, concessions and merchandise sales. Hoy is also the Twins' liaison to the Minnesota Ballpark Authority and Delaware North.

Hoy and his staff have played a key role in Target Field's continued standing as one of the premier sporting and entertainment venues in the Upper Midwest, successfuly executing operations for annual ballpark enhancements and jewel events such as Major League Baseball's Postseason (2010, '19 and '20) and All-Star Game (2014); multiple sporting

events including Minnesota prep tournaments, an international soccer match (2016), NCAA football games (2017 and '19) and the 2022 Discover NHL Winter Classic®; and 18 concerts and music festivals. Hoy joined the Twins in January 1986 as a member of the sales staff, and has held positions as Director of Novelty Operations and Director of Sales. He was the Director of Operations before his promotion to Vice President in April 1992. Away from the ballpark, Matt supports the JDRF Walk to Cure Diabetes.

How was born in St. Paul and attended Blake School in Hopkins, MN. Matt and his wife. Katie, reside in Mound, MN.



SENIOR VICE PRESIDENT. CHIEF STRATEGY OFFICER



Jason Lee joined the Twins as Vice President, Business Strategy and Analytics in December 2018, was elevated to Senior Vice President in February 2021 and became the organization's first-ever Chief Strategy Officer on January 6, 2022. In his role, Lee leads the development of strategic growth initiatives, advanced business analytics and consumer insights for the club. He was named to Twin Cities Business' list of "100 People" to Know" in 2020.

Lee is responsible for leading key areas of growth and innovation for the Twins organization, including digital ballpark initiatives and the club's strategic business plan. He also oversees business intelligence, predictive analytics, consumer lifecycle modeling and market research, while serving on the Twins' IDEA (Inclusion, Diversity, Equity, Action) Council.

Prior to joining the Twins, Lee served as Senior Business Development Manager at Amazon in New York, where he managed strategic growth partnerships and distribution for Amazon Prime Video. He also spent three years at Google, where he led data analytics and consumer insights in support of the company's advertising sales division. He has also held prior roles at Uber, Paperless Post and Cartesian.

Lee is a native of Lenexa, KS. He attended Brown University, receiving a bachelor's degree in international relations. He earned his MBA from Harvard Business School in 2016.

Jason and his wife, Nicole, reside in Maple Grove, MN.



LETICIA SILVA SENIOR VIGE PRESIDENT, HUMAN RESOURCES



Leticia Silva, who is beginning her 26th season with the Twins in 2023, was promoted to Senior Vice President, Human Resources in January 2021. She began her Twins career as an intern in 1998, joined the club's Finance/Human Resources department full-time during the 1998 season, and was elevated to Vice President in January 2020.

Silva, who was named to the *Sports Business Journal's* Game Changers: Women in Sports Business Class of 2022, oversees the club's Human Resources department, which includes talent acquisition, organizational and employee development, compensation, benefits, diversity and inclusion, HRIS, employee relations and administrative services. Also, she was the recipient of the Twins Tradition Award in 2021.

Silva received her Bachelor of Science degree from the University of Minnesota Carlson School of Management, where she was a four-year recipient of the university's Puckett Scholarship founded by Kirby and Tonya Puckett. Leticia currently holds certification as a Senior Certified Professional through the Society of Human Resources Management (SHRM-SCP) and a Senior Professional in Human Resources (SPHR) through the HR Certification Institute. Leticia resides in St. Paul, MN, with her husband, Joe, and their five children, Elina, Liliana, Joe Jr., Adriana and Marco.



EDDIE EIXENBERGER



VICE PRESIDENT, TICKET SALES AND SERVICE

Eddie Eixenberger, who enters his first season with the Twins in 2023 and ninth overall in the sports industry, leads the club's ticket sales and strategy efforts.

Prior to joining the Twins, Eixenberger served as the Vice President, Ticketing & Merchandising for the Fiesta Bowl. While there, he developed the bowl industry's first dynamic pricing model; strategically marrying the SeatGeek ticketing system with Event Dynamic pricing technology. This resulted in the bowl setting all-time ticketing revenue records for the 2022-23 bowl season. Other stops include ticket sales leadership roles at the Oakland Athletics from 2018-19 and the Sacramento River Cats from 2013-18.

A native of Chehalis, WA, Eixenberger graduated with a double major in human resources and business management from Boise State University.

Eddie and his vellow lab. Buster, reside in Minneapolis.



PAUL FROEHLE
VICE PRESIDENT, TICKET OPERATIONS



Paul Froehle, who is in his 38th season with the Twins, was promoted to Vice President, Ticket Operations on December 18, 2013. Froehle joined the Twins in November 1985 as Ticket Manager for the club. He was promoted to Director of Ticket Operations in 1999. Prior to being named to his current position, he served as Senior Director of Ticket Operations since 2010.

Froehle oversees all ticket-related events hosted at Target Field, and at Hammond Stadium during Spring Training. His responsibilities include distribution, processing, design layout and reporting of all tickets associated with Twins Baseball and Target Field.

He has been an active member of INTIX — International Ticketing Association, a nonprofit membership organization committed to leading the forum for the entertainment ticketing

industry. Froehle also serves on the Board of Directors for Ticketing Services Group (TSG) of the Upper Midwest, which promotes the common interests of ticket service professionals through the sharing of ideas, information, knowledge and experiences. Prior to joining the Twins, he was the Assistant Ticket Manager with the NHL's Minnesota North Stars. In 2003, Froehle was voted Ticketing Professional of the Year by the INTIX Association.

The Hibbing, MN, native graduated from Fridley High School, attended North Hennepin Community College and graduated from Metropolitan State (MN) University. Froehle resides in Minneapolis.



HEATHER HINKEL

VICE PRESIDENT, BRAND MARKETING



Heather Hinkel, who is in her fifth season with the Twins, joined the organization in 2019 to help shape its future marketing structure, strategy and vision. She was promoted to Vice President, Brand Marketing in February 2020.

In her current role, Hinkel leads the Brand Marketing department, which is part of the club's collaborative Marketing Communications team. Her key responsibilities include oversight of digital strategy, media, advertising, promotions, experiential, social, fan research and, ultimately, the continued evolution of the Twins brand. She also helped lead the club's 2022-23 brand refresh.

Hinkel brings an expertise in brand, business, engagement and experience strategy, along with consumer insights and research, honed through more than 15 years of marketing

experience at renowned agencies.

A native of Chicago, IL, Hinkel earned a degree in advertising and communications from the University of St. Thomas. Heather resides in Edina, MN, with her husband, Jared, and their children, Mason and Harper.



DAVE HORSMAN VIGE PRESIDENT, BALLPARK OPERATIONS



Dave Horsman, who is in his 29th season with the Twins, was promoted to Vice President, Ballpark Operations in January 2020. He joined the Twins in April 1995 as an office services assistant and has held positions at all levels of stadium operations, most recently as Senior Director of Ballpark Operations.

In his current role, Horsman is responsible for the execution of all Target Field events, including security, guest services, emergency operations and event services. He also oversees day-to-day activities at the ballpark, as well as budgeting and expense management for all facets of ballpark operations.

Horsman serves on the board of Roots for the Home Team, and also holds volunteer positions with Ronald McDonald House Charities, Upper Midwest and the Minneapolis

Downtown Improvement District.

Dave and his wife, Andrea, reside in Roseville, MN, along with their daughters, Sydney and Natalie.



SEAN MOORE VICE PRESIDENT, BRAND PARTNERSHIPS



Sean Moore joined the Twins in February 2022 as the club's first-ever Vice President, Brand Partnerships. In his role, Moore oversees the development and implementation of strategies, plans and programs to enhance the Twins' sponsorship sales, renewal and partner satisfaction efforts.

Prior to coming to Minnesota, Moore was the Vice President, Multimedia Rights at Playfly Sports, where he successfully expanded the company's Home Team Sports portfolio across Major League Baseball, the National Basketball Association and the National Hockey League. Sean also spent 12 years with the Chicago Bulls in their ticket sales and corporate partnerships teams, the latter of which he helped lead to notable deals with FanDuel, Nestlé, Clorox, Progressive and Diageo, among others.

Moore is a cum laude graduate of Western Illinois University with a degree in marketing, while he holds a magna cum laude master's in brand communication from the University of Illinois' Gies College of Business.

Sean, his wife, Morgan, and their three children - Rylan, and twins Rory and Remy - reside in Plymouth, MN.



DUSTIN MORSE VICE PRESIDENT, COMMUNICATIONS & CONTENT



Dustin Morse, who enters his 18th season with the Twins and his 22nd in Major League Baseball, was named Vice President, Communications & Content in November 2021. He joined the Twins' Media Relations department in 2006 and was promoted to Senior Director of Communications in 2015. In December 2020, Morse was given MLB's Robert 0. Fishel Award for Public Relations excellence, joining Twins Hall of Famer Tom Mee (1988) as Minnesota's two recipients.

In his current role, Morse leads the Communications & Content department, which is part of the club's collaborative Marketing Communications team. His key responsibilities include oversight of all baseball and business communications efforts, creative content, publications, media and player relations, club archives and the Target Field game day

entertainment experience. Morse also continues to provide leadership for the Twins Hall of Fame Committee.

Prior to joining the Twins, Morse enjoyed stints with the San Diego Padres (2004-05), Texas Rangers (2003), Chicago Cubs (2002) and the National Baseball Hall of Fame (2001). He served as the press liaison for Team Netherlands during the 2017 World Baseball Classic and will again in 2023.

Morse earned a degree in communications and legal studies from the University of Wisconsin-Madison. Dustin and his wife, Meghann, reside in Lakeville, MN, with their daughter, Madison, and son, Griffin.



NANCY O'BRIEN VICE PRESIDENT, COMMUNITY ENGAGEMENT



Nancy O'Brien, who is in her 23rd season with the Twins, was named Vice President, Community Engagement in February 2019. In her current role, O'Brien leads the team's extensive community outreach efforts, highlighted by the work of the Twins Community Fund and the club's Community Engagement department. The engagement team is responsible for delivering on the Twins' priority to create positive impact in our community, inspire change, create unforgettable experiences and provide opportunities that empower youth.

Prior to shifting to her current role, O'Brien served as the club's Vice President, Brand Marketing and Senior Director, Brand Marketing. She held a similar position with the Oakland Athletics as their Director of Advertising and Premium Seating, until she returned home to the Twin Cities and joined the Twins.

O'Brien received her bachelor's degree in economics from St. Olaf College and her MBA in marketing from the University of Minnesota Carlson School of Management.

Nancy, along with husband, John, and children, Danny, Shea and Joey, reside in Plymouth, MN.



ANDY WEINSTEIN VIGE PRESIDENT, FINANCE



Andy Weinstein, who begins his 22nd season with the Twins in 2023, was named Vice President, Finance in January 2020. Weinstein joined the Twins in 2001 as the Director of Financial Planning and Analysis, before serving as Director, Finance from 2007-2009, followed by Senior Director, Finance from 2009-2019. Prior to joining the Twins, Weinstein was employed by the public accounting firm Arthur Andersen, where he worked in the audit practice from 1998-2001 and obtained his Certified Public Accounting license.

Weinstein oversees the daily accounting and finance functions of the club, including financial reporting, budgeting and cash management. He played a key role in developing the financial model used for the financing of Target Field and maintains the club's relationship with financing partners.

Weinstein served on the Board of Directors for Reach for Resources, Inc., a local nonprofit that provides therapeutic services and training to individuals with cognitive disabilities, from 2005-2018, and served as the Board Treasurer for 10 years.

A 1997 graduate of the University of Wisconsin-Madison, he and his wife, Jodie, reside in Minnetonka, MN, with their twin sons, Ben and Jimmy.

BASEBALL EXECUTIVES



DEREK FALVEY



Derek Falvey was named President of Baseball Operations in November 2019 after serving under the title of Executive Vice President, Chief Baseball Officer since October 2016. Under Falvey's leadership, the Twins have reached the postseason three times in his seven seasons, winning the American League Wild Card in 2017 and the American League Central Division in both 2019 and 2020. In addition, the 2019 Twins posted a record of 101-61 for the second-most wins in Twins/Senators franchise history, trailing only the 1965 club that finished 102-60.

As the President of Baseball Operations, Falvey is responsible for establishing the vision and related strategies for the club's baseball operations. Specifically, he oversees all aspects of the department, including: the major league team, coaches and support staff;

contract negotiations; player development; scouting; research and development; medical; and communications. Falvey is the sixth head of the Twins' Baseball Operations department, joining Calvin Griffith (1961-84), Howard Fox (1985-86), Andy MacPhail (1986-94), Bill Smith (2007-11) and Terry Ryan (1994-2007, 2011-16). He was named to Twin Cities Business' list of "100 People to Know" in both 2017 and 2018.

Falvey's career in baseball started with Cleveland in November 2007 when he began an internship in Baseball Operations. In his first three years with the now-Guardians franchise, Derek assisted both the Amateur and International Scouting departments, before spending the 2011 season as Assistant Director of Baseball Operations. He was promoted to Director of Baseball Operations in December 2011, then elevated to Assistant General Manager in 2016.

During his time in Cleveland, Derek assisted President of Baseball Operations Chris Antonetti and General Manager Mike Chernoff in all areas of baseball operations, including financial, statistical, and contractual dealings, and also contributed to all aspects of professional and amateur player procurement and development. He also oversaw the advance scouting process and worked closely with Manager Terry Francona and the major league coaching staff to assist in the day-to-day management of major league operations.

Derek played baseball at Trinity College in Hartford, CT, where he earned a degree in economics in June 2005. After graduating, Falvey returned home to the Boston, MA area, where he worked until joining the Cleveland organization.

Derek resides in Edina, MN, with his wife, Meghan, their sons, Jack and Ryan, and daughter, Brynn.



THAD LEVINE SENIOR VICE PRESIDENT. GENERAL MANAGER



Thad Levine was hired by the Twins as Senior Vice President, General Manager in November 2016. Thad partners with President of Baseball Operations, Derek Falvey, to lead all facets of the Twins' baseball operations, including major league operations, scouting, player development and player procurement. He was named to Twin Cities Business' list of "100 People to Know" in 2018.

Levine spent 11 seasons as Assistant General Manager for the Texas Rangers, a position he held since October 2005. In that role, he assisted Rangers President of Baseball Operations/ General Manager Jon Daniels with all responsibilities of major league operations, including player acquisitions, roster composition, contract negotiations, and statistical and financial analyses; he also oversaw Texas' International Scouting department. Prior to his time with

the Rangers, Levine spent six seasons as Senior Director, Baseball Operations for the Colorado Rockies and, prior to that, was Colorado's Director of Baseball Administration (2002-04) and the team's Assistant Director of Baseball Administration (1999-2002).

Thad went to the Rockies from Los Angeles, where he worked one season for the Dodgers (business development) and earned an MBA from UCLA in 1999. He has marketing experience with Coca-Cola, the Rockport Company and Reebok, Ltd. Levine has served on the Board of Directors for several nonprofit entities.

Born in Alexandria, VA, Levine earned a bachelor's degree in 1994 from Haverford (PA) College, where he played baseball. Thad fulfilled some of his graduate work for his MBA from UCLA while abroad in Cape Town, South Africa.

Thad and his wife, Claudette, reside in Edina, MN, with their three children, Greta, Tess and Quinn.

BASEBALL EXECUTIVES



DANIEL ADLER VICE PRESIDENT, ASSISTANT GENERAL MANAGER



Daniel Adler, who was named as an Assistant General Manager in November 2019 and elevated to Vice President in November 2021, enters his seventh season with the Twins, after originally joining the club as Director of Baseball Operations in 2017. He was named to *Twin Cities Business'* list of "100 People to Know" in 2019.

In his current role, Adler is responsible for heading up the club's arbitration, international scouting and baseball research and development efforts, while he is involved in all facets of baseball operations, including roster construction, athletic performance, player acquisition and player development.

Adler began his career in baseball interning with the Labor Relations Department of Major League Baseball during the summers of 2009 and 2011. After his experiences with

MLB, Daniel worked for Boston Consulting Group, focusing on assessing the firm's internal analytic capabilities. In March 2012, he was hired by the Jacksonville Jaguars to launch and direct a newly created Football Research and Development department, one of the first of its kind in the NFL.

Adler, a native of Cleveland, OH, earned his Bachelor of Arts in economics, J.D. and MBA from Harvard University. Daniel and his wife, Michele, reside in Minneapolis with their sons, Miles and Remy.



JEREMY ZOLL VIGE PRESIDENT, ASSISTANT GENERAL MANAGER



Jeremy Zoll, who was promoted to Vice President in November 2021, begins his fourth season as an Assistant General Manager and sixth overall with the Twins, after previously serving as Director of Minor League Operations from 2018-19. In his role, Zoll partners with Dr. Chris Camp to oversee the organization's performance team and drives developmental initiatives in the minor leagues.

Zoll's professional experience began with a summer internship with the Cincinnati Reds in 2011, which was followed by a video internship in 2012 for Toronto's minor league affiliate in Vancouver. In 2013, he started working for the Los Angeles Angels of Anaheim, where he coordinated the organization's efforts in advance scouting.

After spending three years with the Angels, Zoll worked for the Los Angeles Dodgers, serving as their Assistant Director of Player Development for two seasons (2016-17). While with the Dodgers, he worked on a variety of organizational initiatives ranging from developmental player plans to experimental programs with the Research and Development department.

Zoll grew up in Ridgewood, NJ, and earned his Bachelor of Arts in East Asian Studies with a minor in Economics from Haverford College, while also catching and serving as a captain in his senior season for the Fords baseball team.



ROB ANTONY
VICE PRESIDENT, SPECIAL ASSISTANT TO BASEBALL OPERATIONS



Rob Antony begins his 36th season in the Twins organization, 28th in the club's baseball operations department and 11th as a Vice President following his promotion in December 2013. A lead talent evaluator across the international and amateur markets, as well as the minor and major leagues, Antony is responsible for evaluating the Twins' player development system and lending his counsel on player personnel moves throughout the organization. He also advises the club's arbitration group and assists in strategic planning for international scouting.

Antony served as Assistant General Manager from September 2007 through 2021, while assuming the role of interim General Manager from July 18-October 3, 2016. Prior to being elevated, Antony was Director of Baseball Operations for 12 seasons and was responsible

for various duties in the Minor League and Scouting departments, including the spring training operation and free agent draft preparations. He was also responsible for establishing and overseeing the budget for the Minor League, Major League and Scouting departments. He worked closely with the Scouting department and scouted players eligible for the free agent draft, as well as amateurs in Australia and Latin America.

Antony was hired as Assistant Director of Media Relations in 1988 after graduating from the University of Minnesota. In June 1991, he was promoted to Director of Media Relations and held that post until December 1995, when he was promoted to Director of Baseball Operations.

Rob and his wife, Lynn, have two grown children and reside in Plymouth, MN.

BASEBALL EXECUTIVES



ALEX HASSAN VICE PRESIDENT, HITTING DEVELOPMENT & ACQUISITIONS



Alex Hassan was promoted to his current role in November 2022 after previously serving as Director of Player Development for three seasons. He began his career with the Twins serving as the club's Assistant Director of Minor League Operations for the 2018 and 2019 seasons. This marks his sixth year working for the Twins.

Hassan helps lead in the oversight and operation of the Twins minor league system. He works with player development leaders, coordinators, and coaches regarding on-field strategy, skill development plans and general programming. Additionally, he supports all facets of offensive player acquisition. Prior to joining the Twins, he served as a Player Development Consultant for the Los Angeles Dodgers in 2017.

He was originally drafted by the Boston Red Sox in the 20th round of the 2009 First-Year Player Draft after a successful career as a two-way player at Duke University. He played eight years professionally with the Red Sox, Texas Rangers, Oakland Athletics, Toronto Blue Jays and Los Angeles Dodgers organizations. He made his major league debut with Boston on June 1, 2014.



SEAN JOHNSON VIGE PRESIDENT, AMATEUR SCOUTING



Sean Johnson, who begins his 22nd season with the Twins, was promoted to Vice President in January 2022 after serving as Director of Amateur Scouting since the 2017 campaign. In his role, Johnson establishes the Minnesota Twins Amateur Scouting philosophies. He is responsible for strategic preparation of the First-Year Player Draft and developing the club's amateur scouting staff. He also serves on the Board of Directors for the Twins Community Fund.

Johnson originally joined the Twins in 2002 as an area scout for Arizona, New Mexico, Utah, Wyoming and Colorado. He was promoted to West Coast Supervisor in 2007, overseeing that area's amateur scouts for the First-Year Player Draft.

Sean was a catcher at Wichita State University from 1996-98 and received his B.A. in exercise science and sport administration in 1999. Following his playing career, he stayed at his alma mater as Director of Baseball Operations from 2000-01.

Sean, his wife, Leala, and daughter, Sloane, currently live in Eagan, MN.



JOSH KALK VICE PRESIDENT. BASEBALL OPERATIONS STRATEGY & INNOVATION



Josh Kalk, who was promoted to Vice President in February 2021, begins his sixth season with the Twins after originally joining the club as Senior Analyst of Baseball Research and Development in December 2017. Kalk assists the major league staff and player development personnel with unique information, specializing in ball-tracking data, while leading the advance scouting team.

Prior to joining the Twins, Kalk spent nine seasons from 2009-17 in a similar capacity with the Tampa Bay Rays.

Kalk graduated with a Master of Science degree in physics from Michigan State University and earned a Bachelor of Science degree in physics and mathematics from

the University of Wisconsin-River Falls.

Josh and his wife, Julie, make their home in Golden Valley, MN.



MANAGER

B/T: R/R

BORN: 9/25/1981 in Woonsocket, RI

RESIDES: South Kingstown, RI SCHOOL: Bishop Hendricken HS

PERSONAL: Rocco Dan Baldelli...twitter: @roccodbaldelli...wife, Allie, married over the All-Star break in 2021...daughter, Louisa Sunny (9/6/21)...2008 winner of the Tony Conigliaro Award, given by the Boston Chapter of the BBWAA to the major league player who has overcome adversity through the attributes of spirit, determination and courage — trademarks of the former Red Sox star outfielder...2004 inductee into the Rhode Island Italian-American Hall of Fame...named All-State in baseball, track, basketball and volleyball at Bishop Hendricken High School in Warwick, Rl... is one of five Rhode Island natives to be selected in the first round of the regular phase of the June Draft, along with pitcher John LaRose (Boston, 1970), infielder Bill Almon (San Diego, 1974), pitcher Pat Combs (Philadelphia, 1988) and infielder Paul Konerko (Los Angeles-NL, 1994)...is a fan of the TV show Twin Peaks...favorite bands include Phish and Grateful Dead.

MANAGERIAL CAREER: 2023 marks Baldelli's fifth season as a major league manager...has a career managerial record of 288-258 (.527) in four seasons, all with the Twins...is one of eight managers in team history (since 1961) with 250 victories, while his .527 winning percentage is third best among those who have managed the club for at least three seasons (behind only Sam Mele - .548 and Bill Rigney - .531)...2022. Recorded 250th career managerial victory with a 6-0 win June 25 vs. Colorado...ejected for sixth time in career May 14 vs. Cleveland, arguing an

PROFESSIONAL COACHING/MANAGING TIMELINE

| | MINNESOTA MANAGER |
|---------------|--------------------------------------|
| | MAJOR LEAGUE FIELD COORDINATOR |
| 2015-17 | TAMPA BAY FIRST BASE COACH |
| 2011-14 Tampa | Bay Special Assistant, Baseball Ops. |

obstruction call that awarded Andrés Giménez second base after a hit off the wall and collision with first baseman Jose Miranda, while rounding first base...ejected for seventh career time June 7 vs. New York-AL, arguing a foul tip off the bat of Max Kepler that was called a strike after missing Kepler's bat...ejected for eighth time in career August 7 vs. Toronto, arguing a home plate collision violation call, when Gary Sánchez was called for obstructing the running lane of Whit Merrifield...ejected for ninth time in career August 23 at Houston after arguing whether or not he made an official mound visit to Aaron Sanchez during a benches-clearing incident; pitching coach Pete Maki soon after visited the mound and was then told as a result of the visit that Sanchez had to be removed from the game...2021: Entered 2021 season with a managerial record of 137-85 (.617); his winning percentage was best in baseball among managers with at least 200 games...ejected twice on season (4th and 5th of career): May 19 vs. Chicago-AL, following ejection of Tyler Duffey (throwing behind Yermín Mercedes) and September 13 vs. New York-AL (balls and strikes)... left team for series in Cleveland from September 6-9 to attend the birth of his daughter, Louisa, on September 6 in Minneapolis...recorded 200th career win September 11 vs. Kansas City at Target Field, becoming the ninth manager to reach 200 with the Twins...2020; Ejected for third time in managerial career September 15 at Chicago-AL by umpire Will Little, arguing balls and strikes from the dugout...led club to second-straight AL Central title, joining Ron Gardenhire (2002-03) as the only managers in club history to lead their clubs to consecutive division titles in first two seasons...2019: Earned first career managerial win on Opening Day March 28 vs. Cleveland in a Twins 2-0 victory...led the Twins to the second-highest win total in franchise history before the All-Star Break (56), three wins shy of the 1969 Twins (59), suffered first career ejection April 15 vs. Toronto by umpire Mike Estabrook for arguing balls and strikes...second career ejection July 23 vs. New York-AL by umpire Ramon De Jesus, also for arguing balls and strikes...earned 92nd win September 16 vs. Chicago-AL, joining Alex Cora (103) and Aaron Boone (92) as the only active managers at the time to reach 92 wins in first 150 games managed...earned 100th managerial win September 27 at Kansas City in a seven-inning, rain-shortened 6-2 victory, becoming the winningest first-year manager in Twins/Senators franchise history...was also the seventh

first-year manager in baseball history to reach 100 wins...finished fifth among that group with 101 wins in his first season...guided the Twins to a 101-61 record, the second-most wins in Minnesota history, behind only the 1965 American League Champions (102-60)...Twins won the American League Central Division title, he joined Billy Martin (1969), Bill Rigney (1970) and Ron Gardenhire

| AL MANAGERIAL WINS LE | ADERS |
|------------------------|-------|
| SINCE 2019 | |
| 1. Aaron Boone, NYY | 327 |
| 2. Kevin Cash, TB | 322 |
| 3. Terry Francona, CLE | 300 |
| 4. Rocco Baldelli, MIN | 288 |

(2002) in becoming the fourth Minnesota skipper to lead the team to the Postseason in his first year at the helm...named AL Manger of the Year by the BBWAA, second time in AL (Texas') Jeff Banister in 2015) and eighth time overall that the award went to a manager in his first full season...was the fourth time in club history for a manager to win the award, joining Paul Molitor (2017), Ron Gardenhire (2010)

and Tom Kelly (1991); Baldelli, Molitor and Gardenhire marked the first time in baseball history for three managers from one club to win the award in the same decade...finished the ballot with 106 voting points (13 first-place votes, 13 second-place votes and two third-place votes)...named "Coach of the Year" at the 2019 Minnesota Sports Awards, an event that recognizes outstanding achievements of high school, collegiate and professional athletes in Minnesota.

POSTSEASON MANAGERIAL CAREER: Won American League Central in 2019 and faced New York in a best-of-five ALDS...swept in three games, losing the first two at Yankee Stadium by scores of 10-4 and 8-2, then lost Game 3 at Target Field 5-1...won AL Central again in 2020 and was swept in a best-of-three AL Wild Card Series at Target Field by Houston, losing by scores of 4-1 and 3-1.

I.M.D.BALDELLI

Rocco grew up in Woonsocket, Rhode Island until he was about 12 years old, when his family moved to Cumberland (RI). Cumberland is the same hometown as filmmakers, the Far-relly brothers (Peter and Bobby), who created Dumb and Dumber, Kingpin, There's Something About Mary, Me, Myself & Irene, and many others.

The brothers, who are known for having celebrity athlete cameos — typically with New England area ties — in their movies (Cam Neely, Johnny Damon, Rogers Clemens, Tom Brady, etc.), told Rocco that he would somehow feature in their 2005 film Fever Pitch.

In the movie, when Jimmy Fallon and Drew Barrymore's characters attend their first Boston Red Sox game, in the background, the PA announcer says, "Now batting, number five, Rocco Baldelli." In the scene, the Red Sox are playing on Opening Day against the Texas Rangers — a team that Rocco never played for in his career; in fact, he was playing for the Tampa Bay Devil Rays at that time.

COACHING CAREER HIGHLIGHTS: 2018 marked Baldelli's fourth season as a major league coach and first as Tampa Bay's Major League Field Coordinator, a newly-created position that was finalized November 17, 2017...in that role, he assisted Manager Kevin Cash and Bench Coach Charlie Montoyo during the game, worked with outfielders and focused on continued development of major league players...he spent the previous three seasons as Tampa Bay's first base coach from 2015-17, and at 33 years old when named to the post on December 19, 2014, he still remains the youngest coach in Rays history, supplanting Billy Hatcher, who was 37 as the first base coach for the inaugural Devil Rays in 1998...prior to joining the coaching staff, he spent four seasons (2011-14) in the Rays organization as a special assistant in baseball operations, a position he accepted in January of 2011 upon retiring from an 11-year career as an outfielder.

| TWINS ALL-TIME LEAD | ERS |
|---------------------------------|--------|
| MANAGER WINS | |
| 1. Tom Kelly, 1986-2001 | . 1140 |
| 2. Ron Gardenhire, 2002-14 | . 1068 |
| 3. Sam Mele, 1961-67 | 522 |
| 4. Gene Mauch, 1976-80 | 378 |
| 5. Paul Molitor, 2015-18 | 305 |
| 6. Rocco Baldelli, 2019-present | 288 |

PLAYING CAREER: Played seven seasons in the major leagues, six with Tampa Bay (2003-04, 2006-08 & 2010) and one in Boston (2009)...selected by Tampa Bay in the first round (6th overall) of the 2000 First-Year Player Draft.

- Finished third in the 2003 AL Rookie of the Year balloting behind Kansas City's Angel Berroa and New York-AL's Hideki Matsui...received five first-place votes...led AL rookies in batting average (.289), runs (89) and triples (8).
- # His 27 stolen bases and 184 hits were each one shy of Ted Williams' rookie season...his .289 average remains the club record for a rookie.
- Recorded 39 hits in his first month in the major leagues (April 2003), still a club record for any player in April...was one of 10 rookies since 1931 to lead the AL in outfield assists (15); was the last to do it until Texas' Adolis García (16, T-1st in MLB) did so in 2021.
- ₱ In his first two seasons, hit .285 (329-for-1155) with 27 home runs and 44 stolen bases.
- Missed the entire 2005 season due to knee and elbow surgeries, and was limited by injuries for the rest of career...was ultimately forced to retire at the age of 29 in 2010.
- Played final game in Game 1 of the 2010 ALDS vs. Texas.
- Drove in the go-ahead run in the Rays 3-1 win in Game 7 of the 2008 ALCS vs. Boston, a fifth inning single off Jon Lester.
- Is one of seven players in Rays history to hit a home run in the World Series, coming in Game 5 at Philadelphia in 2008 off Ryan Madson.
- # His only year outside the Rays organization was 2009, when he signed as a free agent with the Red Sox.

| | | В | ALDELLI'S RECORD AS MANAGE | :R | | |
|-------|---------------|-----------------|----------------------------|-----|------|------|
| YEAR | CLUB | LEAGUE | POSITION | WON | LOST | PCT. |
| 2019 | Minnesota | American League | First in AL Central | 101 | 61 | .623 |
| 2020 | Minnesota | American League | First in AL Central | 36 | 24 | .600 |
| 2021 | Minnesota | American League | Fifth in AL Central | 73 | 89 | .451 |
| 2022 | Minnesota | American League | Third in AL Central | 78 | 84 | .481 |
| Major | League Totals | | | 288 | 258 | .527 |

| | | | | В | ALD | ELL | .I'S | PLA | YIN | IG R | ECC | ORD | 1 | | | | | | |
|-------|---------------|------|-----|------|-----|-----|------|-----|-----|------|-----|-----|-----|-----|-----|----|-----|------|------|
| YEAR | CLUB | AVG | G | AB | R | Н | 2B | 3B | HR | RBI | SH | SF | HBP | BB | SO | SB | CS | OBP | OPS |
| 2000 | Princeton | .216 | 60 | 232 | 33 | 50 | 9 | 2 | 3 | 25 | 2 | 0 | 5 | 12 | 56 | 11 | 3 | .269 | .579 |
| 2001 | Charleston | .249 | 113 | 406 | 58 | 101 | 23 | 6 | 8 | 55 | 5 | 6 | 11 | 23 | 89 | 25 | 9 | .303 | .697 |
| 2002 | Durham | .292 | 23 | 96 | 13 | 28 | 6 | 1 | 3 | 7 | 2 | 0 | 0 | 0 | 23 | 2 | 5 | .292 | .761 |
| | Orlando | .371 | 17 | 70 | 10 | 26 | 3 | 1 | 2 | 13 | 0 | 3 | 2 | 5 | 11 | 3 | 2 | .413 | .941 |
| | Bakersfield | .333 | 77 | 312 | 63 | 104 | 19 | 1 | 14 | 51 | 4 | 1 | 7 | 18 | 63 | 21 | 6 | .382 | .917 |
| 2003 | TAMPA BAY | .289 | 156 | 637 | 89 | 184 | 32 | 8 | 11 | 78 | 3 | 6 | 8 | 30 | 128 | 27 | 10 | .326 | .742 |
| 2004 | TAMPA BAY | .280 | 136 | 518 | 79 | 145 | 27 | 3 | 16 | 74 | 3 | 6 | 8 | 30 | 88 | 17 | 4 | .326 | .762 |
| 2006 | Durham | .404 | 12 | 47 | 7 | 19 | 5 | 0 | 0 | 4 | 0 | 0 | 0 | 4 | 10 | 0 | 1 | .451 | .962 |
| | TAMPA BAY | .302 | 92 | 364 | 59 | 110 | 24 | 6 | 16 | 57 | 0 | 2 | 7 | 14 | 70 | 10 | 1 | .339 | .871 |
| 2007 | Durham | .125 | 2 | 8 | 2 | 1 | 0 | 0 | 1 | 1 | 0 | 0 | 0 | 1 | 2 | 0 | 0 | .222 | .722 |
| | Vero Beach | .000 | 2 | 5 | 1 | 0 | 0 | 0 | 0 | 0 | 0 | 0 | 0 | 1 | 1 | 0 | 0 | .167 | .167 |
| | TAMPA BAY | .204 | 35 | 137 | 16 | 28 | 6 | 0 | 5 | 12 | 1 | 0 | 3 | 9 | 35 | 4 | - 1 | .268 | .626 |
| 2008 | Montgomery | .297 | 13 | 37 | 6 | 11 | 1 | 0 | 3 | 8 | 0 | 0 | 1 | 6 | 7 | 0 | 1 | .409 | .977 |
| | Vero Beach | .216 | 11 | 37 | 3 | 8 | 1 | 0 | 2 | 8 | 0 | 0 | 1 | 4 | 10 | 2 | 0 | .310 | .715 |
| | TAMPA BAY | .263 | 28 | 80 | 12 | 21 | 5 | 0 | 4 | 13 | 0 | 0 | 3 | 7 | 25 | 0 | 0 | .344 | .819 |
| 2009 | Pawtucket | .077 | 4 | 13 | 1 | 1 | 0 | 0 | 0 | 1 | 0 | 1 | 1 | 0 | 5 | 0 | 0 | .133 | .210 |
| | BOSTON | .253 | 62 | 150 | 23 | 38 | 4 | 1 | 7 | 23 | 0 | 1 | 2 | -11 | 37 | 1 | 0 | .311 | .744 |
| 2010 | Durham | .273 | 11 | 44 | 7 | 12 | 3 | 0 | 2 | 8 | 0 | 2 | 1 | 1 | 11 | 0 | 0 | .292 | .769 |
| | Charlotte | .283 | 12 | 46 | 6 | 13 | 4 | 0 | 0 | 6 | 0 | 0 | 0 | 1 | 11 | 0 | 0 | .298 | .667 |
| | TAMPA BAY | .208 | 10 | 24 | 3 | 5 | 1 | 0 | 1 | 5 | 0 | 0 | 0 | 1 | 5 | 1 | 0 | .240 | .615 |
| Minor | League Totals | .276 | 357 | 1353 | 210 | 374 | 74 | 11 | 38 | 187 | 13 | 13 | 29 | 76 | 299 | 64 | 27 | .326 | .757 |
| Major | League Totals | .278 | 519 | 1910 | 281 | 531 | 99 | 18 | 60 | 262 | 7 | 15 | 31 | 102 | 388 | 60 | 16 | .323 | .766 |

| | | BA | LDE | LLI | 'S I | IVIC | SIO | N S | ERI | ES I | REC | ORD |) | | | | | |
|------------------------|------|----|-----|-----|------|------|-----|-----|-----|------|-----|-----|----|----|----|----|------|------|
| YEAR OPPONENT | AVG | G | AB | R | Н | 2B | 3B | HR | RBI | SH | SF | HBP | BB | SO | SB | CS | OBP | OPS |
| 2008 Chicago-AL | .200 | 8 | 20 | 4 | 4 | 0 | 0 | 2 | 6 | 0 | 0 | 0 | 3 | 5 | 0 | 0 | .304 | .804 |
| 2010 Texas | .000 | 1 | 3 | 0 | 0 | 0 | 0 | 0 | 0 | 0 | 0 | 0 | 0 | 2 | 0 | 0 | .000 | .000 |
| Division Series Record | .091 | 9 | 23 | 4 | 4 | 0 | 0 | 2 | 6 | 0 | 0 | 0 | 3 | 7 | 0 | 0 | .167 | .258 |

| | | BALDE | LLI | 'S LI | EAG | UE | CH | AMF | 2101 | NSH | IP S | ER | IES | REC | ORI | D | | | |
|------|----------|-------|-----|-------|-----|----|----|-----|------|-----|------|----|-----|-----|-----|----|----|-----|-------|
| YEAR | OPPONENT | AVG | G | AB | R | Н | 2B | 3B | HR | RBI | SH | SF | HBP | BB | SO | SB | CS | OBP | OPS |
| 2008 | Boston | 333 | 2 | 6 | 1 | 2 | 0 | 0 | - 1 | 4 | 0 | 0 | 0 | 1 | 3 | 0 | 0 | 429 | 1 262 |

| | | | В | ALD | ELL | ľS | WO | RLD | SE | RIE | S R | ECC | RD | | | | | | |
|------|--------------|------|---|-----|-----|----|----|-----|----|-----|-----|-----|-----|----|----|----|----|------|------|
| YEAR | OPPONENT | AVG | G | AB | R | Н | 2B | 3B | HR | RBI | SH | SF | HBP | BB | SO | SB | CS | OBP | OPS |
| 2008 | Philadelphia | .167 | 3 | 6 | 1 | 1 | 0 | 0 | 1 | 1 | 0 | 0 | 0 | 1 | 2 | 0 | 0 | .286 | .952 |

| MANAGERS | SEASONS | FINISHES | WON | LOST | PCT. |
|-------------------|---------|--|------|-----------|------|
| Cookie Lavagetto* | 1961 | 9th | 25 | 41 | 379 |
| Sam Mele* | 1961-67 | 7th-2nd-3rd-6th-1st-2nd-6th | 522 | 431 | 548 |
| Cal Ermer* | 1967-68 | 2nd-7th | 145 | 129 | 529 |
| Billy Martin* | 1969 | 1st | 97 | 65 | 599 |
| Bill Rigney* | 1970-72 | 1st-5th-3rd | 208 | 184 | 531 |
| Frank Quilici* | 1972-75 | 3rd-3rd-3rd-4th | 280 | 287 | 494 |
| Gene Mauch* | 1976-80 | 3rd-4th-4th-4th-4th | 378 | 394 | 490 |
| Johnny Goryl | 1980-81 | 3rd-6th | 34 | 38 | 472 |
| Billy Gardner | 1981-85 | (7th-4th)-7th-5th-2nd-6th | 268 | 353 | 432 |
| Ray Miller* | 1985-86 | 4th-7th | 109 | 130 | 456 |
| | | 6th-1st-2nd-5th-7th-1st-2nd-5th-4th-5th-4th-4th-5th-5th-2n | | | |
| Ron Gardenhire | 2002-14 | 1st-1st-1st-3rd-1st-3rd-2nd-1st-1st-5th-5th-4th-5th | 1068 | 1039 | 507 |
| Paul Molitor | 2015-18 | 2nd-5th-2nd-2nd | 305 | 343 | 471 |
| Rocco Baldelli | 2019-22 | 1st-1st-5th-3rd | 288 | 258 | 527 |
| | | | | * - Decea | ised |



CATCHING

B/T: S/R

BORN: 1/29/1988 in Federal Way, WA

RESIDES: Huntington Beach, CA SCHOOL: Huntington Beach High School

PERSONAL: Hyun Choi Conger...Twitter: @PandaCrusher35...wife, Kristin...daugher, Kenna (8/22/22)...born in Federal Way, WA (about 25 miles south of Seattle), but both parents were born in South Korea and met in Alaska...his mother, Eun, immigrated to the U.S. in 1986...she is a bookkeeper and a former flight attendant for Korean Airlines...his father, Yun, is presently an oil refinery supervisor for Marathon Oil...Yun was adopted and raised by his maternal aunt Chun Hee and her husband Adrian Conger, a member of the U.S. Air Force from Georgia...when Yun was a youngster, they moved from Korea to Duluth, MN, one of a number of military stops along the way...the 5'8" Yun played amateur basketball and had a tryout with the Sacramento Kings...it was his grandfather who also gave him the Hank moniker because he liked Hank Aaron and "because I couldn't say Hyun"... as a 12-year-old, hit 33 homers in 38 games and helped lead his Huntington Beach Little League team to within one win of the Little League World Series in 2000; his dad coached that team...began switch-hitting as a freshman in high school and started catching as a sophomore...is a natural left-handed hitter...Hank was prepared to attend the University of Southern California on a full athletic scholarship and promised his mother he would attend USC if he wasn't selected in the first round of the 2006 June Draft...he was taken 25th overall, chosen by his hometown Angels, five picks before the start of the second round...his nickname is Panda Crusher, which is also his Twitter handle...favorite TV show is Parks and Recreation.

COACHING CAREER HIGHLIGHTS: 2023 marks second season on a major league coaching staff... assists Baldelli and staff with catching instruction...joined the Lotte Giants coaching staff of the Korea Baseball Organization on December 24, 2019 and was the club's catching and bench coach from 2020-21.

PROFESSIONAL COACHING/MANAGING TIMELINE

2022-23MINNESOTA FIRST BASE COACH 2020-21Lotte Giants (KBO) Catching/Bench Coach

PLAYING CAREER: Played seven seasons with Los Angeles-AL (2010-14), Houston (2015) and Tampa Bay (2016), hitting .221 (224-for-1013) with 50 doubles, two triples, 31 home runs, 114 RBI, 94 runs scored and 97 walks in 373 games...in 2014, Baseball Prospectus ranked him third in the majors

I, ROBOT

When Hank played for the Houston Astros in 2015, he would do the infamous robot dance from *Chappelle's Show* during the team's Postseason run. On old YouTube clips, Hank can be seen in the background of the dugout during Astros home run celebrations doing the dance. When he was hired by the Twins, he was asked by a staffer if he would ever break out the dance and he said, since he was now a coach he will probably retire it, but maybe if the Twins win the World Series.

in their pitch-framing metric, behind Milwaukee's Jonathan Lucroy and Seattle's Mike Zunino...in 2013, helped guide the Angels pitching staff to a 3.68 ERA during his 71 games behind the plate... according to StatCorner.com, his pitch framing saved a total of 18.1 runs above an average major league catcher...that mark ranked fifth in the majors...threw out 24.2 % of runners attempting to steal (15-for-62)...made major league debut with the Angels in 2010 as a September call up...in his first game on September 11 he pinch-hit for Hideki Matsui...named the MVP of the 2010 All-Star Futures Game at Angel Stadium, after catching five innings and hitting a three-run homer in the U.S. team's 9-1 victory...spent the 2009 season with Double-A Arkansas, and ranked seventh in the Texas League with a .295 (135-for-458) average...named a Texas League Midseason and Postseason All-Star... following the season, was ranked by Baseball America as the Angels No. 1 prospect, Best Hitter for Average and Best Strike-Zone Discipline...ranked by Baseball America as the No.79 overall prospect in baseball heading into the 2008 season... in his first professional season in 2006, hit .319 (22-for-69) in 19 games with the Rookie-Level AZL Angels before breaking the hamate bone in his right wrist...

ranked by Baseball America as the No. 1 prospect in the Arizona League and the No. 6 prospect in the Angels system following the season...selected by Los Angeles-AL in the first round (25th overall) of the 2006 First-Year Player Draft; signed by scout Bobby Delardin.

| | CONGER'S PLAYING RECORD | | | | | | | | | | | | | | | | | | |
|-------|-------------------------|------|-----|------|-----|-----|-----|----|------|-----|----|-----|-----|-----|-----|----|----|------|------|
| YEAR | CLUB | AVG | G | AB | R | Н | 2B | 3B | HR | RBI | SH | SF | HBP | BB | SO | SB | CS | OBP | OPS |
| 2006 | AZL Angels | .319 | 19 | 69 | 11 | 22 | 3 | 4 | 1 | 11 | 0 | 0 | 0 | 7 | 11 | 1 | 0 | .382 | .903 |
| 2007 | AZL Angels | .267 | 3 | 15 | 2 | 4 | 1 | 0 | 0 | 3 | 0 | 0 | 0 | 0 | 3 | 0 | 0 | .267 | .600 |
| | Cedar Rapids | .290 | 84 | 290 | 33 | 84 | 20 | 0 | 11 | 48 | 2 | 5 | 2 | 21 | 48 | 9 | 4 | .336 | .809 |
| 2008 | Rancho Cucamonga | .303 | 73 | 294 | 47 | 89 | 20 | 2 | 13 | 75 | 0 | 7 | 3 | 14 | 55 | 2 | 1 | .333 | .850 |
| 2009 | Arkansas | .294 | 123 | 459 | 61 | 135 | 20 | 3 | 11 | 68 | 3 | 6 | 2 | 55 | 68 | 3 | 2 | .368 | .790 |
| 2010 | Salt Lake | .300 | 108 | 387 | 56 | 116 | 26 | 2 | 11 | 49 | 5 | 4 | 1 | 55 | 58 | 0 | 2 | .385 | .847 |
| | LOS ANGELES-AL | .172 | 13 | 29 | 2 | 5 | 1 | 1 | 0 | 5 | 0 | 0 | 0 | 5 | 9 | 0 | 0 | .294 | .570 |
| 2011 | Salt Lake | .300 | 27 | 100 | 14 | 30 | 4 | 0 | 5 | 26 | 2 | 0 | 0 | 12 | 18 | 0 | 0 | .375 | .865 |
| | LOS ANGELES-AL | .209 | 59 | 177 | 14 | 37 | 8 | 0 | 6 | 19 | 2 | 0 | 1 | 17 | 37 | 0 | 0 | .282 | .638 |
| 2012 | Salt Lake | .295 | 67 | 264 | 48 | 78 | 17 | 0 | 10 | 42 | 0 | 2 | 3 | 19 | 49 | 2 | 0 | .347 | .821 |
| | LOS ANGELES-AL | .167 | 7 | 18 | 0 | 3 | 0 | 0 | 0 | 1 | 1 | . 1 | 1 | 1 | 0 | 0 | 0 | .238 | .405 |
| 2013 | LOS ANGELES-AL | .249 | 92 | 233 | 23 | 58 | 13 | 1 | 7 | 21 | 0 | 1 | 4 | 17 | 61 | 0 | 1 | .310 | .713 |
| 2014 | LOS ANGELES-AL | .221 | 80 | 231 | 24 | 51 | 12 | 0 | 4 | 25 | 4 | 1 | 2 | 22 | 57 | 0 | 2 | .293 | .618 |
| 2015 | HOUSTON | .229 | 73 | 201 | 25 | 46 | 11 | 0 | . 11 | 33 | 1 | 2 | 2 | 23 | 63 | 0 | 1 | .311 | .759 |
| 2016 | Durham | .165 | 30 | 109 | 7 | 18 | 4 | 1 | 3 | 11 | 1 | 1 | 1 | 4 | 24 | 0 | 0 | .200 | .503 |
| | TAMPA BAY | .194 | 49 | 124 | 6 | 24 | 5 | 0 | 3 | 10 | 1 | 0 | 0 | 12 | 40 | 0 | 0 | .265 | .571 |
| 2017 | Reno | .239 | 58 | 180 | 20 | 43 | 8 | 1 | 6 | 40 | 0 | 4 | 1 | 21 | 45 | 0 | 0 | .316 | .710 |
| Minor | League Totals | .286 | 592 | 2167 | 299 | 619 | 123 | 13 | 71 | 373 | 13 | 29 | 13 | 208 | 379 | 17 | 9 | .348 | .800 |
| Major | League Totals | .221 | 373 | 1013 | 94 | 224 | 50 | 2 | 31 | 114 | 9 | 5 | 10 | 97 | 267 | 0 | 4 | .294 | .660 |

QUALITY CONTROL

NAMED QUALITY CONTROL COACH ON JANUARY 1, 2020

B/T: L/R

BORN: 11/18/1981 in Huron, SD

RESIDES: St. Paul. MN SCHOOL: Hamline University

PROFESSIONAL COACHING/MANAGING TIMELINE

MINNESOTA QUALITY CONTROL COACH

PERSONAL: Nate Dammann (pronounced DAH-min)...wife, Kate; daughters, Ada and Avery...attended MACCRAY High School in Clara City, MN...2004 graduate of Hamline University in St. Paul, where he played baseball and football, playing quarterback for the Pipers...earned degree in secondary education.

COACHING CAREER HIGHLIGHTS: 2023 marks his 17th season in the Twins organization in some capacity...begins fourth season as club's quality control coach (2nd in dugout), moving into that role in 2020...his responsibilities include assisting

CAMP DAZZLE

Prior to joining the Twins staff as a bullpen catcher in 2007, Dan Gladden hired Nate to help run a local baseball camp. After college graduation. Nate was recommended by Gladden to fill the Twins bullpen catcher vacancy and was hired by then-General Manager Terry Ryan.

2020-23... coaches and players with day-2019.....Minnesota Major League Staff Assistant

to-day scheduling and scouting, in-game video replay review, as well as coordinating the club's spring training...spent 2019 as club's Major League Staff Assistant, with primary role being video replay...served as the team's

bullpen catcher from 2007-18, a position he was hired to in November 2006.

PLAYING CAREER: Played collegiately at Hamline University in St. Paul, Minnesota, and was club's catcher from 2002-04...named Player of the Week in the MIAC and selected to two All-MIAC teams during time there.

TWINS ALL-TIME COACHES

| Allen, Neil |
|---|
| Alston, Garvin. 2018 Anderson, Rick 2002-14 *Baker, Floyd 1961-64 *Bell, Mike 2020 Brunansky, Iom 2013-16 *Case, George 1968 *Conger, Hank 2022-23 *Crosetti, Frank 1970-71 *Crowley, Terry 1991-98 Cuellar, Bobby. 2013-14 *Dammann, Nate 2020-23 *Davis, Butch 2015-16 *Diaz, Tony 2019-23 *Evers, Bill 2019-21 *Fitz Gerald, Ed 1962-64 *Fowler, Art 1969 *Gardenhire, Ron 1991-2001 Gardner, Billy 1981 Glynn, Gene 2015-18 Goryl, Johnny 1968-69, 779-80 *Grissom, Marv 1970-71 |
| Anderson, Rick 2002-14 *Baker, Floyd 1961-64 *Bell, Mike 2020 Brunansky, Tom 2013-16 *Case, George 1968 *Conger, Hank 2022-23 *Crosetti, Frank 1970-71 *Crowley, Terry 1991-98 *Cuellar, Bobby 2013-14 *Dammann, Nate 2022-23 *Davis, Butch 2015-16 *Diaz, Tony 2019-23 *Evers, Bil 2019-21 *Fitz Gerald, Ed 1962-64 *Fowler, Art 1969 *Gardenhire, Ron 1991-2001 *Gardner, Billy 1981 *Glynn, Gene 2015-18 *Goryl, Johnny 1968-69, '79-80 *Grissom, Mary 1970-71 |
| *Baker, Floyd. 1961-64 *Bell, Mike. 2020 Brunansky, Tom. 2013-16 *Case, George. 1968 Conger, Hank. 2022-23 *Crosetti, Frank. 1970-71 Crowley, Terry. 1991-98 Cuellar, Bobby. 2013-14 Dammann, Nate. 2020-23 Davis, Butch. 2015-16 Diaz, Tony. 2019-23 Evers, Bil. 2019-21 *Fitz Gerald, Ed. 1962-64 *Fowler, Art. 1969 Gardenhire, Ron. 1991-2001 Gardner, Billy. 1981 Glynn, Gene. 2015-18 Goryl, Johnny. 1968-69, '79-80 Grissom, Marv. 1970-71 |
| *Bell, Mike 2020 Brunansky, Tom 2013-16 Case, George 1968 Conger, Hank 2022-23 *Crosetti, Frank 1970-71 Crowley, Terry 1991-98 Cuellar, Bobby. 2013-14 Dammann, Nate 2020-23 Davis, Butch 2015-16 Diaz, Tony 2019-23 Evers, Bill 2019-21 *Fitz Gerald, Ed 1962-64 *Fowler, Art 1969 Gardenhire, Ron 1991-2001 Gardner, Billy 1981 Glynn, Gene 2015-18 Goryl, Johnny 1968-69, 779-80 *Grissom, Marv 1970-71 |
| Brunansky, Tom 2013-16 *Case, George 1968 Conger, Hank 2022-23 *Crosetti, Frank 1970-71 Crowley, Terry. 1991-98 Cuellar, Bobby 2013-14 Dammann, Nate 2020-23 Davis, Butch 2015-16 Diaz, Tony 2019-23 Evers, Bil 2019-21 Fritz Gerald, Ed 1962-64 *Fowler, Art 1969 Gardenhire, Ron 1991-2001 Gardner, Billy 1981 Glynn, Gene 2015-18 Goryl, Johnny 1968-69, '79-80 Grissom, Mary 1970-71 |
| *Case, George 1968 Conger, Hank 2022-23 *Crosetti, Frank 1970-71 Crowley, Terry 1991-98 Cuellar, Bobby 2013-14 Dammann, Nate 2020-23 Davis, Butch 2015-16 Diaz, Tony 2019-23 Evers, Bil 2019-21 *Fitz Gerald, Ed 1962-64 *Fowler, Art 1969 Gardenhire, Ron 1991-2001 Gardner, Billy 1981 Glynn, Gene 2015-18 Goryl, Johnny 1968-69, '79-80 *Grissom, Mary 1970-71 |
| Conger, Hank 2022-23 *Crosetti, Frank 1970-71 Crowley, Terry. 1991-98 Cuellar, Bobby. 2013-14 Dammann, Nate 2020-23 Davis, Butch. 2015-16 Diaz, Tony. 2019-21 Evers, Bill. 2019-21 *Fitz Gerald, Ed. 1962-64 *Fowler, Art. 1969 Gardenhire, Ron. 1991-2001 Gardner, Billy. 1981 Glynn, Gene. 2015-18 Goryl, Johnny. 1968-69, 779-80 *Grissom, Marv. 1970-71 |
| *Crosetti, Frank 1970-71 Crowley, Terry. 1991-98 Cuellar, Bobby 2013-14 Dammann, Nate 2020-23 Davis, Butch 2015-16 Diaz, Tony 2019-23 Evers, Bil 2019-21 Fritz Gerald, Ed 1962-64 *Fowler, Art 1969 Gardenhire, Ron 1991-2001 Gardner, Billy 1981 Glynn, Gene 2015-18 Goryl, Johnny 1968-69, '79-80 Grissom, Mary 1970-71 |
| Crowley, Terry. 1991-98 Cuellar, Bobby. 2013-14 Dammann, Nate. 2020-23 Davis, Butch. 2015-16 Diaz, Tony. 2019-23 Evers, Bill. 2019-21 *Fitz Gerald, Ed. 1962-64 *Fowler, Art. 1969 Gardenhire. Ron. 1991-2001 Gardner, Billy. Glynn, Gene. 2015-18 Goryl, Johnny. 1968-69, '79-80 *Grissom, Marv. 1970-71 |
| Cuellar, Bobby. 2013-14 Dammann, Nate 2020-23 Davis, Butch. 2015-16 Diaz, Tony. 2019-23 Evers, Bill. 2019-21 *Fitz Gerald, Ed. 1962-64 *Fowler, Art. 1969 Gardenhire, Ron. 1991-2001 Girlyn, Gene. 2015-18 Goryl, Johnny. 1968-69, 79-80 *Grissom, Marv. 1970-71 |
| Dammann, Nate 2020-23 Davis, Butch 2015-16 Diaz, Tony 2019-23 Evers, Bil 2019-21 Fitz Gerald, Ed 1962-64 *Fowler, Art 1991-2001 Gardner, Billy 1981-2001 Glynn, Gene 2015-18 Goryl, Johnny 1968-69, '79-80 *Grissom, Mary 1970-71 |
| Davis, Butch. 2015-16 Diaz, Tony. 2019-21 Evers, Bill. 2019-21 *Fitz Gerald, Ed. 1962-64 *Fowler, Art. 1969 Gardenhire, Ron. 1991-2001 Gardner, Billy. 1981 Glynn, Gene. 2015-18 Goryl, Johnny. 1968-69, '79-80 *Grissom, Marv. 1970-71 |
| Diaz, Tony 2019-23 Evers, Bil 2019-21 *Fitz Gerald, Ed 1962-64 *Fowler, Art 1969 Gardenhire, Ron 1991-2001 Gardner, Billy 1981 Glynn, Gene 2015-18 Goryl, Johnny 1968-69, 79-80 *Grissom, Marv 1970-71 |
| Evers, Bill 2019-21 *Fitz Gerald, Ed 1962-64 *Fowler, Art 1969 Gardenhire, Ron 1991-2001 Gardner, Billy 1981 Glynn, Gene 2015-18 Goryl, Johnny 1968-69, '79-80 *Grisson, Marv 1970-71 |
| *Fitz Gerald, Ed 1962-64 *Fowler, Art 1969 Gardenhire, Ron 1991-2001 Gardner, Billy. 1981 Glynn, Gene 2015-18 Goryl, Johnny 1968-69, '79-80 *Grissom, Marv 1970-71 |
| *Fowler, Art. 1969 Gardenhire, Ron 1991-2001 Gardner, Billy 1981 Glynn, Gene 2015-18 Goryl, Johnny 1968-69, '79-80 *Grissom, Marv 1970-71 |
| Gardenhire, Ron 1991-2001 Gardner, Billy. 1981 Glynn, Gene 2015-18 Goryl, Johnny. 1968-69, 79-80 *Grissom, Marv 1970-71 |
| Gardner, Billy |
| Glynn, Gene |
| Goryl, Johnny1968-69, '79-80 *Grissom, Marv1970-71 |
| *Grissom, Marv1970-71 |
| |
| Guardado, Eddie2015-18 |
| Hefner, Jeremy2019 |
| Hernandez, Rudy2015-23 |
| Johnson, Wes2019-22 |
| Kelly, Tom1983-86 |
| *Kuehl, Karl1977-82 |
| |

| WINS ALL III | ML COACII |
|--------------------------------|-------------------|
| *Lemon, Jim | |
| Liddle, Steve* *Lopat, Ed | |
| *Lyons, Eddie | 1976 |
| Maki. Pete | 2020-23 |
| *Maltzberger, Gordon | 1962-64 |
| *Martin, Billy | 1965-68 |
| McClure, Bob | 2020 |
| *McCullough, Clyde | 1961 |
| *McMahon, Don | |
| *Mele, Sam | 1961 |
| Molitor, Paul | |
| Morgan, Kevin | 1000 75 |
| *Morgan, Vern* Naragon, Hal | 1062 66 |
| Newman, Al | |
| Nossek, Joe | |
| Oldis, Bob | |
| Oliva, Tony | . 1976-78. '85-91 |
| Pascual, Camilo | |
| Pickler, Jeff | |
| *Podres, Johnny | 1981-85 |
| Popkins, David | |
| *Quilici, Frank | |
| Ramirez, Luis | |
| Randall, Bobby | |
| Renick, Rick | |
| *Robertson, Sherry | 1970 |

| Rodgers, Bob | |
|--------------------|--------------|
| Rowe, Ralph | |
| Rowson, James | |
| 'Sain, John | |
| Shellenback, Jim | |
| Shelton, Derek | |
| Shomon, Derek | |
| Silvera, Charlie | 1969 |
| Stange, Lee | 1975 |
| Steinbach, Terry | 2013-14 |
| Stelmaszek, Rick | 1981-2012 |
| Strickland, George | 1962 |
| Smith, Jeff | 2017-18 |
| Such, Dick | 1985-2001 |
| Suggs, Colby | |
| Terwilliger, Wayne | 1986-94 |
| ingler, Jayce | |
| Jllger, Scott | 1995-2014 |
| /arela, Edgar | |
| /avra, Joe | |
| Vatkins, Tommy | 2019-23 |
| Vhite, Jerry | 1999-2012 |
| Vorthington, Al | 1972-73 |
| Wynn, Early | 1967-69 |
| Zimmerman, Jerry | 1967, '76-80 |
| (* - deceased) | |
| | |

PERSONAL: Antonio Manuel Diaz...has two children: daughter, Gabriela, and son, Anthony...Gabriela interned with the MLB Commissioner's Office in summer 2022...Tony was named Athlete of the Year and Defensive Player of the Year at Gulf Coast Community College in 1995, hitting. 349 within six home runs and 26 stolen bases...graduated from Florida International University in 1999 with a bachelor's degree in marketing...was honored with the Excellence Award in 1998 while at Florida International...authored the manual "Practical English for Latin Players" to help Latin baseball players diminish their language barrier...enjoys reading leadership books, watching motivational videos and doing baseball clinics for young children...was recruited to play professional baseball by the late Don Odermann, who was the founder of the Latin Athletes Education Fund played at the Gulf Coast Community College for Darren Mazeroski. son of Pirates Hall of Famer Bill Mazeroski...favorite movie is "For Love of the

COACHING CAREER HIGHLIGHTS: 2023 marks fifth season as a coach for the Twins and 24th season as a coach at some capacity at the professional level...moved to an assistant bench coach role with the Twins in December 2021 after serving as the club's third base coach from 2019-21...also assists Baldelli and staff with infield instruction...spent two seasons as Colorado's first base coach (2017-18)...managed the Salt River Rafters in the Arizona Fall League in 2016...managed in Colorado's organization, five seasons for Rookie-Casper (2007-11) and one with Rookie-Grand Junction (2012)...compiled a record of 193-257, including a record of 43-33 (.566) in his lone season in Grand Junction (2012)...was inducted into the Pioneer League Hall of Fame the following vear...prior to becoming a manager, spent six seasons as the

Game"...favorite TV show is Friends...participated in 2023 TwinsFest at Target Field.

B/T: R/R

BORN: 1/23/1977 in Santo Domingo, DR

COACH

| PROFES | SIONAL COACHING/MANAGING TIMELINE |
|---------|---|
| | MINNESOTA ASSISTANT BENCH COACH |
| | COLORADO FIRST BASE COACH |
| 2013-16 | Rookie-Level Grand Junction Supervisor of Development |
| 2012 | Rookie-Level Grand Junction Manager |
| 2007-11 | Rookie-Level Casper Manager |
| 2001-06 | Rookie-Level Casper Hitting Coach |
| 2000 | A7 Rookie League-Turson Hitting Coach |

RESIDES: Scottsdale, AZ

SCHOOL: Florida International University

hitting coach for Casper (2001-06)...named Colorado's Player Development "Man of the Year" in 2002...began his minor league coaching career as the hitting coach for the Tucson Rockies in the Arizona Rookie League in 2000...prior to coaching in the minor leagues, was the assistant coach at both Columbus (1999) and Braddock (1998) High Schools in South Florida...assisted in the Rockies Dominican Instructional League every season with Colorado's organization...managed the Tigres de Licey in the Dominican Winter League during the 2021-22 offseason, served as the third base coach and bench coach for Gigantes del Cibao in the Dominican Winter League during the 2015-16 season and as the third base coach for the Toros del Este of the Dominican Winter League during the 2012-13 season.

PLAYING CAREER: Played shortstop for one season before suffering a career-ending shoulder injury in 1996...selected by California in the 46th round of the 1995 First-Year Player Draft; signed by scout Tom Kotchman.

| | | | DIAZ'S RECORD AS MANAGER | | | |
|-------|----------------|---------|---------------------------------|-----|------|------|
| YEAR | CLUB | LEAGUE | POSITION | WON | LOST | PCT. |
| 2007 | Casper | Pioneer | 4th in division/4th in division | 22 | 53 | .293 |
| 2008 | Casper | Pioneer | 2nd in division/4th in division | 36 | 37 | .493 |
| 2009 | Casper | Pioneer | 4th in division/4th in division | 28 | 46 | .378 |
| 2010 | Casper | Pioneer | 3rd in division/3rd in division | 37 | 39 | .487 |
| 2011 | Casper | Pioneer | 4th in division/3rd in division | 27 | 49 | .355 |
| 2012 | Grand Junction | Pioneer | 4th in division | 43 | 33 | .566 |
| Minor | League Totals | | | 193 | 257 | .429 |

DID YOU KNOW?

...that during the 1997 season Brad Radke won 12 decisions in 12 consecutive starts, becoming one of only five pitchers in the last 50 years to earn a win in 12-straight starts. The others were Bob Gibson in 1968, Pat Dobson in 1971, Johan Santana in 2004, and Justin Verlander in 2011.

HITTING COACH

B/T: R/R BORN: 4/9/1965 in Turmero, VZ RESIDES: Maple Grove, MN

PERSONAL: Rodolfo Jesus Hernandez...wife, Andrea...son, Bryan...resides in Maple Grove, MN during baseball season but visits Maracay, Venezuela during winter months...nickname is "Poppy," given to him by a broadcaster for Magallanes in the Venezuelan Winter League...set to serve as hitting coach for Team Venezuela in the 2023 World Baseball Classic...is very close with Tigers slugger Miguel Cabrera and used to coach him back in Venezuela when Miggy was growing up.

COACHING CAREER HIGHLIGHTS: 2023 marks 28th season in Twins organization and 23rd in a coaching capacity...was elevated to hitting coach in the 2019-20 offseason, after serving as assistant hitting coach for five seasons (2015-19)...shares hitting coach duties with David Popkins...in 2019, the Twins set 17 team or individual single-season franchise records, including

THE RECRUIT

Rudy is very close with Tigers slugger Miguel Cabrera, who grew up about seven minutes from him in Maracay, Venezuela. In 2001, when Cabrera was being recruited by MLB teams as a 16-year-old, the Twins had Rudy — who was then managing High-A Fort Myers — travel to Venezuela mid-season to help get him signed. When Rudy walked into Cabrera's home there were dozens of MLB officials that got upset and thought they had no chance of signing him now with Rudy's presence. The Twins narrowly missed signing him as Cabrera selected the Florida Marlins.

all-time MLB marks for home runs (307), individual (33) and team (87) multi-homer games, most players with 20-plus homers (8) and 30-plus homers (5), most team five-homer games (11) and most home runs as a catcher (44)...Twins also

| PROFESSIONAL | COACHING/MANAGING TIMELINE |
|--------------|--|
| 2020-23 | MINNESOTA HITTING COACH |
| 2015-19 | MINNESOTA ASSISTANT HITTING COACH |
| 2013-14 | GCL Twins Coach |
| | Double-A New Britain Coach |
| 2011 | GCL Twins Coach |
| 2010 | Double-A New Britain Coach |
| 2009 | GCL Twins Coach |
| 2005-08 | Single-A Beloit Coach |
| 2004 | Single-A Quad City Coach |
| 2002-03 | GCL Twins Manager |
| | Rookie-Elizabethton Manager |
| 1996-2000 | Instructor at Twins Venezuelan Academy |

set a franchise record with 939 runs scored and the Minnesota-era standard with a .494 team slugging percentage...the 2017 club scored 815 runs, the sixth most in Twins history; they hit 206 home runs, the fourth most in club history...named Appalachian League Manager of the Year after a 41-22, first place finish with Rookie-Elizabethton in 2001...managed San Joaquin in Venezuelan Summer League in 2000...managed Aragua in Venezuelan Winter League in 1999 and 2000...has career minor league managerial record of 139-102 (.577).

PLAYING CAREER: Played five seasons in New York Mets system (1987-91), hitting .250 (410-for-1637) with 55 doubles, 14 triples, three home runs and 156 RBI in 493 games...played second base and third base...played four seasons of summer ball in Venezuela, 1993-96...played in Mexican League in 1992..signed by New York-NL as an undrafted free agent in 1986.

| | | | | H | ERN. | AND | EZ' | 5 PL | AYI | NG | REC | ORD | | | | | | | |
|-----------|------------|------|-----|------|------|-----|-----|------|-----|-----|-----|-----|----|-----|-----|----|----|----|------|
| YEAR CL | .UB | AVG | G | AB | R | Н | 2B | 3B | HR | RBI | SH | SF | HB | BB | SO | SB | CS | Ε | OBP |
| 1987 Kir | ngsport | .264 | 66 | 216 | 33 | 57 | 10 | 1 | 2 | 27 | 4 | 2 | 1 | 31 | 41 | 8 | 3 | 22 | .356 |
| 1988 Kir | ngsport | .296 | 72 | 284 | 52 | 84 | 14 | 3 | 1 | 54 | 3 | 0 | 2 | 44 | 38 | 15 | 7 | 18 | .394 |
| 1989 St. | . Lucie | .250 | 115 | 348 | 49 | 87 | 8 | 5 | 0 | 23 | 11 | 2 | 2 | 22 | 50 | 14 | 10 | 16 | .297 |
| 1990 Jac | ckson | .242 | 123 | 443 | 63 | 107 | 14 | 5 | 0 | 30 | 7 | 4 | 3 | 41 | 61 | 32 | 16 | 13 | .308 |
| 1991 Wil | lliamsport | .217 | 117 | 346 | 38 | 75 | 9 | 0 | 0 | 22 | 6 | 2 | 0 | 67 | 69 | 25 | 14 | 21 | .342 |
| Minor Lea | gue Totals | .250 | 493 | 1637 | 235 | 410 | 55 | 14 | 3 | 156 | 31 | 10 | 8 | 205 | 259 | 94 | 50 | 90 | .335 |

| | HERNANDEZ'S RECORD AS MANAGER | | | | | | | | | |
|-------|-------------------------------|-------------------|-----------------|-----|------|------|--|--|--|--|
| YEAR | CLUB | LEAGUE | POSITION | WON | LOST | PCT. | | | | |
| 2000 | San Joaquin | Venezuelan Summer | 2nd in division | 35 | 24 | .593 | | | | |
| 2001 | Elizabethton | Appalachian | 1st in division | 41 | 22 | .651 | | | | |
| 2002 | GCL Twins | Gulf Coast | 2nd in division | 35 | 25 | .583 | | | | |
| 2003 | GCL Twins | Gulf Coast | 3rd in division | 28 | 31 | .475 | | | | |
| Minor | League Totals | | | 139 | 102 | .577 | | | | |

PITCHING

B/T: L/

BORN: 7/29/1982 in Lufkin, TX

RESIDES: Durham, NC
SCHOOL: Franklin & Marshall College

PERSONAL: Born in Lufkin, TX and grew up in Bradford, PA...wife, Lisa...sons, William, Cal and Lyle...attended Nonnewaug High School in Woodbury, CT, where he graduated second in his class and was an All-State choice his senior year...is a 2004 graduate of Franklin & Marshall College in Lancaster, PA, where he lettered four seasons as a left-handed pitcher...earned a bachelor's degree in psychology and sociology...additionally, Maki pitched in the Cape Cod League and New England Collegiate Baseball League during his collegiate career.

COACHING CAREER HIGHLIGHTS: 2023 marks fourth season as major league coach...named pitching coach July 1, 2022, upon Wes Johnson's departure for Louisiana State University...was elevated to that role from bullpen coach, a position he had held since 2020...joined Twins organization prior to the 2018 season and spent two seasons as the Twins' minor league pitching coordinator; oversaw the Twins minor league pitching corps that led all of MiLB in FIP (3.41) in 2019...spent two seasons (2016-17) at Duke University as an assistant coach...joined the Duke staff in July 2015 and served as the team's pitching coach, helping the 2016 Blue Devils make the program's first NCAA tournament appearance since 1963...that season, Duke's pitching staff ranked fourth in the Atlantic Coast Conference with a 3.79 ERA, while three Blue Devil pitchers

| PROFESSIONAL | COACHING/MANAGING TIMELINE |
|--------------|---|
| 2022-23 | MINNESOTA PITCHING COACH |
| | MINNESOTA BULLPEN COACH |
| | MINNESOTA BULLPEN COACH |
| | MINNESOTA INTERIM BULLPEN COACH |
| | nnesota Minor League Pitching Coordinator |
| | Duke University Pitching Coach |
| | Columbia University Associate Head Coach |
| 2006-07 | University of New Haven Assistant Coach |

were selected in the 2016 First-Year Player Draft...had an eight-year stay at Columbia University from 2008-15, the first four as assistant coach before being promoted to associate head coach in 2012; also served as recruiting coordinator...the Lions captured four lyy League titles during his tenure and had a pitcher taken in the First-Year Player Draft in each of his final four seasons, after having a total of six pitchers drafted in program history prior to his time on campus...served as an assistant coach at the University of New Haven from 2006-07.

TWINS ALL-TIME PITCHING AND HITTING COACHES

| PITCHING COACHES | |
|------------------|-----------|
| Pete Maki | 2022-23 |
| Wes Johnson | 2019-22 |
| Garvin Alston | 2018 |
| Neil Allen | 2015-17 |
| Rick Anderson | 2002-14 |
| Dick Such | 1985-2001 |
| Johnny Podres | 1981-85 |
| Camilo Pascual | 1978-80 |
| Don McMahon | |
| Lee Stange | 1975 |
| Bob Rodgers | |
| Al Worthington | |
| Marvin Grissom | |
| Early Wynn | 1967-69 |

NOTE: Coaches pre-1966 were classified only as "coaches"

| н | TTI | N | G. | r: | Πt | ΛĽ: | н | F! | ς |
|---|-----|---|----|----|---------|-----|---|----|---|
| | | | | | | | | | |

| David Popkins/Rudy Hernandez | 2022-23 |
|------------------------------|-----------|
| Edgar Varela/Rudy Hernandez | 2020-21 |
| James Rowson | 2017-19 |
| Tom Brunansky | 2013-16 |
| Joe Vavra | 2005-12 |
| Scott Ullger | 1999-2004 |
| Terry Crowley | 1991-98 |
| Tony Oliva | 1986-90 |
| Jim Lemon | 1981-84 |
| Tony Oliva | 1977-78 |
| Eddie Lyons | 1976 |
| Ralph Rowe | 1972-75 |
| Art Fowler | 1969 |
| Jim Lemon | 1965-67 |
| | |

HITTING COACH

BORN: 11/16/1989 in San Diego, CA

RESIDES: Carlsbad, SD

SCHOOL: University of California, Davis

PERSONAL: David Joseph Popkins...born and raised in San Diego, CA, where he attended St, Augustine High School...is a big UFC fan...in his free time, he enjoys working out, playing video games and going to breweries...participated in 2023 TwinsFest at Target Field and went on one leg of 2023 Twins Winter Caravan, stopping in Welch, MN (Treasure Island Resort & Casino); Minneapolis, MN (ACES dinner); Rochester, MN (Hot Stove Event at Whistle Binkies on the Lake and private baseball day for Ronald McDonald House children and their families); and Mason City, IA (Hot Stove Event at Music Man Square).

COACHING CAREER HIGHLIGHTS: 2023 marks second season coaching at the major league level and third season at a professional level...shares hitting coach duties with Rudy Hernandez...spent 2021 as hitting coach for the Great Lakes Loons, Los Angeles-NL's High-A team...under his direction, the Loons led the High-A Central Division in home runs (187), slugging percentage (.456) and OPS (.800) in 2021; the club's 187 homers were third most among the 90 Single-A and Double-A clubs,

| PROFESSIONAL COACHING/MANAG | ING TIMELINE |
|-----------------------------|--------------|
| | |

.... MINNESOTA HITTING COACH 2022-23 2021..... ... High-A Great Lakes (LAD) Hitting Coach Rookie AZL Dodgers Hitting Coach

while the .800 OPS ranked sixth...was previously assigned as hitting coach for the Rookie Arizona League Dodgers in 2020 prior to the cancellation

PLAYING CAREER: Played two seasons at the University of California, Davis and was a First Team All-Big West Conference selection in 2010 and '11...signed with St. Louis as a non-drafted free agent June 18, 2012 and spent three seasons in the Cardinals' minor league system, reaching Double-A...batted .278 (237-for-854) with 48 doubles, 11 triples, 14 home runs, 96 RBI and a .755 OPS in 256 career minor league games... his best season came in 2013, hitting a combined .310 (111-for-358) with 21 doubles, six triples, six home runs, 45 RBI, 27 walks and 50 runs scored in 97 games between Low-A Peoria and High-A Palm Beach...that included .317/.377/.463 (111-for-350) with 21 doubles, six triples, six home runs, 45 RBI, 27 walks, 49 runs scored and an .840 OPS in 93 games for Palm Beach...ranked second in the Florida State League in batting average, fourth in slugging percentage and fifth in on base percentage...also posted two 13-game hitting streaks during the season (May 31-June 17, .542, 26-for-48 and July 4-21, .400, 22-for-55)...ranked among Cardinals minor league leaders in batting average (.310, 3rd), on base percentage (.371, 9th), slugging (.463, 9th) and OPS (.834, 7th)...his manager in 2014 at Double-A Springfield was former St. Louis manager Mike Shildt...finished his playing career with three seasons in independent leagues, playing for Washington (Frontier League, 2015-16) and Sioux Falls (American Association, 2017)...hit 20 homers for Washington in 2015, finishing the season fourth in the Frontier League.

| | | | | | POP | KIN | S' F | LAY | /IN(| 3 RE | ECO | RD | | | | | | | |
|-------|---------------|------|-----|-----|-----|-----|------|-----|------|------|-----|----|-----|-----|-----|----|----|------|------|
| YEAR | CLUB | AVG | G | AB | R | Н | 2B | 3B | HR | RBI | SH | SF | HBP | BB | SO | SB | CS | OBP | OPS |
| 2012 | GCL Cardinals | .353 | 21 | 51 | 6 | 18 | 5 | 1 | 0 | 7 | 0 | 0 | 4 | 3 | 11 | 0 | 2 | .431 | .921 |
| | Batavia | .243 | 23 | 74 | 11 | 18 | 6 | 1 | 1 | 10 | 1 | 2 | 2 | 9 | 17 | 1 | 2 | .333 | .725 |
| 2013 | Peoria | .000 | 4 | 8 | 1 | 0 | 0 | 0 | 0 | 0 | 0 | 0 | 1 | 0 | 3 | 0 | 0 | .111 | .111 |
| | Palm Beach | .317 | 93 | 350 | 49 | 111 | 21 | 6 | 6 | 45 | 9 | 2 | 8 | 27 | 78 | 9 | 7 | .377 | .840 |
| 2014 | Palm Beach | .242 | 25 | 95 | 13 | 23 | 4 | 2 | 2 | 10 | 1 | 0 | 2 | 4 | 20 | 0 | 1 | .287 | .677 |
| | Springfield | .243 | 90 | 276 | 31 | 67 | 12 | 1 | 5 | 24 | 5 | 2 | 7 | 26 | 70 | 4 | 3 | .322 | .669 |
| 2015 | Washington | .232 | 93 | 311 | 55 | 72 | 17 | 4 | 20 | 46 | 2 | 3 | 6 | 59 | 116 | 4 | 1 | .361 | .866 |
| 2016 | Washington | .281 | 94 | 306 | 45 | 86 | 26 | 3 | 15 | 48 | 0 | 5 | 11 | 60 | 85 | 5 | 5 | .411 | .944 |
| 2017 | Sioux Falls | .107 | 7 | 28 | 0 | 3 | 1 | 0 | 0 | 2 | 0 | 0 | 0 | 2 | 15 | 0 | 0 | .167 | .310 |
| Minor | League Totals | .278 | 256 | 854 | 111 | 237 | 48 | 11 | 14 | 96 | 16 | 6 | 24 | 69 | 199 | 14 | 15 | .346 | .755 |
| Indep | endent Totals | .250 | 194 | 645 | 100 | 161 | 44 | 7 | 35 | 96 | 2 | 8 | 17 | 121 | 216 | 9 | 6 | .378 | .880 |

| TW | TWINS - 20 HR/20 SB IN THE SAME SEASON | | | | | | | | | | | | |
|------|--|-----|----|----|--|--|--|--|--|--|--|--|--|
| YEAR | PLAYER | POS | HR | SB | | | | | | | | | |
| 1977 | Larry Hisle | 0F | 28 | 21 | | | | | | | | | |
| 1986 | Kirby Puckett | 0F | 31 | 20 | | | | | | | | | |
| 1995 | Marty Cordova | 0F | 24 | 20 | | | | | | | | | |
| 2001 | Corey Koskie | 3B | 26 | 27 | | | | | | | | | |
| 2002 | Torii Hunter | 0F | 29 | 23 | | | | | | | | | |
| 2004 | Torii Hunter | 0F | 23 | 21 | | | | | | | | | |
| 2014 | Brian Dozier | 2B | 23 | 21 | | | | | | | | | |

ASST. PITCHING COACH

B/T: R/R **BORN:** 6/20/1973 in Valencia, VZ

RESIDES: Valencia, VZ

PERSONAL: Luis Eugenio Ramirez...resides in Valencia, VZ...wife, Virginia...daughters, Vianka Victoria and Vivian Victoria...parents are named Eugenio Erasmo and Maria Esperanza.

COACHING CAREER HIGHLIGHTS: 2023 marks second season coaching at major league level...assists Baldelli and staff with Spanish-speaking players, interpreting scouting reports...has been in a coaching/instructing role in the Twins organization since the 2006 season...served as co-pitching coach for Double-A Wichita in 2021... the Wind Surge pitching staff ranked fifth in Double-A with 1,210 strikeouts and fourth in the Double-A Central Division with a 4,35 ERA...was slated to be the pitching coach for Double-A Pensacola in 2020 prior to the cancellation of the minor league season...served in the same capacity at High-A Fort Myers in 2019 and for Rookie-level Elizabethton from 2015-18...also served as pitching coach for the Salt River Rafters of the Arizona Fall League in 2019...spent two seasons as a coach for the CCI. Twins from 2013-14, and was the promisization's peah a highly or coordinater in

| PROFESSI | ONAL COACHING/MANAGING TIMELINE |
|----------|--|
| 2022-23 | MINNESOTA ASSISTANT PITCHING COACH |
| 2021 | Double-A Wichita Pitching Coach |
| 2020 | Double-A Pensacola Pitching Coach |
| 2019 | High-A Fort Myers Pitching Coach |
| 2019 | Salt River Rafters (AFL) Pitching Coach |
| 2015-18 | Rookie-Elizabethton Pitching Coach |
| | GCL Twins Coach |
| 2006-13 | Pitching Coordinator, Twins Venezuelan Academy |

GCL Twins from 2013-14, and was the organization's rehab pitching coordinator in 2014...was the pitching coordinator for the Twins Venezuelan Academy for eight years from 2006-13...coached in the Venezuelan Winter League for Tigres de Aragua from 2006-17...was also a Caribbean Series bullpen coach for the Tigres four times.

PLAYING CAREER: Pitched in parts of 15 seasons of professional baseball in the United States, Venezuela, Colombia and Taiwan...initially signed with New York-AL and spent 1991-92 with the Rookie-level Gulf Coast League Yankees, going 1-6, 5.15 ERA (50.2 IP, 29 ER) with 19 walks and 35 strikeouts in 30 games (2 starts)...spent the next 12 seasons in various independent leagues around the world, including a stop with the Uni-President Lions of Taiwan's Chinese Professional Baseball League in 1999 (0-2, 3.42 ERA, 15 G/1 GS, 6 BB, 9 K) and several stints in the Texas-Louisiana League (1997, '99)...was used primarily as a relief pitcher during his entire career.

| | RAMIREZ'S PITCHING RECORD | | | | | | | | | | | | | | | | | | |
|-------|---------------------------|-----|------|----|----|----|-----|----|------|----|----|----|----|----|----|----|----|-----|-----|
| YEAR | CLUB | W-L | ERA | G | GS | CG | SHO | SV | IP | Н | R | ER | HR | HB | BB | SO | WP | K/9 | BAA |
| 1991 | GCL Yankees | 1-2 | 6.55 | 17 | 1 | 0 | 0 | 0 | 22.0 | 27 | 20 | 16 | 0 | 1 | 8 | 21 | 2 | 8.6 | |
| 1992 | GCL Yankees | 0-4 | 4.08 | 13 | 1 | 0 | 0 | 2 | 28.2 | 34 | 21 | 13 | 1 | 3 | 11 | 14 | 2 | 4.4 | |
| Minor | League Totals | 1-6 | 5.15 | 30 | 2 | 0 | 0 | 2 | 50.2 | 61 | 41 | 29 | 1 | 4 | 19 | 35 | 4 | 6.2 | |

| | OLDEST TWINS | |
|------------------|--------------------|------------------------------------|
| PLAYER | AGE | FINAL GAME |
| Jesse Orosco | 46 years, 159 days | September 27, 2003 vs. Detroit |
| Bartolo Colon | 44 years, 130 days | October 1, 2017 vs. Detroit |
| Joe Niekro | 43 years, 174 days | April 29, 1988 vs. Boston |
| Steve Carlton | 43 years, 123 days | April 23, 1988 vs. Cleveland |
| Dave Winfield | 42 years, 311 days | August 10, 1994 vs. Boston |
| Terry Mulholland | 42 years, 201 days | September 26, 2005 vs. Kansas City |
| Paul Molitor | 42 years, 36 days | September 27, 1998 vs. Cleveland |
| Fernando Rodney | 41 years, 142 days | August 7, 2018 vs. Cleveland |
| Pat Borders | 41 years, 142 days | October 3, 2004 vs. Cleveland |

ASST. HITTING COACH

NAMED ASSISTANT HITTING COACH ON NOVEMBER 8, 2022

B/T: R/R

BORN: 2/27/1990 in Lake Forest, IL

RESIDES: Hampshire, IL

SCHOOL: University of Illinois at Springfield

PERSONAL: Derek Richard Shomon (pronounced SHOW-man)...attended Glenbrook South High School in Glenview, IL...attended the University of Illinois at Springfield...prior to that, attended Indiana Wesleyan University...participated in 2023 TwinsFest at Target Field and helped with the Futures Clinic at Urban Ventures in Minneapolis.

COACHING CAREER HIGHLIGHTS: 2023 marks first season coaching at major league level after being hired to current position November 8, 2022...enters his third overall season in the Twins organization...was hitting coach for Double-A Wichita in 2022, after serving in the same role for Low-A Fort Myers in 2021...held various positions in the independent Frontier League from 2012-20, including as a player and coach...was the hitting coach for the Schaumburg Boomers in 2020 and the club's bench coach

| | IONAL COACHING/MANAGING TIMELINE |
|------|--|
| 2023 | MINNESOTA ASSISTANT HITTING COACH Double-A Wichita Hitting Coach High-A Fort Myers Hitting Coach |
| 2022 | Double-A Wichita Hitting Coach |
| 2021 | High-A Fort Myers Hitting Coach |

in 2019...served as the bench coach for the Lake Erie Crushers in 2016 and also played for the Crushers in 2017...began his baseball career as the bullpen catcher for Schaumburg in 2012, and later served as bullpen coach in 2013 and bench coach from 2014-15...is co-owner of Athletes HQ, a specialized baseball and softball training facility in Elgin, IL.

PLAYING CAREER: Played collegiately for the University of Illinois at Springfield in 2013...played two seasons of independent baseball with Lake Erie of the Frontier League in 2017 and one with Cleburne in the American Association in 2018...was primarily a catcher in playing days and played some first base.

| | SHOMON'S PLAYING RECORD | | | | | | | | | | | | | | | | | | |
|-------|-------------------------|------|---|----|---|---|----|----|----|-----|----|----|-----|----|----|----|----|------|------|
| YEAR | CLUB | AVG | G | AB | R | Н | 2B | 3B | HR | RBI | SH | SF | HBP | BB | SO | SB | CS | OBP | OPS |
| 2017 | Lake Erie | .053 | 7 | 19 | 1 | 1 | 0 | 0 | 1 | 1 | 0 | 0 | 0 | 2 | 12 | 0 | 0 | .143 | .353 |
| 2018 | Cleburne | .286 | 2 | 7 | 1 | 2 | 0 | 0 | 0 | 1 | 0 | 0 | 0 | 1 | 4 | 0 | 0 | .375 | .661 |
| Indep | endent Totals | .115 | 9 | 26 | 2 | 3 | 0 | 0 | 1 | 2 | 0 | 0 | 0 | 3 | 16 | 0 | 0 | .207 | .438 |

| PLAYER | DATE | AT-BAT | COUNT | OPPONENT | PITCHER |
|----------------|--------------|--------|-------|----------------|----------------|
| Rick Renick | 7-11-68 | 1st | 3-1 | Detroit | Mickey Lolich |
| Hal Haydel | 9-7-70 (G2) | 2nd | 0-0 | Milwaukee | Al Downing |
| Eric Soderholm | 9-3-71 (G1) | 2nd | 1-1 | Oakland | Diego Segui |
| Dave McKay | 8-22-75 | 1st | 1-1 | Detroit | Vern Ruhle |
| Kent Hrbek | 8-24-81 | 5th | 2-2 | at New York-AL | George Frazier |
| Tim Laudner | 8-28-81 | 3rd | 0-1 | Detroit | Dave Rozema |
| Gary Gaetti | 9-20-81 | 1st | 1-1 | at Texas | Charlie Hough |
| Andre David | 6-29-84 (G1) | 1st | 1-2 | at Detroit | Jack Morris |
| Luke Hughes | 4-28-10 | 1st | 2-2 | at Detroit | Max Scherzer |
| Eddie Rosario | 5-6-15 | 1st | 0-0 | Oakland | Scott Kazmir |
| Jake Cave | 5-19-18 | 2nd | 0-0 | Milwaukee | Freddy Peralta |
| Matt Wallner | 9-17-22 (G1) | 3rd | 0-0 | at Cleveland | Shane Bieber |

BULLPEN COACH

B/T: R/R

BORN: 10/25/1991 in Sulphur Springs, TX

RESIDES: Fayetteville, AR SCHOOL: University of Arkansas

PERSONAL: Logan Colby Suggs...wife, Hannah; sons, Miller (4) and Gibson (2)...attended Sulphur Springs (TX) High School...pitched three seasons at the University of Arkansas from 2011-13, going 9-2, 1.36 ERA (79.2 IP, 12 ER) with 53 walks and 87 strikeouts in 65 games...graduated from Arkansas with a degree in communications...participated in 2023 TwinsFest at Target Field and helped with the Futures Clinic at Urban Ventures in Minneapolis.

COACHING CAREER HIGHLIGHTS: 2023 marks second season in a major league coaching role, being named bullpen coach July 1, 2022... Twins pitching coach Wes Johnson departed for Louisiana State University, elevating bullpen coach Pete Maki to pitching coach, which moved Suggs to his current role... spent 2021-22 as Twins coordinator of run prevention...spent 2019-20 as an advance scout for Minnesota...recruited to Minnesota's staff through connection with former pitching coach Wes Johnson, who coached with Suggs at Arkansas during the 2018 season. Cashed at Driveling Baseball (Pitching Floor Trainer)

| PROFESSION | IAL COACHING/MANAGING TIMELINE |
|------------|---|
| 2022-23 | MINNESOTA BULLPEN COACH |
| 2021-22 | Minnesota Coordinator of Run Prevention |
| 2019-20 | Minnesota Advance Scout |
| 2018 | University of Arkansas Bullpen Coach |

during the 2018 season...coached at Driveline Baseball (Pitching Floor Trainer) from 2016-17.

PLAYING CAREER: Pitched four minor league seasons in the Marlins minor league system, going 3-9, 4.38 ERA (96.2 IP, 47 ER) with 50 walks, 94 strikeouts and a .228 opponent batting average...had Tommy John surgery in April 2015...returned to the mound in July 2016...selected by Miami in the Competitive Balance Round B (73rd overall) of the 2013 First-Year Player Draft.

| | SUGGS' PITCHING RECORD | | | | | | | | | | | | | | | | | | |
|-------|------------------------|-----|------|----|----|----|-----|----|------|----|----|----|----|----|----|----|----|------|------|
| YEAR | CLUB | W-L | ERA | G | GS | CG | SHO | SV | IP | Н | R | ER | HR | HB | BB | SO | WP | K/9 | BAA |
| 2013 | Jupiter | 1-3 | 3.93 | 14 | 0 | 0 | 0 | 0 | 18.1 | 9 | 8 | 8 | 0 | 0 | 14 | 26 | 1 | 12.8 | .141 |
| | Batavia | 1-0 | 1.13 | 7 | 0 | 0 | 0 | 3 | 8.0 | 5 | 2 | 1 | 0 | 1 | 2 | 11 | 0 | 12.4 | .200 |
| | GCL Marlins | 0-0 | 9.00 | 1 | 0 | 0 | 0 | 0 | 1.0 | 1 | 1 | 1 | 0 | 1 | 2 | 1 | 0 | 9.0 | .250 |
| 2014 | Jupiter | 1-6 | 5.09 | 46 | 0 | 0 | 0 | 3 | 58.1 | 59 | 36 | 33 | 3 | 7 | 25 | 47 | 6 | 7.3 | .266 |
| 2015 | Greensboro | 0-0 | 0.00 | 5 | 0 | 0 | 0 | 1 | 5.1 | 3 | 0 | 0 | 0 | 0 | 1 | 6 | 0 | 10.1 | .150 |
| 2016 | GCL Marlins | 0-0 | 6.35 | 6 | 2 | 0 | 0 | 0 | 5.2 | 4 | 4 | 4 | 0 | 1 | 6 | 3 | 2 | 4.8 | .200 |
| Minor | League Totals | 3-9 | 4.38 | 79 | 2 | 0 | 0 | 7 | 96.2 | 81 | 51 | 47 | 3 | 10 | 50 | 94 | 9 | 8.8 | .228 |

| PLAYER | AGE | FIRST GAM |
|---------------|--------------------|------------------------------------|
| Jim Manning | 18 years, 268 days | April 15, 1962 vs. Los Angeles-Al |
| Gary Dotter | 19 years, 34 days | September 10, 1961 vs. Kansas City |
| Bert Blyleven | 19 years, 60 days | June 5, 1970 vs. Washingtor |
| Paul Ratliff | 19 years, 81 days | April 14, 1963 vs. Kansas City |
| Rich Garces | 19 years, 123 days | September 18, 1990 vs. Kansas City |
| Dave Boswell | 19 years, 242 days | September 18, 1964 vs. Bostor |
| Jim Roland | 19 years, 280 days | September 20, 1962 vs. Detroit |
| Gerry Arrigo | 20 years, 0 days | June 12, 1961 vs. Bostor |
| Rick Dempsey | 20 years, 10 days | September 23, 1969 at Kansas City |
| Butch Wynegar | 20 years, 26 days | April 9, 1976 vs. Texas |

BENCH COACH

NAMED BENCH COACH ON NOVEMBER 8, 2021

B/T: | /|

BORN: 11/28/1980 in Smithville, MO

RESIDES: Smithville, MO SCHOOL: University of Missouri

PERSONAL: Jayce Michael Tingler., wife, Callie., sons, Gabe (12/30/11) and Gio (11/26/13), attended Smithville (MO) High School where he played baseball and basketball, and in his senior year, he earned USA Today All-American honorable mention recognition in baseball and a McDonald's All-American nomination in basketball...he still owns the Smithville school records for points, assists, steals and 3-pointers...played baseball collegiately at the University of Missouri and earned a degree in communications...played with Ian Kinsler at Mizzou in 2003 and with Albert Pujols in the summer ball Jayhawk League for the Hays Larks when Pujols moved to Missouri in the late '90s...his parents, Diana and Steve, were both college basketball players...Diana also played college softball and went on to coach high school basketball, track and softball for 30 years en route to her induction into the Missouri Sports Hall of Fame in 2017...Steve is an inductee in the Missouri High School Fastpitch Coaches Association Hall of Fame, honoring his 20 years coaching softball at the high school and NAIA levels...in his free time. Jayce enjoys physical activities such as CrossFit and Brazilian jiu-jitsu, as well as just being a dad to his two sons...also speaks fluent Spanish.

COACHING CAREER HIGHLIGHTS: 2023 marks fifth season as a major league coach/manager after spending 2020-21 as the San Diego Padres manager, a position he was named to on October 28, 2019...led Padres to the best winning percentage in franchise history (37-23, .617%) in his first season as a major league manager in 2020...finished second in voting for National League Manager of the Year in 2020, receiving six first-place votes and 71 points overall...Marlins' skipper Don Mattingly won the award, receiving 20 first place votes and 124 points...spent 13 seasons (2006-18) with the Texas Rangers, including serving as the major league player development field coordinator in 2019...moved to the front office for two years to assume the role of assistant general manager (2017-18), overseeing the club's player development system before returning to the dugout as bench coach to end the 2018 season...was field coordinator in 2015-16, serving as the outfield and baserunning coach for the ML coaching

| PROFESS | SIONAL COACHING/MANAGING TIMELINE |
|---|--|
| 2022-23 2020-21 2019 2018 2017-18 2015-16 2012-14 2011 | MINNESOTA BENCH COACH SAN DIEGO MANAGER Texas ML Player of Development Field Coordinator TEXAS BENCH COACH Texas Assistant General Manager TEXAS FIELD COORDINATOR Texas Minor League Field Coordinator Texas Coordinator of Instruction |
| 2008-09 | Texas Arizona League ManagerTexas Dominican Summer League ManagerTexas Dominican Summer League Hitting Coach |

staff when the Rangers captured back-to-back AL West division titles...prior to his initial stint on the big-league staff, Tingler spent three years (2012-14) as the Rangers' minor league field coordinator, overseeing all on-field instruction for farm players, as well as organizing spring training and the instructional league...prior to serving as coordinator of instruction for the club's Arizona and Dominican Republic operations in 2011, he spent three seasons as manager in the Dominican Summer League (2008-09) and Arizona League (2010), leading all three of his squads to firstplace finishes and a collective 124-62 (.667) record...in 2006, with Tingler's player career nearing its end, A.J. Preller, the then-Rangers director of professional and international scouting, asked him if he would help the Rangers start their Dominican League team in 2007...at the time of his hiring in San Diego, Tingler was managing Escogido in the Dominican Winter League, where the Leones' 9-1 record sat atop the standings,

PLAYING CAREER: Selected by the Toronto Blue Jays in the 10th round of the 2003 First-Year Player Draft out of the University of Missouri... the left-handed outfielder played parts of four minor league seasons with Toronto (2003-05) and Texas (2006), batting .271 (400-1477) with 49 doubles, nine triples, three home runs, 111 RBI, 248 runs, 20 stolen bases, 221 walks and just 95 strikeouts...named a Florida State League All-Star in 2004 before being selected by the Rangers in the Triple-A phase of the 2005 Rule 5 Draft. (A.J. Preller, then the Texas Rangers' director of professional and international scouting, selected Tingler in the Rule 5 Draft.)...earned California League All-Star honors in his lone season in the Texas system in 2006...named a Collegiate Baseball Freshman All-American in 2000 for Mizzou, finishing his Tigers' career as the school's all-time leader in hits, walks and runs.

| | TINGLER'S PLAYING RECORD | | | | | | | | | | | | | | | | | | |
|-------|--------------------------|------|-----|------|-----|-----|----|----|----|-----|----|----|----|-----|----|----|----|------|------|
| YEAR | CLUB | AVG | G | AB | R | Н | 2B | 3B | HR | RBI | SH | SF | НВ | BB | SO | SB | CS | OBP | OPS |
| 2003 | Pulaski | .287 | 62 | 223 | 49 | 64 | 13 | 1 | 1 | 23 | 7 | 4 | 6 | 46 | 14 | 6 | 2 | .416 | .783 |
| | Auburn | .238 | 7 | 21 | 5 | 5 | 1 | 0 | 0 | 1 | 0 | 0 | 0 | 4 | 0 | 0 | 0 | .360 | .646 |
| 2004 | Dunedin | .251 | 118 | 447 | 77 | 112 | 15 | 2 | 1 | 36 | 6 | 4 | 16 | 74 | 25 | 3 | 5 | .373 | .673 |
| 2005 | Dunedin | .265 | 121 | 465 | 67 | 123 | 16 | 3 | 1 | 28 | 3 | 4 | 13 | 53 | 31 | 2 | 2 | .353 | .672 |
| 2006 | Bakersfield | .330 | 56 | 224 | 40 | 74 | 4 | 3 | 0 | 17 | 6 | 0 | 4 | 36 | 16 | 5 | 7 | .432 | .807 |
| | Frisco | .227 | 25 | 97 | 10 | 22 | 0 | 0 | 0 | 6 | 4 | 0 | 3 | 8 | 9 | 4 | 2 | .306 | .532 |
| Minor | League Totals | .271 | 389 | 1477 | 248 | 400 | 49 | 9 | 3 | 111 | 26 | 12 | 42 | 221 | 95 | 20 | 18 | .378 | .701 |

| | | TIP | NGLER'S RECORD AS MANAGER | l ' | ļ ' | | |
|-------|----------------------------------|-------------------------|----------------------------|-----|------|------|--|
| YEAR | CLUB | LEAGUE | POSITION | WON | LOST | PCT. | |
| 2008 | DSL Rangers | Dominican Summer League | 1st in Division | 46 | 23 | .667 | |
| 2009 | DSL Rangers | Dominican Summer League | 1st in Division | 47 | 15 | .758 | |
| | AZL Rangers | Arizona League | 1st in Division | 31 | 24 | .564 | |
| 2020 | San Diego | National League | 2nd in NL West (Wild Card) | 37 | 23 | .617 | |
| 2021 | San Diego | National League | 3rd in NL West | 79 | 83 | .488 | |
| Minor | League Totals | | | 124 | 62 | .667 | |
| Major | Jajor League Totals 116 106 .523 | | | | | | |

PERSONAL: Thomas Gray Watkins Jr., married his wife, Courtney, in the 2021-22 offseason, 1998 graduate of Riverdale (FL) High School, cousin of NFL wide receiver Sammy Watkins...in 2020, established the Tommy Watkins Foundation, a 501(c)(3) organization dedicated to giving back to the communities that supported him throughout his childhood and career (tommywatkins.org)...in conjunction with the Twins and Hormel Foods, for each Twins homer hit in July 2021, the foundation donated 10 backpacks full of school supplies to the Boys & Girls Clubs of the Twin Cities (totaling 400 backpacks), part of its "Bombas for Backpacks" initiative...in 2022, partnered with Every Meal, a Minnesota organization working to fight childhood hunger in the Twin Cities by filling gaps in food access children face during weekends, summers and extended school breaks.

COACHING CAREER HIGHLIGHTS: 2023 marks 14th season coaching/managing at some capacity in the Twins organization, fifth at the major league level...spent three seasons as Minnesota's first base coach from 2019-21 prior to shifting to third base coach in 2022...also assists Baldelli in outfield instruction...managed Low-A Cedar Rapids in 2017 to a record of 75-65 and a second place finish; lost in the semifinals to Quad Cities.

B/T: R/R

BORN: 6/18/1980 in Fort Myers, FL

PLAYING CAREER: Had contract selected August 8, 2007 by Minnesota after spending 10 years in the

MR. MAYOR

OUTFIELD

Tommy is nicknamed "The Mayor" in his hometown of Fort Myers, Florida. On January 22, 2019, he was given the key to the city and they declared it Tommy Watkins Day.

PROFESSIONAL COACHING/MANAGING TIMELINE 2022-23 MINNESOTA THIRD BASE COACH 2019-21 MINNESOTA FIRST BASE COACH Double-A Chattanooga Manager 2018..... 2017. ...Low-A Cedar Rapids Manager Double-A Chattanooga Hitting Coach .Low-A Beloit/Cedar Rapids Hitting Coach

SCHOOL: Riverdale High School (Fort Myers, FL)

Twins minor league system...made major league debut as pinch-hitter August 10, 2007 at Los Angeles-AL...singled off Jarrod Washburn for first career hit August 15, 2007 at Seattle...suffered lower abdominal muscle strain August 23, 2017 and was on the Injured List the remainder of that season; never returned to the major leagues...selected by Minnesota in the 38th round of the 1998 First-Year Player Draft; signed by scout Brad Weitzel.

RESIDES: Fort Myers, FL

| | WATKINS' PLAYING RECORD | | | | | | | | | | | | | | | | | | |
|-------|-------------------------|------|-----|------|-----|-----|-----|----|----|-----|----|----|----|-----|-----|----|----|------|------|
| YEAR | CLUB | AVG | G | AB | R | Н | 2B | 3B | HR | RBI | SH | SF | HB | BB | SO | SB | CS | OBP | OPS |
| 1998 | GCL Twins | .219 | 33 | 73 | 8 | 16 | 5 | 0 | 0 | 8 | 1 | 1 | 0 | 9 | 11 | 5 | 0 | .301 | .589 |
| 1999 | GCL Twins | .263 | 49 | 152 | 30 | 40 | 10 | 0 | 1 | 12 | 7 | 1 | 2 | 28 | 21 | 4 | 4 | .383 | .731 |
| 2000 | Elizabethton | .221 | 37 | 113 | 15 | 25 | 2 | 1 | 0 | 15 | 2 | 2 | 2 | 14 | 23 | 4 | 1 | .313 | .570 |
| 2001 | Quad Cities | .230 | 73 | 191 | 31 | 44 | 9 | 0 | 2 | 16 | 6 | 1 | 2 | 28 | 36 | 4 | 2 | .333 | .642 |
| 2002 | Fort Myers | .234 | 94 | 269 | 38 | 63 | 10 | 0 | 2 | 24 | 7 | 2 | 3 | 29 | 46 | 10 | 5 | .314 | .607 |
| 2003 | Fort Myers | .259 | 104 | 347 | 53 | 90 | 9 | 2 | 1 | 35 | 8 | 3 | 5 | 34 | 44 | 11 | 5 | .332 | .637 |
| 2004 | New Britain | .267 | 116 | 397 | 64 | 106 | 21 | 1 | 8 | 47 | 12 | 4 | 5 | 45 | 77 | 20 | 9 | .346 | .731 |
| 2005 | New Britain | .229 | 116 | 319 | 50 | 73 | 19 | 0 | 4 | 24 | 13 | 0 | 5 | 31 | 65 | 12 | 7 | .307 | .633 |
| 2006 | New Britain | .218 | 32 | 101 | 9 | 22 | 2 | 1 | 0 | 8 | 2 | 0 | 1 | 10 | 26 | 3 | 1 | .295 | .552 |
| | Rochester | .276 | 60 | 174 | 25 | 48 | 10 | 0 | 4 | 23 | 5 | 1 | 1 | 18 | 25 | 7 | 2 | .345 | .748 |
| 2007 | Rochester | .272 | 110 | 349 | 53 | 95 | 22 | 0 | 8 | 49 | 7 | 3 | 4 | 39 | 63 | 12 | 7 | .349 | .753 |
| | MINNESOTA | .357 | 9 | 28 | 2 | 10 | 0 | 0 | 0 | 0 | 0 | 0 | 0 | 4 | 4 | 1 | 0 | .438 | .795 |
| 2008 | Rochester | .219 | 76 | 233 | 32 | 51 | 9 | 3 | 1 | 18 | 5 | 0 | 2 | 25 | 31 | 5 | 4 | .300 | .596 |
| 2009 | Rochester | .248 | 59 | 129 | 18 | 32 | 6 | 0 | 0 | 11 | 5 | 1 | 0 | 11 | 21 | 2 | 3 | .305 | .600 |
| Minor | League Totals | .248 | 959 | 2847 | 426 | 705 | 134 | 8 | 31 | 290 | 80 | 19 | 32 | 321 | 489 | 99 | 50 | .329 | .662 |
| Major | League Totals | .357 | 9 | 28 | 2 | 10 | 0 | 0 | 0 | 0 | 0 | 0 | 0 | 4 | 4 | 1 | 0 | .438 | .795 |

| | WATKINS' RECORD AS MANAGER | | | | | | | | | | | |
|-------|----------------------------|-----------------|--------------------------------------|-----|------|------|--|--|--|--|--|--|
| YEAR | CLUB | LEAGUE | POSITION | WON | LOST | PCT. | | | | | | |
| 2017 | Cedar Rapids | Midwest League | 2nd in first half/2nd in second half | 75 | 65 | .536 | | | | | | |
| 2018 | Chattanooga | Southern League | 3rd in first half/5th in second half | 65 | 72 | .474 | | | | | | |
| Minor | League Totals | | | 140 | 137 | .505 | | | | | | |



MIKE HERMAN SENIOR DIRECTOR, TEAM TRAVEL



Mike Herman, who was promoted to Senior Director of Team Travel in January 2020, begins his 25th season with the Twins and 12th in Team Travel. He is responsible for planning and implementing the club's travel needs, including the negotiations of an air charter agreement, ground transportation and hotel accommodations for the netrire traveling party during spring training, the regular season and postseason. He also oversees player and staff game-day ticket requests, and serves as the club's primary scheduling contact with Major League Baseball.

Herman began his career with the Twins as a Media Relations Intern in 1999 before being hired full-time as a Media Relations Assistant at the start of the 2000 season. He also held the positions of Assistant Manager of Media Relations (2001-03) and Manager of Media and Player Relations (2004-06). He was named Director of Baseball Communications in 2007 and served in that role until being named Director of Team Travel in June 2012. He was the recipient of the 2022 Donald Davidson Travel Director of the Year Award, which is voted on by the 30 Club Travel Directors in MLB.

After graduating from Hopkins (MN) High School, Herman attended St. Olaf College, where he played baseball and graduated in 1998 with a degree in communications.

Mike, his wife, Brittany, and their sons, Cole and Chase, reside in Plymouth, MN.



JEREMY RAADT SENIOR DIRECTOR, BASEBALL SYSTEMS



Jeremy Raadt was promoted to Senior Director, Baseball Systems in January 2022. He joined the Twins in 2014 as the club's first baseball systems developer. Jeremy graduated from Bethel University with degrees in computer science, business finance and small business management.

Raadt's responsibilities include leading the club's baseball systems team as they develop applications and software for use across all areas of the baseball operations department, from player development and scouting to analytics.

He joined the Twins in 2014 after serving as Vice President of Engineering at MinuteBids from 2012-14. Prior to that, he worked as a software engineer for Access Genetics (2006-12), as web master at his alma mater (2003-06) and as a software developer for Gearworks (1996-2002).



AMANDA DALEY DIRECTOR, PLAYER EDUCATION



Amanda Daley was promoted to Director, Player Education in November 2022. She joined the Twins in 2007 after spending three years working at Pohlad Companies. She began working in amateur scouting and facilitating the administration of the amateur draft, while also working with international scouts and administrative staff in the academies in Latin America. Amanda grew to take on responsibilities in budgeting and player and staff immigration, while also working with the player education effort. She will solely focus on this role going forward, supporting players

in their high school equivalency, English language proficiency, life skills, and continuing education.

Amanda graduated from Winona State University with majors in communication studies and Spanish. She and her husband, Sam, reside in Maplewood, MN.



FRED GUERRERO
DIRECTOR. LATIN AMERICA SCOUTING AND U.S. INTEGRATION



Fred Guerrero began his career with the Twins in 2004 as Dominican Scout Supervisor, signing players like Luis Arraez, Yennier Cano, Danny Santana, Jorge Polanco and Miguel Sanó.

Guerrero's responsibilities include traveling around Latin America to scout and sign young talent to be developed in the Twins Dominican Republic Academy.

He was promoted to his current role in 2014 and has since signed Brusdar Graterol, Edwar Colina and Yunior Severino, while helping in the acquisition of Adalberto Mejía, Steven Moya, Jorge Alcala, Gilberto Celestino and Jhoan Duran.

Guerrero graduated from Cañada College in Redwood City, CA.

Fred and his wife, Anny, have three sons, David, Samuel and Gabriel, and make their home in Fort Myers, FL.



SEAN HARLIN DIRECTOR, BASEBALL TECHNOLOGY



Sean Harlin begins his 32nd year with the Twins and sixth in his current role, a position he was named to in January 2018. Harlin attended St. John's University in Collegeville, MN, where he received his B.A. in English.

In his role as Director of Baseball Technology, Harlin is responsible for researching, selecting and implementing new baseball technologies for use in the major leagues, player development and scouting; overseeing the Twins' major league and minor league baseball technology programs; and serving as the liaison for baseball operations on construction projects.

Harlin began his career with the Twins in 1992 as an office services assistant until joining the Twins media relations department, where he served as Manager of Media Relations from 1994-2005. He was the Director of Major League Video from 2006-17.

Sean, his wife, Andrea, and their son, Tadhg, reside in Eagan, MN.



DREW MACPHAIL DIRECTOR, PLAYER DEVELOPMENT



Drew MacPhail is entering his fourth year with the Minnesota Twins. He was promoted to Director of Player Development in October 2022. Prior to that, he spent three years as Assistant Director of Player Development. He is responsible for overseeing all minor league players and staff, as well as implementing holistic development initiatives designed to help Twins' minor league players maximize their potential.

Prior to joining the Twins, Drew worked for four years in the Los Angeles Dodgers' front office in player development.
While with the Dodgers, he worked on a variety of organizational initiatives, including collaborating on developmental player plans and helping oversee joint R&D/PD coaching initiatives.

MacPhail is a proud alum of Claremont McKenna College, where he graduated with a degree in economics in 2015.



BRIAN MALONEY DIRECTOR, MINOR LEAGUE & HIGH PERFORMANCE OPERATIONS



Brian Maloney begins his 18th season with the Twins. He was promoted to Director, Minor League & High Performance Operations in November 2022. His responsibilities include creating minor and major league player contracts and executing all major league player transactions. He works as a conduit to Major League Baseball on administrative matters. He also produces and manages all minor league budgets. Additionally, he serves as the day-to-day contact with the club's minor league affiliates and ensures the Twins remain compliant with all minor league policies.

Brian began his career with the Twins in 2006 at the Fort Myers, FL complex. He worked in Florida Operations for 13 years, assisting with planning and overseeing construction of the upgrades to the Lee County Sports Complex and stadium, including the Twins' Player Development Academy, He also worked on the planning and completion of the Twins' Dominican Academy, which opened in 2017.

Maloney attended the University of Connecticut, where he played baseball and graduated in 2005 with a degree in finance. Brian, his wife, Emily, and their children, Andrew and Molly, reside in Plymouth, MN.



DANE SORENSEN DIRECTOR, BASEBALL RESEARCH



Dane Sorensen joined the Twins in December 2021 as Director, Baseball Research, after working with the club's research and development group as a part-time consultant for two years. He is a native of Apple Valley, MN.

In his current role, Dane oversees the club's research subgroups, working closely on both the technology, and research and development sides. He has prior baseball experience with the St. Louis Cardinals, where he served as a Quantitative Analyst from 2012-16 and as Director of Baseball Development from 2017-19. In between his stints in baseball, he worked

as a Senior Data Analyst for Be The Match and as a Principal in Data and Analytics at Slalom, a consulting firm.

Sorensen earned his B.S. in math from Lawrence University and his master's degree in informatics from Indiana University.

Dane and his wife, Andrea — an economics professor at the University of St. Thomas — have one daughter, Rozzi, and reside in St. Paul, MN.



BRAD STEIL DIRECTOR, PRO PLAYER PROGUREMENT



Brad Steil begins his 23rd year in the Twins organization and sixth as Director of Pro Player Procurement. He spent five seasons as Twins Director of Minor League Operations, after spending the previous five seasons as Director of Baseball Operations. Steil's duties include management of pro personnel staff, coordination of player evaluation philosophies, and assisting Derek Falvey and Thad Levine with personnel decisions.

Steil was hired as the Administrative Assistant for Scouting in 2001 and was promoted to Baseball Operations Assistant in July 2003. He was named Assistant Director of Baseball Operations in January 2006 and was eventually promoted to Director of Baseball Operations in September 2007.

Steil is a native of Litchfield, MN, and graduated magna cum laude from Concordia College (Moorhead) in 1999. He also attended the St. Thomas Graduate School of Business (1999-2000).

Brad and his wife, Megan, and daughters, Aubrey and Josie, reside in Medina, MN.



MICHAEL CUDDYER SPECIAL ASSISTANT, BASEBALL OPERATIONS



Michael Cuddyer joined the Twins front office on November 28, 2016. Cuddyer, 43, was drafted by Minnesota in the first round of the 1997 First-Year Player Draft and played 15 seasons in the major leagues, including 11 seasons with the Twins from 2001-11. He also played three seasons in Colorado and one with New York-NL, winning the NL batting title for the Rockies with a .331 batting average in 2013.

Cuddyer's responsibilities include, but are not limited to, helping position player development by focusing on transition programs and teaching an understanding of major league expectations, environment and culture. He also is involved in the amateur draft process and is a resource for player acquisitions.

The former outfielder played a key role on six different Twins AL Central Division championship teams. The two-time All-Star (2011 with the Twins and 2013 with the Rockies) played 1,139 career games in a Twins uniform, hitting 141 home runs with 580 RBI. He ranks ninth on the Twins all-time list in doubles (239), 11th in RBI (580) and 12th in hits (1,106), Cuddyer was inducted into the Twins Hall of Fame in 2017.



LATROY HAWKINS SPECIAL ASSISTANT, BASEBALL OPERATIONS



LaTroy Hawkins joined the Twins front office on November 28, 2016. Hawkins, 50, was drafted by the Twins in the seventh round of the 1991 First-Year Player Draft and played 21 seasons in the major leagues, with 11 different teams. Hawkins' responsibilities include, but are not limited to, contributing to the development of the organizational pitching

philosophies used in the selection and development of all players. He contributing to the development of the organizational pitching philosophies used in the selection and development of all players. He contributes to the amateur scouting process and trade deadline preparation meetings. Additionally, Hawkins occasionally serves as an analyst for Twins television broadcasts.

He pitched nine seasons in Minnesota from 1995-2003, appearing in 366 games. The Gary, IN native ranks 10th on

baseball's all-time list in games, appearing in 1,042 total over his 21-year career and 60-plus in 10 different seasons. Hawkins is one of 13 relievers in baseball history to record at least one save against all 30 teams. He was a set-up man on two-straight Twins AL Central Division championship teams in 2002 and 2003, posting an ERA of 2.13 in 65 games in '02 and 1.86 in 74 games in '03. In January 2018, he was inducted into the Indiana High School Baseball Coaches Association Hall of Fame.



TORII HUNTER
SPECIAL ASSISTANT, BASEBALL OPERATIONS



Torii Hunter joined the Twins front office on November 28, 2016. Hunter, 47, was drafted by the Twins in the first round of the 1993 First-Year Player Draft and played 19 seasons in the major leagues, including 12 for Minnesota from 1997-2007 and again in 2015. Additionally, he played five seasons for Los Angeles-AL and two for Detroit.

Hunter's responsibilities include, but are not limited to, emphasizing organizational culture and major league environment, and spending time with the major league team and baseball operations decision-making staff. He is involved in the amateur draft process, scouting, minor leagues and trade deadline preparation.

He helped lead the Twins to three-consecutive AL Central Division titles in 2002, 03 and '04, then again in '06. In 2002, Hunter became the first Twin since Kirby Puckett (1995) to start an All-Star Game. He finished his Twins career playing in 1,373 games, with 1,343 hits, 281 doubles, 26 triples, 214 home runs, 792 RBI, 739 runs scored, 354 walks and 128 stolen bases.

A former outfielder and five-time AL All-Star with the Twins, Angels and Tigers, Hunter won nine Rawlings Gold Glove Awards and two Louisville Slugger Silver Slugger Awards over his 19-year career. He completed his Twins career ranking fifth on the club's all-time list in home runs, sixth in RBI and extra-base hits (521), and seventh in games, hits, doubles, runs and total bases (2,318). Additionally, he was named one of the "50 Greatest Twins" in 2010 and named to the "All-Metrodome" Team in 2009. Hunter was inducted into the Twins Hall of Fame in 2016.



JUSTIN MORNEAU
SPECIAL ASSISTANT. BASEBALL OPERATIONS



Justin Morneau joined the Twins front office on January 17, 2018. Morneau, 41, was drafted by the Twins in the third round of the 1999 First-Year Player Draft and played 14 seasons in the major leagues, including 11 seasons with the Twins from 2003-13. He also played for Pittsburgh, Colorado and Chicago-AL from 2013-16.

The former first baseman played a key role on three different Twins AL Central Division championship teams and won the American League Most Valuable Player Award in 2006. The four-time All-Star played 1,278 games in a Twins uniform, hitting .278 with 221 home runs and 860 RBI. He was elected to the Twins Hall of Fame in 2020 and inducted

in 2021. Also, he was inducted into the Rochester Red Wings Hall of Fame in July 2022.

Morneau's responsibilities include, but are not limited to, helping position player development by focusing on transition programs and teaching an understanding of major league expectations, environment and culture. He is also involved in the amateur draft process and as a resource for player acquisitions. Additionally, Morneau serves as an analyst for Twins television broadcasts.

He also serves as a resource for players and coaches in the mental and fundamental aspects of the game. In his role as Special Assistant, Morneau participates in instructional programs and visits all minor league affiliates throughout the season. He works alongside the Baseball Operations staff and uniformed personnel to ensure development in players' understanding of culture, talent evaluation and organizational vision. In addition, Morneau plays a part in supporting the Twins Territory.



DERON JOHNSON



Deron Johnson has been a member of the Twins organization since January 1994. After working as the Northern California Area Scout, Johnson was promoted to West Coast Supervisor in October 1998 and, on September 13, 2007, he was promoted to Director of Scouting for the Twins. In December 2016, he was named to his current role of Senior Advisor of the Scouting Department. In his position, Johnson scouts the best talent in the domestic and international amateur markets and assists the Professional Scouting Department by undertaking targeted minor and major league scouting assignments. Additionally, he spends the summer months evaluating all levels of the Twins minor league affiliates.

Johnson was born and raised in Vallejo, CA, and graduated from St. Mary's College in Moraga, CA, with a B.A. in liberal arts in 1991. Prior to joining the Twins, Johnson played three minor league seasons as an outfielder in the Pittsburgh Pirates organization from 1988-90. He served as the assistant baseball coach and recruiting coordinator for the University of San Francisco from 1992-93. In addition, Johnson has covered minor league and major league teams and works with the club's advance team.

Deron and his wife, Alecia, have four children, Ashley (Carrino), Alexis, Deron Jr. and Dominique, and one grandchild, Autumn Carrino. They reside in Sacramento, CA.



PAUL MOLITOR



Paul Molitor joined the Twins front office during the 2021 season. The National Baseball Hall of Famer played 21 seasons with Milwaukee (1978-92), Toronto (1993-95) and Minnesota (1996-98).

Molitor's responsibilities include assisting the baseball operations department with minor league instruction during both minor league spring training and at the Twins' affiliates during the regular season.

He managed the Twins for four seasons from 2015-18 (305-343, .471) and was named the American League Manager of the Year in 2017 after guiding the Twins to a record of 85-77 and an American League Wild Card berth. Prior to his time as manager, he was an assistant coach for the Twins in 2014, minor league baserunning/infield coordinator for the Twins in 2003 and from 2005-13, hitting coach for Seattle in 2004 and bench coach for Minnesota from 2000-01.

The St. Paul native was inducted into the National Baseball Hall of Fame in 2004 (first ballot) and is one of just seven players in baseball history (Ty Cobb, Honus Wagner, Eddie Collins, Lou Brock, Rickey Henderson and Ichiro Suzuki) to amass at least 3,000 hits, 500 stolen bases and a 300 batting average-or higher. The University of Minnesota alumnus (1975-77) was originally drafted by the Brewers with the third overall pick in the 1977 First-Year Player Draft and ranks 10th on baseball's all-time list in hits (3,319), 15th in doubles (605), 16th in at-bats (10,835), 20th in runs (1,782), 35th in games (2,683) and 39th in stolen bases (504). He was named to seven AL All-Star teams (1980, '85, '88, '91, '92, '93 and '94), won four Louisville Silver Slugger Awards (1987, '88, '93 and '96), won both the Branch Rickey Award and Players Choice Man of the Year Award in 1998, and was named World Series Most Valuable Player for the 1993 Toronto Blue Javs.

TWINS SUPPORT STAFF



ROD McCORMICK



Rod McCormick begins his 30th season with the Twins and 17th as the club's Equipment Manager. McCormick joined the Twins as a ball boy in 1994 and became the Home Clubhouse Assistant in 1998. He was named home Clubhouse Manager in April 2007.

A graduate of Minnetonka (MN) High School, McCormick attended the University of Minnesota from 1993-96. He oversees the upkeep of all team and personal player equipment, and the movement of equipment during spring training and all regular season and Postseason roadtrips.

Rod, wife, Kristen, and twin sons, Charlie and Parker, reside in Minnetonka, MN.



MARCUS MCKENZIE VISITING CLUBHOUSE MANAGER



Marcus McKenzie enters his 13th season with the Twins and sixth as Visiting Clubhouse Manager. He joined the Twins as a clubhouse attendant in 2011 and became the Visiting Clubhouse Assistant in 2012. He was named the Visiting Clubhouse Manager in January 2018, overseeing upkeep of visiting team needs and the movement of equipment in and out of Target Field.

A 2003 graduate of Minnetonka (MN) High School, McKenzie played one year of baseball at the University of New Orleans in 2004, before transferring to the University of Minnesota to play baseball, graduating with a communications

degree in 2007. He played four seasons of independent baseball and joined the Twins in 2011. In 2012, McKenzie received his master's degree in organizational management from Concordia University in St. Paul, while helping his father run the baseball program. In 2017, McKenzie was named Associate Head Baseball Coach at Concordia St. Paul. He has also worked in the visiting locker room for the Minnesota Vikings since September 2000. Marcus, wife, Katie, and daughter, Madison, reside in Lakeville, MN.

TWINS PERFORMANCE STAFF



NICK PAPARESTA HFAN ATHI FTIC TRAINFR



Nick Paparesta enters his first season with the Twins after 12 seasons as the Oakland A's head athletic trainer, Prior to that, Paparesta served as the Tampa Bay Rays assistant athletic trainer for three seasons.

A native of North Fort Myers, FL, Paparesta spent five years in the Rays organization. He joined Tampa Bay in 2006 as minor league head athletic trainer and rehabilitation coordinator, overseeing all minor league athletic trainers and rehabilitation with minor league players in that role for two seasons. He was promoted to the major league level in 2008 and was a member of Tampa Bay's American League championship team that year.

Prior to his stint with the Rays, Paparesta worked in the Cleveland organization for 11 seasons, including four years with Triple-A Buffalo. He is a graduate of Baldwin-Wallace College in Berea, OH, and holds certifications by the National Athletic Trainers' Association (NATA).

In 2009, Paparesta shared honors with Ron Porterfield and Paul Harker of the Tampa Bay Rays as "Major League Athletic Training Staff of the Year." He was selected by PBATS to serve as the head athletic trainer for the American League team at the 2017 Major League Baseball All-Star Game in Miami, FL, In 2018, Paparesta shared honors with Jeff Collins and Brian Schulman of the Oakland A's as "Major League Athletic Training Staff of the Year."

He resides in, Queen Creek, AZ, with his wife, Kristel, and two children, Noah and Alaina.



MASAMICHI ABE ASSISTANT ATHLETIC TRAINER



Masamichi "Masa" Abe begins his sixth season in the Twins organization as Assistant Athletic Trainer. Abe attended the University of Arkansas, where he received his M.S. in biomechanics and his B.S. in exercise science.

He spent his previous seven seasons as an athletic trainer at some capacity in the Arizona Diamondbacks organization, spending 2016-17 with Triple-A Reno, 2014-15 with Double-A Mobile, 2013 with High-A Visalia, 2012 with Rookie-Missoula and 2011 with the AZL Diamondbacks.

He also trained for the Japanese Team during the World Baseball Classic in 2017 and in the Arizona Fall League in 2013 and '14. He was named 2017 Pacific Coast League Athletic Trainer of the Year, a 2013 Professional Baseball Athletic Training Society Scholar and 2012 Athletic Trainer of the Year. Masa and his wife, Naomi, and their sons, Kaito and Sota, make their home in Hiroshima, Japan.



JASON KIRKMAN ASSISTANT ATHLETIC TRAINER



Jason Kirkman is in his fourth season in the Twins organization and second as Assistant Athletic Trainer with the major league club. He served as the Triple-A St. Paul Saints athletic trainer in 2021 and was slated to have the same role with Rochester in 2020 prior to the cancellation of the minor league season.

Kirkman has spent the last 19 years as an athletic trainer in baseball. He began with the Philadelphia Phillies, working with Short-A Batavia (2003), Low-A Lakewood (2004-05), Double-A Reading (2007), Triple-A Lehigh Valley

(2008-11) and High-A Clearwater (2012-13). He spent one season with Atlanta (Gulf Coast Braves, 2014) before moving to the Los Angeles-NL organization and working for High-A Rancho Cucamonga (2015-16) — where he was the California League Athletic Trainer of the Year in 2016 followed by stints with Double-A Tulsa (2017) and Triple-A Oklahoma City (2018).

Jason earned his B.S. from Boise State University and his Master's of Health Sciences from Nova Southeastern University. He resides in Orlando, FL.



DIRECTOR. STRENGTH AND CONDITIONING



lan Kadish enters his fifth season as the Twins Strength and Conditioning Director after spending 2018 as the Twins Minor League Strength and Conditioning Coordinator. He is based out of the Twins' complex in Fort Myers, FL.

Prior to joining the Twins, he was minor league strength coach for two seasons in the Miami Marlins organization. Before working for the Marlins, Kadish served as an intern for The Ohio State Football Strength and Conditioning program. The 2011 Marshall University graduate played four seasons of professional baseball, three of which were in the Toronto Blue Jays organization. Ian and his wife, Emily, and their two children reside in Fort Myers, FL.



MAJOR LEAGUE STRENGTH AND CONDITIONING COACH



Chuck Bradway enters his sixth year as a Strength and Conditioning Coach in the Twins organization, as well as his second full season as a Major League Strength and Conditioning Coach, after working in Minnesota's minors from 2018-21.

Prior to joining the Twins, Bradway did strength and conditioning internships at the University of Tampa (2016-17) and the University of South Florida (2017), and worked as a strength and conditioning coaching assistant at UT (2017-18). He also served as a strength and conditioning coach at New York University Abu Dhabi from 2013-16. Bradway earned his B.A. from St. Lawrence University and his M.S. in exercise and nutrition science from the University of Tampa.

Chuck resides in Fort Myers, FL.

TWINS PERFORMANCE STAFF



AARON RHODES MAJOR LEAGUE STRENGTH AND CONDITIONING COACH



Aaron Rhodes joined the Twins in November 2021 and enters his second season with the club as a Major League Strength and Conditioning Coach. He obtained his B.S. in exercise science from Lindenwood (MO) University in 2015.

Rhodes spent the previous six seasons in the St. Louis Cardinals organization (2016-21), most recently serving as Minor League Strength and Conditioning Coordinator from 2017-21. He was also a strength and conditioning coach in the Cardinals' minor league system from 2016-17. Prior to joining the Cardinals, he interned with the NHL's St. Louis Blues, worked as an S&C intern at his alma mater — where he worked with former Twins S&C coach Andrea Hayden — and was

a Physical Therapy Technician at Excel Sports and Physical Therapy in the St. Louis area. Aaron, his wife, Kayla, daughter, Aubrielle, and son, Trenton, reside in Godfrey, IL.



KARA LYNCH DIRECTOR, PERFORMANCE NUTRITION



Kara Lynch is entering her fourth season with the Twins organization. She was promoted to the Director of Performance Nutrition prior to the 2021 season after spending one season as the Minor League Dietitian.

Prior to the Twins, Kara was the Director of Sports Nutrition for the University of Delaware from 2017-2019. Lynch also served as the sports dietitian for Florida State University's baseball, softball, and soccer teams in 2016. She completed internships at the University of Alabama and EXOS.

Kara received her undergraduate degree in dietetics from the University of Alabama, completed her dietetic internship through Wellness Workdays, and is currently pursuing a Ph.D. (SETU, Ireland).

She is a registered dietitian through the Commission on Dietetic Registration, a licensed dietitian in the state of Florida, a Sport and Exercise Nutrition Register (United Kingdom), a level one anthropometrist, and a Monash University FODMAP dietitian.

Kara, her husband, John, and daughters, Raygan and Ryley, reside in Naples, FL.



ADAM DIAMOND MAJOR LEAGUE PHYSICAL THERAPIST



Adam Diamond is entering his third season as a Physical Therapist for the Minnesota Twins and fifth in the organization. He was a Minor League Physical Therapist based out of the Fort Myers Complex from 2019-2020.

He came to the Minnesota Twins with two years of experience working in the Division I setting at the University of Louisville as a dual-credential physical therapist and athletic trainer from 2017-2019. In addition to his physical therapy and athletic training experience, he also holds his Certified Strength and Conditioning Specialist certification from the NSCA.

He earned his Doctorate of Physical Therapy from The Ohio State University and a B.S. degree in athletic training from Eastern Kentucky University.

Adam is a native of Somerset, KY, and resides in Fort Myers, FL.

PLAYER AND COACH PRONUNCIATION GUIDE

| ALCALA | AL-cah-lah |
|--------------------|-------------------------------|
| BALAZOVIC | BAL-uh-ZAH-vick |
| BANUELOS | ban-WAY-los |
| BECHTOLD | BECK-told |
| GILBERTO CELESTINO | heel-bear-toe sell-ess-TEE-no |
| COULOMBE | K00-lohm |
| DIAZ | DEE-az |
| | DAWB-nak |
| | J0-ahn D00-rahn |
| | GAL-oh |
| | GRY-ner |
| | HED-rik |
| | hen-REE-kez |
| | KEER-ah-loff |
| | lah-MAR |
| LARNACH | LAR-nick |
| | |

| LAWERYSON | LAW-ra-son |
|---|--------------------|
| MAEDA | mah-EH-dah |
| MAHLE | rhymes with rally |
| | macký |
| MEGILL | meh-GILĹ |
| JOVANI MORAN | jo-vah-nee MOH-ran |
| | OH-burr |
| PADDACK | PAD-ack |
| PAGAN | pah-GAHN |
| SABATO | sah-BAH-toh |
| | SHOW-man |
| | so-LAH-no |
| THIELBAR | THEEL-bar |
| VAZQUEZ | VASS-kez |
| | WINE-der |
| | WALL-ters |
| *************************************** | |

| TW | INS 2023 ROS1 | TER - HOW CONS | TRUCTED | |
|---|---|--|------------------|-------------------------|
| FIRST-YEAR PLAYER DRAFT (18) | VIA TRADE (15) | SIGNED AS FREE AGENT (7) | RULE-5 DRAFT (0) | CLAIMED OFF WAIVERS (2) |
| 2009: | | Max Kepler Jorge Polanco | | |
| 2010: | | | | |
| 2011: | | | | |
| 2012 : Byron Buxton (1st round) | | | | |
| 2013: | | | | |
| 2014: Nick Gordon (1st round) | | | | |
| 2015: Jovani Moran (7th round) | | | | |
| 2016: Jordan Balazovic (5th round) Griffin Jax (3rd round) Alex Kirilloff (1st round) Jose Miranda (Lottery Rd. B) | | | | |
| 2017: Royce Lewis (1st round) Bailey Ober (12th round) | | | | |
| 2018: Ryan Jeffers (2nd round) Trevor Larnach (1st round) Cole Sands (5th round) Josh Winder (7th round) | Jorge Alcala (HOU) Jhoan Duran (ARI) Gilberto Celestino (HOU) | | | |
| 2019: Matt Canterino (2nd round) Brent Headrick (9th round) Edouard Julien (18th round) Louie Varland (15th round) Matt Wallner (1st round) | | | | |
| 2020: | Kenta Maeda (LAD) | Caleb Thielbar | | |
| 2021: | Joe Ryan (TB) Simeon Woods Richardson (TOR) | | | |
| 2022: | Kyle Farmer (CIN) Sonny Gray (CIN) Ronny Henriquez (TEX) Jorge López (BAL) Tyler Mahle (CIN) Chris Paddack (SD) Emilio Pagán (SD) | Carlos Correa Joey Gallo Christian Vázquez | | Trevor Megill (CHC) |
| 2023: | Pablo López (MIA) Michael A. Taylor (KC) | Donovan Solano | | Dennis Santana (ATL) |
| NOTE : LIST INCLUDES 40-MAN ROST | ' 'ER/INJURED LIST AND EX | ' CLUDES NON-ROSTER INV | ITES | |



RHP

H/W: 6-3/203 B/T: R/R
OPENING DAY AGE: 27
BORN: 7/28/1995 in Bajos De Haina, DR

BORN: 7/28/1995 in Bajos De Haina, DR OPTIONS USED: 0 of 3
RESIDES: Santo Domingo, DR CONTRACT STATUS: Signed thru 2023

M.L. SERVICE: 3 years, 14 days

PERSONAL: Jorge Luis Alcala (pronounced AL-cah-lah)...Instagram: @jorge_luis_alcala28...hobbies include playing dominoes and going to the beach.

CAREER HIGHLIGHTS: Earned first major league save in final 2021 appearance, on October 3 at Kansas City (1.1 IP, 3 K)...ranked the 23rd-best prospect in the Twins' system as of September 14, 2019 by MLB.com, and 19th by Baseball America...made major league debut September 21, 2019 vs. Kansas City, pitching 0.2 scoreless innings with one hit and one walk...recorded first major league win August 18, 2020 vs. Milwaukee, pitching 2.0 scoreless innings in a 4-3, 12-inning Twins victory...named No. 11 prospect in Twins system by MLB.com in 2018...named 18th-best prospect in Astros system by MLB.com in 2017.

POSTSEASON CAREER: Has not appeared at major league level.

2022

- * Made Twins Opening Day roster for second time in career and second consecutive season.
- Made two scoreless appearances on April 8 and 10 vs. Seattle, during the Twins' first series, pitching 2.1 innings (2 BB, 2 K).
- Placed on 10-day Injured List on April 12 with right elbow inflammation...underwent surgery on right elbow...transferred to 60-day IL on April 23.
- Made one rehab appearance on June 1 with Low-A Fort Myers but had a setback and was shut down for rest of season.

2021: Made Twins Opening Day roster for first time in career...nine of first 12 appearances were scoreless from April 4-May 5, posting a 2.92 ERA (12.1 IP, 4 ER) and a .150 (6-for-40) opponent batting average with two walks and 12 strikeouts in that span...posted opponent batting averages of .147 (5-for-34) with 11 strikeouts in nine April games and .194 (6-for-31) with six strikeouts in 11 May games... placed on 10-day Injured List on August 9 with right triceps tendinitis; reinstated August 27...struck out at least one batter in 19-consecutive appearances (27 total K) from July 27-end of season, the longest run by a Twins reliever on the season...16 of his final 19 appearances were scoreless, from July 27-end of season...went 1-2, 0.82 ERA (22.0 IP, 2 ER) with one save, seven holds, three walks, 27 strikeouts, a .153 (11-for-72) opponent batting average and a 0.64 WHIP in that span...went 1-3, 323 ERA (30.2 IP, 11 ER) with an opponent average of .173 (18-for-104) in 30 away games, compared to 2-3, 4.66 ERA (29.0 IP, 15 ER) with an opponent average of .255 (27-for-106) in 29 home games...

TWINS ALL-TIME LEADERS

CAREER HIGHS

Walks: 2, 2x, last 7/20/21 at CWS

Win-Streak: 1. 5x. last 7/31/21

IP: 3.0. 8/21/20 at KC

SO: 6, 8/21/20 at KC

Low-Hit CG: - -

CG: - -

at STL

AVERAGE FASTBALL VELOCITY SINCE 2008 (MINIMUM 1,000 PITCHES)

| 1. Jhoan Duran | 100.8 mph |
|---------------------|-----------|
| 2. Brusdar Graterol | 99.0 mph |
| 3. Trevor Megill | 98.1 mph |
| 4. Jorge López | 97.4 mph |
| 5. Jorge Alcala | 97.1 mph |

held right-handed hitters to a .214 batting average (27-for-126) with a .580 OPS and lefties hit .214 (18-for-84) with a .740 OPS against him... struck out at least one batter in 44 of 59 appearances and multiple batters in 13 appearances...fanned a season-high five batters on April 25 vs. Pittsburgh...threw the only pitches for the Twins that registered 100 mph-or-faster on the season, reaching triple digits 14 times...the fasters was 100.9 mph on August 8 at Houston to Jason Castro (ball)...set career highs in appearances (59) and strikeouts (61), while stranding 15 of 21 inherited runners (71.4%)...ranked tied for third on the club in appearances, including 43 without allowing an earned run (4th on club).

2020: Began season on Minnesota Taxi Squad...recalled by Twins August 1...made season debut August 3 vs. Pittsburgh, allowing one unearned run on two hits in 2.0 innings pitched, with two strikeouts...recorded first major league win August 18 vs. Milwaukee, pitching 2.0 scoreless innings in a 4-3, 12-inning Twins victory...set season and career high with six strikeouts August 21 at Kansas City (3.0 IP)...held opponents scoreless in 11 of 16 appearances...struck out at least one batter in 11 of 16 appearances and multiple batters in nine games...threw 17 pitches at 99.0 mph-plus, the most on the team and 20th in baseball...topped out at 100.7 in an at-bat vs. Tim Anderson (foul ball) September 2 vs. Chicago-AL... held right-handed batters to a .170 (9-for-53) average with one home run (James McCann, September 15 at CWS), while left-handers hit .364 (12-for-33)...appeared in just one game for Águilas in the Dominican Winter League (1.0 IP).

2019: Began the season in Double-A Pensacola where he amassed a 5-7 record with a 5.87 ERA (102.2 IP, 67 ER) and a 105/37 strikeout-to-walk ratio...appeared in 26 games (16 starts) for the Blue Wahoos, throwing at least 5.0 innings in 12 of those games, and once in relief...was named the Twins minor league Pitcher of the Week for the week ending May 5._pitched 5.0 shutout innings with five hits allowed, no walks and eight strikeouts on May 2 vs. Biloxi...allowed two earned runs over 8.2 innings in August before being promoted to Triple-A Rochester, where he finished the season by throwing 7.2 scoreless innings of relief, scattering four hits with 11 strikeouts (.154 BAA)...during his brief stint with the Red Wings, right-handed hitters went 1-for-10 off him (.100) and lefties went 3-for-16 (.188)...had his contract selected by the Twins on September 14 prior to a doubleheader in Cleveland...made major league debut September 21 vs. Kansas City, pitching 0.2 scoreless innings with one hit and one walk.

2018: Named Texas League Pitcher of the Week while pitching for Double-A Corpus Christi (HOU) for the week of June 4-10, making two appearances (1 start), allowing one earned run on three hits and striking out seven in 9.0 innings...traded from Houston to Minnesota on July 28 with outfielder Gilberto Celestino in exchange for right-handed pitcher Ryan Pressly...was on the 7-day Injured List from July 29-August 6 with a right trapezius strain...named No. 11 prospect in Twins system by MLB.com...made stops at High-A Buies Creek (1-4, 3.03 ERA in 38.2 IP), Double-A Corpus Christi (2-3, 3.54 ERA in 40.2 IP) and Double-A Chattanooga (0-4, 5.85 ERA in 20.0 IP).

2017: Went 7-6 with a 3.05 ERA (109.1 IP, 37 ER) over two stops in Low-A Quad Cities and High-A Buies Creek...held batters to a .155 opponent batting average in Quad Cities over six games (4 starts) before the promotion to Buies Creek, where he went 5-6 with a 3.45 ERA (78.1 IP, 30 ER) and 60 strikeouts...entered the season the 18th-best prospect in Astros system by MLB.com.

2016: Made three stops in the minors, first with the GCL Astros, where he pitched in six games (3 starts), posting a 1.21 ERA (22.1 IP, 3 ER) with 35/6 (5.83) strikeout-to-walk ratio...was promoted to Rookie-Greenville, where he pitched in another six games (4 starts), amassing a 2-1 record with a 1.80 ERA (20.0 IP, 4 ER) and .174 opponent batting average...finished the year with Low-A Tri-City, where he went 0-1 with a 5.27 ERA (13.2 IP, 8 ER) in three starts...was named the Appalachian League Pitcher of the Week for the week of August 21 with Greenville, making one start and throwing 5.0 no-hit innings with seven strikeouts and one walk.

2015: Began his professional career with the DSL Astros Blue, going 2-0 with a 3.06 ERA (32.1 IP, 11 ER) and an opponent batting average of .227.

PROFESSIONAL: Signed by the Astros as an international free agent on December 3, 2014...acquired by the Twins on July 27, 2018 along with outfielder Gilberto Celestino in exchange for right-handed pitcher Ryan Pressly.

| | | | | A | LC/ | LA | 'S F | PIT | CHIN | G R | ECC | RD | | | | | | | |
|-------|-----------------|-------|------|-----|-----|----|------|-----|-------|-----|-----|-----|----|----|-----|-----|----|------|------|
| YEAR | CLUB | W-L | ERA | G | GS | CG | SH | SV | IP | Н | R | ER | HR | НВ | BB | SO | WP | K/9 | BAA |
| 2015 | DSL Astros Blue | 2-0 | 3.06 | 12 | 2 | 0 | 0 | 1 | 32.1 | 27 | 14 | 11 | 0 | 0 | 19 | 20 | 7 | 5.6 | .227 |
| 2016 | GCL Astros | 1-1 | 1.21 | 6 | 3 | 0 | 0 | 1 | 22.1 | 14 | 3 | 3 | 0 | 0 | 6 | 35 | 2 | 14.1 | .175 |
| | Greenville | 2-1 | 1.80 | 6 | 4 | 0 | 0 | 0 | 20.0 | 12 | 5 | 4 | 0 | 1 | 8 | 20 | 1 | 9.0 | .174 |
| | Tri-City | 0-1 | 5.27 | 3 | 3 | 0 | 0 | 0 | 13.2 | 20 | 15 | 8 | 1 | 2 | 4 | 15 | 4 | 9.9 | .345 |
| 2017 | Buies Creek | 5-6 | 3.45 | 16 | 14 | 1 | 1 | 0 | 78.1 | 55 | 33 | 30 | 7 | 5 | 33 | 60 | 7 | 6.9 | .200 |
| | Quad Cities | 2-0 | 2.03 | 6 | 4 | 0 | 0 | 0 | 31.0 | 16 | 7 | 7 | 3 | 1 | 12 | 35 | 2 | 10.2 | .155 |
| 2018 | Buies Creek | 1-4 | 3.03 | 10 | 7 | 0 | 0 | 2 | 38.2 | 25 | 15 | 13 | 2 | 2 | 18 | 45 | 5 | 10.5 | .182 |
| | Corpus Christi | 2-3 | 3.54 | 9 | 5 | 0 | 0 | 1 | 40.2 | 36 | 17 | 16 | 1 | 2 | 17 | 37 | 3 | 8.2 | .243 |
| | Chattanooga | 0-4 | 5.85 | 5 | 4 | 0 | 0 | 0 | 20.0 | 23 | 16 | 13 | 4 | 1 | 14 | 22 | 2 | 9.9 | .280 |
| 2019 | Pensacola | 5-7 | 5.87 | 26 | 16 | 0 | 0 | 0 | 102.2 | 114 | 68 | 67 | 12 | 5 | 37 | 105 | 6 | 9.2 | .284 |
| | Rochester | 1-0 | 0.00 | 5 | 0 | 0 | 0 | 0 | 7.2 | 4 | 0 | 0 | 0 | 0 | 2 | 11 | 0 | 12.9 | .154 |
| | MINNESOTA | 0-0 | 0.00 | 2 | 0 | 0 | 0 | 0 | 1.2 | 1 | 0 | 0 | 0 | 0 | - 1 | 1 | 0 | 5.4 | .167 |
| 2020 | MINNESOTA | 2-1 | 2.63 | 16 | 0 | 0 | 0 | 0 | 24.0 | 21 | 8 | 7 | 3 | 0 | 8 | 27 | 1 | 10.1 | .244 |
| 2021 | MINNESOTA | 3-6 | 3.92 | 59 | 0 | 0 | 0 | 1 | 59.2 | 45 | 29 | 26 | 10 | 2 | 13 | 61 | 1 | 9.2 | .214 |
| 2022 | Fort Myers | 0-1 | 0.00 | 1 | 0 | 0 | 0 | 0 | 1.0 | 2 | 1 | 0 | 0 | 0 | 0 | 1 | 0 | 9.0 | .333 |
| | MINNESOTA | 0-0 | 0.00 | 2 | 0 | 0 | 0 | 0 | 2.1 | 2 | 0 | 0 | 0 | 0 | 2 | 2 | 0 | 7.7 | .250 |
| Minor | League Totals | 21-28 | 3.79 | 105 | 62 | 1 | 1 | 5 | 408.1 | 348 | 194 | 172 | 30 | 19 | 170 | 406 | 39 | 8.9 | .231 |
| Major | League Totals | 5-7 | 3.39 | 79 | 0 | 0 | 0 | 1 | 87.2 | 69 | 37 | 33 | 13 | 2 | 24 | 91 | 2 | 9.3 | .223 |

| | Į. | ALCALA' | S CAREE | R FIELDI | NG REC | ORD | | |
|----------|-------|---------|---------|----------|--------|-----|----|----|
| POSITION | PCT | G | P0 | Α | E | TC | DP | PB |
| Pitcher | 1.000 | 79 | 6 | 4 | 0 | 10 | 0 | |

| ALCALA'S PROFESSIONAL INJURED LIST HISTORY | | | | | | | | | |
|--|--------------------------|----------------------|--|--|--|--|--|--|--|
| DATES | INJURY | LEVEL | | | | | | | |
| April 12-end of 2022 season | Right Elbow Inflammation | Minnesota | | | | | | | |
| August 9-27, 2021 | Right Triceps Tendinitis | Minnesota | | | | | | | |
| July 29-August 6, 2018 | Neck Strain | Double-A Chattanooga | | | | | | | |

| BASEBALL TERMIN | IOLOGY IN SPANISH |
|--|-------------------|
| Batting Average Promedio de bateo Ball Bola Catcher Receptor Centerfielder Jardinero Central Changeup Curve Designated Hitter Bateador Designado Disabled List Lista de Lesionados Double Doble Earned Run Average Promedio de Carreras Permitidas Fastball Recta First Baseman Inicialista Hit Imparable Home Run Cuadrangular Innings Pitched Entradas Lanzadas Knuckleball Bola de Nudillos | Lettielder |

| Leftfielder | Jardinero Izquierdo |
|---------------|---------------------|
| Mound | Montículo |
| Pitcher | Lanzador |
| RBI | Carrera Empujada |
| Rightfielder | Jardinero Derecho |
| | Carreras Anotadas |
| Save | Salvados |
| | Intermedista |
| | Campo Corto |
| | Sencillo |
| | Slider |
| Stolen Bases | Bases Robadas |
| Strikeouts | Ponches |
| Third Baseman | Antesalista |
| Wins | Ganados |

OPENING DAY AGE: 24 BORN: 9/17/1998 in Oakville, Ontario, CAN

RESIDES: Mississauga, Ontario, CAN

SERVICE TIME: None

OPTIONS USED: 2 of 3 CONTRACT STATUS: Signed thru 2023

PERSONAL: Jordan Blake Balazovic (pronounced BAL-uh-ZAH-vick)...Twitter: @JBalazovic...Instagram: @jordanbalazovic...attended St. Martin Secondary School in Mississauga...was ranked as the highest prep school Canadian and the 134th-best prospect in the draft by Baseball America, and also as the 127th overall prospect by MLB.com...played for the Canadian Junior National Team and tossed 9.0 scoreless innings with three hits allowed, no walks and eight strikeouts in a two-game trip to the Dominican Republic in 2016...was named the Rawlings-Perfect Game All-Region selection from the Canada/Puerto Rico region in 2016...in 2015, he earned All-Tournament honors at the Perfect Game World Wood Bat Championship after tossing a complete game, allowing two walks and six hits with five strikeouts...grandfather Joe Balazovic played two seasons in the Cleveland system, including making his professional debut in 1957 with the Fargo-Moorhead Twins...Jordan enjoys spending time with his family during the offseason...if he could play any TV/movie character, he would play Rick "Wild Thing" Vaughn in Major League...his favorite vacation destination is Mexico...outside of baseball, is also a big hockey and basketball fan...participated in 2023 Twinsfest at Target Field in January.

CAREER HIGHLIGHTS: Named 85th-best prospect by Baseball America, entering the 2022 season...also entered season ranked No. 5 prospect in Twins system, per MLB.com...ranked 97th-best prospect by MLB.com entering 2021...entered 2020 ranked as the fifth-best prospect in the Twins farm system by Baseball America (95th in baseball)...also ranked as fourth best (86th in baseball) by MLB.com...added to Twins 40-man roster on November 20, 2020...pitched for the AL in the SiriusXM All-Star Futures Game in 2019...ranked No. 6 prospect and best control in Twins system by Baseball America in 2019...ranked Twins No. 4 prospect by MLB.com (81st in baseball), entering the 2020 season.

- * Was in Twins spring training for second straight season but did not pitch, battling a left knee sprain.
- * Made first appearance of season in rehab appearance with Low-A Fort Myers on May 1, then began season with Triple-A St. Paul.
- Pitched less than 4.0 innings 14 times on the season, averaging 3.2 innings-per-start...season-high in innings pitched was 5.0, done twice: September 9 at Toledo and September 27 vs. Omaha.
- * Set season-high with nine strikeouts on September 9 at Toledo (5.0 IP).
- * Named Twins minor league Pitcher of the Week on September 11, going 0-0, 1.00 ERA (9.0 IP, 1 ER) with four walks and 15 strikeouts in two starts for the Saints.
- * Went 0-1, 3.43 ERA (21.0 IP, 8 ER) with 10 walks and 30 strikeouts in five September starts.
- * Led Saints in starts (21), losses (7), third in strikeouts (76) and fourth in innings pitched (70.2).
- Ranked as 16th-best prospect in Twins organization by MLB.com after season.
- * Ranked as 21st-best prospect in Twins organization by MLB.com entering 2023.

2021: Began season as 97th-best prospect in baseball by MLB.com...pitched in first career spring training with Twins and was optioned to alternate training site on March 14...spent entire season with Double-A Wichita, but started season on 7-day Injured List with right shoulder tendinitis; reinstated on June 5...named Twins minor league Pitcher of the Week on June 20 after making one start for the Wind Surge (June 15 vs. Springfield), pitching 4.1 scoreless innings with two hits allowed, one walk and eight strikeouts...named Double-A Central League Pitcher of the Week and Twins minor league Pitcher of the Week on July 18, going 1-0, 0.00 ERA (13.0 IP) in two starts for the Wind Surge, including six hits allowed, one walk and 18 strikeouts...struck out a season-high 11 batters over 7.0 innings pitched on July 15 vs. Tulsa...named Double-A Central League Pitcher of the Week on September 12, going 1-1, 1.54 ERA (11.2 IP, 2 ER) in two starts for the Wind Surge, including six hits allowed, two walks and 11 strikeouts...went 4-3, 3.34 ERA (72.2 IP, 27 ER) in final 14 starts from July 10-end of season after starting season 1-1, 4.44 ERA (24.1 IP, 12 ER) in first six starts from June 5-30...held right-handed batters to a .236 (43-for-182) batting average and left-handed batters to a .272 (55-for-202) average...finished third on Wind Surge staff in strikeouts (102), despite missing the first month of season...ranked as the

third-best prospect in the Twins' system and as having the best curveball among Twins farmhands by Baseball America...ranked fifth-best prospect in the Twins organization by MLB.com, entering 2022.

2020: Entered the season ranked as the fifth-best prospect in the Twins farm system by Baseball America (95th in baseball)...also ranked as fourth-best (86th in baseball) by MLB.com...added to 60-man Player Pool September 5 and spent the final month of season at alternate training site in St. Paul, MN...participated in Twins Fall Instructional League during October in Fort Myers, FL...added to Twins 40-man roster on November 20.

2019: Split the season between Low-A Cedar Rapids and High-A Fort Myers, combining to go 8-5, 2.69 ERA (93.2 IP, 28 ER) with 25 walks and 129 strikeouts in 19 games (18 starts)...ranked fourth out of top 30 prospects in the Twins organization, per MLB.com...his 129 strikeouts ranked third in the organization...recorded a career-high 12 strikeouts on May 13 vs. Bradenton, his fourth career double-digit strikeout game...pitched for the American League in the SiriusXM All-Star Futures Game at Progressive Field on July 7, pitching a perfect seventh inning...ranked No. 6 prospect and best control in Twins system by Baseball America...ranked Twins No. 4 prospect by MLB.com (81st in baseball), entering the 2020 season.

NORTH OF THE BORDER

Jordan makes his home in Mississauga. Ontario. Canada, which is a neighboring city of Toronto. His closest friend from another team is Bo Naylor, who grew up in the same city as Jordan and is a couple years younger. Bo currently plays in Cleveland's organization and is the younger brother of Guardians first baseman Josh Navlor, Jordan grew up a Toronto Maple Leafs fan, claiming it to be his favorite non-baseball sports team.

2018: Spent third professional season with Low-A Cedar Rapids...named Twins minor league Pitcher of the Week on June 16 after striking out 11 on June 11 against Wisconsin, allowing one run on three hits over 7.0 innings and earning his first win of the season...named Midwest League Pitcher of the Week for the week of June 25-July 1 after winning his only start against Burlington, striking out 10 over 6.1 shutout innings...missed time on 7-day Injured List with a left hamstring strain from August 24 through end of season.

2017: Spent second professional season with GCL Twins, going 1-3, 4.91 ERA (40.1 IP, 22 ER) with 20 walks and 29 strikeouts in 10 games (3 starts)...pitched 27.0 innings in relief and 13.1 innings as a starter.

2016: Began professional career with GCL Twins, going 2-1, 1.97 ERA (32.0 IP, 7 ER) with five walks, 16 strikeouts and a .217 opponent batting average in eight games (6 starts).

PROFESSIONAL: Selected by Minnesota in fifth round of 2016 First-Year Player Draft; signed by scout Walt Burrows.

| | | | | BA | LAZ | OV | C'S | PI | TCH | NG | RE | COR | D | | | | | | |
|-------|---------------|-------|-------|----|--------|--------|------|-------|--------|--------|---------|---------|------|----|-----|-----|----|------|------|
| YEAR | CLUB | W-L | ERA | G | GS | CG | SH | SV | IP | Н | R | ER | HR | HB | BB | SO | WP | K/9 | BAA |
| 2016 | GCL Twins | 2-1 | 1.97 | 8 | 6 | 0 | 0 | 1 | 32.0 | 26 | 9 | 7 | 0 | 7 | 5 | 16 | 0 | 4.5 | .217 |
| 2017 | GCL Twins | 1-3 | 4.91 | 10 | 3 | 0 | 0 | 0 | 40.1 | 47 | 25 | 22 | 5 | 2 | 20 | 29 | 1 | 6.5 | .297 |
| 2018 | Cedar Rapids | 7-3 | 3.94 | 12 | 11 | 0 | 0 | 0 | 61.2 | 54 | 27 | 27 | 5 | 3 | 18 | 78 | 6 | 11.4 | .233 |
| 2019 | Cedar Rapids | 2-1 | 2.18 | 4 | 4 | 0 | 0 | 0 | 20.2 | 15 | 7 | 5 | 1 | 1 | 4 | 33 | 0 | 14.4 | .195 |
| | Fort Myers | 6-4 | 2.84 | 15 | 14 | 0 | 0 | 0 | 73.0 | 52 | 25 | 23 | 3 | 5 | 21 | 96 | 0 | 11.8 | .193 |
| 2020 | | | | SI | PENT P | ART OF | SEAS | ON AT | ALTERN | ATE SI | TE IN S | T. PAUL | , MN | | | | | | |
| 2021 | Wichita | 5-4 | 3.62 | 20 | 20 | 0 | 0 | 0 | 97.0 | 98 | 48 | 39 | 9 | 5 | 38 | 102 | 5 | 9.5 | .255 |
| 2022 | Fort Myers | 0-0 | 18.00 | 1 | 0 | 0 | 0 | 0 | 2.0 | 4 | 4 | 4 | 1 | 1 | 2 | 1 | 0 | 4.5 | .400 |
| | St. Paul | 0-7 | 7.39 | 22 | 21 | 0 | 0 | 0 | 70.2 | 102 | 66 | 58 | 20 | 2 | 35 | 76 | 6 | 9.7 | .336 |
| Minor | League Totals | 23-23 | 4.19 | 92 | 79 | 0 | 0 | 1 | 397.1 | 398 | 211 | 185 | 44 | 26 | 143 | 431 | 0 | 9.8 | .256 |

| BALAZOVIC'S PROFESSIONAL INJURED LIST HISTORY | | | | | | | | | |
|---|---------------------------|--------------------|--|--|--|--|--|--|--|
| DATES | INJURY | LEVEL | | | | | | | |
| April 5-May 7, 2022 | Left Knee Sprain | Triple-A St. Paul | | | | | | | |
| May 4-June 5, 2021 | Right Shoulder Tendinitis | Double-A Wichita | | | | | | | |
| August 24-end of 2018 season | Left Hamstring Strain | Low-A Cedar Rapids | | | | | | | |

TWINS ON TWITTER

| Jair Camargo | @Camargo/Jair |
|-----------------|------------------|
| Matt Canterino | @cotton_cante |
| Hank Conger | @PandaCrusher35 |
| Carlos Correa | @TeamCJCorrea |
| Jose De Leon | @JDL_87 |
| Randy Dobnak | @Dobnak_ |
| Jhoan Duran | @JhoanDuran14 |
| Blayne Enlow | @Blayneenlow22 |
| Kyle Farmer | @kFarm17 |
| Joey Gallo | |
| Nick Gordon | @FlashGThe3rd |
| Sonny Gray | @SonnyGray2 |
| Grayson Greiner | @ggreiner21 |
| Brent Headrick | @BrentHeadrick |
| Michael Helman | @theHELM_ |
| Ronny Henriquez | @RonnyHenrique12 |
| Ryan Jeffers | @Ryan_Jeffers8 |
| | |

Jordan Balazovic@JBalazovic
David Bañuelos@DBANUELOS_6
Byron Buxton@OfficialBuck103

| Pablo López Kenta Maeda Tyler Mahle Austin Martin Trevor Megill Bailey Ober Emilio Pagán Jorge Polanco Aaron Sabato Aaron Sanchez Cole Sands Dennis Santana Austin Schulfer Chance Sisco Donovan Solano Brock Stewart Michael A. Taylor Caleb Thielbar Louie Varland Christian Vazquez Matt Wallner | @maeken1988@tylermahle@austin_martin99@TrevorMegill@bailey0B_17@EmilioPagan15@Jorge_Polanco1@SabatoAaron@A_Sanch18@ColeSands@ColeSands@DennisSantanaRD@FollowSchulfer@chance_sis12@DonovanSolano17@Brock_A_Stewart@Taylor_Michael3@cthielbar56@LouieVarland@Christian_7_7@Matt_Wallner |
|---|--|
| Michael A. Taylor Caleb Thielbar Louie Varland Christian Vazquez | @Taylor_Michael3@cthielbar56@LouieVarland@Christian_7_7@Matt_Wallner@TommyWatkins@twhite409@chrisw316@TonyWolters |

H/W: 5-11/225 B/T: R/R **OPENING DAY AGE: 26** BORN: 10/1/1996 in Ontario, CA RESIDES: Ontario, CA

ACQUIRED: Trade with SEA, 12/6/17 M.L. SERVICE: None OPTIONS USED: 0 of 3 CONTRACT STATUS: Signed thru 2023

PERSONAL: David Clemente Bañuelos (proununced bahn-way-los)...Twitter: @DBANUELOS 6...Instagram: @dbanuelos18...wife, Jessica...son. Ezekiel David, was born in May 2021...was a three-time All-Sierra League selection at Damien High School in Ontario, CA...was also selected to the San Gabriel Valley Tribune's All-Area First-Team...hit .395 as a senior with four home runs and 24 RBI...attended Long Beach State and was named First Team All-Big West as a junior in 2017...one of three finalists for Johnny Bench Award (best collegiate catcher) in 2017 (winner was Oral Roberts' Matt Whatley, who was a 3rd round pick by the Rangers that year)...committed just one error behind the plate in his sophomore season, resulting in a .997 fielding percentage...opposing basestealers were just 12-for-31 (38.7%) running against him in 2016...appeared in 18 games, making nine starts, as a true freshman behind the plate in 2015...favorite TV show is Narcos...named Triple-A St. Paul winner of the 2022 Harmon Killebrew Award for outstanding minor league community service - second time in career (also, 2018 with Cedar Rapids)...very active in volunteer projects involving youth in 2022; he was recognized by the Saints as one of a handful of players who participated in each of the team's kids baseball camps during the season...demonstrated strong leadership during the camps, through playful and fun interactions with the campers and by helping them hone their on-field skills...also took part in the club's annual ACES bowling event, making everyone he came in contact with feel important.

2022:

- * Spent entire season with Triple-A St. Paul and was club's Opening Day catcher.
- Figure 4. Homered in his first game of season on April 5 at Louisville also first homer for a Saints player on season...the homer was a ninth-inning solo shot, breaking a 2-2 tie, leading the Saints to a 3-2 Opening Day victory.
- Pitched 0.1 perfect innings of relief on April 19 at Toledo, in the eighth inning of an 11-0 loss to the Mud Hens.
- Recorded career-high three walks on May 13 at Columbus.
- Appeared in first career game defensively at second base on May 31 at lowa, playing 6.0 innings in the field... Saints lost their designated hitter, where he was starting, and were forced to shuffle several positions.
- Placed on 7-day Injured List on June 17 with a fractured right thumb; reinstated on July 14.
- * Tied a career-high with two home runs (2nd in career) and three runs scored on July 27 vs. loware
- Placed on 7-day Injured List again on September 14 with a concussion; reinstated on September 21 and played two more games to finish season with the Saints.
- Threw out 28% of runners attempting to steal (14 caught stealings in 50 attempts)...caught 51 games (49 starts) for the Saints, leading the club
- * Named Saints' winner of 2022 Harmon Killebrew Award for outstanding community service.
- Played 27 games for Toros in the Dominican Winter League after season.

2021: Was an invite to Twins spring training, the first of career...reassigned to minor league camp on March 25 and began season at Double-A Wichita...played in 10 games for the Wind Surge and was promoted to Triple-A St. Paul on June 2 when the Twins recalled Ryan Jeffers from the Saints...set season-high with three hits on June 10 vs. Omaha while playing for St. Paul...played in seven games for the Saints and was transferred back to Wichita when the Twins optioned Williams Astudillo to St. Paul...played in five games for the Wind Surge and on July 1 was promoted back to St. Paul where he spent the rest of the season...matched season high with three hits again on September 8 vs. Omaha, including his first career two-homer game and a minor league single-game career-high six RBI...combined to hit .201 (29-for-144) with seven doubles, two triples, three home runs, 18 RBI and 20 runs scored in 45 games between Wichita and St. Paul...combined to post a caught stealing percentage at both levels of 34% (23 steals/12 caught stealing)...caught a total of 348.2 innings overall.

2020: Did not play anywhere professionally...was not in Twins Player Pool or at alternate site in St. Paul, MN.

2019: Split the season between Low-A Cedar Rapids and High-A Fort Myers, playing in 63 games and hitting .177 (37-for-209) with eight doubles, two triples, two home runs and 20 RBI...on the 7-day Injured List from April 10-April 18 (concussion)...caught 508.1 innings and threw out 42% of basestealers.

2018: Spent two stints on the 7-day Injured List from May 28-June 6 (lower back strain) and August 1-14 (concussion)...named the Low-A Cedar Rapids recipient of the Harmon Killebrew Award for minor league community service...became the sixth-ever winner of the award at the Low-A level...threw out 47% of would-best base stealers.

2017: Began first professional season with Low-A Everett in the Seattle organization...hit first professional home run July 3 at Hillsboro, a three-run shot...named the Northwest League Player of the Week July 23, and named to NWL Midseason All-Star team after hitting .295 (23-for-78) prior to the All-Star break...traded to Minnesota December 6 in exchange for international bonus pool money.

PROFESSIONAL: Originally drafted by Seattle in fifth round of 2017 First-Year Player Draft...acquired by the Twins via trade with Seattle, in exchange for international bonus pool money on December 6, 2017.

| | BAÑUELOS' PLAYING RECORD | | | | | | | | | | | | | | | | | | |
|-------|--------------------------|------|-----|-----|-----|-----|--------|--------|-------|-------|-----|----|----|----|-----|----|----|------|------|
| YEAR | CLUB | AVG | G | AB | R | Н | 2B | 3B | HR | RBI | SH | SF | НВ | BB | SO | SB | CS | OBP | OPS |
| 2017 | Everett | .236 | 36 | 127 | 24 | 30 | 8 | 0 | 4 | 26 | 1 | 0 | 2 | 16 | 40 | 1 | 1 | .331 | .725 |
| 2018 | Cedar Rapids | .220 | 73 | 259 | 28 | 57 | 14 | 0 | 2 | 22 | 2 | 5 | 1 | 10 | 77 | 1 | 3 | .247 | .545 |
| 2019 | Cedar Rapids | .214 | 18 | 56 | 7 | 12 | 4 | 1 | 2 | 9 | 0 | 0 | 0 | 8 | 19 | 1 | 1 | .313 | .741 |
| | Fort Myers | .163 | 45 | 153 | 7 | 25 | 4 | 1 | 0 | 11 | 0 | 0 | 4 | 3 | 62 | 1 | 0 | .200 | .403 |
| 2020 | | | | | | D | ID NOT | PLAY P | ROFES | SIONA | LLY | | | | | | | | |
| 2021 | Wichita | .185 | 15 | 54 | 7 | 10 | 2 | 0 | 0 | 4 | 0 | 1 | 1 | 3 | 19 | 0 | 0 | .237 | .460 |
| | St. Paul | .211 | 30 | 90 | 13 | 19 | 5 | 2 | 3 | 14 | 0 | 1 | 0 | 5 | 34 | 0 | 0 | .250 | .661 |
| 2022 | St. Paul | .204 | 55 | 181 | 25 | 37 | 7 | 0 | 8 | 26 | 1 | 0 | 2 | 15 | 61 | 0 | 1 | .273 | .648 |
| Minor | League Totals | .207 | 272 | 920 | 111 | 190 | 44 | 4 | 19 | 112 | 4 | 7 | 10 | 60 | 312 | 4 | 6 | .261 | .586 |

| BAÑUELOS' PROFESSIONAL INJURED LIST HISTORY | | | | | | | | |
|---|----------------------|--------------------|--|--|--|--|--|--|
| DATES | INJURY | LEVEL | | | | | | |
| September 13-end of 2022 season | Concussion | Triple-A St. Paul | | | | | | |
| June 17-July 14, 2022 | Right Thumb Fracture | Triple-A St. Paul | | | | | | |
| April 11-18, 2019 | Concussion | Low-A Cedar Rapids | | | | | | |
| August 1-14, 2018 | Concussion | Low-A Cedar Rapids | | | | | | |
| May 28-June 6, 2018 | Lower Back Strain | Low-A Cedar Rapids | | | | | | |

| LONGEST | ESTIMATED HOME | RUNS AT TARGET FIELD | |
|-------------------|-----------------------|---|----|
| | ESTIMATED | | |
| PLAYER | DISTANCE | DATE | TE |
| Miguel Sanó | 196 ft | Sentember 17, 2019 | 1 |
| lim Thoma | 400 ft | July 17, 2011 | |
| JIII IIIUIIIE | 490 IL | July 17, 2011 | I |
| Pete Alonso | 489 π | July 17, 2019 | !\ |
| Kennys Vargas | 483 ft | June 20, 2017 | |
| Nelson Cruz | 478 ft | August 3, 2019 | |
| Jim Thome | 480 ft | September 6, 2010 | |
| losh Donaldson | 476 ft | September 17, 2017 | 1 |
| George Springer | 173 ft | May 31, 2017 | ٠ |
| Nolcon Cruz | 470 ft | September 24, 2016 | |
| Neisuli Giuz | 4/0 ft | April 24, 2022 | |
| Byron Buxton | 409 II | Aprii 24, 2022 | |
| Miguel Sano | 469 ft | August 18, 2017 | |
| Miguel Sanó | 466 ft* | May 2, 2017 | |
| Jim Thome | 466 ft | June 13, 2012 | |
| lim Thome | 465 ft | May 23, 2011 | |
| Innathan Schoon | 165 ft | May 1, 2019 | |
| lorgo Color | | August 3, 2019 | |
| NISC SUICE | | August 3, ZU17 | |
| Alex Roariguez | 464 π | July 25, 2015 | |
| Mike Napoli | 463 ft | September 8, 2016 | |
| BvungHo Park | 462 ft* | April 16, 2016 | |
| Ionathan Schoon | 462 ft | July 8, 2017 | |
| Inrae Soler | 162 ft | June 15, 2019 | |
| Trouge Larnach | 161 ft* | May 24, 2021 | |
| ilevoi Laillacii | 401 IL" | Widy 24, 2021 | |
| Jason Kubel | 460 π | May 11, 2011 | |
| Gary Sanchez | 460 ft | September 10, 2018 | |
| Miguel Sanó | 460 ft | August 25, 2018 | |
| Nelson Cruz | | September 12, 2019. | |
| Brent Rooker | 460 ft | July 26, 2021 | |
| Cani Cánahaz | 460 ft | September 10, 2018 | |
| Jary Jarichez | 4FO 4 | July 3, 2017 | |
| Luis vaiduella | 459 ft | July 3, 2017 | |
| Albert Pujois | 459 π | July 4, 2017 ———————————————————————————————————— | |
| lyler Austin | 458 ft | August 17, 2018 | |
| Carlos Correa | 458 ft | April 10, 2022 | |
| Byron Buxton | 457 ft | September 10, 2021 | |
| Nelson Cruz | 457 ft | June 10, 2021 | |
| laka Caya | 157 ft* | June 10, 2021 | |
| M:1 C4 | 4J/ IL | Mugust 13, 2010 | |
| Mildrier 29110 | 457 II | July 23, 2019 June 18, 2017 | |
| Edwin Encarnacion | 45/ ft | June 18, 2017 | |
| Miguel Sanó | 455 ft | August 25, 2018 | |
| Yasiel Puig | 455 ft | August 10, 2019 | |
| Obala Cautau | AFA ft | A 20 201F | |
| Incá Ahrau | 155 ft | Santambar / 2016 | |
| Noloon Cruz | 455 IL | Contember 22 2016 | |
| NEISUII GIUZ | 454 [[| September 25, 2016 | |
| TION TILLIEUEZ | 454 π | August 30, 2015 September 4, 2016 September 23, 2016 August 9, 2021 May 11, 2019 August 29, 2021 | |
| Konny Kodriguez | 454 tt | May 11, 2019 | |
| Rowdy Tellez | 454 ft | August 29, 2021 | |
| Adolis Garcia | 453 ft | August 22, 2022 | |
| Adam Iones | 453 ft | August 22, 2022 | |
| Migual Canó | /52 ft | Santambar 10, 2015 (1) | |
| Miguel Cané | 4JJ IL | September 19, 2015 (1) August 18, 2017 | |
| wilguer Sano | 43Z II | August 18, 2017 | |
| JIM INOME | 452 ft | September 7, 2010 | |
| Luis Robert | 452 ft | July 14, 2022 | |
| Tyler Austin | 451 ft* | August 26, 2018 | |
| lorge Polanco | 451 ft* | May 7 2022 | |
| Nolcon Cruz | 450 ft | June 9. 2011 | |
| | | | |

^{*}Hit into centerfield DELTA SKY360° Suite.

INF

H/W: 6-2/230 **OPENING DAY AGE: 26** BORN: 4/18/1996 in Chadds Ford, PA RESIDES: Chadds Ford, PA

M.L. SERVICE: None OPTIONS USED: 0 of 3 CONTRACT STATUS: Signed thru 2023

PERSONAL: Andrew Bechtold (pronounced BECK-told)...Twitter: @Bechtold5...Instagram: @a_bechtold5...graduate of Garnet Valley High School in Garnet Valley, PA...was the 2014 AAA Pennsylvania Player of the Year and was selected an All-Atlantic Honorable Mention by Perfect Game USA...his father, Scott, played football at Syracuse University and baseball at the University of Delaware...younger brother, Michael, pitched for James Madison University from 2017-20...rated the fifth-best third baseman in the draft by Baseball America...hit .419 (88-for-210) with 16 doubles, 12 home runs, 24 stolen bases and 65 RBI in 60 games for Chipola College in 2017...helped lead Chipola to the 2017 NJCAA Division I Baseball World Series championship, going 2-for-5 with a double and two RBI in the championship game...played two seasons at the University of Maryland, including a redshirt freshman season in 2016, and transferred to Chipola for the 2017 season...is a big Philadelphia Eagles fan.

2022:

- * Began season with Double-A Wichita before being promoted to Triple-A St. Paul on August 11.
- At both levels combined, played 47 games (46 starts) at third base, 47 games (46 starts) at catcher, 16 games (15 starts) at first base and 10 games (9 starts) at second base...had not caught in college or professionally until transitioning to catcher in the Arizona Fall League in 2021.
- Tied career-high with four hits on July 14 against Arkansas (3rd career 4-hit game).
- * Promoted to Triple-A St. Paul on August 11.
- * Tied a career high with two home runs and four RBI on September 13 vs. Louisville.
- * Combined to hit .233 (102-for-438) with 16 doubles, 19 home runs, 59 RBI, 60 runs scored, a .329 on-base percentage, a .400 slugging percentage and a .728 OPS in 123 games between Wichita and St. Paul...hit .284 (31-for-109) with an .818 OPS against left-handed pitching and .216 (71-for-329) with a .698 OPS vs. right-handed pitching.

2021: Played 99 games with Double-A Wichita, hitting .239 (84-for-351) with 55 runs scored, 23 doubles, 18 home runs, 48 RBI and 45 walks... led team in doubles (23), ranked second in walks (45) and home runs (18), and third in games (99) and runs (55)...played 64 games (63 starts) at third base for Wind Surge, 27 games (25 starts) at first base and one game at second base...played for the Scottsdale Scorpions in the Arizona Fall League, hitting .237 (14-for-59) with seven runs scored, four doubles, eight RBI and nine walks in 16 games.

2020: Did not play professionally due to minor league season cancellation (COVID-19)...was not in Twins Player Pool or at alternate site in St. Paul, MN.

2019: Played 125 games between Low-A Cedar Rapids and High-A Fort Myers, combining to hit .261 (103-for-395) with 50 runs scored, 22 doubles, two triples, seven home runs, 63 walks and 51 RBi...made first career pitching appearance, tossing 1.0 scoreless inning in a 9-4 defeat on May 29 at Burlington...set career-highs in several categories including hits, runs scored, doubles, triples, home runs, RBI and walks...played 87 games (all starts) at third base, 26 games (23 starts) at first base and eight games (6 starts) at second base.

2018: Spent second professional season with Low-A Cedar Rapids...ranked second on Kernels in games (106)...hit .272 (25-for-92) vs. left-handed pitching and .197 (54-for-274) vs. right-handed pitching...played 79 games (all starts) at third base, 23 games (22 starts) at second base and two games (1 start) at first base for Kernels.

2017: Made professional debut with Rookie-Elizabethton, hitting .299 in 43 games...hit first professional home run on July 10 vs. Johnson City.

PROFESSIONAL: Selected by Minnesota in fifth round of 2017 First-Year Player Draft out of Chipola College (FL); signed by scout Jack Powell...originally drafted by Texas in 37th round of 2014 First-Year Player Draft out of Garnet Valley High School in Glen Mills, PA but elected to play collegiately.

| | | | | ВЕ | ECH | TOL | D'S | PL/ | YII | NG F | REC | ORD | 1 | | | | | | |
|-------|---------------|------|-----|------|-----|-----|-----|--------|--------|--------|------|-----|----|-----|-----|----|----|------|------|
| YEAR | CLUB | AVG | G | AB | R | Н | 2B | 3B | HR | RBI | SH | SF | HB | BB | SO | SB | CS | OBP | OPS |
| 2017 | Elizabethton | .299 | 43 | 144 | 33 | 43 | 10 | 1 | 2 | 19 | 0 | 3 | 1 | 27 | 40 | 0 | 0 | .406 | .829 |
| 2018 | Cedar Rapids | .216 | 106 | 366 | 43 | 79 | 17 | 0 | 2 | 34 | 1 | 1 | 2 | 51 | 115 | 8 | 0 | .314 | .593 |
| 2019 | Cedar Rapids | .249 | 66 | 205 | 32 | 51 | 14 | 1 | 5 | 25 | 0 | 3 | 0 | 40 | 69 | 4 | 3 | .367 | .767 |
| | Fort Myers | .274 | 59 | 190 | 18 | 52 | 8 | 1 | 2 | 26 | 0 | 2 | 0 | 23 | 52 | 2 | 0 | .349 | .707 |
| 2020 | | | | | | | N(|) SEAS | ON - D | ID NOT | PLAY | | | | | | | | |
| 2021 | Wichita | .239 | 99 | 351 | 55 | 84 | 23 | 0 | 18 | 48 | 0 | 2 | 2 | 45 | 131 | 1 | 1 | .328 | .786 |
| 2022 | Wichita | .238 | 87 | 320 | 43 | 76 | 13 | 0 | 14 | 41 | 0 | 1 | 0 | 45 | 93 | 2 | 1 | .331 | .740 |
| | St. Paul | .220 | 36 | 118 | 17 | 26 | 3 | 0 | 5 | 18 | 0 | 0 | 0 | 18 | 43 | 0 | 0 | .324 | .696 |
| Minor | League Totals | .243 | 496 | 1694 | 241 | 411 | 88 | 3 | 48 | 211 | 1 | 12 | 5 | 249 | 543 | 17 | 5 | .339 | .722 |

| BECHTOLD'S PROFESSIONAL INJURED LIST HISTORY | | | | | | | | | |
|--|---------------------|--------------------|--|--|--|--|--|--|--|
| DATES | INJURY | LEVEL | | | | | | | |
| August 30-end of 2021 season | Left Oblique Strain | Double-A Wichita | | | | | | | |
| August 25-end of 2018 season | Concussion | Low-A Cedar Rapids | | | | | | | |



BORN: 12/18/1993 in Baxley, GA RESIDES: Baxley, GA

OPTIONS USED: 2 of 3 CONTRACT STATUS: Signed thru 2028

CAREER HIGHS

Hits: 5, 4/28/21 at CLE

PERSONAL: Byron Keiron Buxton...wife, Lindsey...sons, Brixton Scott (12/6/13) and Blaze Jett (7/2/20)... Twitter: @OfficialBuck103...Instagram: @buckdaddy103...2012 graduate of Appling County (GA) High School...in 2012, ranked top high school prospect in the country at the time of the MLB First-Year Player Draft by Baseball America...named 2011 and '12 Gatorade Georgia Player of the Year, leading Appling County High School to the Georgia Class AA State Championship in 2012...named First-Team Rawlings Preseason All-American after hitting .513 with 17 doubles, three home runs, 35 RBI and 38 stolen bases during senior season; as a pitcher, went 10-1 with five saves and 154 strikeouts in 81.0 innings pitched...struck out 18 batters in 7.0 innings pitched in the deciding game of the Georgia Class AA State Championship Series... selected to play in the Under Armour All-American Game in 2011...played football and was an All-State defensive back and receiver as a senior and All-Region as a quarterback as a junior...participated in Twins Winter Caravan in 2016 and '17...started Buxton's Battalion, in which he provides tickets and a special meet and greet for military members and their families at every Friday home game...invites members of the Minnesota National Guard to play catch on the field...his brother, Felton, serves in the U.S. Navy...in 2019 raised funds through the Big League Impact ALL WIN campaign, impacting Minnesota Military Family Foundation...occasionally attends Twins RBI Glove Giveaways, helping distribute free baseball gloves to participants in the Twins RBI program...named Carl R. Pohlad Community Service Award winner in 2020... is a Tampa Bay Buccaneers fan.

CAREER HIGHLIGHTS: Named 2022 AL All-Star, originally as reserve but was starting centerfielder, replacing Mike Trout; hit go-ahead solo homer in fourth inning...named AL Player of the Week June 13, 2022..awarded MLB's Play of the Week twice in 2022, once for a diving catch on May 24 vs. Detroit and again on July 4 at Chicago-AL for initiating an 8-5 triple play, the first in baseball history...named American League Player of the Month for April 2021...became the 16th Twins player to win the award and the first since Delmon Young in July 2010...also just the third Twin to be named AL Player of the Month for April, joining Kirby Puckett (1986) and Torii Hunter (2002)...named 2020 Rawlings Gold Glove Award® centerfield finalist, along with Oakland's Ramón Laureano, both finishing behind Chicago-AL's Luis Robert...finished 2020 placing 16th in American League MVP voting with two voting points - one ninth place vote...given 2016, 2017, 2019 & 2020 Jim Kaat Award for Twins Defensive Player of the Year and 2017 Bill Boni Award as Most Improved Twin, all voted on by the Twin Cities Chapter of the BBWAA...was successful in 33-consecutive steal attempts May 23, 2017-April 22, 2019, a club record...earned first career Rawlings AL Gold Glove Award® and AL Platinum Glove in 2017...also in 2017, hit three home runs August 27 at Toronto, becoming the eighth player in club

RBI: 5. 3x. last 4/24/22 vs. CWS HR: 3, 8/27/17 at TOR GS: 2, last 5/18/19 at SEA SB: 2, 2x, last 4/12/18 vs. CWS Hit-Streak: 12, 8/10-21/17 WALK-OFF HITS/PA 9/14/17 vs. TOR (HR) 9/5/20 vs. DET (1B) 4/24/22 vs. CWS (HR) 7/1/22 vs. BAL (HR) **MULTI-HR GAME** 8/27/17 at TOR (3) 8/12/20 at MIL 9/17/20 at CWS 9/30/21 vs. DET 4/10/22 vs. SEA 4/24/22 vs. CWS 6/9/22 vs. NYY 6/10/22 vs. TB

history at the time to do so, joining Bob Allison, Harmon Killebrew, Tony Oliva, Justin Morneau, Max Kepler, Brian Dozier and Eddie Rosario...named AL Player of the Week for period ending August 27, 2017...named Twins top prospect entering 2016, as well as best hitter for average, fastest baserunner, best athlete, best defensive outfielder and best outfield arm in Twins system by Baseball America...made major league debut June 14, 2015 at Texas; started in centerfield and went 0-for-4 with a run scored...notched first career hit June 15 at St. Louis, a triple off John Lackey... hit first career homer Sept. 27, 2015 at Detroit, a solo shot off José Váldez in the eighth...named Twins top prospect entering 2015, as well as best hitter for average, fastest baserunner, best athlete, best defensive outfielder and best outfield arm in the Twins system by Baseball America... named top prospect in baseball by MLB.com entering 2015...named 2013 Most Valuable Player and Prospect of the Year in the Midwest League by Baseball America...awarded with 54th annual J.G. Taylor Spink Award as Topps/Minor League Baseball's Player of the Year in 2013...named 2013 Minor League Player of the Year by Baseball America...given 2013 Sherry Robertson Award as Twins minor league Player of the Year...named top prospect, best hitter for average, fastest baserunner, best athlete, best defensive outfielder and best outfield arm in Twins system by Baseball America entering 2014...selected to play for the U.S. in the 2013 SiriusXM All-Star Futures Game at Citi Field.

POSTSEASON CAREER: 2020: Appeared in two games in AL Wild Card Series vs. Houston...made the start in Game 1 September 29, going 1-for-4, singling off Zack Greinke in the first inning for first career Postseason hit...2019: Was not on Twins 2019 ALDS roster vs. New York-AL after having left shoulder surgery in September...2017: made Postseason debut in the AL Wild Card Game October 3, 2017 at New York-AL, batting seventh in centerfield; went 0-for-2 with a strikeout and groundout before exiting the game in the fourth inning after crashing into the centerfield wall two innings prior, robbing Todd Frazier of extra bases.

- Signed seven-year contract extension to stay in Minnesota through 2028 on December 1, 2021, just hours prior to the MLB work stoppage.
- Was Twins Opening Day centerfielder and leadoff hitter on April 8 vs. Seattle, his seventh Opening Day roster, all with Twins.
- * Homered six times in his first 10 games from April 8-24, the first player in Twins/Senators history to do so.
- Recorded fifth career multi-homer game on April 10 vs. Seattle...finished with four multi-homer games, also April 24 vs. Chicago-AL (6th career), June 9 vs. New York-AL (7th career) and June 10 vs. Tampa Bay (8th career)...the consecutive multi-homer games on June 9 and

10 made him the fifth player in Twins/Senators history (1901-present) to record consecutive games with two-or-more home runs; he joined Harmon Killebrew (May 1-2, 1959), Don Mincher (July 20-21, 1963), Kirby Puckett (August 29-30, 1987) and Eddie Rosario (April 18-20, 2019).

- Hit second career walk-off home run on April 24 vs. Chicago-AL, a three-run shot off Liam Hendriks in the bottom of the 10th inning, securing a 6-4 Twins victory...the homer was measured at 469 feet, marking the longest walk-off in the Statcast Era (since 2015)...he homered earlier in the game and according to the Elias Sports Bureau, the two-homer game marked the 16th time in club history that a Twin hit a walk-off home run in a game in which he homered at least twice... the previous was Eddie Rosario's three-homer/walk-off game on June 3, 2018 vs. Cleveland.
- Awarded MLB's Play of the Week on May 24 vs. Detroit, making a diving catch in right-centerfield
 off the bat of Jeimer Candelario.
- Homered in first and second innings on June 9 vs. New York-AL for second time on season (also April 10 vs. SEA)...became second player in Twins/Senators history with two such games in season (also Harmon Killebrew in 1969).

MLB BATTING LEADERS

2022 HOME RUNS-PER-AT-BAT (MINIMUM 300 AT-BATS)

2. Mike Trout, LAA 10.95

3. Byron Buxton, MIN...... 12.14

5. Yordan Alvarez, HOU......12,70

- Named AL Player of the Week on June 13, his second career honor (also August 27, 2017)...hit .333 (7-for-21) with eight runs scored, a double, five home runs, seven RBI and a 1.095 slugging percentage over six games played.
- # Had 19 home runs at his 50-game mark on June 19, becoming second player in Minnesota/Washington franchise history (since 1901) with 19 home runs in his first 50 games of a season, the other being Harmon Killebrew in 1959.
- # Hit nine home runs with 15 RBI in 23 June games...nine home runs tied for fourth-most in the AL and tied for fifth-most in baseball.
- # Hit third career walk-off home run on July 1 vs. Baltimore, a two-run shot off Jorge López in the bottom of the ninth, securing a Twins 3-2 victory.
- Awarded MLB's Play of the Week for second time on season July 4 at Chicago-AL, starting an 8-5 triple play, the first in Major League Baseball history...he caught a flyball in right-centerfield off the bat of AJ Pollock, then assisted third baseman Gio Urshela, who converted the other two outs.
- Named to American League All-Star team as reserve, the first of career...named starting centerfielder by AL manager Dusty Baker, replacing Los Angeles-AL's Mike Trout...batted sixth and went 1-for-2 with a go-ahead solo home run off Los Angeles-NL's Tony Gonsolin in the fourth inning (425 ft)...struck out in first at-bat against Miami's Sandy Alcantara...became fourth Twin to homer in an All-Star Game, joining Harmon Killebrew (1961, 165 & 71), Kirby Puckett (1993) and Brian Dozier (2015).
- * Homered in 10-consecutive road series from June 3-August 14 (June 3 at Toronto, June 13 at Seattle, June 17 at Arizona, June 28 at Cleveland, July 4 at Chicago-AL, July 10 at Texas, July 26 at Milwaukee, July 29 & 30 at San Diego, August 9 at Los Angeles-NL and August 14 at Los Angeles-AL)...it tied Miguel Sanó for the longest streak by a Twin since September 2016-June 2017...longest by any player since Justin Turner did it in 10-straight in 2019.
- Reached safely in season-long 10-straight games to end his season from August 9-22.
- Placed on 10-day Injured List on August 23 with a right hip strain, ending his season.
- * Hit .252 (26-for-103) vs. left-handed pitching, compared to .211 (50-for-237) against right-handed pitching.
- * Posted an expected slugging percentage (xSLG) of .509, seventh-best in the AL among qualifiers.
- Finished with 28 home runs on season, tied for 13th in the AL...hit 21 homers from the number one spot in the lineup, fourth-most in the AL and sixth-most in baseball.
- * 11 of his 28 home runs were with the score tied and six were when the club was trailing by one run.
- Ranked sixth in the AL and eighth in baseball in average exit velocity (92.9 mph)...ranked eighth in the AL and 11th in baseball in barrelsper-plate appearance percentage (9.7%)...ranked 18th in baseball in hard-hit percentage (50.2%).
- Ranked in the 93rd percentile in baseball in hard-hit percentage (50.2%) and in the 92nd percentile in sprint speed (29.1 mph)...one of three players in baseball in the 90th percentile in both categories, the others being Mike Trout (51.0% / 29.4 mph) and Julio Rodríguez (50.7% / 29.7 mph).
- Finished season with an MLB-record 54 consecutive home runs since last grounding into a double play on August 18, 2020 vs. Milwaukee when he hit into two.
- Set career-high in home runs (28) and tied career-high in RBI (51).
- Ranked third on Twins in Wins Above Replacement (STATS LLC) at 3.8, trailing Carlos Correa (6.0) and Luis Arraez (4.2).

2021: Made Twins Opening Day roster for sixth time in career and was Opening Day centerfielder, batting sixth on April 1 at Milwaukee...homered off Eric Yardley, marking first career Opening Day home run...homered in each of his first two games and in five of his first eight games from April

| MLB BATTING L | EADERS | | | | | | | | | |
|---------------------------|----------|--|--|--|--|--|--|--|--|--|
| 2022 AVG EXIT VELOCITY | | | | | | | | | | |
| 1. Aaron Judge, NYY | 95.9 mph | | | | | | | | | |
| 2. Yordan Alvarez, HOU | 95.2 mph | | | | | | | | | |
| 3. Giancarlo Stanton, NYY | 95.0 mph | | | | | | | | | |
| 4. Kyle Schwarber, PHI | 93.3 mph | | | | | | | | | |
| 5. Joc Pederson, SF | 93.2 mph | | | | | | | | | |
| 6. Rafael Devers, BOS | 93.1 mph | | | | | | | | | |
| 7. Shohei Ohtani, LAA | 92.0 mph | | | | | | | | | |
| 8. Byron Buxton, MIN | 92.9 mph | | | | | | | | | |

1-11...the Opening Day homer was the first for a Twins centerfielder since Torii Hunter in 2007...began season with six-game extra-base hit streak from April 1-8 (3 2B, 4 HR), marking a club record to begin a season...began season with a 10-game hitting streak, hitting .457 (16-for-35) with five doubles, five home runs, nine RBI, a 1.029 slugging percentage and a 1.541 OPS in that span...went 5-for-5, setting a single-game career-high in hits on April 28 at Cleveland, including two doubles, a leadoff home run and a stolen base...became the third player in Twins/Senators history (1901-present) with five hits, a homer and a stolen base in a game, joining Jacque Jones (May 6, 2003 at Tampa Bay) and Boileryard Clarke (June 18, 1901 at Detroit)...became the third player in Twins/Senators franchise history to go 5-for-5 or better and hit a leadoff home run in the same game, joining Tim Teufel on September 16, 1983 vs. Toronto and Jacque Jones on May 6, 2003 at Tampa Bay. (Efias)...named American League Player of the Month for April...became the 16th Twins player to win the award and the first since Delmon Young in July 2010...also just the third Twin to be named AL Player of the Month for April, joining Kirby Puckett (1986) and Torii Hunter (2002)...played in 18 games, hitting safely

in 16 while batting .426 (29-for-68) with eight doubles, eight home runs, 14 RBI, 15 runs scored, a .466 on-base percentage, an .897 slugging percentage and a 1.363 OPS...he led qualified major league hitters in batting average, slugging percentage and OPS, and tied for second in home runs and extra-base hits (16), while ranking third in total bases (61) and fourth in on-base percentage... set Twins records for March/April in batting average, slugging percentage and OPS (min. 60 plate appearances)...his OPS also set a Twins record for any month, surpassing Joe Mauer's 1.338 mark in May 2009...placed on 10-day Injured List with a right hip strain on May 7...at the time of injury, was hitting .370 (34-for-92) with 10 doubles, nine home runs, 17 RBI, 19 runs scored, four walks, five stolen bases, a .408 on-base percentage, a .772 slugging percentage and a 1.180 OPS...led baseball in slugging percentage and ranked second in both batting average and OPS...played in three games on rehab assignment with Triple-A St. Paul, going 5-for-9 (.556) with two home runs and seven RBI and was reinstated on June 14...played in three games for the Twins, going 4-for-11 with a double

| TWINS ALL-TIME LEADI | ERS |
|---------------------------|-----|
| HOME RUNS AT TARGET FIELD | |
| 1. Brian Dozier | 80 |
| 2. Miguel Sanó | 76 |
| 3. Eddie Rosario | 67 |
| 4. Max Kepler | 66 |
| 5. Trevor Plouffe | 55 |
| 6. Byron Buxton | 46 |
| 7. Jorge Polanco | 36 |

and a home run and was hit by a pitch from Tyler Mahle June 21 vs. Cincinnati, fracturing his left hand...was placed on the 10-day Injured List June 22...played in four games on rehab assignment with Triple-A St. Paul from August 20-25, going 4-for-13 with one double and one home run and was returned from rehab and reinstated from Injured List on August 27...recorded third career multi-homer game and only one of season on September 30 vs. Detroit...finished season hitting .368 (21-for-57) with nine doubles, five home runs, eight RBI and a 1.227 OPS in final 15 games from September 17-October 3...finished the season with a 16-game on-base streak that started on September 15...hit a fifth-inning double on October 2 at Kansas City which marked his 40th extra-base hit of the season in his 60th game...became the fourth player in baseball history with 40-plus extra-base hits in his first 60 games-or-fewer in a season, joining Josh Gibson in 1937 (40 XBH in 39 G), Oscar Charleston in 1924 (42 XBH in 54 G) and Ross Barnes in 1873 (44 XBH in 60 G)...hit 100th career double on final day of season, October 3 at Kansas City...marked his fourth-straight game with a double...hit three of the 10 longest home runs for the team on the season: 456 feet on April 1 at Milwaukee (Eric Yardley), 451 feet on April 6 at Detroit (José Cisnero) and 457 feet on September 10 vs. Kansas City (Daniel Lynch)...the homer vs. the Royals went off the facing of Minnie & Paul in centerfield, above the Delta SKY360° Suite; he is the only player in Target Field history (2010-present) to hit a ball to that spot...set single-season career-high in home runs with 19, despite playing in just 61 games with 235 at-bats...finished seventh in baseball in at-bats-per-home run ratio at 12.37 (minimum of 200 at-bats)...also hit 23 doubles, his second-highest single-season total (30 in 2019)...finished the season with a 4.5 WAR (per Baseball Reference), the second best on the team (Jorge Polanco - 4.8)...his 4.5 WAR was the eighth-highest single-season mark in baseball history among players who appeared in 70-or-fewer games in a season, highest since Josh Gibson's chart-topping 6.3 WAR for the Homestead Grays in 1943...ranked fifth among all centerfielders with 10 defensive runs saved (per The Fielding Bible), despite playing just 509.2 innings there...finished first in the American League and second in baseball with a 1.005 OPS (minimum 200 at-bats)... trailed only Philadelphia's Bryce Harper (1.044)...signed a seven-year contract extension on December 1, keeping him in Minnesota through 2028.

2020: Made Twins Opening Day roster for fifth time in career but missed the first three games recovering from a left foot sprain, an injury he sustained chasing a fly ball in a July 14 scrimmage...began season 1-for-15 (.067) with one walk July 28-August 3...in next nine games, hit .406 (13-for-32) with one double, five home runs, nine RBI, eight runs scored and a 1.300 OPS...in that span, homered in three-straight games August 6-8, including a season-high four RBI August 8 at Kansas City...recorded second career multi-homer game August 12 at Milwaukee, both solo shots...scored game-winning run in a walk-off, 4-3, 12-inning win August 18 vs. Milwaukee, sliding into home on a Jorge Polanco dribbler to first base...was the runner on second base to start the inning; played in one game after the slide, then placed on 10-day Injured List August 20 with left shoulder inflammation; reinstated September 1...hit third career inside-the-park home run September 15 at Chicago-AL, 55th in Twins history; joined Tony Oliva, Tom Brunansky and Greg Gagne for most inside-the-park homers in club history...hit what was originally called an inside-the-park home run the previous night in Chicago, but was ruled a ground rule double as it was lodged under the fence in leftfield... collected third career multi-homer game and second of season September 17 at Chicago-AL, both solo shots...hit second career leadoff home run September 22 vs. Detroit, off Tarik Skubal...homered eight times in a 12-game span September 7-22...also homered in three-consecutive games for the second time in his career, both this season (August 6-8 and September 15-17)...missed final two games after being hit by a pitch in the head from Lucas Sims on September 25 vs. Cincinnati...hit .290 (18-for-62) with two doubles, eight home runs, 15 RBI and a 1.022 OPS in 18 games in September; ranked 11th in AL in OPS for the month...appeared in two games in AL Wild Card Series vs. Houston...made the start in Game 1 September 29, going 1-for-4, singling off Zack Greinke in the first inning for first career Postseason hit...pinch ran in Game 2...finished 16th in American League MVP voting with two voting points - one ninth place vote...named 2020 Rawlings Gold Glove centerfield finalist, along with Oakland's Ramón Laureano, both losing out to Chicago-AL's Luis Robert...named Carl R. Pohlad Community Service Award winner and Jim Kaat Award winner for Twins Defensive Player of the Year.

| TWINS ALL-TIME FIELDING LEAD | DERS |
|--------------------------------|-------|
| GAMES IN CENTERFIELD | |
| 1. Kirby Puckett (1984-95) | 1433 |
| 2. Torii Hunter (1998-07, '15) | 1172 |
| 3. Byron Buxton (2015-) | . 542 |
| 4. Ted Uhlaender (1966-69) | . 454 |
| 5 Danard Span (2008-12) | 110 |

2019: Made Twins Opening Day roster for fourth time in career and was Opening Day centerfielder March 28 vs. Cleveland...caught stealing April 22 at Houston (Robinson Chirinos), snapping his club record stolen base streak at 33-straight successful attempts...hit 18 doubles through first 38 games of May 14, the most in baseball through that date...hit second career grand slam May 18 at Seattle and tied a career-high with five RBI...placed on 10-day Injured List with a right wrist contusion June 18; missed 13 games and was reinstated June 29...played in eight games before being placed back on 10-day Injured List with concussion-like symptoms July 16, an injury he suffered diving for a ball July 13 at Cleveland and was reinstated July 25...played in seven games before being placed back on 10-day Injured List with left shoulder subluxation August 3 (retroactive to August 2). an injury

he suffered running into a wall on August 1 at Miami; was reinstated September 1...played in five games in September for Twins primarily as a defensive replacement and pinch runner...placed on 60-day Injured List September 10 with the left shoulder subluxation, ending his season...had surgery that day in Los Angeles by Dr. Neal ElAttrache...hit .317 (20-for-63) with nine extra-base hits vs. left-handed pitching and .245 (51-for-208) with 35 extra-base hits vs. right-handed pitching...went 14-for-17 in stolen base attempts for a 82.4 success rate...Twins went 53-25 with him in the lineup compared to 48-36 without...was the recipient of the Minnesota Twins Heart and Hustle Award by the Major League Baseball Players Alumni Association...named winner of Jim Kaat Award, given to the Twins Defensive Player of the Year, an award voted on by the Twin Cities Chapter of the BBWAA...marked his third time winning the award (2016 and 2017).

2018: Made Twins Opening Day roster for third time in career and was Opening Day centerfielder March 29 at Baltimore...placed on 10-day Injured List with migraines April 15...went on rehab assignment with High-A Fort Myers April 22...fouled a ball off left big toe, fracturing it in his first rehab game April 22 at Bradenton...returned from rehab assignment and reinstated from Injured List May 10...uppon return, played in 17 games for the Twins, hitting .122 (6-for-49) with two doubles and was placed back on 10-day IL with a left big toe fracture...went on rehab assignment with Triple-A Rochester...eventually returned from rehab, reinstated from IL and optioned to Rochester July 2...placed back on the 7-day Injured List July 31 with a left wrist strain...went 5-for-5 in stolen base attempts, extending his club record to 29-straight steals; last caught by Welington Castillo May 23,

2017 at Baltimore...combined to hit .226 (51-for-226) with 15 doubles, one triple, four home runs, 18 RBI, 12 walks and nine stolen bases in 63 games between Rochester and Minnesota on the season.

2017: Made Twins Opening Day roster for second time in career and was Opening Day centerfielder April 3 vs. Kansas City, batting third...began the season hitting .195 (46-for-236) in first 78 games to July 3, but hit .314 (71-for-226) in final 62 games...placed on 10-day Injured List with left groin strain July 15; reinstated August 1...named Twins nominee for the Heart and Hustle Award...hit safely in career-high 12-straight games August 10-21, hitting .400 (18-for-45) with two doubles, two triples, four home runs and 12 RBI...hit .387 (12-for-31) in 10 July games and .324 (34-for-105) in 29 August games...hit second career inside-the-park homer August 18 vs. Arizona; added a double and a triple, becoming just the fifth player in baseball in 70-plus years since the end of World War II, and the first

MLB LEADERS

AVG SPRINT SPEED SINCE 2017 (MINIMUM 200 COMPETITIVE RUNS)

| 1. Trea Turner | 30.4 | mph |
|------------------|------|-----|
| 2. Bobby Witt Jr | 30.4 | mph |
| 3. Byron Buxton | 30.3 | mph |
| 4. Jorge Mateo | 30.2 | mph |
| 5. Adam Engel | 30.1 | mph |

in 41 years, to have those three types of hits in the same game: Jerry Snyder (1956), Roger Maris (1958), George Altman (1961) and Al Bumbry (1976)...hit three home runs August 27 at Toronto, becoming the eighth player in club history with a three-homer game, joining Bob Allison (May 17, 1963 at Cleveland), Harmon Killebrew (September 21, 1963 at Boston), Tony Oliva (July 3, 1973 at Kansas City), Justin Morneau (July 6, 2007 at Chicago-AL), Max Kepler (August 1, 2016 at Cleveland), Brian Dozier (September 5, 2016 vs. Kansas City) and Eddie Rosario (June 13, 2017 vs. Seattle); also set single-game career highs in hits (4) and RBI (5); also stole a base in the game, becoming just the fifth player in AL history to steal a base and hit three homers, joining Carl Reynolds (1930), Leroy Stanton (1973), Joe Carter (1989) and Alex Rodriguez (2010)...named the AL Player of the Week for the period ending August 27, hitting .333 (11-for-33) with nine runs scored, a double, five home runs, 10 RBI and two stolen bases in eight games; among AL players, finished first in home runs; tied for first in total bases (27); tied for second in extra-base hits (6) and RBI; fourth in slugging percentage (.818); and tied for fourth in hits and stolen bases...missed one game on August 30 after hurting the hamate bone on his left hand...stole 24-consecutive bases May 24 through the end of the season, setting a Twins record for consecutive steals...set single-season career highs in games (140), runs (69), hits (117), home runs (16), RBI (51), walks (38) and stolen bases (29)...went 29-for-30 in stolen base attempts for a 96.7% success rate, the highest in baseball and a Twins record; highest in baseball since Alcides Escobar in 2013 (100.0%)...ranked third in baseball in defensive runs saved (24), second among outfielders (Andrelton Simmons, 32 and Mookie Betts, 31)...posted a .951 zone rating, the fourth best for a centerfielder in baseball history and best since Gabe Kapler in 1999 (.953)...played 137 games (131 starts) in centerfield, fourth most in the AL; most for a Twin since Denard Span played 153 games in 2010...given 2017 Wilson® Defensive Player of the Year Award as well as its award for Best Defensive Centerfielder...given 2017 Jim Kaat Award for Twins Defensive Player of the Year and Charles O. Johnson Award for Most Improved Twin, both awards voted on by the Twin Cities Chapter of the BBWAA...given 2017 Rawlings Gold Glove Award®, becoming fourth different outfielder in club history, joining Tony Oliva (1966), Kirby Puckett (6x, 1986-89 & 1991-92) and Torii Hunter (7x, 2001-07)...also earned the AL Platinum Glove Award (Colorado's Nolan Arenado won NL).

2016: Made Twins Opening Day roster for first time in career and was Opening Day centerfielder April 4 at Baltimore, batting ninth...hit .156 (7-for-45) in 17 games and was optioned to Triple-A Rochester April 25...named International League Player of the Week May 29, hitting .478 (11-for-23) with three doubles, three home runs, five RBI, eight runs scored and three walks in six games...recalled by Minnesota May 31 (Danny Santana, Injured List)... recorded first career three-hit game with Twins June 5 vs. Tampa Bay...hit .204 (31-for-152) in 46 games for the Twins in second stint and was optioned to Triple-A Rochester August 8...named International League Player of the Week for second time August 28, hitting .353 (12-for-35) with one double, four home runs, eight RBI and eight runs scored in seven games...recalled by Minnesota for final time September 1...hit first career grand slam September 4 vs. Chicago-AL, off Anthony Ranaudo...was part of a stretch in which he hit five home runs with 12 RBI in an eight-game span for the Twins September 1-9...hit inside-the-park home run October 2 at Chicago-AL, off Chris Sale, which was also his first career leadoff homer (first time hitting out of leadoff position all season)...also marked his 10th home run, becoming the 11th different Twin to reach double-digit homer run totals, tying a then-MLB record (since bested by numerous teams)...hit .287 (29-for-101) with six doubles, two triples, nine home runs, 22 RBI, 24 runs scored and 10 walks in 29 September/October games; 24 runs scored led the AL, nine home runs were tied for seventh, and 22 RBI ranked 10th...combined to hit .256 (125-for-488) with 30 doubles, nine triples, 21 home runs, 62 RBI, 85 runs scored and 17 stolen bases in 141 games between Rochester and Minnesota...given 2016 Jim Kaat Award for Twins Defensive Player of the Year as voted on by the Twin Cities Chapter of the BBWAA.

TAMPA BAY BUX

Byron is a big fan of the Tampa Bay Buccaneers and attends a few games each season at Raymond James Stadium with his family. Is specifically a fan of wide receiver Mike Evans and has a couple different jerseys of his.

2015: Was an invite to Twins spring training for second-straight season and was reassigned to minor league camp March 15...named Twins minor league Player of the Week May 3, hitting. 423 (11-for-26) with one double, one home run, six RBI, nine runs scored, six walks and four stolen bases...hit second professional grand slam May 19 vs. Montgomery...had his contract selected by Minnesota June 14... named Southern League All-Star, but did not play in game due to promotion to Minnesota...made major league debut June 14 at Texas, starting in centerfield and batting ninth, going 0-for-4 with a run scored, the game-winning run in the ninth inning in a 4-3 Twins win.-recorded first major league hit, June 15 at St. Louis, tripling off John Lackey; became the fourth Twin to ever triple for first major league hit, joining Jorge Polanco (June 27, 2014), Jimmie Hall (April 16, 1963) and Bernie Allen (April

10, 1962)...recorded first career stolen base June 21 vs. Chicago-NL...placed on 15-day Injured List June 26 with a left thumb sprain, an injury he suffered on June 23 vs. Chicago-AL, attempting to steal second base...named International League Player of the Week August 10-16, hitting .400 (14-for-35) with one triple, one home run, four RBI and seven runs scored in eight games...recalled by Minnesota August 20 when the Twins placed Aaron Hicks on the Injured List...recorded first career RBI August 22 at Baltimore, singling in Torii Hunter...hit first career home run September 27 at Detroit, a solo shot off Jose Videz...named an outfielder on MiLB.com Twins organization All-Star team...named second-best prospect in the Southern League by Baseball America (teammate Miguel Sanó ranked first)...ranked top prospect, best hitter for average, fastest baserunner, best athlete, best defensive outfielder and best outfield arm in Twins system by Baseball America entering 2016.

2014: Played in first career Twins spring training and was reassigned to minor league camp March 9, reporting to High-A Fort Myers...began season on 7-day Injured List with a sprained left wrist after diving for a fly ball in a minor league spring training ame March 16; reinstated May 4...played in just five regular season games for the Miracle and was placed back on IL May 9 after re-aggravating his wrist diving for a fly ball; reinstated July 6...played one game for Double-A New Britain in centerfield August 13 vs. Bowie; in that game collided with rightfielder Mike Kvasnicka, both diving for a ball, and Buxton suffered a concussion...placed on 7-day Injured List August 14, ending his season...played for Salt River in Arizona Fall League, hitting .263 (15-for-57) in 13 games; dove for a ball October 27 and fractured left middle finger ending his AFL season...named an outfielder on the AFL Top Prospect Team...named Twins top prospect, best hitter for average, fastest baserunner, best athlete, best defensive outfielder and best outfield arm in the Twins system by Baseball America entering 2015...named top prospect in baseball by MLB.com entering 2015.

2013: Named Twins minor league Player of the Month for April, hitting .392 (31-for-79) with five doubles, three triples, four home runs, 21 RBI, 25 runs scored and nine stolen bases in 22 games for Low-A Cedar Rapids...hit first professional grand slam May 16 vs. Burlington...named Twins minor league Player of the Week June 14, hitting .406 (13-for-32) with three doubles, nine RBI and six runs scored in seven games...named

a Midwest League Midseason All-Star...ranked top prospect in baseball at midseason by Baseball America and MLB.com...selected to play for the U.S. in the SiriusXM All-Star Futures Game at Citi Field in New York, going 0-for-2 with two strikeouts off the bench...named Florida State League Player of the Week July 29, hitting .333 (10-for-30) with three triples, three home runs, six RBI, eight runs scored and six walks in seven games for the Miracle...named Twins minor league Player of the Month for August, hitting .402 (35-for-87) with 20 walks, 16 stolen bases, 21 runs scored and a .523 on-base percentage in 26 games...also named August Player of the Month by Topps...combined to hit .334 (163-for-488) with 19 doubles, 18 triples, 12 home runs, 77 RBI, 109 runs scored and 55 stolen bases in 125 games between both levels...led all minor league full-season players in triples (18), second in runs scored (109), tied for sixth in OPS (.944), 10th in hits (163) and 12th in stolen

CHEETAH(S)

Buck grew up playing football against NFL wide receiver Tyreek Hill and the two still keep in touch. Hill grew up in Douglas, GA, about 40 miles southwest of Buxton's hometown of Baxley. Once asked who could win in a race, Byron said that Hill would easily.

bases (55)...named Postseason All-Star, Most Valuable Player and Prospect of the Year in the Midwest League by Baseball America...awarded with 54th annual J.G. Taylor Spink Award as Topps/Minor League Baseball's Player of the Year; at 19-years-old, he joined Mike Trout (2010), Delmon Young (2005) and Andruw Jones (1996) as only players to win the award as teenager...named to TOPPS/Minor League Baseball's Class-A All-Star Feam...named Minor League Player of the Year by Baseball America after being and Minor League All-Star, High Class-A All-Star, Low-Class A Player of the Year and Low Class-A All-Star by same publication...was given the Sherry Robertson Award as Twins minor league Player of the Year...played in 12 games in the Arizona Fall League with Glendale Desert Dogs, hitting .212 (11-for-52) with one double, three home runs, eight

| 2012 MLB D | RAFT |
|------------------|-------------|
| 1. Carlos Correa | Houston |
| 2. Byron Buxton | Minnesota |
| 3. Mike Zunino | Seattle |
| 4. Kevin Gausman | Baltimore |
| 5. Kyle Zimmer | Kansas City |
| 6. Albert Almora | Chicago-NL |
| 7. Max Fried | Atlanta |
| 8. Mark Appel | Pittsburgh |
| 9. Andrew Heaney | Miami |
| 10. David Dahl | Colorado |

POSITION

RBI and 10 runs scored before being shutdown with a right shoulder strain...named to West Division Fall Stars Team...ranked number one on the Top 20 AFL Prospect List by Baseball America...named to AFL Top Prospects Team...named an outfielder on MiLB.com Twins organization All-Star team...named top prospect, best hitter for average, fastest baserunner, best athlete, best defensive outfielder and best outfield arm in Twins system by Baseball America entering 2014.

2012: Ranked top prospect in Gulf Coast League by Baseball America...ranked 10th-best prospect in Appalachian League by Baseball America...ranked second-best prospect in Twins organization by Baseball America entering 2013...ranked 19th-best prospect in baseball by MLB.com and 10th best by Baseball America entering 2013.

PROFESSIONAL: Selected by Twins second overall in first round of 2012 First-Year Player Draft, the highest Twins draft pick since selecting Joe Mauer with the number one pick in the 2001 draft...was just the third second overall pick in Twins history, previous two being right-handed pitcher Adam Johnson in 2000 and first baseman Travis Lee in 1996...signed by scout Jack Powell.

| | | | | | SUX | TON | l'S F | PLA' | YIN | G RI | ECO | RD | | | | | | | |
|-------|---------------|------|-----|------|------------|-----|-------|------|-----|------|-----|----|-----|-----|-----|-----|----|------|-------|
| YEAR | CLUB | AVG | G | AB | R | Н | 2B | 3B | HR | RBI | SH | SF | HBP | BB | SO | SB | CS | OBP | OPS |
| 2012 | GCL Twins | .216 | 27 | 88 | 17 | 19 | 4 | 3 | 4 | 14 | 0 | 0 | 3 | 11 | 26 | 4 | 3 | .324 | .790 |
| | Elizabethton | .286 | 21 | 77 | 16 | 22 | 6 | 1 | 1 | 6 | 0 | 0 | 2 | 8 | 15 | 7 | 0 | .368 | .797 |
| 2013 | Cedar Rapids | .341 | 68 | 270 | 68 | 92 | 15 | 10 | 8 | 55 | 3 | 3 | 1 | 44 | 56 | 32 | 11 | .431 | .990 |
| | Fort Myers | .326 | 57 | 218 | 41 | 71 | 4 | 8 | 4 | 22 | 0 | 1 | 2 | 32 | 49 | 23 | 8 | .415 | .887 |
| 2014 | Fort Myers | .240 | 30 | 121 | 19 | 29 | 4 | 2 | 4 | 16 | 0 | 0 | 3 | 10 | 33 | 6 | 2 | .313 | .718 |
| | New Britain | .000 | 1 | 3 | 0 | 0 | 0 | 0 | 0 | 0 | 0 | 0 | 0 | 0 | 3 | 0 | 0 | .000 | .000 |
| 2015 | Chattanooga | .283 | 59 | 237 | 44 | 67 | 7 | 12 | 6 | 37 | 0 | 4 | 1 | 26 | 51 | 20 | 2 | .351 | .840 |
| | Rochester | .400 | 13 | 55 | 11 | 22 | 3 | 1 | 1 | 8 | 0 | 0 | 0 | 4 | 12 | 2 | 1 | .441 | .986 |
| | MINNESOTA | .209 | 46 | 129 | 16 | 27 | 7 | 1 | 2 | 6 | 2 | 0 | 1 | 6 | 44 | 2 | 2 | .250 | .576 |
| 2016 | Rochester | .305 | 49 | 190 | 41 | 58 | 11 | 3 | 11 | 24 | 0 | 2 | 3 | 14 | 58 | 7 | 0 | .359 | .927 |
| | MINNESOTA | .225 | 92 | 298 | 44 | 67 | 19 | 6 | 10 | 38 | 4 | 3 | 3 | 23 | 118 | 10 | 2 | .284 | .714 |
| 2017 | Rochester | .417 | 3 | 12 | 3 | 5 | 0 | 0 | 2 | 3 | 0 | 0 | 0 | 1 | 3 | 0 | 0 | .462 | 1.378 |
| | MINNESOTA | .253 | 140 | 462 | 69 | 117 | 14 | 6 | 16 | 51 | 5 | 2 | 4 | 38 | 150 | 29 | 1_ | .314 | .728 |
| 2018 | Fort Myers | .000 | 1 | 4 | 0 | 0 | 0 | 0 | 0 | 0 | 0 | 0 | 0 | 0 | 0 | 0 | 0 | .000 | .000 |
| | Rochester | .272 | 35 | 136 | 22 | 37 | 11 | 1 | 4 | 14 | 0 | 0 | 3 | 9 | 42 | 4 | 1 | .331 | .787 |
| | MINNESOTA | .156 | 28 | 90 | 8 | 14 | 4 | 0 | 0 | 4 | . 1 | 0 | 0 | 3 | 28 | 5 | 0 | .183 | .383 |
| 2019 | Cedar Rapids | .500 | 1 | 2 | 1 | 1 | 1 | 0 | 0 | 0 | 0 | 0 | 0 | 1 | 1 | 0 | 0 | .667 | 1.667 |
| | MINNESOTA | .262 | 87 | 271 | 48 | 71 | 30 | 4 | 10 | 46 | 2 | 1 | 2 | 19 | 68 | 14 | 3 | .314 | .827 |
| 2020 | MINNESOTA | .254 | 39 | 130 | 19 | 33 | 3 | 0 | 13 | 27 | 0 | 2 | 1 | 2 | 36 | 2 | 1_ | .267 | .844 |
| 2021 | St. Paul | .409 | 7 | 22 | 6 | 9 | 2 | 1 | 3 | 9 | 0 | 2 | 0 | 2 | 3 | 0 | 0 | .423 | 1.423 |
| | MINNESOTA | .306 | 61 | 235 | 50 | 72 | 23 | 0 | 19 | 32 | 0 | 0 | 6 | 13 | 62 | 9 | 1_ | .358 | 1.005 |
| 2022 | MINNESOTA | .224 | 92 | 340 | 61 | 76 | 13 | 3 | 28 | 51 | 0 | 1 | 7 | 34 | 116 | 6 | 0 | .306 | .833 |
| | League Totals | .301 | 372 | 1435 | 289 | 432 | 68 | 42 | 48 | 208 | 3 | 12 | 18 | 162 | 352 | 105 | 28 | .376 | .883 |
| Major | League Totals | .244 | 585 | 1955 | 315 | 477 | 113 | 20 | 98 | 255 | 14 | 9 | 24 | 138 | 622 | 77 | 10 | .301 | .773 |

| Outfield | .992 | | 542 | | 1 | 449 | | 20 | | 17 | <u>′</u> | | 1481 | | 5 | | | _ |
|------------------|------|---|-----|----|------|-----|-----|----|-----|-----|----------|-----|------|----|----|----|------|------|
| | | | BU | XT | יאכ! | s w | ILD | CA | RDI | REC | ORI |) | | | | | | |
| YEAR OPPONENT | AVG | G | AB | R | Н | 2B | 3B | HR | RBI | SH | SF | HBP | BB | SO | SB | CS | OBP | OPS |
| 2017 New York-AL | .000 | 1 | 2 | 0 | 0 | 0 | 0 | 0 | 1 | 0 | 0 | 0 | 0 | 1 | 1 | 0 | .000 | .000 |
| 2020 Houston | .250 | 2 | 4 | 0 | 1 | 0 | 0 | 0 | 0 | 0 | 0 | 0 | 0 | 3 | 1 | 1 | .250 | .500 |
| Wild Card Totals | .167 | 3 | 6 | 0 | 1 | 0 | 0 | 0 | 1 | 0 | 0 | 0 | 0 | 4 | 2 | 1 | .167 | .333 |

FIELDING RECORD

E

TC

DP

BUXTON'S CAREER

P0

PCT

PR

| BUXTON'S | PROFESSIONAL INJURED LIS | ST HISTORY |
|---------------------------------|------------------------------------|-------------------|
| DATES | INJURY | LEVEL |
| August 23-end of 2022 season | Right Hip Strain | Minnesota |
| June 22-August 27, 2021 | Fractured Left Hand | Minnesota |
| May 7-June 19, 2021 | Strained Right Hip | Minnesota |
| August 20-September 1, 2020 | Left Shoulder Inflammation | Minnesota |
| September 10-end of 2019 season | Left Shoulder Subluxation (Labrum) | Minnesota |
| August 3-September 1, 2019 | Left Shoulder Subluxation (Labrum) | Minnesota |
| July 16-25, 2019 | Concussion-like Symptoms | Minnesota |
| June 18-29, 2019 | Right Wrist Contusion | Minnesota |
| | Left Wrist Strain | |
| | Left Wrist Strain | |
| | Left Great Toe Fracture | |
| April 15-May 10, 2018 | Migraine Symptoms | Minnesota |
| | Left Groin Strain | |
| June 25-August 10, 2015 | Left Thumb Sprain | Minnesota |
| May 9-July 6, 2014 | Left Wrist Sprain | High-A Fort Myers |
| April 3-May 4, 2014 | Left Wrist Sprain | High-A Fort Myers |



OPENING DAY AGE: 23

BORN: 7/1/1999 in Barranquilla, Colombia RESIDES: Barranquilla, Colombia

M.L. SERVICE: None OPTIONS USED: 0 of 3

CONTRACT STATUS: Signed thru 2023

PERSONAL: Jair David Camargo Alonso...Twitter: @Camargo7Jair...Instagram: @jaircamargoa7c.

CAREER HIGHLIGHTS: Twins mark second organization (Los Angeles-NL - 2016-19)...acquired by Minnesota from Los Angeles-NL via trade with right-handed pitcher Kenta Maeda and cash, in exchange for right-handed pitcher Brusdar Graterol, outfielder Luke Raley and Competitive Balance B Pick in 2020 Draft on February 10, 2020...has played most of minor league career at catcher, with 15 games at both first base and third base.

POSTSEASON CAREER: Has not appeared at major league level.

2022-

- Began season with High-A Cedar Rapids.
- ▼ Went 4-for-5 with a double and two solo home runs in fifth game of season on April 16 at Quad Cities...four hits were season-high and tied. career-high...two home runs marked first of three instances on season, also June 1 vs. Frisco and September 22 at Tulsa.
- Promoted to Double-A Wichita on May 30.
- Placed on 7-day Injured List on June 3 with a left thumb sprain...reinstated on June 13 and played in only one game before re-aggravating his left thumb...placed back on IL on June 16.
- Played in three games on rehab assignment with FCL Twins from July 14-21 and reinstated on July 23, returning to Wind Surge roster.
- # Hit seven home runs with 18 RBI and a .905 OPS in 22 August games...drove in 18 runs in 18 September games, totalling 36 RBI over 40 games in final two months to finish season.
- Ranked fifth on Wind Surge in home runs (12), despite joining the club in late May.
- ₹ Caught 58 games (57 starts) on season and played 19 games (all starts) at designated hitter...posted a 36% caught stealing percentage (25 caught in 69 chances).
- Combined to hit .262 (79-for-302) with 11 doubles, one triple, 18 home runs, 50 RBI, 41 runs scored, a .310 on-base percentage and a .793 OPS in 77 games between FCL, Cedar Rapids and Wichita.
- * Played in 23 games with Tigres del Licey in Dominican Winter League following the season.

2021: Spent entire season with High-A Cedar Rapids, hitting .236 (62-for-263) with 32 runs scored, seven doubles, one triple, 13 home runs, 36 RBI, 12 walks and a .697 OPS in 71 games...placed on 7-day Injured List from August 6-25 with a right hamstring strain...caught 43 games (all starts) for the Kernels and played 12 games (all starts) at first base...posted a 23% caught stealing percentage (11 caught in 47 chances)...ranked sixth on Kernels in games (71) and hits (62)...ranked second on club in games caught, trailing Alex Isola (45)...played 27 games for Caimanes de Barranquilla in the Colombia Winter League following the season.

2020: Acquired over offseason by Minnesota via trade with Dodgers along with right-handed pitcher Kenta Maeda and cash, in exchange for righthanded pitcher Brusdar Graterol, outfielder Luke Raley and Competitive Balance B Pick in 2020 Draft on February 10...did not play professionally because the minor league season was cancelled due to COVID-19.

2019: Spent season with Low-A Great Lakes in the Midwest League, his first full-season stint in the minors...recorded career-highs in runs scored (38), doubles (18), RBI (41) and walks (21), while matching his single-season best in home runs (4)...ranked fifth on the team in doubles...played 65 games at catcher and 11 at third base, his most games played at third in a season in his career...posted a 34% caught stealing percentage (26 caught in 77 chances).

2018: Hit .257 (29-for-113) in 33 games between Rookie-Ogden (18 games) and the AZL Dodgers (15 games)...matched his career high with a seven-game hitting streak from June 28-July 10...had a career-high four-game multi-hit game streak from June 30-July 5. during which he hit .500 (9-for-18) with two runs scored, two doubles, two homers and 14 RBI...recorded a career-high seven RBI (2-for-5, 1 R, 1 2B, 1 HR) July 5 at Grand Junction...hit .356 (16-for-45) with four homers and 17 RBI in 13 games in July...posted a 38% caught stealing percentage (9 caught in 24 chances).

2017: Hit .273 (36-for-132) with 17 runs scored, nine doubles, one triple, two homers and 16 RBI om 36 games for the AZL Dodgers...recorded two seven-game hitting streaks (July 7-20, August 12-24), setting and tying career-high...the later streak (Aug. 12-24) began with three consecutive multi-hit games, a span in which he went 8-for-14 (.571)...posted a 23% caught stealing percentage (8 caught in 35 chances).

2016: Began professional career in DSL playing 41 games between the DSL Dodgers 1 (5 games) and DSL Dodgers 2 (36 games)...posted a 35% caught stealing percentage (28 caught in 80 chances) at both stops combined.

PROFESSIONAL: Originally signed by Los Angeles-NL as undrafted free agent on July 10, 2015...acquired by Minnesota from Dodgers via trade with right-handed pitcher Kenta Maeda and cash, in exchange for right-handed pitcher Brusdar Graterol, outfielder Luke Raley and Competitive Balance B Pick in 2020 Draft on February 10, 2020.

| | | | | C | AM/ | ARG | D'S | PLA | YIN | IG R | ECC | DRD | | | | | | | |
|-------|---------------|------|-----|------|-----|-----|-----|--------|--------|--------|------|-----|-----|----|-----|----|----|------|------|
| YEAR | CLUB | AVG | G | AB | R | Н | 2B | 3B | HR | RBI | SH | SF | HBP | BB | SO | SB | CS | OBP | OPS |
| 2016 | DSL Dodgers 2 | .259 | 36 | 116 | 15 | 30 | 3 | 3 | 1 | 12 | 2 | 1 | 6 | 6 | 25 | 4 | 2 | .326 | .688 |
| | DSL Dodgers 1 | .200 | 5 | 20 | 1 | 4 | 1 | 0 | 0 | 1 | 0 | 0 | 0 | 0 | 3 | 3 | 1 | .200 | .450 |
| 2017 | AZL Dodgers | .273 | 36 | 132 | 17 | 36 | 9 | 1 | 2 | 16 | 0 | 1 | 2 | 5 | 39 | 0 | 1 | .307 | .709 |
| 2018 | Ogden | .273 | 18 | 66 | 9 | 18 | 2 | 1 | 3 | 18 | 0 | 1 | 1 | 3 | 22 | 1 | 0 | .310 | .780 |
| | AZL Dodgers | .234 | 15 | 47 | 4 | 11 | 5 | 0 | 1 | 7 | 0 | 1 | 0 | 0 | 12 | 2 | 0 | .229 | .633 |
| 2019 | Great Lakes | .236 | 79 | 284 | 38 | 67 | 18 | 0 | 4 | 41 | 0 | 4 | 7 | 21 | 91 | 5 | 3 | .301 | .642 |
| 2020 | | | | | | | N(|) SEAS | 0N - D | ID NOT | PLAY | | | | | | | | |
| 2021 | Cedar Rapids | .236 | 71 | 263 | 32 | 62 | 7 | 1 | 13 | 36 | 0 | 1 | 4 | 12 | 106 | 3 | 1 | .279 | .697 |
| 2022 | FCL Twins | .273 | 3 | 11 | 1 | 3 | 1 | 1 | 0 | 1 | 0 | 0 | 0 | 1 | 4 | 0 | 0 | .333 | .879 |
| | Cedar Rapids | .296 | 28 | 115 | 16 | 34 | 5 | 0 | 6 | 16 | 0 | 0 | 0 | 3 | 37 | 0 | 0 | .314 | .809 |
| | Wichita | .239 | 46 | 176 | 24 | 42 | 5 | 0 | 12 | 33 | 0 | 2 | 2 | 16 | 66 | 4 | 2 | .306 | .778 |
| Minor | League Totals | .250 | 337 | 1230 | 157 | 307 | 56 | 7 | 42 | 181 | 2 | 11 | 22 | 67 | 405 | 22 | 10 | .298 | .707 |

| CAMARGO'S PROFESSIONAL INJURED LIST HISTORY | | | | | | | | | |
|---|------------------------|---------------------|--|--|--|--|--|--|--|
| DATES | INJURY | LEVEL | | | | | | | |
| June 16-July 23, 2022 | Left Thumb Sprain | Double-A Wichita | | | | | | | |
| June 3-13, 2022 | Left Thumb Sprain | Double-A Wichita | | | | | | | |
| August 6-25, 2021 | Right Hamstring Strain | High-A Cedar Rapids | | | | | | | |

| DATE | PLAYER | INNING | PITCHER | OPPONENT | MADE SCORE | |
|------------------------------|---|-------------------|-------------------------|---------------------------------------|-------------------|--------------|
| 7/19/62 | Vic Power | 5th | Dailey | Cleveland | 6-0 | 8- |
| 8/3/66 | Ted Uhlaender | 8th | Stigman | Boston | 7-2 | 7- |
| 5/10/68 | John Roseboro | 4th | Clark | at California | 4-0 | 6- |
| 4/9/69 | Rod Carew | 5th | Nelson | at Kansas City | 3-2 | 3- |
| 4/19/69 | Rod Carew | 7th | Wilhelm | California | 5-5 | 6- |
| 4/30/69 | Rod Carew | 5th | Brandon | Seattle | 5-0 | 6- |
| 5/18/69 | Cesar Tovar * | 3rd | Lolich | Detroit | 2-1 | 2- |
| 5/18/69 | Rod Carew * | 3rd | Lolich | Detroit | 1-2 | 2- |
| 6/4/69 | Rod Carew | 8th | McDaniel | New York-AL | 4-2 | 4- |
| 6/16/69 | Rod Carew | 1st | Murphy | California | 2-0 | 8- |
| 7/16/69 (G1) | Rod Carew | 2nd | Nyman | Chicago-AL | 6-2 | 9- |
| 8/23/69 | Cesar Tovar | 2nd | Kekich | New York-AL | 6-0 | 8- |
| 4/23/71 | Rod Carew | 1st | Kline | at New York-AL | 1-0 | 7- |
| 9/1/72 | Rod Carew # | 10th | Farmer | Cleveland | 5-4 | 5-4 (10 inn. |
| 9/12/72 | Jim Nettles | 4th | Hunter | Oakland | 4-2 | 4- |
| 6/28/73 | Rod Carew | 3rd | Broberg | at Texas | 2-0 | 4- |
| 5/14/75 | Rod Carew | 1st | Perry | Cleveland | 1-0 | 3- |
| 5/17/76 | Rod Carew | 1st | Norris | Oakland | 1-0 | 5- |
| 8/30/76 | Rod Carew | 1st | Augustine | Milwaukee | 1-2 | 10- |
| 6/27/77 | Rod Carew | 4th | Hinds | Milwaukee | 7-3 | 10- |
| 4/8/88 | Dan Gladden | 7th | Wells | Toronto | 5-2 | 6- |
| 9/25/88 | Dan Gladden | 7th | Petry | at California | 3-2 | 6- |
| 9/27/97 | Rich Becker | 5th | Juden | at Cleveland | 2-0 | 6- |
| 6/27/77 4/8/88 9/25/88 | Rod Carew Dan Gladden Dan Gladden | 4th 7th 7th | Hinds Wells Petry | Milwaukee Toronto at California | 7-3 5-2 3-2 | |

RHP

BORN: 12/14/1997 in Southlake, TX RESIDES: Southlake, TX

OPTIONS USED: 0 of 3 CONTRACT STATUS: Signed thru 2023

PERSONAL: Matthew James Canterino...Twitter: @cotton_cante...Instagram: @cotton_cante...attended Carroll High School in Southlake, Texas... pitched collegiately at Rice University from 2017-19...in 2019, earned Conference USA Pitcher of the Year honors after recording a 6-5 record, 2.81 ERA (99.1 IP, 31 ER) with 23 walks and 121 strikeouts...also named to the C-USA All-Academic Team and NCAA District 7 All-Academic Team after posting a 3.97 GPA in mechanical engineering, while posting four 10-plus strikeout games and ranking 50th in the country with an 11.11 strikeouts-per-9.0 innings ratio...in 2018, named to the All-Conference USA First Team, Conference USA Academic Honor Roll and Baseball All-Academic Team while also playing on the USA Collegiate National Team...named First Team All-Area and the District 7-6A Pitcher of the Year by the Dallas Morning News as a high school senior in 2016...given the nickname "Woody" by former St. Paul Saints pitching coach Virgil Vasquez in 2019, after the Toy Story character and the native Texan's penchant for greeting people with "howdy"...is also an amateur magician, with a small repertoire of card tricks; if he has a deck of cards on hand and someone asks nicely, he'll happily do a trick...did a lot of hiking and camping during the pandemic...likes to play both video — League of Legends, etc. — and board games, particularly Catan and Pandemic...while rehabbing from injury in Fort Myers in 2021 introduced Catan to players at the Twins' academy; uses his collection of expansion packs to make the games more fun and admitted he's one of the most cutthroat Catan players...if he wasn't a baseball player, he would be a mechanical engineer...favorite non-baseball sports team is the New York Jets...favorite food to make is burgers...if he could play any TV/movie character, it would be Benoit Blanc, the detective from Knives Out played by Daniel Craig...enjoys playing pickleball...is very passionate about Shriner's Hospital after meeting a family that was affiliated with them in college...participated in 2023 TwinsFest at Target Field in January.

CAREER HIGHLIGHTS: In 2022, ranked as the ninth-best prospect in the Twins system by MLB.com...in 2021, ranked as the eighth-best prospect in the Twins system by Baseball America...in 2020, ranked as the 11th-best prospect in the Twins system, per MLB.com...in 2019, ranked as the eighth-best prospect in the Twins farm system by Baseball America.

POSTSEASON CAREER: Has not appeared at major league level.

2022:

- * Ranked ninth-best prospect in Twins system by MLB.com, entering 2022...finished season in same spot.
- * Spent most of season with Double-A Wichita.
- ₱ Posted an 18.0-scoreless inning streak from April 19-May 17.
- Allowed just one home run on the season while pitching for the Wind Surge, that coming on May 17 vs. Springfield (Nick Dunn).
- * Struck out six batters-or-more in five of his 11 games for the Wind Surge.
- Placed on 7-day Injured List on June 8 with a right elbow strain...pitched in two games on rehab assignment with FCL Twins from July 25-30.
- * Had Tommy John surgery on right elbow on August 24, ending his season.
- # Held right-handed hitters to a .122 average, compared to .196 vs. left-handed hitters.
- * Added to Twins 40-man roster on November 15.
- Ranked as having best fastball in Twins system by Baseball America, entering 2023.
- Ranked as 13th-best prospect in Twins system by MLB.com, entering 2023.

2021: Ranked as the eighth-best prospect in the Twins system by Baseball America entering the season...was a non-roster depth player at major league spring training...allowed one unearned run in 4.2 innings (2 H, 5 BB, 7 K) across four relief appearances, with one save...assigned to High-A Cedar Rapids to start the season...struck out 10 batters in back-to-back starts May 21-28...named Twins minor league Pitcher of the Week on May 23...placed on 7-day Injured List with a right elbow sprain from June 5-August 14...made one rehab appearance with Low-A Fort Myers on August 8 (2.0 IP, 2 K)... limited to just six starts on the season because of injury, including his rehab start...went 1-0, 0.78 ERA (23.0 IP, 2 ER) with four walks and 45 strikeouts in those six outings...ranked as the ninth-best prospect in the Twins system by Baseball America following the season.

2020: Did not play professionally because the minor league season was cancelled due to COVID-19... ranked as the 11th-best prospect in the Twins system, per MLB.com...added to the Twins' 60-man player pool in September...participated in Twins instructional league in Fort Myers, FL in October.

CANTE MAN

Matt is known for his collection of PEZ dispensers - including ones of Woody and Buzz Lightyear from Toy Story - and his consumption of PEZ candy during games; Matt admitted that he had a five-pound. six-flavor bag of PEZ unopened and ready prior to the start of 2022 minor league spring training, and that he consumes, on average, three PEZ per game (roughly one every three innings), regardless if he's pitching or not, so that five-pound bag will last him about 100 games...his favorite PEZ flavors are, in order from best to worst, lemon, grape, orange, cherry, strawberry and raspberry...his PEZ habit started around 2019.

2019: Began professional career at the Rookie level with GCL Twins where he appeared in two games between July 13 and July 19 before being transferred to Low-A Cedar Rapids...made five starts for the Kernels between August 3 and August 20...ranked as the eighth-best prospect in the Twins farm system by Baseball America.

PROFESSIONAL: Selected by Twins in second round (54th overall) in 2019 First-Year Player Draft out of Rice University; signed by scout Greg Runser.

| CANTERINO'S PROFESSIONAL INJURED LIST HISTORY | | | | | | | | | | |
|---|---------------------------------------|---------------------|--|--|--|--|--|--|--|--|
| DATES | INJURY | LEVEL | | | | | | | | |
| June 8-end of 2022 season | Right Elbow Strain/Tommy John Surgery | Double-A Wichita | | | | | | | | |
| August 20-end of 2021 season | Right Elbow Strain | High-A Cedar Rapids | | | | | | | | |
| June 5-August 14, 2021 | Right Elbow Strain | High-A Cedar Rapids | | | | | | | | |

| CANTERINO'S PITCHING RECORD | | | | | | | | | | | | | | | | | | | |
|-----------------------------|-----------------------------|-----|------|----|----|----|----|----|------|----|----|----|----|----|----|-----|----|------|------|
| YEAR | CLUB | W-L | ERA | G | GS | CG | SH | SV | IP | Н | R | ER | HR | HB | BB | SO | WP | K/9 | BAA |
| 2019 | GCL Twins | 0-0 | 1.80 | 2 | 2 | 0 | 0 | 0 | 5.0 | 2 | 1 | 1 | 0 | 0 | 1 | 6 | 0 | 10.8 | .118 |
| | Cedar Rapids | 1-1 | 1.35 | 5 | 5 | 0 | 0 | 0 | 20.0 | 6 | 5 | 3 | 0 | 2 | 7 | 25 | 1 | 11.3 | .091 |
| 2020 | DID NOT PLAY PROFESSIONALLY | | | | | | | | | | | | | | | | | | |
| 2021 | Fort Myers | 0-0 | 0.00 | 1 | 1 | 0 | 0 | 0 | 2.0 | 0 | 0 | 0 | 0 | 0 | 0 | 2 | 0 | 9.0 | .000 |
| | Cedar Rapids | 1-0 | 0.86 | 5 | 5 | 0 | 0 | 0 | 21.0 | 10 | 3 | 2 | 1 | 0 | 4 | 43 | 4 | 18.4 | .135 |
| 2022 | FCL Twins | 0-0 | 3.38 | 2 | 2 | 0 | 0 | 0 | 2.2 | 3 | 1 | 1 | 1 | 0 | 1 | 4 | 0 | 13.5 | .300 |
| | Wichita | 0-1 | 1.83 | 11 | 10 | 0 | 0 | 0 | 34.1 | 17 | 8 | 7 | 1 | 0 | 22 | 50 | 5 | 13.1 | .142 |
| Minor League Totals | | 2-2 | 1.48 | 26 | 25 | 0 | 0 | 0 | 85.0 | 38 | 18 | 14 | 3 | 2 | 35 | 130 | 10 | 13.8 | .130 |

BASEBALL AMERICA'S TOP 10 PROSPECTS

TWINS TOP 10 PROSPECTS FROM 2003-2023

Joe Mauer, C 1. 2. Justin Morneau JF Michael Cuddyer, OF Michael Restovich, OF Denard Span, OF Scott Tyler, RHP J.D. Durbin, RHP

Jason Kubel, OF 8 9. Lew Ford, OF 10. Adam Johnson, RHP Lew Ford, OF

2007

Matt Garza, RHP Glen Perkins, LHP Kevin Slowey, RHP Chris Parmelee, OF Anthony Swarzak, RHP Pat Neshek, RHP

7. Alexi Casilla, IF 8. Joe Benson, OF 9. Paul Kelly, IF 10. J.D. Durbin, RHP

Kyle Gibson, RHP Aaron Hicks, OF Miguel Sanó, IF Joe Benson, OF Ben Revere, OF Liam Hendriks, RHP Alex Wimmers, RHP Adrian Salcedo, RHP Oswaldo Arcia, OF 10. Carlos Gutierrez, RHP

Byron Buxton, OF

Miguel Sanó, IF José Berríos, RHP Kohl Stewart, RHP Alex Meyer, RHP Nick Gordon, IF Nick Burdi, RHP Jorge Polanco, IF 9. Trevor May, RHP 10. Eddie Rosario, OF

2019

Royce Lewis, SS Alex Kirilloff, OF 3 Brusdar Graterol, RHP Wander Javier, IF Trevor Larnach, OF Brent Rooker, OF Jhoan Duran, RHP Blayne Enlow, RHP Ryan Jeffers, C 10. Yunior Severino, IF

2023

1. Royce Lewis, SS 2. Brooks Lee, SS 3. Emmanuel Rodriguez, OF Edouard Julien, I Connor Prielipp, LHP Matt Wallner, OF Marco Raya, RHP Louie Varland, RHP

David Festa, RHP 10. Simeon Woods Richardson, RHP

Joe Mauer, C Justin Morneau, IF 1. Matt Moses, IF J.D. Durbin, RHP Jesse Crain, RHP 5. Jason Bartlett, SS Denard Span, OF 8. Jason Kubel, OF 9. Grant Balfour, RHP 10. Michael Restovich, OF

2008 Nick Blackburn, RHP Joe Benson, OF Wilson Ramos, C Tyler Robertson, LHP Anthony Swarzak, RHP Ben Revere, OF 5. 6. 7. Jason Pridie, OF 8. Brian Duensing, LHP 9. Jeff Manship, RHP 10. Trevor Plouffe, IF 7. 8. 9.

20

Miguel Sanó, IF Joe Benson, OF Eddie Rosario, 2B/OF Aaron Hicks, OF Oswaldo Arcia, OF Levi Michael, IF Liam Hendriks, RHP 8. Kyle Gibson, RHP 9. Chris Parmelee, 1B/OF 10. Brian Dozier, IF

2016

 Byron Buxton, OF
 José Berríos, RHP Max Kepler, OF/1B Nick Gordon, IF Tyler Jay, LHP Jorge Polanco, IF Byung Ho Park, 1B/DH Kohl Stewart, RHP 9. Stephen Gonsalves, LHP 10. Nick Burdi, RHP

2020

Royce Lewis, SS Alex Kirilloff, OF Trevor Larnach, OF Brusdar Graterol, RHP Jordan Balazovic, RHP Jhoan Duran, RHP 3 Ryan Jeffers, C Matt Canterino, RHP Blayne Enlow, RHP 9. 10. Misael Urbina, OF

Joe Mauer, C Jason Kubel, OF 2 Jesse Crain, RHP J.D. Durbin, RHP Francisco Liriano, LHP Kyle Waldrop, RHP Anthony Swarzak, RHP 8 Matt Moses, IF 9. Jason Bartlett, St 10. Scott Baker, RHF

2009

Aaron Hicks, OF Ben Revere, OF Wilson Ramos, C José Mijares, LHP Danny Valencia, IF Anthony Swarzak, RHP Shooter Hunt, RHP 6. Kevin Mulvey, RHP Carlos Gutierrez RHP 10. Angel Morales, OF

2013

Miguel Sanó, IF Byron Buxton, OF Oswaldo Arcia, OF Kyle Gibson, RHP Aaron Hicks, OF José Berríos, RHP Eddie Rosario, 2B/OF 8. Max Kepler, OF 9. Danny Santana, IF 10. Luke Bard, RHP

Nick Gordon, IF Stephen Gonsalves, LHP

Alex Kirilloff, OF/1B Fernando Romero, RHP Tyler Jay, LHP Adalberto Mejía, LHP Kohl Stewart, RHP 6. 7. 8. Felix Jorge, RHP 9. Daniel Palka, OF 10. Travis Blankenhorn, 3B/2B

2021

Alex Kirilloff, OF Royce Lewis, SS 3. Trevor Larnach, OF 4. Ryan Jeffers, C 5. Jhoan Duran, RHP 6. Jordan Balazovic, RHP 7. Aaron Sabato, 1B 8. Matt Canterino, RHP 9. Blayne Enlow, RHP 10. Gilberto Celestino, OF

2006 1. Fra 2. Jas Francisco Liriano, LHP Jason Kubel. OF Matt Moses, IF Glen Perkins, LHP Anthony Swarzak, RHP Denard Span, OF Matt Garza, RHP 5. 6. 7.

8. Jay Rainville, RHP 9. Trevor Plouffe, IF 10. Kyle Waldrop, RHP

2010

2010

1. Aaron Hicks, OF
2. Wilson Ramos, C
3. Kyle Gibson, RHP
4. Miguel Sanó, IF
5. Ben Revere, OF
6. Danny Valencia, IF
7. Carlos Gutierrez, RHP
8. Angel Morales, OF
9. David Bromberg, RHP
10. Max Kepler, OF

2014 1. By

Byron Buxton, OF Miguel Sanó, IF Alex Meyer, RHP Kohl Stewart, RHP 2. 3. José Berríos, RHP Eddie Rosario, IF Lewis Thorpe, LHP 8. Trevor May, RHP 9. Danny Santana, IF 10. Jorge Polanco, IF

2018
1. Royce Lewis, IF
2. Wander Javier, S Wander Javier, SS Alex Kirilloff, OF/1B Stephen Gonsalves, LHP Brusdar Graterol, RHP 3. 4. Fernando Romero, RHP Brent Rooker, OF 6. 7. 8. Nick Gordon, IF Blayne Enlow, RHP
 Tyler Jay, LHP 2022

1. **2**. Austin Martin, OF/SS Royce Lewis, SS 3. Jordan Balazovic, RHP 4. Joe Ryan, RHP 5. Jose Miranda, 3B/2B 6. Josh Winder, RHP 7. Chase Petty, RHP 8. Simeon Woods Richardson, RHP 9. Matt Canterino, RHP 10. Jhoan Duran, RHP

BOLD indicates has played at major league level

OF/IF

OPENING DAY AGE: 25 BORN: 4/24/1997 in Rio Piedras, PR RESIDES: Port St. Lucie, FL

M.L. SERVICE: 3 years, 17 days OPTIONS USED: 2 of 3 CONTRACT STATUS: Signed thru 2023

PERSONAL: Willi Rafael Castro Capellan...Instagram: @willic001...wife, Aniana...daughter, Arantxa.

CAREER HIGHLIGHTS: Twins are third organization (Cleveland - 2014-17, Detroit - 2018-22)...finished tied for fourth in American League Rookie of the Year voting following the 2020 season...made major league debut on August 24, 2019 at Minnesota...recorded the first hit of his big league career on August 24, 2019 at Minnesota, hitting a double off Kyle Gibson...named the Tigers co-Minor League Player of the Year in 2019...in 2020, ranked as the No. 9 prospect in the Tigers system by Baseball America...in 2019, rated as the ninth-best prospect in the Tigers organization by Baseball America...named to the 2018 Eastern League Midseason All-Star Team...in 2018, ranked as the No. 7 prospect in the Cleveland organization by Baseball America.

POSTSEASON CAREER: Has never appeared at major league level.

2022:

- * Began season with Triple-A Toledo after being optioned from Tigers spring training on April 6.
- Played in eight games for the Mud Hens from April 7-15 and was recalled by Detroit on April 17... remained with Tigers for rest of season.
- Reached base six times in the doubleheader on May 10 vs. Oakland, going 5-for-7 with a walk...had three hits in the first game, his ninth career three-hit game.
- Made first career start in rightfield on June 1 vs. Minnesota...sixth career position in which he made at least one start in career.
- # Hit first career leadoff home run on June 13 vs. Chicago-AL, off Lance Lynn.
- * Homered in back-to-back games on July 28-29 at Toronto, the second time in his career homering in consecutive games (other, June 18-19.
- Hit pair of doubles on August 6 vs. Tampa Bay; second career multi-double game (other, August 22, 2021 at Toronto).
- * Placed on 10-day Injured List on September 30 with a strained left hamstring, ending his season.
- # Hit .250 (30-for-120) with three home runs and a .660 OPS as right-handed batter and .237 (58-for-245) with five home runs and a .646 OPS as left-handed batter.
- Released by Detroit on November 18 and signed by Minnesota as minor league free agent on December 22.

2021: Played in a career-high 125 games with the Tigers, starting 81 games at second base, 19 games at shortstop and making the first 10 starts of his career in left field...finished the season with a career-best six triples, which ranked tied for fourth in the American League...earned a spot on the major league Opening Day roster for the first time in his career...hit a single with an exit velocity of 115.4 MPH on April 6 vs. Minnesota... marked the hardest hit ball of his career and the second hardest for any Tigers batted ball in the Statcast Era (2015-present)...batted in the leadoff spot for the first time in his major league career on April 9 at Cleveland...homered on his birthday on April 24 vs. Kansas City, becoming the first Tigers player to homer on his birthday since Miguel Cabrera on April 18, 2018 vs. Baltimore...recorded first major league stolen base on May 15 vs. Chicago-NL...reached base in all four plate appearances on June 4 at Chicago-AL, going 3-for-3 with a double and a walk...was the first time in his career reaching base four-plus times in a game...had a pair of extra-base hits, including his fifth triple of the season, and tied a career high with three RBI on August 10 at Baltimore...started in left field on August 14 vs. Cleveland, marking his first start in the outfield at any level of professional baseball...went 1-for-3 with his first career multi-stolen base game...homered in back-to-back games for the first time in his career on August 18-19 vs. Los Angeles-AL...went 2-for-4 on August 25 at St. Louis and hit .295/.311/.545 with three doubles, a triple, two home runs and six RBI over a 12-game stretch from August 10-25...had a pair of doubles on August 22 at Toronto, marking his first career multi-double game.

2020: Posted one of the best seasons for a Tigers rookie in franchise history, and finished as one of the top rookies in the American League during the 2020 campaign...over 36 games and 129 at-bats he hit .349/.381/.550 with 21 runs scored, four doubles, two triples, six homers and 24 RBI...led American League rookies with at least 125 at-bats in batting average and slugging percentage, while he ranked second in on-base percentage, tied for fourth in RBI and fifth in home runs...was one of eight AL rookies to have more than 125 at-bats in 2020...his batting average finished as the second highest for a rookie in franchise history (min. 125 at-bats), trailing only Fred Haney's 1922 campaign, during which he batted .352 (75x213)...had hits in 21-of-25 games from August 20-September 20, including multiple knocks in nine of those contests, over which he batted a combined .352/.388/.560 with 12 runs scored, three doubles, two triples, four home runs and 16 RBI...blasted a 445-foot moonshot on August 22 at Cleveland that finished the season ranked as the club's third-longest home run of the season, behind Miguel Cabrera's 450-foot shot on September 24 and C.J.Cron's 447-foot Opening Day missile at Cincinnati...ball was struck at 107.4 MPH, which ranked as his fifth-hardest hit ball of his season...had a career-long, seven-game hitting streak to begin his season from August 20-September 2, over which he batted .462/.462/.731 with six runs scored, two doubles, one triple, one home run and five RBI...the streak was also tied for the fifth longest by a Tiger this season (longest by Cabrera with 13 games)...ranked as the No. 9 prospect in the Tigers player development system by Baseball America.

Hits: 3, 11x, last 9/2/22 vs, KC RBI: 3, 7x, last 8/10/21 at BAL HR: 1, 24x, last 9/29/22 vs. KC GS- - -

SB: 2. 8/14/21 vs. CLE Hit-Streak: 8, 9/20/20-4/3/21 WALK-OFF HITS/P

None **MULTI-HR GAMES** None



2019: Earned Tigers co-Minor League Player of the Year honors in 2019 (with Isaac Paredes) after hitting .301/.366/.467 with 28 doubles, eight triples, 11 home runs and 62 RBI in 119 games with Triple A Toledo...at the time of his promotion to the major leagues on August 25, he ranked tied for first in the International League in triples, second in hits (140) and tied for fifth in runs (75) and total bases (217)...selected to the International League Midseason All-Star Team...opened the season on a 13-game hitting streak with Toledo from April 4-19, hitting .327/.414/.388 with one double, one triple and four RBI...hit over .300 in each of the first two months of the season with Toledo, batting .337/.422/.465 with four doubles, two triples, one home run and nine RBI in April, while he hit .333/.396/.531 with five doubles, four triples, two home runs and 13 RBI in May...belted a pair of solo home runs on August 21 at Indianapolis...made his major league debut on August 24 at Minnesota, starting at shortstop and going 2-for-4 with a double...recorded the first hit of his big league career in the sixth inning, hitting a double off Kyle Gibson... hit a go-ahead RBI double in the 11th inning on September 6 at Oakland, marking his first career go-ahead hit...belted the first home run of his Major League career on September 22 vs. Chicago (AL), hitting a solo shot in the seventh inning off Josh Osich...recorded the first three-hit game of his big league career on September 26 vs. Minnesota, finishing the game 3-for-4 with a triple and RBI...rated as the ninth-best prospect in the Tigers organization by Baseball America.

2018: Began season in the Cleveland organization...acquired by the Tigers from Cleveland in exchange for Leonys Martín and Kyle Dowdy on July 31...named to the Eastern League Midseason All-Star Team...led the Eastern League with nine sacrifice hits...had a four-hit performance, including three doubles, and drove in a season-high five runs on May 25 vs. Richmond...also had a four-hit game on August 8 vs. Portland...played in 31 games in August/September, hitting .317/.353/.516 with 12 runs scored, nine doubles, two triples, four home runs and 15 RBI...saw time in 24 games with Leones del Escogido in the Dominican Winter League, batting .237/.265/.402 with 10 runs scored, four doubles, three triples, two home runs and eight RBL...ranked as the No. 7 prospect in the Indians organization by Baseball America.

2017: Spent season with High-A Lynchburg (Cleveland), playing in 123 games...selected to the Carolina League Midseason and Postseason All-Star Teams...was also named an organization All-Star by MiLB.com...ranked second in the Carolina League with 136 hits, while he was third with 199 total bases and fourth with a .290 (136-for-469) batting average...played in 26 games during May, hitting .319/.366/.429 with 13 runs scored, seven doubles, one home run and 13 RBI...appeared in eight games with Leones del Escogido in the Dominican Winter League, hitting .448/.484/.586 with five runs scored, one double, one home run and six RBI...rated as the No. 15 prospect in the Cleveland system and the 12thbest prospect in the Carolina League by Baseball America.

2016: Played in 123 games with Low-A Lake County (Cleveland)...named to the Midwest League Midseason All-Star Team...led Lake County with 123 games played, 48 runs scored, 134 hits, eight triples and 16 stolen bases...turned in a four-hit performance on April 28 vs. Burlington...also had four hits on July 29 vs. South Bend and August 7 vs. Dayton...drove in a season-high six runs and went 2-for-5 with a home run on July 17 vs. Quad Cities...ranked as the No. 26 prospect in the Indians organization by Baseball America.

2015: Spent the entire season with Short-A Mahoning Valley (Cleveland), seeing time in 67 games...ranked fourth in the New York-Penn League with 20 stolen bases, while he was the third-toughest batter to strike out in the league, fanning once every 9.71 plate appearances.

2014: Completed his first season of professional baseball in 2014, appearing in 43 games with the AZL Indians.

PROFESSIONAL: Originally signed by Cleveland as a non-drafted free agent on July 2, 2013...acquired by the Tigers from Cleveland in exchange for Leonys Martin and Kyle Dowdy on July 31, 2018...signed by Minnesota as minor league free agent on December 22, 2022.

| | | | | (| CAS | TRO | 'S F | PLAY | /IN | G RI | ECO | RD | | | | | | | |
|-------|-----------------|------|-----|------|-----|-----|------|------|-----|------|-----|----|-----|-----|-----|-----|----|------|-------|
| YEAR | CLUB | AVG | G | AB | R | Н | 2B | 3B | HR | RBI | SH | SF | HB | BB | SO | SB | CS | OBP | OPS |
| 2014 | AZL Indians | .239 | 43 | 155 | 31 | 37 | 5 | 3 | 2 | 11 | 5 | 0 | 4 | 6 | 33 | 9 | 4 | .285 | .633 |
| 2015 | Mahoning Valley | .264 | 67 | 273 | 34 | 72 | 9 | 3 | 1 | 25 | 8 | 3 | 7 | 10 | 31 | 20 | 7 | .304 | .634 |
| 2016 | Lake County | .259 | 123 | 518 | 68 | 134 | 21 | 8 | 7 | 49 | 3 | 5 | 3 | 19 | 96 | 16 | 11 | .286 | .657 |
| | Lynchburg | .222 | 3 | 9 | 0 | 2 | 0 | 0 | 0 | 0 | 0 | 0 | 0 | 0 | 2 | 0 | 1 | .222 | .444 |
| 2017 | Lynchburg | .290 | 123 | 469 | 69 | 136 | 24 | 3 | 11 | 58 | 2 | 4 | . 7 | 28 | 90 | 19 | 9 | .337 | .761 |
| 2018 | Akron | .245 | 97 | 371 | 55 | 91 | 20 | 2 | 5 | 39 | 7 | 1 | 3 | 28 | 84 | 13 | 4 | .303 | .653 |
| | Erie | .324 | 26 | 105 | 12 | 34 | 9 | 2 | 4 | 13 | 2 | 0 | 1 | 6 | 25 | 4 | 1 | .366 | .928 |
| | Toledo | .286 | 5 | 21 | 0 | 6 | 0 | 0 | 0 | 2 | 0 | 0 | 0 | 0 | 5 | 1 | 0 | .286 | .571 |
| 2019 | Toledo | .301 | 119 | 465 | 75 | 140 | 28 | 8 | 11 | 62 | 3 | 6 | 14 | 37 | 110 | 17 | 4 | .366 | .833 |
| | DETROIT | .230 | 30 | 100 | 10 | 23 | 6 | 1 | 1_ | 8 | 1 | 1_ | 2 | 6 | 34 | 0 | 1 | .284 | .624 |
| 2020 | DETROIT | .349 | 36 | 129 | 21 | 45 | 4 | 2 | 6 | 24 | 1 | 2 | 1 | 7 | 38 | 0 | 1 | .381 | .932 |
| 2021 | Toledo | .391 | 5 | 23 | 7 | 9 | 2 | 0 | 1 | 2 | 0 | 0 | 0 | 0 | 2 | 2 | 0 | .391 | 1.000 |
| | DETROIT | .220 | 125 | 413 | 56 | 91 | 15 | 6 | 9 | 38 | 3 | 3 | 8 | 23 | 109 | 9 | 4 | .273 | .624 |
| 2022 | Toledo | .265 | 8 | 34 | 2 | 9 | 2 | 0 | 0 | 1 | 0 | 0 | 0 | 2 | 10 | 3 | 1 | .306 | .629 |
| | DETROIT | .241 | 112 | 365 | 47 | 88 | 18 | 2 | 8 | 31 | 1 | 3 | 8 | 15 | 82 | 9 | 4 | .284 | .651 |
| Minor | League Totals | .274 | 619 | 2443 | 353 | 670 | 120 | 29 | 42 | 262 | 30 | 19 | 39 | 136 | 488 | 104 | 42 | .320 | .719 |
| Major | League Totals | .245 | 303 | 1007 | 134 | 247 | 43 | 11 | 24 | 101 | 6 | 9 | 19 | 51 | 263 | 18 | 10 | .292 | .673 |

| CASTRO'S CAREER FIELDING RECORD | | | | | | | | | |
|---------------------------------|------|-----|-----|-----|----|-----|----|----|--|
| POSITION | PCT | G | P0 | Α | E | TC | DP | PB | |
| Second Base | .980 | 108 | 158 | 233 | 8 | 399 | 50 | | |
| Shortstop | .955 | 92 | 95 | 181 | 13 | 289 | 40 | _ | |
| Outfield | .989 | 90 | 173 | 7 | 2 | 182 | 2 | _ | |
| Third Base | .926 | 14 | 7 | 18 | 2 | 27 | 3 | — | |
| Totals | .972 | 304 | 433 | 439 | 25 | 897 | 95 | _ | |

| CASTRO'S PROFESSIONAL INJURED LIST HISTORY | | | | | | | | |
|--|-------------------------|---------|--|--|--|--|--|--|
| DATES | INJURY | LEVEL | | | | | | |
| September 30-end of 2022 season | Strain Left Hamstring | Detroit | | | | | | |
| September 27-end of 2020 season | Right Shoulder Soreness | Detroit | | | | | | |

OF

H/W: 6-1/191 B/T: R/L
OPENING DAY AGE: 24
BORN: 2/13/1999 in Santo Domingo, DR
RESIDES: Santo Domingo, DR

ACQUIRED: Trade with HOU, 7/27/18
M.L. SERVICE: 1 year, 57 days
OPTIONS USED: 2 of 3
CONTRACT STATUS: Signed thru 2023

PERSONAL: Gilberto Celestino Tiburcio (pronounced heel-bear-toe sell-ess-TEE-no)...Instagram: @ gilbert_celestino...son, Gilberto Jhose (2022)...spent time during the 2020-21 offseason vacationing and visiting Playa del Carmen, Chichén Itzá on Mexico's Yucatán Peninsula, Cozumel and Tulum...the most influential person in his life is his mother...his favorite sport other than baseball is basketball and he likes the Los Angeles Lakers...throughout the year, he donates toys to kids in his home country of the Dominican Republic...participated in 2023 TwinsFest at Target Field in January.

CAREER HIGHLIGHTS: Twins are second organization; originally signed by Houston as an undrafted free agent July 2, 2015 and traded to Minnesota along with right-handed pitcher Jorge Alcala on July 27, 2018, in exchange for pitcher Ryan Pressly...made major league debut on June 2, 2021 at Baltimore...hit first career home run on June 14 at Seattle...spent 2020 season at alternate training site in St. Paul, MN; ranked 10th-best prospect, best defensive outfielder and best outfield arm in Twins system by Baseball America... debuted wearing number 79 in 2021, the first player/coach in club history to wear that number...switched to number 67 prior to 2022 season, then to 21 prior to 2023 (previously worn by Tyler Duffey).

POSTSEASON CAREER: Has not appeared at major league level.

2022

- Made Twins Opening Day roster for first time in career and was club's fourth outfielder.
- Did not get regular playing time until the end of April and hit .397 (27-for-68) with a .909 OPS in a 23-game stretch from April 28-June 5.
- Set season/career-high with six-game hitting streak from April 28-May 6, hitting .381 (8-for-21) with a .911 OPS in that span.
- Recorded first career three-hit game on May 8 vs. Oakland...matched season/career-high with three hits again on June 5 at Toronto.
- * Had first career multi-RBI game on May 18 at Oakland in a pinch-hitting appearance (2-run single).
- * Placed on COVID Injured List from May 27-June 4.
- Hit .364 (20-for-55) with three doubles, five walks, a .426 on-base percentage and an .844 OPS in 19 May games...his average and OPS both ranked second among all MLB rookies for the month.
- * Placed on Paternity List from August 1-4, to attend the birth of his son, Gilberto Jhose.
- Recorded career-high three RBI on August 26 vs. San Francisco...all three runs came on a bases-clearing double in a Twins 9-0 victory.
- Recorded first career walk-off plate appearance on August 27 vs. San Francisco, drawing bases loaded four-pitch walk in bottom of 10th inning in a Twins 3-2 victory.
- # Hit .263 (46-for-175) in 64 road games, compared to .206 (28-for-136) in 58 home games.
- * Hit .251 (51-for-203) with nine extra-base hits against right-handed pitching, compared to .213 (23-for-108) vs. lefties.
- Led Twins in games played in outfield with 119 (87 starts 2nd-most)...played 90 games (68 starts) in centerfield, 28 games (14 starts) in leftfield and eight games (5 starts) in rightfield.
- * Ranked in the 93rd percentile in baseball in outfield arm strength.
- Ranked seventh among AL rookies in games played (122), eighth in walks (32), 11th in hits (74), tied for 13th in doubles (12) and 14th in runs scored (30).

2021: Spent second-consecutive spring training with Minnesota...optioned to alternate training site on March 15...began season with Double-A Wichita...played 21 games for the Wind Surge from May 4-30, hitting .250 (21-for-84) with five doubles, two home runs, seven RBI, 11 walks and a .344 on-base percentage...recalled by Minnesota on June 2 (Rob Refsnyder - IL)...made major league debut June 2 at Baltimore, batting ninth and playing centerfield, going 0-for-2 with a strikeout... recorded first career hit on June 9 vs. New York-AL, singling off Brooks Kriske...recorded first career home run and RBI with a solo shot on June 14 at Seattle, off Marco Gonzales...optioned to Triple-A St. Paul on June 18 (Max Kepler reinstated from IL)...did not appear for the Saints and was recalled by Minnesota again June 22 (Byron Buxton - IL)...played 13 games with the Twins upon his return and

| AL ROOKIE LEADE | RS |
|--|-----|
| GAMES IN OUTFIELD IN 202 | 2 |
| 1. Steven Kwan, CLE | 137 |
| 1. Steven Kwan, CLE 2. Julio Rodríguez, SEA | 130 |
| 3. Gilberto Celestino, MIN | 119 |
| 4. Kyle Isbel, KC | 101 |
| 5. Jose Siri, HOU/TB | 100 |

was optioned back to Triple-A St. Paul on July 31 (Luis Arraez reinstated from IL)...homered in first Triple-A game on August 1 vs. Indianapolis... recorded season-high four hits for the Saints on September 11 vs. Omaha...combined to hit .277 (74-for-267) with 18 doubles, seven home runs, 31 RBI, 37 runs scored, 35 walks and a .371 on-base percentage in 70 games between Wichita and St. Paul.

CAREER HIGHS

Hits: 3, 2x, last 6/5/22 at TOR RBI: 3, 8/26/22 vs. SF

HR: 1, 4x, last 8/16/22 vs. KC

SB: 1, 4x, last 10/1/22 at DET **Hit-Streak**: 6, 4/28-5/6/22

8/27/22 vs. SF (BB)

MULTI-HR GAMES

None



SMELLS LIKE CELES-TEEN SPIRIT

Gilberto claims his favorite road ballpark to play in is T-Mobile Park in Seattle. He hit his first home run and recorded his first major league RBI there on June 14, 2021, a 370-foot solo shot to leftfield off Marco Gonzales. Celestino has played five career games at T-Mobile Park, his most outside of the AL Central.

2020: Added to 60-man Player Pool and spent season at alternate training site in St. Paul, MN... ranked 10th-best prospect, best defensive outfielder and best outfield arm in Twins system by Baseball America...also ranked Twins 14th-best prospect by MLB.com.

2019: Split season between Low-A Cedar Rapids and High-A Fort Myers, combining to hit .277 (133for-480) with 28 doubles, three triples, 10 home runs, 54 RBI, 58 runs scored, 50 walks, a .349 on-base percentage and 14 stolen bases in 125 combined games...named Twins minor league Player of the Week on three occasions, all three times while at Cedar Rapids: July 28 (.385, 3 2B, HR, 4 RBI, and 1.023 OPS), August 4 (.458, 2B, HR, 3 RBI and 1.144 OPS) and August 18 (.579, 3 2B, 2 HR, 5 RBI and 1.689 OPS)...set career-high with five hits for Kernels August 10 vs. Beloit...finished season hitting .369 (58-for-157) with a .425 OBP and a .992 OPS in final 39 games from July 15 on...promoted to

High-A Fort Myers August 21 where he finished the season, playing in eight games for the Miracle...played in 87 games (86 starts) in centerfield at both levels combined and 28 games (all starts) in rightfield...ranked 20th-best prospect in Twins organization by MLB.com following the season... added to Twins 40-man roster November 20...named best defensive outfielder and best outfield arm by Baseball America following the season.

2018: Began the season with Low-A Tri-City (Houston)...named New York-Penn League Player of the Week for the week of July 2-8, hitting .393 (11-for-28) with two doubles, three home runs and eight RBI...traded to Minnesota July 27 with RHP Jorge Alcala in exchange for RHP Ryan Pressly; assigned to Rookie-Elizabethton...named Baseball America Short-Season All-Star from time with Tri-City.


2017: Played 59 games for Rookie-Greenville (Houston), leading the club in hits (63), runs (38) and games..., was second in stolen bases (10) and third in RBI (24).

2016: Began professional career with DSL Astros and split season there and with GCL Astros, combining to hit .257 (49-for-191) with 12 doubles, four triples, two home runs, 19 RBI and 15 stolen bases in 56 games.

PROFESSIONAL: Originally signed by Houston as an undrafted free agent July 2, 2015; signed by scouts Oz Ocampo and Roman Ocumarez...traded to Minnesota along with right-handed pitcher Jorge Alcala on July 27, 2018, in exchange for pitcher Ryan Pressly.

| | | | | CE | 113 | TIN | o's | PL | AYI | NG | REC | ORI |) | | | | | | |
|--------|-------------------|------|-----|------|--------|--------|----------|-------|--------|--------|--------|---------|--------|-----|-----|----|----|------|------|
| YEAR | CLUB | AVG | G | AB | R | Н | 2B | 3B | HR | RBI | SH | SF | НВ | BB | SO | SB | CS | OBP | OPS |
| 2016 | GCL Astros | .200 | 18 | 55 | 7 | 11 | 3 | 1 | 0 | 2 | 0 | 1 | 1 | 8 | 16 | 6 | 1 | .308 | .599 |
| | DSL Astros Orange | .279 | 38 | 136 | 22 | 38 | 9 | 3 | 2 | 17 | 0 | 3 | 1 | 25 | 23 | 9 | 2 | .388 | .822 |
| 2017 | Greeneville | .268 | 59 | 235 | 38 | 63 | 10 | 2 | 4 | 24 | 1 | 2 | 1 | 22 | 59 | 10 | 2 | .331 | .710 |
| 2018 | Corpus Christi | .000 | 3 | 8 | 0 | 0 | 0 | 0 | 0 | 0 | 1 | 0 | 0 | 0 | 5 | 0 | 0 | .000 | .000 |
| | Tri-City | .323 | 34 | 127 | 18 | 41 | 8 | 0 | 4 | 21 | 0 | 1 | 4 | 10 | 25 | 14 | 0 | .387 | .868 |
| | Elizabethton | .266 | 27 | 109 | 13 | 29 | 4 | 1 | 1 | 13 | 0 | 1 | 1 | 6 | 16 | 8 | 2 | .308 | .656 |
| 2019 | Cedar Rapids | .276 | 117 | 450 | 52 | 124 | 24 | 3 | 10 | 51 | 0 | 1 | 4 | 48 | 81 | 14 | 8 | .350 | .759 |
| | Fort Myers | .300 | 8 | 30 | 6 | 9 | 4 | 0 | 0 | 3 | 0 | 1 | 0 | 2 | 4 | 0 | 0 | .333 | .767 |
| 2020 | | | | S | PENT S | SEASON | I AT ALT | ERNAT | E TRAI | NING S | ITE IN | ST. PAU | IL, MN | | | | | | |
| 2021 | Wichita | .250 | 21 | 84 | 10 | 21 | 5 | 0 | 2 | 7 | 0 | 0 | 1 | 11 | 24 | 0 | 1 | .344 | .725 |
| | St. Paul | .290 | 49 | 183 | 27 | 53 | 13 | 0 | 5 | 24 | 0 | 0 | 4 | 24 | 43 | 4 | 0 | .384 | .827 |
| | MINNESOTA | .136 | 23 | 59 | 7 | 8 | 3 | 0 | 2 | 3 | 0 | 0 | 0 | 3 | 14 | 0 | 0 | .177 | .466 |
| 2022 | St. Paul | .000 | 2 | 7 | 0 | 0 | 0 | 0 | 0 | 0 | 0 | 0 | 0 | 2 | 3 | 1 | 0 | .222 | .222 |
| | MINNESOTA | .238 | 122 | 311 | 30 | 74 | 12 | 1 | 2 | 24 | 2 | 0 | 2 | 32 | 77 | 4 | 1 | .313 | .615 |
| Minor | League Totals | .273 | 376 | 1424 | 193 | 389 | 80 | 10 | 28 | 162 | 2 | 10 | 17 | 158 | 299 | 66 | 16 | .351 | .753 |
| Major | League Totals | .222 | 145 | 370 | 37 | 82 | 15 | 1 | 4 | 27 | 2 | 0 | 2 | 35 | 91 | 4 | 1 | .292 | .592 |
| | | | CE | LES' | TIN | 0'S | CAR | 133 | ₹ FI | ELD | ING | RE | COL | RD | | | | | |
| POSIT | ION | PCT | | G | | | P0 | | Α | | E | | | TC | | DP | | | PB |
| Outfie | ld | .980 | | 141 | l | - 2 | 282 | | 6 | | 6 | | | 294 | | 1 | | | |







OF

H/W: 6-0/195 B/T: L/R
OPENING DAY AGE: 28
BORN: 1/24/1995 in Moreno Valley, CA
RESIDES: Moreno Valley, CA

ACQUIRED: 9th RD, 2017 MLB Draft
M.L. SERVICE: 42 days
OPTIONS USED: 1 of 3

CONTRACT STATUS: Signed thru 2023

PERSONAL: Mark Anthony Contreras...Twitter: @ContrerasMark5...Instagram: @markanthony_5...was a four-year letterwinner at Canyon Springs High School in Moreno Valley, CA...won the Inland Empire Championship all four years and received the Defensive Player MVP award in 2010...in 2011 and 2012 was named All-League First-Team as a third baseman and a First-Team All-League as a shortstop in 2013... avid gamer and streams on Twitch (thekidbenastyyy).

CAREER HIGHLIGHTS: Made major league debut on May 11, 2022 vs. Houston...recorded first career hit on June 27 2022 at Cleveland, a single...hit first major league home run on August 2, 2022 vs. Detroit, off Matt Manning...named a 2021 Milb.com organization All-Star in the outfield...won an Milb Gold Glove in 2019.

POSTSEASON CAREER: Has not appeared at major league level.

2022

- * Began season at Triple-A St. Paul and had four stints with the Twins during season.
- Made major league debut on May 11 vs. Houston, going 0-for-2 but recorded first career RBI with sacrifice fly in first plate appearance.
- Recorded minor league career-high tying four hits on June 19 at Columbus with Saints...had four hits again on August 30 vs. Omaha.
- Recorded first career major league hit on June 27 at Cleveland (Game 1), singling off infielder Ernie Clement in a Twins 11-1 victory... became first player in club history to record first major league hit off a position player.
- Hit first major league home run on August 2 vs. Detroit, a solo shot off Matt Manning...hit second home run three days later on August 5 vs. Toronto, a solo shot off José Berríos.
- * Hit minor league career high-tying two home runs on September 7 at Toledo with Saints.
- Led Saints in home runs (15), tied for first in games (102), second in doubles (21), stolen bases (23) and RBI (59), and third in hits (89) and runs scored (64).
- * Finished season with Twins, playing in 16 games for Minnesota down the stretch.
- Combined to hit .221 (95-for-430) with 22 doubles, one triple, 18 home runs, 65 RBI and 73 runs scored in 130 games between St. Paul and Minnesota.
- Designated for release or assignment on January 3, clearing 40-man roster spot for Joey Gallo...outrighted to Triple-A St. Paul and received invite to Twins spring training.

2021: Assigned to Double-A Wichita to start the season...had two stints with Triple-A St. Paul (May 25-June 1 and June 2-end of season)...batted .251 (103-for-410) with 30 doubles, three triples, 20 home runs, 74 RBI, 15 stolen bases and 72 runs scored in a career-high 114 games between Wichita (19 games) and St. Paul (95 games)...named an MiLB.com organization All-Star in the outfield, his first time earning that honor...played for the Criollos de Caguas in the Puerto Rican Winter League, batting .250 (16-for-64) with one double, one triple, three home runs, eight RBI, two stolen bases and 13 runs scored in 22 games.

2020: Did not play as the minor league season was cancelled due to COVID-19...went 2-for-9 with one double, two RBI, one walk and one run scored in six major league spring games prior to the suspension of spring training.

2019: Won a Rawlings MiLB Gold Glove in the outfield...did not commit an error in 784.1 innings in the outfield between High-A Fort Myers and Double-A Pensacola...hit just .186 (67-for-360) with 15 doubles, three triples, 10 home runs, 39 RBI, 14 stolen bases and 42 runs scored in 112 games between Fort Myers (27 games) and Pensacola (85 games).

2018: Spent first full professional season with Low-A Cedar Rapids (7 games) and High-A Fort Myers (97), hitting .228 (82-for-360) with 19 doubles, four triples, nine home runs, 44 RBI, 13 stolen bases and 64 runs scored in 104 games...had a 10-game hitting streak from May 19-June 2, batting .297 (11-for-37) over the streak..recorded two multi-homer games: May 8 vs. Charlotte and August 14 vs. Charlotte.

2017: Began professional career with Rookie-Elizabethton, hitting .275 (47-for-171) with nine doubles, two triples, four home runs, 24 RBI, five stolen bases and 27 runs scored in 43 games...homered in the fifth inning of his first career game on June 25 vs. Pulaski, for his first career hit.

PROFESSIONAL: Selected by the Twins in the ninth round of the 2017 First-Year Player Draft; signed by scout John Leavitt.

CAREER HIGHS

Hits: 1, 7x, last 10/1/22 at DET RBI: 1, 6x, last 10/1/22 at DET HR: 1, 3x, last 10/1/22 at DET

GS: - -

SB: 1, 9/30/22 at DET

Hit-Streak: 2, 2x, last 9/30-10/1/22

WALK-OFF HITS/PA

None

MULTI-HR GAMES

None



| | | | | CC | TNC | RER | AS' | PL | AYII | NG I | REC | ORI |) | | | | | | |
|-------|---------------|------|-----|------|-----|-----|--------|--------|-------|--------|--------|-----|-----|-----|-----|-----|----|------|-------|
| YEAR | CLUB | AVG | G | AB | R | Н | 2B | 3B | HR | RBI | SH | SF | HBP | BB | SO | SB | CS | OBP | OPS |
| 2017 | Elizabethton | .275 | 43 | 171 | 27 | 47 | 9 | 2 | 4 | 24 | 0 | 2 | 4 | 8 | 52 | 5 | 1 | .319 | .740 |
| 2018 | Cedar Rapids | .440 | 7 | 25 | 4 | 11 | 3 | 0 | 0 | 5 | 1 | 0 | 0 | 2 | 7 | 1 | 0 | .482 | 1.042 |
| | Fort Myers | .212 | 97 | 335 | 60 | 71 | 16 | 4 | 9 | 39 | 2 | 2 | 9 | 35 | 92 | 12 | 9 | .302 | .663 |
| 2019 | Fort Myers | .101 | 27 | 79 | 7 | 8 | 3 | 0 | 0 | 6 | 0 | 2 | 4 | 12 | 23 | 5 | 0 | .247 | .387 |
| | Pensacola | .210 | 85 | 281 | 35 | 59 | 12 | 3 | 10 | 33 | 2 | 3 | 5 | 23 | 93 | 9 | 8 | .279 | .660 |
| 2020 | | | | | | D | ID NOT | PLAY - | SEAS(| ON CAN | CELLEI | D | | | | | | | |
| 2021 | Wichita | .269 | 19 | 67 | 10 | 18 | 4 | 1 | 2 | 11 | 0 | 0 | 0 | 9 | 22 | 3 | 0 | .355 | .803 |
| | St. Paul | .248 | 95 | 343 | 62 | 85 | 26 | 2 | 18 | 63 | 0 | 4 | 13 | 34 | 117 | 12 | 5 | .335 | .828 |
| 2022 | St. Paul | .237 | 102 | 376 | 64 | 89 | 21 | 1 | 15 | 59 | 0 | 2 | 8 | 37 | 125 | 23 | 2 | .317 | .734 |
| | MINNESOTA | .121 | 28 | 58 | 9 | 7 | - 1 | 0 | 3 | 6 | 0 | - 1 | 1 | - 1 | 21 | - 1 | 0 | .148 | .441 |
| Minor | League Totals | .231 | 475 | 1677 | 269 | 388 | 93 | 13 | 58 | 240 | 5 | 15 | 43 | 160 | 531 | 70 | 25 | .312 | .718 |
| Major | League Totals | .121 | 28 | 58 | 9 | 7 | 1 | 0 | 3 | 6 | 0 | 1 | 1 | 1 | 21 | 1 | 0 | .148 | .441 |

| | CONTRERAS' CAREER FIELDING RECORD | | | | | | | | |
|----------|-----------------------------------|----|----|---|---|----|----|----|--|
| POSITION | PCT | G | P0 | Α | E | TC | DP | PB | |
| Outfield | .980 | 24 | 45 | 3 | 1 | 49 | 0 | _ | |

| | CONTRERAS' PROFESSIONAL INJU | JRED LIST HISTORY |
|-------|------------------------------|-------------------|
| DATES | INJURY | LEVEL |
| None | | |

| YEAR | CHAMPION | RECORD | GUE CENTRAL HISTORY TWINS FINISH |
|--------------|------------------------------------|-----------------------|---|
| 1994* | Chicago White Sox | 67-46 | Fourth place with a record of 53-60, 15.0 games back |
| 1995 | Cleveland Indians | 100-44 | Fifth place with a record of 56-88, 44.0 games back |
| 1996 | Cleveland Indians | 78-84 | Fourth place with a record of 78-84, 21.5 games back |
| 1997 | Cleveland Indians | 86-75 | Fourth place with a record of 68-94, 18.5 games back |
| 1998 | Cleveland Indians | 89-73 | Fourth place with a record of 70-92, 19.0 games back |
| 1999 | Cleveland Indians | 97-65 | Fifth place with a record of 63-97, 33.0 games back |
| 2000 | Chicago White Sox | 95-67 | Fifth place with a record of 69-93, 26.0 games back |
| 2000 | Cleveland Indians | 95-67 91-71 | |
| 2001 2002 | Minnesota Twins | 91-71 94-67 | Second place with a record of 85-77, 6.0 games back |
| 2002 | Minnesota Twins | 94-67 90-72 | Lost 4 games to 1 in the ALCS to the Anaheim Angels |
| 2003 | Minnesota Iwins Minnesota Twins | 90-72 92-70 | Lost 3 games to 1 in the ALDS to the New York Yankees |
| 2004 | | 92-70 99-63 | Lost 3 games to 1 in the ALDS to the New York Yankees |
| | Chicago White Sox | | Third place with a record of 83-79, 16.0 games back |
| 2006 | Minnesota Twins | 96-66 | Swept in three games in the ALDS by the Oakland Athletics |
| 2007 | Cleveland Indians | 96-66 | Third place with a record of 79-83, 17.0 games back |
| 2008 | Chicago White Sox | 89-74 | Second place with a record of 88-75, 1.0 game back |
| 2009 | Minnesota Twins | 87-76 | Swept in three games in the ALDS by the New York Yankees |
| 2010 | Minnesota Twins | 94-68 | Swept in three games in the ALDS by the New York Yankees |
| 2011 | Detroit Tigers | 95-67 | Fifth place with a record of 63-99, 32.0 games back |
| 2012 | Detroit Tigers | 88-74 | Fifth place with a record of 66-96, 22.0 games back |
| 2013 | Detroit Tigers | 93-69 | Fourth place with a record of 66-96, 27.0 games back |
| 2014 | Detroit Tigers | 90-72 | Fifth place with a record of 70-92, 20.0 games back |
| 2015 | Kansas City Royals | 95-67 | Second place with a record of 83-79, 12.0 games back |
| 2016 | Cleveland Indians | 94-67 | Fifth place with a record of 59-103, 35.5 games back |
| 2017 | Cleveland Indians | 102-60 | Second place with a record of 85-77 earning second Wild Car |
| 2018 | Cleveland Indians | 91-71 | Second place with a record of 78-84, 13.0 games back |
| 2019 | Minnesota Twins | 101-61 | Swept in three games in ALDS by the New York Yankees |
| 2020 | Minnesota Twins | 36-24 | Swept in two games in Wild Card Series by the Houston Astro |
| 2021 | Chicago White Sox | 93-89 | Fifth place with a record of 73-89, 20.0 games back |
| 2022 | Cleveland Guardians | 92-70 | Third place with a record of 78-84, 14.0 games back |



PERSONAL: Carlos Javier Correa...Twitter: @TeamCJCorrea...Instagram: @teamcicorrea...wife, Daniella. reside in Houston, Texas...couple has a son, Kylo Daniel, born in November 2021...couple is expecting their second child in 2023...Daniella is a former Miss Texas, having won the honor in 2016...the Astros invited Daniella out to the ballpark to throw a first pitch in August 2016, where the couple first met...one year later. just after the Astros clinched the 2017 World Series title, Carlos proposed to Daniella in a postgame TV interview with FOX reporter Ken Rosenthal...played amateur baseball at the Puerto Rico Baseball Academy in Gurabo, PR, and was named a Rawlings First Team All-American in 2012, his final year at the academy... selected first overall in 2012 and became the highest-drafted player selected out of Puerto Rico all-time, a label that was previously held by catcher Ramon Castro, who was picked 17th overall by Houston in 1994...is a combat sports and mixed martial arts enthusiast...he and former Astros teammate Lance McCullers Jr. are the co-hosts of their own combat sports podcast titled The Walkout, which is carried by SiriusXM and has an average rating of 4.5 out of 5.0 on iTunes...is also an avid fan of movies, particularly the Marvel superhero films...used to write Rotten Tomatoes movie reviews as a way of practicing English...visited the offices of Marvel in 2017...he and his wife, Daniella, own two dogs, Groot and Rocket, named after two characters from the Guardians of the Galaxy film series...is the driving force behind The Correa Family Foundation, which aims to provide transformative experiences and support to children affected by poverty or illness... during the COVID-19 pandemic, The Correa Family Foundation enacted a number of initiatives, including a \$500,000 donation to the City of Houston in the form of surgical and medical supplies, the creation of a program that delivered 2,500 meals per day to homeless, elderly and public employees in Houston, and a delivery of supplies to Puerto Rico facilitated by the Astros Foundation and Crane Worldwide...was in Puerto Rico prior to the 2020 season when the island was struck by a 6.4 magnitude earthquake...Correa described the disaster as the scariest moment of his life...to help with rebuilding efforts following the devastation, his Foundation started a Puerto Rico Earthquake Recovery Fund, with proceeds benefitting local schools... when he was younger he wanted to learn English so he could "speak for himself" when he made it to the major leagues, so his dad got a second job in construction to pay for his English classes...given Carl R. Pohlad Outstanding Community Service Award in 2022...inherited nickname "C4" from agent Scott Boras during introductory press conference at Twins spring training facility in Fort Myers, FL, referring to his new number and initials...big fan of Puerto Rican rapper Bad Bunny...has used walk-up song "25/8" by Bad Bunny most of career...participated in 2023 TwinsFest at Target Field in January.

CAREER HIGHLIGHTS: In 2022, given Most Valuable Twin Award, the Bob Allison Award for leadership, the Jim Kaat Award as Twins Defensive Player of the Year and Mike Augustin "Media Good Guy" Award, all awards voted on by the Twin Cities Chapter of the BBWAA...named to AL All-Star team in 2017 and '21 with Houston...won AL Rawlings Gold Glove Award® at shortstop in 2021; also won the AL Platinum Glove, given annually to the best overall defender in each league...named the 2015 Jackie Robinson AL Rookie of the Year...became sixth Puerto Rican to win the award, joining Orlando Cepeda (1958), Benito Santiago (1987), Sandy Alomar (1990), Carlos Beltrán (1999) and Geovany Soto (2008)...earned the MLBPA Players Choice Award for the AL Most Outstanding Rookie and was named the Sporting News AL Rookie of the Year in 2015...named AL Player of the Month in May 2017...named AL Rookie of the Month in June 2015...named AL Player of the Week three times in career: October 1, 2017, June 27, 2015 and August 14, 2015...is the Astros franchise leader in career home runs by a shortstop (133)...also owns the single-season franchise

Astros franchise leader in career home runs by a shortstop (133)...also owns the single-season franchise record for home runs by a shortstop (133)...also owns the single-season franchise record for home runs by a shortstop with 26 in 2021...became the first shortstop in MLB history to reach at least 15 homers in each of his first five MLB seasons...his 881 career games are the second-most by a shortstop listed at 6'4"-or-taller in MLB history...Cal Ripken Jr. (6'4") holds the top spot at 3,001 games...posted a 90-game errorless streak from April 22, 2019-August 31, 2020, an Astros club record streak by a shortstop... named 2014 California League Midseason All-Star, and 2013 Midwest League Midseason and Postseason All-Star.

POSTSEASON CAREER: 2017 World Series Champion with Houston...has hit .272 (82-for-301) with 16 doubles, 18 home runs, 59 RBI, 30 walks, a .344 on-base percentage, a .505 slugging percentage and an .849 OPS in 79 career Postseason games...ranks sixth all-time in baseball history in career Postseason RBI...ranks second in baseball history in Postseason home runs by a shortstop (17), trailing only Derek leter (20)...has recorded three walk-off hits in his Postseason career, tying David Ortiz for the most walk-off hits in MLB Postseason history...two of those walk-off hits have been homers, which ties him with Ortiz and Bernie Williams for the all-time MLB record for career Postseason walk-off homers... became the youngest player in MLB history to reach 10 career Postseason homers (25 years, 24 days), surpassing Albert Pujols...has five career go-ahead Postseason RBI in the 7th-inning-or-later, tying him with Cody Bellinger. Troy Glaus and Delmon Young for the most in MLB postseason history...2021:

CAREER HIGHS

Hits: 4, 11x, last 9/9/22 vs. CLE RBI: 5, 2x, last 7/27/19 at STL HR: 2, 11x, last 6/22/22 vs. CLE GS: 1, 7/27/19 at STL SB: 3, 6/18/15 at COL

Hit-Streak: 16, 4/19-5/6/19 WALK-OFF HITS/PA

8/19/15 vs. HOU (1B) 5/24/16 vs. BAL (1B) 6/4/16 vs. OAK (1B) 6/21/16 vs. LAA (2B) 7/10/16 vs. OAK (E5) 8/1/16 vs TOR (2B) 6/23/18 vs. KC (1B) 5/25/19 vs. BOS (1B) 9/7/21 vs. SEA (2B)

MULTI-HR GAMES

8/1/15 vs. ARI 9/26/15 vs. TEX 4/6/16 at NYY 6/29/17 vs. OAK 7/9/17 at TOX 9/27/17 at TEX 4/20/18 at CWS 8/15/19 at OAK 9/20/19 vs. LAA 6/4/21 at TOR 6/22/22 vs. CLE



Hit .283 (17-for-60) with four doubles, one home run, nine RBI with a .368 on-base percentage in 16 Postseason games for Houston...reached base in 13 of 16 games as the Astros lost to Atlanta in six games in the World Series...2020: Hit .362 (17-for-47) with one double, six homers, 17 RBI and a 1.221 OPS (.455 OBP/.766 SLG) in 13 Postseason games...tied a major league record for RBI (17) and homers (6) by a shortstop in a single Postseason with Rich Aurilia (2002)...those records were later broken by Corey Seager (20 RBI, 8 HR) following his 2020 World Series performance...played his 57th Postseason game alongside Jose Altuve, Alex Bregman, Yuli Gurriel and George Springer...per Elias, that marks the most Postseason games played together by a group of five teammates in MLB history... hit .500 (7-for-14) with three homers and 11 RBI during the four-game series at Dodger Stadium in ALDS vs. Oakland...tied the second-most RBI in a single Division Series in MLB history (11) with Nomar Garciaparra (1998 ALDS), behind only John Valentin's 12 RBI in the 1999 ALDS...hit two homers in Game 1, becoming the first shortstop in MLB history with multiple two-homer games in Postseason play...hit a walk-off homer in Game 5 of ALCS vs. Tampa Bay to force a Game 6...joined David Ortiz as the only players in MLB history with three career walk-off hits in the Postseason...2019: Batted .191 (13-for-68) with four doubles, three homers and nine RBI in 18 Postseason games...went 2-for-5 with

MLB ALL-TIME LEADERS POSTSEASON HR 1. Manny Ramirez..... 29 2. Jose Altuve..... .23 3. Bernie Williams22 4. Derek Jeter..... George Springer......19 7. Carlos Correa......18 Reggie Jackson.....18 Mickey Mantle......18

a walk-off solo home run in the 11th inning off J.A. Happ in the Game 2 of ALCS vs. New York-AL...marked his second-career Postseason walk-off hit, becoming the third player in MLB history to record multiple walk-off hits in the League Championship Series, joining David Ortiz and Bernie Williams...joined Ortiz as the only players in MLB history with multiple walk-off hits against the Yankees in the Postseason...became the fourth Astros player to record a walk-off HR in the Postseason (last, Chris Burke in Game 4 of the 2005 NLDS vs. ATL)...homered in Game 4, becoming the youngest player in MLB history to reach 10 career Postseason homers, surpassing Albert Pujols...drew three walks in Game 4 of World Series vs. Washington, tying a single-game WS record for walks by a shortstop, joining Mark Belanger (Game 6, 1971 WS) and Gil McDougald (Game 3, 1957 WS)...tied an Astros club record for walks in a Postseason game with his three-walk Game 4 performance...homered in Game 5 of the World Series at WSH, giving him three career homers in the World Series, tying Derek Jeter for the most homers by a shortstop in the World Series all-time...was his third-career multi-RBI game in the World Series, tying Hall of Famers Pee Wee Reese and Honus Wagner for the most career multi-RBI games by a shortstop in World Series history...2018: Posted a .371 on-base percentage in eight starts at shortstop in the Postseason...hit a three-run homer off Brad Hand in Game 3 of ALDS vs. Cleveland, tying Albert Pujols and Mickey Mantle for the most Postseason home runs by a player prior to turning 25 years old in MLB history...moved into second-place on MLB's all-time Postseason homers list by a shortstop (8), trailing only Derek Jeter (20)...2017: Hit .288 (21-for-73) with five doubles, five homers, 14 RBI and an .886 OPS in 18 Postseason starts at shortstop...became the first player in MLB history to hit seven career Postseason home runs prior to turning 24 years old...tied Rich Aurilia (2002) for the major league record for extra-base hits (10) in a single postseason by a shortstop...homered and hit a walk-off RBI-double off Aroldis Chapman in the ninth inning of Game 2 of the ALCS vs. New York-AL...became the fourth-youngest player ever to hit a homer in an ALCS game, behind Derek Jeter (1996), Francisco Lindor (2016) and Evan Longoria (2008)...combined to hit back-to-back homers with Jose Altuve in the 10th inning of Game 2 of the World Series vs. Los Angeles-NL, marking the first set of back-to-back homers in extra innings in World Series history...went 3-for-5 with a homer and three RBI in Game 5...at 23 years, 33 days, became the youngest player to have three hits and a homer in a World Series game since Andruw Jones did so in Game 1 of the 1996 World Series for the Braves...became the sixth shortstop in MLB history to have three hits and a homer in a World Series game, joining Alan Trammell (1984), Robin Yount (1982), Bert Campaneris (1973), Phil Linz (1964) and Tommy Thevenow (1926)...2015: Started at shortstop in all six of Houston's Postseason games...made his first career Postseason appearance in the Wild Card Game at New York-AL...at 21 years, 14 days, became the youngest player in club history to appear in a playoff game...became the third-youngest player to start a playoff game at shortstop in MLB history, behind Miguel Cabrera (2003 NLCS) and Travis Jackson (1924 World Series)...recorded his first career Postseason hit in Game 1 of ALDS, becoming the youngest player in club history to record a hit in the playoffs...went 4-for-4 with two homers, a double and

| MLB ALL-TIME LEADERS |
|----------------------|
| GAMES AMONG ACTIVES |
| 1. Jose Altuve92 |
| 2. Alex Bregman86 |
| Justin Turner86 |
| 4. Yuli Gurriel85 |
| 5. Carlos Correa79 |
| Joc Pederson79 |

four RBI in Game 4...joined Carlos Beltrán (Game 5, 2004 NLDS at ATL) as the only Astros players with a multi-homer game in the postseason...became the second-youngest player in MLB history (21 years, 20 days) to hit multiple homers in a Postseason game, behind only Andruw Jones (19 years, 180 days, Game 1 of the 1996 World Series at NYY)...per ESPN Stats & Info, his 11 total bases in Game 4 of the ALDS marked the most by a shortstop in a single Postseason game in MLB history... Derek Jeter held the previous record with 10 total bases in Game 1 of the 2006 ALDS vs. DET...per Elias, became the youngest player to record at least four hits and four RBI in a Postseason game... the only other player to do this before his 25th birthday was Goose Goslin (23), who did so in Game 4 of the 1924 World Series for the Senators...per *Elias*, became the third player age 21 or younger to hit in the third spot in the order in a playoff game all-time, joining Joe DiMaggio (1936 World Series) and Mickey Mantle (1952 World Series).

2022:

- Was Twins Opening Day shortstop on April 8 vs. Seattle after signing as free agent with Minnesota on March 23.
- # Hit just .167 (10-for-60) with a .504 OPS in first 16 games from April 8-27, but hit .352 (57-for-162) with a .970 OPS in his next 41 games from April 28-July 1.
- * Reached 500 career RBI with a two-run homer on May 4 at Baltimore.
- Placed on 10-day Injured List on May 10 with a right middle finger contusion after being hit by a pitch on May 5 at Baltimore by Spenser Watkins; reinstated May 18.
- Placed on COVID Injured List on May 31; reinstated June 8...missed nine games.
- * Recorded 11th career multi-homer game on June 22 vs. Cleveland, both solo shots.
- * Played in 800th career game on June 23 vs. Cleveland.
- Finished June hitting .342 (27-for-79) with three doubles, six home runs, 12 RBI, a .404 on-base percentage, a .608 slugging percentage and a 1.012 OPS in 21 games...ranked sixth in OPS for the month.
- Reached base five times on August 13 at Los Angeles-AL, going 2-for-2 with three walks...marked the fifth time in career reaching five times.
- Helped turn 3-6 triple play on August 22 vs. Texas, first 3-6 triple play in Twins history (since 1961)...first baseman Jose Miranda caught a line drive off the bat of Nathaniel Lowe, then stepped on first base for the second out, then threw to Correa at second base to complete the play.
- Tied career-high with four hits (5 at-bats) on August 26 vs. San Francisco (all singles)...tied again with four hits on September 9 vs. Cleveland.

- # Hit 150th career home run in game two of doubleheader on September 7 at New York-AL, a solo shot off Gerrit Cole.
- Scored 500th career run on September 13 vs. Kansas City.
- Reached base safely in 20-straight games from September 13-October 3, second-longest streak
 of career...posted a .433 on-base percentage during streak (30 hits, 8 walks).
- Hit. 355 (44-for-124) with eight doubles, seven home runs, 19 RBI, 16 runs scored, 11 walks, a .412 on-base percentage, a .589 slugging percentage and a 1.000 OPS in 31 September/October games...ranked tied for second in baseball in that span in hits, tied for fifth in batting average, sixth in OPS, seventh in slugging percentage and ninth in on-base percentage.

| BATTING AVERAGE VS. FASTBALLS IN | 2022 |
|----------------------------------|------|
| 1. Freddie Freeman, LAA | .352 |
| 2. Luis Arraez, MIN | .351 |
| 3. Alex Verdugo, BOS | .351 |
| 4. Yandy Díaz, TB | .350 |
| 5. Aaron Judge, NYY | .341 |
| 6. Carlos Correa. MIN | .338 |

MLB BATTING LEADERS

- Finished September with 38 hits, seventh-most in Twins history (since 1961).
- # Hit .277 (28-for-101) with runners in scoring position on season...hit .378 (14-for-37) with RISP in final 30 games from August 3-October 2.
- # Hit .299 (40-for-134) with a .945 OPS against left-handed pitching, compared to .289 (112-for-388) with a .794 OPS vs. right-handed pitching.
- # Hit .310 (79-for-255) with an .880 OPS in 67 home games, sixth-highest home average in the AL and 10th-best in baseball...eighth-best home average in Target Field history (since 2010).
- * Hit .314 (72-for-229) with a .903 OPS with runners on base.
- # Hit .349 (15-for-43) with a .971 OPS in extra-inning games.
- # Hit .315 (78-for-248) with an .897 OPS in 65 games vs. the AL Central...hit .387 (24-for-62) with five home runs, 10 RBI and a 1.102 OPS in 16 games vs. Cleveland.
- Posted a .983 fielding percentage (8 errors/472 total chances), the best among AL shortstops and fourth-best in baseball at the position...
 fourth-best for a shortstop in Twins history (Jorge Polanco .988 2020, Leo Cardenas .985 1971 and Greg Gagne .984 1991).
- # Hit .338 (102-for-293) off fastballs, fifth-best among AL players and sixth-best in baseball.
- Posted a 44.7 hard-hit percentage and a 11.4 barrel percentage, both second-best of career...posted a 89.9 mph average exit velocity, third-best of career.
- Posted a 7.8 barrels-per-plate appearance percentage, ninth-highest in the AL (minimum 400 batted ball events).
- Posted an expected slugging percentage (xSLG) of .484, ninth-best in the AL (minimum 500 plate appearances).
- Led all shortstops in baseball in OPS while playing the position (.834)...ranked second in slugging percentage (.467) and on-base percentage (.366), and third in batting average (.291) and RC/27 (5.84).
- Ranked 13th in AL in batting average at .291...marked the second-best average of career (.315 2017)...finished with 152 hits and 61 walks, both third-highest single-season totals of career.
- Led Twins in wins above replacement at 6.0 (STATS LLC), which ranked seventh in the AL, 17th in baseball and fourth-best among MLB shortstops, trailing Trea Turner (7.0), Xander Bogaerts (6.9) and Dansby Swanson (6.3).
- One of eight players in baseball with at least 70 runs, 150 hits, 20 doubles, 20 home runs, 60 RBI and 60 walks, the others being Pete Alonso, Freddie Freeman, Aaron Judge, Shohei Ohtani, José Ramírez, Paul Goldschmidt and Manny Machado.
- Given Most Valuable Twin Award, Bob Allison Award for leadership, Jim Kaat Award as Twins Defensive Player of the Year and Mike Augustin "Media Good Guy" Award, all awards voted on by the Twin Cities Chapter of the BBWAA.
- · Given Carl R. Pohlad Outstanding Community Service Award, an award voted on by the Twins Community Fund Board of Directors.
- * Named an AL finalist at shortstop for the Rawlings Gold Glove Award®, along with Xander Bogaerts and Jeremy Peña (winner).
- Named an AL finalist at shortstop for the Silver Slugger Award, along with Bo Bichette, Xander Bogaerts (winner) and Corey Seager.
- Signed contract with Minnesota on January 11, 2023.

| AL PLATINUM GLOVE | WINNERS |
|-----------------------|---------|
| SINCE 2017 | |
| C Jose Trevino, NYY | 2022 |
| SS Carlos Correa, HOU | 2021 |
| LF Alex Gordon, KC | 2020 |
| 3B Matt Chapman, OAK | 2019 |
| 3B Matt Chapman, OAK | 2018 |
| CF Byron Buxton, MIN | 2017 |

2021: Was Houston's Opening Day shortstop for sixth time in career on April 1 at Oakland, going 1-for-3 with a hit-by-pitch and walk...hit safely in season-high eight-straight games twice: April 3-12 and May 14-22...recorded 10th career multi-homer game on June 4 at Toronto...named to second career American League All-Star team but did not attend game at Coors Field in Colorado...hit .293 (58-for-198) with nine doubles, 10 home runs and 34 RBI in final 52 games from August 1-end of season...hit .290 (54-for-186) against left-handed pitching and .274 (101-for-369) against right-handed pitching...hit .306 (26-for-85) with 33 RBI with runners in scoring position and two outs... scored career-high 104 runs, the first shortstop in Astros history to score 100 runs in a season...the previous record was held by Julio Lugo, who scored 93 runs in 2001...set career-highs in runs, home runs (26) and walks (75)...finished seventh in the AL in runs scored (104), in on-base percentage (.366) and 13th in doubles (34)...led all shortstops in baseball in walks and second in RBI, trailing

Toronto's Bo Bichette (96)...ranked tied for fourth in baseball in games at short (148)...led all major league position players in WAR (7.2), ahead of Marcus Semien (7.1) and Juan Soto (7.0)...he picked up a major league-best 2.9 WAR on defense, also the top defensive WAR in the Majors, edging out infielder Ryan McMahon (2.5) and outfielder Michael A. Taylor (2.3)...committed just 11 errors on the season in 578 total chances... ranked second among all major league fielders with 20 defensive runs saved and was sixth among MLB shortstops in Statcast's Outs Above Average metric (plus-12)...was one of six players in baseball with 100-plus runs, 30-plus doubles, 25-plus home runs and 90-plus RBI, joining Toronto's Marcus Semien and Bo Bichette, Boston's Rafael Devers, Oakland's Matt Olson and Cleveland's José Ramírez...one of two players with all those offensive figures and 75-plus walks (also Olson)...won the AL Rawlings Gold Glove at shortstop and AL Platinum Glove - given to the best fielder in each league...hit .283 (17-for-60) with four doubles, one home run, nine RBI with a .368 on-base percentage in 16 postseason games for Houston...eached base in 13 of 16 games as the Astros lost to Atlanta in six games in the World Series.

2020: Made his fifth appearance on the Astros Opening Day roster...hit an RBI double on Opening Day vs. Seattle, his fourth-career Opening Day start...appeared in his 600th career game on September 22 at Seattle...recorded the best defensive season of his career, finishing as one of three finalists for a Rawlings Gold Glove Award...led all MIL Shortstops in fielding percentage (.995)...led AL shortstops in defensive runs saved (8) while ranking second in double plays (35)...made one error in 212 total chances...set a franchise record for fielding percentage by a shortstop in a single season...marked the fourth-best fielding percentage by a shortstop in a single year all-time in MLB history...only Mike Bordick (.998 in 2002), Cal Ripken Jr. (.996 in 1990) and Omar Vizquel (.995 in 2000) posted better marks...spent the entire season on the active roster...hit .362 (17-for-47) with one double, six homers, 17 RBI and a 1.221 OPS (.455 OBP/.766 SLG) in 13 Postseason games...tied a Major League record for RBI (17) and homers (6) by a shortstop in a single postseason with Rich Aurilia (2002)...those records were later broken by Corey Seager (20 RBI, 8 HR) following his 2020 World Series performance...played his 57th postseason game alongside Jose Altuve, Alex Bregman, Yuli Gurriel and George Springer...per Elias, that marks the most postseason games played together by a group of five teammates in MLB history...thi tool (7-for-14) with three homers and 11 RBI during the four-game series at Dodger Stadium in ALDS vs. Oakland...tied the second-most RBI in a single Division Series in MLB history (11) with Nomar Garciaparra (1998 ALDS), behind only John Valentin's 12 RBI in the 1999 ALDS...hit two homers in Game 1, becoming the first shortstop in MLB history with multiple two-homer games in postseason play...hit a walk-off homer in Game 5 of ALCS vs. Tampa Bay to force a Game 6...joined David Ortiz as the only players in MLB history with three career walk-off hits in the postseason.

2019: Made his fourth-career appearance on the Astros Opening Day roster, but missed the first three games of the season (neck stiffness)...won MLB's Play of the Week for his diving stop on a line drive up the middle on April 3 at TEX...recorded his 500th career hit on April 3 at TEX...posted a career-long 16-game hitting streak from April 19-May 7 in which he batted .333 (22-for-66)...played in his 500th career game on May 4 at LAA, becoming the fifth shortstop in club history to appear in 500 games, joining Roger Metzger (1,007g), Craig Reynolds (926g), Adam Everett (632g), Rafael Ramirez (534g), Dickie Thon (505g)...on May 25 vs. BOS, recorded a walkoff RBI single off Matt Barnes in the 9th inning...was his eighth-career walk-off...hit his first-career grand slam while tying his single-game career-high with five RBI on July 27 at St. Louis...hit a 474-foot home run on Aug. 10 at Baltimore,

| MLB SHORTSTOP LEADER | S |
|----------------------|----|
| OPS SINCE 2019 | |
| 1. Xander Bogaerts88 | 32 |
| 2. Trevor Story86 | 86 |
| 3. Trea Turner | 35 |
| 4. Carlos Correa84 | 10 |
| 5. Corey Seager83 | 39 |

tying the longest home run hit by an Astros player in the Statcast era (since 2015) with Yordan Alvarez' homer on July 19...was the longest home run hit at Camden Yards during the Statcast era, surpassing Manny Machado's 465-foot home run in 2017...went 2x4 with two home runs on Sept. 20 vs. LAA, his ninth-career multi-homer game...joined Alex Rodriguez (13g) as the only shortstops in MLB history with nine multi-homer games prior to turning 25 years old...played in a career-low 75 games due to two stints on the Injured List: May 29-July 26 (fractured rib) and Aug. 21-Sept. 17 (back discomfort)...became the third shortstop in MLB history to post four 20-homer seasons prior to turning 25 years old, joining Alex Rodriguez (5 seasons) and Cal Ripken Jr. (4 seasons)...also became the third shortstop in MLB history to hit 100+ homers before turning 25 years old, joining Rodriguez and Ripken...became the fourth shortstop in MLB history to reach 100 HR within his first 539 career games, joining Alex Rodriguez, Trevor Story and Nomar Garciaparra...posted a career-high .568 slugging percentage...batted .191 (13-for-68) with four doubles, three homers and nine RBI in 18 postseason games...went 2-for-5 with a walk-off solo home run in the 11th inning off J.A. Happ in the Game 2 of ALCS vs. New York-AL...marked his second-career Postseason walk-off hit, becoming the third player in MLB history to record multiple walk-off hits in the League Championship Series, joining David Ortiz and Bernie Williams...joined Ortiz as the only players in MLB history with multiple walk-off hits against the Yankees in the postseason...became the fourth Astros player to record a walk-off HR in the Postseason, (last, Chris Burke in Game 4 of the 2005 NLDS vs. ATL)...homered in Game 4, becoming the youngest player in MLB history to reach 10 career Postseason homers, surpassing Albert Pujols...drew three walks in Game 4 of World Series vs. Washington, tying a single-game WS record for walks by a shortstop, joining Mark Belanger (Game 6, 1971 WS) and Gil McDougald (Game 3, 1957 WS)...tied an Astros club record for walks in a Postseason game with his three-walk Game 4 performance...homered in Game 5 of the World Series at Washington, giving him three career homers in the World Series, tying Derek Jeter for the most homers by a shortstop in the World Series all-time...was his third-career multi-RBI game in the World Series, tying Hall of Famers Pee Wee Reese and Honus Wagner for the most career multi-RBI games by a shortstop in World Series history.

| MLB SHORTSTOP LEA | |
|---|--------|
| DEFENSIVE RUNS SAVED SINC 1. Carlos Correa | E 2018 |
| 1. Carlos Correa | 50 |
| 2. Nick Ahmed | 49 |
| 3. Trevor Story | 43 |
| 4. Paul DeJong 5. Miguel Roias | 41 |
| 5. Miguel Roias | 23 |

2018: Made his third-career appearance on the Astros Opening Day roster and started at shortstop on Opening Day for the third consecutive season...went 1-for-3 with an RBI on Opening Day on March 29 at Texas...hit his first-career inside the park homer un on April 3 vs. Baltimore...was the 40th inside he park homer in franchise history, and the fourth hit by an Astro at Minute Maid Park (last, Jonathan Singleton on Aug. 2, 2014 vs. TOR)...hit his 72nd career homer on May 12 vs. Texas in what was his 400th major league game...only three shortstops in MLB history recorded more homers within their first 400 games. Ernie Banks (87), Nomar Garciaparra (86) and Alex Rodriguez (82). recorded a 70-game errorless streak from Sept. 21, 2017-June 6, 2018, a franchise record streak by a shortstop... surpassed the previous club record of 59 games set by Roger Metzger in 1976...played in 110 games

in a season hampered by a 36-game stint on the Injured List with lower back soreness (June 26-Aug. 10)...became the first shortstop in MLB history to reach 20 doubles and 15 home runs in each of his first four major league seasons...led the majors with 11 sac flies, tied for the fifth-most in a single season in club history...took a big leap forward on the defensive side of his game, posting career-best marks in fielding percentage (.984), defensive WAR (1.5) and zone rating (.836)...ranked fourth among MLB shortstops in fielding (.984)...was the third-best fielding percentage by a shortstop in a single season in club history, behind only Adam Everett's 2006 season (.990) and Roger Metzger's 1976 season (.986)...posted a .371 on-base percentage in eight starts at shortstop in the Postseason..hit a three-run homer off Brad Hand in Game 3 of ALDS vs. Cleveland, tying Albert Pujols and Mickey Mantle for the most Postseason home runs by a player prior to turning 25-years-old in MLB history...moved into second place on MLB's all-time postseason homers list by a shortstop (8), trailing only Derek Jeter (20).

2017: Made his second-career Opening Day roster and start...homered on Opening Day on April 3 vs. Seattle...became the first Astros player to homer on Opening Day in consecutive seasons since Richard Hidalgo did so from 1999-2000...became the fourth major leaguer to homer on Opening Day for the second consecutive season, joining Bryce Harper (3 straight), Freddy Galvis and Scooter Gennett...named the AL Player of the Month for May...hit .386 (39-for-101) with eight doubles, seven homers, 26 RBI and a 1.130 OPS (.368 OBP).673 SLG) in 26 games in May...led the AL in batting average and RBI, while ranking third in OBP, fifth in hits and OPS and tied for sixth in slugging...was his first-career Player of the Month award...hit back-to-back homers with Carlos Beltrán on May 9 vs. Atlanta...per Elias, it marked the first time in Astros history that a player aged 22-or-younger and another player over the age of 40-or-older both homered in the same game...missed 42 games with a torn ligament in his left thumb that required surgery...originally aggravated the thumb when sliding into home plate on on July 4 at Atlanta...became the first AL shortstop since Alex Rodriguez in 2007 (30 HR) to hit 20 HR before the All-Star Break...the last pair of any teammates to do this was on Sept. 15, 2015, when Greg Bird and Alex Rodriguez did so for the Yankees...became the first Astros shortstop to start the All-Star Game...became the sixth-youngest shortstop all-time to start the All-Star Game, and youngest since Alex Rodriguez in 1997...per Elias, became the second player in club history to record 300 hits and 50 homers within his first 300 major league games, joining Lance Berkman...named the AL Player of the Week

for the week of Sept. 25-Oct. 1...was his third career weekly award... hit .520 (13-for-25) with four doubles, three homers, 10 RBI, eight runs scored and a 1.611 OPS (.571 OBP/1.040 SLG) in six games...led the AL in batting average, hits, runs and RBI during the week, while ranking second in OPS, tied for second in doubles and tied for third in home runs...from Sept. 26-28, became the first player in Astros history to record three straight games with at least three hits and three RBI, per Elias...also also became the fifth major league shortstop since 1913 to record at least three hits and three RBI in three consecutive games, joining Hanley Ramirez (2010), Cal Ripken Jr. (1995), Al Dark (1956) and Glenn Wright (1928)...set a franchise record for home runs by a shortstop with 24, besting the previous club record of 22 he set during his 2015 rookie season...became the first shortstop in MLB history to reach the 20-homer mark in each of his first three seasons...set career highs in batting average (.315), on-base percentage (.391), slugging percentage (.550) and OPS (.941), leading all AL shortstops in each category...posted the highest OPS by a major league shortstop since Hanley Ramirez (.954) in 2009...hit .288 (21-for-73) with five doubles, five homers, 14 RBI and an .886 OPS in 18 Postseason starts at shortstop...tied the franchise record for RBI in a single Postseason with Jose Altuve (2017), Carlos Beltrán (2004) and Lance Berkman (2005)...became the first player in MLB history to hit seven career postseason HR prior to turning 24 years old...tied Rich Aurilia (2002) for the major league record for extra-base hits (10) in a single Postseason by a shortstop...homered and hit a walk-off RBI-double off Aroldis Chapman in the ninth inning of Game 2 of the ALCS vs. NYY...became the fourth-youngest player ever to hit a homer in an ALCS game, behind Derek Jeter (1996), Francisco Lindor (2016) and Evan Longoria (2008)...combined to hit back-to-back homers with Jose Altuve in the 10th inning of Game 2 of the World Series vs. Los Angeles-NL, marking the first set of back-to-back homers in extra innings in World Series history...went 3-for-5 with a homer and three RBI in Game 5...at 23 years, 33 days, became the youngest player to have three hits and a homer in a World Series game since Andruw Jones did so in Game 1 of the 1996 World Series for the Braves...became the sixth shortstop in MLB history to have three hits and a homer in a World Series game, joining Alan Trammell (1984), Robin Yount (1982), Bert Campaneris (1973), Phil Linz (1964) and Tommy Thevenow (1926).

LATE NIGHT

Carlos appeared on Jimmy Kimmel Live after the Astros won the World Series in 2017. Jimmy asked Carlos about his proposal to his wife, Daniella which happened on live TV after Houston won the World Series. Carlos told Jimmy that he knew they had a championship-caliber team and was waiting out the proposal to see how far the team could go. Carlos had the ring in his backpack prior to Game 6 and thought that was the night, but the Astros lost. He then got a little nervous about the situation and thought thay better win now, because he didn't have allan R.

2016: Made his first appearance on an Opening Day roster...made his first Opening Day start on April 5 at New York-AL...at 21 years, 195 days, became the youngest Astros player to make an Opening Day start since Cesar Cedeno (21.050) in 1972...also became the youngest shortstop in club history to make an Opening Day start...previously Sonny Jackson (21.277) in 1966...went 1-for-4 with a solo homer, two RBI and two steals on Opening Day...became the youngest Astros player to homer on Opening Day...was his 23rd career homer in his 100th career game, the most by a shortstop through his first 100 games in MLB history, surpassing Nomar Garciaparra (16)...set a career high with four hits on April 6 at New York-AL, hitting his second and third homers of the season...became the youngest visiting player with a multi- homer game at Yankee Stadium since Manny Ramirez in 1993 (ESPN Stats and Info)...became the first Astros player to hit three home runs within the team's first two games in a season...recorded his 100th career RBI in his 156th game on June 5 vs. OAK, reaching that mark faster than any other player in franchise history...named the AL Player of the Week on June 27, becoming the youngest player in club history to win a weekly award (21, previously SS Andujar Cedeno, 22 years, Sept. 2-8, 1991)...marked his first career weekly award...during the week, led the AL in doubles (4) and extra-base hits (7), while tying for the AL lead in homers (3) and RBI (9)...hit .333 (8-for-24) with a 1.282 OPS (.407 OBP/.875 SLG)...homered in both games of a doubleheader on Aug. 11 at MIN, going 4x8 with a double, four runs

scored, one walk and four total RBI...named AL Player of the Week for the week of Aug. 8-14...marked his second weekly award of the season...during the week, he hit safely in all seven of his games at a 429 (12-for-28) clip with six runs, three doubles, three HR, 12 RBI and a 1.324 OPS (.467 OBP/857 SLG)....recorded his second-consecutive 20-homer season and became the franchise leader in career homer runs by a shortstop...batted clean-up in 91 games...marked the most by an AL shortstop since Nomar Garciaparra batted fourth in 114 games in 2000...marked the most by an Astros shortstop in franchise history...tallied four walkoff hits, which led the majors...tied a franchise record for most walk-offs in a season, accomplished by Phil Garner in 1984, Nellie Fox in 1964 and Bob Aspromonte in 1963...recorded 75 walks, which were the most walks by a major league shortstop in a single season since Marco Scutaro walked 90 times in 2009...led AL shortstops in walks (75), doubles (36), RBI (93) and OPS (.804)...he and second baseman Jose Altuve each had 96 RBI, becoming the first AL middle infield combo to reach 95-or-more RBI in the same season since 1950, when Red Sox SS Bobby Doerr (120) and 2B Vern Stephens (144) turned the trick...93 of his 96 RBI came as a shortstop, which set a single-season club record (previously Miguel Tejada, 86 in 2009).

2015: Named the 2015 Jackie Robinson AL Rookie of the Year after getting called up to the majors in June...was the youngest position player in the major leagues, yet hit third for the Astros...earned the MLBPA Players Choice Award for the AL Most Outstanding Rookie and was named the Sporting News AL Rookie of the Year...21-year-old set a club rookie record for home run in a season (22, previously 21, Lance Berkman in 2000)...hit the most homers by a shortstop in a single season in club history (22)...topped the previous record of 20 set by Dickie Thon in 1983...despite playing in just 99 games, led all MLB shortstops in HR, OPS (.857) and slugging (.512), while ranking fourth in on-base percentage (.345)...led all AL rookies in HR, SLG and OPS, while ranking second in RBI and OBP, and third in batting average (min. 400 PA)...among Astros rookies all-time, ranked fourth

| MLB SHORTSTOP LEADERS |
|------------------------|
| RANKS AS SS SINCE 2015 |

| RANKS AS S | SS SINCE 2015 |
|------------|--------------------------|
| HR | 3rd (153) |
| RBI | 3rd (546) |
| 0BP | |
| SLG | 3rd (.479) |
| 0PS | 3rd (.479) 3rd (.836) |

in OPS and fifth in RBI, which were both the highest totals by an Astros rookie since Hunter Pence in 2007 (.899 OPS/69 RBI)...stole 14 bases, going 14-for-18 (77.8%) in attempts...his 14 steals ranked seventh all-time in club history by a rookie, and marked the most by a Houston rookie since Willy Taveras swiped 34 bags in 2005...according to Elias, his 18 home runs were the second-most by a shortstop prior to his 21st birthday in MLB history, behind only Alex Rodriguez (26)...from the date of his major league debut (June 8) through the end of the season, led the Astros in homers, RBI,extra-base hits (45), go-ahead RBI (20), game-winning RBI (8) and slugging percentage, while ranking second in hits (108) and tied for second in steals (14)...began his season at Double A Corpus Christi...was promoted to Triple A Fresno on May 11, and was selected to the major league roster on June 8...made his major league debut on June 8 at Chicago-AL, going 1-for-4 with an RBI-single off Chris Sale...at 20 years, 259 days, became the youngest player in club history to make a start at shortstop, edging out Alex Taveras (20 years, 341 days in 1976)... became the youngest Astros position player to make his MLB debut since Derrel Thomas on Sept. 14, 1971 (20 years, 243 days)...became the third player in club history to reach base safely in each of his first 10 MLB games, joining Kiké Hernandez (2014) and Jimmy Wynn (1963)...per Elias, became the third player in club history with three consecutive multi-hit games within the first 10 days of his major league debut; also Ken Caminiti (1987) and Orlando Miller (1994)...on June 18 at COL, stole three bases, becoming the third-youngest player in the modern era to swipe three bags in a game (20 years, 269 days) (Elias), trailing Rickey Henderson (Aug. 23, 1979, 20.241) and Ty Cobb (Sept. 2, 1907, 20.258)...named the AL Rookie of the Month for June, becoming the sixth player in club history to win a Rookie of the Month award...tallied his 50th hit on July 28 vs. LAA following a 3-for-4 performance...per Elias, became the fourth player since 1950 to accumulate 50 hits within his first 42 games in the majors before turning 21, joining Rennie Stennett (1971) and Hall of Famers Roberto Clemente (1955) and Orlando Cepeda (1958)...recorded his 15th homer on Aug. 19 vs. Tampa Bay in what was his 62nd game...per Elias, there have been only two players in major league history to hit at least 15 homers before turning 21 in fewer games than Correa did: Willie Mays (55th game, in 1951) and Frank Robinson (58th game, in 1956)...

went 3-for-4 with a triple, HR, single, walk, stolen base, four RBI and four runs scored on Oct. 2 at ARI...the only player younger than Correa (21 years, 10 days) to record a homer, triple, and walk in a single game since 1914 was Ted Williams (twice in 1939)...became the youngest player in club history to record four RBI and four runs in the same game, and the youngest Major Leaguer to do so since Miguel Cabrera on July 1, 2003... started at shortstop in all six of Houston's Postseason games...made his first career Postseason appearance in the Wild Card Game at NYY...at 21 years, 14 days, became the youngest player in club history to appear in a playoff game...became the third-youngest player to start a playoff game at shortstop in MLB history, behind Miguel Cabrera (2003 NLCS) and Travis Jackson (1924 World Series)...recorded his first career Postseason hit in Game 1 of ALDS, becoming the youngest player in club history to record a hit in the playoffs...went 4-for-4 with two homers, a double and four total RBI in Game 4...joined Carlos Beltrán (Game 5, 2004 NLDS at ATL) as the only Astros players with a multi-homer game in the Postseason...became the second-youngest player in MLB history (21 years, 20 days) to hit multiple HR in a Postseason game, behind only Andruw Jones (19 years, 180 days, Game 1 of the 1996 World Series at NYY)...per ESPN Stats & Info, his 11 total bases in Game 4 of the ALDS marked the most by a shortstop in a single postseason game in MLB history...Derek Jeter held the previous record with 10 total bases in Game 1 of the 2006 ALDS vs. DET...per Elias, became the youngest player to record at least four hits and four RBI in a postseason game...the only other player to do this before his 25th birthday was Goose Goslin (23), who did so in Game 4 of the 1924 World Series for the Senators...per Elias, became the third player age 21 or younger to hit in the third spot in the order in a playoff game all-time, joining Joe DiMaggio (1936 World Series) and Mickey Mantle (1952 World Series).

2014: Played in 16 spring training games, hitting .200 (6-for-30) with two doubles, two homers and three RBI...named the No. 1 prospect, 'Best Defensive Infielder", 'Best Infield Arm' and 'Best Hitter for Average' in Houston's system by Baseball America, as well as the No. 7 prospect overall in baseball...was a 2014 California League Midseason All-Star, but suffered a season-ending ankle injury in June (fractured right fibula)...prior to his injury, was leading all California League shortstops with a .969 fielding percentage...named a 2014 MiLB.com Organization All-Star...named Lancaster's Player of the Month for May of 2014...received his first career invite to major league Spring Training on January 14, 2014.

2013: Was in minor league camp in spring training, but joined the Astros major league club for four games and hit .455 (5-for-11) with three RBI... helped lead Low-A Quad Cities to a Midwest League Championship title...led all Midwest League shortstops in fielding percentage while spending the season as the second-youngest player in the league...led the Midwest League in OPS (.872) while finishing second in on-base percentage (.405) and third in batting average (.320) during his 2013 season...named a 2013 Midwest League Midseason and Postseason All-Star...named to the 2013 SiriusXM All-Star Futures Game at the Mets Citi Field...earned Quad Cities Player of the Month in May and June (.370, 37-for-100, 6 2B, 2HR, 15 RBI) of 2013...played alongside the Astros No. 1 selection from the 2013 draft RHP Mark Appel in 2013, marking the first time in minor league history that two consecutive No. 1 draft picks occupied the same minor league roster...entered the 2013 season ranked by Baseball America as the No. 1 prospect, 'Best Power Hitter', 'Best Defensive Infielder' and 'Best Infield Arm' in the Astros system...tabbed by MLB.com as the No. 30 prospect overall and No. 5 shortstop prospect in baseball...ranked by ESPN.com as the No. 24 prospect in baseball.

2012: Named the GCL Astros Defensive Player of the Month in July...following the 2012 season, was named by Baseball America as the No. 2 prospect in the GCL behind Byron Buxton.

PROFESSIONAL: Selected by Houston first overall in the 2012 First-Year Player Draft, one pick ahead of teammate Byron Buxton; signed by Astros scouts Larry Pardo and Joey Sola...signed three-year contract with Minnesota on March 23, 2022...signed six-year guaranteed contract through 2028 season with Minnesota on January 11, 2023...the deal includes four team options covering the 2029-32 seasons, each of which can automatically vest based on performance in the previous season.

| CORREA'S PLAYING RECORD | | | | | | | | | | | | | | | | | | | |
|-------------------------|----------------|------|-----|------|------|-----|---------|-----|-----|-----|-----|------|-----|-----|-----|----|----|------|-------|
| YEAR | CLUB | AVG | G | AB | R | Н | 2B | 3B | HR | RBI | SH | SF | HBP | BB | SO | SB | CS | OBP | OPS |
| 2012 | GCL Astros | .232 | 39 | 155 | 23 | 36 | 11 | 1 | 2 | 9 | 0 | 0 | 1 | 7 | 36 | 5 | 1 | .270 | .625 |
| | Greeneville | .371 | 11 | 35 | 5 | 13 | 3 | 1 | 1 | 3 | 1 | 0 | 0 | 5 | 8 | 1 | 0 | .450 | 1.050 |
| 2013 | Quad Cities | .320 | 117 | 450 | 73 | 144 | 33 | 3 | 9 | 86 | 1 | 2 | 8 | 58 | 83 | 10 | 10 | .405 | .872 |
| 2014 | Lancaster | .325 | 62 | 249 | 50 | 81 | 16 | 6 | 6 | 57 | 0 | 3 | 5 | 36 | 45 | 20 | 4 | .416 | .926 |
| 2015 | Corpus Christi | .385 | 29 | 117 | 25 | 45 | 15 | 2 | 7 | 32 | 0 | 0 | 1 | 15 | 25 | 15 | 0 | .459 | 1.185 |
| | Fresno | .276 | 24 | 98 | 19 | 27 | 6 | 1 | 3 | 12 | 0 | 3 | 0 | 12 | 14 | 3 | 1 | .345 | .794 |
| | HOUSTON | .279 | 99 | 387 | 52 | 108 | 22 | 1 | 22 | 68 | 0 | 4 | 1 | 40 | 78 | 14 | 4 | .345 | .857 |
| 2016 | HOUSTON | .274 | 153 | 577 | 76 | 158 | 36 | 3 | 20 | 96 | 0 | 3 | 5 | 75 | 139 | 13 | 3 | .361 | .811 |
| 2017 | Corpus Christi | .300 | 2 | 10 | 2 | 3 | 1 | 0 | 0 | 1 | 0 | 0 | 0 | 0 | 1 | 0 | 0 | .300 | .700 |
| | Fresno | .286 | 4 | 14 | 1 | 4 | 0 | 0 | 0 | 4 | 0 | 1 | 0 | 1 | 4 | 0 | 0 | .313 | .598 |
| | HOUSTON | .315 | 109 | 422 | 82 | 133 | 25 | - 1 | 24 | 84 | 0 | 4 | 2 | 53 | 92 | 2 | 1 | .391 | .941 |
| 2018 | Corpus Christi | .188 | 5 | 16 | 1 | 3 | 1 | 0 | 1 | 2 | 0 | 0 | 0 | 2 | 5 | 0 | 0 | .278 | .715 |
| | HOUSTON | .239 | 110 | 402 | 60 | 96 | 20 | 1 | 15 | 65 | 0 | -11 | 2 | 53 | 111 | 3 | 0 | .323 | .728 |
| 2019 | Round Rock | .333 | 6 | 21 | 2 | 7 | 3 | 0 | 0 | 2 | 0 | 0 | 0 | 3 | 5 | 0 | 0 | .417 | .893 |
| | HOUSTON | .279 | 75 | 280 | 42 | 78 | 16 | 1 | 21 | 59 | 0 | 4 | 2 | 35 | 75 | 1 | 0 | .358 | .926 |
| 2020 | HOUSTON | .264 | 58 | 201 | 22 | 53 | 9 | 0 | 5 | 25 | 0 | 1 | 3 | 16 | 49 | 0 | 0 | .326 | .709 |
| 2021 | HOUSTON | .279 | 148 | 555 | 104 | 155 | 34 | 1 | 26 | 92 | 0 | 6 | 4 | 75 | 116 | 0 | 0 | .366 | .850 |
| 2022 | MINNESOTA | .291 | 136 | 522 | 70 | 152 | 24 | 1 | 22 | 64 | 0 | 4 | 3 | 61 | 121 | 0 | 1 | .366 | .834 |
| Minor | League Totals | .312 | 299 | 1165 | 201 | 363 | 89 | 14 | 29 | 208 | 2 | 9 | 15 | 139 | 226 | 54 | 16 | .389 | .876 |
| Major | League Totals | .279 | 888 | 3346 | 508 | 933 | 186 | 9 | 155 | 553 | 0 | 37 | 22 | 408 | 781 | 33 | 9 | .357 | .836 |
| | | | | COP | DE A | IC. | A I I - | ST/ | D C | ΔM | F D | FC O | DD | | | | | | |

| | CORREA'S ALL-STAR GAME RECORD | | | | | | | | | | | | | | | | | | |
|---------|-------------------------------|------|---|----|---|---|----|----|-------|------|----|----|----|----|----|----|----|------|------|
| YEAR | HOST | AVG | G | AB | R | Н | 2B | 3B | HR | RBI | SH | SF | HB | BB | SO | SB | CS | OBP | OPS |
| 2017 | Miami | .000 | 1 | 2 | 0 | 0 | 0 | 0 | 0 | 0 | 0 | 0 | 0 | 0 | 1 | 0 | 0 | .000 | .000 |
| 2021 | Colorado | | | | | | | DI | D NOT | PLAY | | | | | | | | | |
| All-Sta | ar Game Totals | .000 | 1 | 2 | 0 | 0 | 0 | 0 | 0 | 0 | 0 | 0 | 0 | 0 | 1 | 0 | 0 | .000 | .000 |

| | (| CORREA | 'S CAREE | R FIELDI | NG REC | ORD | | |
|-----------|------|--------|----------|----------|--------|------|-----|----|
| POSITION | PCT | G | P0 | Α | E | TC | DP | PB |
| Shortstop | .981 | 881 | 1051 | 2250 | 64 | 3365 | 417 | |

| YEAR | OPPONENT | AVG | G | AB | R | Н | 2B | 3B | HR | RBI | SH | SF | НВ | BB | SO | SB | CS | OBP | OPS |
|---------|------------------|------|----|-----|-----|-----|------|-----|------|-----|----|-----|----|----|----|----|----|------|-------|
| 2015 | New York-AL | .000 | 1 | 4 | 0 | 0 | 0 | 0 | 0 | 0 | 0 | 0 | 0 | 0 | 1 | 0 | 0 | .000 | .000 |
| 2020 | Minnesota | .500 | 2 | 6 | 2 | 3 | 0 | 0 | 1 | 1 | 0 | 0 | 0 | 2 | 1 | 0 | 0 | .625 | 1.625 |
| Wild C | ard Totals | .300 | 3 | 10 | 2 | 3 | 0 | 0 | 1 | 1 | 0 | 0 | 0 | 2 | 2 | 0 | 0 | .417 | 1.017 |
| | | | C | ORR | EA' | S D | IVIS | ION | I SE | RIE | SR | ECO | RD | | | | | | |
| YEAR | OPPONENT | AVG | G | AB | R | Н | 2B | 3B | HR | RBI | SH | SF | НВ | BB | SO | SB | CS | OBP | OPS |
| 2015 | Kansas City | .350 | 5 | 20 | 2 | 7 | 1 | 0 | 2 | 4 | 0 | 0 | 1 | 0 | 5 | 0 | 0 | .381 | 1.081 |
| 2017 | Boston | .235 | 4 | 17 | 3 | 4 | 1 | 0 | 2 | 6 | 0 | 0 | 0 | 2 | 4 | 0 | 0 | .316 | .963 |
| 2018 | Cleveland | .100 | 3 | 10 | 1 | 1 | 0 | 0 | 1 | 3 | 0 | 0 | 0 | 3 | 2 | 0 | 0 | .308 | .708 |
| 2019 | Tampa Bay | .158 | 5 | 19 | 0 | 3 | 1 | 0 | 0 | 1 | 0 | 0 | 0 | 0 | 9 | 0 | 0 | .158 | .368 |
| 2020 | Oakland | .500 | 4 | 14 | 3 | 7 | 0 | 0 | 3 | 11 | 0 | 0 | 0 | 4 | 3 | 0 | 0 | .611 | 1.754 |
| 2021 | Chicago-AL | .385 | 4 | 13 | 4 | 5 | 2 | 0 | 0 | 4 | 0 | 0 | 0 | 4 | 2 | 0 | 0 | .529 | 1.068 |
| Divisio | on Series Totals | .290 | 25 | 93 | 13 | 27 | 5 | 0 | 8 | 29 | 0 | 0 | 1 | 13 | 25 | 0 | 0 | .383 | .985 |

CORREA'S WILD CARD RECORD

| | | CORR | EA' | S LI | EAG | UE | CHA | MP | ION | SHI | P S | ERII | ES F | REC | ORD |) | | | |
|--------|-------------|------|-----|------|-----|----|-----|----|-----|-----|-----|------|------|-----|-----|----|----|------|------|
| YEAR | OPPONENT | AVG | G | AB | R | Н | 2B | 3B | HR | RBI | SH | SF | HB | BB | SO | SB | CS | OBP | OPS |
| 2017 | New York-AL | .333 | 7 | 27 | 4 | 9 | 3 | 0 | 1 | 3 | 0 | 0 | 0 | 1 | 5 | 0 | 0 | .357 | .913 |
| 2018 | Boston | .316 | 5 | 19 | 2 | 6 | 1 | 0 | 0 | 3 | 0 | 0 | 0 | 3 | 7 | 0 | 0 | .409 | .778 |
| 2019 | New York-AL | .182 | 6 | 22 | 2 | 4 | 1 | 0 | 2 | 5 | 0 | 0 | 0 | 3 | 9 | 1 | 0 | .280 | .780 |
| 2020 | Tampa Bay | .259 | 7 | 27 | 2 | 7 | 1 | 0 | 2 | 5 | 0 | 0 | 0 | 2 | 7 | 0 | 0 | .310 | .829 |
| 2021 | Boston | .250 | 6 | 24 | 5 | 6 | 1 | 0 | 1 | 1 | 0 | 0 | 1 | 1 | 7 | 0 | 0 | .308 | .724 |
| LCS To | otals | .269 | 31 | 119 | 15 | 32 | 7 | 0 | 6 | 17 | 0 | 0 | 1 | 10 | 35 | 1 | 0 | .331 | .810 |

| | | | (| COR | REA | 'S | WOR | RLD | SEI | RIES | RE | COL | RD | | | | | | |
|-------|----------------|------|----|-----|-----|----|-----|-----|-----|------|----|-----|----|----|----|----|----|------|------|
| YEAR | OPPONENT | AVG | G | AB | R | Н | 2B | 3B | HR | RBI | SH | SF | HB | BB | SO | SB | CS | OBP | OPS |
| 2017 | Los Angeles-NL | .276 | 7 | 29 | 3 | 8 | 1 | 0 | 2 | 5 | 0 | 0 | 0 | 1 | 4 | 0 | 0 | .300 | .817 |
| 2019 | Washington | .222 | 7 | 27 | 3 | 6 | 2 | 0 | 1 | 3 | 0 | 0 | 0 | 3 | 9 | 0 | 0 | .300 | .707 |
| 2021 | Atlanta | .261 | 6 | 23 | 1 | 6 | 1 | 0 | 0 | 4 | 0 | 0 | 1 | 1 | 4 | 0 | 0 | .320 | .624 |
| World | Series Totals | .253 | 20 | 79 | 7 | 20 | 4 | 0 | 3 | 12 | 0 | 0 | 1 | 5 | 17 | 0 | 0 | .306 | .724 |

| CORREA | S PROFESSIONAL INJURED LI | IST HISTORY |
|------------------------------|-------------------------------|----------------------|
| DATES | INJURY | LEVEL |
| May 31-June 8, 2022 | COVID IL | Minnesota |
| May 10-18, 2022 | Right Middle Finger Contusion | Minnesota |
| July 9-15, 2021 | COVID IL | Houston |
| August 20-September 17, 2019 | Back Discomfort | Houston |
| May 27-July 26, 2019 | Fractured Rib | Houston |
| June 29-August 10, 2018 | Lower back Soreness | Houston |
| July 18-September 3, 2017 | Torn Ligament in Left Thumb | Houston |
| May 3-10, 2013 | Right Thumb Contusion | Single-A Quad Cities |





H/W: 5-10/213 B/T: L/L **OPENING DAY AGE: 33** BORN: 10/26/1989 in St. Louis, MO RESIDES: Plano, TX

ACQUIRED: Signed as minor league free agent, 12/29/22

M.L. SERVICE: 4 years, 8 days OPTIONS USED: 3 of 3

CONTRACT STATUS: Signed thru 2023

PERSONAL: Daniel Paul Coulombe (pronounced KOO-lohm)...Instagram: @danny coulombe...he and his wife, Lauren, have two sons, Theo and Thomas...pitched at the University of Southern California for one year (2009) and South Mountain Community College for one year (2010) before transferring to Texas Tech, where he took a medical redshirt (2011) while recovering from Tommy John surgery and pitched one season (2012)...graduated from Chaparral High School (AZ), where he was named the 2008 4A State Player of the Year, a Louisville Slugger All-American, an ABCA/Rawlings Third-Team All-American and a Baseball America Third-Team All-American...Danny's grandfather, Bertrand Oscar Coulombe, served in the United States Air Force during World War II.

CAREER HIGHLIGHTS: Twins are fifth organization (Los Angeles-NL - 2012-15, Oakland - 2015-18, New York-AL - 2019, Milwaukee - 2019)...made major league debut September 16, 2014 at Colorado (with Los Angeles-NL), tossing 1.0 scoreless inning (1 K).

POSTSEASON CAREER: Has not appeared at major league level.

2022:

- * Re-signed with Twins as minor league free agent on December 1 and was invited to spring training.
- * Made Twins Opening Day roster, third of career and first since 2018 with Oakland.
- * Held opponents scoreless in seven of first eight appearances from April 8-May 7 (0.82 ERA).
- Placed on 15-day Injured List on May 11 with left hip impingement...appeared in two games on rehab assignment, one with Double-A Wichita and one with Triple-A St. Paul; reinstated on May 27.
- Appeared in one game on May 27 vs. Kansas City and was placed on 15-day IL again on May 28 with same injury, which ended his season... transferred to 60-day IL on July 25.
- * Held left-handed hitters to a .439 OPS, compared to .563 for right-handed hitters.
- * Cleared waivers and outrighted off the 40-man roster on October 20, electing free agency.
- Re-signed with Minnesota on minor league contract with an invite to spring training on December 29.

2021: Was an invite to Twins spring training for second-straight season; reassigned to minor league camp on March 14...began season with Triple-A St. Paul and allowed earned runs in just three of 14 appearances with the Saints (1.77 ERA)...had contract selected by Minnesota on June 25 (Luke Farrell - IL); spent rest of season with Twins...was the Opener in his season debut with the Twins on June 25 vs. Cleveland, allowing three runs (1 earned) on two hits in 1.2 innings pitched...marked first career start (156th career appearance)...after his first outing, posted a season-long seven-game scoreless streak from June 29-July 22, allowing five hits and one walk with 14 strikeouts over 8.2 innings pitched in that span...placed on Paternity List from July 17-19 as he and his wife Lauren welcomed their second son, Thomas...set season high with four strikeouts (2.0 IP) on July 22 vs. Los Angeles-AL, his most strikeouts in an appearance since May 5, 2018 vs. Baltimore (also 4)...held left-handed batters to a .250 (11-for-44) batting average, compared to right-handers hitting .276 (24-for-87)...tied his career high with three wins (also 2016 with Oakland)...earned the relief win with scoreless outings on July 10 at Detroit (1.1 IP), August 3 at Cincinnati (1.1 IP) and August 18 vs. Cleveland (1.0 IP)...posted second-best WHIP of career (1.22) behind his 2016 total with Oakland (1.13)...re-signed with Minnesota on a minor league contract with an invite to 2022 spring training on December 1.

2020: Was an invite to Twins spring training, pitching in four games, allowing one run on one hit on 4.0 innings...began season in Twins Player Pool at alternate training site in St. Paul...contract selected by Twins August 22 and made Twins debut that night at Kansas City, pitching 2.0 scoreless innings... appeared in one more game then was designated for release or assignment August 28...cleared waivers and was assigned to alternate training site.

2019: Was a non-roster invite to New York-AL spring training and began season with Triple-A Scranton/Wilkes-Barre...appeared in 16 games for the RailRiders, going 2-2, 5.16 ERA (22.2 IP, 13 ER) before being released on July 1...signed by the Milwaukee organization July 11 and reported to Triple-A San Antonio...8 of his 14 appearances with the Missions were scoreless, posting a 4.15 ERA (13.0 IP, 6 ER) with two walks and 18 strikeouts...released by San Antonio August 29 and signed back to Scranton/Wilkes-Barre; appeared in one game, finishing his season...combined to go 4-2, 4.71 ERA (36.1 IP, 19 ER) with 17 walks and 61 strikeouts in 31 games with both teams combined...held left-handed batters to a .211 average and right-handed batters to a .300 average.

2018: Made second career and consecutive Opening Day roster with Oakland, going 1-1 with a 4.56 ERA (23.2 IP, 12 ER) in 27 appearances over four stints with Oakland (March 27-April 20, April 27-June 13, June 22, September 1-3)...opponents hit .279 (24-for-86): LH .317 (13-for-41), RH .244 (11-for-45)...designated for assignment on September 3 and outrighted September 5...also pitched 23 games (1 start) for Triple-A Nashville, where he posted a 2-1 record with a 2.54 ERA (28.1 IP, 8 ER)...made the first start of his professional career on August 26 at Memphis (2.0 IP, 2 H, 1 BB, 1 K).

2017: Spent first full season in the major leagues with Oakland...ranked fifth in the AL with 72 appearances while going 2-2 with a 3.48 ERA (51.2 IP, 20 ER)...opponents hit .240 (46-for-192): left-handed batters - .214 (22-for-103), right-handed batters - .270 (24-for-89)...was scoreless in 57-of-72 games but pitched less than 1.0 IP in 42-of-72 outings.

CAREER HIGHS

- 2016: Began the season at Triple-A Nashville but had his contract selected by Oakland on May 10 and made 35 appearances over five major league stints...was 3-1 with a 4.53 ERA (47.2 IP, 24 ER) with Oakland while holding opponents to a .216 batting average (37-for-171): left-handed batters .227 (17-for-75), right-handed batters .208 (20-for-96)...set a career high in strikeouts (54)...earned his first major league win June 13 vs. Texas...threw a career-high 3.0 innings (0 H, 0 R, 1 BB, 4 K) August 5 vs. Chicago-NL...allowed a career-high four earned runs on both August 11 vs. Baltimore (1.0 IP) and September 2 vs. Boston (0.2 IP)...had a career-high five strikeouts on September 12 at Kansas City (2.0 IP)...in 20 games at Nashville, compiled a 1.08 ERA (25.0 IP, 3 ER).
- 2015: Split the season between the Los Angeles-NL and Oakland, logging a 5.63 ERA (16.0 IP, 10 ER) in 14 relief appearances...began the season in the Dodgers organization and had a 7.56 ERA (8.1 IP, 7 ER) in five games over five stints with Los Angeles-NL...yielded runs in all five outings... was designated for assignment by the Dodgers September 6 and acquired by Oakland September 10...compiled a 3.52 ERA (7.2 IP, 3 ER) in fine sine appearances for the A's...began the season and spent most of the year at Triple-A Oklahoma City (Los Angeles-NL), where he went 3-1 with one save and a 3.27 ERA (41.1 IP, 15 ER) in 38 relief appearances...was designated for assignment by Oakland on November 15 and outrighted on December 2.
- 2014: Saw his first major league action as a September call-up with the Dodgers, posting a 4.15 ERA (4.1 IP, 2 ER) in five relief appearances...had his contract selected September 16 and made his major league debut that night at Colorado, striking out his first batter faced (Rafael Ynoa) in a perfect inning...split the minor league season between High-A Rancho Cucamonga and Double-A Chattanooga, going 3-0 with six saves and a 2.89 ERA (65.1 IP, 21 ER) in 49 relief appearances...his 12.67 K/9.0 IP ratio (92 K) ranked ninth in the minors (min. 60.0 IP)...following the season, pitched for Glendale in the Arizona Fall League and did not allow a run in four relief appearances (3.0 IP).
- 2013: Posted a 4-2 record with one save and a 4.05 ERA (66.2 IP, 30 ER) in 54 appearances with High-A Rancho Cucamonga (Los Angeles-NL)... ranked second in the California League among relievers with a .189 opponents' batting average...following the season, pitched for Mayagüez in the Puerto Rican Winter League and compiled a 2.00 ERA (9.0 IP, 2 ER) in 10 relief appearances.
- 2012: Combined to go 0-1 with a 3.20 ERA (25.1 IP, 9 ER) in 23 appearances with Rookie-level Ogden (Los Angeles-AL) and Single-A Great Lakes in his first professional season...had a 13.14 K/9.0 IP ratio (37 K / 25.1 IP).

PROFESSIONAL: Was originally selected by Los Angeles-NL in the 17th round of the 2008 First-Year Player Draft but did not sign...drafted by Dodgers again in the 25th round of the 2012 Draft...acquired by Oakland from the Dodgers in exchange for cash considerations September 10, 2015... signed by New York-AL as a minor league free agent December 16, 2018...signed with Minnesota as a minor league free agent, December 20, 2019.

| | | | | CO | ULO | MB | E'S | PΙ | ТСНІ | NG | RE(| CORI | D | | | | | | |
|-------|-----------------------|------|------|-----|-----|----|-----|----|-------|-----|-----|------|----|----|-----|-----|----|------|------|
| YEAR | CLUB | W-L | ERA | G | GS | CG | SHO | SV | IP | Н | R | ER | HR | HB | BB | SO | WP | K/9 | BAA |
| 2012 | Ogden | 0-0 | 1.50 | 3 | 0 | 0 | 0 | 0 | 6.0 | 3 | 2 | 1 | 0 | 0 | 1 | 8 | 1 | 12.0 | .125 |
| | Great Lakes | 0-1 | 3.72 | 20 | 0 | 0 | 0 | 1 | 19.1 | 15 | 8 | 8 | 0 | 3 | 17 | 29 | 6 | 13.5 | .217 |
| 2013 | Rancho Cucamonga | 4-2 | 4.05 | 54 | 0 | 0 | 0 | 1 | 66.2 | 46 | 37 | 30 | 7 | 2 | 48 | 85 | 17 | 11.5 | .189 |
| 2014 | Rancho Cucamonga | 3-0 | 3.05 | 31 | 0 | 0 | 0 | 5 | 44.1 | 33 | 16 | 15 | 3 | 1 | 17 | 61 | 8 | 12.4 | .206 |
| | Chattanooga | 0-0 | 2.57 | 18 | 0 | 0 | 0 | 1 | 21.0 | 18 | 9 | 6 | 1 | 2 | 10 | 31 | 0 | 13.3 | .231 |
| | LOS ANGELES-NL | 0-0 | 4.15 | 5 | 0 | 0 | 0 | 0 | 4.1 | 5 | 3 | 2 | 1 | 0 | 2 | 4 | 2 | 8.3 | .250 |
| 2015 | Oklahoma City | 3-1 | 3.27 | 38 | 0 | 0 | 0 | 1 | 41.1 | 35 | 16 | 15 | 1 | 2 | 24 | 41 | 1 | 8.9 | .276 |
| | LOS ANGELES-NL | 0-0 | 7.56 | 5 | 0 | 0 | 0 | 0 | 8.1 | 9 | 7 | 7 | 0 | 0 | 6 | 7 | 1 | 7.6 | .265 |
| | OAKLAND | 0-0 | 3.52 | 9 | 0 | 0 | 0 | 0 | 7.2 | 8 | 3 | 3 | 0 | 0 | 3 | 4 | 1 | 4.7 | .276 |
| 2016 | Nashville | 0-0 | 1.08 | 20 | 0 | 0 | 0 | 0 | 25.0 | 18 | 4 | 3 | 0 | 0 | 6 | 35 | 3 | 12.6 | .200 |
| | OAKLAND | 3-1 | 4.53 | 35 | 0 | 0 | 0 | 0 | 47.2 | 37 | 24 | 24 | 6 | 0 | 17 | 54 | 3 | 10.2 | .216 |
| 2017 | OAKLAND | 2-2 | 3.48 | 72 | 0 | 0 | 0 | 0 | 51.2 | 46 | 22 | 20 | 4 | 4 | 22 | 39 | 5 | 6.8 | .240 |
| 2018 | Nashville | 2-1 | 2.54 | 23 | 1 | 0 | 0 | 0 | 28.1 | 30 | 11 | 8 | 3 | 4 | 6 | 28 | 1 | 8.9 | .280 |
| | OAKLAND | 1-1 | 4.56 | 27 | 0 | 0 | 0 | 0 | 23.2 | 24 | 13 | 12 | 5 | 0 | 11 | 26 | 2 | 9.9 | .279 |
| 2019 | Scranton/Wilkes-Barre | 3-2 | 5.01 | 17 | 0 | 0 | 0 | 1 | 23.1 | 26 | 13 | 13 | 5 | 4 | 15 | 43 | 1 | 16.6 | .277 |
| | San Antonio | 1-0 | 4.15 | 14 | 0 | 0 | 0 | 0 | 13.0 | 13 | 7 | 6 | 4 | 1 | 2 | 18 | 3 | 12.5 | .245 |
| 2020 | MINNESOTA | 0-0 | 0.00 | 2 | 0 | 0 | 0 | 0 | 2.2 | 2 | 0 | 0 | 0 | 0 | 3 | 3 | 0 | 10.1 | .200 |
| 2021 | St. Paul | 1-1 | 1.77 | 14 | 0 | 0 | 0 | 2 | 20.1 | 16 | 6 | 4 | 1 | 0 | 3 | 27 | 0 | 12.0 | .211 |
| | MINNESOTA | 3-2 | 3.67 | 29 | 1 | 0 | 0 | 0 | 34.1 | 35 | 17 | 14 | 5 | 0 | 7 | 33 | 0 | 8.6 | .267 |
| 2022 | Wichita | 0-0 | 0.00 | 1 | 1 | 0 | 0 | 0 | 1.0 | 0 | 0 | 0 | 0 | 0 | 1 | 0 | 0 | 0.0 | .000 |
| | St. Paul | 0-0 | 9.00 | 1 | 0 | 0 | 0 | 0 | 1.0 | 2 | 1 | 1 | 1 | 0 | 0 | 1 | 0 | 9.0 | .400 |
| | MINNESOTA | 0-0 | 1.46 | 10 | 0 | 0 | 0 | 0 | 12.1 | 7 | 3 | 2 | 0 | 0 | 9 | 9 | 1 | 6.6 | .163 |
| Minor | League Totals | 17-8 | 3.19 | 254 | 2 | 0 | 0 | 12 | 310.2 | 255 | 130 | 110 | 26 | 19 | 150 | 406 | 41 | 11.8 | .221 |
| Ameri | can League Totals | 9-6 | 3.75 | 184 | 1 | 0 | 0 | 0 | 180.0 | 159 | 82 | 75 | 20 | 4 | 72 | 168 | 12 | 8.4 | .240 |
| | nal League Totals | 0-0 | 6.39 | 10 | 0 | 0 | 0 | 0 | 12.2 | 14 | 10 | 9 | 1 | 0 | 8 | 11 | 3 | 7.8 | .259 |
| Major | League Totals | 9-6 | 3.92 | 194 | 1 | 0 | 0 | 0 | 192.2 | 173 | 92 | 84 | 21 | 4 | 80 | 179 | 15 | 8.4 | .242 |

| | CC | DULOMBE | 'S CARE | ER FIEL | DING RE | CORD | | | |
|---------------------------|------|---------|---------|---------|---------|------|----|----|--|
| POSITION | PCT | G | P0 | Α | E | TC | DP | PB | |
| Pitcher | .970 | 194 | 9 | 23 | 1 | 33 | 0 | _ | |
| COULOMBE'S BATTING RECORD | | | | | | | | | |

| COULOMBE'S BATTING RECORD | | | | | | | | | | | | | | | | |
|---------------------------|------|----|---|---|----|----|----|-----|----|----|-----|----|----|----|------|------|
| BATTING | AVG | AB | R | Н | 2B | 3B | HR | RBI | SH | SF | HBP | BB | SO | SB | OBP | OPS |
| Career | .000 | 2 | 0 | 0 | 0 | 0 | 0 | 0 | 0 | 0 | 0 | 0 | 1 | 0 | .000 | .000 |

| COULOME | E'S PROFESSIONAL INJURE | D LIST HISTORY |
|---------------------------|-------------------------|--------------------------------|
| DATES | INJURY | LEVEL |
| May 28-end of 2022 season | Left Hip Impingement | Minnesota |
| May 11-May 27, 2022 | Left Hip Impingement | Minnesota |
| April 12-May 14 2019 | Left Shoulder Strain | Triple-A Scrapton/Wilkes-Barre |

RHP

H/W: 6-1/217 B/T: R/R
OPENING DAY AGE: 30
BORN: 8/7/1992 in Isabela, Puerto Rico

BORN: 8/7/1992 in Isabela, Puerto Ric RESIDES: Isabela, Puerto Rico ACQUIRED: Signed as minor league free agent, 12/9/22 M.L. SERVICE: 2 years, 95 days OPTIONS USED: 4 of 4 CONTRACT STATUS: Signed thru 2023

PERSONAL: José Eugenio De León...Twitter: @JDL_87...Instagram:@jdl_87... spent three seasons at Southern University (LA), combining to go 17-8 with a 3.50 ERA (221.0 IP, 86 ER), 86 walks and 248 strikeouts... is one of 18 Southern University products to play in the major leagues, including Lou Brock and Vida Blue. when home in Puerto Rico, he likes going to the beach and reading...he's a big fan of author Dan Brown, thanks, in part, to studying history in college...he read Brown's Origin this offseason, but Inferno remains his favorite book...loves to stream shows on Netflix, Hulu and Amazon Prime...his favorite show is HBO's Game of Thrones, and his favorite character is Samwell Tarly...held a baseball camp in his hometoon over the 2018 All-Star break, his first camp ever...hosted 92 campers, including some with special needs, and may tailor the next one to kids with special needs...received fan mail asking him to sign baseball cards depicting a player of the same name from the 1970s...shared the photos on Twitter and sent back the cards with one of his own, inscribed with "This is me!"...organized a GoFundMe campaign to raise funds for his native Puerto Rico following the destruction caused by Hurricane Maria in 2017...including his own donation, he raised nearly \$10,000 and donated supplies such as water, diapers and food...was on the island when Maria made landfall...the Rays front office supported his decision to be there for his family

CAREER HIGHS

IP: 6.0, 9/4/16 vs. SD

S0: 9, 3x, last 4/11/21 at ARI

Walks: 4, 2x, last 8/30/20 vs. CHC

CG: -
Low-Hit CG: -
Win-Streak: 4, 9/4/16-8/29/19

when he was faced with the choice of evacuating...José and his family mistook the eye of the storm for its conclusion and were trapped at his aunt's house due to flooding...he was able to depart the island 10 days later...while with the Dodgers, word reached legendary broadcaster Vin Scully that José had been racing the clock to reach the majors before his retirement...Vin then arranged a meeting and signed a picture of the two of them as a gift...José took English classes throughout grade school in Puerto Rico, but was unable to carry a conversation when he came to the U.S. to attend Southern University...his very first college course was a history class with a 92-year-old professor with a southern accent so thick that most of his peers dropped the class...José, however, moved to the front row, determined that if he could understand that professor's English, he could understand anyone.

CAREER HIGHLIGHTS: Minnesota marks sixth organization (Los Angeles-NL - 2013-16, Tampa Bay - 2017-19, Cincinnati - 2020-21, Boston - 2021 and Toronto - 2022)...selected to pitch for Team Puerto Rico in the 2023 WBC...missed 2018 and part of 2019 while recovering from Tommy John surgery on right elbow...pitched in the 2017 World Baseball Classic for Puerto Rico for the second round, replacing Jenrry Mejia; started against Venezuela and did not allow a run in 2.2 IP, with five strikeouts...made major league debut on September 4, 2016 vs. San Diego for the Dodgers at the age of 24...was a Baseball America Class Triple-A All-Star with Oklahoma City in 2016...named 2015 California League All-Star for High-A Rancho Cucamonga...named 2014 Pioneer League Pitcher of the Year with Ogden.

POSTSEASON CAREER: Has not appeared at major league level.

2022:

- * Was an invite to Toronto's spring training after signing a minor league contract on December 1, 2021.
- Began season on Triple-A Buffalo's 7-day Injured List with right rotator cuff strain.
- Made three appearances on rehab assignment in August, one with FCL Blue Javs and two with Low-A Dunedin,...reinstated on August 28,
- Made eight appearances (5 starts) for Buffalo from August 28-September 26, going 0-0, 4.35 ERA (10.1 IP, 5 ER) with seven walks and 15 strikeouts to finish the season.
- Selected to pitch for Team Puerto Rico in the 2023 World Baseball Classic, marking second career selection, also 2017.

2021: Made his first Opening Day roster as an active player with Cincinnati...recorded nine strikeouts in each of his two starts, tying the single-game career high he established in 2016 while pitching for the Dodgers...in his season debut, a 5-3 win April 5 vs. Pittsburgh, became only the

NUMBERS GAME

José has worn number 87 throughout his major league career. His favorite number is 15 but when he was coming up through professional baseball, a teammate with more experience always had that number. He landed on 87, because his birthday is August 7 and 8+7=15. He has worn that number with the Dodgers, Rays and Reds. nie pitchinig for the budgets...In his Season debut, a 3-3 will April 3 vs. Pittsburgh, became only the second pitcher born in Puerto Rico to start a game for the Reds, joining Ricky Bones...designated for assignment July 19 and signed a minor league deal with Boston Aug. 4...finished the season with two appearances for the FCL Red Sox and made one more for Caguas of the Puerto Rico Winter League.

2020: In his first season in the Reds organization, made five relief appearances during six stints on the Reds' 28-man roster...threw 1.0+ inning in three of his five appearances, including a season-high 2.0 innings Sept. 12 at St. Louis...Sept. 9 at Wrigley Field, the native and resident of Puerto Rico wore uniform No. 21, instead of his usual No. 87, in recognition of Roberto Clemente Day...while on the injured list, he traveled to the Wild Card Series at Atlanta as part of the Reds' 40-player Postseason pool...following the season, played for Caguas in the Puerto Rico Winter League (4 G, 2-1, 3.18 ERA, 17.0 IP, 8 H, 10 BB, 31 K, .145 opp. AVG).

2019: Began the season on the Tampa Bay Rays' injured list recovering from March 2018 Tommy John surgery to repair the torn ulnar collateral ligament in his right elbow..made 11 rehab appearances for High-A Charlotte and Double-A Durham before he was reinstated from the IL July 2...went 806 days between major league games (May 29, 2017 at TEX & Aug. 14, 2019 at SD)...earned his only win of the season in a 9-8 victory Aug. 29 at Houston...made two starts for Durham in the International League's Governors' Cup finals, including Game 1...Nov. 20, just minutes before the Rule 5 Draft reserve lists were due, was acquired by the Reds for cash and a player to be named later.

2018: After two spring training games, was diagnosed with a torn ulnar collateral ligament in his right elbow...had season-ending surgery March 13 and spent the year on the Rays' injured list.

2017: Spent the entire season in the minor leagues aside from a one-day stint with the Rays on May 29 at Texas...pitched in relief that night and earned the 10-8 win by throwing 2.2 innings and 69 pitches, the most by a Rays reliever since Chris Archer threw 79 on Sept. 13, 2012 at Baltimore...became the 11th pitcher in franchise history to win his Rays debut as a reliever and the first since Andrew Bellatti on May 9, 2015 vs. Texas...in March, was added to Puerto Rico's roster for the second round of the World Baseball Classic and threw 2.2 scoreless innings (5 K) in a start vs. Venezuela...his strikeout victims included José Altuve (2x). Robinson Chirinos. Alcides Escobar and Ender Inciarte.

2016: Made his MLB debut on Sept. 4 vs. San Diego for the Dodgers at the age of 24...in a 7-4 win, became the youngest Dodgers pitcher to win his major league debut since Nathan Eovaldi on Aug. 6, 2011 at Arizona (6.0 IP, 5H, 4R/3ER, 9K)...was the fifth pitcher since records became available in 1913 to win his debut as a starter while recording no walks and at least nine strikeouts, the first since Stephen Strasburg on June 8, 2010 vs. Pittsburgh...became the first Dodgers pitcher to win the first two appearances of his career as a starter since Kazuhisa Ishii in 2002... was a Baseball America Class Triple-A All-Star with Oklahoma City...following the season, was rated by Baseball America as the 29th-best overall prospect in the minor leagues, the No. 3 prospect in the Dodgers organization and No. 3 prospect in the PCL.

2015: Named California League All-Star for High-A Rancho Cucamonga...his 163 strikeouts for Rancho Cucamonga and Double-A Tulsa tied for fourth-highest in the minor leagues...following the season, his changeup was rated by Baseball America as the best in the Texas League.

2014: Named Pioneer League Pitcher of the Year...ended the season with four starts at Low-A Great Lakes...in his second start there, recorded 14 strikeouts, breaking the club's single-game record held by Clayton Kershaw (12).

2013: Split first professional season between AZL Dodgers and Rookie-Ogden, combining to strike out 53 batters in 53.0 innings, making 14 appearances (13 starts).

PROFESSIONAL: Selected by Los Angeles-NL in 24th round of 2013 First-Year Player Draft; signed by scout Matt Paul...traded by Dodgers to Tampa Bay on January 23, 2017, in exchange for infielder Logan Forsythe...traded by Rays to Cincinnati on November 20, 2019, in exchange for cash and player to be named later...released by Reds on July 23, 2021...signed by Boston as free agent on August 4, 2021...elected free agency from Red Sox on November 7, 2021...signed as minor league free agent with Toronto on November 29, 2021...elected free agency from Blue Jays on November 10, 2022...signed as minor league free agent with Minnesota on December 9, 2022.

| | | | | D | E LE | ΕÓΙ | N'S | PIT | CHIN | IG F | REC | ORD | | | | | | | |
|--------|-------------------|-------|-------|-----|------|-----|-----|-------|-----------|---------|-----|-----|----|----|-----|-----|----|------|------|
| YEAR | CLUB | W-L | ERA | G | GS | CG | SHO | SV | IP | Н | R | ER | HR | НВ | BB | SO | WP | K/9 | BAA |
| 2013 | AZL Dodgers | 2-3 | 4.01 | 9 | 8 | 0 | 0 | 0 | 33.2 | 32 | 18 | 15 | 1 | 4 | 18 | 35 | 4 | 9.4 | .256 |
| | Ogden | 1-2 | 12.10 | 5 | 5 | 0 | 0 | 0 | 19.1 | 35 | 30 | 26 | 5 | 5 | 3 | 18 | 5 | 8.4 | .380 |
| 2014 | Ogden | 5-0 | 2.65 | 10 | 8 | 0 | 0 | 0 | 54.1 | 44 | 25 | 16 | 2 | 4 | 19 | 77 | 6 | 12.8 | .217 |
| | Great Lakes | 2-0 | 1.19 | 4 | 4 | 0 | 0 | 0 | 22.2 | 14 | 4 | 3 | 1 | 0 | 2 | 42 | 1 | 16.7 | .171 |
| 2015 | Rancho Cucamong | a 4-1 | 1.67 | 7 | 7 | 0 | 0 | 0 | 37.2 | 26 | 9 | 7 | 1 | 4 | 8 | 58 | 1 | 13.9 | .193 |
| | Tulsa | 2-6 | 3.64 | 16 | 16 | 1 | 1 | 0 | 76.2 | 61 | 35 | 31 | 11 | 2 | 29 | 105 | 2 | 12.3 | .216 |
| 2016 | Oklahoma City | 7-1 | 2.61 | 16 | 16 | 0 | 0 | 0 | 86.1 | 61 | 29 | 25 | 9 | 1 | 20 | 111 | 1 | 11.6 | .194 |
| | LOS ANGELES-NL | 2-0 | 6.35 | 4 | 4 | 0 | 0 | 0 | 17.0 | 19 | 17 | 12 | 5 | 3 | 7 | 15 | 0 | 7.9 | .288 |
| 2017 | Rays | 1-0 | 0.75 | 3 | 2 | 0 | 0 | 0 | 12.0 | 4 | 1 | 1 | 1 | 1 | 1 | 12 | 1 | 9.0 | .103 |
| | Charlotte | 1-0 | 1.88 | 4 | 3 | 0 | 0 | 0 | 14.1 | 11 | 3 | 3 | 0 | 0 | 9 | 18 | 0 | 11.3 | .216 |
| | Durham | 0-2 | 6.75 | 3 | 3 | 0 | 0 | 0 | 12.0 | 14 | 9 | 9 | 1 | 0 | 6 | 14 | 1 | 10.5 | .292 |
| | TAMPA BAY | 1-0 | 10.13 | 1 | 0 | 0 | 0 | 0 | 2.2 | 4 | 3 | 3 | 1 | 0 | 3 | 2 | 2 | 6.8 | .333 |
| 2018 | TAMPA BAY | | | | | | II. | IJURE | D - DID 1 | IOT PIT | СН | | | | | | | | |
| 2019 | Charlotte | 0-0 | 3.86 | 2 | 2 | 0 | 0 | 0 | 4.2 | 4 | 3 | 2 | 1 | 0 | 3 | 1 | 0 | 1.9 | .250 |
| | Durham | 2-1 | 3.51 | 17 | 13 | 0 | 0 | 1 | 51.1 | 41 | 20 | 20 | 4 | 6 | 27 | 73 | 2 | 12.8 | .219 |
| | TAMPA BAY | 1-0 | 2.25 | 3 | 0 | 0 | 0 | 0 | 4.0 | 3 | 2 | 1 | 0 | 2 | 3 | 7 | 1 | 15.8 | .188 |
| 2020 | CINCINNATI | 0-0 | 18.00 | 5 | 0 | 0 | 0 | 0 | 6.0 | 6 | 12 | 12 | 1 | 0 | 11 | 10 | 0 | 15.0 | .250 |
| 2021 | FCL Red Sox | 0-1 | 9.00 | 2 | 0 | 0 | 0 | 0 | 2.0 | 3 | 2 | 2 | 1 | 0 | 0 | 4 | 0 | 18.0 | .333 |
| | Louisville | 1-1 | 4.63 | 12 | 0 | 0 | 0 | 1 | 11.2 | 8 | 7 | 6 | 1 | 0 | 7 | 19 | 0 | 14.7 | .190 |
| | CINCINNATI | 0-1 | 8.35 | 9 | 2 | 0 | 0 | 0 | 18.1 | 22 | 17 | 17 | 4 | 2 | 11 | 33 | 3 | 16.2 | .289 |
| 2022 | FCL Blue Jays | 0-0 | 0.00 | 1 | 1 | 0 | 0 | 0 | 1.0 | 0 | 0 | 0 | 0 | 0 | 0 | 2 | 0 | 18.0 | .000 |
| | Dunedin | 0-0 | 4.50 | 2 | 0 | 0 | 0 | 0 | 2.0 | 1 | 1 | 1 | 0 | 0 | 1 | 3 | 1 | 13.5 | .143 |
| | Buffalo | 0-0 | 4.35 | 8 | 5 | 0 | 0 | 0 | 10.1 | 10 | 8 | 5 | 2 | 0 | 7 | 15 | 0 | 13.1 | .244 |
| Minor | League Totals | 28-18 | 3.42 | 121 | 93 | 1 | 1 | 2 | 452.0 | 369 | 204 | 172 | 41 | 27 | 160 | 607 | 25 | 12.1 | .220 |
| Ameri | can League Totals | 2-0 | 5.40 | 4 | 0 | 0 | 0 | 0 | 6.2 | 7 | 5 | 4 | 1 | 2 | 6 | 9 | 3 | 12.2 | .250 |
| Nation | nal League Totals | 2-1 | 8.93 | 18 | 6 | 0 | 0 | 0 | 41.1 | 47 | 46 | 41 | 10 | 5 | 29 | 58 | 3 | 12.6 | .283 |
| Major | League Totals | 4-1 | 8.44 | 22 | 6 | 0 | 0 | 0 | 48.0 | 54 | 51 | 45 | 11 | 7 | 35 | 67 | 6 | 12.6 | .278 |

| | | DE | LEÓ | N'S | WO | RLI | D B | ASE | BAL | L CI | LAS | SIC | RE | COR | D | | | | |
|------|-------------|-----|------|-----|----|-----|-----|-----|-----|------|-----|-----|----|-----|----|----|----|------|------|
| YEAR | CLUB | W-L | ERA | G | GS | CG | SH | SV | IP | Н | R | ER | HR | НВ | BB | SO | WP | K/9 | BAA |
| 2017 | Puerto Rico | 1-1 | 0.00 | 1 | 1 | 0 | 0 | 0 | 2.2 | 3 | 0 | 0 | 0 | 0 | 1 | 5 | 0 | 18.8 | .273 |

| | DE LEÓN'S CAREER FIELDING RECORD | | | | | | | | | | |
|----------|----------------------------------|----|----|---|---|----|----|----|--|--|--|
| POSITION | PCT | G | P0 | Α | E | TC | DP | PB | | | |
| Pitcher | .917 | 22 | 5 | 6 | 1 | 12 | 0 | | | | |

| DE LEÓN'S | DE LEÓN'S PROFESSIONAL INJURED LIST HISTORY | | | | | | | | | | |
|-----------------------------|---|-------------------------|--|--|--|--|--|--|--|--|--|
| DATES | INJURY | LEVEL | | | | | | | | | |
| April 5-August 28, 2022 | Right Rotator Cuff Strain | Triple-A Buffalo | | | | | | | | | |
| September 15-28, 2020 | Right Groin Strain | Cincinnati | | | | | | | | | |
| March 27, 2018-July 2, 2019 | Right Elbow Surgery | Tampa Bay | | | | | | | | | |
| June 9-August 4, 2017 | Right Shoulder Strain | Triple-A Durham | | | | | | | | | |
| April 6-May 11, 2017 | Right Forearm Strain | Triple-A Durham | | | | | | | | | |
| May 14-June 7, 2016 | Right Shoulder Impingement | Triple-A Oklahoma City | | | | | | | | | |
| April 7-May 3, 2016 | Right Ankle Sprain | Triple-A Oklahoma City | | | | | | | | | |
| July 17-August 6, 2015 | Right Groin Strain | Double-A Tulsa | | | | | | | | | |
| April 15-24, 2015 | Right Groin Strain | High-A Rancho Cucamonga | | | | | | | | | |

| | | THREE- | HOMER GAMES | S | |
|-----------|-----|-------------------|--------------|-------------------|--------------------|
| TWINS | NO. | PLAYER | DATE | OPPONENT | AT-BATS (AB HR HIT |
| | 1 | Bob Allison | 5-17-63 | at Cleveland | 5 (3-4-5) |
| | 2 | Harmon Killebrew | 9-21-63 (G1) | at Boston | 5 (1-3-5) |
| | 3 | Tony Oliva | 7-3-73 | at Kansas City | 5 (1-3-5) |
| | 4 | Justin Morneau | 7-6-07 (G2) | at Chicago-AL | 5 (1-2-4) |
| | 5 | Max Kepler | 8-1-16 | at Cleveland | 6 (1-2-4) |
| | 6 | Brian Dozier | 9-5-16 | Kansas City | 5 (1-2-5) |
| | 7 | Eddie Rosario | 6-13-17 | Seattle | 5 (1-2-5) |
| | 8 | Byron Buxton | 8-27-17 | at Toronto | 5 (3-4-5) |
| | 9 | Eddie Rosario | 6-3-18 | Cleveland | 5 (1-4-5) |
| | 10 | Max Kepler | 6-6-19 | at Cleveland | 4 (1-2-4) |
| | 11 | Nelson Cruz | 7-25-19 | at Chicago-AL | 5 (1-2-3) |
| | 12 | Nelson Cruz | 8-3-19 | Kansas City | 4 (1-2-4) |
| | 13 | Miguel Sanó | 5-18-21 | Chicago-AL | 4 (2-3-4) |
| OPPONENTS | NO. | PLAYER | DATE | OPPONENT | AT-BATS (AB HR HIT |
| | 1 | Tom McCraw | 5-24-67 | Chicago-AL | 6 (2-4-6) |
| | 2 | loe Lahoud | 6-11-69 | Boston | 5 (1-3-5) |
| | 3 | Bobby Grich | 6-18-74 | at Baltimore | 5 (2-3-4) |
| | 4 | Al Oliver | 5-23-79 | at Texas | 4 (1-3-4) |
| | 5 | Eddie Murray | 8-29-79 (G2) | Baltimore | 5 (3-4-5) |
| | 6 | Jeff Burroughs | 8-14-81 (G2) | Seattle | 4 (1-3-4) |
| | 7 | Doug DeCinces | 8-3-82 | at California | 5 (1-2-3) |
| | 8 | Harold Baines | 9-17-84 | Chicago-AL | 4 (1-3-4) |
| | 9 | Cory Snyder | 5-21-87 | at Cleveland | 4 (1-2-4) |
| | 10 | Joe Carter | 7-19-89 | Cleveland | 5 (1-2-4) |
| | 11 | Dave Winfield | 4-13-91 | California | 6 (1-2-3) |
| | 12 | Dave Henderson | 8-3-91 | at Oakland | 5 (1-2-3) |
| | 13 | Juan Gonzalez | 6-7-92 | at Texas | 4 (1-2-4) |
| | 14 | Darnell Coles | 7-5-94 | Toronto | 5 (2-4-5) |
| | 15 | Ernie Young | 5-10-96 | at Oakland | 5 (1-3-4) |
| | 16 | Gerónimo Berroa | 8-12-96 | at Oakland | 5 (1-2-5) |
| | 17 | Iván Rodriguez | 9-11-97 | at Texas | 4 (2-3-4) |
| | 18 | Edgar Martinez | 5-18-99 | at Seattle | 5 (3-4-5) |
| | 19 | Ellis Burks | 6-19-01 | at Cleveland | 7 (3-4-7) |
| | 20 | Hee-Seop Choi | 6-12-05 | at Los Angeles-NL | 4 (1-4-6) |
| | 21 | Nick Markakis | 8-22-06 | at Baltimore | 4 (1-2-3) |
| | 22 | Evan Longoria | 9-18-08 | at Tampa Bay | 5 (1-3-4) |
| | 23 | José Bautista | 5-15-11 | Toronto | 5 (2-3-4) |
| | 24 | Curtis Granderson | 4-19-12 | at New York-AL | 5 (1-2-3) |
| | 25 | Alex Rodriguez | 7-25-15 | New York-AL | 4 (2-3-4) |
| | 26 | Josh Donaldson | 8-28-16 | at Toronto | 4 (2-3-4) |



OPENING DAY AGE: 28 BORN: 1/17/1995 in South Park PA **RESIDES:** Falling Waters, WV

M.L. SERVICE: 3 years, 38 days OPTIONS USED: 0 of 3

CONTRACT STATUS: Signed thru 2025 w/ club option for '26-'28

PERSONAL: Randy Travis William Dobnak (DAWB-nack)...Twitter: @Dobnak_...Instagram: @dobnak_...wife Aerial...went undrafted out of Division II Alderson Broaddus University (WV) in 2017; Alderson Broaddus baseball retired his number 00 in December 2021...joined the Utica Unicorns of the United Shore Professional Baseball League for six weeks prior to signing with the Twins on July 28, 2017...while pitching for Utica, he earned extra money as an Uber driver with a rating of 4.99/5...had been driving Uber and Lyft since 2017...told MLB.com in 2019, "I have one four-star. I'm hoping it was a mistake. I don't remember doing anything bad"...also just prior to joining the big leagues, Dobnak worked as a consultant for Jordan Tax & Accounting Services in Bethel Park, PA (2017), an accounting clerk at Accountant and Associates in PA (2017), pizza delivery for Italian Village Pizza in South Park, PA (2012-13) and supermarket stocker at Foodland in Pittsburgh (2010-12)...participated in 2019-20 Twins Winter Caravan...he and his wife are very involved with St. Jude's Children's Research Hospital, raising thousands since his arrival in the major leagues in 2019...the couple married in September 2019...during one of Randy's starts leading up to the wedding, word of the couple's wedding registries went viral on social media in Twins Territory and fans purchased several items for the couple on their registry...immediately following this, the Dobnaks added

CAREER HIGHS

IP: 7.0, 9/3/21 at TB SO: 6, 9/25/19 at DET Walks: 3, 6/9/21 vs. NYY CG: - -Low-Hit CG: - -Win-Streak: 5, 7/31-8/22/20



an option to their registry: a direct link to donate funds to St. Jude's Children's Hospital, raising more than \$4,000...that following January, they flew to Memphis to meet with patients and learn more about how to support the St. Jude mission...the couple is very passionate about the cause after Aeriel Dobnak lost a friend to cancer during her freshman year at Alderson Broaddus University...during August/September 2020, with help from Great Lakes Bat Co., the couple managed to raise \$25,000 for St. Jude through T-shirt sales; the shirt has Randy's signature look with a silhouette image of his face with in-game glasses and fu manchu mustache...in September 2021, the Dobnaks took part in the St. Jude virtual 5K walk/run event, helping to raise nearly \$5,000...he and his wife bought their first home over 2020 Christmas in Falling Waters, WV...uses warm-up song "Take Me Home, Country Roads" by John Denver...posted a video on Twitter/Instagram in mid-November 2021 surprising his parents around their birthdays that he would pay off the remaining amount on their mortgage at their home in Pennsylvania.

CAREER HIGHLIGHTS: Made major league debut August 9, 2019 vs. Cleveland, pitching 4.0 scoreless innings of relief...recorded first major league win September 20, 2019 vs. Kansas City...received 2019 Jim Rantz Award for Twins minor league Pitcher of the Year.

POSTSEASON CAREER: 2020: Was on Postseason roster for AL Wild Card Series vs. Houston but did not appear...2019: Started Game 2 of the ALDS October 5, 2019 at New York-AL, allowing four runs on six hits in 2.0 innings pitched...became the fourth rookie pitcher in Twins history (6th occurrence) to start a Postseason game, 18th to ever pitch in one...prior to Dobnak, the last Twins rookie to start in the Postseason was Brian Duensing in 2009 in Game 1 of the ALDS at New York-AL...the two other rookies to start in the Postseason for the Twins: Boof Bonser (Game 2. ALDS vs. OAK in 2006) and Les Straker (3 starts in 1987; Game 3 of ALCS at DET, Game 3 of WS at STL and Game 6 of WS vs. STL).

- Began the season on 60-day Injured List with a right middle finger sprain (placed on March 21, also to make room on the 40-man roster for Ihon Romero).
- Worked out at Twins spring training complex in Fort Myers, Florida all summer...made eight total rehab outings, two with FCL Twins, one with Low-A Fort Myers and five with Triple-A St. Paul.
- Removed from 60-day IL and outrighted off the 40-man roster on September 14.
- Made three starts for Saints after Sept. 14, going 0-1, 2.38 ERA (11.1 IP, 3 ER), eight walks, 12 strikeouts and a .175 (7-for-40) opponent batting average in those outings.
- Overall went 1-2, 4.32 ERA (25.0 IP, 12 ER), 16 walks, 23 strikeouts and a 1.56 WHIP in 11 games (6 starts) in the minors, including rehab.

2021: Spent second spring training with Minnesota and signed a five-year contract extension on March 29 that included club options for 2026,

DOUBLE ZERO

Randy went undrafted out of Division II Alderson Broaddus University, located in Philippi, West Virginia, a two-hour drive south of Pittsburgh, near where he grew up. The University retired his number 00 at halftime of a basketball game on December 4, 2017, while celebrating the five-year reunion of the 2016 GMAC championship baseball team.

'27 and '28...made Twins Opening Day roster for second time in career and began season out of the bullpen...was dealt the loss on Opening Day April 1 at Milwaukee, allowing one unearned run in the bottom of the 10th inning in a Twins 6-5 defeat...went 0-3, 8.16 ERA (14.1 IP, 13 ER) with three walks and 11 strikeouts in seven relief appearances from April 1-May 1 and was optioned to Triple-A St. Paul May 2...made three appearances for the Saints from May 6-16, posting a 3.38 ERA (13.1 IP. 5 ER) and an opponent batting average of .213 (10-for-47), earning a recall by Minnesota May 21...made first start of season May 21 at Cleveland, pitching 6.0 shutout innings with three hits allowed, two walks and five strikeouts, earning his first win of the season in a 10-0 Twins victory... pitched primarily out of the rotation from May 21-June 19 and went 1-3, 7,67 ERA (29.1 IP, 25 ER) in five starts until being placed on the 10-day Injured List with a right middle finger strain June 24... made two starts on rehab assignment, one August 21 for Low-A Fort Myers and the other August 26 for St. Paul; returned and reinstated September 1...made final appearance of season in a start

September 3 at Tampa Bay, setting a career high with 7.0 innings pitched, allowing five earned runs on six hits...placed back on 10-day Injured List September 9 with a right middle finger strain for second time...transferred to 60-day IL September 11...placed on 60-day Injured List with a right middle finger strain March 21, 2022.

2020: Started season in Twins rotation with Jake Odorizzi on the 10-day Injured List (right intercostal strain), Dobnak's first Opening Day roster of career...made first start of season in club's second game July 25 at Chicago-AL, allowing one run on three hits in 4.0 innings pitched and was dealt the loss...posted career-best 13.0-inning scoreless streak from July 25-August 10, the longest individual scoreless streak by a Twins pitcher in 2020...did not allow a home run in first four starts (20.0 innings) until a Hunter Dozier first-inning three-run shot August 16 at Kansas City... allowed just one run in first three starts over a total of 15.0 innings pitched (0.60 ERA) July 25-August 5...won a career-best five consecutive starts July 31-August 22, going 5-0, 1.71 ERA (26.1 IP, 5 ER) with five walks and 13 strikeouts during that span...marked longest win streak by a Twins rookie starter since Tyler Duffey won five-straight decisions from August 15-September 26, 2015...also marked the first time a Twins rookie starter won at least five-straight starts since Francisco Liriano won six starts in a row from June 11-July 8, 2006...tied with Marco Gonzales and Zach Davies for the second-longest streak in baseball, trailing Yu Darvish (7)...streak was snapped August 29 at Detroit, allowing career-highs in hits (12) and earned runs (6) over 4.1 innings pitched in a 8-2 loss...went 1-3, 8.27 ERA (16.1 IP, 15 ER) with six walks and 11 strikeouts in a four-start stretch August 29-September 15...optioned to alternate training site in St. Paul September 16 (Odorizzi reinstated)...allowed just three homers in 46.2 innings on the season...allowed just four longballs in his first 75.0 career innings, good for a 0.48 homers-per-9.0 ratio, best in MLB from his debut on August 9, 2019 through the end of the 2020 season (min 75.0 IP)...induced nine double plays on the season, tied for third most in the AL and tied for fifth most in MLB...induced three in back-to-back starts August 22-29, tying the Twins record (1961-present) for most consecutive starts with at least three GIDPs, shared by eight other pitchers; the last to turn the trick, other than Dobnak, was Mike Pelfrey from June 7-13, 2015...hit two batters in consecutive starts Sept. 8-15, tying the Twins record (Ricky Nolasco, August 26-31, 2014)...ranked first among American League rookies in walks-per-9.0 IP (2.51), tied for first in wins (6) and sixth in innings pitched (46.2)...was on Postseason roster for AL Wild Card Series with Houston but did not appear...named Bill Boni Award winner for Twins Most Outstanding Rookie, an award voted on by the Twin Cities Chapter of the BBWAA.

EMPLOYEE OF THE MONTH

Prior to joining the big leagues, Dobnak worked as a consultant for Jordan Tax & Accounting Services in Bethel Park, PA (2017), an accounting clerk at Accountant and Associates in PA (2017), pizza delivery for Italian Village Pizza in South Park, PA (2012-13) and supermarket stocker at Foodland in Pittsburgh (2010-12).

2019: Made stops at three levels of the Twins minor league system, beginning with High-A Fort Myers. where he would allow one run over four starts (22.1 IP) for a 0.40 ERA...promoted to Double-A Pensacola on May 2 where he went 4-2, 2.57 ERA (66.2 IP, 19 ER) over 11 games (10 starts)...made two stints with Triple-A Rochester, combining to go 4-1, 2.00 ERA (36.0 IP, 8 ER)...earned Twins minor league Pitcher of the Week for the week ending July 28 after making two starts with the Red Wings, going 2-0 with a 1.46 ERA (12.1 IP, 2 ER) with seven hits, a hit batsman, three walks and 10 strikeouts... had contract selected by Minnesota August 8...made major league debut August 9 vs. Cleveland, pitching 4.0 scoreless innings of relief...recorded first major league strikeout, fanning Roberto Pérez... began career with 9.0 scoreless innings until allowing two runs in a start September 8 vs. Cleveland... earned first major league win September 20 vs. Kansas City, allowing one run on three hits in 5.1 innings pitched...pitched 6.0 innings with just one hit allowed September 25 at Detroit, becoming

the second rookie in Twins/Senators franchise history to throw at least 6.0 innings while allowing no more than one batter to reach safely via hit, walk or hit-by-pitch...previous Twins pitcher was Camilo Pascual on September 14, 1954 at Cleveland...Minnesota's 5-1 win that night, paired with Cleveland's loss, allowed the Twins to clinch the AL Central division title...left team following the game on September 26 in Detroit to attend his wedding on September 28 in Maryland Line, MD...started Game 2 of the ALDS October 5, 2019 at New York-AL, allowing four runs on six hits in 2.0 innings pitched...became the fourth rookie in Twins history (6th occurrence) to start a Postseason game, 18th to ever pitch in one...prior to Dobnak, the last Twins rookie to start in the Postseason was Brian Duensing in 2009 in Game 1 of the ALDS at New York-AL...the two other rookies to start in the Postseason for the Twins: Boof Bonser (Game 2, ALDS vs. OAK in 2006) and Les Straker (3 starts in 1987, 1 in ALCS at DET, 2 in WS at/vs. STL)...earned Jim Rantz Award for Twins minor league Pitcher of the Year after combining to go 12-4, 2.07 ERA (135.0 IP, 31 ER) in 24 games (21 starts) across three levels...named starting pitcher on Twins MiLB.com organization All-Star team.

2018: Went 10-5 with a 3.14 ERA with Low-A Cedar Rapids, amassing 129.0 IP, 138 hits, 45 earned runs and an 84/25 SO/BB ratio...finished the year third in the MWL in ERA among qualifying pitchers, tied for third in wins and 10th in innings pitched.

2017: Only pitched in six games (4 starts) between Rookie-Elizabethton and Low-A Cedar Rapids, going 2-0 with a combined 2.43 ERA (33.1 IP, 9 ER) and 23 strikeouts...signed with the Twins on July 28.

AMATEUR CAREER: Spent six weeks playing for the Utica Unicorns of the United Shore Professional Baseball League prior to signing with Twins... in six games with the Unicorns, finished with a 3-0 record in 35.0 innings pitched while allowing just 22 hits, six walks, and had 29 strikeouts... had a 2.31 ERA and WHIP of just 0.80...in 2016 with Alderson-Broaddus College, finished with a 7-3 overall record with five complete games... led the G-MAC in strikeouts with 89 and ranked 43rd in NCAA Division II in strikeouts...opponents hit just .246 against him and allowed only three home runs...prior to 2016 was named as a player to watch by Collegiate Baseball Newspaper...finished with two G-MAC Pitcher of the Week honors in 2016...was also named to the G-MAC First-Team All-Conference team as well as on the CCA All-Midwest region team...following season was named to the Rawlings All-Midwest Region team sponsored by the American Baseball Coaches Association...recorded one no-hitter against Bluefield State with one walk and finished fourth in the NCAA with eight complete games in 2015...during his freshman season, finished with a 6-1 record and two complete games finishing with a 2.02 ERA...gave up just one home run all season and finished with 9.47 strikeouts per game.

PROFESSIONAL: Signed by the Twins as an undrafted free agent on July 28, 2017; signed by scout Bill Milos.


| | DOBNAK'S CAREER FIELDING RECORD | | | | | | | | | | |
|----------|---------------------------------|----|----|----|---|----|----|----|--|--|--|
| POSITION | PCT | G | P0 | Α | E | TC | DP | PB | | | |
| Pitcher | .958 | 33 | 9 | 14 | 1 | 24 | 0 | | | | |

| | DOBNAK'S DIVISION SERIES RECORD | | | | | | | | | | | | | | | | | | |
|------|---------------------------------|-----|-------|---|----|----|----|----|-----|---|---|----|----|----|----|----|----|-----|------|
| YEAR | OPPONENT | W-L | ERA | G | GS | CG | SH | SV | IP | Н | R | ER | HR | HB | BB | SO | WP | K/9 | BAA |
| 2019 | New York-AL | 0-1 | 18.00 | 1 | 0 | 0 | 0 | 0 | 2.0 | 6 | 4 | 4 | 0 | 0 | 2 | 0 | 0 | 0.0 | .545 |

| | | | | D | OBN | IAF | ('S I | PIT | CHIN | G R | ECC | ORD | | | | | | | |
|-------|---------------|-------|------|----|-----|-----|-------|-----|-------|-----|-----|-----|----|----|----|-----|----|------|------|
| YEAR | CLUB | W-L | ERA | G | GS | CG | SHO | SV | IP | Н | R | ER | HR | НВ | BB | SO | WP | K/9 | BAA |
| 2017 | Elizabethton | 2-0 | 2.39 | 5 | 3 | 0 | 0 | 1 | 26.1 | 19 | 7 | 7 | 3 | 1 | 6 | 22 | 0 | 2.1 | .198 |
| | Cedar Rapids | 0-0 | 2.57 | 1 | 1 | 0 | 0 | 0 | 7.0 | 6 | 2 | 2 | 0 | 0 | 1 | 1 | 0 | 1.3 | .240 |
| 2018 | Cedar Rapids | 10-5 | 3.14 | 24 | 20 | 1 | 0 | 0 | 129.0 | 138 | 51 | 45 | 6 | 4 | 25 | 84 | 3 | 5.9 | .274 |
| 2019 | Fort Myers | 3-0 | 0.40 | 4 | 4 | 0 | 0 | 0 | 22.1 | 18 | 1 | 1 | 0 | 1 | 4 | 14 | 0 | 5.6 | .225 |
| | Pensacola | 4-2 | 2.57 | 11 | 10 | 1 | 0 | 0 | 66.2 | 58 | 23 | 19 | 6 | 2 | 6 | 61 | 2 | 8.2 | .231 |
| | Rochester | 5-2 | 2.15 | 9 | 7 | 0 | 0 | 0 | 46.0 | 28 | 12 | 11 | 0 | 2 | 18 | 34 | 3 | 6.7 | .175 |
| | MINNESOTA | 2-1 | 1.59 | 9 | 5 | 0 | 0 | 1 | 28.1 | 27 | 9 | 5 | 1 | 3 | 5 | 23 | 0 | 7.3 | .245 |
| 2020 | MINNESOTA | 6-4 | 4.05 | 10 | 10 | 0 | 0 | 0 | 46.2 | 50 | 21 | 21 | 3 | 4 | 13 | 27 | 0 | 5.2 | .278 |
| 2021 | Fort Myers | 0-0 | 0.00 | 1 | 1 | 0 | 0 | 0 | 3.0 | 0 | 0 | 0 | 0 | 0 | 0 | 5 | 0 | 15.0 | .000 |
| | St. Paul | 0-1 | 3.00 | 4 | 4 | 0 | 0 | 0 | 18.0 | 15 | 6 | 6 | 0 | 1 | 10 | 13 | 0 | 6.5 | .234 |
| | MINNESOTA | 1-7 | 7.64 | 14 | 6 | 0 | 0 | 1 | 50.2 | 66 | 44 | 43 | 11 | 1 | 12 | 27 | 2 | 4.8 | .310 |
| 2022 | FCL Twins | 0-0 | 0.00 | 2 | 2 | 0 | 0 | 0 | 3.0 | 4 | 0 | 0 | 0 | 0 | 0 | 4 | 0 | 12.0 | .308 |
| | Fort Myers | 0-0 | 0.00 | 1 | 1 | 0 | 0 | 0 | 2.0 | 1 | 0 | 0 | 0 | 0 | 0 | 0 | 0 | 0.0 | .143 |
| | St. Paul | 1-2 | 5.40 | 8 | 3 | 0 | 0 | 0 | 20.0 | 18 | 12 | 12 | 3 | 2 | 16 | 19 | 1 | 8.6 | .240 |
| Minor | League Totals | 25-12 | 2.70 | 70 | 56 | 2 | 0 | 1 | 343.1 | 305 | 114 | 103 | 18 | 13 | 86 | 257 | 9 | 6.7 | .238 |
| Major | League Totals | 9-12 | 4.94 | 33 | 21 | 0 | 0 | 2 | 125.2 | 143 | 74 | 69 | 15 | 8 | 30 | 77 | 2 | 5.5 | .284 |

| DOBNAK'S PROFESSIONAL INJURED LIST HISTORY | | | | | | | | | |
|--|----------------------------|--------------------|--|--|--|--|--|--|--|
| DATES | INJURY | LEVEL | | | | | | | |
| March 21-September 14, 2022 | Right Middle Finger Sprain | Minnesota | | | | | | | |
| September 9-end of 2021 season | Right Middle Finger Strain | Minnesota | | | | | | | |
| June 24-September 1, 2021 | Right Middle Finger Strain | Minnesota | | | | | | | |
| April 12-22 2018 | Left Groin Strain | Low-A Cedar Rapids | | | | | | | |

| DATE | INN | TWINS OPPONENT | PLAYERS | BATT |
|--------------------|-------------|-------------------|----------------------------------|-------------------|
| August 18, 1966 | 2nd | California | Rollins-Toyar-Killebrew | Malzo |
| September 10, 1968 | 5th | Cleveland | Rollins-Carew-Allison | Hort |
| July 25, 1976 | 1st | at Chicago-AL | Borgmann-Gómez | Sto |
| May 29, 1982 | 2nd | New York-AL | Butera-Gaetti-Hrbek-Felton | Smal |
| August 8, 1983 | 4th | at California | Gaetti-Castino-Hrbek | Ro. Jacks |
| July 19, 1984 | 4111 2nd | at New York-AL | Gaetti-Teufel-Hrbek | Ru. Jacks Cero |
| April 5, 1988 | 211u 8th | at New York-AL | Gaetti-Lombardozzi-Hrbek | Santa |
| August 8, 1988 | 4th | Cleveland | Gladden-Lombardozzi-Tirbek | Car |
| July 17, 1990* | 4th | at Boston | Gaetti-Newman-Hrbek | Brunans |
| July 17, 1990 | 8th | at bustuii | Gaetti-Newman-Hrbek | Re |
| May 27, 2006 | 8th | Seattle | Castillo-Morneau-Batista | Johiii |
| June 1, 2017 | 4th | at Los Angeles-AL | Sanó-Dozier-Mauer | Ma |
| July 22, 2019 | 4(II 1st | New York-AL | Arraez-Schoop-Sanó | Encarnaci |
| August 7, 2019 | 3rd | Atlanta | Sanó-Schoop-Cron | Flow |
| June 6, 2021 | 3rd | at Kansas City | Sanó-Simmons-Gordon | Lor |
| July 4, 2022** | 7th | at Chicago-AL | Buxton-Urshela** | Polic |
| August 22, 2022 | 4th | vs. Texas | Miranda-Correa | Lo |
| August 22, 2022 | 4111 | | | LU |
| | | OPPONENT | • | |
| DATE | INN | OPPONENT | PLAYERS | BATT |
| June 3, 1968 | 8th | at New York-AL | Womack-Cox-Mantle | Roseb |
| June 27, 1972 | 4th | California | Spencer-McMullen-Alomar-Cardenas | J. Nett |
| June 7, 1976 | 5th | at Cleveland | Thomas-Duffy-Howard | Wyneg |
| July 23, 1977 | 6th | California | Mulliniks-Remy-Solaita | Bosto |
| September 8, 1996 | 6th | California | Howell-Hudler-Snow | Coon |
| May 14, 2006 | 6th | Chicago-AL | Konerko-Iguchi-Uribe | Casti |
| August 27, 2007 | 7th | at Cleveland | Blake-Cabrera-Martinez | Redmo |
| August 21, 2012 | 5th | at Oakland | Donaldson-Rosales-Carter | Plou |



RHP

H/W: 6-5/259 B/T: R/R
OPENING DAY AGE: 25
BORN: 1/8/1998 in Esperanza, DR
RESIDES: Esperanza, DR

ACQUIRED: Trade with ARI, 7/27/18
M.L. SERVICE: 1 year
OPTIONS USED: 2 of 3
CONTRACT STATUS: Signed thru 2023

PERSONAL: Jhoan Manuel Duran (pronounced jo-AHN doo-RAHN)...Twitter: @JhoanDuran14...Instagram: @jhoan_duran59...earned high school equivalency diploma on January 29, 2020 after a two-year course of study to become part of the second graduating class of the Twins' baseball academy in the Dominican Republic...participated in 2023 TwinsFest at Target Field in January.

CAREER HIGHLIGHTS: Made major league debut on April 8, 2022 vs. Seattle...led baseball in 2022 in pitches of at least 100 miles-per-hour with 392...led baseball in average four-seam fastball velocity (100.8 mph), splitter velocity (96.4 mph) and second in curveball velocity (87.8 mph); entering 2022 season, Twins pitchers had combined to throw just 30 pitches of 100-plus in the Statcast Era Uorge Alcala had the most with 15 from 2020-21)...given 2022 Joseph W. Haynes Award as Twins Pitcher of the Year and the Bill Boni Award as Twins Most Outstanding Rookie, both awards voted on by the Twin Cities Chapter of the BBWAA... ranked as sixth-best prospect in Twins system by MLB.com, entering 2022...ranked as fifth-best prospect and best fastball in Twins system by Baseball America and Twins fifth-best prospect by MLB.com in 2020... entering 2019 as the seventh-best prospect in the Twins system by Baseball America...finished 2019 ranked as ninth-best prospect in Twins system by MLB.com...added to Twins 40-man roster November 20, 2019...

CAREER HIGHS

IP: 2.0, 10x, last 9/7/22 at NYY (1)

S0: 5, 5/7/22 vs. OAK

Walks: 2, 7/26/22 at MIL

CG: -Low-Hit CG: -Save-Streak: 8, 5/2-present

2022 MLB LEADERS

PITCHES THROWN 100-PLUS MPH IN 2022

3. Jordan Hicks, STL.....

4. Ryan Helsley, STL.....

5. Andrés Muñoz, SEA.....

337

274

237

209

1. Jhoan Duran, MIN......

2. Hunter Greene, CIN

ranked as sixth-best prospect and best changeup in Twins system by Baseball America following 2019 season...traded to Minnesota from Arizona along with outfielders Ernie De La Trinidad and Gabriel Maciel on July 27, 2018 in exchange for Eduardo Escobar.

2022-

- Made Twins Opening Day roster for first time in career and spent season in bullpen; used all season in high-leverage situations.
- Made major league debut on Opening Day April 8 vs. Seattle, pitching 2.0 shutout innings with one walk and four strikeouts...recorded first career strikeout, fanning Mitch Haniger...started the outing with a single and a walk, then struck out the next three batters.
- Earned first career save May 2 at Baltimore, pitching 1.0 scoreless inning with one strikeout in a Twins 2-1 victory.
- * Set season-high with five strikeouts in 2.0 innings pitched May 7 vs. Oakland.
- * Earned first career win on July 13 vs. Milwaukee, pitching 1.0 scoreless inning in a Twins 4-1 victory.
- * Struck out at least one batter in season-long 13-straight appearances from July 16-August 19.
- * 23 of final 26 appearances on season were scoreless from July 13-September 27 (0.94 ERA).
- Threw a 'splinker' 100.8 mph during an at-bat to Alex Verdugo August 29 vs. Boston, the fastest off-speed pitch in major league history... the result was a strikeout of Verdugo.
- Threw a pitch 103.8 mph September 27 vs. Chicago-AL, the result being a foul ball by Elvis Andrus...was tied for sixth-fastest pitch thrown in baseball on season and fastest ever by a Twin.
- Posted an 11.8 strikeouts-per-9.0 IP ratio, the 15th-best in the AL, fourth among AL rookies...struck out at least one batter in 45 of 57 appearances and multiple batters in 30 appearances.
- * Held left-handed hitters to a .204 average, compared to .209 vs. right-handed hitters.
- Went eight-for-eight in save opportunities...one of three pitchers in baseball to convert 100% of saves (minimum 8 save opps), joining Aroldis Chapman (NYY, 9-for-9) and Pete Fairbanks (TB, 8-for-8).
- Ranked sixth among AL relievers in ERA (1.86) and 12th in baseball...ranked third among AL relievers in strikeouts (89) and eighth in baseball.
- * Ranked tied for fourth among all rookies in baseball in saves (8) and fourth in holds (18).
- Was one of four pitchers in baseball with at least eight saves and 18 holds, joining Devin Williams (MIL), Rafael Montero (HOU), John Schreiber (BOS) and Jason Adam (TB)...became first pitcher in club history to do so.
- Tied Doug Corbett (1980) for most strikeouts by a rookie reliever in club history with 89.
- * Ranked second in club history in saves among rookies with eight, trailing only Doug Corbett's 1980 total of 23.
- Became the 17th rookie in American League/National League history with at least eight saves and a save percentage of 100.0 in a single season, first in the majors since Hisanori Takahashi (8 SV) for New York-NL in 2010 and first in AL since Tippy Martinez (10 SV) for New York-AL/Baltimore in 1976.
- Led baseball in pitches of at least 100 miles-per-hour with 392...led baseball in average four-seam fastball velocity (100.8 mph), splitter

TWINS All-TIME LEADERS

SINGLE-SEASON K/9.0 IP (MIN. 50 IP)

1. Tyler Duffey, 2019 12.8

4. Joe Nathan, 2005......12.1

5. Emilio Pagan, 2022 12.0

velocity (96.4 mph) and second in curveball velocity (87.8 mph)...entering season, Twins pitchers had combined to throw just 30 pitches of 100-plus in the Statcast Era (Jorge Alcala had the most with 15 from 2020-21).

- * Threw 93 pitches of 102 mph-or-faster, the most in baseball...threw 10 pitches at 103 mphor-faster, also most,
- Posted a 34.9 swing-and-miss percentage, the 12th best in baseball (minimum 1.000 pitches thrown)...posted a 37.8 chase percentage, ranking in the 98th percentile in baseball.
- * Posted a 33.5 strikeout percentage, ranking in the 96th percentile of MLB...posted a 4.5 barrel 6. Jhoan Duran, 2022...... percentage, ranking in the 90th percentile of MLB.
- Posted an opponent batting average of .120 (10-for-83) with 45 strikeouts on his curveball (321 pitches)...curve had a 49.7 whiff percentage.
- · Given Joseph W. Haynes Award as Twins Pitcher of the Year and the Bill Boni Award as Twins Most Outstanding Rookie, both awards voted on by the Twin Cities Chapter of the BBWAA...became the third pitcher to win both awards in the same season, joining Doug Corbett (1980) and Scott Diamond (2012).
- * Named to MLB.com/MLB Pipeline's 2022 All-Rookie Second Team.

2021: Pitched in Twins spring training for second consecutive season and optioned to alternate training site March 14...appeared in five games for Triple-A St. Paul, making four starts and totaling 16.0 innings pitched from May 22-June 15 before being shut down for the season, experiencing a right elbow strain...placed on 7-day Injured List on June 20...pitched in the Instructional League in Fort Myers, FL during October...ranked as the 10th-best prospect in the Twins system by Baseball America following the season.

2020: Added to 60-man Player Pool and spent season at alternate training site in St. Paul, MN...ranked fifth-best prospect and best fastball in Twins system by Baseball America...ranked Twins fifth-best prospect by MLB.com.

2019: Entered season ranked the seventh-best prospect in the Twins system by Baseball America...began season with Single-A Fort Myers... named Twins minor league Pitcher of the Week June 2, making one start for the Miracle, allowing one run on two hits in 6.0 innings pitched with 14 strikeouts...promoted to Double-A Pensacola July 25...recorded double-digit strikeout totals in three starts: 14 on May 26 at Daytona, 11 on June 18 at Charlotte and 11 on August 23 vs. Jackson...combined to go 5-12, 3.76 ERA (115.0 IP, 48 ER) with 40 walks, 136 strikeouts and a .230 opponent batting average in 23 games (22 starts) at both levels combined...held right-handed batters to a .183 average and left-handed batters to a .293 average...finished season ranked as ninth-best prospect in Twins system by MLB.com...added to Twins 40-man roster November 20... ranked as sixth best prospect and best changeup in Twins system by Baseball America following the season.

| TWINS PITCHING L | |
|---------------------------|------------|
| AVERAGE FASTBALL VELOCITY | SINCE 2018 |
| (MINIMUM 1,000 PIT | |
| 1. Jhoan Duran | 100.8 |
| 2. Brusdar Graterol | 99.0 |
| 3. Trevor Megill | 98.1 |
| 4. Jorge López | 97.4 |
| 5. Jorge Alcala | 97.1 |

2018: Began season with Single-A Kane County (Arizona), appearing in 15 games...traded to Minnesota along with outfielders Ernie De La Trinidad and Gabriel Maciel on July 28 in exchange for Eduardo Escobar; assigned to Single-A Cedar Rapids...in his first start with the Kernels on July 30, threw 7.0 scoreless and hitless innings while walking one and striking out eight...named Twins Minor League Pitcher of the Week and Midwest League Pitcher of the Week for the week of July 29-August 5, went 1-0, 2.03 ERA (13.1 IP, 3 ER) with 17 strikeouts in two starts.

2017: Split season between AZL Diamondbacks and Single-A Hillsboro...named Northwest League Pitcher of the Week for the week of August 20... earned the win in his only start after shutting out Eugene on one hit and one walk with five strikeouts over 7.0 innings.

2016: Split second professional season between AZL Diamondbacks and Rookie-Missoula, combining to go 1-3, 4,96 ERA (32,2 IP, 18 ER) with 10 walks and 22 strikeouts in seven games.

2015: Began professional career with DSL Diamondbacks, ranking second on club in innings pitched (63.2).

PROFESSIONAL: Signed by Arizona as undrafted free agent December 13, 2014; signed by scouts Junior Noboa and José Ortiz.

| | DURAN'S PITCHING RECORD | | | | | | | | | | | | | | | | | | |
|-------|-------------------------|-------|------|-------|--------|-------|-------|------|----------|--------|--------|---------|-------|----|-----|-----|----|------|------|
| YEAR | CLUB | W-L | ERA | G | GS | CG | SH | SV | IP | Н | R | ER | HR | НВ | BB | SO | WP | K/9 | BAA |
| 2015 | DSL Diamondbacks | 4-1 | 3.25 | 12 | 12 | 0 | 0 | 0 | 63.2 | 62 | 29 | 23 | 1 | 9 | 22 | 44 | 3 | 6.2 | .263 |
| 2016 | AZL Diamondbacks | 1-2 | 5.85 | 4 | 4 | 0 | 0 | 0 | 20.0 | 24 | 13 | 13 | 1 | 3 | 5 | 13 | 0 | 5.9 | .312 |
| | Missoula | 0-1 | 3.55 | 3 | 3 | 0 | 0 | 0 | 12.2 | 14 | 9 | 5 | 1 | 0 | 5 | 9 | 4 | 6.4 | .250 |
| 2017 | AZL Diamondbacks | 0-2 | 7.15 | 3 | 3 | 0 | 0 | 0 | 11.1 | 19 | 13 | 9 | 0 | 0 | 4 | 13 | 1 | 10.3 | .352 |
| | Hillsboro | 6-3 | 4.24 | 11 | 11 | 0 | 0 | 0 | 51.0 | 44 | 28 | 24 | 5 | 5 | 17 | 36 | 6 | 6.4 | .228 |
| 2018 | Kane County | 5-4 | 4.73 | 15 | 15 | 0 | 0 | 0 | 64.2 | 69 | 41 | 34 | 6 | 3 | 28 | 71 | 4 | 9.9 | .268 |
| | Cedar Rapids | 2-1 | 2.00 | 6 | 6 | 0 | 0 | 0 | 36.0 | 19 | 11 | 8 | 2 | 1 | 10 | 44 | 3 | 11.0 | .154 |
| 2019 | Fort Myers | 2-9 | 3.23 | 16 | 15 | 0 | 0 | 0 | 78.0 | 63 | 29 | 28 | 5 | 4 | 31 | 95 | 9 | 11.0 | .224 |
| | Pensacola | 3-3 | 4.86 | 7 | 7 | 0 | 0 | 0 | 37.0 | 34 | 20 | 20 | 2 | 3 | 9 | 41 | 4 | 10.0 | .243 |
| 2020 | | | | SF | PENT S | EASON | AT AL | TERN | ATE TRAI | NING S | ITE IN | ST. PAU | L, MN | | | | | | |
| 2021 | St. Paul | 0-3 | 5.06 | 5 | 4 | 0 | 0 | 0 | 16.0 | 16 | 9 | 9 | 1 | 0 | 13 | 22 | 5 | 12.4 | .258 |
| 2022 | MINNESOTA | 2-4 | 1.86 | 57 | 0 | 0 | 0 | 8 | 67.2 | 50 | 15 | 14 | 6 | 4 | 16 | 89 | 6 | 11.8 | .207 |
| Minor | League Totals 2 | 23-29 | 3.99 | 82 | 80 | 0 | 0 | 0 | 390.1 | 364 | 202 | 173 | 24 | 28 | 144 | 388 | 39 | 8.9 | .246 |
| Major | League Totals | 2-4 | 1.86 | 57 | 0 | 0 | 0 | 8 | 67.2 | 50 | 15 | 14 | 6 | 4 | 16 | 89 | 6 | 11.8 | .207 |
| | | | | 115.4 | | | | | | - | | =00 | | | | | | | |

| | DURAN'S CAREER FIELDING RECORD | | | | | | | | | | | | | | |
|----------|--------------------------------|----|----|---|---|----|----|----|--|--|--|--|--|--|--|
| POSITION | PCT | G | P0 | Α | E | TC | DP | PB | | | | | | | |
| Pitcher | .857 | 57 | 1 | 5 | 1 | 7 | 1 | _ | | | | | | | |

| DURAN | N'S PROFESSIONAL INJURI | ED LIST HISTORY |
|----------------------------|-------------------------|-------------------|
| DATES | INJURY | LEVEL |
| June 20-end of 2021 season | Right Elbow Strain | Triple-A St. Paul |

RHP

H/W: 6-3/217 B/T: R/R
OPENING DAY AGE: 24
BORN: 3/21/1999 in St. Amant, LA
RESIDES: Sorrento, LA

ACQUIRED: 3rd RD, 2017 MLB Draft
M.L. SERVICE: None
OPTIONS USED: 1 of 3
CONTRACT STATUS: Signed thru 2023

PERSONAL: Blayne Chanlar Enlow....Twitter: @Blayneenlow22...Instagram: @blayne_enlow...2017 graduate of St. Amant High School in St. Amant, LA...before sophomore season of high school, he broke an ankle in a car accident...returned as a junior and went 6-4 with a 1.54 ERA and 93 strikeouts in 63.2 innings pitched...rated as the 33rd-best prospect in the draft by Baseball America...named a 2017 Rawlings-Perfect Game First-Team All-American and Southeast All-Region First Team...pitched for the U.S. National Team in 2016 and helped them to a gold medal in the Pan-American Games with a 13.0-screens sinning streak...committed to attend Louisiana State University to play baseball for the Tigers but signed with Minnesota after the 2017 Draft...drives a 2017 Maserati Levante, which was featured on Alex Kirilloff's car-focused Instagram account (@automobileathlete) on February 2022.

2022:

- Optioned from Twins spring training to Double-A Wichita March 23 and did not pitch until May, while recovering from Tommy John surgery
 on right elbow.
- Made one rehab appearance with Low-A Fort Myers May 7, pitching 1.2 innings and was reinstated from IL May 14.
- Began his season in a starting role through early August but transitioned to a bullpen role for the Wind Surge to finish season.
- Posted a 1.38 ERA (13.0 IP, 2 ER) with five walks and 14 strikeouts in four July games (3 starts).
- Did not allow a home run in final 17 games from July 2-September 17 (33.1 IP).
- # Held left-handed batters to a .242 batting average, compared to .304 vs. right-handed batters.
- * Named 24th-best prospect in Twins organization by MLB.com after season.
- Designated for release or assignment on January 6 to create 40-man roster space for Oliver Ortega, whom the Twins claimed off waivers from Los Angeles-AL.

2021: Started three games for High-A Cedar Rapids from May 6-18, going 1-1, 1.84 ERA (14.2 IP, 3 ER) with six walks and 23 strikeouts...struck out 10 batters over 5.2 innings pitched May 18 vs. Beloit...marked a minor league single-game career high in strikeouts...placed on 7-day Injured List with a right elbow strain May 26...returned to Fort Myers to begin rehabbing but was diagnosed with a torn UCL and underwent Tommy John surgery in June, ending his season...transferred to 60-day IL June 21...added to Twins 40-man roster November 19...ranked as 20th-best prospect in Twins system by MLB.com, entering 2022.

2020: Ranked as the 10th-best prospect in the Twins farm system by MLB.com...did not pitch due to minor league season cancellation (COVID-19).

2019: Entered season ranked the ninth-best prospect in the Twins system by Baseball America...split the year between Low-A Cedar Rapids and High-A Fort Myers, going 8-7, 3.82 ERA (110.2 IP, 47 ER), 38 walks and 95 strikeouts in 21 games (20 starts)...placed on 7-day Injured List from August 11-23 with a left hamstring strain.

2018: Was on the 7-day IL twice, once from April 22-May 5 with a lower back strain and again from June 7-16 with a left ankle sprain...had career-best 6.0 shutout innings with one hit and six strikeouts against Kane County on May 24...was MLB.com's eighth-best Twins prospect.

2017: Began professional career with GCL Twins...ranked the ninth-best prospect in the Twins system by Baseball America entering 2018.

PROFESSIONAL: Selected by Minnesota in third round (76th overall) of 2017 First-Year Player Draft; signed by scout Greg Runser.

| | ENLOW'S PITCHING RECORD | | | | | | | | | | | | | | | | | | |
|-------|-------------------------|-------|-------|----|----|----|----|-------|----------|-------|------|-----|----|----|-----|-----|----|------|------|
| YEAR | CLUB | W-L | ERA | G | GS | CG | SH | SV | IP | Н | R | ER | HR | HB | BB | SO | WP | K/9 | BAA |
| 2017 | GCL Twins | 3-0 | 1.33 | 6 | 1 | 0 | 0 | 0 | 20.1 | 10 | 4 | 3 | 1 | 2 | 4 | 19 | 0 | 8.4 | .141 |
| 2018 | Cedar Rapids | 3-5 | 3.26 | 20 | 17 | 0 | 0 | 1 | 94.0 | 94 | 40 | 34 | 4 | 11 | 35 | 71 | 7 | 6.8 | .263 |
| 2019 | Cedar Rapids | 4-3 | 4.57 | 8 | 8 | 0 | 0 | 0 | 41.1 | 42 | 24 | 21 | 4 | 2 | 15 | 44 | 6 | 9.6 | .250 |
| | Fort Myers | 4-4 | 3.38 | 13 | 12 | 0 | 0 | 0 | 69.1 | 61 | 31 | 26 | 4 | 6 | 23 | 51 | 5 | 6.6 | .237 |
| 2020 | | | | | | | N | 0 SEA | SON - DI | D NOT | PLAY | | | | | | | | |
| 2021 | Cedar Rapids | 1-1 | 1.84 | 3 | 3 | 0 | 0 | 0 | 14.2 | 13 | 4 | 3 | 1 | 0 | 6 | 23 | 1 | 14.1 | .250 |
| 2022 | Fort Myers | 0-0 | 16.20 | 1 | 1 | 0 | 0 | 0 | 1.2 | 5 | 7 | 3 | 1 | 0 | 1 | 1 | 0 | 5.4 | .417 |
| | Wichita | 1-3 | 4.40 | 24 | 10 | 0 | 0 | 3 | 57.1 | 60 | 33 | 28 | 4 | 1 | 30 | 64 | 4 | 10.1 | .270 |
| Minor | League Totals | 16-16 | 3.56 | 75 | 52 | 0 | 0 | 4 | 298.2 | 285 | 143 | 118 | 19 | 22 | 114 | 273 | 23 | 8.2 | .250 |

| ENLOW'S | PROFESSIONAL INJURED LIS | T HISTORY |
|---------------------------|-----------------------------------|---------------------|
| DATES | INJURY | LEVEL |
| July 11-26, 2022 | COVID-19 | Double-A Wichita |
| April 8-May 14, 2022 | Recovering from Right UCL Surgery | Double-A Wichita |
| May 26-end of 2021 season | Right Elbow Strain | High-A Cedar Rapids |
| August 11-23, 2019 | Left Hamstring Strain | High-A Fort Myers |
| June 6-16, 2018 | Left Ankle Sprain | Low-A Cedar Rapids |
| April 21-May 5, 2018 | Back Strain | Low-A Cedar Rapids |

| | TWINS BIRT | HDAYS | |
|--|--|--|--|
| JANUARY January 8, 1998 January 8, 1996 January 17, 1995 January 24, 1995 January 26, 1992 January 31, 1987 | PLAYER (OPENING DAY AGE) Jhoan Duran (25) Chris Paddack (27) Randy Dobnak (28) Mark Contreras (28) Kyle Garlick (31) Caleb Thielbar (36) | AUGUST August 7, 1992 August 17, 1990 August 21, 1989 August 21, 1990 SEPTEMBER | PLAYER (OPENING DAY AGE) José De León (30) Kyle Farmer (32) Elliot Soto (33) Christian Vázquez (32) |
| FEBRUARY February 10, 1993 February 10, 1993 February 13, 1999 February 14, 2001 February 24, 1995 February 26, 1997 | Jorge López (30) Max Kepler (30) Gilberto Celestino (24) Brooks Lee (22) Chance Sisco (28) Trevor Larnach (26) | September 17, 1998 September 22, 1994 September 27, 2000 September 29, 1994 OCTOBER October 1, 1996 October 2, 1996 | Jordan Balazovic (24) Carlos Correa (28) Simeon Woods Richardson (22) Tyler Mahle (28) David Bañuelos (26) Oliver Ortega (26) |
| MARCH March 7, 1996 March 21, 1999 March 23, 1999 March 26, 1991 | Pablo López (27) Blayne Enlow (24) Austin Martin (24) Michael A. Taylor (32) | October 3, 1991 October 11, 1992 October 11, 1996 October 24, 1995 October 26, 1989 October 29, 1990 | Brock Stewart (31) Grayson Greiner (30) Josh Winder (26) Nick Gordon (27) Danny Coulombe (33) Tyler White (32) |
| APRIL April 11, 1988 April 12, 1996 April 18, 1996 April 24, 1997 April 24, 1997 April 30, 1999 | Kenta Maeda (34) Dennis Santana (26) Andrew Bechtold (26) Willi Castro (25) Jovani Moran (25) Edouard Julien (23) | NOVEMBER November 7, 1989 November 9, 1997 November 19, 1993 November 21, 1988 November 22, 1994 November 23, 1996 | Sonny Gray (33) Alex Kirilloff (25) Joey Gallo (29) Ryan LaMarre (34) Griffin Jax (28) Chris Williams (26) |
| MAY May 7, 1991 May 10, 1998 May 23, 1996 JUNE June 3, 1997 June 4, 1999 June 5, 1996 June 5, 1996 June 9, 1992 June 10, 1995 June 10, 1995 June 20, 2000 | Emilio Págan (31) Cody Laweryson (24) Michael Helman (26) Ryan Jeffers (25) Aaron Sabato (23) Royce Lewis (23) Joe Ryan (26) Tony Wolters (30) Patrick Murphy (27) Ronny Henriquez (22) | DECEMBER December 5, 1993 December 9, 1997 December 12, 1997 December 14, 1997 December 17, 1997 December 17, 1987 December 18, 1993 December 22, 1995 List includes non-roste | Trevor Megill (29) Louie Varland (25) Matt Wallner (25) Matt Canterino (25) Brent Headrick (25) Donovan Solano (35) Byron Buxton (29) Austin Schulfer (27) |
| JULY July 1, 1992 July 1, 1999 July 5, 1993 July 12, 1995 July 17, 1997 July 28, 1995 | Jose Miranda (24) Aaron Sanchez (30) Jair Camargo (23) Jorge Polanco (29) Bailey Ober (27) Cole Sands (25) Jorge Alcala (27) | | |

IF

H/W: 6-0/202 B/T: R/R OPENING DAY AGE: 32 BORN: 8/17/1990 in Atlanta, GA RESIDES: Atlanta, GA ACQUIRED: Trade with CIN, 11/18/22
M.L. SERVICE: 4 years, 129 days
OPTIONS USED: 2 of 3
CONTRACT STATUS: Signed thru 2023

PERSONAL: James Kyle Farmer...Instagram: @kFarm17...Instagram: kyle_farmer...wife, Courtney, and son, McCoy (born September 2021)...attended Marist High School in Atlanta, where he played baseball and football...at the University of Georgia appeared in 212 games, including 211 starts at shortstop, and hit .308 with 63 doubles, seven triples, 18 home runs, 168 RBl and 11 stolen bases...established the career record for fielding percentage by a Georgia shortstop (.968 in 1,045 total chances) and the single-season record for fielding percentage by a Bulldog shortstop (.978 in 2013)...ranks among Georgia's all-time leaders in games played, total bases, at-bats, hits, doubles and RBl...as a junior and senior at UGA was named to the Athletic Director's Academic Honor Roll...in the hit movie The Blind Side made a cameo appearance as a high school quarterback...for the Reds, wore uniform #52 in 2019 and 2020, then switched to #17 after he was re-signed as a free agent prior to the 2021 season...favorite thing to do in the offseason is hund and fish...most influential person in his life is his father...favorite sport other than baseball is football (UGA Bulldog football)...his best friend from another team is pitcher Alex Wood...favorite vacation destination is the Bahamas...favorite opposing ballpark to play in is Wrigley Field...go-to karaoke song is Livin' on a Prayer by Bon Jovi...favorite TV show is Entourage...go-to pre-game meal is PB&J...participated in 2023 TwinsFest at Target Field in January.

CAREER HIGHLIGHTS: Twins are third organization (Los Angeles-NL - 2013-18 & Cincinnati - 2019-22)...in 2022 received from the local chapter of the Baseball Writers' Association of America the Ernie Lombardi Award as the Reds' Most Valuable Player and the Joe Nuxhall Good Guy Award...in 2022 was the Reds' recipient

Hits: 4, 3x, last 6/11/22 at STL RBI: 5, 2x, last 5/26/22 vs. CHC HR: 2, 5/26/22 vs. CHC GS: 9/26/21 vs. WAS SB: 1, 11x, last 6/7/22 vs. ARI Hit-Streak: 10, 2x, last 8/10-21/21 WALK-OFF HITS/PA 7/30/17 vs. SF (2B) MULTI-HR GAMES 6/26/22 vs. CHC

CAREER HIGHS

of the MLBPAA's Heart & Hustle Award...in 2021 established single-season franchise records for fewest errors (5) and highest fielding average (.988) by a shortstop...Reds Hall of Famer Dave Concepcion (1984) and José Iglesias (2019) shared the single-season club record for fewest errors in a season at that position (9), while Concepcion held the mark for highest fielding average in a season by a shortstop (.986, 1977)...on August 8, 2019 vs the Clubs became the first Reds player to pitch and catch in the same game since Dee Moore in 1936...in the 11-inning, 3-2 Dodgers win on July 30, 2017 became the first player in franchise history to produce a game-ending hit in his first career plate appearance (2-run double off SF's Albert Suárez)...in 2015 participated in the Sirius XM All-Star Futures Game at Great American Ball Park in Cincinnati...in 2013 and 2015 was an MiLB.com Dodgers Organization All-Star...named mid-season All-Star in 2014 (Midwest League), 2015 (California League) and 2016 (Texas League)...after standout collegiate career as a shortstop, was converted to catcher after being drafted by Los Angeles-NL in 2013; played position exclusively during his first two professional seasons and is the liwins' emergency catcher (has played 19 major league games behind the plate).

POSTSEASON CAREER: Has gone 0-for-9 with one RBI in six career postseason games...2020: Went 0-for-5 in Wild Card Game at Atlanta with Cincinnati...2017: Played in four games in NLCS with Dodgers vs. Chicago-NL, going 0-for-3 with a sacrifice fly in Game 3...went 0-for-1 with a strikeout in Game 2 in NLDS vs. Arizona.

2022

- Was Cincinnati's Opening Day shortstop on April 7 at Atlanta, batting eighth and going 2-for-4 with one run scored and one RBI...became sixth consecutive different player to start at shortstop for the Reds on Opening Day (Zack Cozart 2017, José Peraza 2018, José Iglesias 2019, Freddy Galvis 2020, Eugenio Suárez 2021, Farmer 2022).
- Tied major league record with four doubles on April 27 vs. San Diego...marked his first career four-hit game...collected four hits two more times: May 26 vs. Chicago-NL and June 11 at St. Louis.
- In the seventh inning of the 10-5 win on May 9 vs. Milwaukee, snapped a team- and career-high 0-for-34 skid (April 28-May 9) with a three-run homer off Hoby Milner...was the longest hitless skid by a Reds batter since Bobby Adams went 0-for-34 in 1954.
- * From May 23-25 missed three games following treatment on his sore back...returned to the lineup in the 20-5 win on May 26 vs. Chicago-NL and went 4-for-4 with two homers, five RBI and a sacrifice bunt...was the first multi-homer game of his career...tied career-highs with four hits and five RBI...became the first player in baseball with two home runs and a sacrifice bunt in a game since Francisco Lindor did it on July 2, 2018 at Kansas City.
- Reached base safely in career-long 19 consecutive games from May 7-June 4, hitting .338 (22-for-65) with four doubles, five home runs, 20 RBI and a .405 on-base percentage in that span.
- * Hit .322 (28-for-87) with 14 RBI and an .802 OPS in 24 June games.
- After the promotion of shortstop Jose Barrero on August 3, made 35 of his 54 starts at third base, 10 starts at shortstop and the other nine starts at designated hitter.
- Recorded multiple hits in four-straight games, tying a career-long (also 2021) from August 13-16.
- Was one of only two players to spend the entire season on the Reds' active roster without a stint on an injured list (RHP Hunter Strickland).

NL LEADERS GAMES AT SS SINCE 2021 1. Dansby Swanson 321 2. Francisco Lindor 283 3. Miguel Rojas 264 4. Trea Turner 259 5. Brandon Crawford 251 6. Willy Adames 232 7. Kyle Farmer 219

- * Was the Reds' recipient of the MLBPAA's Heart & Hustle Award.
- Led the team in games (145), multi-hit games (36), four-hit games (3), hits (134), doubles (25), total bases (203), RBI (78) and starts at SS (97).
- * Led club in hits with runners in scoring position (37) and hit .308 (37-for-12) in such instances.
- * Set career-highs in hits (134), doubles (25), total bases (203), RBI (78) and walks (33), tied his career high in extra-base hits (40),
- Led the team in starts at SS (97 starts), ranked second in starts at third base (35 starts) and made 10 appearances at designated hitter in his first career starts at that position.
- # Hit .309 (43-for-139) with a .948 OPS against left-handed pitching, compared to .235 (91-for-387) with a .611 OPS vs. right-handers.
- Received the Ernie Lombardi Award as the Reds' Most Valuable Player and the Joe Nuxhall Good Guy Award from the local chapter of the Baseball Writers' Association of America.

GEORGIA ON MY MIND

Kyle was born in Atlanta, Georgia and attended Marist School, a private Catholic school located in Brookhaven, GA, approximately 16 miles north of Atlanta. He played four seasons at the University of Georgia from 2010-13 and is fourth in school history in at-bats (861) and doubles (63), fifth in hits (265) and RBI (168), and 10th in total bases (394). His favorite non-baseball sports team is UGA football. His all-time favorite athlete is Hall of Famer Chipper Jones, growing up watching him with the Braves.

2021: Established single-season franchise records for fewest errors (5) and highest fielding average (.988) by a shortstop...Reds Hall of Famer Dave Concepcion (1984) and José Iglesias (2019) shared the single-season club record for fewest errors in a season at that position with nine, while Concepcion held the mark for highest fielding average in a season by a shortstop (.986, 1977)...received votes for the National League Player of the Month Award for July after leading the major leagues in hitting while ranking fourth in the majors in on-base percentage (.395 AVG, .456 OBP, 7 2B, 1 3B, 5 HR, 9 RBI, .691 SLG, 1.147 OPS)...by August 1 already had established new career highs with 13 doubles, 10 HR and 34 RBI...finished the season with 22 doubles, 16 HR and 63 RBI...after the All-Star break hit .306 as the Reds battled for a Postseason berth (74-for-242, 15 2B, 2 3B, 9 HR, 35 RBI, .840 OPS)...ranked among the National League's second-half leaders in hitting (12th) and hits (15th)...was hit by a pitch 18 times, tied for second in the National League behind leader Jonathan India (23)... Shin-Soo Choo holds the Reds' single-season record for number of times hit by a pitch (26, 2013)... led the team with 115 starts at SS, including each of his last 105 starts following consecutive starts at 1B on May 16 at Colorado and May 17 vs. San Francisco...also started at 2B (3 GS, last on May 1 vs. CHC), 3B (8 GS, last on April 26 at LAD) and 1B (2 GS, May 16 at COL & May 17 vs. SF)...made all 8 of his starts at 3B from April 16-26 while Mike Moustakas was sidelined with an illness unrelated to COVID-19...made at least 1 start in every spot in the batting order except ninth, with a high of

41 starts batting eighth...in the 11-inning, 8-6 loss on August 11 at Atlanta made the only start of his career batting leadoff...in 6 consecutive games from July 29-August 4 hit third in the lineup, his first career starts batting at that position in the order (9-for-27, 333, 2 2B, 1 3B, 1 HR, 4 RBI, 357 OBP, 593 SLG)...Nick Castellanos returned to that third spot on August 5, when he came off the Injured List..hit safely in 12 of his 15 apps, including 6 multi-hit games, after he came off the paternity list on Sept. 13 (19-for-57, 333, 4 2B, 3 HR, 10 RBI, 377 OBP, .561 SLG, .938 OPS)...Kyle and Courtney celebrated the birth of son McCoy James, who shares a birthday with Joey Votto (Sept. 10)...made his last appearance of the season in the 6-1 loss on Sept. 29 at Chicago-AL...was his second start of the season and of his career batting cleanup (also, Aug. 16 vs Cubs, 14-5 win)...missed the last 3 games of the season with left abdominal muscle soreness, an injury that bothered him all season...on May 7 at Cleveland was the starting shortstop in Wade Miley's no-hitter...assisted in the first (César Hernández, 6-3) and final outs (Jordan Luplow, 6-3) of the historic 3-0 win...in the 11th inning of the 12-inning, 6-5 win on May 15 at Coors Field hit a 2-run HR off Ben Bowden that snapped the 2-2 tie...was the first extra-inning home run of his career...in the 2-1 win on May 25 at Washington, his third-inning home run off Max Scherzer gave the Reds a 1-0 lead...was the first home run of his career on the first pitch of a plate appearance...in the 11-1 win on May 31 vs. Philadelphia fell a triple shy of the cycle, tying his career high with 3 hits, and produced a career-high 5 RBL..entered the game 0-for-16, the longest hitless stretch of his career...in the fourth inning on Sept. 21 vs. Pittsburgh singled off Mitch Keller for the 200th hit of his career...in the sixth inning of the 9-2 win on Sept. 26 vs. Washington hit his first career grand slam (off Ryne Harper), extending the Reds' lead to 7-1.

2020: In his second season with the Reds made 32 apps and 19 starts (10 GS at SS, 8 GS at 2B, 1 GS at 3B)...overall made 1 appearance at 1B, 13 apps at 2B, 2 apps at 3B, 15 apps at SS and the only 2 outfield apps of his amateur or professional career (LF, Sept. 4-G2 at PIT & Sept. 26 at MIN)... in the bottom of the eighth inning of the 3-2 loss on Aug. 25 at MIL, after Joey Votto was ejected made his only appearance of the season and 21st of his career at 1B...did not make an appearance at catcher... in 2019, made 15 apps and 9 starts at that position...in his last 25 apps of the regular season hit .300 (15-for-50, 3 2B, 4 RBI, 1 SB), raising his batting average from .143 and including three 2-hit games & a season-high 3-hit game on Aug. 22 at St. Louis...following the positive COVID-19 test of a teammate on Aug. 14, was deemed by contact tracing a "higher risk" and was unable to travel on the team plane...traveled separate from his teammates to Kansas City, St. Louis and Milwaukee...started at SS in Game 1 of the Wild Card Series at Atlanta...the 1-0 loss in 13 innings was the longest 1-0 game in Postseason history...on Dec. 2 was non-tendered, but the next day was signed to a one-year major league contract through the 2021 season.

2019: In his first season with the Reds made 97 apps and 35 starts...played 1B (18 G, 6 GS), 2B (41 G, 14 GS), 3B (12 G, 6 GS), SS (1 G), C (15 G, 9 GS) and P (1 G)...Reds pitchers went 2-7 in his starts behind the plate and posted a 6.83 ERA when he caught...threw out 1-7 runners attempting to steal (14%)...led Reds pinch hitters in at bats, hits and doubles and tied Phillip Ervin for the team lead in pinch-hit RBI (10-for-37, 270, 3

AND WE'LL SEE YOU TOMORROW NIGHT

Former Atlanta Braves left-handed pitcher Charlie Leibrandt — who allowed the walk-off home run to Kirby Puckett in Game 6 of the 1991 World Series — was Kyle's pitching coach in high school. Charlie would throw batting practice and Kyle took him deep once and asked, "does that look familiar?"

QB1

Kyle appeared in *The Blind Side*, the 2009 film about NFL offensive lineman Michael Oher. The scene in the movie where Sandra Bullock's character interrupts high school football practice to help Oher on his protection skills, Farmer is playing the quarterback in the scene. Farmer isn't the quarterback in the entire season, but is for all the actual football plays. "They needed someone who could throw," Farmer said. Kyle is the one in the yellow practice jersey, and you can hear him calling plays at the start of the scene.

bats, firts and couples and teld Pfillip Ervin for the team lead in pinch-nit RBI (10-10f-37, .27), . 27), 28, 1 HR, 6 RBI)...hit his only career pinch-hit HR on May 5 vs. SF (solo off Will Smith)...from July 18-27 missed 9 games while on the concussion list and from Sept. 4-17 missed 12 games while on the injured list with a left oblique injury...had 9 HR and 27 RBI...were the first HR of his career... entered the season with 11 career RBI in 59 games...in the 12-5 loss on Aug. 8 vs. Cubs started at catcher, moved to second base in the seventh inning and then with 2 outs in the eighth made his only major league pitching appearance to date...retired 4 of the 5 batters (1.1 IP, 1 H)...retired Jason Heyward on a groundout to end the eighth inning and strand 2 inherited runners, then threw a scoreless ninth...became the first Reds player to pitch and catch in the same game since Dee Moore in 1936...2 days earlier, on Aug. 6, Taylor Davis of the Cubs did it vs. Oakland...in the 10-inning, 6-5 loss on April 6 at Pittsburgh made his first start, played 3B and hit his first career HR, a 2-run sho off Trevor Williams that snapped a 30-inning scoreless streak by Reds batters (their longest since August 2015, also 30 innings)...homered in consecutive games on May 3 and May 5 vs. SF, including

his first career pinch-hit HR on May 5 (9th inning, solo off Will Smith)...on March 22 was reassigned to minor league camp but, following the right groin injury to second baseman Scooter Gennett in that afternoon's exhibition game at Milwaukee, returned to major league camp the next day and spent the entire regular season on the Reds' roster.

2018: Spent most of the season at Triple-A Oklahoma City, where he produced 32 extra-base hits in just 79 games, but also played in 39 games during three stints with the National League champion Dodgers...made his first major league Opening Day roster and appeared in 30 games for the Dodgers before he was optioned to Oklahoma City on May 13...made 2 more apps for LAD during a second stint from June 15-19, then appeared in 7 additional games as a September call-up...for LAD played primarily 3B (22 G, 14 GS), but as a defensive replacement also made 1 appearance each at 1B and C.

2017: In his major league debut appeared in 20 games during 3 stints with the National League champion Dodgers...was promoted on July 28 and 2 days later vs SF made his first career appearance...

CATCHING ON

Kyle grew up playing shortstop his entire life but was drafted by the Dodgers as a catcher. For his first game in pro ball, he put the shin guards on backwards. Former major league catcher Damon Berryhill was his manager. Kyle asked him why he let him do that and didn't tell him they were backwards and Damon said that he just wanted to see if he could figure it out.

in the bottom of the 11th inning of that 3-2 win at Dodger Stadium on 7/30, pinch hit and produced a game-ending, 2-run double off Albert Suárez...became the first player in franchise history to produce a walkoff hit in his first Major League plate appearance and the first player on any team to do it since Toronto's Tomas Perez on May 3, 1995...became the first Dodgers player to produce a walkoff win with his first career hit since pitcher Darren Dreifort's RBI-single on May 27, 1994 vs. Pittsburgh and the first Dodgers position player to do it since Greg Brock's RBI-single on Sept. 5, 1982 vs. Pittsburgh...spent most of the season at Double-A Tulsa and Triple-A Oklahoma City, where he played C (51 G), 3B (29 G), 2B (6 G), 1B (6 G) and SS (2 G)...for the Dodgers played 1B (1 GS), 3B (4 G) and C (3 G)...produced his only Postseason RBI on a sacrifice fly in Game 3 of the National League Championship Series vs. Chicago-NL.

2016: Spent most of season with Double-A Tulsa, but missed time on Injured List from April 29-May 6 with a right great toe contusion and again from May 30-July 26 with a right wrist contusion...named Texas League Midseason All-Star.

2015: With 40 doubles at High-A Rancho Cucamonga and Double-A Tulsa ranked T-9th among all minor league batters...participated in the Sirius XM All-Star Futures Game at Great American Ball Park in Cincinnati...named California League Midseason All-Star...following the season played for Glendale in the Arizona Fall League, hitting .293 with seven doubles, two home runs and 13 RBI...named MiLB.com Dodgers organization All-Star.

2014: Split second season between Low-A Great Lakes and High-A Rancho Cucamonga, combining to hit .284 (102-for-359) with a .726 OPS in 93 games...named Midwest League Midseason All-Star.

2013: Began professional career with Rookie-Ogden in the Pioneer League and hit .347 with a .919 OPS in 41 games for the Raptors...named MiLB.com Dodgers organization All-Star.

PROFESSIONAL: Originally selected by New York-AL in 35th round of 2012 First-Year Player Draft but elected to attend University of Georgia...drafted by Los Angeles-NL in eighth round of 2013 First-Year Player Draft; signed by scout Lon Joyce...acquired by Cincinnati, along with outfielders Matt Kemp, Yasiel Puig, left-handed pitcher Alex Wood and cash, in exchange for right-handed pitcher Homer Bailey, infielder Jeter Downs and right-handed pitcher Josiah Gray on December 21, 2018...acquired by Twins via trade with Reds on November 18, 2022, in exchange for right-handed minor league pitcher Casey Legumina.

| | | | | ŀ | AR | MER | r'S E | BAT' | TIN | G RI | ECO | RD | | | | | | | |
|-------|------------------|------|-----|------|-----|-----|-------|------|-----|------|-----|-----|-----|-----|-----|----|----|------|------|
| YEAR | CLUB | AVG | G | AB | R | Н | 2B | 3B | HR | RBI | SH | SF | HBP | BB | SO | SB | CS | OBP | OPS |
| 2013 | Ogden | .347 | 41 | 167 | 37 | 58 | 19 | 0 | 4 | 36 | 0 | 4 | 6 | 7 | 21 | 1 | 1 | .386 | .919 |
| 2014 | Great Lakes | .310 | 57 | 229 | 25 | 71 | 16 | 4 | 2 | 35 | 0 | 2 | 3 | 15 | 24 | 9 | 3 | .357 | .798 |
| | Rancho Cucamonga | .239 | 36 | 130 | 8 | 31 | 5 | 1 | 0 | 15 | 2 | 1 | 3 | 10 | 28 | 2 | 0 | .306 | .598 |
| 2015 | Rancho Cucamonga | .337 | 44 | 163 | 33 | 55 | 14 | 6 | 1 | 27 | 0 | 2 | 5 | 12 | 25 | 5 | 2 | .396 | .911 |
| | Tulsa | .272 | 76 | 283 | 25 | 77 | 26 | 1 | 2 | 39 | 0 | 4 | 4 | 14 | 55 | 0 | 1 | .312 | .704 |
| 2016 | AZL Dodgers | .294 | 4 | 17 | 4 | 5 | 0 | 0 | 2 | 4 | 0 | 0 | 0 | 1 | 1 | 0 | 0 | .333 | .980 |
| | Tulsa | .256 | 74 | 266 | 31 | 68 | 18 | 2 | 5 | 31 | 0 | 3 | 3 | 25 | 44 | 2 | 0 | .323 | .718 |
| 2017 | Tulsa | .339 | 33 | 124 | 21 | 42 | 7 | 0 | 3 | 18 | 0 | 1 | 0 | 16 | 13 | 1 | 0 | .411 | .879 |
| | Oklahoma City | .305 | 59 | 223 | 32 | 68 | 16 | 1 | 7 | 38 | 0 | 0 | 4 | 13 | 36 | 0 | 4 | .354 | .834 |
| | LOS ANGELES-NL | .300 | 20 | 20 | 1 | 6 | 1 | 0 | 0 | 2 | 0 | 0 | 0 | 0 | 3 | 0 | 0 | .300 | .650 |
| 2018 | Oklahoma City | .288 | 79 | 288 | 37 | 83 | 24 | 1 | 7 | 36 | 0 | 3 | 4 | 17 | 50 | 1 | 1 | .333 | .785 |
| | LOS ANGELES-NL | .235 | 39 | 68 | 1 | 16 | 4 | 1 | 0 | 9 | 0 | 1 | 3 | 5 | 15 | 0 | 0 | .312 | .635 |
| 2019 | Dayton | .000 | 1 | 2 | 0 | 0 | 0 | 0 | 0 | 0 | 0 | 0 | 0 | 1 | 0 | 0 | 0 | .333 | .333 |
| | Louisville | .000 | 1 | 4 | 1 | 0 | 0 | 0 | 0 | 0 | 0 | 0 | 0 | 0 | 2 | 0 | 0 | .000 | .000 |
| | CINCINNATI | .230 | 97 | 183 | 22 | 42 | 6 | 0 | 9 | 27 | 0 | - 1 | 3 | 10 | 59 | 4 | 1 | .279 | .689 |
| 2020 | CINCINNATI | .266 | 32 | 64 | 4 | 17 | 3 | 0 | 0 | 4 | 0 | 0 | 1 | 5 | 13 | 1 | 0 | .329 | .641 |
| 2021 | CINCINNATI | .263 | 147 | 483 | 60 | 127 | 22 | 2 | 16 | 63 | 1 | 5 | 18 | 22 | 97 | 2 | 3 | .316 | .732 |
| 2022 | CINCINNATI | .255 | 145 | 526 | 58 | 134 | 25 | 1 | 14 | 78 | 2 | 6 | 16 | 33 | 99 | 4 | 3 | .315 | .701 |
| Minor | League Totals | .294 | 505 | 1896 | 254 | 558 | 145 | 16 | 33 | 279 | 2 | 20 | 32 | 131 | 299 | 21 | 12 | .347 | .787 |
| Major | League Totals | .254 | 480 | 1344 | 146 | 342 | 61 | 4 | 39 | 183 | 3 | 13 | 41 | 75 | 286 | 11 | 7 | .311 | .704 |

| | | | | FA | RM | ER' | s w | ILD | CAI | RD F | REC | ORD | | | | | | | |
|------|----------|------|---|----|----|-----|-----|-----|-----|------|-----|-----|-----|----|----|----|----|------|------|
| YEAR | OPPONENT | AVG | G | AB | R | Н | 2B | 3B | HR | RBI | SH | SF | HBP | BB | SO | SB | CS | OBP | OPS |
| 2020 | Atlanta | .000 | 1 | 5 | 0 | 0 | 0 | 0 | 0 | 0 | 0 | 0 | 0 | 0 | 2 | 0 | 0 | .000 | .000 |

| | | | F. | ARM | ER' | S D | IVIS | 101 | I SE | RIE | S R | ECC | ORD | | | | | | |
|------|----------|------|----|-----|-----|-----|------|-----|------|-----|-----|-----|-----|----|----|----|----|------|------|
| YEAR | OPPONENT | AVG | G | AB | R | Н | 2B | 3B | HR | RBI | SH | SF | HBP | BB | SO | SB | CS | OBP | OPS |
| 2017 | Arizona | .000 | 1 | 1 | 0 | 0 | 0 | 0 | 0 | 0 | 0 | 0 | 0 | 0 | 1 | 0 | 0 | .000 | .000 |

| | | FARM | ER' | S LE | EAG | UE | CH/ | AMP | ION | SHI | P SI | ERII | ES R | RECO | DRD | | | | |
|------|------------|------|-----|------|-----|----|-----|-----|-----|-----|------|------|------|------|-----|----|----|------|------|
| YEAR | OPPONENT | AVG | G | AB | R | Н | 2B | 3B | HR | RBI | SH | SF | HBP | BB | SO | SB | CS | OBP | OPS |
| 2020 | Chicago-NL | .000 | 4 | 3 | 0 | 0 | 0 | 0 | 0 | 1 | 0 | 1 | 0 | 0 | 1 | 0 | 0 | .000 | .000 |

| | FARMER'S PITCHING RECORD | | | | | | | | | | | | | | | | | | |
|------|--------------------------|-----|------|---|----|----|----|----|-----|---|---|----|----|----|----|----|----|-----|------|
| YEAR | CLUB | W-L | ERA | G | GS | CG | SH | SV | IP | Н | R | ER | HR | HB | BB | SO | WP | K/9 | BAA |
| 2019 | Cincinnati | 0-0 | 0.00 | 1 | 0 | 0 | 0 | 0 | 1.1 | 1 | 0 | 0 | 0 | 0 | 0 | 0 | 0 | 0.0 | .200 |

| | FARMER'S CAREER FIELDING RECORD | | | | | | | | | | | |
|-------------|---------------------------------|-----|-----|-----|----|------|-----|----|--|--|--|--|
| POSITION | PCT | G | P0 | Α | E | TC | DP | PB | | | | |
| Shortstop | .973 | 235 | 246 | 505 | 12 | 763 | 110 | | | | | |
| Third Base | .976 | 86 | 45 | 116 | 4 | 165 | 14 | _ | | | | |
| Second base | .973 | 63 | 38 | 69 | 3 | 110 | 16 | _ | | | | |
| First Base | .989 | 28 | 87 | 7 | 1 | 95 | 9 | _ | | | | |
| Catcher | .989 | 19 | 83 | 4 | 1 | 88 | 0 | _ | | | | |
| Outfield | .000 | 4 | 0 | 0 | 0 | 0 | 0 | _ | | | | |
| Totals | .983 | 435 | 499 | 701 | 21 | 1221 | 149 | _ | | | | |

| FARMER'S PROFESSIONAL INJURED LIST HISTORY | | | | | | | | | | | |
|--|---------------------------|----------------|--|--|--|--|--|--|--|--|--|
| DATES | INJURY | LEVEL | | | | | | | | | |
| September 4-17, 2019 | Left Oblique Strain | Cincinnati | | | | | | | | | |
| July 17-28, 2019 | Concussion | Cincinnati | | | | | | | | | |
| May 30-July 26, 2016 | Right Wrist Contusion | Double-A Tulsa | | | | | | | | | |
| April 29-May 6, 2016 | Right Great Toe Contusion | Double-A Tulsa | | | | | | | | | |

| | | CYCLE PE | | | | · |
|-----------------|---------|-----------------|---------|-----|-------|----------------------------|
| | | | TWINS | | | |
| PLAYER | DATE | TEAM | AT-BATS | INN | SCORE | PITCHERS |
| Rod Carew | 5-20-70 | at Kansas City | 5 | 9 | 10-5 | Johnson-Fitzmorris |
| César Tovar | 9-19-72 | Texas | 5 | 9 | 5-3 | Bosman-Lindblad |
| Larry Hisle | 6-4-76 | at Baltimore | 5 | 10 | 8-6 | Alexander-Flanagan |
| Lyman Bostock | 7-24-76 | at Chicago-AL | 4 | 9 | 17-2 | Vuckovich-Knapp-Odom |
| Mike Cubbage | 7-27-78 | Toronto | 4 | 9 | 6-3 | Clancy-Garvin |
| Gary Ward | 9-18-80 | at Milwaukee | 4 | 9 | 8-9 | Caldwell-Cleveland |
| Kirby Puckett | 8-1-86 | Oakland | 5 | 9 | 10-1 | Young-Akerfelds |
| Carlos Gómez | 5-7-08 | at Chicago-AL | 6 | 9 | 13-1 | Buehrle-Wasserman |
| Jason Kubel | 4-17-09 | Los Angeles-AL | 5 | 9 | 11-9 | Moseley-Rodriguez-Bulger |
| Michael Cuddyer | 5-22-09 | Milwaukee | 5 | 9 | 11-3 | Parra-DiFelice-Julio |
| Jorge Polanco | 4-5-19 | at Philadelphia | 5 | 9 | 4-10 | Pivetta-Morgan |
| | | OP | PONENTS | | | |
| PLAYER | DATE | TEAM | AT-BATS | INN | SCORE | PITCHERS |
| Fred Patek | 7-9-71 | Kansas City | 5 | 9 | 3-6 | Perry |
| Fred Lynn | 5-13-80 | at Boston | 5 | 9 | 5-10 | Williams-Verhoeven-Marshal |
| Paul Molitor | 5-15-91 | Milwaukee | 5 | 9 | 2-4 | Tapani |
| Travis Hafner | 8-14-03 | Cleveland | 5 | 9 | 3-8 | Radke-Baldwin |
| Adrián Beltré | 8-24-12 | at Texas | 4 | 9 | 0-8 | Deduno-Waldrop |



OF

H/W: 6-5/245 B/T: L/R
OPENING DAY AGE: 29
BORN: 11/19/1993 in Henderson, NV
RESIDES: Dallas, TX

ACQUIRED: Signed as free agent, 12/20/22
M.L. SERVICE: 6 years, 103 days
OPTIONS USED: 2 of 3
CONTRACT STATUS: Signed thru 2023

PERSONAL: Joseph Nicholas Gallo...Twitter: @JoeyGallo24...Instagram: @joeygallo24...attended Bishop Gorman High School (NV)...was the 2012 Nevada Gatorade State Player of the Year, leading the Gaels to their seventh consecutive Nevada 4A state title, hitting .509 with 66 runs, 21 home runs, 80 RBI and 13 stolen bases...at the time, his 65 career home runs were the most in state history...also tossed a no-hitter in his senior campaign...his father, Tony, pitched in the Montreal minor league system and worked as a pitching instructor at batting cages owned by Jason Giambi...has spent time in previous offseasons training with Giambi...was tabbed by Baseball America as the "Best Power Hitter" and having the third-best arm among high school draft prospects...had committed to Louisiana State University prior to signing with the Rangers...in the 2020-21 offseason, joined New Balance and the Salvation Army to donate clothes and shoes to those in need...with the Rangers, participated in Rangers Winter Caravans, hospital visits, and Comerica Peek at the Park event...during the 2019 offseason, paired with the Rangers Foundation in distributing Thanksgiving dinners to families in West Dallas...in 2017, donated New Balance turf shoes to area high school athletes through Arlington ISD Athletics...has worn number 13 through most of career because of Alex Rodriguez wearing 13 for the Yankees...participated in 2023 TwinsFest at Target Field in January.

CAREER HIGHLIGHTS: Originally came up as third baseman but by the time of his arrival with Texas, Adrian Beltré was the third baseman, so the Rangers moved him to the outfield...is two-time American League All-Star (2019 and 2021 with Texas)...is two-time Rawlings Gold Glove Award® winner (2020 and 2021 in RF)...selected to the All-Star Futures Game in 2014 at Target Field and was named the game's MVP after hitting a go-ahead, two-run home run off Houston prospect Michael Feliz in the sixth inning (419 ft shot) - broke the window of a pick-up on Target Plaza during BP prior to game...in 2021, his 12 defensive runs saved in RF were second-highest in baseball at the position, trailing only Adolis García (13) according to FanGraphs...posted a .980 fielding percentage (4 errors/205 total chances) in rightfield in 2021...in 2020, led qualified major league rightfielders with an Ultimate Zone Rating (UZR) of 6.1, the fourth-highest mark in that category among all MLB fielders behind only Nolan Arenado (8.5), Kevin Kiermaier (7.7) and Trent Grisham (7.5)...played 457.2 innings in the field (456.2 in RF and 1.0 in CF) and handled 123 chances without committing an error...participated in his first Home Run Derby in 2021...in his major league career, has appeared at five positions, including 96 games (85 starts) at first base (.995 fielding pct.), 92 games (80 starts) at third base (.921), 284 games (245 starts) in leftfield (.982), 56 games (49 starts) in centerfield (.976) and 209 games (188 starts) in rightfield (.988)...has won two Gold Gloves in rightfield (2020-21)...since 2017, ranks tied for 12th in baseball in home runs, with 170...his 13.36 HR/AB ratio over that stretch is the third-best mark in baseball (Mike Trout - 11.52, Aaron Judge - 11.99) among players with at least 1,500 PA...his 13.36 career HR/AB ratio is the fifth-best ratio in AL/NL history (min. 1500 AB), trailing only Mark McGwire (10.61), Babe Ruth (11.76), Aaron Judge (11.99) and Barry Bonds (12.92)...with 41 home runs and 80 RBI in 2017 and 40 home runs and 92 RBI in 2018, was one of just three players in baseball to hit at least 40 home runs and record 80 RBI in at least two different seasons since 2017 (also J.D. Martinez and Khris Davis)...with 41 home runs in 2017 and 40 home runs in 2018, was just the ninth

CAREER HIGHS

Hits: 4, 5/16/19 at KC RBI: 5, 3x, last 6/26/21 vs. KC

HR: 2, 15x, last 6/9/22 at MIN

GS: 1. 5/31/19 vs. KC

SB: 1, 29x, last 9/16/22 at SF

Hit-Streak: 8, 3x, last 4/27-5/8/19
WALK-OFF HITS/PA

5/12/17 vs. OAK (HR) 9/25/20 vs. HOU (FC)

MULTI-HR GAMES (15X

4/21/17 vs. KC 7/25/17 vs. MIA 8/1/17 vs. SEA 9/30/17 vs. OAK 5/5/18 vs. BOS 7/20/18 vs. CLE 8/8/18 vs. SEA 6/27/19 at DET 5/8/21 vs. SEA 6/26/21 vs. KC 6/29/21 at OAK 7/7/21 vs. DET 8/14/21 at CWS 9/17/21 vs. CLE 6/9/22 at MIN



player in baseball history with multiple 40-homer seasons before his age-25 season...was just the fourth player in Rangers history to hit at least 40 homers in back-to-back seasons, joining Alex Rodriguez (2001-03), Rafael Palmeiro (2001-02) and Juan Gonzalez (1992-93; 1996-98)...is one of three left-handed batters in baseball history with multiple seasons of at least 40 homer uns prior to their age-25 season, joining Ken Griffey Jr. and Eddie Mathews...was just one of six players in Rangers history to hit at least 40 homer uns prior to their age-25 season, joining Ken Griffey Jr. and Eddie Mathews...was just one of six players in Rangers history to hit at least 40 homers in a season...finished in baseball's top-five in home runs in back-to-back years (fifth in 2017 and third in 2018), joining Alex Rodriguez (2001-03) and Juan Gonzalez (1992-93) as the only Rangers ever to accomplish that feat...was the only player to hit 20 home runs prior to the All-Star break in each season from 2017-19...according to Elias, was the first player in baseball history to hit at least 40 homer runs within his first 100 career hits...his 81 homers from 2017-18 were the most by a Ranger in a two-season span since Mark Teixeira's 81 homers from 2004-05...only three Rangers have had more home runs in a two-season span: Alex Rodriguez, Rafael Palmeiro and Juan Gonzalez.

POSTSEASON CAREER: Is 0-for-4 in two career Postseason Games, appearing in one game in the 2021 Wild Card Series with New York-AL against Boston and one game in the 2022 NL Division Series with Los Angeles-NL against San Diego.

2022:

- Began second season with New York-AL and was Opening Day leftfielder on April 8 vs. Boston...
 sixth consecutive Opening Day start.
- Homered in consecutive games twice on season: April 26-27 vs. Baltimore and August 10-13 vs.
 Minnesota and at Kansas City.
- * Recorded 15th career multi-homer game on June 9 at Minnesota.

MLB ALL-TIME LEADERS

| AB-PER-HR RATIO (MIN 15 | 00 AB) |
|-------------------------|--------|
| 1. Mark McGwire | 10.61 |
| 2. Babe Ruth | 11.76 |
| 3. Aaron Judge | 11.99 |
| 4. Barry Bonds | 12.92 |
| 5 Inev Gallo | 13.36 |

- * Played in 700th career game on July 15 vs. Boston.
- * Acquired by Los Angeles-NL on August 2, in exchange for minor league right-handed pitcher Clayton Beeter.
- * Scored 400th career run in final game on October 5 vs. Colorado.
- Played in one Postseason game for Dodgers, Game 2 of the NLDS on October 12 vs. San Diego, entering the game as a defensive replacement.
- 29 of 56 hits on season went for extra-bases (19 homers, 8 doubles, 2 triples).
- # Hit .173 (48-for-277) with 17 homers and a .690 OPS vs. right-handed pitching, compared to .110 (8-for-73) with two homers and a .436 OPS vs. lefties
- Drew at least one walk in 48 of 126 games, including multiple walks eight times...ranked in the 95th percentile in baseball in walk percentage at 13.7%, walking 56 times in 410 plate appearances.
- * Ranked in the 94th percentile in baseball in hard hit percentage at 50.5...ranked in the 98th percentile in baseball in barrel percentage at 17.6.
- Averaged 91.4 mph on throws from the outfield, 16th among MLB outfielders with at least 240 throws...recorded four outfield assists, three from leftfield and one from rightfield.
- Recorded five defensive runs saved from leftfield, third-best in baseball (FanGraphs)...played 32 games (28 starts) in left field, 10 games (5 starts) in rightfield and one game in centerfield.
- Signed a one-year contract with Minnesota on December 20.

THE PROFESSOR AND PROM

Attended Bishop Gorman High School in Las Vegas, Nevada and took Hall of Famer Greg Maddux's daughter to prom. Joey had a game earlier that day and threw a no-hitter then rushed to get ready for the night. He was friends with her and knew her for a long time but felt nervous when arriving at Maddux's house to pick her up. Later on, Greg actually helped Joey get drafted by Texas after he graduated high school, since Greg was working as a special assistant with the Rangers.

2021: Began the season with Texas, batting .223/.379/.490 (69-for-310) with 57 runs, six doubles, one triple, 25 home runs, 55 RBI, 74 walks and six stolen bases in 95 games...in 58 games with the Yankees, hit .160/.303/.404 (30-for-188) with 33 runs, seven doubles, 13 homers, 22 RBI and 37 walks...reached base in 48 of his 55 games with at least one at-bat with the Yankees...six of his 13 home runs with the Yankees either tied the game (1) or gave the Yankees the lead (5)...grounded into six double plays after doing so just six times in his first six seasons from 2015-20...his 72 walks prior to the All-Star break were the second-highest ever by a Texas Ranger, trailing only Toby Harrah's 82 walks in 1985...his 24 home runs prior to the All-Star break were the most by a Ranger since Josh Hamilton's 27 home runs in 2012...posted a season-opening 23-game on-base streak, the longest season-opening on-base streak in baseball in 2021 and the longest season-opening on-base streak by a Texas batter on the Opening Day roster since Ian Kinsler's 25-game streak in 2008...dating back to 2020, reached safely in a career-high 26-straight games (9/25/20-4/27/21), the longest on-base streak by a Ranger since Shin-Soo Choo's 52-game streak from May 13-July 20, 2018...had 24 walks in April, his most in a single calendar month...reached base a career-high-tying five times on April 1 vs. Kansas City (2 H, 3 BB)...walked in a season-high eight-straight games from April 14-23, tied for the second-longest such streak of career (also 9 G from 8/14-30/17 and 8 G from 7/20-29/18)...

recorded his first multi-homer game of the season on May 8 vs. Seattle...hit 10 homers during the month of June, tied for the second-most in the AL, trailing only Los Angeles-AL's Shohei Ohtani (13 HR)...marked his second-highest home runs total in a single calendar month of his career (11 in August 2017)...homered in a career-high five-straight games from June 26-July 1 (7 HR), the longest by a Ranger since Mike Napoli's five-game streak from April 15 5-21(G1), 2012...named to his second career All-Star Game...entered the game in the fifth inning as a defensive replacement in rightfield and drew a walk in his only plate appearance...participated in his first Home Run Derby on July 12 at Coors Field, falling to Trevor Story, 20 to 19, in the first round...acquired by the Yankees with left-handed pitcher Joely Rodríguez and cash considerations from the Texas Rangers in exchange for minor league right-handed pitcher Glenn Otto and infielders Ezequiel Duran, Trevor Hauver and Josh Smith on July 29...made Yankees debut on July 30 at Miami, going 0-for-4 with one walk...recorded his fifth multi-home run game of the season on August 14 at Chicago-AL, hitting a solo home run in the first inning and a two-run homer in the 10th...hit 30th home run of season on August 26 at Oakland, reaching the 30-homer plateau for the third time in career (41 HR in 2017 and 40 HR in 2018)...hit a go-ahead solo home run in the second inning and a solo home run in the eighth on September 17 vs. Cleveland, his 14th career multi-homer game and his sixth of the season...left game on September 18 vs. Cleveland with neck tightness...hit by a pitch on the left forearm in the seventh inning on September 29 at Toronto...removed from the game in the ninth inning for a pinch hitter and underwent X-rays after the game...made his first career postseason appearance in the AL Wild Card Game (0-for-4)...made 89 starts in rightfield, 46 starts in leftfield and 14 starts at designated hitter...won his second career Gold Glove Award in rightfield...according to FanGraphs, his 12 defensive runs saved in rightfield were the second-highest in the Majors at the position, trailing only Adolis García (13)...posted a .980 fielding percentage (4 errors/205 total chances) in rightfield...his 14 outfield assists were tied with Colorado's Charlie Blackmon (14) for the third-most in the Majors, trailing only Texas's Adolis Garcia (16) and Boston's Hunter Renfroe (16)....set career highs in games played, runs scored and walks...52 of his 99 hits went for extra bases (13 doubles, 1 triple, 38 HR)...25 of his final 36 hits and 35 of his final 51 hits were extra-base hits (7 doubles, 1 triple, 27 HR)...led the AL and ranked second in baseball with 111 walks, trailing only Washington's Juan Soto (145 BB)...his 38 homers were tied for the 10th-most in the Majors and tied for the ninth-most in the AL...averaged 4.23 pitches-per-plate appearance, the third-highest mark in baseball...trailed only Oakland's Matt Chapman (4.30) and Mark Canha (a higher 4.23)...his career-high six multi-homer games were tied with teammate Aaron Judge, Kansas City's Salvador Perez and Washington/Boston's Kyle Schwarber for the most in baseball.

MLB FIELDING LEADERS DRS AMONG 0F'S SINCE 2020 1. Michael A. Taylor 36 2. Joey Gallo 32 3. Byron Buxton 29 Mookie Betts 29 Kyle Tucker 29

2020: Started his fourth consecutive Opening Day on 7/24 vs. Colorado...started the game in RF, becoming the second Ranger to start four straight Opening Days at four different positions (RF-2020, LF-2019, 1B-2018, 3B-2017), joining AI Oliver (LF-1978, CF-1979, RF-1980, DH-1981)...hit the team's first home run of the season on 7/26 vs. Colorado, the first overall HR ever at Globe Life Field...hit .303/.410/.667 (10-for-33) with six runs, three doubles, three HR, eight RBI, six walks and two stolen bases in his first nine games of the season (7/24-8/4)...recorded a season high in hits on Aug. 2 at San Francisco, going 3-for-4 with two R, one double, one HR, three RBI and one walk...his three RBI also set a season high (also 3 RBI on 8/18 vs. San Diego)...recorded a season-high seven-game hitting streak from Aug. 15-21...hit three HR in a four-game span from Aug. 16-19...hit a go-ahead double

in the ninth inning on Sept. 16 at Houston...was the third go-ahead hit of his career in the ninth inning or later...in 57 games for the Rangers, hit .181 (35-for-193) with 23 R, eight doubles, 10 HR, 26 RBI and 29 walks...started 55 of the club's 60 games (53 GS in RF and 2 GS at DH)...18 of his 35 hits went for extra bases...won his first career Gold Glove...played 457.2 innings in the field (456.2 in RF and 1.0 in CF) and handled 123

chances without committing an error...was tied for the second-most total chances among Major League outfielders that did not commit an error (Oakland's Ramón Laureano-146 TC; Boston's Jackie Bradley Jr.-123 TC)...according to FanGraphs, his 13 defensive runs saved were the most by any outfielder in the majors...led qualified major league right fielders with an ultimate zone rating of 6.1, which was the fourth-highest mark at any position trailing only Colorado's Nolan Arenado (8.5), Tampa Bay's Kevin Kiermaier (7.7) and San Diego's Trent Grisham (7.5)...led the Rangers in walks and extra-base hits...his 10 HR were tied with Rougned Odor for the most on the team...ranked second on the club in RBI and total bases (73)...five of his 10 HR either tied the game (two) or gave the Rangers the lead (three)...recorded his fourth-straight season with double-digit home runs, becoming the 11th Ranger to record at least four such seasons prior to his age-27 campaign.

2019: Appeared in just 70 games for the Rangers, batting .253 (61-for-241) with 54 R, 15 doubles, one triple, 22 HR, 49 RBI and 52 BB...named to his first career All-Star team...made 37 starts in centerfield, 26 starts in leftfield and seven starts at DH...played in just 20 of the Rangers' final 106 games and missed the club's final 61 games due to injuries...his 10.95 AB/HR ratio ranked fourth in the majors (min. 200 AB) behind Minnesota's Mitch Garver (10.03), Los Angeles-AL's Mike Trout (10.44) and Cincinnati's Aristides Aquino (10.79)...among AL players with at least 250 PA, ranked fifth in slugging (.598), sixth in OPS (.986) and ninth in OBP (.389)...recorded the 12th-highest OPS and SLG in team history (min. 250 PA)...hit .333 (25-for-75) with seven doubles, eight HR and 11 walks off left-handed pitching...batted .301 (34-for-113) with 33 R, six doubles, one triple, 13 HR, 32 RBI and 25 walks in 34 games at home...recorded a .974 fielding percentage (4 E /154 TC) in 63 games in the outfield with a team-high eight assists...hit a club-record 10 HR in March/April...the previous record was nine HR held by Josh Hamilton (2012), Ian Kinsler (2007), Carl Everett (2003), Juan Gonzalez (2003), Alex Rodriguez (2002-03) and Iván Rodríguez (2000)...was named the Rangers Player of the Month for March/April...named the AL Player of the Week for April 15-21 after hitting .478 (11-for-23) with eight R, two doubles, 1 triple, 4 HR and 11 RBI in six games...on April 21 vs. Houston, tied his career high with 5 RBI (second time, 4/9/17 vs. Oakland)...also recorded his first career sac fly in his 1,337th plate appearance...hit his 100th career HR on 5/8 at Pittsburgh with a two-run HR in the third inning off Nick Kingham... his 100th career HR came in his 377th career game...at the time, it was the third fewest games to reach 100 HR in Major League history behind Ryan Howard (325) and Ralph Kiner (376)...was later surpassed by Gary Sánchez (355 G), Aaron Judge (371 G) and Pete Alonso (347 G)...at the time, had the fewest career singles (93) ever at time of 100th career HR...hit his first career grand slam in the sixth inning on 5/31 vs. Kansas City off of Danny Duffy to break a 2-2 tie...removed from the game on June 1 vs. Kansas City with tightness in his left oblique...placed on the 10-day injured list on 6/2 with a left oblique strain...missed 22 team games...appeared in four rehab games with the AZL Rangers...reinstated on 6/25...at the time he was placed on the IL on June 2, ranked first in the AL in SLG (.653), second in walks (42) and OBP (421), tied for second in HR (17) and extra-base hits (29), and sixth in RBI (41)...entered the All-Star break with 20 HR...was the only player in the Majors to hit at least 20 HR before the break in each season from 2017-19...was one of just four Rangers to hit 20 HR prior to the All-Star break in at least three straight seasons, joining Rafael Palmeiro (five straight from 1999-2003), Juan Gonzalez (four straight from 1996-99) and Alex Rodriguez (three straight from 2001-03)...named his first career All-Star team and played the final four innings in LF in 7/9 All-Star Game at Cleveland... homered off San Francisco's Will Smith in only at-bat in the seventh inning for the deciding run in the AL's 4-3 win...was the 21st player to homer in his first career All-Star at-bat and the fifth Ranger to go deep in the Midsummer Classic...left the game on July 23 at Seattle in the eighth inning with soreness in right wrist...placed on the 10-day injured list on 7/25 (retro to 7/24)...underwent right wrist surgery to remove a fractured hook of hamate bone on 7/25...the surgery was performed by Dr. Thomas DiLiberti in Dallas...missed the remainder of the season... was transferred to 60-day injured list on 9/20.

2018: In 148 games with Texas, batted .206 (103-for-500) with 82 R, 24 doubles, one triple, 40 HR, 92 RBI and 74 walks...set career highs in hits, doubles and RBI...made 32 starts at 1B, 74 starts in LF, 11 starts in CF, 15 starts in RF and four starts at DH...posted a .990 fielding percentage (2E/204TC) in the outfield...ranked third in the majors in home runs, trailing only Oakland's Khris Davis (48) and Boston's J.D. Martinez (43)... his third-place finish in home runs was the best by a Ranger since Josh Hamilton finished the 2012 season tied for second in the majors in home runs (43 HR)...with his 40 HR in 2018 and his 41 HR in 2017, became the fourth player in club history to hit at least 40 HR in back-to-back seasons, joining Alex Rodriguez (2001-03), Rafael Palmeiro (2001-02) and Juan Gonzalez (1992-93; 1996-98)...joined Ken Griffey Jr. and Eddie Mathews as the only left-handed batters in major league history with multiple 40 HR seasons prior to their age-25 season...marked his second straight season of ranking in the top-five in home runs in the majors (also fifth in 2017)...ranked third in the majors with a 12.50 AB/HR ratio... ranked sixth in the AL and 10th in the majors with a 5.43 AB/RBI ratio...ranked 10th in the AL in walks...his club-record 207 strikeouts were the third-highest in the Majors...led the team in HR (40), SLG (.498), RBI (92), games (148), XBH (65) and total bases (249)...ranked second on the club in OPS (.810) and walks (74) and tied for second in runs scored (82)...hit 15 HR off left-handed pitchers in 2018, tied with Colorado's Nolan Arenado for the most in the majors...hit 23 HR at home, the most by a Ranger at home since Adrián Beltré's 23 HR in 2011...hit 18 HR as a leftfielder and 10 HR as a first baseman, the only player in the Majors in 2018 with at least 10 HR at both an infield and outfield position... was just the third Ranger to hit double-digit home runs at multiple positions (excluding DH), joining Josh Hamilton in 2012 (26 HR as CF, 15 HR as LF) and Jeff Burroughs in 1973 (18 HR as RF, 12 HR as LF)...homered from seven different spots in the lineup...homered against 13-of-14 AL opponents (went homerless against the Twins in 5 G)...recorded eight outfield assists...his six outfield assists after the All-Star break were tied for the second-most in the majors, trailing only Oakland's Ramon Laureano (9)...recorded three multi-HR performances: May 5 vs. Boston, July 20 vs. Cleveland and Aug. 8 vs. Seattle...hit his first career extra-inning HR on May 1 at Cleveland, hitting a go-ahead solo HR in the 12th inning...hit his first career pinch-hit HR on 9/23 vs. Seattle with a two-run HR in the eighth inning of Ryan Cook.

2017: Made his first career Opening Day roster and spent the entire year at the major league level for the first time in his career, batting, 209/,333/.537 (94-for-449) with 85 R, 18 doubles, three triples, 41 HR, 80 RBI, 75 BB and seven SB in 145 games with the Rangers...set a career high in home runs...was just the sixth player in Rangers history to hit at least 40 HR in a season, joining Juan Gonzalez (5x), Alex Rodriguez (3x), Rafael Palmeiro (3x), Mark Teixeira (1x) and Josh Hamilton (1x)...was the first to do since Hamilton in 2012...recorded his 40th HR of the season at the age of 23 years, 315 days, becoming the second-youngest player in Rangers history to reach 40 HR (Juan Gonzalez, 22.331 in 1992)...at the time, only three other players since 2000 hit their 40th home run of the year at a younger age: Albert Pujols in 2003, Prince Fielder in 2007 and Bryce Harper in 2015

| AL BATTING LEADER | 2S |
|----------------------|-------|
| HOME RUNS SINCE 2017 | |
| 1. Aaron Judge | .216 |
| 2. Mike Trout | . 182 |
| 3. Jose Kamirez | . 1/3 |
| 4. Nelson Cruz | . 165 |
| 4. Nelson Cruz | .163 |

(credit: Elias Sports Bureau)...ranked fifth in the majors and third in the AL in home runs (41)...his 10.95 AB/HR ratio ranked third in the Majors and second in the AL, trailing only Miamii's Giancarlo Stanton (10.12) and the Yankees' Aaron Judge (10.42)...also ranked among AL leaders in slugging pct. (eighth, .537) and AB/RBI ratio (10th, 5.61)...recorded each of his first four career multi-HR games in 2017, all in Arlington: April 21 vs. Kansas City, July 25 vs. Miami, Aug. 1 vs. Seattle and Sept. 30 vs. Oakland...his four multi-HR games in Arlington were the most in one season since 2005 (Mark Teixeira-5, Alfonso Soriano-4)...hit home runs in 15 different parks, tied for the second-most in majors to Tampa Bay's Logan Morrison (16)...his 94 hits and 80 RBI were the fewest by any major league player in a 40 HR season...at the time, his .209 batting average was the second-lowest by any player in a 40 HR season, trailing only Adam Dunn's .204 BA in 2012 with Chicago-AL (Gallo surpassed the mark in 2018 when he hit .206 with 40 HR)...his .209 BA was the fourth-lowest in the AL among qualified hitters...also finished second in the AL with

196 strikeouts...at the time, his 196 strikeouts were a club record (he surpassed the mark in 2018 with 207K)...his 32 singles were the lowest in major league history for a player with at least 502 PA (minimum to qualify in a 162-game season)...the previous low had been 39 singles by Rob Deer for 1991 Tigers...named the club's April Player of the Month after leading team in HR (7), runs scored (16), total bases (44),and SLG (.550)...hit his first career "walk-off" HR in the ninth inning on 5/12 vs. Oakland (Santiago Casilla)...hit his first career inside-the-park HR on 6/21 vs. Toronto...set a career high with an eight-game hitting streak from 8/1-9, batting .370/.469/1.185 (10-for-27) with seven runs scored, one double, seven HR, 14 RBI and four BB in that span...in August, became just the third player in major league history to homer nine times in the first 15 days of a month at age 23 or younger according to Elias, joining Joe DiMaggio (9 in June 1937) and Harmon Killebrew (9 in May 1959)...posted a 21-game on-base streak from Aug. 14-Sept. 12...left the game on Aug. 20 vs. Chicago-AL following a collision with reliever Matt Bush...was placed on the 7-day concussion Injured List on Aug. 22 and was reinstated on Aug. 29...recorded 100th career hit on Sept. 3 vs. Los Angeles-AL with a single off Andrew Heaney in the second inning...according to Elias, became the first player in major league history to have 40+ HR within his first 100 hits.

2016: Appeared in 17 games for the Rangers over three stints with the club (5/23-28, 7/26-8/1, 9/6-10/2)...spent the majority of the season with Triple-A Round Rock, batting .240 (86-for-359) with 71 R, 17 doubles, six triples, 25 HR, 66 RBI and 68 BB in 102 games...ranked among Pacific Coast League leaders in home runs (tied for third) and AB/IR (second, 14.36)...his. 896 OPS ranked seventh among all qualifiers at the Triple-A level...was tabbed an organization All-Star by MiLB.com...following the season, appeared in three games for the Navegantes del Magallanes of the Venezuelan Winter League before suffering a moderate left hamstring strain on Oct. 27 at Margarita.

2015: Saw his first major league action with the Rangers...began the season on the minor league injured list after undergoing surgery on April 3 to remove the os trigonum bone in his left ankle...named a Texas League Midseason All-Star...named the Texas League Player of the Week for May 18-24...was signed to a major league contract and selected to the active roster on June 2 from Double-A Frisco...made his major league debut that night vs. Chicago-AL, going 3-for-4 with three R, one double, one HR, four RBI and one BB...set a franchise record for RBI in a major league debut and matched a franchise record for hits in a big league debut...picked up his first major league hit with a RBI single off Jeff Samardzija in his first at-bat...in his second at-bat, hit his first career HR with a two-run HR in the third inning (also off Samardzija)...homered in each of his first two career games (6/2-3 vs. Chicago-AL), becoming the first player in Washington/Texas franchise history to go deep in each of his first two Major League games...was the first major league player to accomplish the feat since San Francisco's Brett Pill from Sept. 6-7, 2011 at San Diego...was the first AL player to do it since Tampa Bay's Elijah Dukes from April 2-5, 2007 at the Yankees...homered in back-to-back games from June 13-14 vs. Minnesota...struck out in 23-straight games from June 14-Sept. 20, the longest single-season streak in team history...following the season, was tabbed the Rangers' No. 1 prospect and the No. 10 prospect in Baseball overall by Baseball America...was also tabbed an organization All-Star by MilB.com.

2014: His 42 HR ranked second in minor league baseball, trailing only Kris Bryant (43 HR)...also ranked fourth among all minor leaguers in RBI and SLG, tied for fifth in walks and ranked seventh in OPS (1.009)...named a Carolina League Midseason All-Star...was also tabbed the Carolina League MVP and a Carolina League Postseason All-Star...named the Rangers Minor League Player of the Month in both April and May...was also named the Carolina League Player of the Week three times: April 7-13, April 21-27 and May 12-18...selected to the All-Star Futures Game and was named the game's MVP after hitting a go-ahead, two-run HR off Houston's prospect Michael Feliz in the sixth inning...ranked second in the Texas League in home runs (21) and was named a Texas League Postseason All-Star... named the Texas League Player of the Week for July 21-27...following the season, was named the Rangers' No. 1 prospect and the No. 6 prospect in Baseball by Baseball America...was also tabbed an organization All-Star by MiLB.com.

2013: Won the Joe Bauman Award as he led all of minor league baseball in home runs...was the first teenager with 40 HR+ since Class C San Jose's Dick Simpson (42) in 1962...led the South Atlantic League in HR (38), SLG (.610) and OPS (.944) and ranked fifth in runs (82) and RBI (78) was named a SAL Mid-Season and Postseason All-Star..named the SAL Player of the Week twice: June 10-16 and Aug. 26-9/2...selected to the All-Star Futures Game at Citi Field, but did not participate due to injury...named the organization's Minor League Player of the Month and MiLB. com's SAL "Player of the Month" for August...led all of minor league baseball in HR (14) and ranked second in RBI (34) from 8/1 to the end of the season...following the season, was tabbed by Baseball America as the Rangers' No. 4 prospect and the #60 in all of Baseball...also tabbed by the publication as the organization's "Best Power Hitter" and "Best Infield Arm"...named an MiLB.com Organization All-Star.

2012: In his professional debut, combined to bat .272/.412/.660 (56-for-206) with 53 R, 12 doubles, one triple, 22 HR, 52 RBI and 48 BB in 59 games with the AZL Rangers and Short-A Spokane...his 22 HR were the second-most among all minor league players from June 20 to the end of the season, trailing only Philadelphia's Darin Ruf (26 HR)...unanimous selection as the AZL MVP and was also named a Postseason All-Star...was also tabbed by Minor League Baseball as the "Topps AZL Player of the Year"...18 HR with the AZL Rangers were the most ever by a player in the AZL...also led the AZL in SLG (.733) and RBI, while ranking among league leaders in total bases (second, 110), walks (tied for second, 37) and runs (third, 44) despite missing the final two weeks of the season following a promotion to Spokane...tabbed by Baseball America as the Rangers' No. 10 prospect and as the organization's "Best Power Hitter."

PROFESSIONAL: Originally selected by Texas in supplemental first round (39th overall) in 2012 First-Year Player Draft; signed by scout Todd Guggiana... acquired by the Yankees with left-handed pitcher Joely Rodríguez and cash considerations from the Texas Rangers in exchange for minor league right-handed pitcher Glenn Otto and infielders Ezequiel Duran, Trevor Hauver and Josh Smith on July 29, 2021...acquired by Los Angeles-NL in exchange for minor league right-handed pitcher Clayton Beeter on August 2, 2022...signed a one-year contract with Minnesota on December 20, 2022.

| | | | G. | ALL! | 0'5 | WIL | LD C | ARI | D SI | ERIE | S R | EC | ORD | | | | | | |
|---------|----------------|-------|----|------|------|------|------|-----|------|------|-----|----|-----|----|----|----|----|-------|-------|
| YEAR | OPPONENT | AVG | G | AB | R | Н | 2B | 3B | HR | RBI | SH | SF | HBP | BB | SO | SB | CS | OBP | OPS |
| 2021 | Boston | .000 | 1 | 4 | 0 | 0 | 0 | 0 | 0 | 0 | 0 | 0 | 0 | 0 | 1 | 0 | 0 | .000 | .000 |
| | | | (| GAL | LO'S | DI | VIS | ION | SE | RIES | RE | CO | RD | | | | | | |
| YEAR | OPPONENT | AVG | G | AB | R | Н | 2B | 3B | HR | RBI | SH | SF | HBP | BB | SO | SB | CS | OBP | OPS |
| 2022 | San Diego | .000 | 0 | 0 | 0 | 0 | 0 | 0 | 0 | 0 | 0 | 0 | 0 | 0 | 0 | 0 | 0 | .000 | .000 |
| | | | (| GAL | LO'S | S AI | LL-§ | STA | R G | AME | RE | CO | RD | | | | | | |
| YEAR | HOST | AVG | G | AB | R | Н | 2B | 3B | HR | RBI | SH | SF | HBP | BB | SO | SB | CS | OBP | OPS |
| 2019 | Cleveland | 1.000 | 1 | 1 | 1 | 1 | 0 | 0 | 1 | 1 | 0 | 0 | 0 | 0 | 0 | 0 | 0 | 1.000 | 4.000 |
| 2021 | Colorado | .000 | 1 | 0 | 0 | 0 | 0 | 0 | 0 | 0 | 0 | 0 | 0 | 1 | 0 | 0 | 0 | 1.000 | 0.00 |
| All-Sta | ır Game Totals | 1.000 | 2 | 1 | 1 | 1 | 0 | 0 | 1 | 1 | 0 | 0 | 0 | 1 | 0 | 0 | 0 | 1.000 | |

| | | GALLO' | S CAREE | R FIELDII | NG RECO | RD | | |
|------------|------|--------|---------|-----------|---------|------|-----|----|
| POSITION | PCT | G | P0 | Α | E | TC | DP | PB |
| Outfield | .984 | 517 | 953 | 40 | 16 | 1009 | 7 | _ |
| First Base | .995 | 96 | 718 | 32 | 4 | 754 | 80 | |
| Third Base | .921 | 92 | 58 | 153 | 18 | 229 | 20 | _ |
| Totals | .981 | 705 | 1729 | 224 | 38 | 1992 | 107 | _ |

| | | | | | GAI | LLO' | SB | ATT | ING | RE | COF | 2D | | | | | | | |
|--------|-------------------|------|-----|------|-----|------|----|-----|-----|-----|-----|----|-----|-----|------|----|----|------|-------|
| YEAR | CLUB | AVG | G | AB | R | Н | 2B | 3B | HR | RBI | SH | SF | HBP | BB | SO | SB | CS | OBP | OPS |
| 2012 | AZL Rangers | .293 | 43 | 150 | 44 | 44 | 10 | 1 | 18 | 43 | 0 | 3 | 3 | 37 | 52 | 6 | 0 | .435 | 1.169 |
| | Spokane | .214 | 16 | 56 | 9 | 12 | 2 | 0 | 4 | 9 | 0 | 0 | 0 | 11 | 26 | 0 | 0 | .343 | .808 |
| 2013 | AZL Rangers | .368 | 5 | 19 | 4 | 7 | 4 | 0 | 2 | 10 | 0 | 0 | 0 | 2 | 7 | 1 | 0 | .429 | 1.323 |
| | Hickory | .245 | 106 | 392 | 82 | 96 | 19 | 5 | 38 | 78 | 0 | 1 | 5 | 48 | 165 | 14 | 1 | .334 | .944 |
| 2014 | Myrtle Beach | .323 | 58 | 189 | 53 | 61 | 9 | 3 | 21 | 50 | 0 | 4 | 2 | 51 | 64 | 5 | 3 | .463 | 1.199 |
| | Frisco | .232 | 68 | 250 | 44 | 58 | 10 | 0 | 21 | 56 | 1 | 1 | 3 | 36 | 115 | 2 | 0 | .335 | .859 |
| 2015 | Frisco | .314 | 34 | 121 | 21 | 38 | 10 | 1 | 9 | 31 | 0 | 1 | 0 | 24 | 49 | 1 | 0 | .425 | 1.061 |
| | Round Rock | .195 | 53 | 200 | 20 | 39 | 9 | 0 | 14 | 32 | 0 | 1 | 0 | 27 | 90 | 1 | 0 | .290 | .740 |
| | TEXAS | .204 | 36 | 108 | 16 | 22 | 3 | 1 | 6 | 14 | 0 | 0 | 0 | 15 | 57 | 3 | 0 | .301 | .718 |
| 2016 | Round Rock | .240 | 102 | 359 | 71 | 86 | 17 | 6 | 25 | 66 | 0 | 1 | 5 | 68 | 150 | 2 | 0 | .367 | .896 |
| | TEXAS | .040 | 17 | 25 | 2 | 1_ | 0 | 0 | 1 | 1 | 0 | 0 | 0 | 5 | 19 | 1 | 0 | .200 | .360 |
| 2017 | TEXAS | .209 | 145 | 449 | 85 | 94 | 18 | 3 | 41 | 80 | 0 | 0 | 8 | 75 | 196 | 7 | 2 | .333 | .869 |
| 2018 | TEXAS | .206 | 148 | 500 | 82 | 103 | 24 | 1 | 40 | 92 | 0 | 0 | 3 | 74 | 207 | 3 | 4 | .312 | .810 |
| 2019 | AZL Rangers | .273 | 4 | 11 | 3 | 3 | 1 | 0 | 2 | 3 | 0 | 0 | 0 | 5 | 3 | 0 | 0 | .500 | 1.409 |
| | TEXAS | .253 | 70 | 241 | 54 | 61 | 15 | 1 | 22 | 49 | 1 | 1_ | 2 | 52 | 114 | 4 | 2 | .389 | .986 |
| 2020 | TEXAS | .181 | 57 | 193 | 23 | 35 | 8 | 0 | 10 | 26 | 0 | 0 | 4 | 29 | 79 | 2 | 0 | .301 | .679 |
| 2021 | TEXAS | .223 | 95 | 310 | 57 | 69 | 6 | 1 | 25 | 55 | 0 | 0 | 4 | 74 | 125 | 6 | 0 | .379 | .869 |
| | NEW YORK-AL | .160 | 58 | 188 | 33 | 30 | 7 | 0 | 13 | 22 | 0 | 1 | 2 | 37 | 88 | 0 | 0 | .303 | .707 |
| 2022 | NEW YORK-AL | .159 | 82 | 233 | 32 | 37 | 4 | 1 | 12 | 24 | 0 | 0 | 0 | 40 | 106 | 2 | 0 | .282 | .621 |
| | LOS ANGELES-NL | .162 | 44 | 117 | 16 | 19 | 4 | 1 | 7 | 23 | 0 | 1 | 3 | 16 | 57 | 1 | 0 | .277 | .671 |
| Minor | League Totals | .254 | 489 | 1747 | 351 | 444 | 91 | 16 | 154 | 378 | 1 | 12 | 18 | 309 | 721 | 32 | 4 | .370 | .959 |
| Ameri | can League Totals | .201 | 708 | 2247 | 384 | 452 | 85 | 8 | 170 | 363 | 1 | 2 | 23 | 401 | 991 | 28 | 8 | .328 | .801 |
| Nation | nal League Totals | .162 | 44 | 117 | 16 | 19 | 4 | 1 | 7 | 23 | 0 | 1 | 3 | 16 | 57 | 1 | 0 | .277 | .671 |
| Major | League Totals | .199 | 752 | 2364 | 400 | 471 | 89 | 9 | 177 | 386 | 1 | 3 | 26 | 417 | 1048 | 29 | 8 | .325 | .794 |

| GALLO | 'S PROFESSIONAL INJURED | LIST HISTORY |
|----------------------------|-------------------------|---------------------|
| DATES | INJURY | LEVEL |
| May 22-25, 2022 | | New York-AL |
| July 24-end of 2019 season | Fractured Right Wrist | Texas |
| June 2-25, 2019 | Strained Left Oblique | Texas |
| August 22-29, 2017 | Concussion | Texas |
| May 1-19, 2016 | Left Groin Strain | Triple-A Round Rock |
| April 9-25, 2015 | Left Ankle Surgery | Double-A Frisco |
| July 9-August 8, 2013 | Right Groin Strain | Single-A Hickory |





OF

H/W: 6-1/221 B/T: R/R OPENING DAY AGE: 31 BORN: 1/26/1992 in La Habra, CA RESIDES: Chino Hills. CA

M.L. SERVICE: 2 years, 163 days
OPTIONS USED: 2 of 3

CONTRACT STATUS: Signed thru 2023

PERSONAL: Kyle Bruce Garlick...Instagram: @kylegarlick...2010 graduate of Chino Hills High School (CA)... graduate of California Polytechnic State University, Pomona...attended the University of Oregon....hobbies include spending time with family and friends, and playing video games.

CAREER HIGHLIGHTS: Twins are fourth organization (Los Angeles-NL - 2015-19, Philadelphia - 2020, Atlanta 2021)...hit first career leadoff home run on May 7, 2021 at Detroit...recorded career-high four-game hitting streak from May 5-8, 2021...made major league debut on May 19, 2019 for Los Angeles-NL.

POSTSEASON CAREER: Has not appeared at major league level.

2022

- Was an invite to Twins spring training...reassigned to minor league camp on April 7 and began season with Triple-A St. Paul.
- Played in four games for the Saints and had contract selected by Twins April 15 (Dereck Rodríguez DFA).
- Had first career multi-homer game April 30 at Tampa Bay...second career multi-homer game on June 3 at Toronto, including a career-high-tying three hits...in both two-homer games, tied career-high with three RBI.
- Placed on 10-day Injured List May 2 with a strained right calf...played in two games on rehab assignment with St. Paul and reinstated May 16.
- # Hit safely in career-high six-straight games from May 20-29.
- Placed on 10-day Injured List June 7 with a strained left hamstring...played in three games on rehab assignment with St. Paul and reinstated June 19.
- * Hit .381 (8-for-21) with two home runs, four RBI, a .667 slugging percentage and a 1.048 OPS in eight June games.
- Placed on 10-day Injured List with right ribcage contusion after colliding with the leftfield wall July 29 at San Diego...played two games on
 rehab assignment with Triple-A St. Paul and was reinstated by Twins on August 26.
- * Tied career-high with three hits again August 26 vs. San Francisco (2 singles, 1 home run).
- Placed back on 10-day Injured List September 16 with a sprained left wrist and did not return.
- * Hit .370 (10-for-27) with four home runs, nine RBI and a 1.194 OPS from the third spot in the lineup.
- # Hit .243 (18-for-74) with six home runs and an .805 OPS vs. left-handed pitching, compared to .224 (17-for-76) with three home runs and a .631 OPS vs. right-handers.
- * Set career-highs in games (66), hits (35), runs (23), home runs (9), RBI (18) and walks (8).
- * Signed a one-year contract with the Twins November 15, avoiding arbitration.
- Designated for release or assignment when the Twins signed Carlos Correa January 11...cleared waivers and outrighted to Triple-A St. Paul, accepting invite to Twins spring training January 17.

2021: Made Twins Opening Day roster, the first of his career after being claimed by Minnesota off waivers from Atlanta February 11...was one of five outfielders on roster...placed on COVID Injured List from April 20-29...recorded first career two-double game May 5 vs. Texas...hit first career leadoff home run May 7 at Detroit, off Tarik Skubal...set career-high with four-game hitting streak from May 5-8, going 6-for-14 (.429) with four doubles and one home run in that span...hit tie-breaking, game-winning three-run home run in the 10th inning May 23 at Cleveland, off James Karinchak...entered as a defensive replacement for Max Kepler in the seventh inning and homered in his only at-bat, giving the Twins an 8-5 victory and their first extra-inning win of the season after starting the year 0-8 in extras...homered four times in a nine-game span from May 23-June 5... placed on 10-day Injured List with a sports hernia June 9...played in two games on rehab assignment with Triple-A St. Paul, going 2-for-7 with a walk but was shut back down and underwent surgery August 10 to repair his sports hernia...transferred to 60-day IL July 24 (Jake Cave reinstated from IL) and did not return...played 18 games (13 starts) in rightfield, 12 games (9 starts) in leftfield and five games (2 starts) in centerfield for the Twins...hit .271 (16-for-59) with six doubles and four home runs against left-handed pitching and .175 (7-for-40) with two doubles and one home run against right-handed pitching...set career highs in games (36), runs (17), hits (23), doubles (8), home runs (5), RBI (10) and walks (6).

2020: Began season at Philadelphia alternate training site in Lehigh Valley after being DFA'd by Dodgers in February...recalled by Phillies August 20, played in just four games, going 0-for-5...placed on 10-day Injured List from September 16-28 with a right oblique strain, missing 16 games... went 1-for-5 with a double and a career-high tying three RBI September 12, at Miami.

CAREER HIGHS

Hits: 3, 3x, last 8/26/22 vs. SF RBI: 3, 5x, last 6/3/22 at TOR HR: 2, 2x, last 6/3/22 at TOR

GS: - -

SB: 1, 5/21/21 at BAL **Hit-Streak**: 4, 5/5-8/21

WALK-OFF HITS/PA

None

MULTI-HR GAMES 4/30/22 at TB 6/3/22 at TOR



- 2019: Was a non-roster invitee to Los Angeles-NL spring training...began the season with Triple-A Oklahoma City...hit three HR in a game twice: May 5 at New Orleans and July 18 at lowa...selected as an organization All-Star by MiLB.com...had 50 extra-base hits in 81 games (304 PA) with Oklahoma City: 58.8% of his hits went for extra bases...had contract selected by Los Angeles-NL on May 17...made major league debut as a pinch-hitter, May 19 at Cincinnati (0-for-1)...collected first major league hit (double), June 8 at San Francisco...hit first career home run June 19 vs. San Francisco (Drew Pomeranz)...had four stints with the Dodgers: May 17-19, May 24, June 5-July 6 and August 13-18.
- 2018: Opened the season with Double-A Tulsa...promoted to Triple-A Oklahoma City on April 30 for the remainder of season...led OKC in homers (17)...had two multi-HR games (with Tulsa and with Oklahoma City).
- 2017: Spent most of the year with Double-A Tulsa (Los Angeles-NL)...was on the 7-day Injured List, May 31-July 30, with a right hand fracture; included a rehab assignment with AZL Dodgers...named Texas League Player of the Week, August 28-September 3.
- 2016: Split the season between High-A Rancho Cucamonga and Double-A Tulsa (Los Angeles-NL)...named a California League Midseason All-Star... selected as an organization All-Star by MiLB.com...ranked tied for fifth among all minor league hitters with 42 doubles.
- 2015: Played for the AZL Dodgers, Rookie-Ogden, Low-A Great Lakes and High-A Rancho Cucamonga (Los Angeles-NL) in his first professional season, combining to slash .349/.397/.591 with 34 extra-base hits in 60 games...was on the 7-day Injured List from August 28-end of season with a left wrist strain.

PROFESSIONAL: Originally selected by Los Angeles-NL in 28th round of 2015 First-Year Player Draft...traded to Philadelphia in exchange for left-handed pitcher Tyler Gilbert on February 15, 2020...acquired off waivers by Atlanta on January 22, 2021; DFA'ed February 5 and claimed off waivers by Minnesota February 11, 2021.

| | GARLICK'S BATTING RECORD | | | | | | | | | | | | | | | | | | |
|--------|--------------------------|------|-----|------|-----|-----|-----|----|----|-----|----|-----|-----|-----|-----|-----|----|------|-------|
| YEAR | CLUB | AVG | G | AB | R | Н | 2B | 3B | HR | RBI | SH | SF | HBP | BB | SO | SB | CS | OBP | OPS |
| 2015 | AZL Dodgers | .375 | 4 | 16 | 6 | 6 | 2 | 2 | 0 | 3 | 0 | 1 | 0 | 1 | 2 | 0 | 0 | .389 | 1.139 |
| | Ogden | .400 | 4 | 15 | 2 | 6 | 3 | 0 | 0 | 3 | 0 | 1 | 0 | 1 | 2 | 0 | 0 | .412 | 1.012 |
| | Great Lakes | .327 | 38 | 147 | 24 | 48 | 12 | 2 | 4 | 24 | 0 | 0 | 4 | 10 | 35 | 2 | 2 | .385 | .902 |
| | Rancho Cucamonga | .389 | 14 | 54 | 16 | 21 | 4 | 0 | 5 | 14 | 0 | 2 | 1 | 4 | 20 | 0 | 0 | .426 | 1.167 |
| 2016 | Rancho Cucamonga | .306 | 49 | 196 | 38 | 60 | 13 | 1 | 11 | 37 | 0 | 0 | 4 | 15 | 57 | 0 | 0 | .367 | .918 |
| | Tulsa | .284 | 79 | 292 | 42 | 83 | 29 | 2 | 8 | 39 | 0 | 3 | 6 | 18 | 83 | 1 | 0 | .335 | .815 |
| 2017 | AZL Dodgers | .353 | 5 | 17 | 4 | 6 | 3 | 0 | 1 | 2 | 0 | 0 | 1 | 2 | 4 | 0 | 0 | .450 | 1.156 |
| | Tulsa | .239 | 74 | 268 | 45 | 64 | 9 | 0 | 17 | 42 | 0 | 3 | 4 | 30 | 78 | 1 | 0 | .321 | .784 |
| 2018 | Tulsa | .282 | 19 | 78 | 11 | 22 | 4 | 0 | 5 | 14 | 0 | 1 | 0 | 6 | 33 | 0 | 0 | .329 | .855 |
| | Oklahoma City | .253 | 97 | 324 | 49 | 82 | 18 | 2 | 17 | 46 | 0 | 1 | 2 | 14 | 105 | 2 | 0 | .287 | .766 |
| 2019 | Oklahoma City | .314 | 81 | 271 | 54 | 85 | 25 | 2 | 23 | 59 | 0 | 2 | 6 | 25 | 84 | 2 | 1 | .382 | 1.057 |
| | LOS ANGELES-NL | .250 | 30 | 48 | 8 | 12 | 4 | 0 | 3 | 6 | 0 | 0 | 0 | 5 | 19 | 0 | 0 | .321 | .842 |
| 2020 | PHILADELPHIA | .136 | 12 | 22 | 0 | 3 | 1 | 0 | 0 | 3 | 0 | 0 | 1 | 0 | 7 | 0 | 0 | .174 | .356 |
| 2021 | St. Paul | .286 | 2 | 7 | 0 | 2 | 0 | 0 | 0 | 1 | 0 | 0 | 0 | 1 | 1 | 0 | 0 | .375 | .661 |
| | MINNESOTA | .232 | 36 | 99 | 17 | 23 | 8 | 0 | 5 | 10 | 0 | - 1 | 1 | 6 | 32 | - 1 | 0 | .280 | .745 |
| 2022 | St. Paul | .250 | 11 | 40 | 5 | 10 | 1 | 1 | 3 | 7 | 0 | 0 | 0 | 6 | 16 | 0 | 0 | .348 | .898 |
| | MINNESOTA | .233 | 66 | 150 | 23 | 35 | 3 | 0 | 9 | 18 | 0 | - 1 | 3 | 8 | 48 | 0 | 0 | .284 | .717 |
| Minor | League Totals | .287 | 477 | 1725 | 296 | 495 | 123 | 12 | 94 | 291 | 0 | 14 | 28 | 133 | 520 | 8 | 3 | .345 | .881 |
| Ameri | can League Totals | .233 | 102 | 249 | 40 | 58 | 11 | 0 | 14 | 28 | 0 | 2 | 4 | 14 | 80 | 1 | 0 | .283 | .728 |
| Nation | al League Totals | .214 | 42 | 70 | 8 | 15 | 5 | 0 | 3 | 9 | 0 | 0 | 1 | 5 | 26 | 0 | 0 | .276 | .691 |
| Major | League Totals | .229 | 144 | 319 | 48 | 73 | 16 | 0 | 17 | 37 | 0 | 2 | 5 | 19 | 106 | 1 | 0 | .281 | .720 |

| | | ARLICK | 'S CAREE | R FIELD | ING REC | ORD | | |
|----------|------|--------|----------|---------|---------|-----|----|----|
| POSITION | PCT | G | P0 | Α | E | TC | DP | PB |
| Outfield | .993 | 107 | 142 | 3 | 1 | 146 | 1 | _ |

| GARLICK'S PROFESSIONAL INJURED LIST HISTORY | | |
|---|-------------------------|-------------------------|
| DATES | INJURY | LEVEL |
| September 16-end of 2022 season | Sprained Left Wrist | Minnesota |
| August 4-26, 2022 | Right Ribcage Contusion | Minnesota |
| June 7-19, 2022 | Strained Left Hamstring | Minnesota |
| May 2-16, 2022 | Strained Right Calf | Minnesota |
| June 9-end of 2021 season | Sports Hernia | Minnesota |
| April 20-29, 2021 | COVID IL | Minnesota |
| September 16-end of 2020 season | Right Oblique Strain | Philadelphia |
| May 31-July 30, 2017 | Right Hand Fracture | Double-A Tulsa |
| August 28-end of 2015 season | Left Wrist Strain | High-A Rancho Cucamonga |



PERSONAL: Nicholas Chad Gordon...Twitter: @FlashGThe3rd...Instagram: @flashgthre3rd...son, Jaxon (born in 2018)...2014 graduate of Olympia (FL) High School...hit. 517 with 10 doubles, two triples, six home runs, 27 RBI and 13 stolen bases as a senior, and .505 with 15 doubles, six triples and 12 stolen bases as a junior...named Gatorade Florida Baseball Player of the Year in 2013 and '14 and named a Perfect Game All-American...rated as fifth-best prospect in the 2014 draft by MLB.com...ranked as the sixth-best prospect, and as having the best infield arm in the 2014 draft by Baseball America...verbally committed to Florida State, but elected to play professional baseball...is the son of three-time All-Star right-handed pitcher Tom "Flash" Gordon and half-brother of MLB infielder/outfielder Dee Strange-Gordon...produces hip hop music in spare time, rapping under the alias G-Cinco (gcincomusic.com)...one of favorite all-time TV shows is rispare time, rapping under the alias G-Cinco (gcincomusic.com)...one of favorite all-time TV shows is Frison Break...went on 2023 Twins Winter Caravan, visiting Minneapolis' Southside Village Boys & Girls Club, as well as St. Cloud, MN and Fargo, ND...participated in 2023 TwinsFest at Target Field in January.

CAREER HIGHLIGHTS: Given 2022 Charles O. Johnson Award for Most Improved Twin, an award voted on by the Twin Cities Chapter of the BBWAA...made major league debut May 6, 2021 vs. Texas; recorded first career hit with a fourth-inning single off Jordan Lyles...named to the 2017 SiriusXM All-Star Futures Game, leading off and playing shortstop for the U.S. Team...named 2017 Southern League Midseason All-Star... named 2017 Southern League Postseason All-Star...the de eighth-best prospect in Twins system Baseball America entering 2018, 80th-best prospect in baseball by MLB.com...named 2016 Florida State League Mid- and Postseason All-Star...named shortstop on the Twins 2016 organization All-Star team by

CAREER HIGHS

Hits: 3x, 7x, last 9/20/22 at KC

RBI: 6, 8/30/22 vs. BOS

HR: 1, 13x, last 9/19/22 at CLE

GS: 1, 8/30/22 vs. BOS

SB: 2, 2x, last 6/12/21 vs. HOU

Hit-Streak: 7, 9/5-11/22

WALK-OFF HITS/PA

None

MULTI-HR GAMES

None

MiLB.com...played in Arizona Fall League for Surprise in 2016 and named to ĀFL Rising Stars Team and All-Prospect Team...named top prospect in Twins system by Baseball America entering 2016...also ranked 53rd-best prospect in baseball by Baseball America, 91st by MLB.com and 62nd by BaseballProspect.com entering 2016...selected to 2014 Appalachian League Postseason All-Star team and sixth-best prospect in the Twins system by Baseball America and the 33rd-best prospect in baseball by MLB.com entering 2015.

POSTSEASON CAREER: Has not appeared at major league level.

วกวา

- Made Opening Day roster for first time in career and spent season as club's utility player...first full season at major league level.
- # Hit solo home run in 1-0 Twins victory on June 23 vs. Cleveland, becoming second player in Twins/Senators franchise history to start in the ninth spot in the batting order and hit the lone home run in a 1-0 victory, the other was pitcher "Long Tom" Hughes, who hit a 10th inning home run in a Senators win over the St. Louis Browns on August 3, 1906. (Elias)
- # Hit safely in six-straight games from July 2-8, batting .500 (8-for-16) with three doubles, one home run, an .875 slugging percentage and a 1.375 OPS in that span.
- * Doubled in career-high four-straight games from July 27-August 1.
- Tied career-high and set season-high with three hits three times: August 1 vs. Detroit, August 5 vs. Toronto and September 20 at Kansas City...the August 5 game included a double and a home run.
- Set career-high with six RBI, including first career grand slam August 30 vs. Boston...the grand slam was hit off Ryan Brasier...the six RBI
 were the most for a Twin in 2022.
- # Hit .321 (26-for-81) with nine doubles, one triple, two home runs, 17 RBI, 11 runs scored, six walks and an .890 OPS in 26 August games.
- # Hit safely in career-long seven-straight games from September 5-11, hitting .370 (10-for-27) with an .858 OPS in that span.
- Recorded 15 doubles from August 1-end of season, tied for sixth-most in the AL in that span...also recorded 35 RBI in that time, 11th-most in the AL...among Twins players in that span, ranked first in doubles and RBI, tied for third in home runs (5), fourth in games (57) and fifth in hits (54).
- Made four pitching appearances on season, first four of career: May 11 vs. Houston, July 14 vs. Chicago-AL, July 29 at San Diego and September 3 at Chicago-AL, combining to allow nine runs on 10 hits in 3.2 innings pitched, with two home runs allowed, four walks and no strikeouts...in his mound debut on May 11, he pitched 1.0 scoreless inning with one hit allowed...tied catcher Chris Gimenez (2017) and catcher Williams Astudillo (2021) for most pitching appearances by a Twins position player in single season.
- # Hit .280 (58-for-207) with a .780 OPS in 63 games post-All-Star break, compared to .263 (52-for-198) with a .704 OPS in 73 games pre-All-Star Break.
- # Hit .298 (65-for-218) in 77 night games, compared to .241 (45-for-187) in 59 day games.

- # Hit .289 (94-for-325) with 37 extra-base hits (25 doubles, 4 triples, 8 home runs) and a .793 OPS against right-handed pitching, compared to .200 (16-for-80) with four extra-base hits (3 doubles, 1 home run) and a .542 OPS against lefties.
- Played in 153 games defensively, leading the team...appeared in 62 games (47 starts) in leftfield, 38 games (31 starts) in centerfield, 36 games (29 starts) at second base, 17 games (7 starts) at shortstop, one game (0 starts) in rightfield and one game (0 starts) at third base... recorded three outfield assists, two from leftfield and one from centerfield.
- * Set career-highs in games (138), runs (45), hits (110), triples (4), home runs (9), RBI (50) and walks (19).
- * Ranked fifth on Twins in OPS at .743 (minimum of 400 at-bats).
- Given Charles O. Johnson Award for Most Improved Twin, an award voted on by the Twin Cities Chapter of the BBWAA.

2021: Was in Twins spring training, the fourth of career, and optioned to the alternate training site March 15...began season at Triple-A St. Paul...hit .400 (12-for-30) with one triple, one home run, four RBI, five walks, a .486 on-base percentage and a 1.052 OPS in nine games for the Saints and was recalled from alternate training site April 23, one of four different stints he had with the Twins...made major league debut May 6 vs. Texas, batting seventh and playing second base...went 1-for-2 with a single, a walk and a strikeout...walked in first career plate appearance then stole second base...became the fifth Twin with a stolen base in his first career game, first since Jake Cave May 19, 2018 vs. Milwaukee...the others: Matt Macri (May 24, 2008), Kirby Puckett (May 8, 1984) and César Tovar (April 12, 1965)...recorded first career hit with a fourth-inning single off Jordan Lyles...stole another base becoming the first player in Twins history (since 1961) and 13th player in major league history (since 1901) to steal multiple bags in his first career game, first in the majors since Cesar Puello did so for Los Angeles-AL vs. Baltimore August 9, 2017... recorded first career three-hit game June 4 at Kansas City, including his first career home run, a solo shot off Wade Davis...his father Tom Gordon was in attendance, his first time watching Nick at the major league level...stole five bases in first 10 career major league games from May 6-June 12...also batted .318 (14-for-44) in 16 games in June...matched career/season-high with three

THE NICK GORDON LP

Nick enjoys writing and producing hip hop of his since the eighth grade. Nick's older half-brother, Dee, introduced his music to his Seattle teammates (2018-20), who would blast Nick's music in the Mariners clubhouse. Nick estimated that about six or seven of Dee's teammates (including Dee himself), used Nick's music for their walk-up songs. Former teammate, Miguel Sanó, used the song "GOAT" as his walk-up song with the Twins in 2022. Nick's music can be found on most platforms, including Apple Music, SoundCloud, Spotify, and many more.

hits three more times: September 5 at Tampa Bay, September 21 at Chicago-NL and September 23 vs. Toronto...recorded 15 RBI in 24 September/ October games...combined to hit .251 (68-for-271) with nine doubles, two triples, seven home runs, 32 RBI and 30 runs scored in 91 games between St. Paul and Minnesota...played 34 games (24 starts) in centrefield, 17 games (13 starts) in second base, 14 games (8 starts) at shortstop, 11 games (7 starts) in leftfield, two games (0 starts) at third base, one game (0 starts) in rightfield...committed just two errors on the season (157 total chances), one at second and one at third...hit .244 (11-for-45) with a .521 OPS against left-handed pitching and .239 (37-for-155) with a .683 OPS against right-handed pitching...ranked tied for fifth among American League rookies in stolen bases (10)...went 10-for-11 in stolen base attempts for a 90.9% success rate, the 11th best in club history and second best among rookies (Alexi Casilla, 2007 - 11-for-12/91.7%).

2020: Missed entire season with undisclosed injury...ranked Twins 16th-best prospect by MLB.com.

2019: Spent third career spring training with Twins; optioned to Triple-A Rochester March 12 where he played entire season...reached safely in 24 consecutive games from May 22-June 20, hitting .298 (28-for-94) with a .343 on-base percentage in that span...hit safely in season-long 16 straight games from June 1-20...hit .331 (39-for-118) with 13 doubles, one triple, two home runs, 19 RBI and a .893 OPS in final 28 games from July 1-August 2...placed on 7-day Injured List August 3 with a left knee contusion after being hit by a pitch August 2 at Pawtucket, ending his season...played 40 games (39 starts) at shortstop for Wings and 30 games (29 starts) at second base...hit .307 (66-for-215) with 27 extra-base hits vs. left-handed pitching and .273 (21-for-77) with nine extra-base hits vs. left-handed pitching ..despite playing in just 70 games for Red Wings, led club in stolen bases (14), while ranking second in doubles (29), fourth in runs scored (49), and fifth in hits (87) and total bases (134).

2018: Was an invite to Twins spring training, the second of his career; reassigned to minor league camp March 18...began season with Double-A Chattanooga and recorded a four-hit game in first game April 5 vs. Birmingham...named Twins minor league player of the week May 12, hitting 385 (10-for-26) with three doubles, one home run and five RBI in seven games for the Lookouts...promoted to Triple-A Rochester May 22 where he finished the season...between both stops, played 103 games (102 starts) at shortstop and 36 games (35 starts) at second base...combined to hit .248 (135-for-544) with 23 doubles, seven triples, seven home runs, 49 RBI, 62 runs scored, 20 stolen bases and a .298 on-base percentage in 141 games between Chattanooga and Rochester...led all of minor league baseball in games played (141), playing 99 with the Red Wings and 42 with the Lookouts...ranked third in at-bats (544)...added to Twins 40-man roster November 20.

2017: Was an invite to first career Twins spring training; reassigned to minor league camp March 18; spent entire season with Double-A Chattanooga... named MiLB.com Southern League Player of the Month for May, hitting .294 (32-for-109) with 11 doubles, three triples, three home runs, 15 RBI and 14 walks in 27 games...named Southern League Midseason All-Star..named SiriusXM Futures Game All-Star, leading off and playing shortstop for the U.S. Team, going 1-for-3 with a run scored...set season-high and tied minor league career-high with five hits August 14 at Birmingham...named SL Postseason All-Star...hit. 299 (119-for-398) vs. right-handed pitching and .174 (21-for-121) vs. left-handed pitching...ranked tied for second in all of Double-A baseball in triples (8) and fourth in at-bats (519)...ranked tied for first in SL in triples (8) and fourth in at-bats (519)...ranked tied for first in SL in triples (8) third in hits (140) and runs (80), fourth in total bases (212), and tied for sixth in doubles (29)...ranked eighth best prospect in Twins system by Baseball America, entering 2018...ranked 80th-best prospect in baseball by MLB.com.

2016: Spent entire season with High-A Fort Myers...named Twins minor league Player of the Week April 16, hitting .444 (12-for-27) with five doubles, one home run, four RBI, five runs scored and two stolen bases in six games for the Miracle...placed on 7-day Injured List May 4 with a concussion; reinstated May 11...hit .315 (108-for-343) against right-handed pitching and .220 (26-for-118) against left-handed pitching...led Miracle in hits (134), doubles (23), triples (6), RBI (52), total bases (178), runs (56), at-bats (461) and stolen bases (19)...ranked fourth in Florida State League in hits, tied for seventh in triples and 11th in total bases...played 103 games (102 starts) at shortstop for Miracle, two games (both starts) at second base and one game (1 start) at third base, committing 26 total errors...named Florida State League Mid- and Postseason All-Star...named shortstop on the Twins organization All-Star team by MiLB.com...played in Arizona Fall League for Surprise, hitting .346 (28-for-81) with four doubles, two triples, seven RBI, eight walks and a .418 on-base percentage in 21 games...named to AFL Rising Stars Team and All-Prospect Team...named top prospect in Twins system by Baseball America entering 2017.

2015: Spent entire season with Low-A Cedar Rapids...led Kernels in hits (133), runs (79), RBI (58) and doubles (23), and was second in stolen bases (25) and triples (7)...ranked second in Midwest League in runs scored (79)...finished with the fifth most stolen bases in the Twins system and sixth in batting average (.277)...ranked as the fourth best prospect in the Twins system by Baseball America entering 2016...also ranked 53rd-best prospect in baseball by Baseball America, 91st by MLB.com and 62nd by BaseballProspect.com entering 2016.

2014: Spent first professional season with Rookie-Elizabethton...selected to Appalachian League Postseason All-Star team...finished with a .294 batting average, ranking fourth among Twins minor leaguers and eighth in the Twins organization...named sixth-best prospect in the Twins system by Baseball America and the 33rd-best prospect in baseball by MLB.com entering 2015.


PROFESSIONAL: Selected by Twins in first round (5th overall) of 2014 First-Year Player Draft; signed by scout Brett Dowdy.

| | | | | 0 | OR | DON | I'S E | BAT' | TIN | G RI | ECO | RD | | | | | | | |
|-------|---------------|------|-----|------|-----|-----|-------|-------|--------|--------|--------|----|-----|-----|-----|-----|----|------|------|
| YEAR | CLUB | AVG | G | AB | R | Н | 2B | 3B | HR | RBI | SH | SF | HBP | BB | SO | SB | CS | OBP | OPS |
| 2014 | Elizabethton | .294 | 57 | 235 | 46 | 69 | 6 | 4 | 1 | 28 | 0 | 4 | 5 | 11 | 45 | 11 | 7 | .333 | .699 |
| 2015 | Cedar Rapids | .277 | 120 | 481 | 79 | 133 | 23 | . 7 | 1 | 58 | 3 | 4 | 6 | 39 | 88 | 25 | 8 | .336 | .696 |
| 2016 | Fort Myers | .291 | 116 | 461 | 56 | 134 | 23 | 6 | 3 | 52 | 1 | 0 | 8 | 23 | 87 | 19 | 13 | .335 | .721 |
| 2017 | Chattanooga | .270 | 122 | 519 | 80 | 140 | 29 | 8 | 9 | 66 | 0 | 2 | 4 | 53 | 134 | 13 | 7 | .341 | .749 |
| 2018 | Chattanooga | .333 | 42 | 162 | 22 | 54 | 10 | 3 | 5 | 20 | 0 | 4 | 4 | 11 | 27 | 7 | 2 | .381 | .906 |
| | Rochester | .212 | 99 | 382 | 40 | 81 | 13 | 4 | 2 | 29 | 1 | 1 | 3 | 23 | 82 | 13 | 3 | .262 | .544 |
| 2019 | Rochester | .298 | 70 | 292 | 49 | 87 | 29 | 3 | 4 | 40 | 0 | 5 | 4 | 18 | 65 | 14 | 4 | .342 | .801 |
| 2020 | | | | | | | DI | D NOT | PLAY F | PROFES | SIONAL | LY | | | | | | | |
| 2021 | St. Paul | .282 | 18 | 71 | 11 | 20 | 0 | 1 | 3 | 9 | 0 | 0 | 0 | 6 | 12 | 7 | 2 | .338 | .774 |
| | MINNESOTA | .240 | 73 | 200 | 19 | 48 | 9 | 1 | 4 | 23 | 0 | 1 | 3 | 12 | 55 | 10 | 1 | .292 | .647 |
| 2022 | MINNESOTA | .272 | 138 | 405 | 45 | 110 | 28 | 4 | 9 | 50 | 3 | 6 | 10 | 19 | 105 | 6 | 4 | .316 | .743 |
| Minor | League Totals | .276 | 644 | 2603 | 383 | 718 | 133 | 36 | 28 | 302 | 5 | 20 | 34 | 184 | 540 | 109 | 46 | .329 | .716 |
| Major | League Totals | .261 | 211 | 605 | 64 | 158 | 37 | 5 | 13 | 73 | 3 | 7 | 13 | 31 | 160 | 16 | 5 | .308 | .711 |

| | | GORDON | S CAREE | R FIELDI | NG REC | ORD | | |
|-------------|------|--------|---------|----------|--------|-----|----|----|
| POSITION | PCT | G | P0 | Α | E | TC | DP | PB |
| Outfield | .988 | 140 | 233 | 4 | 3 | 240 | 1 | _ |
| Second Base | .969 | 53 | 66 | 90 | 5 | 161 | 24 | _ |
| Shortstop | .970 | 31 | 23 | 42 | 2 | 67 | 11 | _ |
| Third Base | .800 | 3 | 0 | 4 | 1 | 5 | 0 | — |
| Totals | .977 | 227 | 322 | 140 | 11 | 473 | 36 | _ |

| | | | | G | ORE | DON | 'S I | PIT(| CHIN | G RI | ECO | RD | | | | | | | |
|------|-----------|-----|-------|---|-----|-----|------|------|------|------|-----|----|----|----|----|----|----|-----|------|
| YEAR | CLUB | W-L | ERA | G | GS | CG | SH | SV | IP | Н | R | ER | HR | HB | BB | SO | WP | K/9 | BAA |
| 2020 | Minnesota | 0-0 | 22.09 | 4 | 0 | 0 | 0 | 0 | 3.2 | 10 | 9 | 9 | 2 | 0 | 4 | 0 | 0 | 0.0 | .476 |

| GORDON | 'S PROFESSIONAL INJURED | LIST HISTORY |
|-----------------------------|--------------------------|--------------------|
| DATES | INJURY | LEVEL |
| June 30-end of 2020 season | Undisclosed Injury | Minnesota |
| August 3-end of 2019 season | Left Knee Contusion | Triple-A Rochester |
| May 13-21, 2019 | Left Thigh Strain | Triple-A Rochester |
| April 4-May 2, 2019 | Acute Gastritis | Triple-A Rochester |
| May 4-11, 2016 | Concussion-like Symptoms | High-A Fort Myers |





RHP

H/W: 5-10/190 B/T: R/R
OPENING DAY AGE: 33
BORN: 11/7/1989 in Smyrna, TN
RESIDES: Nashville. TN

ACQUIRED: Trade with CIN, 3/14/22 **M.L. SERVICE:** 9 years, 61 days **OPTIONS USED:** 1 of 3

CONTRACT STATUS: Signed thru '22 (club option for '23)

PERSONAL: Sonny Douglas Gray...Twitter: @SonnyGray2...wife, Jessica...sons, Gunnar and Declan...attended Smyrna (TN) High School...pitched three seasons at Vanderbilt University...finished his Commodores career ranked second all-time in wins (27) and fourth in strikeouts (317)...in 2011 led Vanderbilt to its first NCAA College World Series berth after finishing 12-4, 2.43 ERA..in 2010 and 2011 was second-team All-SEC...in 2009 was a Louisville Slugger Freshman All-American...in 2009 and 2010 pitched for Team USA...in 2010 was Baseball America's Summer Player of the Year.

CAREER HIGHLIGHTS: Twins are fourth organization (Oakland 2011-17, New York-AL 2017-18 and Cincinnati 2019-21)...has made seven Opening Day rosters with the Athletics (2014-2016), Yankees (2018), Reds (2019-2020) and Twins (2022)...named to an All-Starteam in 2015 for Oakland (AL) and 2019 for Cincinnati (NL, did not pitch in either)...twice received votes for the Cy Young Award (3rd in 2015, 7th in 2019)...2019 recipient of the Johnny Vander Meer Award as the Reds' Most Outstanding Pitcher and finished second to Atlanta's Josh Donaldson in voting of the MLBPA's National League Comeback Player of the Year Award... named to Baseball America's 2019 major league All-Star second team...named American League Pitcher of the Month for April in 2014...in 2013 was the Athletics' Minor League Pitcher of the Year and a Baseball

IP: 9.0, 5x, last 8/7/15 vs. HOU
Walks: 7, 5/3/15 at TEX
SO: 12, 2x, last 7/3/19 vs. MIL
CG: 6, last 9/12/17 at TB
Low-Hit CG: 2, 2x, last 7/12/15 at CLE
Win-Streak: 6, 6/18-7/26/14

CAREER HIGHS

America Triple-A All-Star...also was a Midseason Pacific Coast League All-Star but was promoted and did not pitch in the Triple-A All-Star Game.

POSTSEASON CAREER: Is 0-2, 2.95 ERA (21.1 IP, 7 ER) with 12 walks, 18 strikeouts and a .189 opponent batting average in four career starts...2017: Made one ALDS start for New York-AL vs. Cleveland in Game 1, allowing three runs on three hits in 3.1 innings pitched and was dealt the loss... started Game 4 of the ALCS vs. Houston, allowing two runs (1 earned) on one hit in 5.1 innings pitched (ND)...2013: In Oakland's 1-0 win in Game 2 of the 2013 American League Division Series vs. the Tigers, received no-decision but combined with Grant Balfour on a four-hitter (8.0 IP, 4 H, 2 BB, 9 K)...became only the third rookie in major league history to record at least nine strikeouts in a scoreless Postseason start, joining Baltimore's Mike Boddicker (14 K, 1983 ALCS Game 3) and New York-AL's Dave Righetti (10 K, 1981 ALDS Game 2).

2022:

- * Spent first season with Minnesota after being acquired via trade during spring training from Cincinnati.
- Began season as club's number two starter, making Twins debut April 9 vs. Seattle, allowing two runs on four hits in 4.2 innings pitched.
- Placed on 10-day Injured List April 17 after two starts, with a strained right hamstring...made one rehab start with Low-A Fort Myers May 1 and was reinstated May 7.
- Earned first win as a Twin in fifth start May 18 at Oakland, allowing two runs on six hits in 6.0 innings pitched.
- Struck out season-high 10 batters May 24 vs. Detroit (7.0 IP)...matched season-high with 10
 again August 16 vs. Kansas City (6.0 IP)...marked the 11th and 12th time in career with doubledigit strikeout totals.

MLB PITCHING LEADERS

- * Went 3-0, 1.65 ERA (27.1 IP, 5 ER) in five May starts and 1-0, 1.69 ERA (16.0 IP, 3 ER) in three June starts.
- * Placed on 15-day Injured List June 2 with a right pectoral strain; reinstated on June 15.
- Did not strike out a batter in start July 8 at Texas (4.2 IP), marking just the fifth time in career to not strike out a batter in a start, first time since March 31, 2019.
- * Placed on 15-day Injured List for third time September 20 with a strained right hamstring and did not return.
- * Allowed just two runs-or-fewer in 18 of 24 starts.
- Pitched 7.0 innings three times on the season (May 24 vs. DET, June 27 at CLE and September 14 vs. KC), second-most on the staff.
- Ranked seventh in the American League and 16th in all of baseball with a 2.38 ERA (56.2 IP, 15 ER) post-All-Star break (min. 55.0 IP).
- Went 4-2, 2.66 ERA (67.2 IP, 20 ER) with 25 walks and 78 strikeouts in 13 home starts, compared to 4-3, 3.63 ERA (52.0 IP, 21 ER) with 11 walks and 39 strikeouts in 11 road starts.
- * Held left-handed batters to a .202 batting average, compared to .244 vs. right-handed batters.
- # Held opponents to a .193 (17-for-88) batting average with 25 strikeouts when throwing his curveball...ranked in the 89th percentile in baseball in curveball spin and in the 98th percentile on fastball spin.
- Ranked second on Twins staff in strikeouts (117) and quality starts (9), tied for second in wins (8), third in innings pitched (119.2) and fourth in starts (24).
- # Had 2023 contract option picked up by Twins on November 7.

2021: Hampered during Cincinnati spring training with a muscle strain in his back and began the regular season on the 10-day Injured List...made one spring training appearance March 4 vs. Kansas City....didn't pitch in another "A" game the rest of the spring...made season debut in a start April 17 vs. Cleveland in Reds 14th game of season...placed on 10-day Injured List three times on season: April 1-17 (back spasms), June 9-July 2 (right groin strain) and July 2-18 (strained rib cage)...in eight starts between losses July 25 and September 12, both to the Cardinals, went 5-0, 2.89 ERA (43.2 IP, 14 ER)...the five-game winning streak (July 30-September 1) fell one win shy of his single-season career-high (6-0, June 18-July 26, 2014)...made 200th major league appearance on April 28 at Los Angeles-NL...allowed seven hits May 12 at Pittsburgh, snapping his streak of 48 consecutive regular season starts, beginning August 25, 2018, in which he did not allow more than six hits...is longest such streak in major league history (excluding "openers")... in those 48 starts went 17-14, 3.10 ERA...allowed more than six hits in a regular season start for

FANTASY GUNNAR

Gray's son, Gunnar (8), drafted Sonny's fantasy football team this past season in the clubhouse league. Gunnar drafted Jalen Hurts and Patrick Mahomes in back-to-back rounds and still dominated all his dad's Twins teammates during the regular season. The team felloff in the playoffs however after Hurts suffered an injury. They led the regular season in wins but were bounced in round one of the playoffs by Byron Buxton and Dustin Morse's team.

the first time since August 1, 2018 for New York-AL vs. Baltimore (2.2 IP, 8 H)...made 200th career start July 7 at Kansas City, becoming the 36th active pitcher with 200 career starts, the 23rd active right-hander...recorded first career multi-hit game August 5 vs. Pittsburgh - both singles.. acquired by Minnesota via trade with Cincinnati, along with right-handed minor league pitcher Francis Peguero, in exchange for minor league right-handed pitcher Chase Petty March 13, 2022.

LITTLE BIG LEAGUE

When Sonny was traded from Cincinnati to the Twins prior to the 2022 season, he got his sons acclimated to his new team by showing them the movie Little Big League. His sons enjoyed their time in Cincy and didn't understand why they had to leave but watching the movie helped their transition.

2020: The Reds' Opening Day starter made 11 appearances in a season interrupted in September by a mid-back strain...made nine starts before landing on 10-day Injured List September 13... tied the club record for strikeouts over the first three starts (28) and four starts (35) of a season while establishing new club records for strikeouts in the first five starts (45) and six starts (51) of a season...with a 7-1 win vs. Detroit improved his record to 2-0, 0.45 ERA in three Opening Day starts...made final two starts September 22 vs. Milwaukee (5.0 IP) and in the season finale September 27 at Minnesota (5.1 IP)...was scheduled to start Game 3 of the Wild Card Series at Atlanta, but the Reds were eliminated after two games.

2019: Spent first season with Cincinnati...signed

to three-year contract extension through the 2022 season, with a club option for 2023, January 21... bothered in spring training by stiffness in his right elbow and made just three exhibition starts, but started the Reds' second game of the regular season and didn't miss a turn...produced the lowest ERA ever by a Reds pitcher for the month of August (6 starts, 4-0, 0.74)...in his last 16 starts of the season beginning June 28 finished 8-3, 1.99 ERA with 13 quality starts and five times was the victim of blown saves...over that span ranked fourth among all major league starting pitchers in ERA (Jack Flaherty 1.22, Gerrit Cole 1.64, Jacob deGrom 1.68)...in his 3-2 win on August 20 vs. San Diego, Josh Naylor's solo home run with two outs in the top of the sixth inning snapped his career-high scoreless streak at 23 innings, tied for the third-longest scoreless streak in the major leagues in 2019...on July 12 at Colorado, his strikeout of Charlie Blackmon to end the fifth inning was the 900th strikeout of his career...on September 24 vs Milwaukee struck out the first batter of the game (Trent Grisham), for his 200th strikeout of the season...with the completion of the second inning on July 17 at Chicago-NL reached 1,000 career innings pitched...on September 25, the day after his final start of the season, had arthroscopic surgery to remove loose bodies from his right elbow...named a National League All-Star but did not pitch in the NL's 4-3 loss at Progressive Field...finished seventh in the NL Cy Young Award voting...in voting of the local chapter of the Baseball Writers' Association of America, received the

MLB PITCHING LEADERS **OPPONENT OPS SINCE 2019** 1. Jacob deGrom534

Johnny Vander Meer Award as the Reds' Most Outstanding Pitcher...in Players Choice Award voting of MLBPA members, finished second to Atlanta's Josh Donaldson as the National League's Comeback Player of the Year...named to Baseball America's major league All-Star second team...ranked among the National League leaders in ERA (2.87, 5th), opponent batting average (.196, 2nd), fewest hits-per-9 IP (6.26, 2nd), most strikeouts per 9 IP (10.52, 10th), fewest walks/hits per inning (1.08, 8th), road ERA (2.71, 3rd) and night ERA (2.78, 3rd)...established a career high in strikeouts (205) and produced at least 30 starts in a season for the third time in his career.

2018: Spent entire season with New York-AL...began season in the rotation and went 8-8, 5.56 ERA in 21 starts through August 1...made seven of his last nine appearances out of the bulloen...on August 7 at Chicago-AL, in his first relief appearance since July 19, 2013 at Los Angeles-AL. threw 3.0 scoreless innings to earn the 13-inning, 4-3 win...in an 11-7 Yankees loss on September 2 vs. Detroit threw 4.0 innings in the longest relief appearance of his career...11 victories ranked third on the Yankees' staff (Luis Severino 19, Masahiro Tanaka 12)...on January 21, 2019 was traded to the Reds, along with minor league left-handed pitcher Reiver Sanmartin, in exchange for infielder Shed Long and Cincinnati's 2019 Competitive Balance A draft pick.

2017: Began season on Oakland's Injured List with a right shoulder strain, missing the first 25 games of the season and snapping a streak in which he had made three consecutive Opening Day rosters...didn't make his season debut until May 2...from June 25-August 26 allowed two earned runs or fewer in 11 consecutive starts...at July 31 deadline was traded from Oakland to New York-AL, along with international signing bonus pool money, in exchange for outfielder Dustin Fowler and minor leaguers right-handed pitcher James Kaprielian and shortstop Jorge Mateo...finished 10th in the American League in ERA, sixth in opponent batting average (.226) and seventh in both opponent OBP (.294) and opponent slugging percentage (.374).

| MLB PITCHING | LEADERS |
|-------------------------|----------------|
| INNINGS PITCHED AMONG F | RHP SINCE 2014 |
| 1. Max Scherzer | 1663.0 |
| 2. Zack Greinke | 1577.1 |
| 3. Gerrit Cole | 1532.2 |
| 4. Kyle Gibson | 1453.0 |
| 5. Justin Verlander | 1391.0 |
| 6. Corey Kluber | 1372.0 |
| 7. Jacob deGrom | 1326.0 |
| 8. Sonny Gray | 1323.0 |

2016: Was scheduled to start Opening Day vs. Chicago-AL but was scratched with food poisoning; pitched two days later...on July 26 at Texas recorded the 500th strikeout of his career (Jurickson Profar)...missed time on the injured list with a right trapezius strain (May 21-June 4) and then a right forearm strain (August 7-September 28).

> 2015: Made second consecutive Opening Day start and combined with Evan Scribner on a one-hitter, the Athletics' first one-hitter on Opening Day since 1915...became the first pitcher to throw at least 8.0 innings with one hit-or-fewer on Opening Day since Cleveland's Bob Lemon did it on April 14, 1953 vs. Chicago-AL...on July 28 at Los Angeles-NL threw a three-hitter in a 2-0 complete game victory and in the eighth inning singled off Pedro Báez for his first career hit...named American League All-Star and finished third in the BBWAA's Cy Young Award voting behind Houston's Dallas Keuchel and Detroit/Toronto's David Price...was the highest finish by an Athletics pitcher since Barry Zito won the award in 2002...named to the All-Star team after finishing with the third-most votes among pitchers on the players' ballot...his 2.04 ERA prior to the All-Star Game was second-best in the major leagues (1.39, LAD's Zack Greinke)...pitched the Sunday prior to the All-Star Game in Cincinnati and was not

THE MANY SHADES OF GRAY

In 2007, Sonny starred as Troy Bolton in Smyrna High School's production of Disney's High School Musical. The role involved a significant amount of singing and dancing. He sang songs such as "Start of Something New," "Get'cha Head in the Game," and "We're All in this Together" among others.

available to participate in the AL's 6-3 win...tied for the AL lead with two shutouts and ranked T-3rd with three complete games...with 37 putouts established an Athletics record (35, Chick Fraser, 1901), the most by any pitcher since Los Angeles-NL's Kevin Brown had 41 putouts in 1999...did not commit an error in 60 chances, the most errorless chances by any pitcher in the majors in 2015 and second-most in Athletics history (72, Rick Langford, 1979).

2014: Made his first career Opening Day roster...his 183 strikeouts ranked 10th in Oakland A's history, the third-most in Oakland history by a pitcher age 24-or-younger (Vida Blue, 301 strikeouts at age 21 in 1971 & Barry Zito, 205 strikeouts at age 23 in 2001)...named American League Pitcher of the Month for April (5 GS, 4-1, 2.06 ERA) and July (5 GS, 5-0, 1.03 ERA)...

became only the third Athletics pitcher to win the monthly award twice in the same season, joining Dave Stewart (April & September 1990) and Barry Zito (August & September 2001)...his complete game, 4-0 win on September 28 at Texas clinched a Postseason berth for the A's...became the second Oakland pitcher to throw a complete game to clinch a playoff appearance (Dave Stewart, 9/25/90 at KC).

2013: Led American League rookie pitchers in opponent on-base percentage (.272) and OPS (.570)...was promoted to the 40-man roster July 10... earned his first career victory in his second start, a 5-0 win vs. Houston on August 15 (8 IP, 4 H, 1 BB, 9 K)...made two starts in the American League Division Series vs the Tigers (0-1, 2.08)...in the 1-0 win in Game 2 received no decision but combined with Grant Balfour on a four-hitter (8 IP, 4 H, 2 BB, 9 K)...became only the third rookie in major league history to record at least nine strikeouts in a scoreless Postseason start, joining Baltimore's Mike Boddicker (14 K, 1983 ALCS Game 3) and New York-AL's Dave Righetti (10 K, 1981 ALDS Game 2).

2012: Tied for the Texas League lead in shutouts (1), tied for second in complete games (1), ranked third in innings pitched (148.0) and tied for fourth in games started...tied for second in the A's farm system in complete games (1) and ranked third in innings pitched (152.0 IP)...named the A's fifth best prospect by Baseball America following the season...was also tabbed as having the best curveball in the A's farm system by the magazine...placed on the injured list May 20 with a contusion on his right finger; reinstated May 27.

2011: Made professional debut August 7 at the Rangers Arizona League affiliate...recorded his first pro win August 31 at San Antonio...rated as the A's third-best prospect by Baseball America following the season.

PROFESSIONAL: Selected by Oakland in first round (18th overall) in 2011 First-Year Player Draft; signed by scout Matt Ranson...originally selected by Chicago-NL in 27th round of 2008 First-Year Player Draft but did not sign...at July 31, 2017 deadline was traded from Oakland to New York-AL, along with international signing bonus pool money, in exchange for outfielder Dustin Fowler and minor leaguers right-handed pitcher James Kaprielian and shortstop Jorge Mateo...acquired by Cincinnati from New York-AL on January 21, 2019, along with left-handed pitcher Reiver Sanmartin, in exchange for Shed Long and the Red's 2019 Competitive Balance A Draft Pick...signed a three-year contract extension with the Reds through the 2022 season with a club option for 2023 on January 21, 2019...acquired by Minnesota on March 13, 2022 in a trade with Reds, along with right-handed pitcher Francis Peguero, in exchange for right-handed pitcher Chase Petty.

| | | | | | GR/ | Y' | S PI | TC | HING | RE | COF | RD. | | | | | | | |
|--------|-------------------|-------|------|-----|-----|----|------|----|--------|------|-----|-----|-----|----|-----|------|----|------|------|
| YEAR | CLUB | W-L | ERA | G | GS | CG | SHO | SV | IP | Н | R | ER | HR | НВ | BB | SO | WP | K/9 | BAA |
| 2011 | AZL Athletics | 0-1 | 4.50 | 1 | 1 | 0 | 0 | 0 | 2.0 | 4 | 1 | 1 | 0 | 0 | 0 | 2 | 0 | 9.0 | .444 |
| | Midland | 1-0 | 0.45 | 5 | 5 | 0 | 0 | 0 | 20.0 | 15 | 1 | 1 | 0 | 0 | 6 | 18 | 2 | 8.1 | .214 |
| 2012 | Midland | 6-9 | 4.14 | 26 | 26 | 1 | 1 | 0 | 148.0 | 148 | 73 | 68 | 8 | 4 | 57 | 97 | 16 | 5.9 | .263 |
| | Sacramento | 0-0 | 9.00 | 1 | 1 | 0 | 0 | 0 | 4.0 | 10 | 4 | 4 | 0 | 1 | 1 | 2 | 1 | 4.5 | .500 |
| 2013 | Sacramento | 10-7 | 3.42 | 20 | 20 | 1 | 0 | 0 | 118.1 | 117 | 51 | 45 | 5 | 0 | 39 | 118 | 10 | 9.0 | .259 |
| | OAKLAND | 5-3 | 2.67 | 12 | 10 | 0 | 0 | 0 | 64.0 | 51 | 22 | 19 | 4 | 0 | 20 | 67 | 2 | 9.4 | .214 |
| 2014 | OAKLAND | 14-10 | 3.08 | 33 | 33 | 2 | 2 | 0 | 219.0 | 187 | 84 | 75 | 15 | 7 | 74 | 183 | 15 | 7.5 | .232 |
| 2015 | OAKLAND | 14-7 | 2.73 | 31 | 31 | 3 | 2 | 0 | 208.0 | 166 | 71 | 63 | 17 | 2 | 59 | 169 | 13 | 7.3 | .217 |
| 2016 | OAKLAND | 5-11 | 5.69 | 22 | 22 | 0 | 0 | 0 | 117.0 | 133 | 80 | 74 | 18 | 2 | 42 | 94 | 15 | 7.2 | .286 |
| 2017 | Stockton | 1-0 | 0.00 | 1 | 1 | 0 | 0 | 0 | 5.0 | 1 | 0 | 0 | 0 | 0 | 0 | 6 | 0 | 10.8 | .063 |
| | Nashville | 1-0 | 0.00 | 1 | 1 | 0 | 0 | 0 | 6.0 | 2 | 0 | 0 | 0 | 0 | 0 | 7 | 1 | 10.5 | .095 |
| | OAKLAND | 6-5 | 3.43 | 16 | 16 | 0 | 0 | 0 | 97.0 | 84 | 48 | 37 | 8 | 1 | 30 | 94 | 7 | 8.7 | .229 |
| | NEW YORK-AL | 4-7 | 3.72 | 11 | 11 | 1_ | 0 | 0 | 65.1 | 55 | 31 | 27 | 11 | 2 | 27 | 59 | 4 | 8.1 | .222 |
| 2018 | NEW YORK-AL | 11-9 | 4.90 | 30 | 23 | 0 | 0 | 0 | 130.1 | 138 | 73 | 71 | 14 | 8 | 57 | 123 | 9 | 8.5 | .270 |
| 2019 | CINCINNATI | 11-8 | 2.87 | 31 | 31 | 0 | 0 | 0 | 175.1 | 122 | 59 | 56 | 17 | 7 | 68 | 205 | 7 | 10.5 | .196 |
| 2020 | CINCINNATI | 5-3 | 3.70 | 11 | 11 | 0 | 0 | 0 | 56.0 | 42 | 26 | 23 | 4 | 2 | 26 | 72 | 7 | 11.6 | .203 |
| 2021 | Louisville | 0-0 | 0.00 | 1 | 1 | 0 | 0 | 0 | 3.0 | 1 | 0 | 0 | 0 | 1 | 3 | 4 | 0 | 12.0 | .125 |
| | CINCINNATI | 7-9 | 4.19 | 26 | 26 | 0 | 0 | 0 | 135.1 | 115 | 67 | 63 | 19 | 8 | 50 | 155 | 9 | 10.3 | .225 |
| 2022 | Fort Myers | 0-0 | 0.00 | 1 | 1 | 0 | 0 | 0 | 3.0 | 1 | 0 | 0 | 0 | 0 | 0 | 5 | 0 | 15.0 | .091 |
| | MINNESOTA | 8-5 | 3.08 | 24 | 24 | 0 | 0 | 0 | 119.2 | 99 | 44 | 41 | 11 | 6 | 36 | 117 | 3 | 8.8 | .224 |
| Minor | League Totals | 19-17 | 3.46 | 57 | 57 | 2 | 1 | 0 | 309.1 | 299 | 130 | 119 | 13 | 6 | 106 | 259 | 30 | 7.5 | .256 |
| | can League Totals | 67-57 | 3.59 | 179 | 170 | 6 | 4 | 0 | 1020.1 | 913 | 453 | 407 | 98 | 28 | 345 | 906 | 68 | 8.0 | .238 |
| Nation | nal League Totals | 23-20 | 3.49 | 68 | 68 | 0 | 0 | 0 | 366.2 | 279 | 152 | 142 | 40 | 17 | 144 | 432 | 23 | 10.6 | .208 |
| Major | League Totals | 90-77 | 3.56 | 247 | 238 | 6 | 4 | 0 | 1387.0 | 1192 | 605 | 549 | 138 | 45 | 489 | 1338 | 91 | 8.7 | .230 |

| | | GRAY'S | CAREER | RFIELDIN | IG RECOI | RD | | |
|----------|------|--------|--------|----------|----------|-----|----|----|
| POSITION | PCT | G | P0 | Α | E | TC | DP | PB |
| Pitcher | .961 | 247 | 150 | 180 | 13 | 343 | 15 | |

| | GRA | Y'S | CA | REE | R B | ΑTΊ | TIN(| G RE | COF | RD | | | | | | |
|---------|------|-----|----|-----|-----|-----|------|------|-----|----|-----|----|----|----|------|------|
| BATTING | AVG | AB | R | Н | 2B | 3B | HR | RBI | SH | SF | HBP | BB | SO | SB | OBP | OPS |
| Career | .141 | 99 | 8 | 14 | 0 | 1 | 0 | 3 | 16 | 0 | 0 | 3 | 35 | 0 | .167 | .328 |

| | | | (| GRA | Y'S | DI | VIS | ION | SER | IES | RE | COR | D | | | | | | |
|----------|------------------|-----|------|-----|-----|----|-----|-----|------|-----|----|-----|----|----|----|----|----|-----|------|
| YEAR | OPPONENT | W-L | ERA | G | GS | CG | SHO | SV | IP | Н | R | ER | HR | HB | BB | SO | WP | K/9 | BAA |
| 2013 | Detroit | 0-1 | 2.08 | 2 | 2 | 0 | 0 | 0 | 13.0 | 10 | 3 | 3 | 1 | 0 | 6 | 12 | 0 | 8.3 | .217 |
| 2017 | Cleveland | 0-1 | 8.10 | 1 | 1 | 0 | 0 | 0 | 3.1 | 3 | 3 | 3 | 1 | 1 | 4 | 2 | 1 | 5.4 | .250 |
| Division | on Series Totals | 0-2 | 3.31 | 3 | 3 | 0 | 0 | 0 | 16.1 | 13 | 6 | 6 | 2 | 1 | 10 | 14 | 1 | 7.7 | .224 |

| | | GR/ | AY'S | LE/ | AGU | E C | HA | MPI | ONSI | HIP | SEI | RIES | RE | COL | RD | | | | |
|------|----------|-----|------|-----|-----|-----|-----|-----|------|-----|-----|------|----|-----|----|----|----|-----|------|
| YEAR | OPPONENT | W-L | ERA | G | GS | CG | SHO | SV | IP | Н | R | ER | HR | HB | BB | SO | WP | K/9 | BAA |
| 2017 | Houston | 0-0 | 1.80 | 1 | 1 | 0 | 0 | 0 | 5.0 | 1 | 2 | 1 | 0 | 1 | 2 | 4 | 1 | 7.2 | .063 |

| | | | | GR/ | Y'S | S ALL- | STA | R GA | ME | RE | COR | D | | | | | | |
|------|------------|-----|-----|-----|-----|--------|-----|---------|----|----|-----|----|----|----|----|----|-----|-----|
| YEAR | HOST | W-L | ERA | G | GS | CG SHO | SV | IP | Н | R | ER | HR | НВ | BB | SO | WP | K/9 | BAA |
| 2018 | Cincinnati | | | | | | | D NOT P | | | | | | | | | | |
| 2010 | Clavaland | | | | | | | D NOT D | | | | | | | | | | |

| GRAY'S P | ROFESSIONAL INJURED LI | ST HISTORY |
|---------------------------------|--------------------------|------------------|
| DATES | INJURY | LEVEL |
| September 20-end of 2022 season | Strained Right Hamstring | Minnesota |
| June 2-15, 2022 | Right Pectoral Strain | Minnesota |
| April 17-May 7, 2022 | Strained Right Hamstring | Minnesota |
| July 8-18, 2021 | Strained Rib Cage | Cincinnati |
| June 9-July 2, 2021 | Right Groin Strain | Cincinnati |
| April 1-17, 2021 | Back Spasms | Cincinnati |
| September 13-21, 2020 | Right Mid-Back Strain | Cincinnati |
| April 1-May 1, 2017 | Right Shoulder Strain | Oakland |
| August 7-September 28, 2016 | Right Forearm Strain | Oakland |
| May 22-June 5, 2016 | Right Trapezius Strain | Oakland |
| May 20-26, 2012 | Right Wrist Contusion | Double-A Midland |





C

H/W: 6-6/252 B/T: R/R
OPENING DAY AGE: 30
BORN: 10/11/1992 in Columbia, SC
RESIDES: Columbia. SC

ACQUIRED: Signed as minor league free agent, 1/6/23
M.L. SERVICE: 3 years, 46 days
OPTIONS USED: 2 of 3

CONTRACT STATUS: Signed thru 2023

PERSONAL: Grayson James Greiner (pronounced GRY-ner)...Twitter: @ggreiner21...Instagram: @ggreiner21...
attended Blythewood (SC) High School...attended the University of South Carolina from 2012-14...selected
as a semifinalist for the Johnny Bench Award during his senior season...also named to the SEC All-Defensive
Team...named to the 2013 USA Baseball Collegiate National Team and earned second-team All-SEC honors...
elected to the Collegiate Baseball Freshman All-America Team, SEC All-Freshman Team and 2012 USA
Baseball Collegiate National Team in his first year at South Carolina.

CAREER HIGHLIGHTS: Twins mark third organization (Detroit - 2014-21 and Arizona - 2022)...made major league debut on May 5, 2018 at Kansas City and singled in first major league at-bat, off Jakob Junis...hit first major league home run on April 19, 2019 vs. Chicago-AL, a solo shot off Ryan Burr...selected to 2016 Florida State League All-Star Team...played in Arizona Fall League with Salt River in 2016.

POSTSEASON CAREER: Has never appeared at major league level.

2022:

- * Signed with Arizona as minor league free agent March 14...began season with Triple-A Reno.
- # Hit safely in first eight games with Aces, hitting .414 (12-for-29) with three doubles, one home run, five RBI, five walks and a 1.121 OPS in that span.
- Selected by Arizona from Reno May 19 and made two starts at catcher for the D-Backs...optioned back to Reno May 24.
- Played in 35 more games for the Aces from May 26-August 17...caught 32 games in that span...finished with 39 games caught for Reno on season, two for the D-Backs.
- Placed on Reno's 7-day Injured List with right knee inflammation August 23 and did not return.

2021: Spent time with Detroit and Triple-A Toledo, hitting .236/.321/.333 with four doubles, a home run and seven RBI in 31 games with the Tigers, while he batted .202/.284/.277 with six doubles, a home run and nine RBI in 33 games with the Mud Hens...hit his first home run of the season on April 12 at Houston...finished the game with three RBI, equaling his career high, previously set September 4, 2018 at Chicago-AL...was on the injured list from May 12-June 18 with a left hamstring strain...reached base four times July 28 at Minnesota, going 2-for-3 with a double, two RBI and two walks...marked the first time in his career he reached base safely four times in a game...drew a career-high three walks August 24 at St. Louis.

2020: Split the season between Detroit and the club's alternate training site in Toledo, playing in 18 contests...went 6-for-51 with eight runs scored, two doubles, three homers and eight RBI for the Tigers on the season...did so in just 18 games after knocking five home runs and 19 RBI in 58 contests in 2019...five of his six hits were for extra bases, and four of those five drove in at least one run...had his first hit of the season on August 50. Chicago-AL, a two-run, game-tying double in the fourth inning...snapped an 0-for-11 streak to start 2020...belted his first homer of the season on August 23 at Cleveland, a solo shot in the sixth inning...had an exit velocity of 112.1 mph, the highest mark for any batted ball in his career.

2019: Limited to 58 games in 2019 after missing much of the season due to injury...made an Opening Day roster at the major league level for the first time in his career...hit the first home run of his major league career on April 19 vs. Chicago-AL, a solo shot in the seventh inning off Ryan Burr... posted a career-long, eight-game hitting streak from April 9-23, hitting .367/.406/.600 with one double, two home runs and six RBI...sidelined from June 14-August 24 with a low back strain...knocked the first triple of his major league career in the second game of the doubleheader on September 12 vs. New York-AL...finished the season strong, hitting .321/.321/.396 with two doubles, one triple and five RBI over 15 games in September.

2018: Saw the first major league action of his career in 2018, appearing in 30 games with the Tigers...also played in 46 games with Triple-A Toledo... reached base in all five plate appearances on April 18 vs. Durham, going 4-for-4 with a double, a RBI and a walk...made his major league debut on May 5 at Kansas City and recorded a hit in his first at-bat, a single to left field off of Jakob Junis...became the first Tigers player to record a hit in the first at-bat of his first career game since Steven Moya on September 1, 2014 at Cleveland...recorded his first two major league RBI in the first game of the doubleheader on May 12 vs. Seattle...hit safely in the first four games of his major league career...became the first Tiger to begin his career with a hit in each of their first four major league games since Quintin Berry hit safely in his first six games in 2012.

2017: Spent most of season at Double-A Erie, playing in 98 games for the SeaWolves...ranked fourth among Eastern League catchers with a 37.2 (29-of-78) caught stealing percentage...belted a pair of home runs and drove in a season-high six runs on June 14 vs. Binghamton...also hit two homers on August 18 at Bowie...sidelined from June 28-July 13 with a left thumb sprain...finished the month of July batting .327/.404/.612 with seven runs scored, five doubles, three home runs and seven RBI in 16 games...rated as the No. 20 prospect in the Tigers player development system by Baseball America.

2016: Played in 81 games between High-A Lakeland, Double-A Erie and Triple-A Toledo in 2016...selected to the Florida State League Midseason All-Star Team...named the Tigers Minor League Player of the Month for August after batting .373/.392/.667 with 12 runs scored, five doubles, one triple, five home runs and 12 RBI in 19 games...played with the Salt River Rafters in the Arizona Fall League following the season, hitting .205/.286/.364 with seven runs scored, four doubles, one home run and six RBI in 12 games.

CAREER HIGHS

Hits: 3, 4x, last 9/15/19 vs. BAL

RBI: 3, 2x, last 4/12/21 at HOU

HR: 1, 9x, last 4/12/21 at HOU

GS: -
SB: -
Hit-Streak: 8, 4/9-23/19

WALK-OFF HITS/PA

None

MULTI-HR GAMES

None

2015: Spent season with High-A Lakeland, playing in 89 games...hit his first home run of the season on May 7 at Dunedin — also homered on May 23 vs. Bradenton and June 27 vs. Jupiter...sidelined from June 11-22 with a concussion...finished the month of June hitting .316/.395/.447 with five runs scored, two doubles, one home run and five RBI in 12 games...ranked as the 24th-best prospect in the Tigers organization by Baseball America.

2014: Made professional debut with Low-A West Michigan...sidelined July 30-September 18 with a left wrist sprain.

PROFESSIONAL: Selected by Detroit in third round of 2014 First-Year Player Draft; signed by scout Grant Brittain...signed to minor league contract with Arizona on March 13, 2022...declared free agency from D-Backs on November 10, 2022...signed minor league contract with Minnesota on January 6, 2023.

| | | | | G | REI | NEF | l 2'S | PLA | YIN | G R | EC0 | RD | | | | | | | |
|-------|---------------|------|-----|------|-----|-----|-------|-----|-----|-----|-----|----|----|-----|-----|----|----|------|------|
| YEAR | TEAM | AVG | G | AB | R | Н | 2B | 3B | HR | RBI | SH | SF | НВ | BB | SO | SB | CS | OBP | OPS |
| 2014 | West Michigan | .322 | 26 | 90 | 11 | 29 | 5 | 0 | 2 | 16 | 0 | 2 | 1 | 11 | 18 | 0 | 0 | .394 | .839 |
| 2015 | Lakeland | .183 | 89 | 312 | 24 | 57 | 12 | 0 | 3 | 21 | 1 | 0 | 3 | 27 | 90 | 0 | 0 | .254 | .504 |
| 2016 | Lakeland | .312 | 31 | 109 | 14 | 34 | 6 | 0 | 0 | 12 | 1 | 0 | 1 | 12 | 26 | 0 | 0 | .385 | .752 |
| | Erie | .289 | 59 | 208 | 20 | 60 | 9 | 3 | 7 | 30 | 0 | 5 | 2 | 10 | 55 | 1 | 0 | .320 | .782 |
| | Toledo | .000 | 1 | 4 | 0 | 0 | 0 | 0 | 0 | 0 | 0 | 0 | 0 | 0 | 2 | 0 | 0 | .000 | .000 |
| 2017 | Erie | .241 | 98 | 328 | 34 | 79 | 20 | 1 | 14 | 42 | 0 | 2 | 3 | 38 | 72 | 0 | 0 | .324 | .760 |
| | Toledo | .143 | 5 | 14 | 0 | 2 | 1 | 0 | 0 | 2 | 0 | 1 | 0 | 2 | 3 | 0 | 0 | .235 | .450 |
| 2018 | Toledo | .266 | 46 | 158 | 12 | 42 | 8 | 1 | 4 | 23 | 0 | 1 | 0 | 21 | 42 | 0 | 0 | .350 | .755 |
| | DETROIT | .219 | 30 | 96 | 9 | 21 | 6 | 0 | 0 | 12 | 0 | 3 | 0 | 17 | 32 | 0 | 1 | .328 | .609 |
| 2019 | Lakeland | .000 | 6 | 15 | 2 | 0 | 0 | 0 | 0 | 0 | 0 | 0 | 1 | 3 | 4 | 1 | 0 | .211 | .211 |
| | Toledo | .250 | 13 | 48 | 8 | 12 | 1 | 0 | 2 | 4 | 0 | 0 | 1 | 4 | 16 | 0 | 0 | .321 | .717 |
| | DETROIT | .202 | 58 | 208 | 18 | 42 | 5 | 1 | 5 | 19 | 1 | 1 | 1 | 13 | 70 | 0 | 0 | .251 | .559 |
| 2020 | DETROIT | .118 | 18 | 51 | 8 | 6 | 2 | 0 | 3 | 8 | 0 | 0 | 1 | 3 | 20 | 0 | 0 | .182 | .515 |
| 2021 | Toledo | .202 | 33 | 119 | 9 | 24 | 6 | 0 | 1 | 9 | 0 | 1 | 1 | 13 | 49 | 0 | 0 | .284 | .561 |
| | DETROIT | .236 | 31 | 72 | 7 | 17 | 4 | 0 | 1 | 7 | 1 | 0 | 0 | 9 | 31 | 0 | 0 | .321 | .654 |
| 2022 | Reno | .232 | 45 | 151 | 20 | 35 | 6 | 0 | 6 | 20 | 0 | 0 | 1 | 18 | 67 | 1 | 0 | .318 | .708 |
| | ARIZONA | .167 | 2 | 6 | 0 | 1 | 0 | 0 | 0 | 0 | 0 | 0 | 0 | 2 | 3 | 0 | 0 | .375 | .542 |
| Minor | League Totals | .240 | 452 | 1556 | 154 | 374 | 74 | 5 | 39 | 179 | 2 | 12 | 14 | 159 | 444 | 3 | 0 | .314 | .684 |
| Major | League Totals | .201 | 139 | 433 | 42 | 87 | 17 | 1 | 9 | 46 | 2 | 4 | 2 | 44 | 156 | 0 | 1 | .275 | .583 |

| | (| REINER | 'S CAREE | R FIELD | ING REC | ORD | | |
|----------|------|--------|----------|---------|---------|------|----|----|
| POSITION | PCT | G | P0 | Α | E | TC | DP | PB |
| Catcher | .992 | 139 | 1066 | 47 | 9 | 1122 | 3 | 12 |

| GREINER'S PROFESSIONAL INJURED LIST HISTORY | | | | | | | | | |
|---|-------------------------|------------------------|--|--|--|--|--|--|--|
| DATES | INJURY | LEVEL | | | | | | | |
| August 23-end of 2022 season | Right Knee Inflammation | Triple-A Reno | | | | | | | |
| April 17-May 11, 2022 | Right Wrist Sprain | Triple-A Reno | | | | | | | |
| May 12-June 18, 2021 | Left Hamstring Strain | Detroit | | | | | | | |
| June 14-August 24, 2019 | Left Back Strain | Detroit | | | | | | | |
| June 28-July 13, 2017 | Left Thumb Sprain | Double-A Erie | | | | | | | |
| June 11-22, 2015 | Concussion | Single-A Lakeland | | | | | | | |
| July 30-end of 2014 season | Left Wrist Sprain | Single-A West Michigan | | | | | | | |

| EFICIT/RUNS | DATE | OPPONENT | | |
|-------------|---------|----------------|-----|-------|
| 7 | 5-10-00 | Cleveland | 1-8 | 10-9 |
| | | Kansas City | | |
| 6 | 8-5-77 | Cleveland | 1-7 | 14-10 |
| 6 | 6-26-79 | Milwaukee | 0-6 | 8-7 |
| | | at California | | |
| 6 | 9-11-87 | at Cleveland | 1-7 | 13-10 |
| 6 | 4-28-95 | Baltimore | 0-6 | 12-9 |
| | | Seattle | | |
| | | Chicago-AL | | |
| | | at Cleveland | | |
| 6 | 8-6-99 | at Kansas City | 1-7 | 9-8 |
| | | Tampa Bay | | |
| | | Tampa Bay | | |
| | | Los Ángelés-AL | | |
| | | Detroit | | |
| | | Baltimore | | |
| | | at Texas | | |
| | | at Kansas City | | |



LHP

H/W: 6-6/238 B/T: L/L
OPENING DAY AGE: 25
BORN: 12/17/1997 in Braidwood, IL
RESIDES: Joliet. IL

ACQUIRED: 9th RD, 2019 MLB Draft
M.L. SERVICE: None
OPTIONS USED: 0 of 3
CONTRACT STATUS: Signed thru 2023

PERSONAL: Brent Wayne Headrick (pronounced HED-rick)...Twitter: @BrentHeadrick...Instagram: @brentheadrick...attended Reed-Custer High School in hometown of Braidwood, IL...was three-year starter for baseball team...named the Class 2A Player of the Year...earned All-Area and All-Conference honors all three years...served as team captain and named MVP final two seasons...at home source school's basketball team; earned All-State honors junior and senior years, and All-Area and All-Conference honors all three years...made a school-record 127 three-pointers as a junior, then tied for 17th-highest single-season total in state histor...team won regional championships three-straight years...also a member of school's golf team for two years...earned All-Academic honors in all three sports played... received all-state academic nomination...pitched three seasons collegiately at Illinois State University from 2017-19...went 14-12, 4.55 ERA (205.2 IP, 104 ER) with 70 walks and 193 strikeouts in 42 career games (39 starts) for the Redbirds...named 2019 Missouri Valley Conference Pitcher of the Year and 2019 All-MVC First Team...was named to the 2019 MVC Scholar-Athlete Team and 2019 MVC All-Tournament Team...favorite musical artist is Lil Wayne and favorite restaurant is Chipotle.

POSTSEASON CAREER: Has not appeared at major league level.

2022-

- * Began season with High-A Cedar Rapids.
- Named Twins minor league Pitcher of the Week three times on season (May 1 with Cedar Rapids, September 4 and September 25 with Wichita), tying Louie Varland and David Festa for most in 2022.
- * Struck out regular season-high 10 batters twice: May 4 vs. Quad Cities (with Cedar Rapids) and August 18 vs. Tulsa (with Wichita).
- Placed on 7-day Injured List July 1 after testing positive for COVID-19; reinstated July 10.
- * Promoted to Double-A Wichita July 23.
- Allowed seven runs over 2.1 innings pitched in first appearance with Wind Surge, but posted a 3.54 ERA (40.2 IP, 16 ER) in nine games to finish season.
- Started the do-or-die game for Wind Surge in Game 2 of the Texas League Championship September 27 vs. Frisco, pitching 7.0 shutout innings, with three hits allowed, tying a career-high with 11 strikeouts...Wichita lost 7-5 in 10 innings, ending their season.
- * Combined to go 10-5, 3.32 ERA (108.1 IP, 40 ER) with 40 walks, 136 strikeouts and a .224 opponents batting average in 25 games (23 starts) between both levels...held right-handed batters to a .216 average, compared to .242 vs. left-handers.
- * Ranked second among Twins minor leaguers in strikeouts (136), trailing only Louie Varland (146); also second in innings pitched (108.1)... tied for first in wins (10) with Kody Funderburk and in starts (23) with Varland.
- * Added to Twins 40-man roster November 15.
- * Named left-handed starting pitcher on Twins' MiLB.com organizational All-Star team.
- * Ranked as 25th-best prospect in Twins system by MLB.com, entering 2023.

2021: Split the season between Rookie GCL Twins and Low-A Fort Myers, going 3-5, 3.82 ERA (61.1 IP, 26 ER) with 33 walks and 86 strikeouts in 15 games (14 starts)...named Twins minor league Pitcher of the Week May 9...struck out minor league career-high of 11 batters June 6 vs. St. Lucie (5.0 IP).

2020: Did not play professionally after minor league season cancelled due to COVID-19 pandemic.

2019: Began professional career with Rookie-Elizabethton and appeared in just three games (2 starts), pitching 3.2 innings from August 21-27.

PROFESSIONAL: Selected by Twins in ninth round of 2019 First-Year Player Draft out of Illinois State University; signed by scout Jeff Pohl.

| | | | | <u>lil</u> | EAD | RIC | :K'S | PL | <u>AYIN</u> | IG R | EC |)RD | | | | | | | |
|-------|---------------|-------|------|------------|-----|-----|------|-------|-------------|-------|------|-----|----|----|----|-----|----|------|------|
| YEAR | CLUB | W-L | ERA | G | GS | CG | SHO | SV | IP | Н | R | ER | HR | HB | BB | SO | WP | K/9 | BAA |
| 2019 | Elizabethton | 0-0 | 0.00 | 3 | 2 | 0 | 0 | 0 | 3.2 | 2 | 2 | 0 | 0 | 0 | 5 | 2 | 0 | 4.9 | .182 |
| 2020 | | | | | | | N |) SEA | SON - DI | D NOT | PLAY | | | | | | | | |
| 2021 | GCL Twins | 0-0 | 0.00 | 1 | 1 | 0 | 0 | 0 | 1.2 | 1 | 1 | 0 | 0 | 0 | 2 | 2 | 0 | 10.8 | .167 |
| | Fort Myers | 3-5 | 3.82 | 15 | 14 | 0 | 0 | 0 | 61.1 | 64 | 32 | 26 | 5 | 1 | 33 | 86 | 9 | 12.6 | .264 |
| 2022 | Cedar Rapids | 8-2 | 2.34 | 15 | 15 | 0 | 0 | 0 | 65.1 | 45 | 17 | 17 | 7 | 2 | 13 | 77 | 0 | 10.6 | .188 |
| | Wichita | 2-3 | 4.81 | 10 | 8 | 0 | 0 | 0 | 43.0 | 47 | 24 | 23 | 11 | 0 | 12 | 59 | 0 | 12.4 | .273 |
| Minor | League Totals | 13-10 | 3.39 | 44 | 40 | 0 | 0 | 0 | 175.0 | 159 | 76 | 66 | 23 | 3 | 65 | 226 | 9 | 11.6 | .237 |

| HEADRICE | ('S PROFESSIONAL INJURI | ED LIST HISTORY |
|-----------------------------|-------------------------|---------------------|
| DATES | INJURY | LEVEL |
| July 1-10, 2022 | COVID-19 | High-A Cedar Rapids |
| August 1-end of 2021 season | Right Oblique Strain | Low-A Fort Myers |

H/W: 6-2/188 B/T: R/R OPENING DAY AGE: 26 BORN: 5/23/1996 in Lincoln, NE RESIDES: Lincoln, NE

M.L. SERVICE: None OPTIONS USED: 0 of 3 CONTRACT STATUS: Signed thru 2023

PERSONAL: Michael James Helman...Twitter: @theHELM...Instagram: @mj helman01...has two cousins, Jeff and Joel Makovicka, who played in the NFL...played at Hutchinson Community College (KS) from 2016-17 and was named National Junior College Athletic Association Player of the Year as well as an American Baseball Coaches Association Gold Glove second baseman, All-NJCAA First Team, All-Kansas Jayhawk Community College Conference (KJCCC) All-Region 6 First Team and KJCAA Western Division Most Valuable Player...set the single-season school record for hits (111) and led the nation with a .487 batting average and 103 runs scored as a junior in 2017...played in the Texas Collegiate Summer League for Brazos Valley in 2017...transferred to Texas A&M and named 2018 All-SEC Second Team and SEC All-Tournament Team as a junior.

CAREER HIGHLIGHTS: Named 28th-best prospect in Twins system by MLB.com after 2022 season...named 2018 Twins MiLB.com organizational All-Star.

2022-

- * Began season with Double-A Wichita.
- * Hit safely in season-long 11-straight games for Wind Surge from May 1-20.
- * Promoted to Triple-A St. Paul May 31...was slashing .278/.367/.472 for Wind Surge at time of promotion and ranked ninth in the Texas League in runs scored (34).
- * Tied a career high with three walks July 3 vs. Omaha.

POSTSEASON CAREER: Has not appeared at major league level.

- Stole 13th base with Saints July 9, breaking a St. Paul franchise record, passing Royce Lewis' previous record of 12 in 2022.
- Recorded a career-high five hits (5 PA), career-high-tying two home runs and four runs, finishing a triple shy of the cycle August 2 at Omaha.
- * Stole a Triple-A season-high-tying and franchise record four bases August 27 at lowa.
- * Combined to hit .258 (132-for-512) with 23 doubles, three triples, 29 home runs, 60 RBI, 101 runs scored and 40 stolen bases in 135 games between both levels.
- Ranked tied for eighth in the International League in stolen bases (30), despite just 96 games played for Saints.
- Led all Twins minor leaguers in games (135), runs scored (101), second in hits (132), third in stolen bases (40) and fifth in home runs (20).
- * Named 28th-best prospect in Twins organization by MLB.com

2021: Spent entire season with High-A Cedar Rapids...named Twins minor league Player of the Week August 1, after hitting .423 (11-for-26) with one double, one triple, two home runs, three RBI, four walks and a 1,269 OPS...led Kernels in hits (98), doubles (21), home runs (19), RBI (57), stolen bases (21) and runs (71)...played 16 games for Scottsdale Scorpions in the Arizona Fall League, hitting .216 (11-for-51) with seven stolen bases and nine walks.

2020: Did not play professionally; minor league season cancelled due to COVID-19.

2019: Spent entire season with High-A Fort Myers...placed on 7-day Injured List July 22 with right forearm fracture and did not return...ranked fourth on Mighty Mussels in games (82) and fifth in at-bats (284).

2018: Began professional career with Rookie-Elizabethton and played in 12 games for the E-Twins before being promoted to Low-A Cedar Rapids August 6...combined to hit .361 (53-for-147) with a .919 OPS in 39 games between both levels...named Twins MiLB.com organizational All-Star.

PROFESSIONAL: Selected by Twins in 11th round of 2018 First-Year Player Draft out of Texas A&M University: signed by scout Greg Runser.

| | | | | | 1EL | MAN | l'S F | PLA | /IN | G RE | ECO | RD | | | | | | | |
|-------|---------------|------|-----|------|-----|-----|-------|--------|--------|--------|------|----|-----|-----|-----|----|----|------|-------|
| YEAR | CLUB | AVG | G | AB | R | Н | 2B | 3B | HR | RBI | SH | SF | HBP | BB | SO | SB | CS | OBP | OPS |
| 2018 | Elizabethton | .375 | 12 | 40 | 8 | 15 | 0 | 1 | 2 | 7 | 0 | 1 | 2 | 3 | 4 | 6 | 1 | .435 | 1.010 |
| | Cedar Rapids | .355 | 27 | 107 | 20 | 38 | 6 | 1 | 2 | 15 | 0 | 2 | 3 | 6 | 14 | 4 | 5 | .398 | .884 |
| 2019 | Fort Myers | .197 | 82 | 284 | 26 | 56 | 13 | 1 | 3 | 25 | 1 | 3 | 1 | 17 | 40 | 3 | 3 | .243 | .524 |
| 2020 | | | | | | | N(|) SEAS | 0N - D | ID NOT | PLAY | | | | | | | | |
| 2021 | Cedar Rapids | .246 | 111 | 398 | 71 | 98 | 21 | 4 | 19 | 57 | 0 | 1 | 3 | 51 | 87 | 21 | 5 | .336 | .798 |
| 2022 | Wichita | .278 | 39 | 144 | 34 | 40 | 6 | 2 | 6 | 20 | 0 | 1 | 0 | 21 | 32 | 10 | 0 | .368 | .840 |
| | St. Paul | .250 | 96 | 368 | 67 | 92 | 17 | 1 | 14 | 40 | 0 | 4 | 3 | 40 | 80 | 30 | 5 | .325 | .741 |
| Minor | League Totals | .253 | 367 | 1341 | 225 | 339 | 63 | 10 | 46 | 164 | 1 | 12 | 12 | 138 | 257 | 74 | 19 | .325 | .743 |

| HELMAI | N'S PROFESSIONAL INJUR | RED LIST HISTORY |
|----------------------------|------------------------|-------------------|
| DATES | INJURY | LEVEL |
| July 22-end of 2019 season | Right Forearm Fracture | High-A Fort Myers |

PERSONAL: Ronny Henriquez (pronounced hen-REE-kez)...Twitter: @RonnyHenrique12...Instagram: @ ronnyhenriquez79.

RESIDES: Bonao, DR

CAREER HIGHLIGHTS: Made major league debut September 19, 2022 at Cleveland...ranked as 20th-best Twins prospect by MLB.com, entering 2022...ranked as Texas' 10th-best prospect entering 2020 according to Baseball America...named 2018 Dominican Summer League Midseason All-Star...named to 2018 DSL All-Star team by Baseball America...acquired by Minnesota via trade along with infielder Isiah Kiner-Falefa March 12, 2022, in exchange for catcher Mitch Garver.

POSTSEASON CAREER: Has not appeared at major league level.

2022-

- Pitched in Twins spring training for first time in career after being acquired March 12 in a trade with Texas, in exchange for catcher Mitch Garver.
- * Optioned to Triple-A St. Paul March 23, where he began season.
- Named Twins minor league Pitcher of the Week July 31, appearing in one game and pitching 4.0 shutout innings, with five hits allowed, no walks and four strikeouts vs. lowa.
- Struck out season-high nine batters in 5.0 innings pitched September 7 at Toledo.
- Earned first professional save September 13 vs. Louisville, allowing one run on two hits in 4.0 innings pitched.
- Contract selected by Minnesota September 18.
- * Made major league debut September 19 at Cleveland, allowing three runs on four hits in 4.0 innings pitched, with two walks and two strikeouts...recorded first career strikeout, fanning José Ramírez...became first player born in the 2000s to make his debut with Twins... debuted at age 22.091, the third-youngest pitcher to debut in baseball in 2022, trailing Los Angeles-AL's Chase Silseth (21.360) and teammate Simeon Woods Richardson (22.005).
- * Made second career appearance September 25 vs. Los Angeles-AL, pitching 4.2-scoreless innings.
- Went 1-4, 5.87 ERA (61.1 IP, 40 ER) in 14 starts for the Saints and 2-0, 4.85 ERA (42.2 IP, 23 ER) in 12 relief appearances.
- * Held left-handed batters to a .226 average, compared to .281 vs. righties at St. Paul and Minnesota combined.
- Ranked as 22nd-best prospect in Twins system by MLB.com after season.
- * Ranked as 20th-best prospect in Twins system by MLB.com, entering 2023.

2021: Began season with High-A Hickory (Texas)...made five starts for the Crawdads, going 1-3, 3.75 ERA (24.0 IP, 10 ER) with eight walks and 27 strikeouts...promoted to Double-A Frisco June 12... issued just eight walks in final 11 games (47.1 IP) with Frisco from July 13-end of season...struck out at least six batters in 11 of 21 games on season and seven-plus five times...fanned 42 in final 33.1 innings pitched from August 7-end of season...combined to go 5-7, 4.71 ERA (93.2 IP, 49 ER) with 25 walks, 105 strikeouts, and a .220 opponent batting average in 21 games between both levels...held right-handed batters to a .198 (40-for-202) average and left-handed batters to a .250 (38-for-152) average...added to Rangers' 40-man roster November 19...acquired by Minnesota via trade with Texas, along with infielder Isiah Kiner-Falefa, in exchange for catcher Mitch Garver March 12, 2022...ranked 14th-best prospect in Twins system by MLB.com, entering the season.

strikeouts in Fall Developmental League were tied for third most among Texas pitchers in camp... issued just six walks over 17.0 innings pitched and held opposing batters to six runs on 15 hits.

2020: Did not see official game action after minor league season was canceled due to COVID-19...23

CAREER HIGHS IP: 4.2, 9/25/22 vs. LAA SO: 4, 9/25/22 vs. LAA Walks: 2, 9/19/22 at CLE CG: - -Low-Hit CG: - -Win-Streak: - -

CONTRACT STATUS: Signed thru 2023



| TWINS ALL-TIME | LEADERS |
|-----------------------------|---------------|
| YOUNGEST TWINS TO DEBI | JT SINCE 2010 |
| PLAYER | YEARS/DAYS |
| 1. Jorge Polanco, 2014 | 20.356 |
| 2. Brusdar Graterol, 2019 | 21.006 |
| 3. Byron Buxton, 2015 | 21.178 |
| 4. José Berríos, 2016 | 21.336 |
| 5. Oswaldo Arcia, 2013 | 21.341 |
| 6. Simeon Woods Richardson, | 2022 22.005 |
| 7. Luis Arraez, 2019 | 22.039 |
| 8. Miguel Sanó, 2015 | 22.052 |
| 9. Ronny Henriquez, 2022 | 22.091 |

2019: Spent entire season with High-A Hickory (Texas) and led staff with 99 strikeouts and ranked eighth in the South Atlantic League (minimum 80.0 innings pitched) with a 10.87 strikeouts-9.0 innings pitched ratio...went 3-4, 3.50 ERA (43.2 IP, 17 ER) in first 12 games/starts, 0-2, 9.28 ERA (21.1 IP, 22 ER) in next six games/starts, and 3-0, 1.06 ERA (17.0 IP, 2 ER) with opponents going 7-for-57 (.123) in last three games/starts... opponents batted ,284 overall, ,259 vs. left-handed batters and ,309 vs. right-handed batters...ranked as Texas' 10th-best prospect entering 2020 according to Baseball America.

2018: Named a Dominican Summer League mid-season All-Star in professional debut at age 18, ranking among the league leaders in strikeouts (4th, 79), WHIP (4th, 0.78), and ERA (7th, 1.55)...among DSL starters, ranked among leaders in strikeouts-per-9.0 IP (1st, 12.26), fewest baserunners per 9.0 innings pitched (2nd, 6.98), opponent average (3rd, .177), and walks-per-9.0 IP (4th, 1.24)...whiffed season-best 13 of 20 batters faced July 30 at DSL Tigers1 and totaled three double-digit strikeout games...named to DSL All-Star team by Baseball America.

PROFESSIONAL: Signed by Texas as international free agent on July 2, 2017; signed by scout Willy Espinal...acquired by Minnesota via trade along with infielder Isiah Kiner-Falefa on March 12, 2022, in exchange for catcher Mitch Garver.

| | | | | HE | NRI | QUI | EZ' | S P | LAYI | NG | REC | ORE |) | | | | | | |
|-------|---------------|-------|------|----|-----|-----|-----|-------|-----------|-------|------|-----|----|----|----|-----|----|------|------|
| YEAR | CLUB | W-L | ERA | G | GS | CG | SHO | SV | IP | Н | R | ER | HR | HB | BB | SO | WP | K/9 | BAA |
| 2018 | DSL Rangers2 | 5-0 | 1.55 | 11 | 11 | 0 | 0 | 0 | 58.0 | 37 | 18 | 10 | 2 | 0 | 8 | 79 | 2 | 12.3 | .177 |
| 2019 | Hickory | 6-6 | 4.50 | 21 | 19 | 0 | 0 | 0 | 82.0 | 91 | 50 | 41 | 6 | 3 | 27 | 99 | 4 | 10.9 | .284 |
| 2020 | | | | | | | D | ID NO | T PITCH - | NO SE | ASON | | | | | | | | |
| 2021 | Hickory | 1-3 | 3.75 | 5 | 5 | 0 | 0 | 0 | 24.0 | 13 | 11 | 10 | 2 | 2 | 8 | 27 | 1 | 10.1 | .153 |
| | Frisco | 4-4 | 5.04 | 16 | 11 | 0 | 0 | 0 | 69.2 | 65 | 42 | 39 | 15 | 2 | 18 | 78 | 0 | 10.1 | .242 |
| 2022 | St. Paul | 3-4 | 5.66 | 24 | 14 | 0 | 0 | 1 | 95.1 | 99 | 60 | 60 | 19 | 5 | 33 | 106 | 5 | 9.0 | .266 |
| | MINNESOTA | 0-1 | 2.31 | 3 | 0 | 0 | 0 | 0 | 11.2 | 8 | 4 | 3 | 1 | 2 | 3 | 9 | 0 | 6.9 | .178 |
| Minor | League Totals | 19-17 | 4.38 | 77 | 60 | 0 | 0 | 1 | 329.0 | 305 | 181 | 160 | 44 | 12 | 93 | 389 | 12 | 10.6 | .243 |
| Major | League Totals | 0-1 | 2.31 | 3 | 0 | 0 | 0 | 0 | 11.2 | 8 | 4 | 3 | 1 | 2 | 3 | 9 | 0 | 6.9 | .178 |

| | HENRIQUEZ'S CAREER FIELDING RECORD | | | | | | | | | |
|----------|------------------------------------|---|----|---|---|----|----|----|--|--|
| POSITION | PCT | G | P0 | Α | E | TC | DP | PB | | |
| Pitcher | .800 | 3 | 3 | 1 | 1 | 5 | 0 | | | |

| HENRIQUEZ'S PROFESSIONAL INJURED LIST HISTORY | | | | | | | | | | | |
|---|--------|-------|--|--|--|--|--|--|--|--|--|
| DATES | INJURY | LEVEL | | | | | | | | | |
| None | | | | | | | | | | | |

| | | TWINS | ALL-TIME BIGGE | ST INNING | S | |
|--------|------|-----------------|----------------|-----------|-------------|-----------|
| INNING | RUNS | DATE | OPPONENT | SCORE | WINNER | LOSER |
| 1 | 11 | 7-18-62 | Cleveland | 14-3 | Stigman | Latman |
| | 10 | | at Cleveland | | | |
| 3 | 8 | 6x, last 9-3-16 | Chicago-AL | 11-3 | Santiago | Shields |
| 4 | 11 | 8-5-77 | Cleveland | 14-10 | Zahn | Monge |
| 5 | 11 | 5-20-94 | Boston | 21-2 | Pulido | Hesketh |
| 6 | 9 | 7-31-88 | at Cleveland | 12-4 | Toliver | Farrell |
| | | 9-14-04 | Chicago-AL | 10-2 | Santana | Garcia |
| | | 8-22-14 | Detroit | 20-6 | Pressly | Ray |
| 7 | 10 | 6-4-02 | Cleveland | 23-2 | Reed | Drese |
| 8 | 9 | 9-11-66 | Baltimore | 11-6 | Worthington | S. Miller |
| | | 8-3-14 | at Chicago-AL | 16-3 | Gibson | Guerra |
| 9 | 7 | 9-3-73 | at Kansas City | 11-5 | B. Campbell | Garber |
| | | 5-6-78 | at Baltimore | 8-7 | Thayer | Stanhouse |
| | | 7-10-15 | Detroit | 8-6 | May | Soria |
| 10 | 11 | 6-21-69 | at Oakland | 14-4 | Grzenda | Lindblad |
| 11 | 6 | 8-5-62 | at Detroit | 8-3 | Kaat | Nischwitz |
| | | 9-1-70 | at Milwaukee | 7-1 | Kaat | Bolin |
| | | 7-25-18 | Toronto | 12-6 | Belisle | Petricka |
| 12 | 4 | 8-14-93(1) | at Oakland | 5-1 | Casian | Honeycutt |
| 13 | 5 | | at New York-AL | | | |
| 14 | 4 | 8-10-05 | at Seattle | 7-3 | Nathan | Nelson |
| 15 | 4 | 6-6-73 | at Cleveland | 7-3 | Corbin | Johnson |
| 16 | 5 | | at Chicago-AL | | | |
| 17 | 1 | 6-18-19 | Boston | 4-3 | Littell | Johnson |
| 18 | 4 | 7-19-69 | at Seattle | 11-7 | Perry | Gelnar |
| 22 | 1 | 8-31-93 | Cleveland | 5-4 | Merriman | Grimsley |



PERSONAL: James Griffin Jax...Instagram: @young_garth22...is a Captain in the United States Air Force Reserves, after being promoted in June 2021...his wife, Savannah, is an intelligence officer in the Air Force Reserves...when he debuted, became the first U.S. Air Force Academy graduate to play in the majors...he was already the first Air Force graduate to play above Single-A...nine total players have been drafted out of the Academy (Jax was the sixth)...rated the 95th-best prospect entering the 2016 draft by Baseball America... finished his junior season at the U.S. Air Force Academy, going 9-2 with a school record 2.05 ERA (105.1 IP, 24 ER), 20 walks and 90 strikeouts in 15 starts...in 2016, was named the Mountain West co-Pitcher of the Year and All-Mountain West First-Team after leading the MWC in ERA, innings, complete games (6) and shutouts (2)...in three seasons with the Falcons went 15-20 with a 4.28 ERA (298.2 IP, 142 ER), 76 walks and 205 strikeouts in 46 appearances (44 starts)...is the son of former NFL offensive lineman Garth Jax, who spent 11 years playing between Arizona and Dallas...was originally drafted by the Phillies in the 12th round of the 2013 First-Year Player Draft after being named the 2013 Gatorade Player of the Year in Colorado and a Louisville Slugger High School First-Team All-American...went 7-1, 1,74 ERA with 57 strikeouts and two walks as a senior for Cherry Creek High School in 2013...wore uniform number 83 during rookie year, the

CAREER HIGHS IP: 6.0. 3x. last 9/10/21 SO: 10, 8/10/21 vs. CWS Walks: 4, 8/24/21 at BOS CG: - -Low-Hit CG: - -Win-Streak: 3. 5/7-6/15/22

first player or coach to do so in club history; changed to 65 prior to 2022 season...changed to number 22 during 2022-23 offseason...if he wasn't a baseball player, his career would be as an accountant...participated in 2023 TwinsFest at Target Field in January.

CAREER HIGHLIGHTS: Transitioned from starter to reliever in 2022 season after spending all of professional career as starter...made major league debut June 8, 2021 vs. New York-AL, pitching 1.0 inning of relief, allowing three runs on three hits with one strikeout...fanned Tyler Wade for first career strikeout...recipient of 2021 Bob Feller Act of Valor Award, which honors major leaguers who embody the spirit of late Hall of Famer Bob Feller, in terms of commitment to country and love for baseball...named Southern League Midseason All-Star in 2019...named best control in Twins minor league system by Baseball America following 2019 season...earned first major league win June 25, 2021 vs. Cleveland...played for Salt River Rafters of the Arizona Fall League in 2018...named Air Force Academy Male Athlete of the Year in 2018.

POSTSEASON CAREER: Has not appeared at major league level.

2022:

- * Was in Twins spring training and optioned to Triple-A St. Paul April 7.
- * Began season with Saints and appeared in one game prior to being recalled by Minnesota April 12 (Jorge Alcala - IL).
- * Pitched exclusively out of the Twins bullpen after beginning major league career in starting role in 2021.
- * Earned first career save April 28 vs. Detroit, pitching 3.0 shutout innings, a season-high.
- * Became one of club's primary setup men in May and earned first career hold May 2 at Baltimore.
- Went 1-2, 1.38 ERA (13.0 IP, 2 ER) with one walk, 18 strikeouts and a .098 opponent batting average in 12 June games.
- * 19 of final 23 appearances on season were scoreless from August 13-October 3 (1.71 ERA).
- * Struck out at least one batter in 51 of 65 outings and multiple batters in 23 outings.
- Allowed just one home run in final 23 appearances from August 13-October 3 (September 7 at New York-AL Gleyber Torres).
- Twins went 38-27 in games in which he appeared, a .585 winning percentage, second-highest among Twins pitchers (Jhoan Duran .719).
- * Held left-handed batters to a .189 average, compared to .224 against right-handed hitters.
- Opponents hit .187 (28-for-150) with 56 strikeouts against his slider.
- Posted a breaking pitch average velocity of 86.1 mph, a 3.6 mph increase compared to 2021 (82.5 mph), the fourth-best improvement in baseball.
- Threw fastball at average speed of 95.4 mph, a 2.8 mph increase compared to 2021 (92.6 mph), the highest in baseball, ahead of teammate Jorge López (second place - 2.3 mph increase).
- Ranked in the 86th percentile in baseball in fastball spin rate at 2391...ranked in the 87th percentile in baseball in chase rate at 33.3%.
- Ranked 14th among AL relievers in strikeouts (78).
- Tied for first on Twins staff in holds (18), along with Jhoan Duran and Caleb Thielbar...ranked second on club in appearances (65)...led all Twins relievers in innings pitched (72.1).

MLB PITCHING LEADERS

FASTBALL VELO INCREASE FROM 2021-22 1. Griffin Jax...... 2.8 mph (92.6 to 95.4) 2. Jorge López2.3 mph (95.3 to 97.6) 3. Ryan Helsley 2.2 mph (97.4 to 99.6) 4. Alex Cobb......2.1 mph (92.7 to 94.8) 5. Shohei Ohtani...2.0 mph (93.7 to 95.7) 2021: Was an invite to Twins spring training, the first of his career; reassigned to minor league camp March 23...began season at Triple-A St. Paul and was the Saints' number four starter, opening his season May 7 vs. Omaha, allowing one run on four hits in 5.0 innings pitched, with three walks and two strikeouts (ND)... made five starts for the Saints in May and had contract selected by Minnesota June 5, the first of four stints with the Twins on the season...was also notified about his promotion to Captain in the Air Force on June 5, his first day in the majors...made major league debut June 8 vs. New York-AL, pitching 1.0 inning of relief, allowing three runs on three hits, with one strikeout...fanned Tyler Wade for first career strikeout...earned first major league win June 25 vs. Cleveland, allowing three runs on three hits in 4.1 innings of relief in a Twins 8-7 victory... made first major league start July 3 at Kansas City, allowing six runs on eight hits in 5.0 innings pitched and was dealt the loss...transferred back and forth from Minnesota to St. Paul from late June to late July but eventually became part of Twins starting rotation from July 30 to end of season...went 2-0, 2.73 ERA (26.1 IP, 8 ER) with seven walks, 21 strikeouts, and a .188 (18-for-96) opponent batting average in a five-start span (2 OS) from July 19-August 16, including wins in back-to-back starts August 5 at Houston and August 10 vs. Chicago-AL...set season and career-high with 10 strikeouts August 10 vs. Chicago-AL...set season and career-high with 10 strikeouts August 10 vs. Chicago-AL...set season and career-high with 10 strikeouts August 10 vs. Chicago-AL...set season and career-high with 10 strikeouts August 10 vs. Chicago-AL...set season and career-high with 10 strikeouts August 10 vs. Chicago-AL...set season and career-high with 10 strikeout Same since Trevor May September 14, 2014

| AL PITCHING LEAD | ERS |
|-------------------------------|--------|
| STRIKEOUTS FOR RH RELIEVERS I | N 2022 |
| 1. Andres Muñoz, SEA | 96 |
| 2. Jhoan Duran, MIN | 89 |
| 3. Bryan Abreu, HOU | 88 |
| Felix Bautista, BAL | 88 |
| 5. Liam Hendriks, CWS | 85 |
| 6. Emilio Pagán, MIN | 84 |
| 7. Alex Lange, DET | 82 |
| Trevor Stephan, CLE | 82 |
| 9. Hector Neris, HOU | 79 |
| 10. Griffin Jax, MIN | 78 |

at Chicago-AL (also 10 K)...also became the second Twins pitcher since at least 1988 with at least 10 strikeouts and 83-or-fewer pitches thrown in a start, joining José Berrios (11 K, 81 pitches) July 31, 2019 at Miami...became the first player or coach in Twins history (since 1961) to wear uniform number 83... named recipient of 2021 Bob Feller Act of Valor Award; presented with award prior to nightcap on September 14 vs. Cleveland...award honors major leaguer who embodies spirit of late Hall of Famer Bob Feller, both in terms of commitment to country and love for baseball...combined to go 8-6, 5.50 ERA (122.2 IP, 75 ER) with 45 walks, 101 strikeouts and a .252 opponent batting average in 26 games between St. Paul and Minnesota.

JAX FACTS

Favorite offseason activity: Golf
Most influential person in life: His father
Non-baseball sport to play: Soccer
Favorite food to make: Chicken dumplings
Best friend from another MLB team: Mitch Garver
Favorite vacation destination: Cabo San Lucas
Favorite opposing ballpark: T-Mobile Park
Go-to karaoke song: Behind These Hazel Eyes
Favorite TV Show: Entourage
Favorite baseball memory: 2001 D-Backs WS
Go-to pre-game meal: Chicken & rice w/avocado

2020: Did not play an official professional game and was left off the Twins' 60-man Player Pool... participated in Twins Fall Instructional League during October in Fort Myers, FL.

2019: Began season with Double-A Pensacola...named Southern League Pitcher of the Week twice with Blue Wahoos: May 5 (1-0, 0.75 ERA, 12.0 IP, 1 ER, 3 BB, 7 K) and June 30 (1-0, 0.69 ERA, 13.0 IP, 1 ER, 2 BB, 8 K)....named Southern League Midseason All-Star...went 2-2, 1.92 ERA (51.2 IP, 11 ER) with 11 walks and 34 strikeouts in 10 starts pre-break...promoted to Triple-A Rochester August 6 for three starts, going 1-2, 4.50 ERA (16.0 IP, 8 ER) with three walks and 10 strikeouts... transferred back to Pensacola August 20 and made two starts to finish the season...combined to go 5-7, 2.90 ERA (127.1 IP, 41 ER) with 27 walks and 94 strikeouts in 23 starts between the two levels...held right-handed batters to a .225 batting average and left-handers to a .264 average...named best control in Twins minor league system by *Baseball America* following season.

2018: Spent season with High-A Fort Myers after being activated from the Military List on June 1...allowed three earned runs or fewer in nine of his first 10 appearances with a 3.41 ERA (60.2 IP, 23 ER)...played for Salt River Rafters of the Arizona Fall League, going 1-1, 3.86 ERA (21.0 IP, 9 ER) with 11 walks and 14 strikeouts in six games (5 starts)...following season was named Air Force Academy Male Athlete of the Year.

JAX AND THE AIR FORCE ACADEMY: Played baseball full-time while concurrently serving in the Air Force through the Air Force's World Class Athlete Program (WCAP); he was accepted into the program in April 2018 as a Second Lieutenant (the rank all cadets receive after graduating from the Academy)...the WCAP program was established in 1995 in honor of Tuskegee Airman Malvin G. Whitfield, who in 1952 became the first active-duty American serviceman to win an Olympic gold medal, doing so while simultaneously serving as a Korean War tail gunner...the program allows active duty soldiers to train for the Olympics as their full-time job responsibility, while still maintaining active duty status in the military (the Army has a similar program)...members of the program must still complete all mandatory Air Force trainings, continuing education, fitness assessments, etc....Jax became eligible for the program in 2018, because baseball was readmitted to the Olympics for 2020...he was paid by the Air Force while on active duty; from 2018-19; he could not have an outside source of income while on active duty; the Tims paid for equipment, travel, etc., thanks to a special deal arranged between MLB and the Air Force...he completed his two-year active duty commitment in 2019 and transferred to the Air Force Reserve in November 2019...Jax was promoted to First Lieutenant in May 2019 and to Captain in June 2021.

PROFESSIONAL: Selected by Twins in third round (93rd overall) of 2016 First-Year Player Draft; signed by scout Ted Williams...originally drafted by Philadelphia in the 12th round of the 2013 First-Year Player Draft.

| | | | | | JA | X | S PL | AY. | ING I | REC | ORE |) | | | | | | | |
|-------|--|-------|------|----|------|-----|-----------|-------|--------|-------|------|------|----|----|----|------|----|------|------|
| YEAR | CLUB | W-L | ERA | G | GS | CG | SHO | SV | IP | Н | R | ER | HR | HB | BB | SO | WP | K/9 | BAA |
| 2016 | Elizabethton | 0-1 | 4.15 | 4 | 0 | 0 | 0 | 0 | 8.2 | 15 | 4 | 4 | 2 | 0 | 1 | 8 | 2 | 8.3 | .385 |
| 2017 | Elizabethton | 0-1 | 3.86 | 1 | 1 | 0 | 0 | 0 | 4.2 | 6 | 5 | 2 | 1 | 0 | 0 | 7 | 0 | 13.5 | .300 |
| | | | | | | | | | | | | | | | | .200 | | | |
| 2018 | 018 Fort Myers 3-4 3.70 15 14 0 0 0 87.2 93 44 36 3 6 15 66 7 6.8 .27 | | | | | | | | | | | | | | | .274 | | | |
| 2019 | 019 Pensacola 4-5 2.67 20 20 0 0 0 111.1 98 38 33 5 6 24 84 4 6.8 .235 | | | | | | | | | | | | | | | .235 | | | |
| | Rochester | 1-2 | 4.50 | 3 | 3 | 0 | 0 | 0 | 16.0 | 19 | 10 | 8 | 2 | 2 | 3 | 10 | 1 | 5.6 | .292 |
| 2020 | | | | | |] | OID NOT | Γ PLA | PROFES | SIONA | LLY | | | | | | | | |
| 2021 | St. Paul | 4-1 | 3.76 | 8 | 8 | 0 | 0 | 0 | 40.2 | 37 | 17 | 17 | 2 | 0 | 16 | 36 | 0 | 8.0 | .242 |
| | MINNESOTA | 4-5 | 6.37 | 18 | 14 | 0 | 0 | 0 | 82.0 | 82 | 62 | 58 | 23 | 5 | 29 | 65 | 6 | 7.1 | .256 |
| 2022 | St. Paul | 1-0 | 0.00 | 1 | 0 | 0 | 0 | 0 | 2.0 | 0 | 0 | 0 | 0 | 0 | 1 | 2 | 0 | 9.0 | .000 |
| | MINNESOTA | 7-4 | 3.36 | 65 | 0 | 0 | 0 | 1 | 72.1 | 56 | 29 | 27 | 7 | 3 | 20 | 78 | 2 | 9.7 | .212 |
| Minor | League Totals | 15-15 | 3.24 | 56 | 50 | 0 | 0 | 0 | 297.1 | 287 | 125 | 107 | 16 | 15 | 67 | 226 | 14 | 6.8 | .253 |
| Major | League Totals | 11-9 | 4.96 | 83 | 14 | 0 | 0 | 1 | 154.1 | 138 | 91 | 85 | 30 | 8 | 49 | 143 | 8 | 8.3 | .236 |
| | | | | | // 6 | 2 1 | 3 - 1 - 1 | | IEI B | INIA | B.E. | 00 D | _ | | | | | | |

| | | JAX'S | CAREER | FIELDIN | G RECOR | D | | |
|----------|------|-------|--------|---------|---------|----|----|----|
| POSITION | PCT | G | P0 | Α | E | TC | DP | PB |
| Pitcher | .700 | 83 | 2 | 5 | 3 | 10 | 0 | = |

JAX'S PROFESSIONAL INJURED LIST HISTORY
DATES INJURY LEVEL

None

+



PERSONAL: Ryan Michael Jeffers...Twitter: @Ryan_Jeffers8...Instagram: @ryan_jeffers27...in 2019 married Lexi; wedding was officiated by his agent, Lee Long...the couple has a daughter, Harper Jean (8/4/22)... has a labradoodle named Yogi, after Hall-of-Fame catcher Yogi Berra...Yogi (the dog) is a big fan of laying in the hammock at the couple's offseason home...three-year letter winner at Sanderson High School in Raleigh, NC...attended University of North Carolina Wilmington from 2016-18, hitting, 323 (140-for-434) with 44 doubles, 27 home runs and 96 RBI in 128 career games...First-Team All-CAA in 2017 and 2018... in 2018, led CAA in doubles (22), home runs (16), on-base percentage (460) and slugging (.635)...named to 2018 NCAA Greenville All-Regional team...majored in physics at UNC Wilmington, with the intention of going into the aerospace or aeronautics industries if he wasn't playing baseball (his mother is an engineer)...participated in 2020 Twins Winter Caravan...also went on Caravan in 2023, visiting Hitchcock and Brookings, SD, and Luverne and Mankato, MN...made debut wearing uniform number 39, switching to 27 during the 2020-21 offseason...packed meals and delivered gifts to kids over the 2022 Holiday Season with Joe Mauer and Bailey Ober at the Gillette Children's Holiday Party in St. Paul...participated in 2023 Twinsfest at Target Field in January.

RESIDES: Wilmington, NC

CAREER HIGHLIGHTS: His 14 home runs in 2021 set a single-season record for most by a Twins rookie catcher...made major league debut August 20, 2020 vs. Milwaukee and recorded RBI single in first plate appearance off Brandon Woodruff...ranked fourth-best prospect and best defensive catcher in Twins system by Baseball America in 2020...also ranked Twins sixth-best prospect by MLB.com in 2020....named 2019

CAREER HIGHS
Hits: 3, 3x, last 7/8/22 at TEX
RBI: 6, 7/28/21 vs. DET
HR: 2, 7/28/21 vs. DET
GS: 7/28/21 vs. DET
SB: - Hit-Streak: 5, 2x, last 7/6-14/22
WALK-OFF HITSPA
None

CONTRACT STATUS: Signed thru 2023



MULTI-HR GAME

7/28/21 vs. DET

Florida State League Midseason All-Star...named catcher on 2019 Twins MiLB.com organization All-Star team...named seventh-best prospect in Twins minor league system by Baseball America following 2019 season...named catcher on 2018 Twins MiLB.com organization All-Star team... named to 2018 Appalachian League Baseball America Rookie All-Star team.

POSTSEASON CAREER: 2020: Started at catcher for both games of AL Wild Card Series vs. Houston on September 29-30, 2020, going 0-for-5... became the second rookie catcher to start the Twins' first game of a postseason (George Mitterwald in Game 1 of the 1969 ALCS at Baltimore).

- * Made Twins Opening Day roster for second time in career (also 2021) and was club's catcher on Opening Day, April 8 vs. Seattle, going 1-for-2 with a walk.
- * Set season-high with five-game hitting streak from June 15-24...tied season/career-high by hitting in five-straight again from July 6-14.
- Tied career-high with three hits July 8 at Texas.
- Placed on 10-day Injured List with a right thumb fracture July 15, an injury he suffered taking a pitch off his hand in warm-ups on July 1...was hitting .316 (18-for-57) with five doubles, three home runs, 10 RBI and a .932 OPS in 17 games from June 15, leading up to the IL placement.
- Played nine games on rehab assignment with Triple-A St. Paul from September 16-26 and was reinstated from Injured List on September 27.
- # Hit .230 (23-for-100) with a .699 OPS in 33 home games, compared to .188 (21-for-112) with a .602 OPS in 34 road games.
- # Hit .306 (19-for-62) with a .909 OPS against left-handed pitching, compared to .167 (25-for-150) with a .540 OPS vs. right-handed pitching.
- * Caught five of 36 baserunners attempting to steal.
- * Caught 59 games (56 starts) on season, second-most on the club (Gary Sánchez 91/80).
- * Posted a 3.59 catcher ERA, lowest of his career...also lowest among Twins catchers on season.
- Set career-high in walks (23).

2022-

2021: Made Twins Opening Day roster, the first of career...was club's back-up catcher, behind Mitch Garver, and made first start in second game April 3 at Milwaukee, going 0-for-3...played in 11 games for the Twins and went 5-for-34 (.147) with one double and one home run before being

optioned to Triple-A St. Paul April 29...hit walk-off solo home run in Saints victory May 15 vs. lowa...hit 217 (18-for-83) with four doubles, five home runs, 16 RBI, 16 walks and a .340 on-base percentage in 24 games for the Saints...recalled by Minnesot June 2 and homered that same day at Baltimore; also tripled in the game, the first of his professional career (majors or minors)... became the first Twins catcher with a triple and homer in the same game since Marcus Jensen on April 19, 2000...hit five home runs with 13 RBI in 18 June games, tied for fourth among AL rookies in home runs and tied for fifth in RBI for the month...set season and career-high with three hits (2 doubles) July 23 vs. Los Angeles-AL...matched that with three hits again September 14 vs. Cleveland, including a double and a home run...recorded first career multi-homer game, one being his first career grand slam, July 28 vs. Detroit; also recorded career-high six RBI...

I'M A LITTLE BIT COUNTRY

In 2022, Ryan used the hip hop walk-up song "Wish I Had It," by Kevin Gates. A couple years back, he used "Rockin' Chairs" by country artist Brantley Gilbert. Jeffers claims tisten to all types of music, but prefers country music after listening to the genre a lot while growing up in North Carolina.

became the first rookie in Twins/Senators franchise history (since 1901) with a grand slam and at least six RBI in a game since Tony Oliva May 7, 1964 (*Elias Sports Bureau*)... Twins catcher Mitch Garver hit a grand slam the previous day, making Jeffers and Garver the first pair of Twins catchers to hit grand slams in back-to-back games...also marked the first time in Twins history that two different catchers hit grand slams in the same season (*Elias*)...hit .344 (11-for-32) from April 3-June 22 with Twins against lefties but hit .158 (9-for-57) against lefties from June 27-October 1...combined to hit .203 (71-for-350) with 14 doubles, one triple, 19 home runs, 51 RBI and 38 walks in 109 games between St. Paul and Minnesota...tied for 12th among American League rookies in games played (85), first among catchers and first among all rookie catchers in MLB...also ranked tied for ninth among AL rookies in homers (14), first among rookie catchers...his 14 home runs for the Twins, setting a new single-season record for rookie catchers, surpassing Butch Wynegar's 10 homers in 1976.


2020: Began season in club's player pool at alternate training site in St. Paul...made major league debut August 20 vs. Milwaukee, catching and batting ninth...recorded an RBI single in first career plate appearance off Brandon Woodruff...became first Twin with a hit and RBI in first career plate appearance since Eddie Rosario May 6, 2015 vs. Oakland (first-pitch home run)...finished the game 2-for-3 with one RBI, one hit-by-pitch and one run scored...hit first career home run September 7 vs. Detroit, a solo shot off Michael Fulmer...homered three times in a five-game span September 7-13...hit .300 (6-for-20) with two walks and a .417 on-base percentage vs. left-handed pitching and .257 (9-for-35) and three walks with a .315 on-base percentage against right-handed pitching...caught 25 games, making 18 starts...started at catcher for both games of AL Wild Card Series vs. Houston September 29-30, going 0-for-5...ranked fourth-best prospect and best defensive catcher in Twins system by Baseball America...also ranked Twins sixth-best prospect by MLB.com.

2019: Entered the season ranked the ninth-best prospect in the Twins system by Baseball America...began season with High-A Fort Myers...named Twins minor league Player of the Week May 26, hitting .400 (8-for-20) with two home runs, four RBI, three walks and a .478 on-base percentage for Fort Myers...named Florida State League Midseason All-Star...promoted to Double-A Pensacola July 25, where he finished the season, hitting .287 (25-for-87) with five doubles and four home runs in 24 games for the Blue Wahoos...combined to hit .264 (97-for-368) with 16 doubles, 14 home runs, 49 RBI, 48 runs scored, 37 walks and a .341 on-base percentage in 103 games between both levels combined...named catcher on Twins MilB.com organization All-Star team...named seventh-best prospect in Twins minor league system by Baseball America following season.

2018: Began professional career with Rookie-Elizabethton; promoted to Low-A Cedar Rapids July 24...named Twins Minor League Player of the Week and Midwest League Player of the Week for the week of July 30-August 5 after hitting .538 (14-for-26) with six doubles, three home runs, five runs scored and eight RBI, including a 4-for-4 performance on July 30 when he hit three doubles and a home run...named catcher on Twins MiLB.com organization All-Star team...named to Appalachian League Baseball America Rookie All-Star team.

PROFESSIONAL: Selected by Twins in second round (59th overall) in 2018 First-Year Player Draft; signed by scout Matt Williams.

| _ | | , | | | | | | | | | , | , | - | , | | | | | |
|---------|--|------------|-----|-------|-----|--------|--------|--------|-----|------|------|-------|-------|-------|-----|----|-----|------|-------|
| | JEFFERS' PLAYING RECORD YEAR CLUB AVG G AB R H 2B 3B HR RBI SH SF HBP BB SO SB CS OBP OPS | | | | | | | | | | | | | | | | | | |
| YEAR | CLUB | AVG | G | AB | R | Н | 2B | 3B | HR | RBI | SH | SF | HBP | BB | SO | SB | CS | OBP | OPS |
| 2018 | Elizabethton | .422 | 28 | 102 | 29 | 43 | 7 | 0 | 3 | 16 | 0 | 0 | 7 | 20 | 16 | 0 | 1 | .543 | 1.121 |
| | Cedar Rapids | .288 | 36 | 139 | 19 | 40 | 10 | 0 | 4 | 17 | 0 | 0 | 2 | 14 | 30 | 0 | 0 | .361 | .807 |
| 2019 | Fort Myers | .256 | 79 | 281 | 35 | 72 | 11 | 0 | 10 | 40 | 0 | 2 | 4 | 28 | 64 | 0 | 0 | .330 | .732 |
| | Pensacola | .287 | 24 | 87 | 13 | 25 | 5 | 0 | 4 | 9 | 0 | 0 | 3 | 9 | 19 | 0 | 0 | .374 | .856 |
| 2020 | MINNESOTA | .273 | 26 | 55 | 5 | 15 | 0 | 0 | 3 | 7 | 0 | 0 | 2 | 5 | 19 | 0 | 0 | .355 | .791 |
| 2021 | St. Paul | .217 | 24 | 83 | 13 | 18 | 4 | 0 | 5 | 16 | 0 | 3 | 1 | 16 | 26 | 0 | 0 | .340 | .786 |
| | MINNESOTA | .199 | 85 | 267 | 28 | 53 | 10 | 1 | 14 | 35 | 0 | 0 | 4 | 22 | 108 | 0 | - 1 | .270 | .670 |
| 2022 | St. Paul | .229 | 9 | 35 | 5 | 8 | 1 | 0 | 3 | 7 | 0 | 0 | 0 | 4 | 4 | 1 | 0 | .308 | .822 |
| | MINNESOTA | .208 | 67 | 212 | 25 | 44 | 10 | 1 | 7 | 27 | 1 | 0 | 0 | 23 | 62 | 0 | 0 | .285 | .648 |
| Minor | League Totals | .283 | 200 | 727 | 114 | 206 | 38 | 0 | 29 | 105 | 0 | 5 | 17 | 91 | 159 | 1 | 1 | .374 | .829 |
| Major | League Totals | .210 | 178 | 534 | 58 | 112 | 20 | 2 | 24 | 69 | 1 | 0 | 6 | 50 | 189 | 0 | 1 | .285 | .674 |
| | | | | | 555 | FDG | · w | ILD | CAE | ם חכ | ECC |) D D | · · | | | | | | |
| YEAR | OPPONENT | AVG | G | AB | R | H | 2B | 3B | HR | RBI | SH | SF | HBP | BB | SO | SB | CS | OBP | OPS |
| _ | | | | | | | | | | | | | IIDI | | | | | | |
| 2020 | Houston | .000 | 2 | 5 | 0 | 0 | 0 | 0 | 0 | 0 | 0 | 0 | U | 0 | 2 | 0 | 0 | .000 | .000 |
| | | | J | EFF | ERŁ | 5' C/ | ARE | ER I | 313 | LDIN | IG R | EC | ORD | | | | | | |
| POSIT | ION | PCT | | G | | | P0 | | Α | | E | | | TC | | DP | | | PB |
| Catch | er | .995 | | 16 | 8 | 1 | 284 | | 48 | | 7 | | | 1339 | | 5 | | | |
| | | JEF | FER | RS' I | PRO | FES | SIO | NAL | IN. | JUR | ED I | .IS1 | T HIS | STO | RY | | | | |
| DATES | ; | | | | | INJUR | Υ | | | | | | | LEVE | L | | | | |
| Luke 10 | C | | | | | D: -Lt | Thomas | Frank. | | | | | | Minor | | | | | |





INF

H/W: 6-2/205 B/T: L/R
OPENING DAY AGE: 23
BORN: 4/30/1999 in Québec City, Canada
RESIDES: Québec City. Canada

ACQUIRED: 18th RD, 2019 MLB Draft
M.L. SERVICE: None
OPTIONS USED: 0 of 3
CONTRACT STATUS: Signed thru 2023

PERSONAL: Edouard Julien (pronounced ED-ward J00-lee-EN)...Twitter: @edouardiulien7...Instagram: @edouardiulien...native language is French, after growing up in Québec; had to learn English when he came to the U.S. to play for Auburn University...is also learning Spanish, making him almost trilingual...attended Cardinal Roy Secondary School in Québec City...member of the Canadian Junior National Team...participated in tournaments in Florida and Cuba with Canada U18 National Team during the summer of 2016...won gold with Team Québec at the 18U National Championship in August 2016...hit .318 in the tournament with six RBI and two extra-base hits...named top 15-year-old player in Québec...named top prospect in Québec as a 16-year-old...hit team-best .417 with four runs scored in Spring Training camp with Canada JNT in March 2016...also saw national team action in the Dominican Summer League...won bronze with Team Québec at the Baseball Canada Cup...played two seasons at Auburn from 2018-19, hitting .266 (118-for-443) with 99 runs scored, 21 doubles, one triple, 27 homers, 126 RBI and 84 walks in 127 games for the Tigers...teammates with Tigers pitcher and 2018 first overall pick Casey Mize in 2018...in 2019, led the team in home runs (10) and RBI (57) for the second-straight season...his 126 RBI from 2018-19 seasons were most in the SEC during the span...became first Auburn player with 50-or-more RBI in back-to-back seasons since 2009-10...reached 100 career RBI in his 94th career game, becoming the fifth-fastest Auburn player to reach 100 RBI behind Tim Hudson (78 games), Gabe Gross (86 games), Frank Thomas (89 games) and Todd Faulkner (90 games)...went 4-for-6 and reached base in six of eight plate appearances at the 2019 College World Series...homered and drove in three runs in the College World Series opener vs. Mississippi State (June 16)...his home run was tied for the longest in the history of TD Ameritrade Park at 429 feet...in 2018, played in 62 games and earned a start in 59 contests at designated hitter, right field and second base...hit .275 with 17 home runs and 69 RBI...his 69 RBI broke Frank Thomas' freshman program record that had stood since 1987 and were the most in the SEC as well as the most among freshmen nationally...his 17 home runs were tied for second among freshmen nationally and the most by an Auburn player since 2010... named to the SEC All-Freshman Team...earned Second Team ABCA All-South Region Honors...named a Freshman All-American by Baseball America, Collegiate Baseball, D1 Baseball, NCBWA and Perfect Game/Rawlings...majored in international business...also spent two seasons with Hyannis in the Cape Cod League, recording 16 RBI in 30 games...in December of 2022, was named The Canadian Baseball Network (CBN) 2022 Randy Echlin Award winner as the top Canadian hitter in the affiliated minor leagues.

POSTSEASON CAREER: Has not appeared at major league level.

2022-

- * Spent entire season with Double-A Wichita.
- Recorded two multi-homer games on season: June 29 at Springfield (season-high 7 RBI) and July 30 vs. Northwest Arkansas.
- Named Twins minor league Player of the Week July 3, hitting .348 (8-for-23) with two doubles, three home runs, nine RBI, five walks, a .464 on-base percentage and a 1.290 OPS for the Wind Surge.
- Reached base safely in season-long 28-straight games from July 6-August 11, hitting .324 (35-for-108) with a .453 on-base percentage and a 1.036 OPS in that span...streak included a season-long 13-game hitting streak from July 12-30.
- * Drew season-high four walks (6 plate appearances) August 17 vs. Tulsa.
- Reached safely in 22-straight games to finish the season, from August 27-September 27, hitting .358 (29-for-81) with a .490 on-base percentage in that span.
- Reached base safely via hit or walk in 108 of 117 games for Wind Surge...reached base multiple times in 44 games.
- Hit .332 (98-for-295) with a 1.031 OPS vs. right-handed pitching, compared to .210 (22-for-105) with a .649 OPS vs. left-handed pitching.
- Played 94 games (all starts) at second base for Wind Surge and 18 games (16 starts) at designated hitter.
- Led Texas League in walks (98) and on-base percentage (.441) and ranked third in OPS (.931), sixth in slugging percentage (.490) and seventh in batting average (.300).
- * Named second baseman on Minor League Baseball's Texas League All-Star team.
- Played 21 games for Glendale in the Arizona Fall League, hitting .400 (28-for-70) with five doubles, five home runs, 17 RBI, six stolen bases, 24 runs scored, a .563 on-base percentage, a .686 slugging percentage and a 1.248 OPS...named league's Breakout Player of the Year.
- * Added to Twins 40-man roster November 15.
- * Ranked as 15th-best prospect in Twins system by MLB.com after season.
- * Ranked as fourth-best prospect and as having best strike-zone discipline in Twins system by Baseball America, entering 2023.

OUI OUI

Growing up in Québec City, Edouard spoke only French and didn't know any English until he moved south to play baseball at Auburn University, While starting his collegiate career, coaches initially would be talking to him/asking questions and he would reply with, "Yes. Yes." because he didn't know what else to say.

Edouard is close to being trilingual and always learning more Spanish. Started learning Spanish when he was younger but became far more familiar with it since starting professional baseball from exposure to Latin teammates.

- * Named second baseman on Twins' MiLB.com organizational All-Star team.
- * Selected to play for Team Canada in the 2023 World Baseball Classic, marking first career selection.

2021: Split the season between Low-A Fort Myers and High-A Cedar Rapids, hitting .266 (105-for-394) with 93 runs scored, 28 doubles, one triple, 18 home runs, 72 RBI, 110 walks, 34 stolen bases and a .914 OPS in 112 games...named second baseman on Twins MiLB.com organizational All-Star team.

2020: Did not play after the minor league season cancelled due to COVID-19.

2019: Missed the season with a right ulnar collateral ligament injury.

PROFESSIONAL: Originally selected by Philadelphia in 37th round of 2017 First-Year Player Draft out of Cardinal Roy SS in Québec City but elected to attend Auburn University...selected by Twins in 18th round of 2019 First-Year Player Draft; signed by scout Jack Powell.

| | JULIEN'S PLAYING RECORD | | | | | | | | | | | | | | | | | | |
|-------|-------------------------------|------|-----|-----|-----|-----|----|-------|--------|-------|----|----|-----|-----|-----|----|----|------|------|
| YEAR | CLUB | AVG | G | AB | R | Н | 2B | 3B | HR | RBI | SH | SF | HBP | BB | SO | SB | CS | OBP | OPS |
| 2019 | Elizabethton | | | | | | DI | D NOT | PLAY - | INJUR | ED | | | | | | | | |
| 2020 | 2020 NO SEASON - DID NOT PLAY | | | | | | | | | | | | | | | | | | |
| 2021 | Fort Myers | .299 | 47 | 147 | 41 | 44 | 12 | 1 | 3 | 24 | 0 | 1 | 6 | 50 | 54 | 21 | 2 | .490 | .946 |
| | Cedar Rapids | .247 | 65 | 247 | 52 | 61 | 16 | 0 | 15 | 48 | 0 | 1 | 2 | 60 | 90 | 13 | 3 | .397 | .891 |
| 2022 | Wichita | .300 | 113 | 400 | 77 | 120 | 19 | 3 | 17 | 67 | 0 | 4 | 6 | 98 | 125 | 19 | 7 | .441 | .931 |
| Minor | League Totals | .283 | 225 | 794 | 170 | 225 | 47 | 4 | 35 | 139 | 0 | 6 | 14 | 208 | 269 | 53 | 12 | .437 | .922 |

| JUL | IEN'S PROFESSIONAL INJURED | LIST HISTORY |
|-------------------|----------------------------|---------------------|
| DATES | INJURY | LEVEL |
| May 18-29, 2022 | Right Hamstring Strain | Double-A Wichita |
| April 13-22, 2022 | Left Ankle Sprain | Double-A Wichita |
| 2019 season | UCL Injury | Rookie-Elizabethton |

| RUNS | DATE/OPPONENT | RUNS | DATE/OPPONENT | RUNS | DATE/OPPONENT |
|------|-------------------------|------|-------------------------|------|------------------------|
| 24 | 4/24/96 at Detroit | 17 | 5/25/65 at Boston | 15 | 5/14/64 vs. Chicago-AL |
| 23 | 6/4/02 vs. Cleveland | | 7/24/76 at Chicago-AL | | 7/2/64 at Boston |
| 21 | 5/20/94 vs. Boston | | 7/25/83 vs. Milwaukee | | 5/15/76 at California |
| | 6/4/94 at Detroit | | 5/29/92 vs. Detroit | | 7/10/77 vs. Seattle |
| 20 | 4/27/80 vs. Oakland | | 8/10/94 vs. Boston | | 5/7/78 at Baltimore |
| | 7/6/07 at Chicago-AL | | 7/2/16 vs. Texas | | 9/9/80 vs. Milwaukee |
| | 5/21/09 at Chicago-AL | | 9/2/17 vs. Kansas City | | 5/22/88 at Texas |
| | 8/22/14 vs. Detroit | 16 | | | 5/24/92 at Detroit |
| | 6/13/17 vs. Seattle | | 5/8/79 vs. Toronto | | 6/4/92 vs. Texas |
| 19 | 6/26/77 vs. Chicago-AL | | 6/30/79 vs. Chicago-AL | | 9/19/00 vs. Texas |
| | 5/20/89 at Texas | | 5/18/83 vs. Oakland | | 6/12/03 vs. Colorado |
| | 7/26/10 at Kansas City | | 4/24/90 vs. Detroit | | 5/9/06 at Texas |
| | 7/16/12 vs. Baltimore | | 5/25/90 vs. Boston | | 7/31/06 vs. Texas |
| 18 | 9/5/76 vs. Chicago-AL | | 4/3/96 vs. Detroit | | 5/21/10 vs. Milwaukee |
| | 9/10/76 vs. Kansas City | | 4/30/96 vs. Kansas City | | 5/8/13 at Boston |
| | 4/15/79 at Seattle | | 7/15/96 vs. Chicago-AL | | 8/20/15 at Baltimore |
| | 5/16/03 vs. Chicago-AL | | 7/25/96 vs. Boston | | 7/10/16 at Texas |
| | 9/4/12 at Chicago-AL | | 6/19/03 at Kansas City | | 8/16/18 vs. Detroit |
| | 5/18/19 at Seattle | | 6/1/04 vs. Tampa Bay | | 7/5/19 at New York-NL |
| | | | 5/20/06 at Milwaukee | | 4/5/21 at Detroit |
| | | | 5/13/07 vs. Detroit | | |
| | | | 8/3/14 at Chicago-AL | | |
| | | | 9/12/17 vs. San Diego | | |
| | | | 4/20/19 at Baltimore | | |



OF

H/W: 6-4/227 B/T: L/L
OPENING DAY AGE: 30
BORN: 2/10/1993 in Berlin, Germany
RESIDES: Naples. FL

M.L. SERVICE: 6 years, 152 days

OPTIONS USED: 3 of 3

CONTRACT STATUS: Signed thru 2023 (1 year club option)

PERSONAL: Maximilian Kepler-Rózycki...Instagram: @kepleroni...has French bulldog named Remi...attended John F. Kennedy School, an American school in Berlin, and the St. Emmeram Academy in Regensburg in 2008, where he trained in baseball...attended Fort Myers South (FL) High School in time for his junior year of high school...his parents Marek Rózycki and Kathy Kepler were both professional ballet dancers in Berlin...grew up playing baseball, soccer, tennis, swimming and skiing; was given a tennis scholarship to the Steffi Graf Tennis Foundation in Berlin...played baseball for Buchbinder Legionäre Regensburg of Bundesliga, the highest baseball league in Germany...is a fan of Bundesliga club Hertha Berlin, a soccer team in Germany...went on 2019-20 offseason winter tour through Munich, Regensburg, Berlin and Frankfurt promoting baseball...the trip was broadcast on an FS North special show titled "The Pursuit: From Berlin to the Bigs ft. Max Kepler"...his 2021 Porsche Cayenne Turbo S E-Hybrid was featured on Alex Kirilloff's Instagram account @automobileathlete in March 2022.

CAREER HIGHLIGHTS: Leads Twins players in games since 2017 (721)...hit two home runs on Opening Day 2020 and became the eighth player in baseball history with at least two home runs on Opening Day while batting first, second in club history (also Jacque Jones in 2002)...according to the Elias Sports Bureau, he was the third player in the last 20 years to homer on the first pitch of the season (Cubs' lan Happ - 2018 & Mets' Kaz Matsui - 2004)...was the fifth player in franchise history with a multi-homer game on Opening Day, joining Jacque Jones (2002), Gary Gaetti (1982), Brant Alyea (1970) and Karl Olson (1956)...hit 100th career home run September 20, 2020 at Chicago-NL, becoming third European-born player in major league history to reach 100 career homers, alongside Bobby Thomson (264, born in Scotland) and Didi Gregorius (119, born in the Netherlands)...named AL Player of the Week May 27, 2019 (second of career)...hit three home runs June 6, 2019 at Cleveland (all off Trevor Bauer), joining Ted Williams as the only players in baseball history to hit three home runs multiple times in Cleveland...hit five home runs in five consecutive at-bats (one walk in between) off Cleveland's Trevor Bauer (3 on June 6 and 2 on July 13, both at Cleveland)...became the first player in baseball history to homer in five-straight at-bats off one pitcher in a single season...owns the single-season record for most HR (36 in 2019) by a European-born player, surpassing Bobby Thomson (Scotland), who hit 32 for the 1951 New York Giants...named 2018 Jim Kaat Award winner for Twins Best Defensive Player...won 2016 Bill Boni Award for Twins Rookie of the Year...hit three home runs August 1, 2016 at Cleveland, becoming fifth player (12 now) in club history with a three-homer game, joining Bob Allison, Harmon Killebrew, Tony Oliva and Justin Morneau (Brian Dozier became sixth later in season, Byron Buxton and Eddie Rosario in 2017, Rosario again in '18, Kepler again in '19 and Nelson Cruz twice in '19)... named co-AL Player of the Week with teammate Joe Mauer August 8, 2016...ranked third-best prospect in Twins system entering 2016, as well as best strike-zone discipline by Baseball America...earned Southern League Most Valuable Player Award in 2015...was 2015 recipient of Sherry Robertson Award for Twins minor league Player of the Year...selected to World Team for SiriusXM Futures Game in 2015...named Southern League Mid- and Postseason All-Star in 2015...named 12th-best prospect in Twins system by Baseball America entering 2015...ranked eighth-best prospect in Twins organization by Baseball America entering 2013 season...is one of 44 German-born players to play Major League Baseball.

POSTSEASON CAREER: Has appeared in six career Postseason games, with one hit (double) and seven walks...2020: Started both games of the AL Wild Card Series vs. Houston, going 0-for-5 with three walks...2019: played all three games in 2019 ALDS vs. New York-AL, going 0-for-10 with three walks and three strikeouts...2017: started in rightfield while batting sixth in AL Wild Card Game October 3 at New York-AL, going 1-for-3 with a walk and a double.

2022:

- Was club's Opening Day rightfielder for sixth-consecutive season, batting ninth April 8 vs. Seattle...tied Tom Brunansky (1983-88) and Matt Lawton (1996-2001) for second-most consecutive Opening Day starts in rightfield; the record is held by Tony Oliva (8 straight from 1964-71).
- * Recorded 12th career multi-homer game April 27 vs. Detroit.
- Hit third career grand slam May 23 vs. Detroit, off Elvin Rodriguez...it was also the 1,000th home run by a Twins player in Target Field history.
- # Hit a ground out May 24 vs. Detroit that was measured at 113.8 mph exit velocity...that figure ranked in the 93rd percentile in baseball.
- Placed on Restricted List from June 3-6, while the team traveled to Toronto.
- Placed on 10-day Injured List July 30 with a right fifth toe fracture; reinstated August 6.
- Reached safely five times August 27 vs. San Francisco, going 2-for-2 with three walks...five times reaching tied a career-high, done three times previously.

CAREER HIGHS

Hits: 4, 4x, last 6/16/19 vs. KC RBI: 7, 7/2/16 vs. TEX

HR: 3, 2x, last 6/6/19 at CLE **GS**: 3. 5/23/22 vs. DET

SB: 2, 8/18/20 vs. MIL **Hit-Streak**: 10, 2x, last 5/16-28/19

WALK-OFF HITS/PA

6/12/16 vs. BOS (HR) 7/16/16 vs. CLE (FC) 8/31/17 vs. CWS (HBP) 4/11/18 vs. HOU (HR) 6/18/19 vs. BOS (1B) 7/21/19 vs. OAK (1B) 9/22/20 vs. DET (1B) 4/15/21 vs. BOS (1B) 7/26/21 vs. DET (1B)

MULTI-HR GAMES

7/2/16 vs. TEX 8/1/16 at CLE (3) 8/8/17 vs. MIL 4/11/18 vs. HOU 4/27/19 vs. BAL 6/6/19 at CLE (3) 6/29/19 at CWS 7/13/19 at CLE 7/24/20 at CWS 7/5/21 vs. CWS 9/22/21 at CHC 4/27/22 vs. DET



- Recorded 400th career RBI August 28 vs. San Francisco.
- Placed on 10-day Injured List September 17 with a sprained right wrist and did not return...went 18-for-his-final-101.
- # Hit .243 (25-for-103) with one home run against left-handed pitching, compared to .221 (63-for-285) with eight home runs against righthanded pitching.
- Played 110 games (103 starts) in rightfield, fourth-most in the AL and ninth-most in baseball.
- Ranked in 97th percentile in baseball in outs above average at 11, ranking seventh in the AL and 17th in baseball.
- * Led team in defensive runs saved with nine, ranking ninth in baseball (per FanGraphs).
- * Ranked fourth on team in walks (49)...ranked in the 84th percentile in baseball in walk percentage at 11.0%.

2021: Made Opening Day roster for fifth-consecutive season and was club's rightfielder, batting fifth on Opening Day April 1 at Milwaukee...went 3-for-5 with a double, a triple and one RBI...became the first player in Twins/Senators history with a single, a double and a triple on Opening Day, and first AL player to do it since Boston's Jose Offerman on April 5, 1999...recorded first walk-off hit for the Twins on the season April 15 vs. Boston, driving in Luis Arraez with a single in the bottom of the ninth in a Twins 4-3 victory...hit four leadoff home runs on the season; May 6 vs. Texas, July 25 vs. Los Angeles-AL, August 14 vs. Tampa Bay and August 16 vs. Cleveland...the final one was the 13th of his career, passing Dan Gladden and moving into sole possession of fourth place on the Twins all-time leadoff home run list...placed on 10-day Injured List May 30 with a left hamstring strain...played in three games on rehab assignment with Triple-A St. Paul, going 1-for-11 and reinstated on June 18...drove in the game-winning run with a single July 26 vs. Detroit in the bottom of the 10th inning, scoring pinch runner Kenta Maeda from second base: marked his ninth career walk-off plate appearance.

| MLB FIELDING LEADER | 15 |
|-------------------------|----|
| DRS AMONG RF SINCE 2021 | |
| 1. Adolis Garcia | |
| 2. Joey Gallo | 12 |
| 3. Aaron Judge | 11 |
| 4. Kyle Tucker | 11 |
| 5. Austin Hays | 10 |
| 6. Max Kepler | 9 |
| Adam Duvall | 9 |

tying him with Rod Carew, Tom Brunansky and Justin Morneau for fourth-most in club history (since 1961), trailing only Harmon Killebrew (11), Kirby Puckett (11) and Kent Hrbek (10)...hit eight home runs in July, tied for fourth most in the American League during the month...reached base four times in consecutive games: August 15 vs. Tampa Bay (2 doubles, 2 walks) and August 16 vs. Cleveland (1 home run, 3 walks)...recorded second multi-homer game of season and 11th of career September 22 at Chicago-NL...12 of his 19 home runs came against the AL Central (210 at-bats), with five coming against the White Sox, three against the Tigers, two against Kansas City and two against Cleveland...played in 700th career game on September 7 at Cleveland...started out of the leadoff spot 29 times, the fifth spot 27 times, seventh spot 22 times, cleanup spot 12 times, sixth spot 10 times, eighth spot six times, third spot three times and second spot twice...hit .232 (72-for-311) with a .796 OPS against right-handed pitching and .157 (18-for-115) with a .509 OPS against left-handed pitching...led club in games played in outfield, playing 97 games (90 starts) in rightfield and 22 games (19 starts) in centerfield...ranked third on club in walks (54) and fourth in runs scored (61)...went 10-for-10 in stolen base attempts, the second player in club history with a stolen base percentage of 1.000 (minimum 10 attempts), joining Alexi Casilla (11-for-11, 2009)...one of five players in baseball to do so: Cleveland's Andres Giménez (11-for-11), St. Louis' Paul Goldschmidt (12-for-12), Cleveland's Amed Rosario (10-for-10) and Miami's Magneuris Sierra (11-for-11)...10 steals also marked career-high.

2020: Worked out at Mauer Chevrolet in Inver Grove Heights (MN) with teammate Mitch Garver between spring training cancellation and the start of the regular season during COVID-19 pandemic...owned by Joe Mauer's family, Mauer Chevrolet has multiple locations in the Twin Cities, with the Inver Grove location having an indoor batting cage...made Twins Opening Day roster for fourth consecutive season and was club's leadoff hitter and rightfielder July 24 at Chicago-AL, going 2-for-4 with two home runs (first two at-bats), one being a leadoff homer...it marked his ninth career multi-homer game...also his seventh career leadoff homer, tying Shannon Stewart for fifth on club's all-time list...became the second player in club history to start a season with a home run; Jacque Jones was the other on April 1, 2002 vs. Kansas City...became the eighth player in baseball history with at least two home runs on Opening Day while batting first, second in club history (also Jones in 2002)...according to Elias, was the third player in the last 20 years to homer on the first pitch of the season (Cubs' Ian Happ - 2018 & Mets' Kaz Matsui - 2004)...became fifth player in franchise history with a multi-homer game on Opening Day, joining Jacque Jones (2002), Gary Gaetti (1982), Brant Alyea (1970) and Karl Olson (1956)...hit second and third leadoff homers (8th and 9th of career) of season July 31 vs. Cleveland and August 26 at Cleveland, both off Mike Clevinger...drew four walks in four plate appearances August 4 vs. Pittsburgh, one short of the club record of five held by Roy Smalley (May 7, 1978 at BAL)...was first four-walk game for a Twin since Brian Dozier on April 10, 2018 vs. Houston...hit 100th career home run September 20 at Chicago-NL, a two-run homer off Yu Darvish; also eclipsed 300 career RBI...became third European-born player in major league history to reach 100 career homers, alongside Bobby Thomson (264, born in Scotland) and Didi Gregorius (119, born in the Netherlands)...played in 600th career game September 26 vs. Cincinnati...hit .345 (10-for-29) over Minnesota's final seven games of the season, with nine runs scored, four doubles, two home runs, five RBI, three walks and a 1.096 OPS...finished the year ranked second on the team in walks (22) behind Nelson Cruz (24)...also tied for second in stolen bases (3), fourth in runs (27) and fourth in extra-base hits (18)...tied for second in the American League and tied for fourth in baseball with three leadoff home runs...trailed DJ LeMahieu (5, NYY), Ian Happ, (4, CHC) and Ronald Acuña Jr. (4, ATL)...hit .266 (33-for-124) against right-handed pitchers with seven doubles, nine home runs, 19 RBI and a .904 OPS; against lefties, batted .128 (6-for-47) with two doubles, four RBI and a .378 OPS...started 44 games in rightfield and two games in centerfield...had two outfield assists, both as a rightfielder... overall, posted a .987 fielding percentage in 380.1 innings...in second-to-last game of season vs. Cincinnati, went 2-for-3 out of the leadoff spot with three runs and a walk...had the first of three-straight Twins doubles in the third inning, followed by Luis Arraez and Eddie Rosario...started both games of the AL Wild Card Series vs. Houston, going 0-for-5 with three walks.

HOLD ME CLOSER TINY DANCER

Max's parents Marek Rózycki and Kathy Kepler were both professional ballet dancers in Berlin. His mother is from San Antonio, TX, while his father is from Poland and they met when they performed in the same ballet company in Berlin.

2019: Made Twins Opening Day roster for third consecutive season and was Opening Day rightfielder and leadoff hitter March 28 vs. Cleveland, his first ever at-bat from the leadoff spot...set career-high with 10-game hitting streak March 31-April 14...matched that May 16-28...recorded multiple home runs four times on season: April 27 vs. Baltimore, June 6 at Cleveland (3), June 29 at Chicago-AL, July 13 at Cleveland...hit six leadoff home runs on season: April 7 at Philadelphia, April 28 vs. Baltimore, June 6 at Cleveland, July 13 at Cleveland, August 1 at Miami and August 24 vs. Detroit; tied Brian Dozier (2015 & '16) for third most in a single season in club history...named AL Player of the Week May 27 for the second time in career...posted a slash line of .571/.600/1.190 with 10 runs scored, 12 hits, four doubles, three home runs, 10 RBI, three walks and a stolen base in five games played...among

AL leaders, finished the week first in batting average, on-base percentage, slugging percentage, runs scored and extra-base hits (7); tied for first in RBI; and tied for second in doubles and hits...had multiple hits in six straight games, longest Twins streak since Justin Morneau in 2010...hit game-tying home run in the 13th inning June 18 vs. Boston, followed by a walk-off single in the 17th for a Twins 4-3 victory...became first player with a game-tying RBI and walk-off RBI in 13th inning-or-later in same game since Milwaukee's Willie Randolph May 1, 1991...hit three home runs June 6 at Cleveland (all off Trevor Bauer), joining Ted Williams as the only players in baseball history to hit three home runs multiple times in Cleveland (Kepler also did it in 2016)...was the 10th time in club history for a player with three homers in a game (13 now)...hit five home runs in five consecutive at-bats (one walk in between) off Cleveland's Trevor Bauer (3 on June 6 and 2 on July 13, both at Cleveland)...became the first player in baseball history to homer in five straight at-bats off one pitcher in a single-season...over multiple seasons, it matched Carlos Delgado (2003-04 vs. Jorge Sosa) and Frank Howard (1963-64 vs. Bob Hendley)...the second home run on July 13 at Cleveland was his 79th of career, setting a record for most homers by a German-born player, passing Mike Blowers (78)...recorded second walk-off hit of season and sixth of career July 21 vs. Oakland, singling in the ninth inning of a Twins 7-6 victory...became first Twin with multiple walk-off hits in a season since Oswaldo Arcia in 2013...hit 30th home run August 1 at Miami in Twins game 108, the sixth fastest in club history to reach 30 homers, previous five all being Harmon Killebrew...hit 35th home run August 24 vs. Detroit in Twins game 129, the fourth fastest in club history to reach 35 homers, previous three all being Killebrew...along with Nelson Cruz (41 HR), became the second pair of Twins teammates to each hit 35-plus HR in a single season, joining Killebrew (45 HR) and Bob Allison (35 HR) in 1963...finished with 36 home runs and 32 doubles becoming the eighth different Twin (11th instance) with 30 doubles/30 homers, first since Brian Dozier had 35 doubles and 42 homers in 2016...played in only 11 of the Twins 27 games in September, and only one after September 15 (as a pinch-runner), as he was slowed by a rhomboid muscle strain near his left shoulder...set career highs in runs (98), hits (132), doubles (32, tying 2017), home runs (36), RBI (90), batting average (.252), on-base percentage (.336), slugging percentage (.519) and OPS (.855)...played 84 games (72 starts) in rightfield and 60 games (53 starts) in centerfield...did not commit an error in 281 total chances on season...hit 32 home runs from the leadoff spot, second most in club history, trailing Brian Dozier's 34 in 2017...finished tied for fourth in MLB (T-2nd AL) with 32 homers while batting first...among AL leadoff hitters, also ranked fourth in RBI (74), fourth in SLG (.533), tied for sixth in doubles (28), seventh in OPS (.866), ninth in runs (87) and 10th in hits (109)...finish tied for seventh in the AL in homers (36) and was one of 13 AL players and one of 23 in all of baseball with 30-plus doubles, 30-plus homers and 90-plus RBI...played all three games in 2019 ALDS vs. New York-AL, going 0-for-10 with three walks and three strikeouts.

2018: Made Twins Opening Day roster for second consecutive season and was Opening Day rightfielder March 29 at Baltimore...recorded fourth career multi-homer game April 11 vs. Houston...had third career walk-off, second as a home run, April 11 vs. Houston, a two-out shot in the bottom of the ninth giving the Twins the 9-8 win...hit. 245 (36-for-147) vs. left-handed pitching and 216 (83-for-385) vs. right-handed pitching...hit .265 (67-for-253) with 12 home runs in 76 home games and .186 (52-for-279) with eight home runs in 80 away games...hit 20th home run September 30 vs. Chicago-AL, setting a single-season career-high...ranked first on club in walks (71) ...led club in games played in the field with 150 (142 starts), making just one error with seven outfield assists in 335

| MLB FIELDING LEADERS |
|-------------------------|
| DRS AMONG OF SINCE 2018 |
| 1. Mookie Betts67 |
| 2. Aaron Judge53 |
| 3. Max Kepler35 |
| 4. Manuel Margot32 |
| 5. Jackie Bradley Jr26 |

total chances...ranked third in the AL in games played in the outfield, playing 117 games in rightfield (98 starts) and 55 games in centerfield (44 starts)...given Jim Kaat Award for Twins Defensive Player of the Year, an award voted on by the Twin Cities Chapter of the BBWAA...signed five-year contract extension February 14 (along with Jorge Polanco), with a one-year club option.

2017: Made first career Opening Day roster and was Opening Day rightfielder, batting eighth April 3 vs. Kansas City...tied career-high nine-game hitting streak May 29-June 7...recorded third career multi-homer game August 8 vs. Milwaukee...hit second career grand slam August 26 at Toronto...had second career walk-off August 31 vs. Chicago-AL after getting hit by pitch with the bases loaded; first walk-off HBP for Twins since May 1, 1996 vs. Kansas City when Paul Molitor did it...set career highs in games (147), runs (67), hits (124), doubles (32), home runs (19), RBI (69) and walks (47)...hit .272 (105-for-186) with 17 home runs against left-handed pitching and .152 (19-for-125) with two homers against left-handed pitching...ranked third on club in doubles (32)...played 138 games (120 starts) in rightfield, ranking fifth in the AL.

2016: Optioned from Twins spring training to Triple-A Rochester March 25...played two games for the Red Wings before being recalled from Rochester April 9 (Danny Santana, Injured List)...played just seven games for the Twins before being optioned back to Rochester April 25 (Santana reinstated)... hit .288 (30-for-104) with four doubles and six triples for the Red Wings before being recalled again June 1 (Miguel Sanó - Injured List)...hit first career home run June 12 vs. Boston off Matt Barnes, a three-run walk-off...became the fourth Twin to ever hit first career homer as walk-off, joining Jim Nettles (July 11, 1971 vs. KC), Dan Masteller (July 28, 1995 vs. NYY) and Terry Tiffee (April 4, 2004 vs. KC)...recorded first career three-hit game, including a double and home run. June 19 vs. New York-AL...hit nine doubles in June, tied for second most in the AL...recorded first career two-homer game July 2 vs. Texas, and set Twins rookie record with seven RBI in one game...hit eight home runs with 23 RBI in 25 July games; tied for first in the AL for the month in home runs and second in RBI...went 4-for-6 with three home runs and six RBI August 1 at Cleveland, becoming fifth player in club history with a three-homer game, joining Bob Allison (May 17, 1963 at Cleveland), Harmon Killebrew (September 21, 1963 at Boston), Tony Oliva (July 3, 1973 at Kansas City) and Justin Morneau (July 6, 2007 at Chicago-AL)...became first rookie in Twins history with two games of six-plus RBI in one season...was second rookie in baseball in 2016 with three-homer game, joining Corey Seager (June 3 vs. ATL)...his 13 total bases in a single game were tied with C.J. Cron and Mookie Betts for third most in baseball in 2016, trailing Kris Bryant (16) and Yasmani Grandal (14); also most total bases for a rookie since Andrew McCutchen had 13 in 2009...tied Tim Teufel (September 16, 1983 vs. TOR) for most total bases in one game for a rookie in Twins history...according to Elias, became the first European-born player in baseball history to homer three times in a game...named co-AL Player of the Week with teammate Joe Mauer August 8...hit .370 (10-for-27) with nine runs scored, four home runs, 11 RBI, six walks and two stolen bases in seven games; ranked first in the AL in runs scored and RBI, tied for first in walks, tied for second in home runs and stolen bases, tied for fourth in total bases (22), fifth in slugging percentage (.815) and eighth in on-base percentage (.471)...became the fourth Twins rookie to ever win AL POW award, joining Danny Santana (2014), Carlos Gómez (2008) and Marty Cordova (1995)...hit five home runs and recorded 21 RBI in 28 August games; the RBI were tied for first among rookies during the month, while homers were tied for second... finished with 17 home runs, ninth most among rookies in club history, and 63 RBI, 10th most among rookies in club history...ranked third on club in home runs (17) and RBI (63), fourth in runs (52), and fifth in walks (42)...led all AL rookies in walks, second in RBI, third in home runs, fourth in games (113) and fifth in hits (93)...given 2016 Bill Boni Award for Twins Rookie of the Year, as voted on by the Twin Cities Chapter of the BBWAA.

2015: Participated in second career Twins spring training and was optioned to Double-A Chattanooga roster March 15...named Twins minor league Player of the Week and Southern League Player of the Week May 25, hithting .500 (12-for-24) with three doubles, two home runs, nine RBI, four walks and a .571 on-base percentage in seven games...named Southern League Player of the Week again June 22, hitting .636 (14-for-22) with four triples, four RBI, four walks, six runs scored and a .704 on-base percentage in six games...named Twins minor league Player of the Month for June, hitting .364 (32-for-88) with six doubles, five triples, one home run, 17 RBI and 18 walks in 25 games...placed on 7-day Injured List from July 9-16 with left shoulder inflammation...selected to World Team for SiriusXM Futures Game but did not play due to shoulder injury...named

Southern League Mid- and Postseason All-Star...named Twins minor league Player of the Month for July, hitting .306 (22-for-72) with five doubles, two triples, three home runs, 15 RBI and 13 walks in 20 games...named Southern League Most Valuable Player, hitting .322 (131-for-407) with 32 doubles, 13 triples, nine home runs, 71 RBI, 76 runs scored and 67 walks in 112 games for the Lookouts...hit three home runs (one grand slam) in the five-game Southern League Championship against Biloxi, helping guide the Lookouts to Southern League Championship...named to Baseball America's Minor League Baseball All-Star team...recalled from Chattanooga September 22...made major league debut September 27 at Detroit, striking out in pinch-hit appearance...recorded first major league hit October 4 vs. Kansas City, singling off Johnny Cueto...recipient of Sherry Robertson Award for Twins minor league Player of the Year...named an outfielder on MiLB.com Twins organization All-Star team...ranked sixth-best prospect in Southern League by Baseball America...ranked third-best prospect and best strike-zone discipline in Twins system by Baseball America, entering 2016.

2014: Participated in first career Twins spring training and was optioned to High-A Fort Myers March 9 and spent entire season there...placed on 7-day Injured List June 4 with a left forearm strain; reinstated June 19...placed on 7-day Injured List July 21 with a right thumb contusion; reinstated July 29...played for Salt River in the Arizona Fall League, hitting .307 (23-for-75) with four doubles, three triples, seven RBI and 13 runs scored in 18 games...named 12th-best prospect in Twins system by Baseball America entering 2015.

2013: Spent the season with Low-A Cedar Rapids...played in the Arizona Fall League with Glendale Desert Dogs, hitting .234 (15-for-64) with five doubles, four RBI, eight runs scored and seven walks in 18 games...added to Twins 40-man roster November 20.

2012: Spent second season with Rookie-Elizabethton...named Twins minor league Player of the Month for July, hitting .333 (32-for-96) with seven doubles, seven home runs, 28 RBI and 19 runs scored, earned Appalachian League TOPPS/Minor League Baseball Player of the Year award... named Appalachian League Postseason All-Star...named Baseball America Rookie All-Star...ranked seventh-best prospect in Appalachian League by Baseball America...ranked eighth-best prospect in Twins organization by Baseball America entering the 2013 season.

2011: Spent entire season with Rookie-Elizabethton...hit first professional home run July 14 vs. Pulaski...ranked as 20th-best prospect in Twins organization by Baseball America entering 2012.

2010: Spent first professional season with the GCL Twins...finished fifth on team in hits (40)...ninth-best prospect in Gulf Coast League and 11th best in the Twins organization by Baseball America entering 2011.

2009: Ranked as the 10th-best prospect in the Twins organization by Baseball America entering 2010.

PROFESSIONAL: Signed by Twins as undrafted free agent July 11, 2009; signed by Mike Radcliff.

| | KEPLER'S PLAYING RECORD | | | | | | | | | | | | | | | | | | |
|-------|-------------------------|------|-----|------|-----|-----|-----|----|-----|-----|----|----|-----|-----|-----|----|----|------|------|
| YEAR | CLUB | AVG | G | AB | R | Н | 2B | 3B | HR | RBI | SH | SF | HBP | BB | SO | SB | CS | OBP | OPS |
| 2010 | GCL Twins | .286 | 37 | 140 | 15 | 40 | 6 | 1 | 0 | 11 | 0 | 0 | 0 | 13 | 27 | 6 | 1 | .346 | .689 |
| 2011 | Elizabethton | .262 | 50 | 191 | 29 | 50 | 11 | 3 | 1 | 24 | 2 | 2 | 3 | 23 | 54 | 1 | 1 | .347 | .713 |
| 2012 | Elizabethton | .297 | 59 | 232 | 40 | 69 | 16 | 5 | 10 | 49 | 0 | 2 | 8 | 27 | 33 | 7 | 0 | .387 | .926 |
| 2013 | Cedar Rapids | .237 | 61 | 236 | 35 | 56 | 11 | 3 | 9 | 40 | 0 | 1 | 2 | 24 | 43 | 2 | 0 | .312 | .736 |
| 2014 | Fort Myers | .264 | 102 | 364 | 53 | 96 | 20 | 6 | 5 | 59 | 2 | 2 | 5 | 34 | 62 | 6 | 2 | .333 | .726 |
| 2015 | Fort Myers | .250 | 6 | 24 | 4 | 6 | 2 | 0 | 0 | 0 | 0 | 0 | 0 | 2 | 5 | 1 | 0 | .308 | .641 |
| | Chattanooga | .322 | 112 | 407 | 76 | 131 | 32 | 13 | 9 | 71 | 1 | 5 | 2 | 67 | 63 | 18 | 4 | .416 | .947 |
| | MINNESOTA | .143 | 3 | 7 | 0 | 1 | 0 | 0 | 0 | 0 | 0 | 0 | 0 | 0 | 3 | 0 | 0 | .143 | .286 |
| 2016 | Rochester | .282 | 30 | 110 | 16 | 31 | 4 | 6 | 1 | 19 | 0 | 2 | 0 | 16 | 14 | 1 | 1 | .367 | .822 |
| | MINNESOTA | .235 | 113 | 396 | 52 | 93 | 20 | 2 | 17 | 63 | 1 | 5 | 3 | 42 | 93 | 6 | 2 | .309 | .733 |
| 2017 | MINNESOTA | .243 | 147 | 511 | 67 | 124 | 32 | 2 | 19 | 69 | 1 | 3 | 6 | 47 | 114 | 6 | 1 | .312 | .737 |
| 2018 | MINNESOTA | .224 | 156 | 532 | 80 | 119 | 30 | 4 | 20 | 58 | 0 | 3 | 5 | 71 | 96 | 4 | 5 | .319 | .727 |
| 2019 | MINNESOTA | .252 | 134 | 524 | 98 | 132 | 32 | 0 | 36 | 90 | 0 | 4 | 8 | 60 | 99 | 1 | 5 | .336 | .855 |
| 2020 | MINNESOTA | .228 | 48 | 171 | 27 | 39 | 9 | 0 | 9 | 23 | 0 | 1 | 2 | 22 | 36 | 3 | 0 | .321 | .760 |
| 2021 | St. Paul | .091 | 3 | 11 | 0 | 1 | 0 | 0 | 0 | 0 | 0 | 0 | 0 | 0 | 1 | 0 | 0 | .091 | .182 |
| | MINNESOTA | .211 | 121 | 426 | 61 | 90 | 21 | 4 | 19 | 54 | 0 | 4 | 6 | 54 | 96 | 10 | 0 | .306 | .719 |
| 2022 | MINNESOTA | .227 | 115 | 388 | 54 | 88 | 18 | 1 | 9 | 43 | 0 | 4 | 5 | 49 | 66 | 3 | 2 | .318 | .666 |
| Minor | League Totals | .280 | 460 | 1715 | 268 | 480 | 102 | 37 | 35 | 273 | 5 | 14 | 20 | 206 | 302 | 42 | 9 | .361 | .805 |
| Major | League Totals | .232 | 837 | 2955 | 439 | 686 | 162 | 13 | 129 | 400 | 2 | 24 | 35 | 345 | 603 | 33 | 15 | .317 | .744 |

| | KEPLER'S WILD CARD RECORD | | | | | | | | | | | | | | | | | | |
|--------|---------------------------|------|---|----|---|---|----|----|----|-----|----|----|-----|----|----|----|----|------|-------|
| YEAR | OPPONENT | AVG | G | AB | R | Н | 2B | 3B | HR | RBI | SH | SF | HBP | BB | SO | SB | CS | OBP | OPS |
| 2017 | New York-AL | .333 | 1 | 3 | 0 | 1 | 1 | 0 | 0 | 0 | 0 | 0 | 0 | 1 | 0 | 0 | 0 | .500 | 1.167 |
| 2020 | Houston | .000 | 2 | 5 | 1 | 0 | 0 | 0 | 0 | 0 | 0 | 0 | 0 | 3 | 1 | 0 | 0 | .375 | .375 |
| Wild C | ard Totals | .125 | 3 | 8 | 1 | 1 | 1 | 0 | 0 | 0 | 0 | 0 | 0 | 4 | 1 | 0 | 0 | .417 | .667 |

| | | | K | EPL | ER' | S D | IVIS | ION | SE | RIE | S RI | ECO | RD | | | | | | |
|------|-------------|------|---|-----|-----|-----|------|-----|----|-----|------|-----|-----|----|----|----|----|------|------|
| YEAR | OPPONENT | AVG | G | AB | R | Н | 2B | 3B | HR | RBI | SH | SF | HBP | BB | SO | SB | CS | OBP | OPS |
| 2019 | New York-AL | .000 | 3 | 10 | 0 | 0 | 0 | 0 | 0 | 0 | 0 | 0 | 0 | 3 | 3 | 0 | 0 | .231 | .231 |

| | | KEPLER | 'S CAREE | R FIELDI | NG REC | ORD | | |
|------------|-------|--------|----------|----------|--------|------|----|----|
| POSITION | PCT | G | P0 | Α | E | TC | DP | PB |
| Outfield | .992 | 807 | 1635 | 39 | 13 | 1687 | 13 | |
| First Base | 1.000 | 3 | 5 | 0 | 0 | 5 | 0 | _ |
| Totals | .989 | 810 | 1640 | 39 | 13 | 1692 | 13 | _ |

| KEPLER'S | PROFESSIONAL INJURED L | IST HISTORY |
|---------------------------------|----------------------------|----------------------|
| DATES | INJURY | LEVEL |
| September 17-end of 2022 season | Sprained Right Wrist | Minnesota |
| July 30-August 6, 2022 | Right Fifth Toe Fracture | Minnesota |
| May 30-June 18, 2021 | Left Hamstring Strain | Minnesota |
| April 20-29, 2021 | COVID IL | Minnesota |
| September 4-13, 2020 | Left Adductor Strain | Minnesota |
| May 23-30, 2016 | Left Groin Strain | Triple-A Rochester |
| July 9-16, 2015 | Left Shoulder Inflammation | Double-A Chattanooga |
| July 21-29, 2014 | Right Thumb Contusion | High-A Fort Myers |
| June 4-19, 2014 | Left Forearm Strain | High-A Fort Myers |





OF/1B

H/W: 6-2/214 B/T: L/L
OPENING DAY AGE: 25
BORN: 11/9/1997 in Pittsburgh, PA
RESIDES: Fort Myers. FL

M.L. SERVICE: 1 year, 141 days
OPTIONS USED: 2 of 3

CONTRACT STATUS: Signed thru 2023

PERSONAL: Alexander David Kirilloff (KEE-rill-off)...Twitter: @AKirilloff19...Instagram: @akirilloff19... wife, Jordan, married in 2016 offseason...the couple has two daughters, Penelope (born February 2020) and Priscilla (born November 2021)...2016 graduate of Plum High School in Pittsburgh, PA...rated as the 15th-best prospect in the 2016 draft by Baseball America...hit 544 with a .645 on-base percentage, 1.000 slugging percentage, three home runs, 23 RBI, 17 extra-base hits, 17 walks and just one strikeout as a high school senior...named a 2016 Rawlings Perfect Game First-Team All-American and Atlantic All-Region First-Team selection...primarily played first base, and also pitched, throughout high school...won the 2015 Perfect Game All-American Classic Home Run Challenge, hitting 34 home runs at Fowler Park at the University of San Diego and PETCO Park...participated in 2019 Twins Winter Caravan, traveling to Cedar Rapids, IA...made debut wearing uniform number 76 but changed to 19 over the 2020-21 offseason really likes cars and started an Instagram account called @automobileathlete in January 2022, in which he features luxury cars and other athlete's vehicles; his first feature, posted February 3, 2022, was on Twins prospect Blayne Enlow's Maserati...favorite TV show is Burn Notice...spent the 2022-23 offseason vacationing in the mountains in Georgia for Christmas as well as visiting Colorado...is a big Pittsburgh Steelers fan...participated in 2023 TwinsFest at Target Field in January.

CAREER HIGHLIGHTS: Made major league debut in Game 2 of AL Wild Card September 30, 2020 vs. Houston, batting sixth and starting in rightfield...went 1-for-4, singling in second at-bat off José Urquidy...became first player in baseball history to record a Postseason hit before a regular season hit...became third player in baseball history to make major league debut in Postseason game, joining Kansas City's Adalberto Mondesi (2015 World Series) and Oakland's Mark Kiger (2006 ALCS) — first player to ever start...in 2020, ranked

CAREER HIGHS

Hits: 3, 4x, last 7/5/22 at CWS

RBI: 4, 2x, last 5/2/21 vs. KC

HR: 2, 2x, last 7/5/22 at CWS

GS: -
SB: 1, 6/21/21 vs. CIN

Hit-Streak: 9, 2x, last 7/10-24/22

WALK-OFF HITS/PA

None

MULTI-HR GAMES

4/30/21 vs. KC

7/5/22 at CWS

No. 1 prospect and best hitter for average in Twins system by Baseball America (27th overall prospect in baseball)...also in 2020, ranked Twins second-best prospect by MLB.com (27th in baseball)...in 2019, ranked ninth-best prospect in baseball by MLB.com, 15th best by Baseball America and 39th best by Baseball Prospectus...ranked second-best prospect and best hitter for average in Twins minor league system by Baseball America entering 2020...named 2018 Midwest League Midseason All-Star...named to 2018 SiriusXM Futures Game and started for Team USA at Nationals Park...given 2018 Sherry Robertson Award as Twins minor league Player of the Year...ranked second-best prospect in Twins system by Baseball America entering 2019...ranked third-best prospect in the Twins system by Baseball America entering 2018...named 2016 Appalachian League Player of the Year and Postseason All-Star...named third-best prospect in Twins organization by Baseball America following 2016.

POSTSEASON CAREER: 2020: Made major league debut in Game 2 of AL Wild Card Series on September 30 vs. Houston, batting sixth and starting in rightfield...went 1-for-4, singling in second at-bat off José Urquidy...became first player in baseball history to record a Postseason hit before a regular season hit...was third player in baseball history to make major league debut in Postseason game, first player to ever start (five total players have debuted in the Postseason — OAK's Mark Kiger in 2006, KC's Adalberto Mondesi in 2015, Kirilloff, TB's Shane McClanahan in 2020 and SD's Ryan Weathers in 2020).

2022:

- * Made Twins Opening Day roster, the first of career and was the Opening Day leftfielder April 8 vs. Seattle, batting sixth, going 0-for-4.
- Played in five games for the Twins and went 1-for-17 before being placed on the 10-day Injured List April 13 with right wrist inflammation.
- Played seven games with Triple-A St. Paul on rehab assignment...was returned from rehab assignment and reinstated from IL May 6.
- Played in five more games with the Twins from May 8-12 and was optioned to Triple-A St. Paul May 14.
- Named Twins minor league Player of the Week twice on the season while with the Saints: May 22 (.458, 1 double, 1 home run, 4 RBI, 1.144 OPS) and June 19 (.474, 1 double, 4 home runs, 9 RBI, 1.723 OPS).
- Named International League Player of the Week with the Saints June 6, hitting .471 (8-for-17), with three doubles, four home runs, eight RBI, eight runs scored, four walks, a .571 on base percentage, 1.353 slugging percentage, and a 1.924 OPS.
- Played in 28 games for the Saints from May 15-June 16, hitting .385 (42-for-109) with seven doubles, 10 home runs, 31 RBI, a .477 on-base percentage, a .725 slugging percentage and a 1.201 OPS.
- * Recalled by Minnesota June 17.
- Recorded second career multi-homer game July 5 at Chicago-AL.
- Tied career-high with nine-game hitting streak from July 10-24, hitting .344 (11-for-32) with a .792 OPS during the streak.

- Placed on 10-day Injured List August 2 with right wrist inflammation...transferred to 60-day IL August 23...underwent season-ending surgery on right wrist August 9.
- # Hit .267 (32-for-120) with a .680 OPS against right-handed pitching with Minnesota, compared to .167 (4-for-24) with a .500 OPS vs. left-handed pitching.
- * Played 21 games (19 starts) in leftfield, 18 games (14 starts) at first base and eight games (3 starts) in rightfield.
- Combined to hit .302 (83-for-275) with 14 doubles, 13 home runs, 53 RBI, 47 runs scored, 27 walks, a .378 on-base percentage, a .495 slugging percentage and an .873 OPS in 80 games between St. Paul and Minnesota.

2021: Was in Twins spring training for the second-consecutive season and second time in career...optioned to the alternate training site March 23...made season debut and non-Postseason major league debut for Twins as 27th man in a doubleheader April 14 vs. Boston and went 0-for-3... did not appear at the minor league level to start the season with their season beginning in May and was eventually recalled by Minnesota from alternate training site April 23...recorded first career major league regular season hit April 26 at Cleveland, doubling off Zach Plesac...recorded first career RBI April 27 at Cleveland...hit first career home run April 30 vs. Kansas City, a three-run shot off Tyler Zuber...homered again in next at-bat, a solo shot off Ervin Santana...became the first Twins hitter since Pat Meares on June 19, 1994 at Baltimore to hit both of his first two career home runs in the same game...also became the first Twins rookie hitter with a multi-homer game since Johnny Field September 26, 2018 vs. Detroit...hit safely in season-long nine-straight games from April 26-May 22, including homers in three-straight games from April 30-May 2... also during that span, had a six-game RBI streak from April 30-May 22 (13 RBI total)...placed on 10-day Injured List May 5 with a sprained right wrist...played in two games on rehab assignment with Triple-A St. Paul, going 3-for-6, May 19-20 and reinstated May 21...recorded first career three-hit game May 30 vs. Kansas City (all singles)...intentionally walked twice June 21 vs. Cincinnati, marking first time for a Twins rookie since Lew Ford in 2004...placed on 10-day Injured List July 21 with a ligament tear in right wrist...underwent surgery n July 23...transferred to 60-day II. August 10...hit .279 (19-for-68) with a .401 slugging percentage against left-handed pitching and .238 (35-for-147) with a .401 slugging percentage against right-handed pitching...hit .323 (31-for-96) with runners on base, .310 (18-for-58) with runners in scoring position and .346 (9-for-26) with RISP

2020: Was an invite to Twins spring training...spent entire regular season at alternate training site in St. Paul, MN...had contract purchased for American League Wild Card Series vs. Houston...made major league debut in Game 2 of AL Wild Card on September 30 vs. Houston, batting sixth and starting in rightfield...went 1-for-4, singling in second at-bat off Jose Urquidy...became first player in baseball history to record a Postseason hit before a regular season hit...became third player in baseball history to make major league debut in Postseason game, joining Kansas City's Adalberto Mondesi (2015 World Series) and Oakland's Mark Kiger (2006 American League Championship Series) — first player to ever start... became second player in club history to wear uniform number 76 (Felix Jorge - 2017)...ranked number one prospect and best hitter for average in Twins system by Baseball America (27th overall prospect in baseball)...also ranked Twins second-best prospect by MLB.com (27th in baseball).

2019: Began season as ninth-best prospect in baseball by MLB.com, 15th best by Baseball America and 39th best by Baseball Prospectus...spent entire fourth professional season with Double-A Pensacola...spent two stints on the Injured List, both times suffering from a right wrist sprain: April 4-May 2 and again June 3-20...named Twins minor league Player of the Week August 25, hitting. 444 (12-for-37) with one double, one home run, five RBI and a 1.075 OPS...hit .302 (76-for-252) with 15 doubles and seven home runs v. right-handed pitching and .244 (30-for-123) with three doubles and two home runs vs. lefties...played 41 games in rightfield, 35 games at first base, eight games in leftfield and 10 as designated hitter...hit .381 (8-for-21) with one double, four home runs, eight RBI and a 1.435 OPS in five Postseason games for the Blue Wahoos...hit ninth-inning grand slam in Game 1 of semifinals at Biloxi but Wahoos lost on walk-off in 10th inning...named second-best prospect and best hitter for average in Twins minor league system by Baseball America following season.

2018: Began season with Low-A Cedar Rapids...named Twins minor league Player of the Week May 5, hitting .333 (8-for-24) with four doubles, one home run, six RBI and six runs scored in six games for the Kernels...named Midwest League Player of the Week May 28-June 3, hitting .433 (13-for-30)

HARD HITTING INFO

Alex's dad, David, is big on hitting/mechanics and has a facility north of Dallas. David has been teaching and hosting camps since before Alex was born, and he also has a website: www.languageofhitting.com with two doubles, two home runs, eight RBI and eight runs scored...named Midwest League Player of the Month for May, hitting .360 (41-for-114) with 11 doubles, three triples, five home runs, 25 RBI and 21 runs scored...named Midwest League Midseason All-Star, after hitting .333 (84-for-252) with 20 doubles, 13 home runs, 56 RBI and 84 runs scored...promoted to High-A Fort Myers on June 21...named Florida State League Player of the Week for the Week of July 16-22, hitting .577 (15-for-26) with six doubles, one triple, one home run, six RBI and nine runs scored...named Twins minor league Player of the Week for same period...named Florida State League Player of the Month in July, hitting .396 (40-for-101) with 12 doubles, two home runs, 20 runs scored and 20 RBI...named to 2018 SiriusXM Futures Game and started for Team USA. going 2-for-2 with two singles and a run

scored...went 7-for-9 with a home run, one RBI and two runs scored in the FSL Playoff Semifinals...combined to hit .348 (178-for-512) with 44 doubles, seven triples, 20 home runs, 101 RBI, 75 runs scored and a .970 OPS in 130 games between Cedar Rapids and Fort Myers on the season...became first twins minor leaguer with 100-plus RBI since Adam Brett Walker had 106 for Double-A Chattanooga in 2015...ranked 10th-best prospect in baseball by MLB.com...led all of minor league baseball in doubles and ranked second in hits and batting average, and seventh in RBI and OPS...given the Sherry Robertson Award as Twins minor league Player of the Year...ranked second-best prospect in Twins system by Baseball America entering 2019.

2017: Missed entire season due to Tommy John surgery on left elbow...ranked the third-best prospect in the Twins system by Baseball America entering 2018...rated 98th-best prospect in baseball by MLB.com entering season and sixth best in the Twins organization by same website.

2016: Began professional career with Rookie-Elizabethton...earned Appalachian League Player of the Week honors July 24...named Appalachian League Player of the Year and Postseason All-Star...named third-best prospect in Twins organization by Baseball America following the season.


PROFESSIONAL: Entered the 2020 season as the 32nd-best prospect in baseball according to MLB.com...selected by Minnesota in first round (15th overall) of 2016 First-Year Player Draft; signed by scout Jay Weitzel.

| | | | | K | IRIL | .LOF | F'S | PL/ | YII | NG R | RECO | DRD | ı | | | | | | |
|-------|---------------|------|-----|------|---------|--------|----------|--------|--------|--------|----------|---------|--------|-----|-----|----|-----|------|-------|
| YEAR | CLUB | AVG | G | AB | R | Н | 2B | 3B | HR | RBI | SH | SF | HBP | BB | SO | SB | CS | OBP | OPS |
| 2016 | Elizabethton | .306 | 55 | 216 | 33 | 66 | 9 | 1 | 7 | 33 | 0 | 3 | 2 | 11 | 32 | 0 | 1 | .341 | .795 |
| 2017 | | | | | | D | ID NOT | PLAY - | INJUR | ED | | | | | | | | | |
| 2018 | Cedar Rapids | .333 | 65 | 252 | 36 | 84 | 20 | 5 | 13 | 56 | 0 | 3 | 2 | 24 | 47 | 1 | 1 | .391 | .998 |
| | Fort Myers | .362 | 65 | 260 | 39 | 94 | 24 | 2 | 7 | 45 | 0 | 4 | 2 | 14 | 39 | 3 | 2 | .393 | .943 |
| 2019 | Pensacola | .283 | 94 | 375 | 47 | 106 | 18 | 2 | 9 | 43 | 0 | 1 | 6 | 29 | 76 | 7 | 6 | .343 | .756 |
| 2020 | | | | S | SPENT S | SEASON | I AT ALT | ERNAT | E TRAI | NING S | ITE IN S | ST. PAL | JL, MN | | | | | | |
| 2021 | St. Paul | .500 | 2 | 6 | 2 | 3 | 0 | 0 | 2 | 3 | 0 | 0 | 0 | 0 | 2 | 0 | 0 | .500 | 2.000 |
| | MINNESOTA | .251 | 59 | 215 | 23 | 54 | 11 | - 1 | 8 | 34 | 0 | - 1 | - 1 | 14 | 52 | 1 | - 1 | .299 | .722 |
| 2022 | St. Paul | .359 | 35 | 131 | 33 | 47 | 7 | 0 | 10 | 32 | 0 | 0 | 4 | 22 | 26 | 1 | 0 | .465 | 1.106 |
| | MINNESOTA | .250 | 45 | 144 | 14 | 36 | 7 | 0 | 3 | 21 | 0 | 2 | 4 | 5 | 36 | 0 | 0 | .290 | .651 |
| Minor | League Totals | .323 | 316 | 1240 | 190 | 400 | 78 | 10 | 48 | 212 | 0 | 11 | 16 | 100 | 222 | 12 | 10 | .378 | .895 |
| Major | League Totals | .251 | 104 | 359 | 37 | 90 | 18 | 1 | 11 | 55 | 0 | 3 | 5 | 19 | 88 | 1 | 1 | .295 | .694 |

| | | | | KIR | ILL(| OFF | 'S V | VILD | KIRILLOFF'S WILD CARD RECORD | | | | | | | | | | | | | | |
|------|----------|------|---|-----|------|-----|------|------|------------------------------|-----|----|----|-----|----|----|----|----|------|------|--|--|--|--|
| YEAR | OPPONENT | AVG | G | AB | R | Н | 2B | 3B | HR | RBI | SH | SF | HBP | BB | SO | SB | CS | OBP | OPS | | | | |
| 2020 | Houston | .250 | 1 | 4 | 0 | 1 | 0 | 0 | 0 | 0 | 0 | 0 | 0 | 0 | 0 | 0 | 0 | .250 | .500 | | | | |

| | K | IRILLOFI | F'S CARE | ER FIELD | DING REC | CORD | | |
|------------|-------|----------|----------|----------|----------|------|----|----|
| POSITION | PCT | G | P0 | Α | E | TC | DP | PB |
| Outfield | .980 | 65 | 94 | 3 | 2 | 99 | 1 | _ |
| First Base | 1.000 | 47 | 284 | 20 | 0 | 304 | 21 | — |
| Totals | .995 | 112 | 372 | 23 | 2 | 403 | 22 | _ |

| KIRILLOFF'S | PROFESSIONAL INJURED LI | ST HISTORY |
|-----------------------------|-----------------------------------|---------------------|
| DATES | INJURY | LEVEL |
| August 2-end of 2022 season | Right Wrist Inflammation/Surgery | Minnesota |
| April 13-May 6, 2022 | Right Wrist Inflammation | Minnesota |
| July 21-end of 2021 season | Right Wrist Ligament Tear/Surgery | Minnesota |
| May 5-21, 2021 | Right Wrist Sprain | Minnesota |
| June 3-20, 2019 | Right Wrist Sprain | Double-A Pensacola |
| April 4-May 2, 2019 | Right Wrist Sprain | Double-A Pensacola |
| June 22-end of 2017 season | Left Elbow - Tommy John Surgery | Rookie-Elizabethton |
| September 4-13, 2016 | Left Elbow Inflammation | Rookie-Elizabethton |





OF

H/W: 6-2/213 B/T: R/L OPENING DAY AGE: 34 BORN: 11/21/1988 in Royal Oak, MI RESIDES: Jupiter, FL ACQUIRED: Signed as minor league free agent, 1/4/23 M.L. SERVICE: 1 year, 110 days OPTIONS USED: 3 of 3 CONTRACT STATUS: Signed thru 2023

PERSONAL: Ryan Michael LaMarre (pronounced lah-MAR)...Twitter: @RyanLaMarre4...wife, Whitney (Taney) is from Edina, MN and played college tennis at University of Minnesota...has spent a lot of time in Minnesota, where Whitney's family still resides...LaMarre graduated from Lumen Christi (MI) High School in 2007, where he played baseball, hockey and football, winning back-to-back state championships in football... attended the University of Michigan...was named the 2009 Bill Freehan Award winner, given to club's top hitter..earned All-Big 10 Second Team honors in 2009 and named to the All-Big Ten First Team in 2010.

CAREER HIGHLIGHTS: 2023 will mark second stint with Minnesota after playing 43 games for the Twins in 2018 and 14 games in 2019...member of the 2019 Twins "Bomba Squad" that set the major league record with 307 home runs, LaMarre hitting two of those...other than Minnesota, has played in eight other organizations (Cincinnati - 2010-15, Boston - 2016, Los Angeles-AL - 2017, Oakland - 2017, Chicago-AL - 2018, Atlanta - 2019, Tampa Bay - 2020, and New York-AL - 2021-22)...made major league debut on August 22, 2015 with Cincinnati...recorded first major league hit August 23, 2015, singling off Chase Anderson...2012 Southern League Midseason All-Star...2011 Cincinnati MiLB.com organizational All-Star.

POSTSEASON CAREER: Has never appeared in major league game.

2022-

- Was in Yankees spring training as non-roster invite and began season with Triple-A Scranton/ Wilkes-Barre.
- Placed on 7-day Injured List with a right calf strain May 7; reinstated May 17.
- * Placed on 7-day Injured List again on June 21 with a right oblique strain; reinstated August 13.
- * Season-long 10-game hitting streak from August 24-September 9.
- # Hit .391 (9-for-23) with a 1.003 OPS in seven August games.
- Played 30 games (29 starts) in rightfield, 18 games (14 starts) in leftfield and three games (all starts) in centerfield for S/W-B.
- # Hit .306 (34-for-111) with a .986 OPS against right-handed pitching, compared to .273 (12-for-44) with a .794 OPS vs. left-handers.
- * Declared free agency November 10 and signed a minor league contract with Minnesota January 4, 2023.

2021: Spent most of the season with Triple-A Scranton/Wilkes-Barre...hit .310 (31-for-100) on the road and .289 (39-for-135) against right-handed pitching with Scranton/Wilkes-Barre...had his contract selected from Scranton/Wilkes-Barre May 16 and made his season debut with the Yankees that day at Baltimore (0-for-3)...was placed on the 10-day injured list with a right hamstring strain May 20 and missed 23 games...played three rehab games with S/W-B...was returned from rehab, reinstated from the 10-day injured list and outrighted to Scranton/Wilkes-Barre on June 16... was selected to the major league roster July 18...hit a two-run HR in the eighth inning July 18 vs. Boston (2-for-3, 2R, 1HR, 2RBI, 1BB)...marked his first homer since September 27, 2019 at Kansas City with Minnesota...his single in the fifth marked his first hit since September 27, 2019 at Kansas City as well...recorded a pinch-hit walk-off single in the 10th inning on July 21 vs. Philadelphia...was second career walk-off hit... designated for assignment July 30 and outrighted to S/W-B on August 2, where he spent the remainder of season...elected free agency October 7.

2020: Was signed by Tampa Bay to a minor league contract December 20, 2019...was released July 18...signed a minor league contract with Chicago-NL July 24 and was assigned to the Cubs' Alternate Site before being released on Sept. 10.

2019: Began the season in the Atlanta Braves organization with Triple-A Gwinnett where he slashed .311/.380/.477 (.857 OPS) with nine home runs, 53 RBI, 24 doubles and 19 stolen bases in 112 games...traded to the Twins September 8 for cash considerations, returning to the Twins for the first time since June of 2018...hit third career home run and first as Twin September 17 vs. Chicago-AL...added a two-run shot September 27 at Kansas City.

2018: Hit .475 (19-for-40) with four doubles, one triple, two home runs and 10 RBI in 24 spring training games for Minnesota...made his first career Opening Day roster and appeared in a career-high 76 games between the Twins and White Sox, combining to bat .279 (46-for-165) with two homers and 18 RBI...designated for assignment July 2, before Chicago-AL claimed him off waivers July 9...drove in all four White Sox runs with a run-scoring double, a two-run double and a solo homer in a 4-1 win August 29 at New York-AL, becoming just the second Chicago rookie ever to record at least four RBI and drive in all of the team's runs in a win, joining fommy Agee in 1966...the last White Sox player to accomplish the feat was Álex Ríos September 5, 2012 vs. Minnesota (6 RBI)...hit a solo home run off Blaine Hardy August 14 at Detroit for his first career homer.

2017: Spent the season between the Los Angeles Angels and Oakland Athletics organizations, making stops with both Triple-A affiliates (Salt Lake and Nashville) but only made it up to the majors with Oakland...in three games with the A's, he went 0-for-7 with a walk...signed November 28, 2016 by the Angels, and was optioned to Triple-A March 25...the Angels DFA'd him April 18, trading him to the Athletics for cash considerations four days later...after the season, signed with the Minnesota Twins on Nov. 30.

2016: Was with the Boston Red Sox organization for the entirety of the 2016 campaign...began the season with Triple-A Pawtucket...appeared in six games with the Red Sox, going 0-for-5 with a run scored and a walk...signed with the Los Angeles Angels on Nov. 28, after electing free agency.

Hits: 3, 4x, last 9/21/18 vs. CHC

RBI: 4, 8/29/18 at NYY

HR: 1, 6x, last 7/27/21 at TB

GS: -
SB: 1, 4x, last 7/18/21 vs. BOS

Hit-Streak: 4, 5/31-6/3/18

WALK-OFF HITS/PA

4/18/18 vs. CLE in PR (1B)

7/21/21 vs. PHI (1B)

MULTI-HR GAMES

None

CAREER HIGHS

- 2015: Invited to Spring Training with Reds. but began the season with Triple-A Louisville...contract selected August 20, making major league debut two days later vs. Arizona, going 0-for-5 with two strikeouts...recorded first major league hit the next night off Chase Anderson, a single to left field...played in 21 games with the Reds, recording two hits in 25 at-bats...elected free agency December 2, signing with the Red Sox 12 days later.
- 2014: Was invited to Cincinnati's Spring Training, optioned to Triple-A Louisville March 14, where he would spend the entire season...was placed on the 7-day Injured List April 19 with a left knee sprain, missing just under a month before being reactivated May 16...was placed back on the 7-day IL with a lower leg stress fracture eight days later, where he stayed until August 12, when he was DFA'd, and released the next day... he resigned with the Reds on August 19, and was reinstated from the IL on Sept. 16...batted just .200 (10-for-50) in his 17 games on the field.
- 2013: Spent majority of season with Double-A Pensacola (Cincinnati), leading the Blue Wahoos in runs (55), triples (tied, 4) and SB (22), and ranking among leaders in games (3rd, 126), hits (3rd, 111), doubles (T-2nd, 19), HR (2nd, 10), total bases (2nd, 168), and walks (2nd, 44)... named Southern League Player of the Week July 15...appeared in two games for Glendale in the Arizona Fall League, going 2-for-5 with a stolen base in two games...added to Reds 40-man roster November 20.
- 2012: Spent entire season with Double-A Pensacola (Cincinnati)...named Southern League Midseason All-Star...ranked tied for fourth in Reds organization in stolen bases (30) and fifth in the SL...led Blue Wahoos in games (133), runs (68), hits (127), doubles (tied, 22), total bases (170), and walks (60)...following the season, ranked as Reds best defensive outfielder and 21st-best prospect by Baseball America...also ranked as the best defensive outfielder and as having the best outfield arm in the Southern League.
- 2011: Spent majority of season with High-A Bakersfield (Cincinnati), ranking second on club in games (117) and runs (78), tied for second in triples (3), and total bases (165)...placed on IL with right hamstring strain in late April...combined to steal 55 bases between Bakersfield and Carolina, second in the Reds organization, third in California League...recorded 19 outfield assists with Bakersfield, most among all High-A players...following the season, ranked as Reds best defensive outfielder by Baseball America and 14th-best prospect MiLB.com...Cincinnati organizational All-Star.
- 2010: Combined to hit .276 (70-for-254) with a .361 OBP and 19 SB in 68 games between Low-A Dayton and High-A Lynchburg (Cincinnati)... following the season, ranked as Reds best defensive outfielder and 11th-best prospect by Baseball America.

PROFESSIONAL: Originally drafted by Cincinnati in second round of 2010 First-Year Player Draft.

| 2010 | CLUB | AVG | _ | | | | | | | | | | | | | | | | |
|----------|-----------------------|------|------|------|-----|-----|-----|--------|--------|-----|------|-----|-----|-----|-----|-----|----|------|------|
| | | AVU | G | AB | R | Н | 2B | 3B | HR | RBI | SH | SF | HB | BB | SO | SB | CS | OBP | OPS |
| | Dayton | .282 | 60 | 227 | 44 | 64 | 11 | 0 | 5 | 29 | 1 | 2 | 12 | 21 | 53 | 18 | 7 | .370 | .766 |
| 1011 | Lynchburg | .222 | 8 | 27 | 2 | 6 | 2 | 0 | 1 | 3 | 0 | 0 | 0 | 2 | 4 | 1 | 1 | .276 | .683 |
| 2011 | Bakersfield | .279 | 117 | 445 | 78 | 124 | 17 | 3 | 6 | 47 | 2 | 6 | 8 | 42 | 97 | 52 | 14 | .347 | .718 |
| | Carolina | .267 | 5 | 15 | 3 | 4 | 1 | 0 | 0 | 0 | 0 | 0 | 1 | 3 | 3 | 3 | 0 | .421 | .754 |
| 2012 | Pensacola | .263 | 133 | 482 | 68 | 127 | 22 | 3 | 5 | 32 | 4 | 2 | 10 | 60 | 119 | 30 | 10 | .356 | .709 |
| 2013 | Pensacola | .246 | 126 | 451 | 56 | 111 | 19 | 4 | 10 | 39 | 6 | 3 | 11 | 44 | 93 | 22 | 13 | .326 | .699 |
| | Louisville | .182 | 3 | 11 | 4 | 2 | 0 | 0 | 0 | 0 | 0 | 0 | 2 | 1 | 1 | 1 | 0 | .357 | .539 |
| 2014 | Louisville | .200 | 17 | 50 | 6 | 10 | 2 | 0 | 1 | 6 | 1 | 0 | 0 | 8 | 17 | 1 | 1 | .310 | .610 |
| 2015 | Louisville | .257 | 91 | 300 | 33 | 77 | 17 | 1 | 8 | 18 | 3 | 3 | 5 | 18 | 88 | 11 | 4 | .307 | .707 |
| | CINCINNATI | .080 | 21 | 25 | 2 | 2 | 0 | 0 | 0 | 0 | 1 | 0 | 0 | 0 | 9 | 0 | 0 | .080 | .160 |
| 2016 | BOSTON | .000 | 5 | 5 | 1 | 0 | 0 | 0 | 0 | 0 | 0 | 0 | 0 | 1 | 2 | 0 | 0 | .167 | .167 |
| | Pawtucket | .303 | 86 | 317 | 44 | 96 | 15 | 0 | 10 | 41 | 0 | 5 | 8 | 28 | 80 | 17 | 6 | .369 | .814 |
| 2017 | Salt Lake | .268 | 10 | 41 | 6 | 11 | 1 | 1 | 0 | 7 | 0 | 0 | 1 | 6 | 11 | 4 | 1 | .375 | .716 |
| | OAKLAND | .000 | 3 | 7 | 0 | 0 | 0 | 0 | 0 | 0 | 0 | 0 | 0 | 1 | 3 | 0 | 0 | .125 | .125 |
| | Nashville | .240 | 41 | 129 | 11 | 31 | 2 | 2 | 0 | 12 | 2 | 1 | 3 | 11 | 47 | 5 | 5 | .313 | .600 |
| 2018 | Rochester | .313 | 13 | 48 | 5 | 15 | 4 | 1 | 0 | 5 | 0 | 0 | 1 | 5 | 15 | 1 | 0 | .389 | .827 |
| | Charlotte | .222 | 12 | 45 | 7 | 10 | 2 | 2 | 0 | 2 | 1 | 0 | 0 | 4 | 14 | 2 | 0 | .286 | .642 |
| | MINNESOTA | .263 | 43 | 99 | 7 | 26 | 5 | 0 | 0 | 8 | 0 | 1 | 1 | 8 | 33 | 1 | 1 | .321 | .634 |
| | CHICAGO-AL | .303 | 33 | 66 | 8 | 20 | 6 | 0 | 2 | 10 | 0 | 2 | 1_ | 2 | 20 | 1 | 1_ | .324 | .809 |
| 2019 | Gwinnett | .311 | 112 | 405 | 55 | 126 | 24 | 8 | 9 | 53 | 0 | 3 | 9 | 38 | 118 | 19 | 9 | .380 | .857 |
| | MINNESOTA | .217 | 14 | 23 | 3 | 5 | 0 | 0 | 2 | 3 | 0 | 0 | 0 | 3 | 5 | 1 | 1 | .308 | .786 |
| 2020 | | | | | | | | O SEAS | ON - D | | PLAY | | | | | | | | |
| | Scranton/Wilkes-Barre | | 60 | 206 | 27 | 57 | 13 | 2 | 6 | 34 | 0 | 0 | 7 | 27 | 62 | 14 | 6 | .379 | .826 |
| | NEW YORK-AL | .190 | 9 | 21 | 3 | . 4 | 0 | 0 | 2 | . 4 | 0 | 0 | 1 | 2 | 6 | 1 | 0 | .292 | .768 |
| | Scranton/Wilkes-Barre | .297 | 53 | 155 | 33 | 46 | 10 | 0 | 5 | 21 | 0 | 1 | 9 | 21 | 42 | 7 | 2 | .409 | .867 |
| | League Totals | .273 | 947 | 3354 | 482 | 917 | 162 | 27 | 66 | 349 | 20 | 26 | 87 | 339 | 864 | 208 | 79 | .353 | .750 |
| Major L | League Totals | .232 | 129 | 246 | 24 | 57 | 11 | 0 | 6 | 25 | 1 | 3 | 3 | 17 | 78 | 4 | 3 | .286 | .636 |
| | | | LA | MA | RRE | | | EER | FIE | LDI | NG | REC | ORE |) | | | | | |
| POSITIO | | PCT | | G | | | P0 | | Α | | E | | | TC | | DP | | F | PB |
| Outfield | d | .973 | | 110 | | | 141 | | 5 | | 4 | | | 150 | | 1 | | - | |
| | | | | | | | | PITO | | | RECO | | | | | | | | |
| | | W-L | ERA | G | GS | CG | SH | SV | IP. | H | R | ER | HR | HB | BB | SO | WP | K/9 | BAA |
| | | 0-0 | 0.00 | 1 | 0 | 0 | 0 | 0 | 1.0 | 2 | 0 | 0 | 0 | 0 | 0 | 0 | 0 | 0.0 | .400 |
| /11 I V | | | | | | | | | | | | | | | | U | 0 | 0.0 | .333 |
| 2010 | 018 Minnesota | | | | | | | | | | | | | | | | | | |

June 21-August 13, 2022 Right Oblique Strain Triple-A Scranton/Wilkes-Barre May 7-17, 2022......Triple-A Scranton/Wilkes-Barre....... May 28-end of 2014 seasonLeft Leg FractureTriple-A Louisville



OPENING DAY AGE: 25 BORN: 2/26/1997 in Walnut Creek, CA RESIDES: Corvallis. OR

M.L. SERVICE: 1 year, 101 days

OPTIONS USED: 1 of 3 CONTRACT STATUS: Signed thru 2023

PERSONAL: Trevor John Ikaikaloa Larnach (pronounced LAR-nick)...graduated from College Park High School in Pleasant Hill, CA...rated as the 328th-best high school prospect by Perfect Game...three-year letter winner at College Park while also lettering in two seasons as a forward for the basketball team... First-Team All-League and Second Team All-State as a senior, First-Team All-State as a junior...played three seasons at Oregon State University (see below) where he majored in sociology...participated in 2020 Twins Winter Carayan and 2020 TwinsFest...if had a career other than baseball player, would be real estate agent...participated in 2023 TwinsFest at Target Field in January.

CAREER HIGHLIGHTS: Made major league debut May 8, 2021 at Detroit...recorded first major league hit May 12, 2021 at Chicago-AL and first major league home run May 20, 2021 at Los Angeles-AL, off José Suárez... entered 2020 ranked third-best prospect in Twins system by Baseball America (40th overall prospect in baseball)...also ranked Twins third-best prospect by MLB.com (77th in baseball)...in 2019 ranked the fifth-best prospect in the Twins system by Baseball America...named to both Florida State League Mid- and Postseason All-Star teams in 2019...named outfielder on MiLB.com's 2019 Twins organization All-Star team...named High Class-A All-Star by *Baseball America* after 2019 season with Fort Myers...named 2019 Florida State League Most Valuable Player, the first Twins minor leaguer ever to win the award...named 2019 Sherry Robertson Award winner as Twins minor league Player of the Year...named third-best prospect in Twins minor league system by Baseball America following 2019 season...debuted wearing uniform number 24 in 2021 but switched to 13 prior to 2022 when the Twins acquired Gary Sánchez...switched to number 9 during 2022-23 offseason.

Hits: 3. 4x. last 5/29/22 vs. KC RBI: 2. 7x. last 5/31/22 at DET HR: 1, 12x, last 6/9/22 vs. NYY SB: 1, 7/5/21 vs. CWS Hit-Streak: 5, 2x, last 7/1-5/21 WALK-OFF HITS/P None **MULTI-HR GAMES**

POSTSEASON CAREER: Has never appeared at major league level.

- * Was in Twins spring training, the third of career and optioned to Triple-A St. Paul March 30.
- * Played in five games for the Saints before being recalled by Minnesota April 13.
- Tied career-high with three hits April 16 at Boston...recorded three hits again May 29 vs. Kansas City.
- Placed on 10-day Injured List May 8 with a right groin strain...played in two games with St. Paul on rehab assignment and was reinstated May 22.
- Homered in back-to-back games for first time in career May 28-29 vs. Kansas City.
- # Hit .333 (16-for-48) with six doubles, three home runs, nine RBI, nine walks, a .431 on-base percentage, a .646 slugging percentage and a 1.077 OPS in 16 May games.
- Placed on 10-day Injured List June 25 with a core muscle strain...was close to returning but suffered a setback and did not return.
- Ranked third on team in defensive runs saved with six, trailing Max Kepler (9) and Byron Buxton (8).

2021: Was an invite to Twins spring training and reassigned to minor league camp March 23...began season with Triple-A St. Paul and played in just three games for the Saints before having contract selected May 7...made major league debut May 8 at Detroit, batting fifth and starting in rightfield...went 0-for-4 with a hit-by-pitch...recorded first career hit May 12 at Chicago-AL, a pinch-hit double off Liam Hendriks...recorded first career three-hit game May 16 vs. Oakland – all singles...tied season high with three hits again June 20 at Texas...recorded first career home run and RBI on May 20 (Game 2) at Los Angeles-AL, a solo shot off José Suarez...hit a 461-foot solo homer that went into the Delta SKY360° Suite in centerfield May 24 vs. Baltimore...became the seventh batter to homer into the suite, joining ByungHo Park (April 16, 2016, 462 ft.), Miguel Sanó (May 2, 2017, 466 ft.), Jake Cave (August 19, 2018, 457 ft.), Tyler Austin (August 26, 2018, 451 ft.), Nelson Cruz (September 12, 2019, 454 ft.) and Josh Donaldson (September 4, 2020, 441 ft.)...his 461-foot homer marked the fourth longest by a Twins hitter on the season...two of his batted balls (double May 17 vs. CWS and homer July 3 at KC) had an exit velocity of 116.0 mph, per Statcast...the exit velocities were tied for eighth highest by a Twins hitter on the season...hit .292 (33-for-113) with six doubles, five home runs, 15 RBI, 11 walks and a .377 on-base percentage in a 33-game stretch from June 4-July 4...optioned to Triple-A St. Paul August 16 and spent remainder of season in minors...played in 10 games

ISLAND VIBES

Trevor went on vacation during the offseason in Hawaii with his family. He has extended family members that live in Hawaii and has relatives on every island there. One of Larnach's middle names is Ikaikaloa, which is Hawaiian, meaning "strength."

for the Saints and was placed on the 7-day Injured List September 4 with a left hand contusion; missed rest of season...hit .242 (43-for-178) with a .737 OPS against right-handed pitching with Twins and .183 (15-for-82) with a .525 OPS against lefties...his eight hit-by-pitches ranked sixth among major league rookies and are tied for the third most in a single season by a Twins rookie.

2020: Was an invite to Twins spring training...added to 60-man Player Pool and spent season at alternate training site in St. Paul, MN...ranked third-best prospect in Twins system by Baseball America (40th overall prospect in baseball)...ranked Twins third-best prospect by MLB.com (77th in baseball).

2019: Entered season ranked fifth-best prospect in the Twins system by Baseball America...split season between High-A Fort Myers and Double-A Pensacola...named Twins minor league Player of the Week three times on season: May 12 with Double-A Pensacola (.440, 11-for-25, 2 doubles, 2 home runs, 5 RBI, 7 runs scored, 3 walks and a 1.260 OPS); June 2 with High-A Fort Myers (.524, 11-for-21, 2 doubles, 2 home runs, 7 RBI, and 1.427 OPS); and August 11 with Pensacola (.412, 7-for-17, 2 home runs, 5 RBI, 4 walks and a 1.289 OPS)...named MiLB.com Florida State League Player of the Month for May, hitting .371 (36-for-97) with 10 doubles, one triple, four home runs, 17 RBI, 16 walks, 15 runs scored and a 1.075 OPS in 26 games with Fort Myers...named to both Florida State League Mid- and Postseason All-Star teams...promoted to Double-A Pensacola July 16...named outfielder on MiLB.com's Twins organization All-Star team...named High Class-A All-Star by Baseball America after season with Fort Myers...combined to hit .309 (147-for-476) with 30 doubles, one triple, 13 home runs, 66 RBI and an .842 OPS in 127 games between Fort Myers and Pensacola...among all Twins system, ranked first in hits, second in doubles, fourth in RBI, fifth in walks and third in batting average (min. 200 AB's)...among all minor league baseball full season leaders, ranked tied for fourth in average, fifth in OBP (.384), and eighth in OPS...named Florida State League Most Valuable Player, the first Twins minor league ever to win the award...named Sherry Robertson Award winner as Twins minor league Player of the Year...named third-best prospect in Twins minor league system by Baseball America following season.

2018: Began first professional season with Rookie-Elizabethton...hit safely in each of his first five games, hitting .450 (9-for-20) with a double, four runs scored and nine RBI...promoted to Low-A Cedar Rapids August 7 and went 3-for-4 with a double and a walk in his first game with the Kernels...named Twins minor league Player of the Week August 25, hitting .391 (9-for-23) with two doubles, one home run, three RBI, three walks and six runs scored in six games.

LARNACH FACTS

Favorite thing to do during offseason: Vacation Biggest influences in life: Mom and Dad Favorite sport to play other than baseball: Golf Favorite non-baseball team: Golden State Warriors Favorite vacation destination: Hawaii Favorite opposing ballpark: Rogers Centre Go-to pregame meal: Steak, rice, veggies COLLEGIATE CAREER: Member of 2018 College World Series Champion team at Oregon State University; hit game-tying two-run home run in Game 2 of the CWS to send the game to extra innings...named to 2018 CWS All-Tournament team...hit .348 (89-for-256) with 19 home runs and 77 RBI in his junior year at Oregon State, all career-highs...named to Pac-12 All-Conference team in 2018...named All-Pac-12 Honorable Mention in 2017 as well as Pac-12 All-Academic Honorable Mention...named to the Corvallis Regional All-Tournament team.

PROFESSIONAL: Rated as the 81st-best prospect entering the 2020 season by MLB.com... selected by Minnesota in first round (20th overall) in 2018 First-Year Player Draft out of Oregon State University; signed by scout Kyle Blackwell...marked the seventh time in Twins history to

select 20th overall (Chris Parmelee - 2006, Trevor Plouffe - 2004, Denard Span - 2002, Torii Hunter - 1993, Johnny Ard - 1988 & Bob Jones - 1966)... originally selected by San Diego in 40th round of 2015 First-Year Player Draft.

| | | | | L | ARI | NAC | H'S | PLA | YIN | IG R | ECO | RD | | | | | | | |
|-------|---------------|------|-----|-----|--------|--------|----------|--------|------|--------|--------|---------|-------|----|-----|----|----|------|------|
| YEAR | CLUB | AVG | G | AB | R | Н | 2B | 3B | HR | RBI | SH | SF | НВ | BB | SO | SB | CS | OBP | OPS |
| 2018 | Elizabethton | .311 | 18 | 61 | 10 | 19 | 5 | 0 | 2 | 16 | 0 | 2 | 2 | 10 | 11 | 2 | 0 | .413 | .905 |
| | Cedar Rapids | .297 | 24 | 91 | 17 | 27 | 8 | 1 | 3 | 10 | 0 | 0 | 0 | 11 | 17 | 1 | 0 | .373 | .878 |
| 2019 | Fort Myers | .316 | 84 | 320 | 33 | 101 | 26 | 1 | 6 | 44 | 0 | 4 | 2 | 35 | 74 | 4 | 1 | .382 | .841 |
| | Pensacola | .295 | 43 | 156 | 26 | 46 | 4 | 0 | 7 | 22 | 0 | 1 | 2 | 22 | 50 | 0 | 0 | .387 | .842 |
| 2020 | | | | S | PENT S | SEASON | I AT ALT | ERNATI | TRAI | NING S | ITE IN | ST. PAU | L, MN | | | | | | |
| 2021 | St. Paul | .176 | 14 | 51 | 13 | 9 | 1 | 0 | 3 | 7 | 0 | 0 | 5 | 6 | 21 | 0 | 0 | .323 | .696 |
| | MINNESOTA | .223 | 79 | 260 | 29 | 58 | 12 | 0 | 7 | 28 | 0 | 2 | 8 | 31 | 104 | 1 | 0 | .322 | .672 |
| 2022 | Wichita | .125 | 2 | 8 | 1 | 1 | 0 | 0 | 1 | 3 | 0 | 0 | 0 | 1 | 3 | 0 | 0 | .222 | .722 |
| | St. Paul | .222 | 10 | 36 | 1 | 8 | 0 | 0 | 0 | 2 | 0 | 1 | 0 | 4 | 11 | 0 | 0 | .293 | .515 |
| | MINNESOTA | .231 | 51 | 160 | 22 | 37 | 13 | 0 | 5 | 18 | 0 | 2 | 0 | 18 | 57 | 0 | 0 | .306 | .712 |
| Minor | League Totals | .292 | 195 | 723 | 101 | 211 | 44 | 2 | 22 | 104 | 0 | 8 | 11 | 89 | 187 | 7 | 1 | .374 | .824 |
| Major | League Totals | .226 | 130 | 420 | 51 | 95 | 25 | 0 | 12 | 46 | 0 | 4 | 8 | 49 | 161 | 1 | 0 | .316 | .687 |

| | L | .ARNACH | 'S CARE | ER FIELD | ING REC | ORD | | |
|----------|------|---------|---------|----------|---------|-----|----|----|
| POSITION | PCT | G | P0 | Α | E | TC | DP | PB |
| Outfield | .987 | 120 | 217 | 8 | 3 | 228 | 1 | _ |

| LARNACH'S | PROFESSIONAL INJURE | D LIST HISTORY |
|--------------------------------|----------------------------|-------------------|
| DATES | INJURY | LEVEL |
| June 25-end of 2022 season | Core Muscle Strain | Minnesota |
| May 8-22, 2022 | Right Groin Strain | Minnesota |
| September 3-end of 2021 season | Left Hand Contusion | Triple-A St. Paul |

RHP

H/W: 6-4/212 B/T: L/R OPENING DAY AGE: 24 BORN: 5/10/1998 in Skowhegan, ME RESIDES: Moscow, ME

ACQUIRED: 14th RD, 2019 MLB Draft
M.L. SERVICE: None
OPTIONS USED: 0 of 3
CONTRACT STATUS: Signed thru 2023

PERSONAL: Cody Orion Laweryson (pronounced LAWR-ison)...Twitter: @Codebreaker49er...Instagram: @claweryson25...attended Upper Kennebec Valley High School in Bingham, ME...pitched collegiately at the University of Maine for three seasons from 2017-19; one of 75 players to be drafted out of the University of Maine...went 12-9, 3.04 ERA (160.0 IP, 54 ER) with 45 walks, 167 strikeouts and a .233 opponent batting average in 53 career games (19 starts) for Maine...majored in Business/History Management...spent two separate summers pitching in the Futures Collegiate Baseball League for Worcester in 2017 and 2018.

POSTSEASON CAREER: Has not appeared at major league level.

2022:

- Began season with High-A Cedar Rapids, pitching mostly out of Kernels' bullpen.
- Started the season allowing eight runs (7 earned) over 5.2 innings pitched in first four appearances (11.12 ERA) for Kernels but allowed just four runs (3 earned) on next 29.1 innings from April 26-June 22 (0.92 ERA).
- * Promoted to Double-A Wichita June 24.
- * 11 of first 13 appearances for Wind Surge were scoreless (0.89 ERA) from June 25-August 14.
- Named Texas League Pitcher of the Week September 11 after going 1-0, 0.00 ERA (11.0 IP) with three hits, one walk and 13 strikeouts in two starts for the Wind Surge.
- Finished season in Wind Surge's starting rotation, making seven starts down the stretch, going 1-0, 1.08 ERA (33.1 IP, 4 ER) from August 10-September 17.
- Named Texas League Postseason All-Star after going 5-0, 1.06 ERA (59.2 IP, 7 ER) with 15 walks and 69 strikeouts in 19 games (8 starts) for the Wind Surge.
- Combined to go 6-0, 1.62 ERA (94.2 IP, 17 ER) with 27 walks, 111 strikeouts and a .198 opponent batting average in 35 games (10 starts) between Cedar Rapids and Wichita...held right-handed batters to a .171 average, compared to .228 vs. left-handed batters.
- * Went 5-0, 2.25 ERA (52.0 IP, 13 ER) in 25 relief appearances for both levels and 1-0, 0.84 ERA (42.2 IP, 4 ER) in 10 starts.

2021: Spent entire season with High-A Cedar Rapids, going 2-5, 4.91 ERA (58.2 IP, 32 ER) with 19 walks and 73 strikeouts in 15 games (14 starts)... placed on 7-day Injured List May 4 with a right forearm strain; reinstated on June 8....held left-handed batters to a .198 average, compared to .296 vs. right-handed batters...pitched eight games (1 start) for the Scottsdale Scorpions in the Arizona Fall League, going 0-1, 3.86 ERA (14.0 IP, 6 ER), with seven walks and 18 strikeouts...named to the Arizona Fall League Rising Stars Team.

2020: Did not play professionally after minor league season cancelled due to COVID-19 pandemic.

2019: Began first professional season with Rookie-Elizabethton...named Appy League Pitcher of the Week and Twins minor league Pitcher of the Week September 2, after striking out 15 in a start, with three hits allowed, no walks and three hits vs. Greeneville...promoted to Low-A Cedar Rapids for one start August 2 and returned to E-Town...named Appy League Rookie All-Star by Baseball America.

PROFESSIONAL: Selected by Twins in 14th round of 2019 First-Year Player Draft; signed by scout John Wilson.

| | | | | LA | WEF | RYS | ON' | S P | LAYI | NG | REC | ORE |) | | | | | | |
|-------|---------------|-----|------|----|-----|-----|-----|-------|----------|-------|------|-----|----|----|----|-----|----|------|------|
| YEAR | CLUB | W-L | ERA | G | GS | CG | SHO | SV | IP | Н | R | ER | HR | HB | BB | SO | WP | K/9 | BAA |
| 2019 | Elizabethton | 1-1 | 1.76 | 10 | 6 | 0 | 0 | 1 | 41.0 | 25 | 9 | 8 | 2 | 1 | 9 | 59 | 4 | 13.0 | .174 |
| | Cedar Rapids | 0-0 | 0.00 | 1 | 1 | 0 | 0 | 0 | 5.0 | 2 | 0 | 0 | 0 | 1 | 1 | 4 | 0 | 7.2 | .118 |
| 2020 | | | | | | | N | 0 SEA | SON - DI | D NOT | PLAY | | | | | | | | |
| 2021 | Cedar Rapids | 2-5 | 4.91 | 15 | 14 | 0 | 0 | 0 | 58.2 | 59 | 36 | 32 | 6 | 5 | 19 | 73 | 3 | 11.2 | .255 |
| 2022 | Cedar Rapids | 1-0 | 2.57 | 16 | 2 | 0 | 0 | 1 | 35.0 | 25 | 12 | 10 | 0 | 1 | 12 | 42 | 1 | 10.8 | .200 |
| | Wichita | 5-0 | 1.06 | 19 | 8 | 0 | 0 | 0 | 59.2 | 41 | 7 | 7 | 2 | 1 | 15 | 69 | 2 | 10.4 | .197 |
| Minor | League Totals | 9-6 | 2.57 | 61 | 31 | 0 | 0 | 2 | 199.1 | 152 | 64 | 57 | 10 | 9 | 56 | 247 | 10 | 11.2 | .210 |

| LAWERYSON'S PROFESSIONAL INJURED LIST HISTORY | | | | | | | |
|---|----------------------|---------------------|--|--|--|--|--|
| DATES | INJURY | LEVEL | | | | | |
| May 4-June 8, 2021 | Right Forearm Strain | High-A Cedar Rapids | | | | | |

H/W: 6-1/217 **OPENING DAY AGE: 22** BORN: 2/24/2001 in San Luis Obispo, CA RESIDES: San Luis Obispo, CA

M.L. SERVICE: None OPTIONS USED: 0 of 3 CONTRACT STATUS: Signed thru 2023

PERSONAL: Brooks Thomas Lee...Twitter: @brookslee22...Instagram: @brookslee22...graduated from San Luis Obispo (CA) High School...named after Hall of Famer Brooks Robinson; almost named after Lou Brock, but his parents didn't want to name him "Brock Lee"...father, Larry Lee, is the head baseball coach at Cal Poly and played one season of professional baseball in 1983 with the Utica Blue Sox of the New York-Penn League; also named manager of the 2023 USA Baseball Collegiate National Team...two of Brooks' uncles, Terry Lee and Mike Lee, also played in the minors; Terry was a first-round selection (19th overall) by the San Francisco Giants in 1974 out of San Luis Obispo High School, while Mike spent 1974-75 in the Giants' system...played summer ball in 2020 for the Northwoods League's Willmar Stingers, approximately 100 miles west of Target Field, hitting .345 with 35 RBI in 36 games after opening the season with a 19-game hitting streak...when the Twins re-signed Carlos Correa prior to the 2023 season, Lee told beat writers, "I'm as lucky as anybody in professional baseball. When he re-signed I thought that this was the best thing that could have ever happened to me."...favorite thing to do in offseason is surf...favorite sport other than baseball is swimming...favorite TV Show is The Boys...participated in 2023 TwinsFest at Target Field.

2022:

- Began professional career with the FCL Twins and played in four games, going 6-for-17 (.353) with two doubles prior to being promoted to High-A Cedar Rapids August 10.
- * Hit first professional home run while at Cedar Rapids August 16, a two-run shot from the left side of the plate.
- * Recorded first career four-hit game (5 at-bats) August 14 at Quad Cities all singles.
- * Hit .314 (11-for-35) with a .972 OPS in final 10 games at CR from September 4-16...promoted to Double-A Wichita September 17 to finish the season.

THE CAPTAIN

Growing up in San Luis Obispo, Brooks was split between Giants and Dodgers fans and was never a serious fan of either team, so he claimed his favorite team as the Yankees because of his admiration for Derek Jeter.

- * Named Twins minor league Player of the Week September 18, spanning a week in which he helped Cedar Rapids advance to the Postseason, started all three games of the Kernels' Midwest League Division Series, and then was promoted to Wichita.
- Played in all four Postseason games for the Wind Surge, hitting .444 (8-for-18) with one double, two RBI, one walk and a .974 OPS.
- Played 25 games (all starts) at shortstop and six games (all starts) at designated hitter at all levels combined...made five errors in 77 total chances.
- Combined to hit .303 (37-for-122) with six doubles, four home runs, 15 RBI, 17 runs scored, a .389 on-base percentage and an .839 OPS in 31 games between FCL Twins, Cedar Rapids and Wichita...hit .381 (8-for-21) with a .935 OPS as right-handed batter and .287 (29-for-101) with an .819 OPS as left-handed batter...all four homers on season came hitting left-handed.
- Named top prospect in Twins organization by MLB.com after season and entering 2023...named second-best prospect and best hitter for average by Baseball America.

COLLEGIATE CAREER: Played three seasons at Cal Poly from 2020-22...hit .357/.462/.664 (84-for-235) with 25 doubles, one triple, 15 home runs, 55 RBI, 46 walks and 56 runs scored in 58 games as a sophomore for the Mustangs in 2022...that season, he was named a D1Baseball.com Preseason and Midseason First-Team All-American, and a First-Team Preseason All-American by Baseball America, Collegiate Baseball Newspaper and Perfect Game... also won the Brooks Wallace Award, given to the nation's top college shortstop...at Cal Poly, hit .351/.426/.647 (161-for-459) with 104 runs scored, 53 doubles, four triples, 25 home runs, 114 RBI and 64 walks in 115 games...in 2021, hit .342/.384/.626 (76-for-222) with 27 doubles, three triples, 10 home runs, 57 RBI and 18 walks in 55 games and named Big West Co-Field Player of the Year, Co-Freshman Field Player of the Year and Co-National Freshman of the Year by Collegiate Baseball Newspaper, also named First-Team All-American by both Collegiate Baseball Newspaper and D1Baseball. com, and Second-Team All-American by Baseball America and the American Baseball Coaches Association.

PROFESSIONAL: Selected by Twins in first round (8th overall) in 2022 First-Year Player Draft; signed by scout Brian Tripp...second-best overall prospect entering the 2022 draft by Baseball America and the fifth best by MLB.com...originally drafted by San Francisco in 35th round of 2019 First-Year Player Draft out of San Luis Obispo High School but elected to play collegiately at Cal Poly...became ninth collegiate infielder to be selected with Twins first draft pick...was fourth time in Twins history they had the eighth overall selection in the MLB June Amateur Draft, also doing so in 1972 (RHP Dick Ruthven), 1984 (SS Jay Bell) and 1994 (2B Todd Walker)...was the highest overall pick out of Cal Poly and fourth player from the school taken in the first round (including supplemental picks).

| LEE'S PLAYING RECORD | | | | | | | | | | | | | | | | | | | |
|----------------------|---------------|------|----|-----|----|----|----|----|----|-----|----|----|----|----|----|----|----|------|------|
| YEAR | CLUB | AVG | G | AB | R | Н | 2B | 3B | HR | RBI | SH | SF | HB | BB | SO | SB | CS | OBP | OPS |
| 2022 | FCL Twins | .353 | 4 | 17 | 2 | 6 | 2 | 0 | 0 | 3 | 0 | 0 | 0 | 0 | 0 | 0 | 0 | .353 | .824 |
| | Cedar Rapids | .289 | 25 | 97 | 14 | 28 | 4 | 0 | 4 | 12 | 0 | 0 | 1 | 16 | 18 | 0 | 2 | .395 | .849 |
| | Wichita | .375 | 2 | 8 | 1 | 3 | 0 | 0 | 0 | 0 | 0 | 0 | 0 | 0 | 2 | 0 | 0 | .375 | .750 |
| Minor | League Totals | .303 | 31 | 122 | 17 | 37 | 6 | 0 | 4 | 15 | 0 | 0 | 1 | 16 | 20 | 0 | 2 | .389 | .839 |

| LEE'S PROFESSIONAL INJURED LIST HISTORY | | | | | | | | |
|---|--------|-------|--|--|--|--|--|--|
| DATES | INJURY | LEVEL | | | | | | |
| Name | | | | | | | | |



PERSONAL: Royce Oliver Lewis...Instagram: @roycelewis...2017 graduate of JSerra Catholic High School in San Juan Capistrano, CA...rated as a top prospect in the 2017 draft by MLB.com...played third base and centerfield at the start of his high school career before playing solely shortstop as a senior...named 2017 Gatorade Player of the Year for third consecutive season. also named Los Angeles Times High School Player of the Year as a junior in 2016, after hitting. 429 with nine doubles and four home runs...named MVP of the 2016 Under Armour All-American Game at Wrigley Field and the Perfect Game All-American Classic MVP at Petco Park...member of the gold medal-winning USA Baseball 18U National Team that defeated Cuba in October for the 2016 COPABE Pan American AAA Championship...his father, William, played football at Fullerton College and Chico State University, and his mother, Cindy, played softball at U.S. International and San José State University...became sixth player ever selected in the draft out of JSerra Catholic High School, and the highest since catcher Austin Hedges was selected by the Padres in the second round in 2011...played a lot of mini golf and bowling during the summer of 2021 while recovering from right ACL surgery, helping fuel his competitive side...assigned uniform number 4 for 2020 and '21 spring training but changed to 23 after the Twins signed Carlos Correa March 20, 2022...participated in 2023 TwinsFest at Target Field in January.

RESIDES: Frisco, TX

CAREER HIGHLIGHTS: Made major league debut May 6, 2022 vs. Oakland...recorded first major league hit May 6, 2022 vs. Oakland, singling off Kirby Snead, and first major league home run May 13, 2022, a grand slam, becoming second Twin to hit a grand slam as first career homer (Danny Valencia - 2010)...named top CAREER HIGHS

Hits: 2, 3x, last 5/17/22 at OAK

RBI: 4, 5/13/22 vs. CLE

HR: 1, 2x, last 5/17/22 at OAK

GS: 1, 5/13/22 vs. CLE

SB: -
Hit-Streak: 4, 5/11-14/22

WALK-OFF HITS/PA

None

MULTI-HR GAMES

None

CONTRACT STATUS: Signed thru 2023

prospect in Twins organization, fastest baserunner, best athlete and best infield arm by Baseball America, entering 2023...named as the 82nd-best prospect in baseball by Baseball America and 46th-best by MLB.com (first in Twins system) entering the 2022 season...ranked second-best prospect, fastest baserunner and best athlete in Twins system by Baseball America, entering 2022...in 2020 ranked No. 2 prospect, best athlete, best defensive infielder and fastest baserunner in Twins system by Baseball America (23rd overall prospect in baseball)...elso ranked Twins No. 1 prospect by MLB.com (7th in baseball)...entered 2019 season ranked as fifth-best prospect in baseball by MLB.com, eighth best by Baseball Prospectus and ninth best by Baseball America...named 2019 Florida State League Midseason All-Star rutures Game at Cleveland's Progressive Field...played for Salt River in the 2019 Arizona Fall League, AFL Most Valuable Player, earning AFL Rising Stars Team and Rising Stars MVP awards...named shortstop on Twins 2019 Milb.com organization All-Star team... named 2018 Midwest League Midseason All-Star...named 2018 Midwest League Midseason All-Star...named 2018 Midwest League Prospect of the Year...ranked top prospect in Twins system by Baseball America following 2019 season...named 2018 Midwest League Prospect of the Year...ranked top prospect in Twins system by Baseball America following 2018 season.

2022:

- * Was in Twins spring training and optioned to Triple-A St. Paul March 26.
- Played in 24 games for the Saints from April 5-May 5, hitting .310 (27-for-87) with a .430 on-base percentage, a .563 slugging percentage and a .993 OPS, and was recalled by Minnesota May 6.
- Made major league debut May 6 vs. Oakland, batting seventh and playing shortstop...went 1-for-4 and recorded first major league hit, a single to rightfield off Kirby Snead.
- Recorded first extra-base hit in second game May 7 vs. Oakland, a double off A.J. Puk.
- Hit first career home run May 13 vs. Cleveland, a fifth-inning grand slam off Bryan Shaw...became the second player in Twins history (1961-present) to hit a grand slam for his first career home run (also Danny Valencia on July 26, 2010 at Kansas City)...marked the 30th instance of a Twins rookie hitting a grand slam and first since Ryan Jeffers on July 28, 2021 vs. Detroit.
- Optioned to St. Paul May 18 (Carlos Correa reinstated from IL) and played in 10 games for the Saints before being recalled again May 29 (Jose Miranda optioned).
- Started in centerfield May 29 vs. Kansas City...made a catch on a fly ball on the warning track in the third inning off the bat of Emmanuel Rivera and came up limping.
- Placed on 10-day Injured List May 30 with a right knee bone bruise...further testing showed that Lewis needed surgery on his ACL again...
 underwent ACL reconstructive surgery June 21 in Dallas, TX.
- Combined to hit .310 (53-for-171) with 16 doubles, one triple, seven home runs, 19 RBI, 34 runs scored, a .387 on-base percentage, a .538 slugging percentage and a .925 OPS in 46 games between Minnesota and St. Paul.
- * Ranked as Twins second-best prospect in organization by MLB.com after the season, trailing Brooks Lee.
- * Named top prospect in Twins organization, fastest baserunner, best athlete and best infield arm by Baseball America, entering 2023.
- * Named No. 2 prospect in Twins organization entering 2023, per MLB.com.

ANY GIVEN SUNDAY

Royce became a Dallas Cowboys fan when he moved to the area and lives about 40 minutes from AT&T Stadium. Has never been to a game there but plans to in the future. Also likes the Vikings from his short time being exposed to Minnesota sports. Growing un California, there were the Chargers, 49ers, Raiders and Rams and he never could decide on which team to support. He also enjoys playing fantasy football and was the winner of his league last season.

2021: Missed entire season after suffering a torn right ACL, an injury he suffered while slipping on the ice during a winter storm at his Frisco, TX home...had surgery at the Mayo Clinic in Rochester, MN February 26...added to Twins 40-man roster November 19...ranked second-best prospect, fastest baserunner and best athlete in Twins system by Baseball America, entering 2022. ranked 46th-best prospect in baseball by MLB.com, entering 2022 and first in Twins system.

2020: Was an invite to Twins spring training...added to 60-man Player Pool and spent season at alternate training site in St. Paul, MN...ranked second-best prospect, best athlete, best defensive infielder and fastest baserunner in Twins system by *Baseball America* (23rd overall prospect in baseball)...also ranked Twins number one prospect by MLB.com (7th in baseball).

2019: Entered season ranked as fifth-best prospect in baseball by MLB.com, eighth best by Baseball Prospectus and ninth best by Baseball America...began third professional season with High-A Fort Myers...named Twins minor league Player of the Week July 14, hitting .353 (6-for-17)

with two walks, two home runs and three RBI for the Miracle...named Florida State League Midseason All-Star with Ft. Myers...played for AL Team in the SiriusXM All-Star Futures Game at Cleveland's Progressive Field, going 1-for-2 and finishing the game at shortstop...promoted to Double-A Pensacola July 28, where he finished the season...combined to hit .236 (122-for-517) with 26 doubles, four triples, 12 home runs, 49 RBI, 73 runs scored, 38 walks and 22 stolen bases in 127 games between Fort Myers and Pensacola...hit .315 (39-for-124) vs. left-handed pitching and .211 (83-for-393) vs. right-handed pitching...hit .400 (8-for-20) with two doubles, one home run, three RBI, three walks and a 1.128 OPS in five playoff games for the Blue Wahoos...played in 22 games for Salt River in the Arizona Fall League, hitting .353 (30-for-85) with nine doubles, three home runs, 20 RBI, nine walks, 21 runs scored and a .975 OPS...named Hitter of the Week once...named AFL Player of the Week October 13, AFL Most Valuable Player, AFL Rising Stars Team and Rising Stars MYP...named shortstop on Twins MiLB.com organization All-Star team...named top prospect, best hitter for power, fastest baserunner and best athlete in Twins minor league system by *Baseball America* following season.

2018: Began season with Low-A Cedar Rapids...named Twins minor league Player of the Week April 28, hitting .348 (8-for-23) with six RBI, three stolen bases and four runs scored in five games for the Kernels...hit first professional grand slam June 5 vs. Beloit...hit .330 (30-for-91) with 10 doubles, five home runs, 22 RBI and 20 runs scored in 23 June games for the Kernels...reached base safely in 18-straight games June 12-July 5, posting a .476 on-base percentage in that span...named Midwest League Midseason All-Star...promoted to High-A Fort Myers July 14...named Twins minor league Player of the Week August 11, hitting .345 (10-for-29) with one triple, two home runs, six RBI, five walks and seven runs scored in seven games for the Miracle...recorded two multi-homer games: May 27 vs. Clinton with Cedar Rapids and August 6 at Lakeland with Fort Myers...combined to hit .292 (141-for-483) with 29 doubles, three triples, 14 home runs, 74 RBI, 83 runs scored, 43 walks and a .352 on-base percentage in 121 games between Cedar Rapids and Fort Myers...hit .307 (116-for-378) vs. right-handed pitching...named Low Class-A All-Star by Baseball America...named Midwest League Posseason All-Star ream...named Midwest League Prospect in Twins system by Baseball America entering 2019.

2017: Began professional career with the GCL Twins...had multiple hits in four of his first six games...hit home run in his first career plate appearance...promoted to Low-A Cedar Rapids August 12...collected four hits in his first game with Kernels...following season named a Rookie All-Star by Baseball America...finished season with second most runs (38) and fifth most stolen bases (15) in GCL...ranked top prospect in Twins system by Baseball America entering 2018; also named 24th-best prospect in baseball by Baseball America, 20th best by MLB.com and 27th best by Baseball Prospectus.

PROFESSIONAL: Entered 2020 season as ninth-best prospect in baseball according to MLB.com...selected by Minnesota in the first round (1st overall) of the 2017 First-Year Player Draft; signed by scout John Leavitt...one of three players in club history to be selected first overall, joining catcher Joe Mauer in 2001 and right-handed pitcher Tim Belcher in 1983 (did not sign).

| | | | | | LE | WIS | ' PL | AYI | NG | REC | ORI |) | | | | | | | |
|-------|---------------|------|-----|------|--------|-------|--------|--------|--------|--------|--------|---------|-------|-----|-----|----|----|------|------|
| YEAR | CLUB | AVG | G | AB | R | Н | 2B | 3B | HR | RBI | SH | SF | НВ | BB | SO | SB | CS | OBP | OPS |
| 2017 | GCL Twins | .271 | 36 | 133 | 38 | 36 | 6 | 2 | 3 | 17 | 0 | 0 | 7 | 19 | 17 | 15 | 2 | .390 | .804 |
| | Cedar Rapids | .296 | 18 | 71 | 16 | 21 | 2 | 1 | 1 | 10 | 0 | 1 | 2 | 6 | 16 | 3 | 1 | .363 | .757 |
| 2018 | Cedar Rapids | .315 | 75 | 295 | 50 | 93 | 23 | 0 | 9 | 53 | 1 | 4 | 3 | 24 | 49 | 22 | 4 | .368 | .853 |
| | Fort Myers | .255 | 46 | 188 | 33 | 48 | 6 | 3 | 5 | 21 | 0 | 0 | 1 | 19 | 35 | 6 | 4 | .327 | .726 |
| 2019 | Fort Myers | .238 | 94 | 383 | 55 | 91 | 17 | 3 | 10 | 35 | 0 | 5 | 3 | 27 | 90 | 16 | 8 | .289 | .665 |
| | Pensacola | .231 | 33 | 134 | 18 | 31 | 9 | 1 | 2 | 14 | 0 | 2 | 1 | 11 | 33 | 6 | 2 | .291 | .649 |
| 2020 | | | | S | PENT S | EASON | AT ALT | ERNAT | E TRAI | NING S | ITE IN | ST. PAU | L, MN | | | | | | |
| 2021 | | | | | | M | ISSED | ENTIRE | SEAS | ON DUE | TO IN. | IURY | | | | | | | |
| 2022 | St. Paul | .313 | 34 | 131 | 30 | 41 | 12 | 1 | 5 | 14 | 0 | 1 | 3 | 18 | 32 | 12 | 2 | .405 | .940 |
| | MINNESOTA | .300 | 12 | 40 | 5 | 12 | 4 | 0 | 2 | 5 | 0 | 0 | 0 | 1 | 5 | 0 | 0 | .317 | .867 |
| Minor | League Totals | .270 | 336 | 1335 | 240 | 361 | 75 | 11 | 35 | 164 | 1 | 13 | 20 | 124 | 272 | 80 | 23 | .339 | .760 |
| Major | League Totals | .300 | 12 | 40 | 5 | 12 | 4 | 0 | 2 | 5 | 0 | 0 | 0 | 1 | 5 | 0 | 0 | .317 | .867 |

| LEWIS' CAREER FIELDING RECORD | | | | | | | | |
|-------------------------------|-------|----|----|----|---|----|----|----|
| POSITION | PCT | G | P0 | Α | E | TC | DP | PB |
| Shortstop | .952 | 11 | 12 | 28 | 2 | 42 | 4 | |
| Outfield | 1.000 | 1 | 3 | 0 | 0 | 3 | 0 | _ |
| Totals | .956 | 12 | 15 | 28 | 2 | 45 | 4 | |

| LEWIS' PROFFESIONAL INJURED LIST HISTORY | | | | | | | |
|--|-------------------|------------------|--|--|--|--|--|
| DATES | INJURY | LEVEL | | | | | |
| May 30-end of 2022 season | Right ACL Surgery | Minnesota | | | | | |
| May 4-end of 2021 season | Right ACL Surgery | Double-A Wichita | | | | | |



H/W: 64/206 B/T: R/R
OPENING DAY AGE: 30
BORN: 2/10/1993 in Caguas, PR
RESIDES: Cayey, PR

ACQUIRED: Trade with BAL, 8/2/22
M.L. SERVICE: 4 years, 102 days
OPTIONS USED: 3 of 3
CONTRACT STATUS: Signed thru 2023

PERSONAL: Jorge Yabiel López...Instagram: @yabiie48...wife, Karla...son, Mikael...graduated from Caguas Military Academy in Cayey, Puerto Rico...at the time he was selected in the second round of the 2011 Draft by Milwaukee, he was Puerto Rico's second-highest drafted pitcher ever, behind Luis Atilano by Atlanta in the first round (35th overall) in 2003...favorite baseball player of all time is Roberto Clemente...favorite sport other than baseball is volleyball.

CAREER HIGHLIGHTS: Named to AL All-Star team in 2022 with Baltimore...selected to pitch for Team Puerto Rico in the 2023 World Baseball Classic...spent most of professional career as starting pitcher but became full-time reliever prior to 2022 season...made major league debut September 29, 2015 with Milwaukee...in 2015, named Southern League Midseason All-Star, Southern League Postseason All-Star, Southern League Pitcher of the Year, Baseball America Minor League All-Star and Baseball America Double-A All-Star... named 2014 Futures Game selection.

POSTSEASON CAREER: Has never appeared at major league level.

2022-

- * Began season in Baltimore's bullpen.
- * Earned first save of season and second of career in second appearance April 11 vs. Milwaukee, with 1.0 scoreless inning.
- Converted career-high nine-straight save opportunities from May 23-June 24.
- Allowed just three earned runs in first 32 appearances from April 8-June 29, posting a 0.73 ERA (37.0 IP, 3 ER) in that span.
- * Did not walk a batter in career-long 12-straight appearances from May 27-June 24 (15.0 IP).
- Did not allow a home run in first 32 appearances (37.0 IP) from April 8-June 29, until a Byron Buxton walk-off, two-run homer on July 1 at Minnesota...went on to allow a home run in two-straight appearances, including a game-tying solo homer to Jorge Polanco the day after Buxton.
- Named to American League All-Star team after going 4-5, 1.62 ERA (44.1 IP, 8 ER) with 17 saves in 40 games for Baltimore pre-All-Star break...ranked sixth in AL in saves at break...appeared in the seventh inning of the ASG, pitching 0.2 perfect innings, inducing two groundouts.
- Acquired by Minnesota via trade with Baltimore August 2, in exchange for right-handed pitcher Yennier Cano and minor league pitchers
 Cade Povich, Juan Rojas and Juan Nunez...at time of trade, had allowed just nine earned runs in
 48.1 innings pitched, four of which came against the Twins.
 MLB PITCHING LEADERS
- * Earned save in first appearance with Twins August 3 vs. Detroit, pitching a scoreless ninth inning.
- Struck out 18 batters in 22.2 innings pitched for Minnesota after striking out 54 in 48.1 innings for Baltimore prior to trade...walked 14 batters with Twins, compared to 17 with Orioles.
- Held right-handed hitters to a .199 average with 45 strikeouts, compared to .218 with 27 strikeouts
 vs. left-handed hitters.
- * Ranked seventh in the AL in saves (23) and ninth in save percentage (79.3%).
- Posted a 4.8 barrel percentage, ranking in the 88th percentile in baseball...posted a 33.0 hard-hit percentage, ranking in the 86th percentile in baseball.
- * Opponents hit .132 (5-for-38) off his curveball and .188 (6-for-32) with a 37.7 whiff percentage off his slider.
- Ranked fourth in the AL and ninth in baseball in average velocity on fastball at 97.6 mph...that figured marked a 2.3 mph increase compared to 2021 (95.3 mph), the second-highest in baseball, trailing only teammate Griffin Jax (2.8 mph increase).
- * Set career-highs in games (67), saves (23) and strikeouts-per-9.0 IP (9.1).
- * Selected to pitch for Team Puerto Rico in the 2023 World Baseball Classic, marking second career selection, also 2017.

2021: Punched out Leody Taveras looking in the third inning on April 16 at Texas for the 200th strikeout of his career...pitched the 300th inning of his career on June 27 at Houston...played in his 100th-career game on Sept. 3 at New York-AL...registered the first of a career-high five quality starts on May 26 at Minnesota...had a career-long 25.2 homerless innings streak that began with two outs in the second inning on June 22 vs. Houston, and ended when he gave up a no-out solo shot to Josh Bell in the fourth inning on July 23 vs. Washington; the four-game stretch without a homer was his longest as a starter; owns two separate eight-game homerless streaks as a reliever...according to Statcast, López threw the hardest pitch by an Orioles starter this season, a 98.5 mph fastball to Juan Soto on May 21 at Washington; it was tied for the 38th-hardest pitch by any 0's pitcher this year...according to Baseball Savant, his 91.3 mph average fastball velocity ranked in the 79th percentile of all major league



OPPONENT OPS FOR RELIEVERS IN 2022

6. Jorge López, MIN

MLB PITCHING LEADERS

FASTBALL VELO INCREASE FROM 2021-22 1. Griffin Jax2.8 mph (92.6 to 95.4) 2. Jorge López.... 2.3 mph (95.3 to 97.6) 3. Ryan Helsley 2.2 mph (97.4 to 99.6) 4. Alex Cobb.......2.1 mph (92.7 to 94.8) 5. Shohei Ohtani...2.0 mph (93.7 to 95.7)

hurlers...began the season in the Orioles rotation and made a career-high 25 starts from April 5-Aug. 19; went 3-14 with a 6.35 ERA (113.1 IP, 80 ER), 54 walks, 102 strikeouts, and a .300 (136-for-454) opponent batting average...his five outings of 6.0 innings-or-more were tied with RHP Matt Harvey for the second-most on the team behind 14 such starts from LHP John Means...moved to the bullpen on Aug. 22 and made eight appearances as a reliever through Sept. 6; did not factor in a decision while posting a 2.16 ERA (8.1 IP, 2 ER) with two walks, 10 strikeouts, and a .194 (6-for-31) opponent batting average...his career-high 14 losses were tied for the fifth-most in the majors and second-most in the American League; suffered the loss in six-straight starts from June 12-July 9, the second-longest consecutive losing streak of his career...faced American League East opponents in 16 games (11 starts), going 1-7 with a 7.62 ERA (52.0 IP, 44 ER), issuing 25 walks against 47 strikeouts...placed

on the 10-day Injured List with a sprained right ankle on Sept. 7 before being transferred to the 60-day Injured List on Sept. 16, ending his season.

2020: Made nine appearances (six starts) with the Orioles after being claimed off waivers from the Kansas City Royals on Aug. 9 (made one appearance for the Royals)...made his Orioles debut with a relief appearance on Aug. 16 vs. Washington...on Sept. 4 vs. New York-AL (G2), he earned his first win as an Oriole, and his first win since Sept. 12, 2019 at Chicago-AL...in his start on Sept. 14 vs. Atlanta, he became the first Orioles pitcher to throw at least 7.0 innings in a game in 2020...led the Orioles with 30 runs allowed (27 earned) and ranked third in innings pitched (38.1) and hits allowed (43)...made six appearances (four starts) against AL East opponents, pitching to a 1-2 record with a 7.54 ERA (22.2 IP. 19 ER) with 14 strikeouts.

2019: Made the Royals' Opening Day roster for the first time and set career highs in wins (4), appearances (39), starts (18), innings (123.2), and strikeouts (109)...held right-handed batters to a .241 average (59-for-245), including a .118 average (6-for-51) over 15 appearances from June 21-Aug. 19...opened the year in the starting rotation, but went 0-6 with a 7.07 ERA (49.2 IP, 39 ER) over his first 10 starts (through 5/25); that included allowing seven earned runs over his first three starts (3.71 ERA), before pitching to an 8.31 ERA (34.2 IP, 32 ER) over his next eight outings (seven starts)...recorded a career-high 10 strikeouts in 6.0 innings on April 16 at Chicago-AL, but took the loss after allowing four runs on eight hits, including three home runs...collected eight strikeouts in 5.0 innings of relief on May 29 vs. Chicago-AL, the most strikeouts by a Royals reliever since LHP Bruce Chen (also 8) on June 28, 2014 vs. Los Angeles-AL, the only Royal with more strikeouts in a relief appearance was RHP Tom Gordon (10 in 6.2 IP) on April 12, 1989 vs. Baltimore...earned his first win of the season on June 16 at Minnesota with 2.1 innings of relief to mark his first win since Sept. 8, 2018 at Target Field, when he took a perfect game into the ninth inning...made eight of his last nine appearances as a starter, in which he went 3-2 with a 5.89 ERA (36.2 IP, 24 ER); of the 24 earned runs he allowed in those outings, 11 of them (45.8%) came in two starts, on Aug. 8 at Detroit (4 ER in 1.1 IP) and Sept. 22 (7 ER in 2.1 IP)...earned his first career save on Aug. 25 at Cleveland, recording a scoreless bottom of the 10th inning following Ryan O'Hearn's go-ahead homer in the top half...went 3-1 with a 3.00 ERA (27.0 IP, 9 ER) and .232 opponents' average (22-for-95) during a five-start stretch from Aug. 19-Sept. 17, including back-to-back wins on Sept. 6 at Miami and Sept. 12 at Chicago-AL...tossed 6.0 scoreless innings in the 3-0 win at Miami, marking his first career scoreless start.

2018: Acquired by the Kansas City Royals with OF Brett Phillips on July 28, for INF Mike Moustakas, after opening the year with the Milwaukee Brewers' organization...held opponents to a .138 average (8-for-58) with two outs, tied for 10th best in the majors (min. 60 batters faced)...started his season with Triple-A Colorado Springs, where he went 3-3 with five saves and a 5.65 ERA (28.2 IP, 18 ER) in 24 appearances...went 0-1 despite a 2.75 ERA (19.2 IP, 6 ER) in 10 relief appearances, eight of which went at least 2.0 innings, over six stints with the Brewers...optioned upon joining the Royals' organization to Triple-A Omaha where he made two appearances...earned a 5-0 win over Salt Lake on Aug. 7 with 5.2 scoreless innings and seven strikeouts, his first start of the season...recalled on Aug. 15 and made his Royals debut that night, a 6-5 loss vs. Toronto (6 ER in 4.2 IP)...earned his first major league win in 1.069 days, (9/29/15 at SD), on Sept. 2 vs. Baltimore: struck out a then-career high eight hitters over 7.0 innings in a 9-1 win...on Sept. 8 at Minnesota, a 4-1 win, he became the first Royal to take a perfect game into the ninth inning, retiring each of the first 24 batters; allowed a walk and a single to start the ninth, and was charged with a run after exiting with a career-high 8.0 innings...in the Sept. 8 start at Minnesota, opposed fellow countryman José Berríos, marking the first time two Puerto Rican-born pitchers started vs. each other since July 21, 2010, when the Angels' Joel Piñeiro opposed the Yankees' Javier Vázquez, according to Elias.

2017: Spent most of the season at Double-A Biloxi (Milwaukee), where he went 8-8 with a 4.25 ERA (103.2 IP, 49 ER) and seven saves in 39 appearances (13 starts)...made 13 of his first 14 appearances as a starter, a role in which he went 3-6 with a 4.61 ERA (66.1 IP, 34 ER)...went 5-2 with a 3.62 ERA (37.1 IP, 15 ER) in relief...named Milwaukee's Minor League Pitcher of the Month for April, going 2-1 with a 1.73 ERA (26.0 IP, 5 ER) in five starts, including a career-high tying 10 strikeouts in 6.0 scoreless innings on April 28 at Pensacola...recalled on June 29 and made one appearance with Milwaukee, pitching 2.0 innings of one-run ball on four hits with one walk in an 11-3 Brewers win at Cincinnati.

2016: Entered the year as Milwaukee's No. 2 prospect according to Baseball America, but went 3-11 with a 5.78 ERA (124.2 IP, 80 ER) in 25 outings (24 starts) between Double-A Biloxi and Triple-A Colorado Springs.

2015: Named Brewers Minor League Pitcher of the Year and Southern League Pitcher of the Year, going 12-5 with a 2.26 ERA (143.1 IP, 36 ER) in 24 starts at Biloxi...named a Southern League Mid-season and Postseason All-Star...ranked among Southern League leaders in opponents' batting average (.205, 1st), wins (12, T-1st), ERA (2.26, 2nd) and strikeouts (137, 3rd)...had his contract selected on Sept. 22 and made two starts with Milwaukee, going 1-1 with a 5.40 ERA (10.0 IP, 6 ER)...earned the 4-3 win in his major league debut on Sept. 29 at San Diego, allowing three runs on eight hits and two walks in 5.0 innings, with seven strikeouts; the 13th Brewer to start and win in his debut.

2014: Went 10-10 with a 4.58 ERA (137.2 IP, 70 ER) in 25 starts with High-A Brevard County in 2014...pitched 0.1 inning for the World Team in the SiriusXM All-Star Futures Game at Target Field in Minnesota.

2013: Spent the entire season with Low-A Wisconsin, posting a 7-8 record with a 5.23 ERA (117.0 IP, 68 ER) and 92 strikeouts.

2012: Split the season between the DSL Brewers and the AZL Brewers, going a combined 1-4 with a 5.06 ERA (48.0 IP, 27 ER) and 46 strikeouts in 12 games (six starts).

2011: Started his professional career with the AZL Brewers, making four starts and posting a 2.25 ERA (12.0 IP, 3 ER).

PROFESSIONAL: Originally selected by Milwaukee in second round (70th overall) of 2011 First-Year Player Draft...acquired by Kansas City along with OF Brett Phillips from the Brewers in exchange for INF Mike Moustakas on July 28, 2018 considerations...claimed off waivers by Baltimore on August 9, 2020...traded to Minnesota on August 2, 2022, in exchange for pitchers Yennier Cano, Cade Povich, Juan Rojas and Juan Nunez.

| | | | | | LÓF | ΈZ | 'S F | LA | YING | RE | COF | ₹D | | | | | | | |
|-------|-------------------|-------|-------|-----|-----|----|------|----|-------|-----|-----|-----|----|----|-----|-----|----|------|------|
| YEAR | CLUB | W-L | ERA | G | GS | CG | SHO | SV | IP | Н | R | ER | HR | НВ | BB | SO | WP | K/9 | BAA |
| 2011 | AZL Brewers | 0-0 | 2.25 | 4 | 4 | 0 | 0 | 0 | 12.0 | 13 | 3 | 3 | 0 | 0 | 3 | 10 | 1 | 7.5 | .265 |
| 2012 | AZL Brewers | 1-3 | 5.33 | 7 | 3 | 0 | 0 | 2 | 25.1 | 27 | 22 | 15 | 2 | 2 | 12 | 20 | 5 | 7.1 | .270 |
| | DSL Brewers | 0-1 | 4.76 | 5 | 3 | 0 | 0 | 0 | 22.2 | 22 | 14 | 12 | 0 | 4 | 10 | 26 | 2 | 10.3 | .256 |
| 2013 | Wisconsin | 7-8 | 5.23 | 25 | 22 | 0 | 0 | 2 | 117.0 | 120 | 78 | 68 | 13 | 9 | 48 | 92 | 13 | 7.1 | .264 |
| 2014 | Brevard County | 10-10 | 4.58 | 25 | 25 | 1 | 0 | 0 | 137.2 | 144 | 80 | 70 | 12 | 4 | 46 | 119 | 8 | 7.8 | .273 |
| 2015 | Biloxi | 12-5 | 2.26 | 24 | 24 | 0 | 0 | 0 | 143.1 | 105 | 37 | 36 | 9 | 3 | 52 | 137 | 13 | 8.6 | .205 |
| | MILWAUKEE | 1-1 | 5.40 | 2 | 2 | 0 | 0 | 0 | 10.0 | 14 | 6 | 6 | 0 | 1 | 5 | 10 | 1 | 9.0 | .350 |
| 2016 | Biloxi | 2-4 | 3.97 | 8 | 8 | 0 | 0 | 0 | 45.1 | 45 | 21 | 20 | 5 | 1 | 16 | 47 | 9 | 9.3 | .260 |
| | Colorado Springs | 1-7 | 6.81 | 17 | 16 | 0 | 0 | 0 | 79.1 | 101 | 66 | 60 | 12 | 5 | 55 | 66 | 11 | 7.5 | .312 |
| 2017 | Biloxi | 8-8 | 4.25 | 39 | 13 | 1 | 1 | 7 | 103.2 | 92 | 53 | 49 | 7 | 5 | 38 | 105 | 11 | 9.1 | .238 |
| | MILWAUKEE | 0-0 | 4.50 | 1 | 0 | 0 | 0 | 0 | 2.0 | 4 | 1 | 1 | 0 | 0 | 1 | 0 | 0 | 0.0 | .444 |
| 2018 | Colorado Springs | 3-3 | 5.65 | 24 | 0 | 0 | 0 | 5 | 28.2 | 33 | 23 | 18 | 3 | 2 | 10 | 23 | 4 | 7.2 | .289 |
| | MILWAUKEE | 0-1 | 2.75 | 10 | 0 | 0 | 0 | 0 | 19.2 | 16 | 6 | 6 | 1 | 0 | 13 | 15 | 1 | 6.9 | .225 |
| | Omaha | 1-0 | 4.00 | 2 | 2 | 0 | 0 | 0 | 9.0 | 8 | 4 | 4 | 2 | 0 | 1 | 11 | 0 | 11.0 | .235 |
| | KANSAS CITY | 2-4 | 6.35 | . 7 | 7 | 0 | 0 | 0 | 34.0 | 41 | 24 | 24 | 5 | 1 | 9 | 23 | 2 | 6.1 | .297 |
| 2019 | KANSAS CITY | 4-9 | 6.33 | 39 | 18 | 0 | 0 | 1 | 123.2 | 140 | 94 | 87 | 27 | 10 | 42 | 109 | 6 | 7.9 | .286 |
| 2020 | KANSAS CITY | 0-0 | 27.00 | 1 | 0 | 0 | 0 | 0 | 0.2 | 3 | 2 | 2 | 0 | 0 | 0 | 0 | 0 | 0.0 | .600 |
| 2020 | BALTIMORE | 2-2 | 6.34 | 9 | 6 | 0 | 0 | 0 | 38.1 | 43 | 30 | 27 | 7 | 3 | 12 | 28 | 4 | 6.6 | .287 |
| 2021 | BALTIMORE | 3-14 | 6.07 | 33 | 25 | 0 | 0 | 0 | 121.2 | 142 | 83 | 82 | 21 | 10 | 56 | 112 | 9 | 8.3 | .293 |
| 2022 | BALTIMORE | 4-6 | 1.68 | 44 | 0 | 0 | 0 | 19 | 48.1 | 30 | 15 | 9 | 3 | 4 | 17 | 54 | 2 | 10.1 | .174 |
| | MINNESOTA | 0-1 | 4.37 | 23 | 0 | 0 | 0 | 4 | 22.2 | 23 | 11 | 11 | 1 | 3 | 14 | 18 | 3 | 7.2 | .271 |
| Minor | League Totals | 45-49 | 4.41 | 180 | 120 | 2 | 1 | 16 | 724.0 | 710 | 401 | 355 | 65 | 35 | 291 | 656 | 77 | 8.2 | .257 |
| | can League Totals | 15-36 | 5.59 | 156 | 56 | 0 | 0 | 24 | 389.1 | 422 | 259 | 242 | 64 | 31 | 150 | 344 | 26 | 8.0 | .277 |
| | nal League Totals | 1-2 | 3.69 | 13 | 2 | 0 | 0 | 0 | 31.2 | 34 | 13 | 13 | 1 | 1 | 19 | 25 | 2 | 7.1 | .283 |
| Major | League Totals | 16-38 | 5.45 | 169 | 58 | 0 | 0 | 24 | 421.0 | 456 | 272 | 255 | 65 | 32 | 169 | 369 | 28 | 7.9 | .277 |

| | | LÓPEZ'S | CAREE | R FIELDII | NG RECO | RD | | |
|----------|------|---------|-------|-----------|---------|----|----|----|
| POSITION | PCT | G | P0 | Α | E | TC | DP | PB |
| Pitcher | .972 | 169 | 22 | 47 | 2 | 71 | 4 | _ |

| | | LOP | EZ' | S B | ATT | ING | RE | COR | D | | | | | | | |
|---------|------|-----|-----|-----|-----|-----|----|-----|----|----|-----|----|----|----|------|------|
| BATTING | AVG | AB | R | Н | 2B | 3B | HR | RBI | SH | SF | HBP | BB | SO | SB | OBP | OPS |
| Career | .143 | 7 | 1 | 1 | 1 | 0 | 0 | 2 | 2 | 0 | 0 | 0 | 4 | 0 | .143 | .429 |

| | LOPEZ'S ALL-STAR RECORD | | | | | | | | | | | | | | | | | | |
|------|-------------------------|-----|------|---|----|----|-----|----|-----|---|---|----|----|----|----|----|----|-----|------|
| YEAR | HOST | W-L | ERA | G | GS | CG | SHO | SV | IP | Н | R | ER | HR | HB | BB | SO | WP | K/9 | BAA |
| 2022 | Los Angeles-NL | 0-0 | 0.00 | 0 | 0 | 0 | 0 | 0 | 0.2 | 0 | 0 | 0 | 0 | 0 | 0 | 0 | 0 | 0.0 | .000 |

| | | L | ÓPE: | Z'S | WOI | RLD | BA: | SEE | BALL | CL | ASS | IC F | REC | ORD | | | | | |
|------|-------------|-----|------|-----|-----|------|-----|-----|------|----|-----|------|-----|-----|----|----|----|-----|-----|
| YEAR | CLUB | W-L | ERA | G | GS | CG S | НО | SV | IP | Н | R | ER | HR | HB | BB | SO | WP | K/9 | BAA |
| 2017 | Puerto Rico | 1-0 | 3.86 | 2 | 2 | 0 | 0 | 0 | 7.0 | 6 | 3 | 3 | 0 | 0 | 4 | 6 | 0 | 7.7 | |

| LÓPEZ'S PRO | FESSIONAL INJURED LIST HIS | TORY |
|--------------------------------|----------------------------|-----------|
| DATES | INJURY | LEVEL |
| September 7-end of 2021 season | Sprained Right Ankle | Baltimore |
| August 10-15, 2020 | COVID IL | Baltimore |

| PLAYER | POSITION | TEAM |
|-------------------|----------|-------------|
| José De León | RHP | Puerto Rico |
| Edouard Julien | INF | Canada |
| Jorge López | RHP | Puerto Rico |
| | RHP | |
| Carlos Luna | RHP | Panama |
| | LHP | |
| Emilio Pagán | RHP | Puerto Rico |
| | RHP | |
| Christian Vázquez | | Puerto Rico |

B/T: 1 /R H/W: 6-4/214 **OPENING DAY AGE: 27** BORN: 3/7/1996 in Cabimas, Venezuela RESIDES: Cabimas, Venezuela

ACQUIRED: Trade with MIA, 1/20/23 M.L. SERVICE: 4 years, 93 days OPTIONS USED: 1 of 3 CONTRACT STATUS: Signed thru 2023

PERSONAL: Pablo Jose López Serra...Twitter: @pablojoselopez...Instagram: @jplopezserra...has dog named Bennie, who has an Instagram account: @bennielopez49...both his mother and father were doctors; was accepted into medical school at the age of 16, but opted to pursue his baseball career...López spoke four languages when he graduated high school: Spanish, English, Italian and Portuguese...his English and Spanish remain fluent, but in the years since graduating he has lost some of his Italian and Portuguese skills...participated in 2023 TwinsFest at Target Field in January.

CAREER HIGHLIGHTS: Twins are third organization (Seattle - 2013-17 and Miami - 2018-22)...selected to pitch for Team Venezuela in the 2023 World Baseball Classic...NL Pitcher of the Month in April 2022...489 career strikeouts with Miami are 11th on the club's all-time list...became 16th pitcher in Marlins history to reach 500.0 innings pitched in 2022...set a major league record with nine consecutive strikeouts to start a game on July 11, 2021 against Atlanta...2020 Marlins Charlie Hough Good Guy Award winner... made major league debut on June 30, 2018 vs. New York-NL and earned first career victory...2018 Southern League All-Star.

CAREER HIGHS IP: 8.0, 2x, last 5/7/22 at SD SO: 11, 2x, last 7/27/22 at CIN Walks: 5, 8/26/18 vs. ATL CG: - -Low-Hit CG: - -Win-Streak: 4. 7/11/21-4/27/22

POSTSEASON CAREER: Made one Postseason start for Miami in 2020...started Game 2 of the Division Series against Atlanta...worked 5.0 innings, allowing three hits and two runs while striking out seven and was dealt the loss.

- * Opened season as Marlins' number two starter behind the season's eventual NL Cy Young Award winner Sandy Alcantara...made first start on April 9 at San Francisco, allowing one run on three hits in 5.0 innings pitched
- * Named the NL Pitcher of the Month for April, going 3-0 with a 0.39 ERA and 23 strikeouts in 23.1 innings...became the 12th pitcher in Major League Baseball history to allow one run or less in his first four starts of the season while pitching at least 20.0 innings...did not allow more than four hits through his first four starts and pitched at least 5.0 innings in all of those outings...the 0.39 ERA through first four starts marked the lowest in Marlins club history.
- Pitched 8.0 scoreless innings on May 7 at San Diego to match his career-high, done once before on June 8, 2021 vs. Colorado.
- Set a career-high with 11 strikeouts on May 13 vs. Milwaukee, which he matched again on July 26 at Cincinnati
- * Took a no-decision in his final start on October 2 at Milwaukee, but tossed 7.0 scoreless innings and allowed just two hits...first outing of 7.0 innings-or-more since July 26 at Cincinnati.
- Surpassed the 500.0 career innings pitched mark on September 27 at New York-NL, becoming 16th pitcher in Marlins history to reach 500.0 innings.
- ▼ Pitched 7.0 innings-or-more eight times, going 4-1 in those outings with a 1.58 ERA (57.0 IP, 10 ER)...six of these eight outings came before the All-Star break.
- Went 6-5 with a 3.00 ERA (93.0 IP. 31 ER) on the road vs. a 4-5 record and 4.55 ERA (87.0 IP. 44 ER) at home.
- Tied for team-lead in starts (32) and ranked second in innings pitched (180.0), wins (10) and strikeouts (174)...set career-highs in starts, innings pitched, wins and strikeouts.
- Finished season with 489 career strikeouts, which ranked 11th in Marlins history, trailing Brad Penny (583).
- With 10 wins, he and Sandy Alcantara marked the first pair of Marlins starters to win at least 10 games since Dan Straily and José Ureña in 2017.
- Made 21 starts in which he pitched 5.0-plus innings and allowed five-or-less hits, tied with Milwaukee's Corbin Burnes for the second-most such starts in the NL, behind Arizona's Zac Gallen and Los Angeles-NL's Julio Urías, who each had 23...second-most such starts in club history, behind José Fernández (22) in 2013.
- Selected to pitch for Team Venezuela in the 2023 World Baseball Classic, marking first career appearance.

2021: Spent fourth major league season with Miami...started the final game of the year after missing the second half of the season with right rotator cuff strain...allowed more than two runs in a game just three times...held opponents to one run-or-less in 10 of his 20 starts and two runs-or-less in 15 of his 18 starts (including 6 outings where he did not allow an earned run)...set a major league record with nine consecutive strikeouts to start a game on July 11 against Atlanta; nine strikeouts were also a career-high...set career-high with 8.0 innings pitched against Colorado at loanDepot park on June 8, allowing five hits and two runs with eight strikeouts...in his last 12 starts after May 16, went 5-2 with a 3.07 ERA, striking out 72 batters over 58.2 innings.

| NL PITCHING LEAD | DERS |
|-----------------------------|---------|
| K/9.0 IP SINCE 2021 (MIN 27 | 5.0 IP) |
| 1. Corbin Burnes | 11.6 |
| 2. Max Scherzer | 11.3 |
| 3. Brandon Woodruff | 10.9 |
| 4. Aaron Nola | 10.7 |
| 5. Charlie Morton | 10.6 |
| 6. Tyler Mahle | 10.3 |
| 7. Zack Wheeler | 10.1 |
| 8. Yu Darvish | |
| 9. Zac Gallen | 9.8 |
| 10. Joe Musgrove | 9.6 |
| 11. Pablo López | 9.2 |

VENEZUELAN SENSATION

Pablo grew up in Cabimas, Venezuela, which is on the north-west side of the country. Pablo told writers during an introductory zoom press conference in January that he grew up idolizing Twins Hall of Famer Johan Santana, claiming, "Every Venezuelan kid grew up a Johan Santana fan. I have vivid memories of watching him as a vounester in a Twins uniform."

2020: Led Marlins in innings, starts, wins and strikeouts...started the Marlins first game back after an eight-day quarantine...worked 5.0 scoreless innings, allowed two hits, and tied a career-high with seven strikeouts in Baltimore on August 4...set a new career high in strikeouts with eight in 6.0 innings against Atlanta on August 14...after a four-game losing streak and the Marlins magic number sitting at three with four games to play, Lopez sat through an hour and 38-minute rain delay and threw 5.0 shutout innings, striking out six against Atlanta in his final start of the regular season on September 24...won his final three starts of the season from September 14-24...combined to go 3-0 with a 1.58 ERA and 19 strikeouts in 17.1 innings...one of only five players with INF Jeus Aguilar, INF Brian Anderson, RHP Brandon Kintzler and RHP Brad Boxberger to spend the entire season on the active roster..was the first Marlin to make two starts in 2020...Miami became the first team in MLB history to play their first nine games of the season and not have a pitcher make more than one start, (Sandy Alcantara, Caleb Smith, Robert Dugger, Pablo López, Elieser Hernandez, Josh A. Smith, niel Castano)...the previous record of eight was held by the 1904 Philadelphia Phillies, who started

Jordan Yamamoto, Humberto Mejía and Daniel Castano)...the previous record of eight was held by the 1904 Philadelphia Phila

2019: Made just 21 starts after missing over two months on the Injured List with a right shoulder strain...his 2.19 BB/9 ratio this season was the 13th-lowest in Marlins franchise history (min. 21 games started)...posted a 3-3 record with a 3.39 ERA (63.2 IP, 24 ER), a .229 opponent batting average and 54 strikeouts in 11 starts at loanDepot park, compared to 2-5 with a 7.36 ERA (47.2 IP, 39 ER), a .299 opponent batting average and 41 strikeouts in 10 road starts...his ERA at loanDepot park was the 12th-best (min. 11 games started) by a Marlin since the venue opened in 2012...allowed career highs in hits (10) and runs (10) in an 11-2 loss on May 10 at Citi Field, then bounced back with best outing of his career, also against the New York Mets, on May 18 at loanDepot park, shutting them out over a career-best 7.0 innings, allowing just one hit and tying his career high with seven strikeouts...on June 4 at Milwaukee, he scattered three hits and a walk, with seven strikeouts, across 6.0 shutout innings in a 16-0 victory...it

LET'S GET MARRIED

After being together for six years, Pablo and his wife, Kaylee, got married on April 18, 2022, a Marlins off-day in the middle of a seven-game homestand. The couple drove up to West Palm Beach (FL) and got married at the courthouse there and took their wedding photos in and around West Palm Beach Kaylee's dress was made by her grandmother.

was just the seventh time in club history that a starter has been in the game for 15+ runs of support (team record is 18)...on September 11 vs. Milwaukee, issued a season-high four walks, snapping a streak of eight-straight starts allowing one-or-fewer walks...the stretch was tied for the fourth-longest streak by a starter in club history, behind Ricky Nolasco (13), Dan Straily (9) and Justin Nicolino (9)...in 10 starts with Miami, went 2-4 with a 4.14 ERA (58.2 IP, 27 ER)...in addition, made 12 starts between Double-A Jacksonville and Triple-A New Orleans, combining on 2-3 record, 1.44 ERA (62.1 IP, 10 ER) and .196 (46-for-235) opponent average.

LÕPEZ M.D.

Pablo's parents were both doctors when he was growing up and he envisioned following in their footsteps. His parents pushed him to get good grades to get into medical school. He did get accepted but within that same month he got a contract offer from the Seattle Mariners and chose baseball.

2018: Began season at Jacksonville, making eight starts with a 1-2 record and 0.62 ERA (43.2 IP, 3 ER)...earned Southern League All-Star honors, but did not participate in the game due to promotion to Triple-A New Orleans on June 6...recalled by Miami on June 30 and made major league debut that night against the New York Mets...limited New York to two runs on six hits and a walk (intentional), while striking out five over 6.0 innings...at the time of promotion, ranked sixth among all full season minor league pitchers in ERA (1.44) and WHIP (0.93), and 12th in opponent batting average...became 12th starter in Marlins history to earn a win in major league debut...the night before his debut, Sandy Alcantrar made his first career major league start and also earned a win...became first set of teammates to earn wins in their first career starts in consecutive days since April 9-10, 2012, when Yu Darvish and Neftali Feliz each made

their first career starts with the Rangers...the last National League team to have such a duo was the Reds on April 15-16, 1967 with Gary Nolan and Mel Queen (per Stats LLC)...recorded first major league hit on July 10 vs. Milwaukee, a single to left field off Jhoulys Chacín...appeared as a pinch-hitter twice...in his final pinch-hit appearance, on July 15 vs. Philadelphia, he singled, marking Miami's first pinch-hit by a pitcher since a two-run double by José Fernández on July 1, 2016 at Atlanta.

2017: Spent season at High-A level in Seattle and Miami organizations, making 19 appearances (18 starts) for Modesto Nuts to start season and 8 appearances (6 starts) for Jupiter Hammerheads following July 20 trade...set career highs with 8.0 innings pitched and nine strikeouts on July 7 at San Jose, allowing just one run on two hits and picking up final win in Seattle organization...made Jupiter debut on July 26 vs. Florida, allowing 2 runs on 7 hits and a walk over 6.0 innings, with 6 strikeouts.

2016: Spent season with Low-A Clinton (Seattle)...made 17 appearances (13 starts), going 6-1, 1.88 ERA (71.2 IP, 15 ER) in his starts...tossed at least 6.0 innings in eight of his starts.

2015: Returned from right elbow surgery in late June and made 12 appearances for the AZL Mariners...had second-lowest walks-per-9.0 innings rate among AZL relievers (0.98).

2014: Missed season following Tommy John surgery on November 11, 2013.

2013: Made professional debut with Venezuelan Summer League Mariners on May 23 vs. VSL Detroit...finished campaign second in VSL in WHIP (0.93) and opponent average (.209), and fourth in wins and ERA...picked up first career win in his second start, on May 29 vs. VSL Tampa Bay, tossing 5.0 shutout innings (1 hit, 4 strikeouts).

PROFESSIONAL: Originally signed by Seattle as international free agent on July 4, 2013; signed by scouts Bob Engle and Emilio Carrasquel...acquired by Miami along with outfielder Brayan Hernandez, right-handed pitcher Brandon Miller, and right-handed pitcher Lukas Schiraldi from Seattle in exchange for right-handed pitcher David Phelps on July 20, 2017.

FOR THE LOVE OF THE GAME

Pablo's father introduced him to baseball. His dad played amateur ball when he was in college in Venezuela. He was also Pablo's coach, taking him to train/practice and often taking him to watch Winter Ball games. When Pablo reached 14-15 years old, his dad asked him if he wanted to pursue a baseball career. His dad told him that if he went that route, he would have to sacrifice a lot and work the hardest he's ever worked in his life. Pablo did so while also prepping for a college education as a back-up olan.

| | | LÓPEZ'S | S CAREEI | R FIELDII | NG RECO | RD | | |
|----------|------|---------|----------|-----------|---------|----|----|----|
| POSITION | PCT | G | P0 | Α | E | TC | DP | PB |
| Pitcher | .966 | 94 | 41 | 44 | 3 | 88 | 6 | |

| | | | | | LÓF | PΕΖ | 'S P | LA | YING | RE | COR | RD. | | | | | | | |
|-------|---------------|-------|------|----|-----|-----|------|------|-----------|--------|-----|-----|----|-----|-----|-----|----|------|------|
| YEAR | CLUB | W-L | ERA | G | GS | CG | SHO | SV | IP | Н | R | ER | HR | НВ | BB | SO | WP | K/9 | BAA |
| 2013 | VZL Mariners | 7-1 | 2.57 | 12 | 12 | 0 | 0 | 0 | 66.2 | 51 | 25 | 19 | 2 | 5 | 11 | 38 | 5 | 5.1 | .209 |
| 2014 | | | | | | | II. | JURE | D - DID N | OT PIT | CH | | | | | | | | |
| 2015 | VZL Mariners | 2-1 | 3.13 | 12 | 3 | 0 | 0 | 0 | 37.1 | 37 | 20 | 13 | 1 | 3 | 6 | 26 | 3 | 6.3 | .248 |
| 2016 | Clinton | 7-1 | 2.13 | 17 | 13 | 0 | 0 | 0 | 84.1 | 68 | 22 | 20 | 4 | 3 | 9 | 56 | 3 | 6.0 | .219 |
| 2017 | Modesto | 5-8 | 5.04 | 19 | 18 | 0 | 0 | 0 | 100.0 | 113 | 63 | 56 | 6 | 2 | 13 | 89 | 7 | 8.0 | .279 |
| | Jupiter | 0-3 | 2.18 | 8 | 6 | 0 | 0 | 0 | 45.1 | 42 | 13 | 11 | 0 | 5 | 7 | 32 | 3 | 6.4 | .251 |
| 2018 | Jacksonville | 1-2 | 0.62 | 8 | 8 | 0 | 0 | 0 | 43.2 | 30 | 6 | 3 | 3 | 1 | 8 | 51 | 3 | 10.5 | .184 |
| | New Orleans | 1-1 | 3.38 | 4 | 4 | 0 | 0 | 0 | 18.2 | 16 | 9 | 7 | 3 | 3 | 4 | 15 | 2 | 7.2 | .222 |
| | MIAMI | 2-4 | 4.14 | 10 | 10 | 0 | 0 | 0 | 58.2 | 56 | 28 | 27 | 8 | 4 | 18 | 46 | 2 | 7.1 | .252 |
| 2019 | Jacksonville | 0-3 | 21.6 | 3 | 3 | 0 | 0 | 0 | 5.0 | 13 | 12 | 12 | 3 | 1 | 4 | 6 | 2 | 10.8 | .464 |
| | New Orleans | 0-0 | 1.93 | 2 | 2 | 0 | 0 | 0 | 9.1 | 10 | 3 | 2 | 0 | 0 | 3 | 10 | 0 | 9.6 | .278 |
| | MIAMI | 5-8 | 5.09 | 21 | 21 | 0 | 0 | 0 | 111.1 | 111 | 64 | 63 | 15 | -11 | 27 | 95 | 6 | 7.7 | .261 |
| 2020 | MIAMI | 6-4 | 3.61 | 11 | 11 | 0 | 0 | 0 | 57.1 | 50 | 27 | 23 | 4 | 2 | 18 | 59 | 0 | 9.3 | .230 |
| 2021 | Jacksonville | 0-0 | 0.00 | 2 | 2 | 0 | 0 | 0 | 5.0 | 1 | 0 | 0 | 0 | 1 | 0 | 5 | 0 | 9.0 | .067 |
| | MIAMI | 5-5 | 3.07 | 20 | 20 | 0 | 0 | 0 | 102.2 | 89 | 37 | 35 | 11 | 7 | 26 | 115 | 3 | 10.1 | .233 |
| 2022 | MIAMI | 10-10 | 3.75 | 32 | 32 | 0 | 0 | 0 | 180.0 | 157 | 78 | 75 | 21 | 8 | 53 | 174 | 4 | 8.7 | .234 |
| Minor | League Totals | 23-20 | 3.10 | 87 | 71 | 0 | 0 | 0 | 415.1 | 381 | 173 | 143 | 22 | 24 | 65 | 328 | 28 | 7.1 | .240 |
| Major | League Totals | 28-31 | 3.94 | 94 | 94 | 0 | 0 | 0 | 510.0 | 463 | 234 | 223 | 59 | 32 | 142 | 489 | 15 | 8.6 | .242 |

| | | | | LÓP | EZ' | S DI | VIS | ION | SER | IIES | RE | COF | RD | | | | | | |
|------|----------|-----|------|-----|-----|------|-----|-----|-----|------|----|-----|----|----|----|----|----|------|------|
| YEAR | OPPONENT | W-L | ERA | G | GS | CG | SHO | SV | IP | Н | R | ER | HR | HB | BB | SO | WP | K/9 | BAA |
| 2020 | Atlanta | 0-1 | 3.60 | 1 | 1 | 0 | 0 | 0 | 5.0 | 3 | 2 | 2 | 2 | 0 | 0 | 7 | 0 | 12.6 | .158 |

| | | LÓP | EZ' | S B | ATT | ING | RE | COR | PD . | | | | | | | |
|---------|------|-----|-----|-----|-----|-----|----|-----|------|----|-----|----|----|----|------|------|
| BATTING | AVG | AB | R | Н | 2B | 3B | HR | RBI | SH | SF | HBP | BB | SO | SB | OBP | OPS |
| Career | .131 | 84 | 4 | 11 | 4 | 0 | 0 | 3 | 4 | 0 | 0 | 1 | 44 | 0 | .141 | .320 |

| LÓPEZ'S | PROFESSIONAL INJURED L | IST HISTORY |
|--------------------------------|---------------------------|-----------------------|
| DATES | INJURY | LEVEL |
| July 14-end of 2021 season | Right Rotator Cuff Strain | Miami |
| June 16-August 26, 2019 | Right Shoulder Strain | Miami |
| September 1-end of 2018 season | Right Shoulder Strain | Miami |
| April 5-21, 2018 | Right Elbow Contusion | Double-A Jacksonville |





H/W: 6-2/195 B/T: R/R
OPENING DAY AGE: 34
BORN: 4/11/1988 in Osaka, Japan
RESIDES: Tokyo, Japan

ACQUIRED: Trade with LAD, 2/10/20
M.L. SERVICE: 7 years
OPTIONS USED: 0 of 3
CONTRACT STATUS: Signed thru 2023

PERSONAL: Kenta Maeda (pronounced mah-EH-da)...Instagram: @18_maeken...wife, Saho...the couple has a daughter and a son...nickname is "Maeken," a merger of his first and last names...when he first came up playing in Japan, there were five players named Kenta on his team, and he needed to distinguish himself; "Maeken" is also the name of a famous Japanese comedian...pitched for Team Japan in the 2015 World Baseball Softball Confederation (WBSC) Premier12 tournament and the 2013 World Baseball Classic, where he was selected to the All-Tournament team...is famous in Japan for his inability to draw and sells apparel with his drawings on it; the proceeds benefit first responders and medical personnel in Japan fighting the COVID-19 pandemic...favorite player growing up was Ichiro Suzuki; Maeda had the privilege of facing him in 2016 in his MIB rookie season with Los Angeles-NL and struck him out the first time (held him to 1-for-6 lifetime)...uses Japanese interpreter Daichi Sekizaki...if he wasn't a baseball player, he would be a teacher...participated in 2023 TwinsFest at Target Field.

CAREER HIGHLIGHTS: Missed entire 2022 season recovering from Tommy John surgery on right elbow... named starting pitcher on 2020 All-MLB Second Team...finished second to Cleveland's Shane Bieber (unanimous) in 2020 AL Cy Young Award Voting with 92 total voting points (18 second place, four third

IP: 8.1, 5/10/17 vs. PIT
S0: 13, 7/10/16 vs. SD
Walks: 5, 2x, last 6/29/21 at CWS
CG: -Low-Hit CG: -Win-Streak: 5, 2x, last 7/78/13/17

CAREER HIGHS

place, two fourth place and four fifth place)...named 2020 Joseph W. Haynes Award winner for Twins Pitcher of the Year, an award voted on by the Twin Cities Chapter of the BBWAA...made the start in Game 1 of AL Wild Card Series vs. Houston September 29, 2020...his cap from the game was donated to the National Baseball Hall of Fame and Museum, since he threw the first official pitch of the adjusted playoff format...pitched 8.0 no-hit innings August 18, 2020 at Target Field against Milwaukee before the bid was broken up in the ninth by Eric Sogard's leadoff single and became just the third pitcher in Twins/Senators history to strike out at least 12 hitters and allow one-or-fewer hits (also Eric Milton, 9/11/1999 vs. Anaheim; Walter Johnson, 5/23/1924 vs. Chicago-AL)...set Twins record with eight-straight strikeouts from the third to fifth innings August 18, 2020 vs. the Brewers, falling one shy of the AL record (accomplished by many), and two shy of Tom Seaver's (NYM) MLB record of 10...previous Twins high of seven was held by Jim Merritt (7/21/1966 vs. Washington) and Francisco Liriano (6/11/2010 vs. Atlanta)...picked up 150th career win as a professional September 23, 2020 vs. Detroit (includes MLB and NPB totals)...in 2020, set a Twins/Senators franchise record for strikeouts-per-9.0 innings pitched at 10.80, passing Johan Santana's 2004 mark of 10.46...in 2020, became the third Japanese-born player in Twins franchise history, after Micheal Nakamura (2003) and Tsuyoshi Nishioka (2011-12)...recorded his first career save in his first career relief appearance June 9, 2017 (4.0 IP, 3 H, 1 ER, 6 K)...his 16 wins in 2016 were the second-most wins ever by a Los Angeles-NL rookie, behind only Rick Sutcliffe (17-10, 1979), and tied for the second most ever in a single season by a Japanese pitcher...led qualifying MLB rookie starting pitchers in starts (32), wins (16), opponents' batting average (.229), WHIP (1.14), innings pitched (175.2) and strikeout-to-walk ratio (3.58)...made his MLB debut April 6, 2016 at San Diego, earning the win with 6.0 scoreless innings and hitting a solo homer in his second big league at-bat...named to the 2016 Baseball America Major League All-Rookie Team, and finished third in the NL Rookie of the Year voting.

POSTSEASON CAREER: Is 2-1, 2.87 ERA (37.2 IP, 12 ER) in 25 career Postseason games (4 starts), with 44 strikeouts and a 10.5 K/9.0 IP...his 25 career Postseason games are third most among Japanese-born players in major league history, behind Hideki Matsui (56) and So Taguchi (30)... 2020: Made the start in Game 1 of AL Wild Card Series vs. Houston September 29, pitching 5.0 scoreless innings with two hits allowed, three walks and five strikeouts in a Twins 4-1 defeat...his cap from the game was donated to the National Baseball Hall of Fame and Museum, since he threw the first official pitch of the adjusted playoff format...2019: Made four scoreless relief appearances for Los Angeles-NL in the NLDS, allowing one hit and striking out seven batters in 4.2 innings...2018: Posted a 4.05 ERA (6.2 IP, 3 ER) in eight relief outings for the Dodgers... struck out 10 batters, including five in 2.0 innings of relief in Game 3 of the World Series vs. Boston...2017: Went 2-0 with a 0.84 ERA (10.2 IP, 1 ER) in nine relief appearances across three rounds of Postseason play...his ERA tied for second lowest among all pitchers that Postseason (min. 10.0 IP)...2016: Started thrice for Los Angeles-NL in the NLDS and NLCS, posting a 6.75 ERA (10.2 IP, 8 ER), with seven walks and 12 strikeouts.

2022

 Missed entire season recovering from Tommy John surgery on right elbow, a procedure he had in September 2021...spent the summer at the Twins spring training facility in Fort Myers, FL, with occasional visits to Minneapolis.

2021: Was the Twins' Opening Day starter April 1 at Milwaukee, allowing two runs (1 earned) on six hits in 4.1 innings pitched with two walks and five strikeouts in a Twins 6-5, 10-inning defeat....it was his sixth career professional Opening Day start, first in MLB (2010-12, 2014-15 with the Hiroshima Toyo Carp of the Japan Central League)...became the sixth Japanese-born pitcher in MLB history to make an Opening Day start, first for the Twins...the others are: Masahiro Tanaka (4x), Hideo Nomo (3x), Yu Darvish (1x), Hiroki Kuroda (1x) and Daisuke Matsuzaka (1x)... earned first win of season in second start April 7 at Detroit, allowing two runs on seven hits in 6.0 innings pitched, with one walk and six strikeouts in a Twins 3-2 victory...tied career high with seven earned runs allowed in 3.0 innings pitched (3 HR) April 21 at Oakland...matched that figure again on June 29 at Chicago-AL (4.2 IP)...placed on 10-day Injured List with a right

NEVER MESS WITH A WINNING STREAK

Kenta was rehabbing his reconstructed elbow in Fort Myers, Florida during most of 2022. He visited the Twins when they traveled to Tampa Bay for a three-game series from April 29-May 1, 2022. The Twins entered the series with a seasonlong seven-game winning streak and lost game one against the Rays 6-1. After the loss, Maeda left a note on the dugout wall saying, "I'm sorry for snapping the winning streak. I will not be in the dugout today." The Twins won, 9-1, the following day.

adductor strain May 23...made one rehab start with Triple-A St. Paul on June 9, allowing one run on one hit in 4.0 innings pitched...reinstated June 14...recorded season-high 10 strikeouts ++July 4 at Kansas City, pitching 6.0 shutout innings with two hits allowed...marked his seventh career double-digit strikeout total and second as a Twin...recorded 800th career strikeout in the second game of the doubleheader July 17 at Detroit, fanning Akil Baddoo in the fifth inning...pinch-ran for the fourth time in career July 26 vs. Detroit and scored the winning run on a Max Kepler walk-off single in a Twins 6-5, 10-inning victory...became first Twins pitcher to pinch run and score since Pat Mahomes scored the game-winning run in the bottom of the 12th August 9, 1994 vs. Boston...went 1-1, 2.15 ERA (29.1 IP, 7 ER) with six walks, 36 strikeouts and a .176 (18-for-102) opponent batting average in five July starts...ranked tied for eighth in the AL in strikeouts for the month...recorded 28th career hit (first as a Twin), singling off Tyler Mahle August 3 at Cincinnati...was the last hit by a Twins pitcher in the non-designated hitter NL-rules era...exited August 21 start at New York-AL after 4.1 innings due to right forearm tightness and was placed on the 10-day Injured List August 23...had Tommy John surgery on right elbow in Dallas, TX September 1...transferred to 60-day Injured List that same day...transferred to 60-day IL again in spring training March 20, 2022 opening a roster spot for free agent right-handed pitcher Joe Smith.

QUICK HITS ON KENTA

Favorite offseason activity: Golfing Most influential person in life: Ichiro Suzuki What other sport would you play: Soccer Favorite food to make: Pasta Favorite vacation destination: Hawaii Favorite opposing ballpark: Dodger Stadium Go-to pregame meal: Rice 2020: Began the season as Minnesota's No. 3 starter, making his Twins debut July 26 at Guaranteed Rate Field against the White Sox...earned the win in a 14-2 Twins victory, after throwing 5.0 innings and allowing two earned runs on four hits, one walk and six strikeouts...went 1-0, 3.60 ERA (5.0 IP, 2 ER) in one July start, 3-1, 2.39 ERA (37.2 IP, 10 ER) in six August starts and 2-0, 3.00 ERA (24.0 IP, 8 ER) in four September starts...pitched 8.0 no-hit innings August 18 at Target Field against Milwaukee before the bid was broken up in the ninth by Eric Sogard's leadoff single...marked the longest no-hid of career...retired 21 consecutive batters, the most by a Twin that season...became just the third pitcher in Twins/Senators history to strike out at least 12 hitters and allow one-or-fewer hits (also Eric Milton, 9/11/1999 vs. ANA; Walter Johnson, 5/23/1924 vs. CWS)...also August 18 set Twins record with eight-straight strikeouts from the third to fifth innings...fell one shy of the American League record (accomplished by many), and two shy of Tom Seaver's (NYM) MLB record of 10...previous Twins high

of seven was held by Jim Merritt (7/21/1966 vs. WAS) and Francisco Liriano (6/11/2010 vs. ATL)...retired 18 consecutive batters for the second time in 2020 September 5 vs. Detroit (previously on 8/18)...worked at least 5.0 innings and allowed three or fewer runs in each of his 11 starts on the season...finished the season with at least seven strikeouts in each of his last seven starts...only longer streaks in Twins history belong to Johan Santana (10 games, 6/3-7/22/2004) and Tom Hall (8 games, 9/10/1970-4/18/1971)...went 3-0, 1.91 ERA (33.0 IP, 7 ER) in five home starts and 3-1, 3.48 ERA (33.2 IP, 13 ER) in six road starts...held righties to a .149 batting average (15-for-101) and .484 OPS; lefties to .182 (25-for-137) with .525 OPS...picked up 150th career win as a professional September 23 vs. Detroit...went 97-67 in Nippon Professional Baseball (2008-2015) and finished the year 53-36 in Major League Baseball (2016-21)...at .168, finished with the lowest single-season opponents' batting average as a starting pitcher in team history (min. 10 GS)...led club in strikeouts (80), starter ERA (2.70), wins (6, w/ Randy Dobnak) and innings pitched (66.2), while ranking second in starts (11)...finished first among American League pitchers in WHIP (0.75), second in opponent batting average (.168) and OPS (.508), fifth in ERA and seventh in strikeouts...set a Twins/Senators franchise record for strikeouts-per-9.0 innings pitched at 10.80, passing Johan Santana's 2004 mark of 10.46...made the start in Game 1 of AL Wild Card series vs. Houston September 29, pitching 5.0 scoreless innings with two hits allowed, three walks and five strikeouts in a Twins 4-1 defeat...his cap from the game was donated to the National Baseball Hall of Fame and Museum, since he threw the first official pitch of the adjusted playoff format...named Joseph W. Haynes Award winner for Twins Pitcher of the Year, an award voted on by the Twin Cities Chapter of the BBWAA...finished second to Cleveland's Shane Bieber (unanimous) in AL Cy Young Award Voting with 92 total voting points (18 second place, four third place, two fourth place and four fifth place)...was a finalist for the Gold Glove Award along with Los Angeles-AL's Griffin Canning and Cleveland's Zach Plesac (Canning won)...named starting pitcher on All-MLB Second Team.

2019: Recorded his third career double-digit win season, going 10-8 with a 4.04 ERA (153.2 IP, 69 ER) in 37 games (26 starts) for Los Angeles-NL... fanned 169 batters, his most since 2016 (179 K)...one of two pitchers with 10 starts and 10 relief appearances (min. 150.0 IP), with Andrew Cashner (42 G/23 GS)...struck out season-high 12 batters on May 15 vs. San Diego, keeping the Padres scoreless through 6.2 innings before garnering the win...made final start of the season on August 27 at San Diego; totalled 137.0 IP, a 4.14 ERA and 147 strikeouts in starting nods...pitched in relief exclusively during September, going 2-0 with three saves and a 3.45 ERA (15.2 IP, 6 ER) in 10 appearances...held opponents to a .164 (9-for-55) batting average and averaged 11.49 strikeouts-per-9.0 IP in that span...held opponents to an 85.4 average exit velocity, the fourth-lowest mark among all major league pitchers (min. 400 batted ball events)...acquired by Twins on February 10, 2020 along with Jair Camargo and cash considerations from Los Angeles-NL in exchange for right-handed pitcher Brusdar Graterol, outfielder Luke Raley and a Competitive Balance Pick B Pick in the 2020 First-Year Player Draft.

2018: Completed his third big league season, appearing in a career-high 39 games (20 starts) and going 8-10 with a 3.81 ERA (125.1 IP, 53 ER) and two saves...held batters to a .240 (115-for-479) average and posted a 1.26 WHIP...struck out 153 batters against 43 walks...in 20 starts, went 6-7 with a 3.85 ERA (107.2 IP, 46 ER), limiting batters to a .235 (97-for-412) average while averaging 10.62 strikeouts-per-9.0 innings...was a starter for 20 of his first 22 games of the season, making his last start on August 10...moved exclusively to the bullpen, starting Aug. 14...made 19 relief appearances overall on the year, going 2-3 with two saves while posting a 3.57 ERA (17.2 IP, 7 ER)...struck out 26 batters against three walks out of the bullpen, while posting a 1.19 WHIP..limited right-handed opponents to a .209/.270/.337 (54-for-258) slash line, striking out 95 batters against 18 walks and allowing only five home runs in 258 at-bats.

2017: Went 13-6 with one save and posted a 4.22 ERA (134.1 IP, 63 ER) in 29 games (25 starts) in his second season with the Dodgers...struck out 140 batters against just 34 walks in 134.1 innings, posting a 4.12 strikeout-to-walk ratio...also limited hitters to a .238 average, including holding right-handed batters to a .214 mark...made his first career stint in the bullpen, going 1-0 with one save and posting a 2.25 ERA (8.0 IP, 2 ER) in four appearances...struck out 10 against just one walk, while also limiting the opposition to a .233 average...collected his first career save in his first career relief appearance on June 9 against the Reds, allowing one run on three hits over 4.0 innings while striking out six...became the first Dodger pitcher since Chan Ho Park (2008) to record a win as a starter, a win as a reliever and a save in the same season...in 14 games (11 starts) at home, went 8-1 with one save and posted a 2.88 ERA (68.2 IP, 22 ER), compared to going 5-5 with a 5.62 ERA (65.2 IP, 41 ER) in 15 games (14 starts) on the road...following the All-Star break, he ranked among NL pitchers (min. 50.0 IP) in strikeout-to-walk ratio (4.85, 3rd), opponent OBP (.270, 6th), WHIP (1.10, 9th), wins (6, T-12th), strikeout per nine innings (10.07, 13th) and opponents' batting average (.225, 14th)...made his first career stint on the 10-day Injured List from May 11-25 with left hamstring tightness.

2016: In his first big league season, he went 16-11 with a 3.48 ERA (175.2 IP, 68 ER) in 32 starts, while limiting the opposition to a .229 average... posted the second-most wins ever by a Los Angeles-NL rookie, behind only Rick Sutcliffe (17-10, 1979), and his 16 wins tied for the second most ever in a single-season by a Japanese pitcher, behind only Daisuke Matsuzaka's 18 in 2008 with Boston (18-3)...his 16 wins were the most by a MLB rookie since 2012, when Yu Darvish and Wade Miley both had 16 victories...ranked among the overall NL leaders in wins (16, T-5th), ERA (3.48, 14th), WHIP (1.14, 10th), strikeouts (179, 12th), strikeouts per nine innings (9.17, 7th), strikeout-to-walk ratio (3.58, 12th), opponents' batting average

(.229, 11th), opponents' on-base pct. (.291, 11th) and opponents' slugging pct. (.359, 10th)...led qualifying MLB rookie starting pitchers in starts (32), wins (16), opponents' batting average (.229), WHIP (.14), innings pitched (175.2) and strikeout-to-walk ratio (3.58)...picked up the win in his MLB debut on April 6 at San Diego, allowing five hits in 6.0 scoreless innings...at the plate, hit a solo homer in his second big league at-bat, becoming the first Dodger to homer in his big league debut since Shortstop Jose Offerman did so vs. the Montreal Expos on Aug. 19, 1990 and the first Dodger pitcher to homer in his major league debut since Dan Bankhead vs. Pittsburgh on Aug. 26, 1947...did not allow a run in his first two starts at San Diego and vs. Arizona before surrendering a run in the third inning of his third start on April 17, ending his streak at 14.0 innings to begin his career...named to the 2016 Baseball America Major League All-Rookie Team and finished third in the NL Rookie of the Year voting.

JAPANESE PROFESSIONAL CAREER: Compiled a 97-67 record with a 2.39 ERA in 218 games (217 starts) in eight professional seasons in the Japan Central League (NPB) with the Hiroshima Carp (2008-15)...was a two-time winner of the Sawamura Award, given to the best pitcher in Japanese baseball...also recognized as the best fielding pitcher in Nippon Professional Baseball five times...in 2010, won Japan's pitching triple crown with 15 wins (15-8), a 2.21 ERA and 174 strikeouts, becoming the youngest pitcher (22) in Japan baseball history to accomplish the feat.

PROFESSIONAL: Acquired from Los Angeles-NL on February 10, 2020 alongside minor league catcher Jair Camargo and cash considerations in exchange for right-handed pitcher Brusdar Graterol and outfielder Luke Raley...signed with Los Angeles-NL on January 7, 2016.

| | | | | | MAE | DA | 'S P | <u> 111(</u> | CHIN | G RI | ECO | RD | | | | | | | |
|--|--|---|---|---|--|--|---|---|---|---|---|---|---|--|---------------------------------------|---|--|---|--|
| YEAR | CLUB | W-L | ERA | G | GS | CG | SH | SV | IP | Н | R | ER | HR | НВ | BB | SO | WP | K/9 | BAA |
| 2008 | Hiroshima | 9-2 | 3.20 | 19 | 18 | 1 | 1 | 0 | 109.2 | 103 | 43 | 39 | 10 | 3 | 35 | 55 | 0 | 4.5 | |
| 2009 | Hiroshima | 8-14 | 3.36 | 29 | 29 | 3 | 1 | 0 | 193.0 | 194 | 82 | 72 | 22 | 3 | 29 | 147 | 2 | 6.9 | |
| 2010 | Hiroshima | 15-8 | 2.21 | 28 | 28 | 6 | 2 | 0 | 215.2 | 166 | 55 | 53 | 15 | 7 | 46 | 174 | 2 | 7.3 | |
| 2011 | Hiroshima | 10-12 | 2.46 | 31 | 31 | 4 | 2 | 0 | 216.0 | 178 | 61 | 59 | 14 | 6 | 43 | 192 | 4 | 8.0 | |
| 2012 | Hiroshima | 14-7 | 1.53 | 29 | 29 | 5 | 2 | 0 | 206.1 | 161 | 46 | 35 | 6 | 9 | 44 | 171 | 2 | 7.5 | |
| 2013 | Hiroshima | 15-7 | 2.10 | 26 | 26 | 3 | 1 | 0 | 175.2 | 129 | 46 | 41 | 13 | 2 | 40 | 158 | 1 | 8.1 | |
| 2014 | Hiroshima | 11-9 | 2.60 | 27 | 27 | 1 | 1 | 0 | 187.0 | 164 | 61 | 54 | 12 | 2 | 41 | 161 | 4 | 7.7 | |
| 2015 | Hiroshima | 15-8 | 2.09 | 29 | 29 | 5 | 0 | 0 | 206.1 | 168 | 49 | 48 | 5 | 6 | 41 | 175 | 3 | 7.6 | |
| 2016 | LOS ANGELES-NL | 16-11 | 3.48 | 32 | 32 | 0 | 0 | 0 | 175.2 | 150 | 72 | 68 | 20 | 8 | 50 | 179 | 6 | 9.2 | .229 |
| 2017 | Rancho Cucamons | ga 0-0 | 2.25 | 1 | 1 | 0 | 0 | 0 | 4.0 | 6 | 3 | 1 | 0 | 0 | 2 | 1 | 0 | 2.3 | .316 |
| | LOS ANGELES-NL | 13-6 | 4.22 | 29 | 25 | 0 | 0 | 1 | 134.1 | 121 | 68 | 63 | 22 | 5 | 34 | 140 | 4 | 9.4 | .238 |
| 2018 | LOS ANGELES-NL | 8-10 | 3.81 | 39 | 20 | 0 | 0 | 2 | 125.1 | 115 | 58 | 53 | 13 | 5 | 43 | 153 | 2 | 11.0 | .240 |
| 2019 | LOS ANGELES-NL | 10-8 | 4.04 | 37 | 26 | 0 | 0 | 3 | 153.2 | 114 | 70 | 69 | 22 | 4 | 51 | 169 | 3 | 9.9 | .202 |
| 2020 | MINNESOTA | 6-1 | 2.70 | 11 | 11 | 0 | 0 | 0 | 66.2 | 40 | 20 | 20 | 9 | 0 | 10 | 80 | 0 | 10.8 | .168 |
| 2021 | St. Paul | 0-0 | 2.25 | 1 | 1 | 0 | 0 | 0 | 4.0 | 1 | 1 | 1 | 1 | 0 | 1 | 5 | 0 | 11.3 | .077 |
| -021 | MINNESOTA | 6-5 | 4.66 | 21 | 21 | Ö | 0 | 0 | 106.1 | 106 | 60 | 55 | 16 | 7 | 32 | 113 | 3 | 9.6 | .258 |
| 2022 | MINNESOTA | | 7.00 | | 5.! | <u>v</u> | | VJURE | | NOT PIT | | | !. | | | | | | .200 |
| | Totals | 97-67 | 2.39 | 218 | 217 | 28 | 10 | 0 | 1509.2 | 1263 | 443 | 401 | 97 | 38 | 319 | 1233 | 18 | 7.4 | |
| | League Totals | 0-0 | 2.25 | 2 2 | 2 | 0 | 0 | 0 | 8.0 | 7 | 4 | 2 | 1 | 0 | 3 | 6 | 0 | 6.8 | .219 |
| | nal League Totals | 47-35 | 3.87 | 137 | 103 | 0 | 0 | 6 | 589.0 | 500 | 268 | 253 | 77 | 22 | 178 | 641 | 15 | 9.8 | .227 |
| | can League Totals | 12-6 | 3.90 | 32 | 32 | 0 | 0 | 0 | 173.0 | 146 | 80 | 75 | 25 | 7 | 42 | 193 | 3 | 10.0 | .225 |
| | League Totals | 59-41 | 3.87 | 169 | 135 | 0 | 0 | 6 | 762.0 | 646 | 348 | 328 | 102 | 29 | 220 | 834 | 18 | 9.9 | .226 |
| majoi | League Iotais | 00- 1 1 | 0.07 | 100 | 100 | | - 0 | | 702.0 | 070 | 010 | 020 | 102 | 23 | 220 | 007 | 10 | 0.0 | .220 |
| | | | | | | | | | | | | | | | | | | | |
| | | | | | IAEI | | | | | _ | ECC | | | | | | | | |
| | OPPONENT | W-L | ERA | G | GS | CG | SH | SV | IP | Н | R | ER | HR | НВ | ВВ | SO | WP | K/9 | |
| | OPPONENT Houston | W-L 0-0 | ERA 0.00 | | | | | | | _ | _ | | HR 0 | HB | BB | SO | WP 0 | K/9 9.0 | .118 |
| | | | 0.00 | G | GS | CG 0 | SH | SV 0 | IP 5.0 | Н | R 0 | ER | 0 | | | | | | |
| 2020 | Houston | | 0.00 | G | GS 1 | CG 0 | SH 0 | SV 0 | IP 5.0 | H 2 RIE | R 0 | ER 0 | 0 | | | | | | |
| 2020 YEAR | Houston OPPONENT | 0-0 | 0.00 | G 1 M A E G | GS 1 DA' GS | 0 S D | SH 0 VIE SH | 918 O SIO SV | IP 5.0 N SE | H 2 RIE H | R 0 S R R | ER 0 ECO ER | 0 RD | 0 HB | 3 BB | 5 SO | 0 | 9.0 | .118 BAA |
| 2020 YEAR 2016 | OPPONENT Washington | 0-0 W-L 0-1 | 0.00 ERA 12.00 | G 1 MAE G | GS 1 DA' GS 1 | CG 0 S D CG 0 | SH 0 VIS SH 0 | SIO SV 0 | IP 5.0 N SE IP 3.0 | H 2 RIE H 5 | R 0 S R R 4 | ER 0 ECO ER 4 | 0 RD HR | 0 HB | 3 BB | 5 SO 4 | 0 WP 0 | 9.0 K/9 12.0 | .118 BAA .357 |
| 2020 YEAR 2016 2017 | OPPONENT Washington Arizona | 0-0 W-L 0-1 1-0 | 0.00 ERA 12.00 0.00 | G 1 MAE G 1 2 | GS 1 EDA' GS 1 0 | CG 0 S D CG | SH 0 SH 0 O O O O O O O O O O O O O O O O O O | 918 O SIO SV | IP 5.0 N SE IP 3.0 2.0 | H 2 RIE H 5 0 | R 0 0 R R 4 0 | ER 0 ECO ER 4 0 | 0 RD HR | 0 HB .1 | 3 BB .2 .0 | 5 SO 4 4 | 0 WP 0 | 9.0 K/9 12.0 18.0 | .118 BAA .357 |
| 2020 YEAR 2016 2017 2018 | OPPONENT Washington Arizona Atlanta | 0-0 W-L 0-1 | 0.00 ERA 12.00 | G 1 MAE G | GS 1 DA' GS 1 | CG 0 S D CG 0 | SH 0 VIS SH 0 | SIO SIO SV 0 | IP 5.0 N SE IP 3.0 | H 2 RIE H 5 | R 0 S R R 4 | ER 0 ECO ER 4 | 0 RD HR 1 0 | 0 HB | 3 BB | 5 SO 4 | 0 WP 0 | 9.0 K/9 12.0 | .118 BAA .357 .000 .400 |
| YEAR 2016 2017 2018 2019 | OPPONENT Washington Arizona | 0-0 W-L 0-1 1-0 0-0 | 0.00 ERA 12.00 0.00 0.00 | G 1 MAE G 1 2 | GS 1 GS 1 O O O | CG 0 S D CG 0 0 | SH 0 SH 0 0 0 0 0 0 | SIO SIO SV 0 0 | IP 5.0 N SE IP 3.0 2.0 1.0 | H 2 RIE H 5 0 2 | R 0 8 R 4 0 0 0 | ER 0 ER 4 0 0 0 | 0 RD HR 1 0 0 | 0 HB 1 0 | 3 BB 2 0 0 | 5 SO 4 4 | 0 WP 0 0 | 9.0 K/9 12.0 18.0 9.0 | .118 BAA .357 |
| YEAR 2016 2017 2018 2019 | OPPONENT Washington Arizona Atlanta Washington | 0-0 W-L 0-1 1-0 0-0 0-0 | 0.00 ERA 12.00 0.00 0.00 0.00 3.38 | G 1 MAE G 1 2 1 4 8 | GS 1 GS 1 O O O O 1 | CG 0 CG 0 0 0 | SH 0 SH 0 0 0 0 0 0 0 | SIO SIO SV 0 0 | IP 5.0 N SE IP 3.0 2.0 1.0 4.2 10.2 | H 2 RIE H 5 0 2 1 8 | R 0 S RI R 4 0 0 0 | ER 0 ER 4 0 0 0 4 | 0 RD HR 1 0 0 0 | 0 HB 1 0 0 0 | 3 BB 2 0 0 | 5 SO 4 4 1 7 | 0 WP 0 0 0 | 9.0 K/9 12.0 18.0 9.0 13.5 | .118 BAA .357 .000 .400 |
| YEAR 2016 2017 2018 2019 Divisio | OPPONENT Washington Arizona Atlanta Washington on Series Totals | 0-0 W-L 0-1 1-0 0-0 0-0 1-1 | 0.00 ERA 12.00 0.00 0.00 0.00 3.38 | G 1 MAE G 1 2 1 4 8 | GS 1 | CG 0 CG 0 0 0 | SH 0 | 0 SIO SIO SV 0 0 0 | IP 5.0 N SE IP 3.0 2.0 1.0 4.2 10.2 SHIP | H 2 RIE H 5 0 2 1 8 | R 0 R 4 0 0 0 4 R I E S | ER 0 ER 4 0 0 0 4 | 0 RD HR 1 0 0 1 | 0 HB 1 0 0 | 3 BB 2 0 0 0 | 5 \$0 4 1 7 16 | 0 WP 0 0 0 | 9.0 K/9 12.0 18.0 9.0 13.5 13.5 | .118 BAA .357 .000 .400 .067 |
| 2020 YEAR 2016 2017 2018 2019 Division YEAR | OPPONENT Washington Arizona Atlanta Washington on Series Totals OPPONENT | 0-0 W-L 0-1 1-0 0-0 0-0 1-1 | 0.00 ERA 12.00 0.00 0.00 0.00 3.38 MAI ERA | G 1 2 1 4 8 EDA G | GS 1 GS 1 0 0 1 VS C GS | CG 0 CG 0 0 0 0 0 0 CG | SH 0 SH 0 0 0 0 0 MPI SH | SIO SIO SV 0 0 0 0 | IP 5.0 N SE IP 3.0 2.0 1.0 4.2 10.2 SHIP | H 2 RIE H 5 0 2 1 8 SE | R 0 S R R 4 0 0 0 4 | ER 0 ER 4 0 0 4 ER ER | 0 RD HR 1 0 0 1 COR | 0 HB 1 0 0 1 | 3 BB 2 0 0 0 2 BB | 5 \$0 4 4 1 7 16 | 0 WP 0 0 0 0 | 9.0 K/9 12.0 18.0 9.0 13.5 13.5 | .118 BAA .357 .000 .400 .067 .200 |
| 2020 YEAR 2016 2017 2018 2019 Division YEAR 2016 | OPPONENT Washington Arizona Atlanta Washington on Series Totals OPPONENT Chicago-NL | 0-0 W-L 0-1 1-0 0-0 1-1 W-L 0-0 | 0.00 ERA 12.00 0.00 0.00 0.00 3.38 MAI ERA 4.70 | G 1 | GS 1 GS 1 0 0 1 VS C GS 2 | CG 0 CG 0 0 0 0 CG CG 0 0 CG CG 0 0 CG | SH 0 | SV 0 SIO SV 0 0 0 0 0 0 0 0 0 SV 0 0 0 0 0 0 0 0 0 0 0 0 0 0 0 0 0 0 0 | IP 5.0 N SE IP 3.0 2.0 1.0 4.2 10.2 SHIP IP 7.2 | H 2 RIE: H 5 0 2 1 8 SEI H 7 | R 0 0 R 4 0 0 0 4 R 1 E 8 R 4 | ER 0 ECO ER 4 0 0 0 4 ER 4 | 0 RD HR 1 0 0 1 COF | 0 HB 1 0 0 1 RD HB 1 | 3 BB 2 0 0 0 2 BB 5 | 5 \$0 4 4 1 7 16 \$0 8 | 0 WP 0 0 0 0 | 9.0 K/9 12.0 18.0 9.0 13.5 13.5 K/9 9.4 | .118 BAA .357 .000 .400 .067 .200 BAA .233 |
| 2020 YEAR 2016 2017 2018 2019 Division YEAR 2016 2017 | OPPONENT Washington Arizona Atlanta Washington on Series Totals OPPONENT Chicago-NL Chicago-NL | 0-0 W-L 0-1 1-0 0-0 1-1 W-L 0-0 1-0 | 0.00 ERA 12.00 0.00 0.00 0.00 3.38 MA ERA 4.70 0.00 | G 1 MAE G 1 2 1 4 8 EDA G 2 3 | GS 1 GS 1 0 0 1 1 S C GS 2 0 | CG 0 CG 0 0 0 0 0 HAI CG 0 | SH 0 | SIO SIO SV 0 0 0 0 0 0 0 0 0 0 0 0 0 | IP 5.0 N SE IP 3.0 2.0 1.0 4.2 10.2 SHIP IP 7.2 3.0 | H 2 RIE: H 5 0 2 1 8 SE H 7 | R 0 S RI R 4 0 0 4 RIES R 4 | ER 0 ER 4 0 0 4 ER ER 4 0 | 0 RD HR 1 0 0 1 COR HR 0 0 | 0 HB 1 0 0 1 1 RD HB 1 | 3 BB 2 0 0 0 2 BB 5 0 | 5 \$0 4 4 1 7 16 \$0 8 3 | 0 WP 0 0 0 0 0 wP | 9.0 K/9 12.0 18.0 9.0 13.5 13.5 K/9 9.4 9.0 | .118 BAA .357 .000 .400 .067 .200 BAA .233 |
| 2020 YEAR 2016 2017 2018 2019 Division YEAR 2016 2017 2018 | OPPONENT Washington Arizona Atlanta Washington on Series Totals OPPONENT Chicago-NL Milwaukee | 0-0 W-L 0-1 1-0 0-0 1-1 W-L 0-0 1-0 0-0 | 0.00 ERA 12.00 0.00 0.00 3.38 MA ERA 4.70 0.00 6.75 | 6 1 MAE 6 1 2 1 4 8 EDA 6 2 3 | GS 1 6 6 6 6 6 6 6 6 6 6 6 6 6 6 6 6 6 6 | CG 0 0 0 0 0 0 0 0 0 0 0 0 0 0 0 0 0 0 0 | SH 0 | SV 0 0 0 0 0 0 0 0 0 0 0 0 0 0 0 0 0 0 0 | IP 5.0 N SE IP 3.0 2.0 1.0 4.2 10.2 SHIP 7.2 3.0 2.2 | H 2 RIE: H 5 0 2 1 8 SE H 7 0 3 | R 0 0 0 0 0 4 4 R = R 4 0 0 2 | ER 0 ER 4 0 0 4 ER 4 0 2 | 0 RD HR 1 0 0 1 COF HR 0 0 0 1 | 0 HB 1 0 0 1 1 RD HB 1 0 0 0 0 0 0 0 0 0 0 0 0 0 0 0 0 0 0 | 3 BB 2 0 0 0 2 EBB 5 0 1 | 5 \$0 4 4 1 7 16 \$0 8 3 3 | 0 WP 0 0 0 0 WP 1 | 9.0 K/9 12.0 18.0 9.0 13.5 13.5 K/9 9.4 9.0 10.1 | .118 BAA .357 .000 .400 .067 .200 BAA .233 .000 .273 |
| 2020 YEAR 2016 2017 2018 2019 Division YEAR 2016 2017 2018 | OPPONENT Washington Arizona Atlanta Washington on Series Totals OPPONENT Chicago-NL Chicago-NL | 0-0 W-L 0-1 1-0 0-0 1-1 W-L 0-0 1-0 0-0 | 0.00 ERA 12.00 0.00 0.00 0.00 3.38 MA ERA 4.70 0.00 | 6 1 MAE 6 1 2 1 4 8 8 6 6 2 2 3 4 4 9 9 | GS 1 EDA' GS 1 0 0 1 'S C GS 2 0 0 2 | CG 0 0 0 0 0 0 0 0 0 0 0 0 0 0 0 0 0 0 0 | SH 0 0 0 0 0 0 0 0 0 0 0 0 0 0 0 0 0 0 0 | SIO SIO SY 0 0 0 0 0 0 0 0 0 0 0 0 0 0 0 0 0 0 | IP 5.0 N SE IP 3.0 2.0 1.0 4.2 10.2 SHIP 7.2 3.0 2.2 13.1 | H 2 2 RIE 4 H 5 0 0 2 1 1 8 8 SE H 7 7 0 0 3 3 10 | R 0 0 S RI R 4 4 0 0 0 4 4 RI S R 4 4 0 0 0 0 0 0 0 0 0 0 0 0 0 0 0 0 0 | ER 0 ER 4 0 0 0 0 4 4 ER 4 0 0 0 0 0 0 0 0 0 0 0 0 0 0 0 0 0 0 | 0 RD HR 1 0 0 1 COF HR 0 0 0 0 1 | 0 HB 1 0 0 1 1 RD HB 1 | 3 BB 2 0 0 0 2 BB 5 0 | 5 \$0 4 4 1 7 16 \$0 8 3 | 0 WP 0 0 0 0 0 WP | 9.0 K/9 12.0 18.0 9.0 13.5 13.5 K/9 9.4 9.0 | .118 BAA .357 .000 .400 .067 .200 BAA .233 |
| 2020 YEAR 2016 2017 2018 2019 Division YEAR 2016 2017 2018 Cham | OPPONENT Washington Arizona Atlanta Washington on Series Totals OPPONENT Chicago-NL Chicago-NL Milwaukee pionship Series Tot | 0-0 W-L 0-1 1-0 0-0 0-0 1-1 W-L 0-0 1-0 0-0 tals 1-0 | 0.00 ERA 12.00 0.00 0.00 3.38 MA ERA 4.70 0.00 6.75 4.05 | G 1 2 1 4 8 8 EDA G 2 3 3 4 4 9 9 MA | 6S 1 6S 1 0 0 0 1 1 'S C 6S 2 0 0 0 2 | CG 0 0 0 0 0 0 0 0 0 0 0 0 0 0 0 0 0 0 0 | SH 0 1 VIS SH 0 0 0 0 0 0 0 0 0 0 0 0 0 0 0 0 0 0 | SV 0 0 SV 0 0 0 0 0 0 0 0 0 0 0 0 0 0 0 | IP 5.0 N SE IP 3.0 2.0 10.2 SHIP 7.2 3.0 2.2 13.1 SER | H 2 RIE H 5 0 2 1 8 SEI H 7 0 3 10 | R 0 0 S RI R 4 4 0 0 0 0 4 4 RIES R 4 4 0 0 2 6 6 RE | ER 0 0 0 0 4 4 ER 4 0 0 0 0 0 0 0 0 0 0 0 0 0 0 0 0 0 0 | 0 RD HR 1 0 0 1 COF HR 0 0 0 D | 0 HB 1 0 0 0 1 TPD HB 1 0 0 1 | BB 2 0 0 0 0 2 2 BB 5 5 0 1 1 6 6 | 5 \$0 4 4 1 7 16 \$0 8 3 3 14 | 0 WP 0 0 0 0 0 WP 1 0 1 2 | 9.0 K/9 12.0 18.0 9.0 13.5 13.5 K/9 9.4 9.0 10.1 9.5 | .118 BAA .357 .000 .067 .200 BAA .233 .000 .273 .200 |
| YEAR 2016. 2017. 2018 2019 Division 2017. 2018 Cham | OPPONENT Washington Arizona Atlanta Washington on Series Totals OPPONENT Chicago-NL Chicago-NL Milwaukee pionship Series Total | W-L 0-0 1-0 0-0 1-1 W-L 0-0 1-0 0-0 1-0 0-0 0-0 0-0 | 0.00 ERA 12.00 0.00 0.00 0.00 3.38 MA ERA 4.70 0.00 6.75 4.05 | 6 1 2 1 4 8 8 EDA 6 2 3 3 4 9 9 MA 6 | 6S 1 0 0 0 1 1 | CG 0 0 0 0 0 0 0 0 0 0 0 0 0 0 0 0 0 0 0 | SH 0 0 0 0 0 0 0 0 0 0 0 0 0 0 0 0 0 0 0 | SV 0 0 SV 0 0 0 0 0 0 0 0 0 0 0 0 0 0 0 | IP 5.0 N SE IP 3.0 2.0 1.0 4.2 10.2 SHIP 7.2 3.0 2.2 13.1 SER IP | H 2 RIE H 5 0 2 1 8 SEI H 7 0 3 10 RIES | R R 4 4 0 0 4 4 RIES R R F E R R | ER 0 0 ER 4 4 0 0 0 4 4 ER 6 COR ER | 0 RD HR 1 0 0 1 1 COF HR 0 0 0 D HR | 0 HB 1 0 0 0 1 TPD HB 1 0 0 1 | BBB 2 0 0 0 0 2 2 BBB 5 0 0 1 1 6 BBB | \$0 4 4 1 7 16 \$0 8 8 3 3 3 14 | WP 0 0 0 0 0 0 0 0 1 1 2 WP | 8.0 K/9 12.0 18.0 9.0 13.5 13.5 K/9 9.4 9.0 10.1 9.5 | .118 BAAA .357 .000 .400 .067 .200 BAAA .233 .000 .273 .200 BAAA |
| 2020 YEAR 2016 2017 2018 2019 Divisio YEAR 2016 2017 2018 Cham YEAR 2017 | OPPONENT Washington Arizona Atlanta Washington on Series Totals OPPONENT Chicago-NL Chicago-NL Milwaukee pionship Series Tot OPPONENT Houston | W-L 0-0 1-0 0-0 1-1 W-L 0-0 1-0 0-0 1-0 0-0 0-0 0-0 0-0 0-0 | 0.00 ERA 12.00 0.00 0.00 0.00 3.38 MA ERA 4.70 0.00 6.75 4.05 | 6 1 MAE 6 1 2 1 4 4 8 8 EDA 6 2 2 3 3 4 9 9 MA 6 6 4 | 6S 1 6S 1 0 0 0 1 1 'S C 6S 2 0 0 2 EDA 6S 0 | CG 0 0 0 0 0 0 0 0 0 0 0 0 0 0 0 0 0 0 0 | SH 0 0 0 0 0 0 0 0 0 0 0 0 0 0 0 0 0 0 0 | SV 0 0 0 0 0 0 0 0 0 0 0 0 0 0 0 0 0 0 0 | IP 5.0 N SE IP 3.0 2.0 1.0 4.2 10.2 SHIP 7.2 3.0 2.2 13.1 SER IP 5.2 | H 2 RIE H 5 0 2 1 8 SEI H 7 0 3 10 RIES H 5 5 | R 0 0 0 0 0 4 4 R 1 = 6 R = R 1 | ER 0 ER 4 0 0 0 4 ER 4 0 0 0 0 CO 4 ER 4 0 0 CO R 6 ER 4 0 0 2 6 ER 1 | 0 RD HR 1 0 0 1 COR HR 0 0 0 HR 1 1 1 1 1 1 1 1 1 1 1 1 1 1 1 1 1 1 | 0 HB 1 0 0 1 1 HB 1 HB 0 | BBB 0 0 1 1 6 BBB 2 2 | \$0 4 4 1 7 7 16 \$0 8 8 3 3 3 14 \$0 3 3 | WP 0 0 0 0 0 0 0 0 0 0 0 0 0 0 0 0 0 0 0 | 8.0 K/9 12.0 18.0 9.0 13.5 13.5 K/9 9.4 9.0 10.1 9.5 K/9 | .118 BAA .357 .000 .067 .200 BAA .233 .000 .273 .200 BAA .227 |
| YEAR 2016 2017 2018 Cham YEAR 2017 | OPPONENT Washington Arizona Atlanta Washington on Series Totals OPPONENT Chicago-NL Chicago-NL Milwaukee pionship Series Total | W-L 0-0 1-0 0-0 1-1 W-L 0-0 1-0 0-0 1-0 0-0 0-0 0-0 | 0.00 ERA 12.00 0.00 0.00 0.00 3.38 MA ERA 4.70 0.00 6.75 4.05 | 6 1 2 1 4 8 8 EDA 6 2 3 3 4 9 9 MA 6 | 6S 1 0 0 0 1 1 | CG 0 0 0 0 0 0 0 0 0 0 0 0 0 0 0 0 0 0 0 | SH 0 0 0 0 0 0 0 0 0 0 0 0 0 0 0 0 0 0 0 | SV 0 0 SV 0 0 0 0 0 0 0 0 0 0 0 0 0 0 0 | IP 5.0 N SE IP 3.0 2.0 1.0 4.2 10.2 SHIP 7.2 3.0 2.2 13.1 SER IP | H 2 RIE H 5 0 2 1 8 SEI H 7 0 3 10 RIES | R R 4 4 0 0 4 4 RIES R R 4 R E R R R E R R | ER 0 0 ER 4 4 0 0 0 4 4 ER 6 COR ER | 0 RD HR 1 0 0 1 1 COF HR 0 0 0 D HR | 0 HB 1 0 0 0 1 TPD HB 1 0 0 1 | BBB 2 0 0 0 0 2 2 BBB 5 0 0 1 1 6 BBB | \$0 4 4 1 7 16 \$0 8 8 3 3 3 14 | WP 0 0 0 0 0 0 0 0 1 1 2 WP | 8.0 K/9 12.0 18.0 9.0 13.5 13.5 K/9 9.4 9.0 10.1 9.5 | .118 BAA .357 .000 .400 .067 .200 BAA .233 .000 .273 .200 BAA |

POSITION

Pitcher

PCT

.936

G

169

P0

50

DP

13

TC

156

Ε

10

| MAEDA'S BATTING RECORD | | | | | | | | | | | | | | | | |
|------------------------|------|-----|----|----|----|----|----|-----|----|----|-----|----|----|----|------|------|
| BATTING | AVG | AB | R | Н | 2B | 3B | HR | RBI | SH | SF | HBP | BB | SO | SB | OBP | OPS |
| Career | .156 | 179 | 12 | 28 | 4 | 0 | 1 | 14 | 35 | 0 | 0 | 1 | 42 | 0 | .161 | .357 |

| MAEDA' | S PROFESSIONAL INJURED LIST H | IISTORY |
|------------------------------|--|----------------|
| DATES | INJURY | LEVEL |
| All of 2022 season | Recovery from Tommy John Surgery | Minnesota |
| August 23-end of 2021 season | Right Forearm Tightness/Tommy John Surgery | Minnesota |
| May 23-June 14, 2021 | Right Adductor Strain | Minnesota |
| May 16-26, 2019 | Left Hamstring Strain | Los Angeles-NL |
| May 30-June 13, 2018 | Right Hip Inflammation | Los Angeles-NL |
| May 11-25, 2017 | Left Thigh Contusion | Los Angeles-NI |



| | TWI | NS YE | ARLY PINCH-HIT LEAD | ERS | |
|------|--------------------|-------|---------------------|------|-------------------|
| YEAR | PLAYER PINCH-HITS | YEAR | PLAYER PINCH-HITS | YEAR | PLAYER PINCH-HITS |
| 1961 | Julio Becquer11 | 1983 | Dave Engle6 | 2003 | Justin Morneau5 |
| 1962 | Don Mincher9 | 1984 | Darrell Brown10 | 2004 | Jose Offerman12 |
| 1963 | Jimmie Hall5 | 1985 | Roy Smalley7 | 2005 | Lew Ford4 |
| 1964 | Frank Kostro10 | 1986 | Randy Bush13 | | Michael Ryan4 |
| 1965 | Sandy Valdespino10 | 1987 | Randy Bush7 | 2006 | 3 tied2 |
| 1966 | Rich Rollins8 | 1988 | Randy Bush6 | 2007 | Jason Tyner5 |
| 1967 | Rich Reese13 | | John Moses6 | 2008 | Jason Kubel6 |
| 1968 | Rich Rollins8 | 1989 | Carmelo Castillo8 | 2009 | Jose G. Morales6 |
| 1969 | Rick Renick8 | | John Moses8 | 2010 | Jim Thome7 |
| 1970 | Charlie Manuel9 | 1990 | Shane Mack7 | 2011 | Ben Revere3 |
| 1971 | Steve Braun7 | | John Moses7 | | Jim Thome3 |
| 1972 | Charlie Manuel7 | 1991 | Randy Bush13 | 2012 | 4 tied2 |
| | Jim Nettles7 | 1992 | Randy Bush9 | 2013 | 3 tied2 |
| 1973 | Jim Holt5 | 1993 | Chip Hale7 | 2014 | Chris Parmelee5 |
| 1974 | Harmon Killebrew12 | 1994 | Chip Hale11 | 2015 | Shane Robinson3 |
| 1975 | Danny Walton7 | 1995 | Chip Hale14 | 2016 | Eduardo Escobar3 |
| 1976 | Tony Oliva7 | 1996 | Chip Hale19 | 2017 | Kennys Vargas4 |
| 1977 | Craig Kusick10 | 1997 | Greg Myers7 | 2018 | Mitch Garver4 |
| 1978 | Jose M. Morales14 | 1998 | Alex Ochoa5 | 2019 | Ehire Adrianza4 |
| 1979 | Jose M. Morales9 | 1999 | Corey Koskie6 | 2020 | Mitch Garver2 |
| 1980 | Jose M. Morales13 | 2000 | Midre Cummings11 | 2021 | Trevor Larnach3 |
| 1981 | Glenn Adams6 | 2001 | Jacque Jones5 | 2022 | Kyle Garlick4 |
| 1982 | Jesús Vega5 | 2002 | Bobby Kielty8 | | • |



H/W: 6-4/223 B/T: L/R
OPENING DAY AGE: 28
BORN: 9/29/1984 in Newport Beach, CA
RESIDES: Huntington Beach, CA

ACQUIRED: Trade with CIN, 8/2/22
M.L. SERVICE: 5 years, 18 days
OPTIONS USED: 1 of 3
CONTRACT STATUS: Signed thru 2023

PERSONAL: Tyler Fermin Mahle (last name rhymes with rally)...Twitter: @tylermahle...Instagram: @ mahlebusmostwanted...wife, Ashley, married in November 2021...son, Huck Fermin, born February 2023... graduated from Westminster (CA) High School...brother Greg, a left-handed pitcher, was drafted by the Angels in the 15th round of the June 2014 MLB Draft.

CAREER HIGHLIGHTS: Twins are second organization after being acquired via trade in 2022 from Cincinnati, where he spent his entire professional career (since 2013)...was Reds Opening Day starter in 2022...made major league debut on August 27, 2017 vs. Pittsburgh...in 2015, named Pioneer League Postseason All-Star and Midwest League Midseason All-Star and Midwest League Midseason All-Star mared to Baseball America Rookie All-Star team in 2014.

POSTSEASON CAREER: Has never appeared at major league level.

2022:

- Began sixth major league season with Cincinnati and was club's Opening Day starter for first time in career...started April 7 at Atlanta, allowing one unearned run on three hits in 5.0 innings pitched, with two walks and seven strikeouts, earning the win.
- Placed on Restricted List from May 20-23.
- Recorded double-digit strikeout totals in consecutive starts June 9 vs. Arizona (10) and June 14 at Arizona (12)...marked the seventh and
 eighth times in career with 10-plus strikeouts, while 12 tied a career-high.
- Placed on 15-day Injured List July 6 with a strained right shoulder; reinstated on July 24.
- Went 3-2, 2.83 ERA (57.1 IP, 18 ER) with a .212 opponent batting average in nine starts from May 29-July 30, leading up to trade with Twins.
- Acquired by Minnesota via trade with Cincinnati August 2, in exchange for infielders Spencer Steer and Christian Encarnacion-Strand, and left-handed pitcher Steve Hajjar.
- Earned first win as Twin in second start with Minnesota August 12 at Los Angeles-AL, pitching 6.0 shutout innings with three hits allowed, two walks and six strikeouts.
- Placed on 15-day Injured List August 20 with right shoulder inflammation; reinstated on September 3.
- Made one more start for Twins September 3 at Chicago-AL, pitching 2.0 innings, throwing 37 pitches...placed back on 15-day IL the next day with right shoulder inflammation, ending his season.
- * Held left-handed hitters to a .192 average, compared to .268 vs. right-handed hitters with Reds and Twins.
- Combined to go 6-8, 4.40 ERA (120.2 IP, 59 ER) with 43 walks and 126 strikeouts in 23 starts between Reds and Twins.

AL PITCHING LEADERS

| ACTIVE SPIN ON FASTBALL IN | 2022 |
|----------------------------|------|
| 1. Kenny Rosenberg, LAA | 99.7 |
| 2. Anthony Banda, NYY | 99.6 |
| 3. Eli Morgan, CLE | 99.5 |
| 4. Kutter Crawford, BOS | 99.5 |
| 5. Tyler Mahle, CIN-MIN | 99.5 |

2021: Made his fourth consecutive Opening Day roster...established single-season career highs in wins, starts, quality starts (12), innings pitched, strikeouts and batters faced (759)...had 13 wins after entering the season with 13 victories in his career...ranked among the National League pitching leaders in starts (T-1st), wins (T-10th), ERA (16th), strikeouts (9th) and strikeouts-per-9.0 innings (7th, 10.50)...his strikeouts-per-9 innings ratio of 10.50 was third best in franchise history behind teammates Luis Castillo (10.67 in 2019) and Sonny Gray (10.52 in 2019)...Mahle and Luis Castillo were two of seven pitchers, and the only teammates, to lead the major leagues in starts (Sandy Alcantara, Walker Buehler, Kevin Gausman, Charlie Morton, Marcus Stroman)...became only the 13th pitcher in Reds history to record 200 strikeouts in a season...as the final out of the second inning on Sept. 26

vs. Washington recorded his 200th strikeout of the season (Luis García)...recorded his 200 strikeouts in 171.2 innings, third-fastest by any Reds pitcher to 200 strikeouts behind Luis Castillo (168.0 IP) and Sonny Gray (170.2 IP), both in 2019...went 5-4, 5.63 ERA in 15 starts at Great American Ball Park (.270 BAA) and 8-2, 2.30 ERA in 18 starts on the road (.204 BAA)...in his final start of the season, an 8-6 loss at Pittsburgh in Game 161, allowed five of his six runs in the fifth inning...allowed more than three runs in a start on the road for the first time since Sept. 12, 2019 at Seattle, snapping a 23-start streak on the road beginning Sept. 18, 2019 in which he didn't allow more than three runs in any of those apps (9-4, 2.12 ERA, .194 BAA)...was the longest active such streak in the major leagues when snapped, not counting Rays "opener" Ryne Stanek's streak of 66 such starts over the 2018 and 2019 seasons, and the longest ever by a Reds pitcher since 1900...the Reds' previous record for consecutive road starts without allowing more than three runs was 16, shared by Fred Toney (1915-1916) and Bruce Berenyi (1982-1983)...was the victim of a blown save seven times...two other starts, both 4.0-inning stints, also included blown saves...his nine starts that included at least one blown save tied SF's Kevin Gausman for the most such starts in the major leagues...in three consecutive starts from April 21-May 2 was the victim of blown saves...in his 2-1 win on June 16 at Milwaukee tied his career high with 12 strikeouts, the most by a Reds pitcher in a game in 2021... retired his last 12 batters...from May 25-June 16 won five-straight starts for the first time in his career (5-0, 2.15 ERA, .163 BAA)...became the

IP: 9.0, 6/14/22 at ARI **SO:** 12, 3x, last 6/14/22 at ARI **Walks:** 5, 9/4/21 vs. DET

CG: - -

Low-Hit CG: - -

Win-Streak: 5. 5/25-6/16/21



first Reds pitcher to win five consecutive starts since Johnny Cueto went 5-0 with one complete game over five appearances from July 26-Aug. 15, 2014...no Reds pitcher has won more than five consecutive starts since Steve Parris won seven straight from Aug. 13-Sept. 9, 2000...from Aug. 3-18 faced 57 consecutive batters over 15.2 innings without issuing a walk...in the sixth inning of the 14-1 win on May 10 at Pittsbirgh produced his only career RBI on a run-scoring fielder's choice.

2020: Made his third consecutive Opening Day roster...at age 25, pitched in his fourth major league season...opponents hit just .198...pitched out of the starting rotation in each of his first two appearances (0-0, 1.80 ERA, .194 BAA) and in each of his last seven appearances (2-2, 3.67 ERA, .198 BAA)...in the first relief appearance of his major league career, following 54 consecutive starts, entered the 5-4 loss on Aug. 12 vs. Kansas City in the second inning to replace starter Wade Miley...threw 63 pitches in 3.1 innings (2 H, 3 ER, 3 BB, 6 K, Salvador Perez solo HR)...was his first professional relief appearance since 2015, when he made 26 starts and one relief appearance...from Aug. 28-Sept. 8 produced three consecutive quality starts, tying his career high (1-1, 3.48)...didn't allow a home run in any of his last four appearances of the regular season (17.2 IP)...was on the Reds' Wild Card Series roster but didn't pitch in the two-game series sween loss at Atlanta.

2019: Made his second consecutive Opening Day roster...started the Reds' sixth game, on April 4 at Pittsburgh, and threw 6.0 shutout innings (5 H, 0 BR, 5 K)...went 2-10, 4.93 ERA in 19 starts before he went on the 10-day Injured List on July 22 with a left hamstring strain...on Aug. 16 and Aug. 21 made rehabilitation starts for Louisville before he was reinstated from the IL and optioned to Louisville on Aug. 22...made one more start for the Bats before he was added to the Reds' roster on Sept. 1 to start the day game of the day/night doubleheader at St. Louis...in six starts for the Reds after that September callup went 1-2, 5.93 ERA...the Reds won three of his last four starts of the season... celebrated his 25th birthday with a 3-1 win at Pittsburgh on the final day of the season, snapping his career-high seven-game losing streak (June 7-Sept. 25)...was the longest losing streak by a Reds pitcher in 2019...was announced as the season finale's starting pitcher fewer than 24 hours before

MALIBU'S MOST WANTED

Tyler's Instagram handle, @mahlebusmostwanted, came from a teammate in ligh-A Daytona (Cincinnati) back in 2016. Tyler wanted to use something simple like @TMahle, but the teammate insisted it be more fun. It originates from the 2003 film, Malibu's Most Wanted.

first pitch...filled that spot in the rotation vacated by RHP Trevor Bauer, who for the second consecutive day was scratched because of illness... in consecutive starts on May 2 and May 7, suffered the 1-0 loss at New York-NL in which Noah Syndergaard became just the seventh pitcher in major league history to homer in a 1-0 complete game and then a 2-0 loss at Oakland in which Mike Fiers threw his second career no-hitter...in those two games, Reds batters combined to go 4-for-57 (070).

2018: Among National League rookie pitching leaders ranked ninth in ERA, T-2nd in wins, T-5th in starts, eighth in innings pitched, sixth in strikeouts and ninth in opponent batting average...was on the Reds' Opening Day roster and went 7-9, 4.95 ERA in 22 starts before he was optioned to Louisville on Aug. 3...when optioned to Louisville was leading the staff with seven wins, was tied with Sal Romano for the staff lead with seven quality starts and was leading all National League rookies in wins, starts, innings pitched and strikeouts while ranking sixth in ERA... was recalled from Louisville after the minor league season ended but was hampered by right shoulder fatigue and made just one appearance following that Sept. 4 promotion, started the 7-6 loss on Sept. 9 vs SD (3.0 IP, 5 H, 2 ER, 3 BB, 5 K, 1 HR)...from June 1-July 6 went 4-0, 2.04 ERA in the first winning streak of his career, tying Anthony DeSclafani and Matt Harvey for the longest winning streak by a Reds starter in 2018...his career-high 12 strikeouts in the 12-3 win on June 30 vs. Milwaukee were the most by a Reds pitcher in 2018, the most by a Reds pitcher since rookie LHP Amir Garrett had 12 strikeouts on April 19, 2017 vs. Baltimore and the most by a Reds righthander since rookie Raisel Iglesias had 13 strikeouts on Aug. 23, 2015 vs. Arizona...in the 12-inning, 9-7 win on April 24 vs. Atlanta, took a 5-0 lead and a no-hitter into the seventh before Freddie Freeman led off the inning with a solo HR...was the victim of a blown save when the Braves tied it at 7-7 with four runs in the ninth inning off Amir Garrett and Raisel Iglesias, including a second home run by Freeman, but the Reds won it on Scooter Gennett's 2-run, walk-off home run off Max Fried...his third-inning single in the 5-0 loss on April 8 at Pittsburgh was the only Reds hit in Jameson Taillon's first career complete game...was the first Reds pitcher to record the team's only hit in a game hit since Earl Yingling did it on Sept. 19, 1914 at Brooklyn Robins...was one of five rookies on the Opening Day roster (RHP Jackson Stephens, RHP Zack Weiss, OF Phillip Ervin, OF Jesse Winker) and the only rookie to begin the 2018 season in the Reds' starting rotation...entered the season rated by Baseball America the fourth-best prospect in the organization.

2017: Was a Baseball America Minor League All-Star, MLBPipeline.com's Reds Minor League Pitcher of the Year, the Reds' Minor League Pitcher of the year and a Southern League Midseason All-Star with Double-A Pensacola...following the season was rated the 13th-best prospect in the Southern League, and his control was rated the best in the SL...in his major league debut, from Aug. 27-Sept. 13 made all his 4 starts for the Reds...spent most of the season at Pensacola and Triple-A Louisville, where he went 10-7, 2.06 ERA in 24 starts...led the organization in ERA... among all minor league pitchers ranked eighth in ERA and sixth in WHIP (0.96)...was Cincinnati's and Minor League Baseball's Southern League Pitcher of the Month for April (5 GS, 4-0, 0.55 ERA)...when promoted to Louisville on June 22 led the Southern League in innings pitched and WHIP (0.87)...in a 1-0 win at Mobile on April 22 threw the first perfect game in Blue Wahoos history and the second nine-inning perfect game in Southern League history (Aug. 14, 1970, Montgomery's Charles Swanson vs. Savannah)...made his major league debut in a 5-2 loss on Aug. 27 vs. Pittsburgh (5.0 IP, 4 H, 3 ER, 4 BB, 5 K)...struck out his second batter (Adam Frazier) and in his second plate appearance singled off Jameson Taillon for his first career hit...recorded his first major league win in his fourth and final start of the season, threw 5.0 shutout innings in a 6-0 win on Sept. 13 at St. Louis (4 H, 3 BB, 4 K)...entered the season rated by Baseball America the Reds' minor league pitcher with the best control.

2016: In 27 starts at High-A Daytona and Double-A Pensacola (Cincinnati) combined to finish 14-6, 3.64 ERA...began the season at Daytona and was promoted on June 2...among all Reds minor league pitchers tied for the lead in wins (Tejay Antone) while ranking third in strikeouts (141 in 150.2ip) and seventh in ERA...at Daytona was Florida State League Pitcher of the Week for 6/13-6/19 following a no-hitter on 6/13 at Jupiter in which he faced the minimum number of batters in the 4-0 win (9ip, 6k, 1hbp, 105 pitches).

2015: Spent the season at Low-A Dayton (Cincinnati) and earned the Sheldon "Chief" Bender Award as the Reds' Minor League Player of the Year...was a Baseball America Low Class A All-Star and Midwest League All-Star...was rated by Baseball America the pitcher in the system with the Best Control...ranked among all Reds minor league pitchers in wins (13, 1st), ERA (2.43, 1st) and strikeouts (135, 2nd)...his 2.43 ERA was the second-best single-season mark in Dayton history (Zach Ward, 2.29, 2006)...was the organization and MiLB.com's Minor League Pitcher of the Month for July (5 GS, 4-0, 0.58 ERA)...was named Midwest League Pitcher of the Week for June 1-8.

2014: At Rookie-Billings (Cincinnati) was a *Baseball America* Rookie All-Star and Pioneer League All-Star...ranked among Pioneer League leaders in CG (1st, 2), SHO (1st, 2), ERA (2nd, 3.87), strikeouts (3rd, 71), WHIP (4th, 1.24), innings pitched (5th, 76.2) and opponent batting average (5th, .263)...was the league's Pitcher of the Week for 8/18-8/25.

PROFESSIONAL: Originally selected by Cincinnati in seventh round of 2013 First-Year Player Draft; signed by Reds scout Mike Misuraca...traded to Minnesota on August 2, 2022, in exchange for infielders Spencer Steer and Christian Encarnacion-Strand, and left-handed pitcher Steve Haiiar.

| | MAHLE'S PLAYING RECORD | | | | | | | | | | | | | | | | | | |
|-------|------------------------|-------|------|-----|-----|----|-----|----|-------|-----|-----|-----|----|----|-----|-----|----|------|------|
| YEAR | CLUB | W-L | ERA | G | GS | CG | SHO | SV | IP | Н | R | ER | HR | НВ | BB | SO | WP | K/9 | BAA |
| 2013 | AZL Reds | 1-3 | 2.36 | 12 | 4 | 0 | 0 | 0 | 34.1 | 32 | 18 | 9 | 0 | 0 | 8 | 30 | 2 | 7.9 | .237 |
| 2014 | Billings | 5-4 | 3.87 | 15 | 15 | 2 | 2 | 0 | 76.2 | 80 | 43 | 33 | 5 | 2 | 15 | 71 | 5 | 8.3 | .263 |
| 2015 | Dayton | 13-8 | 2.43 | 27 | 26 | 0 | 0 | 0 | 152.0 | 145 | 54 | 41 | 7 | 11 | 25 | 135 | 3 | 8.0 | .252 |
| 2016 | Daytona | 8-3 | 2.50 | 13 | 13 | 1 | 1 | 0 | 79.1 | 58 | 24 | 22 | 6 | 5 | 17 | 76 | 2 | 8.6 | .206 |
| | Pensacola | 6-3 | 4.92 | 14 | 14 | 0 | 0 | 0 | 71.1 | 78 | 45 | 39 | 12 | 6 | 20 | 65 | 2 | 8.2 | .281 |
| 2017 | Pensacola | 7-3 | 1.59 | 14 | 14 | 1 | 1 | 0 | 85.0 | 57 | 15 | 15 | 5 | 2 | 17 | 87 | 0 | 9.2 | .190 |
| | Louisville | 3-4 | 2.73 | 10 | 10 | 0 | 0 | 0 | 59.1 | 52 | 24 | 18 | 4 | 2 | 13 | 51 | 5 | 7.7 | .233 |
| | CINCINNATI | 1-2 | 2.70 | 4 | 4 | 0 | 0 | 0 | 20.0 | 19 | 6 | 6 | 0 | 4 | 11 | 14 | 1 | 6.3 | .253 |
| 2018 | Louisville | 2-1 | 2.73 | 5 | 5 | 0 | 0 | 0 | 29.2 | 22 | 9 | 9 | 4 | 1 | 11 | 20 | 3 | 6.1 | .206 |
| | CINCINNATI | 7-9 | 4.98 | 23 | 23 | 0 | 0 | 0 | 112.0 | 125 | 68 | 62 | 22 | 3 | 53 | 110 | 1 | 8.8 | .283 |
| 2019 | Louisville | 1-2 | 4.00 | 3 | 3 | 0 | 0 | 0 | 9.0 | 8 | 4 | 4 | 0 | 1 | 3 | 13 | 0 | 13.0 | .242 |
| | CINCINNATI | 3-12 | 5.14 | 25 | 25 | 0 | 0 | 0 | 129.2 | 136 | 82 | 74 | 25 | 6 | 34 | 129 | 2 | 9.0 | .266 |
| 2020 | CINCINNATI | 2-2 | 3.59 | 10 | 9 | 0 | 0 | 0 | 47.2 | 34 | 21 | 19 | 6 | 4 | 21 | 60 | 2 | 11.3 | .198 |
| 2021 | CINCINNATI | 13-6 | 3.75 | 33 | 33 | 0 | 0 | 0 | 180.0 | 158 | 78 | 75 | 24 | 10 | 64 | 210 | 4 | 10.5 | .234 |
| 2022 | CINCINNATI | 5-7 | 4.40 | 19 | 19 | 0 | 0 | 0 | 104.1 | 91 | 53 | 51 | 12 | 2 | 39 | 114 | 3 | 9.8 | .232 |
| | MINNESOTA | 1-1 | 4.41 | 4 | 4 | 0 | 0 | 0 | 16.1 | 13 | 8 | 8 | 4 | 0 | 4 | 12 | 0 | 6.6 | .220 |
| Minor | League Totals | 46-31 | 2.87 | 113 | 104 | 4 | 4 | 0 | 596.2 | 532 | 236 | 190 | 43 | 30 | 129 | 548 | 22 | 8.3 | .238 |
| Ameri | can League Totals | 1-1 | 4.41 | 4 | 4 | 0 | 0 | 0 | 16.1 | 13 | 8 | 8 | 4 | 0 | 4 | 12 | 0 | 6.6 | .220 |
| Natio | nal League Totals | 31-38 | 4.35 | 114 | 113 | 0 | 0 | 0 | 593.2 | 563 | 308 | 287 | 89 | 29 | 222 | 637 | 13 | 9.7 | .248 |
| Major | League Totals | 32-39 | 4.35 | 118 | 117 | 0 | 0 | 0 | 610.0 | 576 | 316 | 295 | 93 | 29 | 226 | 649 | 13 | 9.6 | .248 |

| | | MAH | LE'S | CA | RE | ER F | IEL | DIN | IG R | EC0 | RD | | | | | | |
|----------|------|------|------|------|------|------|------------|-----|------|-----|----|-----|----|----|----|------|------|
| POSITION | PCT | G | | - | 20 | | Α | | Е | | | TC | | DP | | - 1 | PB |
| Pitcher | .962 | 118 | 3 | 4 | 45 | | 57 | | 4 | | | 106 | | 5 | | - | |
| | | | MAH | ILE' | 'S B | ATT | ING | RE | COF | ₹D | | | | | | | |
| BATTING | | AVG | AB | R | Н | 2B | 3B | HR | RBI | SH | SF | HBP | BB | SO | SB | OBP | OPS |
| Career | | .080 | 125 | 6 | 10 | 2 | 0 | 0 | 1 | 16 | 0 | 1 | 7 | 50 | 0 | .135 | .231 |

| MAHLE'S I | PROFESSIONAL INJURED L | IST HISTORY |
|--------------------------------|-----------------------------|-------------|
| DATES | INJURY | LEVEL |
| September 4-end of 2022 season | Right Shoulder Inflammation | Minnesota |
| August 20-September 3, 2022 | Right Shoulder Inflammation | Minnesota |
| July 6-24, 2022 | Right Shoulder Strain | Cincinnati |
| July 22-August 22 2019 | Left Hamstring Strain | Cincinnati |



IF/OF

OPENING DAY AGE: 24 BORN: 3/23/1999 in DeLand, FL RESIDES: Orange Park, FL

M.L. SERVICE: None OPTIONS USED: 0 of 3 CONTRACT STATUS: Signed thru 2023

PERSONAL: Christopher Austin Martin...Twitter: @austin martin99...Instagram: @austin martin99...played high school baseball at Trinity Christian Academy in Jacksonville, FL...was teammate and roommate of Twins prospect Royce Lewis on the Team USA 15U squad that finished second at the 2014 World Baseball Softball Confederation (WBSC) World Cup in Mexico...attended Vanderbilt University from 2018-2020...worked out in the 2021-22 offseason at a facility near St. Thomas University in Florida; among the folks he worked out with were the Washington Nationals' Juan Soto and the New York Mets' Brandon Nimmo...likes to fish, hang out with his friends, play video games and go to the beach in his spare time - describes himself as a "go with the flow" kind of guy, when it comes to plans...participated in 2023 TwinsFest at Target Field in January.

CAREER HIGHLIGHTS: Ranked as 12th-best prospect in Twins system by MLB.com, entering 2023...ranked as the No. 47 prospect in baseball by Baseball America and 52nd by MLB.com (second in Twins system) entering the 2022 season...suited up for the American League at the 2021 SiriusXM All-Star Futures Game at Coors Field; went 1-for-1 with an RBI and a walk after entering the game as a sub.

2022-

- ♥ Was in Twins spring training as a non-roster invite for the first time in career...reassigned to minor league camp March 26 and began season with Double-A Wichita.
- Stole career-high four bases in four chances April 15 at Northwest Arkansas.
- Reached safely five times in six plate appearances April 16 at Northwest Arkansas, going 3-for-4 with two walks.
- Reached safely in season-long 13-straight games for Wind Surge from May 8-24 (.419 on-base percentage).
- Reached safely nine times in 10 plate appearances over two games from June 28-29 at Springfield, including a season-high tying five times on June 29 (3 hits, 2 walks).
- Placed on 7-day Injured List July 5 with a left elbow sprain...played in two games on rehab assignment with FCL Twins and reinstated on August 17.
- Stole three bases in three chances August 23 at Frisco.
- ▼ Drew multiple walks in a game 11 times on season, including a season-high of three done three times: April 15 at Northwest Arkansas, June 28 at Springfield and September 27 vs. Frisco.
- # Hit .245 (61-for-249) with a .325 slugging percentage vs. right-handed pitching, compared to .232 (22-for-95) with a .295 slugging percentage vs. left-handed pitching.
- Played 70 games (67 starts) at shortstop for the Wind Surge, seven games (all starts) at second base, seven games (all starts) in centerfield, and one start in both left and rightfield.
- Ranked second on Wind Surge in stolen bases (34), third in walks (47) and games (90), and fourth in hits (81) and runs scored (59).
- * Ranked fifth in Texas League in stolen bases (34)...caught stealing just five times on season for an 87.2 success rate.
- Played for Glendale in the Arizona Fall League, hitting .374 (31-for-83) with six doubles, one home run, 11 RBI, and a .936 OPS...named AFL Hitter of the Week from October 10-15, slashing .611/.619/.889 with a 1.508 OPS, 15 total bases and two steals...played 12 games at shortstop and five games in centerfield while at the AFL.
- * Ranked as 12th-best prospect in Twins system by MLB.com, entering 2023.

2021: Listed by Baseball America as Toronto's second-best prospect and MLB's 19th-overall prospect heading into the 2021 season...ranked 22nd overall by MLB Pipeline...was an invite to Toronto's spring training...reassigned to minor league camp and began season at Double-A New Hampshire...recorded season-high five hits (6 at-bats) June 19 vs. Hartford while playing for New Hampshire, including two doubles and four RBI...placed on 7-day Injured List with a concussion June 25; reinstated July 2...played for the American League Team in the SiriusXM Futures Game July 11 at Coors Field...entered the game late and went 1-for-1 with a single, a walk and one RBI...acquired by Minnesota via trade along with right-handed pitcher Simeon Woods Richardson, in exchange for right-handed pitcher José Berríos at the trade deadline July 30...reached base in 17-straight games between New Hampshire and Wichita from July 16-August 11, posting a .557 on-base percentage in that span (20 hits, 16 walks)...combined to hit .270 (89-for-330) with 18 doubles, two triples, five home runs, 34 RBI, 67 runs scored, 60 walks, 14 stolen bases, a .414 on-base percentage and a .796 OPS between New Hampshire and Wichita...hit ...275 (22-for-80) against left-handed pitching and .269 (67-for-249) against right-handed pitching...played 46 games (all starts) in centerfield and 43 games (42 starts) at shortstop between both clubs...reached base safely in 80 of 93 games played between both clubs...posted a .414 on-base percentage on the season, which would have led all of Double-A had he posted enough plate appearances to qualify, ranked tied for ninth among all Double-A players in walks (60)...ranked by Baseball America as top prospect, best strike-zone discipline and best defensive outfielder in Twins organization following season... ranked 52nd-best prospect in baseball by MLB.com, entering 2022 and second in Twins system.

2020: Ranked as the second-overall prospect by both MLB Pipeline and Baseball America heading into the 2020 First-Year Player Draft...joined Toronto for Summer Camp at Rogers Centre in July...spent the regular season at the club's alternate training site in Dunedin. FL.

EUR CAREER: Played three seasons at Vanderbilt University from 2018-20...hit .377 (20-for-53) with six doubles, three home runs and 11

RBI over 16 games in the shortened 2020 college season...posted a .507 on-base percentage as he drew 10 walks and was hit by a pitch five times while striking out just twice...hit .392 with a .507 on-base percentage in his junior year in 2019 for the Commodores...part of Vanderbilt's College World Series championship team in 2019, a season in which he led all NCAA Division I batters in runs (87), while topping the Southeastern Conference in batting average (.392) and on-base percentage (.486)...his 87 runs scored set a Vanderbilt single-season record...named to the 2019 All-SEC First Team and the SEC All-Defensive Team...a year earlier, claimed 2018 Collegiate Baseball Freshman All-America honors.

PROFESSIONAL: Selected by Toronto in the first round (5th overall) in the 2020 First-Year Player Draft; signed by Blue Jays scout Nate Murrie... originally selected by Cleveland in the 37th round in 2017 but did not sign.

| | MARTIN'S PLAYING RECORD | | | | | | | | | | | | | | | | | | |
|-------|-------------------------|------|-----|-----|--------|-------|--------|---------|------|-------|--------|--------|-----|-----|-----|----|----|------|------|
| YEAR | CLUB | AVG | G | AB | R | Н | 2B | 3B | HR | RBI | SH | SF | HBP | BB | SO | SB | CS | OBP | OPS |
| 2020 | | | | S | PENT S | EASON | AT TOR | RONTO'S | ALTE | RNATE | TRAINI | NG SIT | E | | | | | | |
| 2021 | New Hampshire | .281 | 56 | 196 | 43 | 55 | 10 | 2 | 2 | 16 | 0 | 3 | 14 | 37 | 53 | 9 | 3 | .424 | .807 |
| | Wichita | .254 | 37 | 134 | 24 | 34 | 8 | 0 | 3 | 19 | 0 | 1 | 10 | 23 | 30 | 5 | 1 | .399 | .779 |
| 2022 | FCL Twins | .250 | 2 | 8 | 1 | 2 | 1 | 0 | 0 | 3 | 0 | 0 | 0 | 2 | 1 | 1 | 1 | .400 | .775 |
| | Wichita | .241 | 90 | 336 | 59 | 81 | 13 | 3 | 2 | 32 | 0 | 2 | 21 | 47 | 54 | 34 | 5 | .367 | .683 |
| Minor | League Totals | .255 | 185 | 674 | 127 | 172 | 32 | 5 | 7 | 70 | 0 | 6 | 45 | 109 | 138 | 49 | 10 | .391 | .740 |

| MART | IN'S PROFESSIONAL INJURE | D LIST HISTORY |
|------------------------|--------------------------|------------------------|
| DATES | INJURY | LEVEL |
| July 5-August 17, 2022 | Left Elbow Sprain | Double-A Wichita |
| June 25-July 2, 2021 | Concussion | Double-A New Hampshire |

TWINS ARIZONA FALL LEAGUE PARTICIPANTS

GRAND CANYON

Rex De La Nuez, OF Chip Hale, IF Jon Henry, P Ray Ortiz, OF Derek Parks, C Scott Ullger, Mgr.

SUN CITIES Tom Gourdin, P Jeff Harris, P Corey Koskie, IF Chad Moeller, C Mike Moriarty, IF Brad Niedermaier, P Dan Perkins, P Benj Sampson, P Al Newman, Mgr.

PHOENIX

Rob Bowen, C Willie Eyre, P Brent Hoard, P Justin Mornéau, IF Michael Restovich, OF Brad Thomas, P John Russell, Mgr.

PHOENIX

Nick Blackburn, P Drew Butera, C Matt Macri, IF Eduardo Morlan, P Ryan Mullins, P Trevor Plouffe, IF Anthony Swarzak, P Gary Lucas, Ch.

PFÓRIA PEORIA
Evan Bigley, OF
Logan Darnell, P
Kyle Gibson, P
Chris Herrmann, C
Nate Roberts, OF
Dan Rohlfing, C
Caleb Thielbar, P
Michael Tonkin, P
Alan Rail Trn Alan Rail, Trn.

SURPRISE Ryan Eades, RHP Tom Hackimer, RHP Tyler Jay, LHP Sean Miller, IF Chris Paul, IF Andrew Vasquez, LHP LaMonte Wade, OF

TEMPE

Anthony Byrd, OF Mike Durant, C Sean Gavaghan, P Denny Hocking, IF Todd Ritchie, P Bill Wissler, P lim Kahmann, Trn.

PHOENIX Torii Hunter, OF Mike Lincoln, P Joe Mays, P Doug Mientkiewicz, IF A.J. Pierzynski, C Brent Stentz, P Lanning Tucker, Trn.

2003 Grand Canyon

Henry Bonilla, P Rob Bowen, C Jake Mauer, C Pat Neshek, P Terry Tiffee, IF Brian Wolfe, P Dave Pruemer, Trn.

PHOENIX

Rob Delaney, P Tim Lahey, P Jeff Manship, P Dustin Martin, OF Anthony Slama, P Steve Tolleson, IF Danny Valencia, IF Stan Cliburn, Mgr.

2013 GLENDALE A.J. Achter, RHP A.J. ACNTER, RHP Byron Buxton, OF Zach Jones, RHP Max Kepler, OF Trevor May, RHP Alex Meyer, RHP Eddie Rosario, IF Jeff Smith, Ch.

SALT RIVER Travis Blankenhorn, IF Adam Bray, RHP Jaylin Davis, OF Griffin Jax, RHP Hector Lujan, RHP Luke Raley, OF Devin Smeltzer, LHP Tommy Watkins, Mgr.

CHANDLER Marty Cordova, OF Gus Gandarillas, P Brian Raabe, IF Dan Serafini, P Scott Stahoviak, IF Scott Watkins, P Gorman Heimueller, Ch. Rick McWane, Trn.

GRAND CANYON Dan Cey, IF Michael Cuddyer, IF David Hooten, P Matt Kinney, P Chad Moelfer, C Nate Yeskie, P Bill Springmon, Ch Bill Springman, Ch.

GRAND CANYON Scott Baker, P Jason Bartlett, IF Rob Bowen, C Jesse Crain, P J.D. Durbin, P Jason Kubel, OF Kevin West, OF Jose Marzan, Ch.

MESA Alex Burnett, P Steve Hirschfeld, P Mike McCardell, P Chris Parmelee, IF Steve Singleton, IF Spencer Steedley, P Rene Tosoni, Of Larry Bennese, Trn.

2014
SALT RIVER
Jason Adam, RHP
Byron Buxton, OF
Max Kepler, OF
Zack Jones, RHP
Jake Reed, RHP
Taylor Rogers, LHP
Eddie Rosario, OF
Alan Rail, Trn.

2019 SALT RIVER Dakota Chalmers, RHP Moises Gomez, RHP Royce Lewis, SS Jovani Moran, LHP Zach Neff, LHP Luke Raley, OF Ben Rortvedt, C Luis Ramirez, Ch. Ben Myers, Trn.

PFORIA

LaTroy Hawkins, P Matt Lawton, OF Dan Naulty, P Kevin Ohme, P Jamie Ogden, OF Mitch Simons, IF Todd Walker, IF

GRAND CANYON Bobby Kielty, OF Matt Kinney, P Matthew LeCroy, C Kyle Lohse, P Lee Marshall, P Ryan Mills, P Rick Anderson, Ch. Jeff Carter, Ch. Dave Pruemer, Trn.

2005 GRAND CANYON Ricky Barrett, P Travis Bowyer, P Garrett Jones, 1B Matt Moses, IF Glen Perkins, P Denard Span, OF Tony Leo, Trn.

PEORIA PEURIA
Joe Benson, OF
David Bromberg, P
Carlos Gutierrez, P
Chris Parmelee, IF
Ben Revere, OF
Tyler Robertson, P
Kyla Waldron, P Kyle Waldrop, P Floyd Rayford, Ch.

SCOTTSDALE Nick Burdi, RHP Mitch Garver, C Trevor Hildenberger, RHP Jake Reed, RHP Taylor Rogers, LHP Stuart Turner, C Adam Brett Walker II, OF Chad Allen, Ch.

SCOTTSDALE Andrew Bechtold, IF Zach Featherstone, LHP Kody Funderburk, LHP Cody Laweryson, RHP Michael Helman, IF Evan Sisk, LHP Matt Wallner, OF Rvan Smith, Ch.

SCOTTSDALE

Jason Bell, P J.J. Johnson, OF Jamie Ogden, OF Mark Redman, P Todd Ritchie, P Dan Serafini, P Stu Cliburn, Ch.

GRAND CANYON

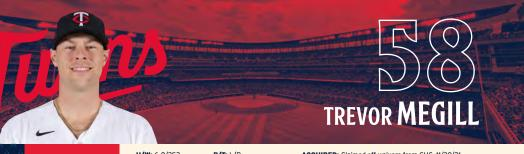
Grant Balfour, P Rob Bowen, C Michael Cuddyer, IF Peter Fisher, P Kevin Frederick, P Matthew LeCroy, C Michael Restovich, OF

MESA Kevin Cameron, P Doug Deeds, OF Matt Moses, IF Matt Moses, IF Jay Sawatski, P Errol Simonitsch, P Kevin Slowey, P Matt Tolbert, IF David Winfree, IF Larry Bennese, Trn.

MESA Cole DeVries, P Brian Dozier, IF Chris Herrmann, C Aaron Hicks, OF Brett Jacobson, P Bruce Pugh, P Dakota Watts, P Steve Mintz, Ch.

SURPRISE John Curtiss, RHP
Mitch Garver, C
Nick Gordon, IF
Tanner English, OF
Mason Melotakis, LHP
Stabbar Canables LHE Stephen Gonsalves, LHP Randy Rosario, LHP Ivan Arteaga, Ch.

2022 GLENDALE Denny Bentley, LHP Edouard Julien, IF Austin Martin, IF/OF Alex Isola, C Jon Olsen, RHP Francis Peguero, I Ryan Shreve, RHP RHP



H/W: 6-8/252 B/T: L/R
OPENING DAY AGE: 29
BORN: 12/5/1993 in Long Beach, CA
RESIDES: Seal Beach, CA

ACQUIRED: Claimed off waivers from CHC, 11/30/21
M.L. SERVICE: 1 year, 74 days
OPTIONS USED: 1 of 3
CONTRACT STATUS: Signed thru 2023

CG: - -

Low-Hit CG: - -

IP: 2.2. 5/27/22 vs. KC

SO: 4. 2x. last 8/27/22 vs. SF

Win-Streak: 3. 5/28-8/6/22

Walks: 2, 5x, last 9/23/22 vs. LAA

PERSONAL: Trevor J. Megill (pronounced meh-GILL)...Twitter: @TrevorMegill...Instagram: @trevormegill... married to Katie Wayland...the couple has two dogs named Blue and Nona — Nona is Blue's mother and Trevor and Katie adopted her just after the 2022 season ended...graduated from Bixby Charter School (CA)...brother, Tylor, is a pitcher in the New York-NL system...his sister, Ryleigh, was on the USC crew team and won the Strength of Troy Award...attended Loyola Marymount University in Los Angeles, CA...named honorable mention All-WCC and to the All-Freshman team in 2012 before taking home honorable mention honors in 2015...supports Strikeout for a Cause, which helps support military familes...participated in 2023 TwinsFest at Target Field in January.

CAREER HIGHLIGHTS: Twins are third organization (San Diego - 2015-19 & Chicago-NL - 2021)...made major league debut April 26, 2021 at Atlanta...earned first major league win September 3, 2021 vs. Pittsburgh.

league debut April 25, 2021 at Atlanta...earned first major league win september 3, 202

POSTSEASON CAREER: Has never appeared at major league level.

2022:

- * Claimed off waivers from Chicago-NL November 30, 2021.
- Was not tendered a contract and signed with the Twins on a minor league free agent contract with an invite to spring training...reassigned
 to minor league camp from Twins spring training March 30.
- Appeared in nine games for Triple-A St. Paul from April 5-15, going 0-2, 3.27 ERA (11.0 IP, 4 ER) with two saves, four walks and 15 strikeouts.
- * Had contract selected by Minnesota May 21.
- Struck out 22 total batters in first 13 appearances with Twins from May 22-July 14, including a season-high four in 1.1 innings pitched May 30 at Detroit.
- Posted a season-long 10.0-inning scoreless streak for the Twins from July 9-August 2.
- Placed on Restricted List while the team traveled to Toronto from June 3-6.
- Placed on 15-day Injured List with right shoulder impingement June 19...pitched in one game with the Saints on rehab assignment and reinstated July 4.
- Went 2-1, 2.25 ERA (20.0 IP, 5 ER) with a .186 opponent batting average in 14 games pre-All-Star break, compared to 1-2, 6.05 ERA (19.1 IP, 13 ER) in 19 games post-All-Star break.
- * Held left-handed batters to a .250 opponent batting average, compared to .307 vs. right-handed batters.
- * Placed on 15-day Injured List October 3 with a left oblique strain with two games remaining, ending his season.
- * Allowed just four of 16 inherited runners to score for a 25.0 IRS percentage, third-best on the club.
- Ranked sixth on staff in games (39) and fifth in strikeouts-per-9.0 IP (9.8).

2021: Was in Cubs spring training and was optioned to alternate training site March 31...did not appear immediately at the minor league level due to delayed schedule...had contract purchased from Triple-A lowa April 26 and made major league debut the same day, tossing 1.0 scoreless inning in Atlanta, including first career strikeout, fanning Ozzie Albies...struck out season-high three batters in three separate outings: August 18 at Cincinnati, September 3 vs. Pittsburgh and September 7 vs. Cincinnati...earned first major league win September 3 vs. Pittsburgh, pitching 1.1 scoreless innings with no walks and three strikeouts...recorded first and only hold of the season after throwing a scoreless seventh inning September 17 at Milwaukee...walked just two batters in final 21 appearances from July 29-October 2 (19.0 IP)...posted a 4.91 ERA (11.0 IP, 6 ER) in his last 11 outings from August 27-October 2...struck out at least one batter in 17 of 28 appearances and multiple batters in 10 games... posted a 3.75 strikeouts-per-walk ratio, sixth best among NL rookies (minimum 20.0 IP)...his 11.41 strikeouts-per-9.0 IP ranked ninth...claimed off waivers by Minnesota November 30...had contract non-tendered later that day, signing with Triple-A St. Paul.

2020: Selected by Chicago-NL ninth overall in the major league phase of the Rule 5 Draft on December 12...spent entire season at Cubs alternate training site at Four Winds Field in South Bend. IN.

2019: Combined to go 2-2 with six saves and a 3.86 ERA (60.2 IP, 26 ER) in 39 relief appearances, primarily with Triple-A EI Paso (San Diego) along with stops at Double-A Amarillo and High-A Lake Elsinore...went 2-2, 4.47 ERA (50.1 IP, 25 ER) in 32 relief outings with EI Paso...walked 22 batters and struck out 87, good for an average of 12.9 strikeouts-per-9.0 innings, while reaching the Triple-A level for the first time in his career... placed on 7-day Injured List while at Amarillo from April 13-May 13 with right elbow inflammation.

2018: Went 2-1, 3.35 ERA (37.2 IP, 14 ER) in 25 relief outings, split nearly evenly between High-A Lake Elsinore (13 games) and Double-A San Antonio (11 games)...also appeared in one game with the AZL Padres...placed on 7-day Injured List from May 30-August 4 with a left oblique muscle strain... struck out 42 batters and walked just eight between the three clubs...with Lake Elsinore, struck out 32 batters and walked just one in 19.2 innings.

THIS AND THAT

Favorite offseason activity: Off-roading Favorite sport other than baseball: Golf Favorite vacation destination: Aspen Favorite opposing ballpark: Wrigley Field Favorite TV Show: South Park Go-to pregame meal: Rice, beans, steak 2017: Made his season debut on June 26, as he returned from Tommy John surgery...went 5-0, 2.63 ERA (27.1 IP, 8 ER) in 21 relief outings, posting a 0.95 WHIP...spent most of the season with Low-A Tri-City (San Diego), going 3-0, 0.98 ERA (2 ER/18.1 IP) in 16 relief outings.

2016: Missed entire season with a right elbow strain and underwent Tommy John surgery.

2015: In first pro season, went 2-0, 3.16 ERA (31.1 IP, 11 ER) in 17 relief outings between the AZL Padres and Low-A Tri-City (San Diego)...was 2-0, 2.70 ERA (20.0 IP, 6 ER) in 10 outings with Tri-City.

PROFESSIONAL: Originally selected by St. Louis in the third round of 2014 First-Year Player Draft but did not sign, remaining at Loyola Marymount University...selected by San Diego in the seventh

round of the 2015 First-Year Player Draft; signed by scout Brent Mayne...selected by Chicago-NL in the major league phase of the Rule 5 Draft on December 12, 2019...claimed off waivers by Minnesota on November 30, 2021...was non-tendered by the Twins that same day and signed minor league contract with Triple-A St. Paul.

| | MEGILL'S PLAYING RECORD | | | | | | | | | | | | | | | | | | |
|-------|---|------|-------|-----|--------|------|---------|-------|-----------|---------|--------|---------|----|----|----|-----|----|------|------|
| YEAR | CLUB | W-L | ERA | G | GS | CG | SHO | SV | IP | Н | R | ER | HR | НВ | BB | SO | WP | K/9 | BAA |
| 2015 | AZL Padres | 0-0 | 3.97 | 7 | 0 | 0 | 0 | 0 | 11.1 | 13 | 6 | 5 | 1 | 0 | 3 | 16 | 2 | 12.7 | .289 |
| | Tri-City | 2-0 | 2.70 | 10 | 0 | 0 | 0 | 1 | 20.0 | 14 | 6 | 6 | 4 | 0 | 8 | 27 | 4 | 12.2 | .187 |
| 2016 | | | | | | | II. | JUREI | D - DID N | IOT PIT | СН | | | | | | | | |
| 2017 | AZL Padres 1 | 1-0 | 2.84 | 3 | 0 | 0 | 0 | 0 | 6.1 | 4 | 2 | 2 | 0 | 0 | 3 | 6 | 0 | 8.5 | .174 |
| | Tri-City 3-0 0.98 16 0 0 0 2 18.1 10 2 2 0 0 2 35 4 17.2 .149 | | | | | | | | | | | | | | | | | | |
| | Lake Elsinore | 1-0 | 13.50 | 2 | 0 | 0 | 0 | 0 | 2.2 | 5 | 4 | 4 | 0 | 0 | 2 | 3 | 1 | 10.1 | .385 |
| 2018 | AZL Padres 2 | 0-0 | 9.00 | 1 | 0 | 0 | 0 | 0 | 1.0 | 2 | 1 | 1 | 0 | 0 | 0 | 1 | 0 | 9.0 | .500 |
| | Lake Elsinore | 1-1 | 3.20 | 13 | 0 | 0 | 0 | 1 | 19.2 | 13 | 7 | 7 | 3 | 2 | 1 | 32 | 2 | 14.6 | .186 |
| | San Antonio | 1-0 | 3.18 | 11 | 0 | 0 | 0 | 0 | 17.0 | 16 | 6 | 6 | 2 | 0 | 7 | 9 | 0 | 4.8 | .254 |
| 2019 | Lake Elsinore | 0-0 | 0.00 | 3 | 0 | 0 | 0 | 0 | 4.0 | 2 | 0 | 0 | 0 | 0 | 1 | 8 | 0 | 18.0 | .143 |
| | Amarillo | 0-0 | 1.42 | 4 | 0 | 0 | 0 | 0 | 6.1 | 5 | 1 | 1 | 0 | 1 | 2 | 8 | 0 | 11.4 | .227 |
| | El Paso | 2-2 | 4.47 | 32 | 0 | 0 | 0 | 6 | 50.1 | 56 | 28 | 25 | 5 | 1 | 19 | 71 | 6 | 12.7 | .284 |
| 2020 | | | | SI | PENT S | EASO | N AT CI | HICAG | O-NL ALT | ERNAT | E TRAI | NING SI | TE | | | | | | |
| 2021 | Iowa | 0-0 | 5.14 | 12 | 0 | 0 | 0 | 1 | 14.0 | 12 | 8 | 8 | 2 | 1 | 8 | 20 | 4 | 12.9 | .222 |
| | CHICAGO-NL | 1-2 | 8.37 | 28 | 0 | 0 | 0 | 0 | 23.2 | 36 | 24 | 22 | 7 | 1 | 8 | 30 | 5 | 11.4 | .343 |
| 2022 | St. Paul | 0-2 | 3.00 | 10 | 0 | 0 | 0 | 2 | 12.0 | 11 | 6 | 4 | 2 | 0 | 4 | 16 | 2 | 12.0 | .282 |
| | MINNESOTA | 4-3 | 4.80 | 39 | 0 | 0 | 0 | 0 | 45.0 | 50 | 29 | 24 | 4 | 1 | 17 | 49 | 2 | 9.8 | .282 |
| Minor | League Totals | 11-5 | 3.49 | 124 | 0 | 0 | 0 | 13 | 183.0 | 163 | 77 | 71 | 19 | 5 | 60 | 252 | 25 | 12.4 | .238 |
| Major | League Totals | 5-5 | 6.03 | 67 | 0 | 0 | 0 | 0 | 68.2 | 86 | 53 | 46 | 11 | 2 | 25 | 79 | 7 | 10.4 | .305 |

| | MEGILL'S CAREER FIELDING RECORD | | | | | | | | | | | | |
|-----------------------------|---------------------------------|----|---|---|---|----|---|---|--|--|--|--|--|
| POSITION PCT G PO A E TC DP | | | | | | | | | | | | | |
| Pitcher | .700 | 67 | 1 | 6 | 3 | 10 | 1 | _ | | | | | |

| MEGILL | 'S PROFESSIONAL INURED LI | ST HISTORY |
|------------------------------|----------------------------|----------------------|
| DATES | INJURY | LEVEL |
| October 3-end of 2022 season | Left Oblique Strain | Minnesota |
| September 17-20, 2022 | COVID IL | Minnesota |
| June 19-July 4, 2022 | Right Shoulder Impingement | Minnesota |
| April 30-June 2, 2021 | Right Elbow Strain | Chicago-NL |
| April 13-May 13, 2019 | Right Elbow Inflammation | Double-A Amarillo |
| May 30-August 4, 2018 | Left Oblique Strain | Double-A San Antonio |
| June 27-end of 2016 season | Right Elbow Strain | Low-A Fort Wavne |

| WIN | DATE | OPPONENT | SCORE | WINNING PITCHER |
|-------|--------------------|-----------------|-------|-----------------|
| 1 | April 11, 1961 | at New York-AL | 6-0 | Pedro Ramos |
| 500 | August 23, 1966 | at Washington | 7-0 | Jim Kaat |
| 1,000 | July 12, 1972 | vs. Milwaukee | 7-1 | Bert Blyleven |
| 1,500 | August 17, 1978 | vs. Kansas City | 6-5 | Roger Érickson |
| 2,000 | September 25, 1985 | at Texas | 5-1 | Bert Blyleven |
| 2,500 | September 28, 1991 | at Toronto | 5-0 | Jack Morris |
| 3,000 | May 4, 1999 | vs. New York-AL | 8-4 | Mike Lincoln |
| 3,500 | May 7, 2005 | at Tampa Bay | 8-1 | Kyle Lohse |
| 4,000 | September 12, 2010 | at Cleveland | 6-2 | Kevin Slowey |
| 4,500 | September 29, 2017 | vs. Detroit | 6-3 | José Berríos |



IF 💮

H/W: 6-2/206 B/T: R/R
OPENING DAY AGE: 24
BORN: 6/29/1998 in Vega Alta, PR
RESIDES: Vega Alta. PR

ACQUIRED: Lottery Round B (73rd overall), 2015 MLB Draft M.L. SERVICE: To days OPTIONS USED: 1 of 3 CONTRACT STATUS: Signed thru 2023

PERSONAL: Jose Francisco Miranda Palacios...wife, Paola (married December 2022) and daughter, Valentina...Valentina is a big fan of the movie "Encanto", whose music was written by Jose's cousic Lin-Manuel Miranda, best known as the creator of "Hamilton"...ranked as the 113th-best prospect from Puerto Rico in the 2016 MLB First-Year Player Draft by Baseball America...was a member of the Team Puerto Rico squad that won a gold medal at the U14 World Championships and a gold medal at the U16 World Championships...won back-to-back MVP awards as a member of the USSSA Elite World Scriec Championship teams...recognized as the Rookie of the Year at the Liga de Béisbol Juvenil Double-A de Puerto Rico (Double-A Youth Baseball League of Puerto Rico) in 2014...in 2015, was named the champion bat at the Double-A Youth League with a batting average of .664...went on 2023 Twins Winter Caravan, visiting Minneapolis' Southside Village Boys & Girls Club, as well as St. Cloud, MN and Fargo, ND...participated in 2023 TwinsFest at Target Field in January.

CAREER HIGHLIGHTS: Selected to play for Team Puerto Rico in 2023 World Bsaeball Classic...named AL Rookie of the Month in July 2022...named to 2022 Baseball Digest MILB All-Rookie Team...made major league debut on May 2, 2022 at Baltimore...ecorded first major league hit on May 3, 2022 at Baltimore, doubling off Bruce Zimmermann...hit first major league home run on May 6, 2022 vs. Oakland, off Zach Logue...ranked as third-best prospect (95th in baseball) in Twins organization per MLB.com entering 2022...also ranked as 90th-best prospect in baseball per Baseball America...named winner of 2021 Sherry Robertson Award as Twins Minor League Player of the Year...hit 30 home runs in 2021, tops among Twins minor leaguers; first Twins minor leaguer to hit 30 since Daniel Palka in 2016 (34 HR)...also became first Twins minor leaguer with at least 30 doubles and 30 homers since Adam Brett Walker (31 28, 31 HR) in 2015...was a 2021 Baseball

Hits: 3, 9x, last 9/27/22 vs. CWS
RBI: 3, 6x, last 8/1/22 vs. DET
HR: 2, 6/3/22 at TOR
GS: - SB: 1, 8/3/22 vs. DET
Hit-Streak: 7, 6/27-7/2/22
WALK-OFF HITS/PA
7/2/22 vs. BAL (1B)
7/13/22 vs. MIL (HR)
MULTI-HR GAMES
6/3/22 at TOR

CAREER HIGHS



TWINS ALL-TIME LEADERS

RBI FOR ROOKIES

Gary Gaetti. 198284

Jimmie Hall, 1976......80

6. Bobby Darwin, 197280

1. Rich Rollins, 1962.....

2. Tony Oliva, 1964

8. Butch Wynegar, 1976...... 9. Jose Miranda, 2022.....

$\textit{America} \ \textit{Minor} \ \textit{League} \ \textit{All-Star...} \textit{named} \ \textit{Mil.B.} \textit{com} \ \textit{organization} \ \textit{All-Star} \ \textit{in} \ 2017 \ \textit{and} \ 2018... \textit{was} \ \textit{Appalachian} \ \textit{League} \ \textit{Postseason} \ \textit{All-Star} \ \textit{in} \ 2017.$

2022:

- Was in Twins spring training for second-straight season after being added to 40-man roster in November 2021...optioned to Triple-A St. Paul March 30.
- Played in 21 games for the Saints from April 5-30, hitting .256 (22-for-86) with a .737 OPS...hit .300 (15-for-50) with an .871 OPS in his final 13 games prior to recall.
- * Recalled by Minnesota May 2 (Miguel Sanó IL).
- * Made major league debut May 2 at Baltimore, going 0-for-4, starting at third base and batting sixth.
- Recorded first major league hit May 3 at Baltimore, doubling off Bruce Zimmermann; also recorded first career RBI on the play.
- * Hit first career home run May 6 vs. Oakland, a solo shot off Zach Logue.
- # Hit just .164 (11-for-67) with a .484 OPS in first 19 career games and was optioned back to St. Paul May 29 but did not play for Saints, because he was recalled by Minnesota the next day when Royce Lewis landed on the Injured List...stayed with Twins the rest of season and hit .286 (108-for-377) with a .797 OPS in 106 games.
- Noyee Lewis landed on the injured List...stayed with Twins the lest of season and fire .200 (100 for 577)
- * Had first career two-homer game June 3 at Toronto.
- Recorded first career walk-off with a ninth-inning single July 2 vs. Baltimore, off future teammate Jorge López.
- Recorded second career walk-off 11 days later July 13 vs. Milwaukee, hitting a three-run homer off Josh Hader, capping a 4-1 Twins victory.
- Recorded three consecutive three-hit games from July 24-27, the first Twins rookie with a streak of three-or-more games with three-plus hits since Danny Valencia did it in four straight from July 24-27, 2010 (3, 3, 4, 4).
- Named American League Rookie of the Month for July, hitting .353/.405/.603 with 13 runs scored, 24 hits, two doubles, five home runs and 19 RBI over 20 games played...hit .426 with 20 hits during a 13-game span from July 5-27, scoring 10 runs with six extra-base hits and 15 RBI during the stretch.
- Among AL players in July, he finished fifth in batting average, tied for fifth in RBI, eighth in OPS, ninth in slugging and 12th in on-base percentage...his .353 average in July was the second highest for a Twins rookie in July, trailing only Tony Oliva's 1964 July average of .357... he became the first Twins rookie with a July OPS over 1.000 in club history (minimum 70 PA)...marked just the 10th time in club history for a rookie to have OPS over 1.000 in any month (minimum 70 PA): Kent Hrbek (April 1982 1.102), Rich Rollins (April 1962 1.059), Tony Oliva (May 1964 1.136), Jimmie Hall (June 1963 1.042), Hall (August 1963 1.114), Matt Lawton (August 1996 1.016), Miguel Sanó (August 2015 1.006), Chris Parmelee (September 2011 1.035) and Dave Engle (September 1981 1.002).
- * Recorded first career stolen base August 3 vs. Detroit, off Tucker Barnhart and Derek Law.

- Had dinner with famed cousin Lin-Manuel Miranda and family members after game was postponed September 6 at New York-AL...homered
 the next day in game one of the doubleheader at Yankee Stadium.
- Recorded multiple hits in four-straight games (3, 2, 3, 2) from September 24-28, tied for longest streak by a Twin on season.
- Hit .275 (36-for-131) with nine home runs and an .821 OPS vs. left-handed pitching, compared to .265 (83-for-313) with six home runs and a .721 OPS vs. right-handed pitching for Twins.
- Played 77 games (69 starts) at first base and 34 games (27 starts) at third base....made just three errors at each position, posting a .994 fielding percentage at first base and a .951 fielding percentage at third base.
- Ranked third among AL rookies in batting average (.268), RBI (66), OPS+ (115.0) and on-base percentage (.325), fourth in slugging percentage (.426), and fifth in home runs (15), walks (28), and hits (119) — minimum 400 at-bats.
- One of four rookies in club history (since 1961) with at least 100 hits, 25 doubles, 15 home runs, 60 RBI and 25 walks in rookie season, joining Tony Oliva (1964), Gary Gaetti (1982) and Marty Cordova (1995).
- Led Twins in RBI with 66, becoming third rookie in club history to lead team in RBI, joining Bobby Darwin (80 in 1972) and Kent Hrbek (92 in 1982)...also finished ninth in club history for RBI among rookies.

THE NEW WORKOUT PLAN

Jose lost roughly 12-13 pounds this last offseason. He worked out back home in Puerto Rico, going to the gym and lifting Mondays, Wednesdays and Fridays, then doing sprints/jogging at the track on Tuesdays and Thursdays. He also worked with a nutritionist, who prepared all his meals. When asked about his workout regimen, he said he was focused on trimming down but not losing too much muscle weight in the process.

- Finished tied for 11th in club history in home runs for a rookie with 15...most since Max Kepler hit 17 in 2016.
- * Named to MLB.com/MLB Pipeline's 2022 All-Rookie Second Team.
- * Named first baseman on Baseball Digest MLB Rookie All-Star Team.
- * Selected to play for Team Puerto Rico in the 2023 World Baseball Classic, marking first career selection.

| MLB ROOKIE LEA | DERS |
|-------------------------|-------|
| OPS+ IN 2022 (MIN. 400 | AB) |
| 1. Julio Rodriguez, SEA | 145.7 |
| 2. Michael Harris, ATL | 135.4 |
| 3. Steven Kwan, CLE | 122.3 |
| 4. Jose Miranda, MIN | 115.0 |
| 5. Jeremy Peña, HOU | |

2021: Joined Twins for 2021 spring training as a non-roster depth camp player...batted .267 (4-for-15) with one double, one homer, one RBI, two walks, two runs scored and a .353 on-base percentage in 14 spring games...began the minor league season with Double-A Wichita. Mis. 345 (67-for-194) with eight doubles, 13 homers, 38 RBI, 17 walks and 36 runs scored in 47 games for the Wind Surge...named Twins minor league Player of the Week thrice with Wichita, May 9, June 6 and June 27...promoted to Triple-A St. Paul June 28, finishing the season with Saints...went 5-for-6 with one double, three home runs, six RBI and four runs scored in his Triple-A debut June 29...set a single-game career high in homers and matched his career high in RBI in that game...named Twins minor league Player of the Week July 4, after hitting .407 (11-for-27) with two doubles, four homers. 11 RBI and a 1.219 OPS for

Wichita and St. Paul during the week...hit safely in a career-best 14-straight games from August 20 to the first game September 5...batted .323 (20-for-62) with two doubles, one home run, eight RBI, five walks and seven runs scored in that span...hit .343 (117-for-341) with 24 doubles, 17 home runs, 56 RBI, 25 walks and 61 runs scored in 80 games for the Saints, from June 29 to the end of the season...recorded three multi-homer games on the season: May 7 at Springfield (2 HR), June 20 vs. Springfield (2 HR) and June 29 vs. Omaha (3 HR)...combined to hit .344 (184-for-535) with 32 doubles, 30 homers, 94 RBI, 42 walks and 97 runs scored in 127 games...led Twins system in games played, plate appearances, at-bats, hits, runs scored, doubles, homer runs and RBI...also tied for fifth among all minor leaguers in RBI...became the first Twins farmhand with at least 30 homers in a season since Daniel Palka in 2016 (34 HR)...also was the first Twins minor league hitter with at least 30 doubles and at least 30 homers in a season since Adam Brett Walker (31 2B, 31 HR) in 2015...named third baseman on Twins MilB.com organizational All-Star team...also MilB.com Player of the Year...also named to the 2021 Baseball America Minor League All-Star team at second base...named by Baseball America as fifth-best prospect, best hitter for average and best power hitter in Twins system following season...added to Twins 40-man roster on November 19...ranked 95th-best prospect in baseball by MlB.com, entering 2022 and third in Twins system.

2020: The 2020 minor league season was cancelled due to COVID-19 and was not part of the Twins' 60-man player pool...played for Criollos de Caguas in the Puerto Rican Winter League, hitting .302 (16-for-53) with six doubles, 10 runs scored, one home run and eight RBI in 15 games... named PWL Rookie of the Year for his performance...represented Puerto Rico in the 2020-21 Caribbean Series, appearing in five games.

2019: Split the season between High-A Fort Myers and Double-A Pensacola, hitting .252 (112-for-445) with 26 doubles, one triple, eight home runs, 55 RBI, 24 walks and a .671 OPS in 119 games.

2018: Split the season between Low-A Cedar Rapids and High-A Fort Myers, played in 131 games and hit .264 (133-for-503) with 27 doubles, one triple, 16 home runs and 31 walks...16 home runs and 82 RBI set new career highs...named Midwest League Player of the Week on July 15, after batting .462 (12-for-26) with two doubles, two home runs, nine RBI, a .500 on-base percentage and a 1.269 OPS in six games that week... following the season, was named a Twins MiLB.com organization All-Star.

2017: Spent entire season with Rookie-Elizabethton...tied for Appalachian League lead with 11 home runs...posted a 10.29 plate appearance-perstrikeout rate, third best in the Appy League and his 1/20.27 home run-to-at-bat ratio was second best in Appy League...named an Appy League Postseason All-Star and a Twins MiLB.com organization All-Star.

2016: Made professional debut June 24 for Rookie GCL Twins, after being selected by the Twins in Lottery Round B of the 2016 First-Year Player Draft... recorded first career hit, a single off the GCL Orioles' Joe Johnson.

PROFESSIONAL: Selected by the Twins in Lottery Round B (73rd overall) of 2016 First-Year Player Draft out of Leadership Christian Academy in Puerto Rico; signed by scout Freddie Thon.

| | | | | ı | /IIR/ | AND | A'S | PLA | YIN | G R | ECO | RD | | | | | | | |
|-------|---------------|------|-----|------|-------|-----|-----|--------|--------|--------|------|-----|-----|-----|-----|----|-----|------|-------|
| YEAR | CLUB | AVG | G | AB | R | Н | 2B | 3B | HR | RBI | SH | SF | HBP | BB | SO | SB | CS | OBP | OPS |
| 2016 | GCL Twins | .227 | 55 | 185 | 14 | 42 | 7 | 1 | 1 | 20 | 2 | 3 | 4 | 19 | 36 | 4 | 5 | .308 | .600 |
| 2017 | Elizabethton | .283 | 54 | 223 | 43 | 63 | 8 | 2 | 11 | 43 | 0 | 3 | 5 | 16 | 24 | 2 | 3 | .340 | .824 |
| 2018 | Cedar Rapids | .277 | 104 | 401 | 52 | 111 | 22 | 1 | 13 | 72 | 0 | 6 | 6 | 26 | 51 | 0 | 1 | .326 | .760 |
| | Fort Myers | .216 | 27 | 102 | 9 | 22 | 5 | 0 | 3 | 10 | 0 | 0 | 6 | 5 | 11 | 0 | 2 | .292 | .645 |
| 2019 | Fort Myers | .248 | 118 | 440 | 48 | 109 | 25 | 1 | 8 | 55 | 0 | 4 | 10 | 24 | 54 | 0 | 0 | .299 | .663 |
| | Pensacola | .600 | 1 | 1 | 5 | 1 | 3 | 1 | 0 | 0 | 0 | 0 | 0 | 0 | 0 | 0 | 0 | .600 | 1.400 |
| 2020 | | | | | | | N | 0 SEAS | ON - D | ID NOT | PLAY | | | | | | | | |
| 2021 | Wichita | .345 | 47 | 194 | 36 | 67 | 8 | 0 | 13 | 38 | 0 | 2 | 5 | 17 | 25 | 4 | 2 | .408 | .996 |
| | St. Paul | .343 | 80 | 341 | 61 | 117 | 24 | 0 | 17 | 56 | 0 | 1 | 6 | 25 | 49 | 0 | 2 | .397 | .960 |
| 2022 | St. Paul | .256 | 21 | 86 | 10 | 22 | 10 | 0 | 2 | 12 | 0 | 3 | 1 | 5 | 14 | 0 | 0 | .295 | .737 |
| | MINNESOTA | .268 | 125 | 444 | 45 | 119 | 25 | 0 | 15 | 66 | 0 | - 1 | 10 | 28 | 91 | 1 | - 1 | .325 | .751 |
| Minor | League Totals | .281 | 507 | 1977 | 274 | 556 | 110 | 5 | 68 | 306 | 2 | 22 | 43 | 137 | 264 | 10 | 15 | .338 | .783 |
| Major | League Totals | .268 | 125 | 444 | 45 | 119 | 25 | 0 | 15 | 66 | 0 | 1 | 10 | 28 | 91 | 1 | 1 | .325 | .751 |

| MIRANDA'S CAREER FIELDING RECORD | | | | | | | | | | | | |
|----------------------------------|------|-----|-----|----|---|-----|----|----|--|--|--|--|
| POSITION | PCT | G | P0 | A | E | TC | DP | PB | | | | |
| First Base | .994 | 77 | 505 | 28 | 3 | 536 | 45 | | | | | |
| Third Base | .952 | 34 | 18 | 41 | 3 | 62 | 6 | _ | | | | |
| Totals | .990 | 124 | 523 | 69 | 6 | 598 | 51 | | | | | |

| MIRANDA'S PROFESSIONAL INJURED LIST HISTORY | | | | | | | | | | | | |
|---|--------|-------|--|--|--|--|--|--|--|--|--|--|
| DATES | INJURY | LEVEL | | | | | | | | | | |
| None | | | | | | | | | | | | |





LHP

H/W: 6-1/199 B/T: L/L
OPENING DAY AGE: 25
BORN: 4/24/1997 in Mayaguez, PR
RESIDES: Sabana Grande. PR

ACQUIRED: 7th RD, 2015 MLB Draft
M.L. SERVICE: 124 days
OPTIONS USED: 1 of 3
CONTRACT STATUS: Signed thru 2023

PERSONAL: Jovani Moran Moreno (joe-vah-nee mo-ran)...Twitter: @JovaniPG...Instagram: @jmoran4240... was rated as the second-best prospect out of Puerto Rico, and the 300th overall prospect, by Basebal America entering the 2015 Draft...attended the Carlos Beltrán Baseball Academy in Puerto Rico and was recruited to play at the University of South Florida...has a cat...his favorite Puerto Rican foods are rice, pigeon beans and pork...if he wasn't a baseball player, would have become an electrical mechanic... participated in 2023 TwinsFest at Target Field in January...his favorite food to make is Mofongo with shrimp, which is a Puerto Rican olantain dish...if he had to choose another career, he would be an athletic trainer.

CAREER HIGHLIGHTS: Selected to pitch for Team Puerto Rico in the 2023 World Baseball Classic...earned first career save June 5, 2022 at Toronto...posted 11.95 K/9.0 IP ratio, setting a Twins rookie record, also 11th best in club history among all pitchers...ranked as 24th-best prospect in Twins system by MLB.com, entering 2022...made major league debut September 12, 2021 vs. Kansas City, tossing 1.1 scoreless innings (2 H. 2 BB. 2 K)...entered in the fifth and fanned Nicky Looez for his first career strikeout.

IP: 3.0, 8/31/22 vs. BOS
Walks: 4, 9/18/21 at TOR
SO: 5, 8/31/22 vs. BOS
CG: - Low-Hit CG: - Win-Streak: - -

CAREER HIGHS

POSTSEASON CAREER: Has not appeared at major league level.

2022

- * Was in Twins spring training for first time in career and optioned to Triple-A St. Paul April 3.
- * Began season with Saints and struck out 14 batters in 7.1 innings pitched over first six appearances from April 6-28.
- * Recalled by Minnesota May 2, one of five different stints with the Twins during season.
- # 12 of his first 15 appearances with Minnesota were scoreless from May 4-July 17, posting a 0.96 ERA (18.2 IP, 2 ER) in that span...each of his first six appearances were scoreless with Twins from May 4-June 6 (6.2 IP).
- * Earned first career save June 5 at Toronto, pitching 0.1 innings in a Twins 8-6 victory.
- * Set career-highs in innings pitched (3.0) and strikeouts (5) August 31 vs. Boston.
- * Struck out at least one batter in 24 of 31 games and multiple batters in 18 games with Twins.
- ₱ Did not allow a home run on season (40.2 IP)...yet to allow a home run in career (36 games, 48.2 IP).
- * Posted a 49.7% whiff rate on his changeup, while holding opponents to a .101 batting average on that pitch.
- Posted a 11.95 strikeouts-per-9.0 innings pitched ratio, ranking 14th among AL relievers...that figure also set a Twins rookie record and is 11th-best in club history among all relievers.
- Combined to go 1-3, 3.62 ERA (64.2 IP, 26 ER) with 32 walks, 97 strikeouts, a .208 opponent batting average and a .603 opponent OPS in 51 games between St. Paul and Minnesota.
- * Selected to pitch for Team Puerto Rico in the 2023 World Baseball Classic, marking first career selection.

| TWINS ALL-TIME ROOKIE LE | ADERS |
|------------------------------|-------|
| K/9.0 IP (MIN. 40.0 IP) | |
| 1. Jovani Moran, 2022 | 11.95 |
| 2. Jhoan Duran, 2022 | 11.84 |
| 3. Francisco Liriano, 2006 | 10.71 |
| 4. Trevor Hildenberger, 2017 | 9.43 |
| 5. Taylor Rogers, 2016 | 9.39 |

2021: Began the year with Double-A Wichita, going 2-1, 1.91 ERA (37.2 IP, 8 ER), 14 walks, 64 strikeouts and a .112 opponent batting average (14-for-125) in 20 games for the Wind Surge...17 of his 20 Double-A outings lasted more than 1.0 inning, including 11 appearances of at least 2.0 innings...promoted to Triple-A St. Paul July 16 and made his first career appearance at that level July 17 vs. Columbus, tossing 2.2 scoreless innings (1 H, 1 BB, 5 N)...matched his career high with six strikeouts in 2.2 innings on August 28 at Toledo...went 2-1, 3.03 ERA (29.2 IP, 10 ER), 18 walks and 45 strikeouts in 15 relief appearances for the Saints...went 4-2, 2.41 ERA (67.1 IP, 18 ER), 32 walks and 109 strikeouts in 35 relief outings between Double-A and Triple-A...his ERA ranked fifth in the Twins' system (minimum 50.0 IP)...had his contract selected by the Twins September 11 and made

his major league debut September 12 vs. Kansas City, tossing 1.1 scoreless innings (2 H, 2 BB, 2 K)...entered in the fifth and fanned Nicky Lopez for his first career strikeout...made five appearances for Minnesota, all in relief...entered games once in the fourth inning, twice in the fifth and twice in the sixth...worked a career-high 2.0 innings and recorded a career-best four strikeouts September 25 vs. Toronto...named reliever on Twins Mil.B. com organizational All-Star team...ended the season ranked as the 24th-best prospect in the Twins' system. per MI.B. com.

2020: Did not play in a professional game, as the minor league season was cancelled due to COVID-19.

2019: Split the season between GCL Twins and Double-A Pensacola, going 2-2 with a 4.54 ERA (37.2 IP, 19 ER), 25 walks and 55 strikeouts in 23 games as a reliever...spent the bulk of the year with the Blue Wahoos, going 2-2 with a 4.98 ERA (34.1 IP, 19 ER), 23 walks and 50 strikeouts...was on the 7-day Injured List twice (May 6-22, May 27-July 15) and appeared in three games on rehab assignment with the GCL Twins (3.1 IP, 2 H, 2 BB,

5 K)...struck out a season-high-tying five batters in a season-high 3.0 innings in relief on August 18 at Mississippi...following the minor league season, pitched for Salt River in the Arizona Fall League, going 0-1 with a 7.00 ERA (9.0 IP, 7 ER), 12 walks and 14 strikeouts in nine relief appearances.

2018: Spent the season with Low-A Cedar Rapids and High-A Fort Myers, going 9-3 with a 2.25 ERA (76.0 IP, 29 ER), 35 walks and 107 strikeouts in 37 games (1 start)...his 2.25 ERA ranked third in the organization (min. 50.0 IP) and his 107 strikeouts tied for eighth most...began the year with Cedar Rapids and was promoted to Fort Myers on July 11...earned the win in his first game with Fort Myers on July 11 (2.2 IP. 1 H. O R. O BB. 3 K).

2017: Spent entire season with Rookie-Elizabethton, going 3-1 with a 0.36 ERA (24.2 IP, 1 ER), six walks and 45 strikeouts in 11 relief appearances...earned first career win on June 30 at Kingsport (3.2 IP, 1 H. 4 K)...both of the runs he allowed (1 ER) occurred in the same game, on August 22...permitted

GET TO KNOW JO

Favorite offseason activity: Family time Most influential person in life: Father Favorite movie: Fast and Furious Non-baseball sport to play: Basketball Favorite sports team: Boston Celtics Favorite vacation spot: Puerto Rico Favorite opposing ballpark: Rogers Centre Go-to karaoke song: Gasolina by Daddy Yankee

18 base runners and held opposing hitters to a .145 (12-for-83) batting average...fanned a career-high six batters twice, on June 25 vs. Pulaski and July 7 vs. Johnson City...retired all 12 batters he faced, striking out seven, while earning the save in both of his two playoff appearances.

2016: Missed the entire season recovering from left elbow surgery.


2015: Went 0-2 with a 4.12 ERA (19.2 IP, 9 ER), nine walks and 17 strikeouts in six starts for the Rookie GCL Twins in his first professional outings... made his pro debut on July 30, allowing two runs in 0.2 innings (2 BB, 1 K)...five of his six starts lasted at least 3.0 innings, with the lone exception being his pro debut...worked a career-high 5.0 innings on August 28 vs. the GCL Red Sox.

PROFESSIONAL: Selected by the Twins in the seventh round of the 2015 First-Year Player Draft out of the Carlos Beltrán Baseball Academy in Puerto Rico; signed by scout Freddie Thon.

| | MORAN'S PITCHING RECORD | | | | | | | | | | | | | | | | | | |
|-------|-------------------------|-------|------|-----|----|----|-------|--------|-----------|---------|---------|--------|----|----|-----|-----|----|------|------|
| YEAR | CLUB | W-L | ERA | G | GS | CG | SH | SV | IP | Н | R | ER | HR | НВ | BB | SO | WP | K/9 | BAA |
| 2015 | GCL Twins | 0-2 | 4.12 | 6 | 6 | 0 | 0 | 0 | 19.2 | 16 | 9 | 9 | 0 | 1 | 9 | 17 | 2 | 7.8 | .219 |
| 2016 | | | | | | D | ID NO | T PLAY | ′ - INJUR | ED (lef | t elbow | surger | y) | | | | | | |
| 2017 | Elizabethton | 3-1 | 0.36 | 11 | 0 | 0 | 0 | 0 | 24.2 | 12 | 2 | 1 | 1 | 0 | 6 | 45 | 4 | 16.4 | .145 |
| 2018 | Cedar Rapids | 3-2 | 2.03 | 22 | 1 | 0 | 0 | 4 | 44.1 | 25 | 11 | 10 | 1 | 1 | 27 | 70 | 6 | 14.2 | .169 |
| | Fort Myers | 6-1 | 2.56 | 15 | 0 | 0 | 0 | 4 | 31.2 | 20 | 10 | 9 | 1 | 3 | 8 | 37 | 2 | 10.5 | .179 |
| 2019 | GCL Twins | 0-0 | 0.00 | 3 | 0 | 0 | 0 | 0 | 3.1 | 2 | 0 | 0 | 0 | 0 | 2 | 5 | 0 | 14.0 | .167 |
| | Pensacola | 2-2 | 4.98 | 20 | 0 | 0 | 0 | 0 | 34.1 | 27 | 19 | 19 | 3 | 4 | 23 | 50 | 4 | 13.1 | .220 |
| 2020 | | | | | | | N | O SEA | SON - DI | D NOT | PLAY | | | | | | | | |
| 2021 | Wichita | 2-1 | 1.91 | 20 | 0 | 0 | 0 | 2 | 37.2 | 14 | 8 | 8 | 3 | 0 | 14 | 64 | 1 | 15.3 | .112 |
| | St. Paul | 2-1 | 3.03 | 15 | 0 | 0 | 0 | 1 | 29.2 | 14 | 11 | 10 | 3 | 3 | 18 | 45 | 2 | 13.7 | .140 |
| | MINNESOTA | 0-0 | 7.88 | 5 | 0 | 0 | 0 | 0 | 8.0 | 9 | 7 | 7 | 0 | 0 | 7 | 10 | 1 | 11.3 | .290 |
| 2022 | St. Paul | 1-2 | 6.00 | 20 | 0 | 0 | 0 | 0 | 24.0 | 25 | 16 | 16 | 2 | 2 | 14 | 43 | 5 | 16.1 | .260 |
| | MINNESOTA | 0-1 | 2.21 | 31 | 0 | 0 | 0 | 1 | 40.2 | 25 | 11 | 10 | 0 | 0 | 18 | 54 | 2 | 12.0 | .172 |
| Minor | League Totals | 19-12 | 2.96 | 132 | 7 | 0 | 0 | 11 | 249.1 | 155 | 86 | 82 | 14 | 14 | 121 | 376 | 26 | 13.6 | .178 |
| Major | League Totals | 0-1 | 3.14 | 36 | 0 | 0 | 0 | 1 | 48.2 | 34 | 18 | 17 | 0 | 0 | 25 | 64 | 3 | 11.8 | .193 |

| MORAN'S CAREER FIELDING RECORD | | | | | | | | | | | | |
|--------------------------------|-------|----|----|---|---|----|----|----|--|--|--|--|
| POSITION | PCT | G | P0 | Α | E | TC | DP | PB | | | | |
| Pitcher | 1.000 | 36 | 0 | 5 | 0 | 5 | 0 | _ | | | | |

| MORAN'S PROFESSIONAL INJURED LIST HISTORY | | | | | | | | | | | |
|---|---------------------------|--------------------|--|--|--|--|--|--|--|--|--|
| DATES | INJURY | LEVEL | | | | | | | | | |
| May 27-July 15, 2019 | Left Shoulder Impingement | Double-A Pensacola | | | | | | | | | |
| May 6-22, 2019 | Right Hamstring Strain | Double-A Pensacola | | | | | | | | | |
| June 24-October 4, 2016 | Left Elbow Surgery | GCL Twins | | | | | | | | | |





PERSONAL: Patrick Bryan Murphy...Twitter: @patrickmurphyy...Instagram: @p_murphh...graduated from Hamilton High School in Chandler, AZ...named to the 2013 Rawlings Preseason West — All Region 1st Team... committed to play at the University of Oregon but chose to sign with the Toronto Blue Jays.

RESIDES: Scottsdale, AZ

CAREER HIGHLIGHTS: Twins are third organization (Toronto - 2014-21, Washington - 2022)...began professional career as a starter but moved to the bullpen in 2020...made major league debut on September 19, 2020 at Philadelphia (with Toronto)...2017 Florida State League Pitcher of the Year...2017 FSL Postseason All-Star...2018 Major Lass-A All-Star...2017 MiLB.com Toronto organizational All-Star...2016 NWI Mild and Postseason All-Star while with Vancouver.

POSTSEASON CAREER: Has not appeared at major league level.

2022

- * Participated in fourth career major league spring training and first with Washington.
- Appeared in six games of relief for the Nationals from April 7-22, allowing four earned runs on 5.2 innings pitched with eight walks and was designated for release or assignment April 22.
- * Cleared waivers and outrighted by Nationals and reported to Triple-A Rochester April 27.
- Posted season-long 9.1 scoreless inning streak with the Red Wings from May 20-June 16 (9 games).
- Finished season in Red Wings starting rotation, making six starts from August 23-September 4, going 1-0, 4.44 ERA (24.1 IP, 12 ER).
- # Held left-handed batters to a .193 batting average, compared to .295 against right-handed batters at both levels combined...did not allow a home run to a lefty all season and allowed six to righties.
- * Ranked fourth on Red Wings' staff in games (40)...also fourth in strikeouts (73), second among relievers.
- * Declared free agency November 10 and signed minor league contract with Minnesota on December 10.

2021: Opened the season in Toronto's system before being claimed off waivers by the Nationals August 14...entered the season as Toronto's No. 21 prospect and as having the "Best Curveball" in the organization...began season on Injured List with a right shoulder sprain; reinstated on June 16...struck out 23 batters in 18.2 innings with the Nationals...went 0-3, 5.14 ERA and 29 strikeouts in 25 major league outings between the two clubs...tossed career-high 2.2 innings of hitless relief with four strikeouts in relief of Sean Nolin, who was ejected in the first inning September 8 at Atlanta...recorded first career plate appearance September 8 at Atlanta. striking out against Touki Toussaint.

2020: After Summer Camp, went to the club's alternate training site for the first 48 Blue Jays games of the year...recalled by Toronto September 19...made major league debut September 18 at Philadelphia as the 29th man for a doubleheader against the Phillies...pitched 1.1 scoreless innings of relief with one hit, one walk and three strikeouts; fanned Phil Gosselin for first career strikeout...allowed just one run in first four major league appearances (6.0 IP).

2019: Returned to Double-A New Hampshire (Toronto) where he spent entire season...posted a 4.71 ERA and a 1.21 WHIP over 18 starts...went 4-0 in day games (1.42 ERA) but was 0-7 in night contests (7.43 ERA)...placed on the 7-day injured list on three occasions, suffering from a right rotator cuff strain (twice) and a left shin contusion...pitched career-high 8.0 innings April 28 at Reading (2 H, 1 ER, 2 BB, 7 K).

2018: Went 10-5. 2.64 ERA (146.2 IP, 43 ER) with 135 strikeouts and a .233 opponent batting average in 26 starts for High-A Dunedin...also made one start with Double-A New Hampshire..led the Florida State League in starts (26) and innings (146.2)...named Florida State League Pitcher of the Year...named FSL Postseason All-Star...named *Baseball America* High Class-A All-Star...named MiLB.com Toronto organizational All-Star... added to Toronto's 40-man roster in November.

2017: Pitched at three levels of Toronto's organization, combining to go 5-4, 3.04 ERA (106.2 IP, 36 ER) with 37 walks and 77 strikeouts in 20 games (19 starts) between GCL Blue Jays, Low-A Lansing and High-A Dunedin...missed time on the Injured List from April 17-24, undergoing a dental procedure and again with a left hamstring strain from June 6-August 1.

2016: Returned to the mound, appearing in 21 games (15 starts) between Low-A Lansing and Rookie-Vancouver (Toronto)...went 4-6 with two saves and a 3.18 ERA between the two stops...named NWL Mid- and Postseason All-Star while with Vancouver.

2015: Did not pitch after undergoing thoracic outlet surgery.

2014: Made professional debut for the GCL Blue Jays after missing the 2013 season while recovering from Tommy John ligament-replacement surgery during his senior year of high school.

PROFESSIONAL: Originally selected by Toronto in third round (83rd overall) of 2013 First-Year Player Draft; signed by scout Blake Crosby...claimed off waivers by Washington August 14, 2021...signed with Minnesota as minor league free agent December 10, 2022.

CONTRACT STATUS: Signed thru 2023

| | MURPHY'S PITCHING RECORD | | | | | | | | | | | | | | | | | | |
|-------|--------------------------|-------|-------|-----|----|----|----|------|-----------|---------|-----|------|----|----|-----|-----|----|------|------|
| Year | CLUB | W-L | ERA | G | GS | CG | SH | SV | IP | Н | R | ER | HR | НВ | BB | SO | WP | K/9 | BAA |
| 2014 | GCL Blue Jays | 0-1 | 11.25 | 3 | 2 | 0 | 0 | 0 | 4.0 | 8 | 6 | 5 | 0 | 0 | 2 | 4 | 1 | 9.0 | .400 |
| 2015 | Lansing | | | | | | 11 | WURE | D - DID 1 | IOT PIT | CH | | | | | | | | |
| 2016 | Vancouver | 4-5 | 2.84 | 13 | 13 | 0 | 0 | 0 | 69.2 | 71 | 28 | 22 | 0 | 3 | 23 | 48 | 11 | 6.2 | .264 |
| | Lansing | 0-1 | 4.29 | 8 | 2 | 0 | 0 | 2 | 21.0 | 24 | 12 | 10 | 3 | 1 | 14 | 20 | 1 | 8.6 | .286 |
| 2017 | GCL Blue Jays | 1-0 | 0.00 | 3 | 2 | 0 | 0 | 0 | 9.0 | 7 | 0 | 0 | 0 | 0 | 1 | 15 | 1 | 15.0 | .212 |
| | Lansing | 4-3 | 2.94 | 15 | 15 | 0 | 0 | 0 | 88.2 | 87 | 38 | 29 | 5 | 1 | 33 | 57 | 3 | 5.8 | .263 |
| | Dunedin | 0-1 | 7.00 | 2 | 2 | 0 | 0 | 0 | 9.0 | 14 | 7 | 7 | 0 | 0 | 3 | 5 | 1 | 5.0 | .368 |
| 2018 | Dunedin | 10-5 | 2.64 | 26 | 26 | 1 | 0 | 0 | 146.2 | 126 | 51 | 43 | 5 | 4 | 50 | 135 | 6 | 8.3 | .233 |
| | New Hampshire | 0-0 | 3.00 | 1 | 1 | 0 | 0 | 0 | 6.0 | 4 | 2 | 2 | 0 | 0 | 3 | 6 | 0 | 9.0 | .200 |
| 2019 | New Hampshire | 4-7 | 4.71 | 18 | 18 | 0 | 0 | 0 | 84.0 | 75 | 53 | 44 | 7 | 5 | 27 | 86 | 5 | 9.2 | .227 |
| 2020 | TORONTO | 0-0 | 1.50 | 4 | 0 | 0 | 0 | 0 | 6.0 | 6 | 1 | 1 | 0 | 0 | 2 | 5 | 0 | 7.5 | .261 |
| 2021 | Dunedin | 0-0 | 5.40 | 3 | 0 | 0 | 0 | 0 | 3.1 | 6 | 3 | 2 | 0 | 0 | 1 | 5 | 1 | 13.5 | .375 |
| | Buffalo | 1-1 | 0.00 | 10 | 0 | 0 | 0 | 0 | 14.2 | 8 | 1 | 0 | 0 | 0 | 8 | 17 | 0 | 10.4 | .160 |
| | TORONTO | 0-1 | 4.82 | 8 | 0 | 0 | 0 | 0 | 9.1 | 12 | 6 | 5 | 1 | 2 | 4 | 6 | 1 | 5.8 | .316 |
| | Rochester | 0-0 | 4.50 | 3 | 0 | 0 | 0 | 0 | 2.0 | 2 | 1 | 1 | 0 | 0 | 1 | 3 | 0 | 13.5 | .250 |
| | WASHINGTON | 0-2 | 5.30 | 17 | 0 | 0 | 0 | 0 | 18.2 | 19 | 12 | - 11 | 2 | 2 | 6 | 23 | 2 | 11.1 | .250 |
| 2022 | Rochester | 3-3 | 5.00 | 40 | 7 | 0 | 0 | 2 | 63.0 | 59 | 41 | 35 | 6 | 2 | 33 | 73 | 4 | 10.4 | .243 |
| | WASHINGTON | 0-0 | 6.35 | 6 | 0 | 0 | 0 | 0 | 5.2 | 8 | 6 | 4 | 0 | 0 | 8 | 4 | 1 | 6.4 | .320 |
| Minor | League Totals | 27-27 | 3.45 | 145 | 88 | 1 | 0 | 4 | 521.0 | 491 | 243 | 200 | 26 | 16 | 199 | 474 | 34 | 8.2 | .248 |
| Ameri | ican League Totals | 0-1 | 3.52 | 12 | 0 | 0 | 0 | 0 | 15.1 | 18 | 7 | 6 | 1 | 2 | 6 | 11 | 1 | 6.5 | .295 |
| Natio | nal League Totals | 0-2 | 5.55 | 23 | 0 | 0 | 0 | 0 | 24.1 | 27 | 18 | 15 | 2 | 2 | 14 | 27 | 3 | 10.0 | .267 |
| Major | League Totals | 0-3 | 4.76 | 35 | 0 | 0 | 0 | 0 | 39.2 | 45 | 25 | 21 | 3 | 4 | 20 | 38 | 4 | 8.6 | .278 |

| | N | URPHY | 'S CAREE | R FIELD | ING REC | ORD | | |
|----------|-------|--------------|----------|---------|---------|-----|----|----|
| POSITION | PCT | G | P0 | Α | E | TC | DP | PB |
| Pitcher | 1.000 | 35 | 2 | 5 | 0 | 7 | 0 | |

| MURPHY | MURPHY'S PROFESSIONAL INJURED LIST HISTORY | | | | | | | | |
|------------------------------|--|------------------------|--|--|--|--|--|--|--|
| DATES | INJURY | LEVEL | | | | | | | |
| February 28-June 16, 2021 | Right Shoulder Sprain | Toronto | | | | | | | |
| August 28-September 19, 2019 | Right Rotator Cuff Strain | Double-A New Hampshire | | | | | | | |
| July 21-August 24, 2019 | Right Rotator Cuff Strain | Double-A New Hampshire | | | | | | | |
| June 18-28, 2019 | Left Shin Contusion | Double-A New Hampshire | | | | | | | |
| June 6-August 1, 2017 | Left Hamstring Strain | Single-A Lansing | | | | | | | |
| April 17-24, 2017 | Dental Procedure | Single-A Lansing | | | | | | | |

| GAMES | DATES | OPPOSITION |
|-------|------------------------------|---|
| 15 | June 1-16, 1991 | |
| 12 | September 19-October 3, 1980 | Chicago-AL 3, Texas 5, Kansas City 4 |
| 11 | September 13-24, 2003 | Houston 1, Chicago-NL 3, Los Angeles-NL 3, Milwaukee 3, Kansas City |
| 11 | June 22-July 3, 2006 | |
| 10 | May 19-30, 1963 | |
| 10 | April 21-May 1, 1985 | Oakland 5, Seattle 3, Detroit 2 |
| 10 | June 17-27, 2008 | |
| | | |
| 9 | July 10-17, 1969 | |
| 9 | September 7-16, 2004 | Baltimore 2, Detroit 4, Chicago-AL 3 |
| 8 | June 24-July 2, 1963 | Baltimore 1, Detroit 4, Washington-AL 3 |
| 8 | June 28-July 5, 1967 | Boston 1, Washington-AL 3, New York-AL 4 |
| 8 | April 26-May 4, 1969 | |
| 8 | July 28-August 2, 1976 | Texas 3, Oakland 5 |
| | | Chicago-AL 1, Milwaukee 3, Oakland 4 |
| | May 22-29, 1988 | |
| | | Baltimore 1, Boston 3, Pittsburgh 3, Houston 1 |
| | July 14-21, 2006 | |
| | July 24-August 1, 2010 | |
| | | Texas 2, Chicago-AL 2, San Diego 3, San Francisco 1 |



PERSONAL: John Bailey Ober (pronounced OH-burr)...Twitter: @bailey0B_17...Instagram: @oberbailey...
married to Montana; the couple has four kids, including twins born in November 2022 (Kollins and Olivia)...
spent prep years at Charlotte Christian School in Charlotte, NC, where he was teammates on the baseball
team with the Vikings' Garrett Bradbury and Kansas City Royals pitcher Jackson Kowar...member of North
Carolina Independent Schools Athletic Association (NCISAA) state championship teams in 2012 and 2013.
named 2013 Collegiate Baseball All-American second-team...named All-NCISAA first team...named Charlotte
Area Pitcher of the Year...posted 10-0 record with 0.45 ERA and 99 strikeouts as a senior...led Charlotte
Christian School to No. 22 national ranking by Collegiate Baseball in 2013...was 10-1 with a 1.00 ERA as
a junior...also played prep basketball...attended College of Charleston from 2014-17, missing the 2015
season recovering from Tommy John surgery on right elbow...compiled a 24-9 record with a 2.91 ERA and
254 strikeouts in 259.2 innings over the course of his collegiate career at the College of Charleston..posted
a 7-2 record with a 4.50 ERA and 73 strikeouts in 56.0 innings of work as a redshirt junior in 2017...in his

freshman season compiled a 10-3 record with a 1.52 ERA and 85 strikeouts...named 2014 NCBWA National Freshman Pitcher of the Year...was also named the 2014 CAA Rookie of the Year and CAA Tournament Most

BORN: 7/12/1995 in Huntersville, NC

RESIDES: Denver, CO

M.L. SERVICE: 1 year, 124 days
OPTIONS USED: 1 of 3
CONTRACT STATUS: Signed thru 2023

CAREER HIGHS
IP: 7.1, 9/27/22 vs. CWS
S0: 10, 9/27/22 vs. CWS
Walks: 3, 7/5/21 vs. CWS
CG: -Low-Hit CG: -Win-Streak: 1, 5x, last 7/27/22

econd Team selection

Outstanding Player while helping the Cougars advance to the Super Regionals for the second time...the 2016 All-CAA Second Team selection is tied for second in the program record book with 24 career victories, and also ranks third in strikeouts, fourth in ERA, seventh in innings priched and eighth in winning percentage (.727)...debuted with the Twins in 2021 wearing uniform number 82, switched to 17 for the first part of spring training of 2022, then switched again to 16 when the Twins acquired Chris Archer...switched back to number 17 when Archer departed after 2022 season...participated in 2023 TwinsFest at Target Field in January...enjoys traveling and hanging out with family during offseason...favorite sport to play other than baseball is golf...favorite opposing ballpark is Fenway Park...packed meals and delivered gifts to kids over the 2022 Holiday Season with Joe Mauer and Ryan Jeffers.

CAREER HIGHLIGHTS: Set career-high with 10 strikeouts on September 27, 2022, first career double-digit strikeout game...at 6-foot-9, is tied with Aaron Slegers for second-tallest player in Twins history, behind Jon Rauch (6-foot-11)...made major league debut May 18, 2021 vs. Chicago-AL...earned first career win July 5, 2021 vs. Chicago-AL (5.0 IP, 2 H, 0 R/ER, 3 BB, 7 K)...named 2021 winner of Bill Boni Award for Twins minor league Player of the Year.

POSTSEASON CAREER: Has never appeared at major league level.

2022:

- Made Twins Opening Day roster for first time in career and was club's number three starter April 10 vs. Seattle, allowing four runs on four hits in 5.0 innings pitched, with two walks and four strikeouts, earning the win in a Twins 10-4 victory.
- Made four starts for Twins from April 10-28, going 1-1, 2.75 ERA (19.2 IP, 6 ER), with five walks and 16 strikeouts before being placed on 10-day Injured List with a right groin strain on April 30.
- Made one start on rehab assignment with Triple-A St. Paul May 15...returned from rehab assignment and reinstated from IL May 21.
- Made three more starts for Twins from May 22-June 1, going 0-1, 5.79 ERA (14.0 IP, 9 ER) and was placed on 15-day Injured List with a right groin strain on June 6...transferred to 60-day IL on July 30.
- Made three starts on rehab assignment from September 1-11, two with Low-A Fort Myers and one with St. Paul; reinstated from IL September 16.
- Made four starts for the Twins after injury to finish the season, going 1-1, 2.01 ERA (22.1 IP, 5 ER) with four walks and 22 strikeouts
 in those four.
- Set career-high with 10 strikeouts September 27 vs. Chicago-AL...also set career-high with 7.1 innings pitched, just the third Twins starter to reach the eighth inning on the season (Bundy and Ryan once each).
- Posted a 4.8 walk percentage, ranking in the 91st percentile in baseball...walked just 11 of 227 batters faced.
- Posted a 34.4 chase percentage, ranking in the 92nd percentile in baseball.
- # Held opponents to a .095 batting average on his curveball (102 pitches) and a .188 average on his slider (220 pitches)...posted a 37.0 whiff percentage on slider, fanning hitters 25 times in 71 plate appearances.

2021: Spent first spring training of career with Twins; optioned to alternate training site March 14...began season with Triple-A St. Paul and was the club's fifth starter, making his Triple-A debut May 8 at Omaha and allowing one run on three hits in 3.0 innings pitched, with two walks and three strikeouts...made one more start for the Saints May 13 and was recalled by Minnesota May 18. made major league debut May 18 vs. Chicago-AL, allowing four runs on five hits in 4.0 innings pitched, with two home runs allowed, one walk and four strikeouts in a 5-4 Twins victory...recorded first career strikeout in the first inning, fanning Adam Eaton...struck out a career-high seven batters in third start June 11 vs. Houston (5.0 IP)... matched career high two more times: July 5 vs. Chicago-AL (5.0 IP) and August 25 at Boston (5.0 IP)... earned first career win July 5 vs. Chicago-AL (5.0 IP) and August 25 at Boston (5.0 IP)... earned first career high first career high seven that the first inning, fanning with two hits allowed, three walks and seven strikeouts in a Twins 8-5 victory...recorded first career hit in first major

league at-bat July 31 at St. Louis, singling off Jake Woodford...allowed three-or-fewer earned runs in 10-straight starts from July 20-September 12, going 1-1 with a 3.24 ERA (50.0 IP, 18 ER) in that span, which included his two quality starts on the season, August 17 vs. Cleveland (6.0 IP, 3 R/2 ER) and August 30 at Detroit (6.0 IP, 2 ER)...went 1-1, 2.30 ERA (27.1 IP, 7 ER) with three walks and 26 strikeouts in five August starts...his ERA for the month ranked third among AL rookies and his strikeouts ranked 12th...placed on 10-day Injured List September 28 with a right ips strain, ending his season...his 20 starts marked the most by a Twins rookie since Adalberto Mejia had 21 in 2017, while his 96 strikeouts were the most since Trevor May had 110 in 2015...96 strikeouts also matched Nick Blackburn (2008) and Gerry Arrigo (1964) for 10th most in a single season by a Minnesota rookie...held right-handed batters to a .235 (46-for-196) average with the Twins and left-handed batters to a .288 (46-for-160) average...posted a 5.05 strikeout-to-walk ratio, the highest single-season mark by a Twins/Senators rookie pitcher (min. 70.0 IP), and

17 AGAIN

Bailey debuted wearing uniform number 82. He switched to 17 prior to 2022 spring training and was occupying that number for about a month until the Twins signed Chris Archer, moving Ober to 16. After Archer departed via free agency following the 2022 season, Ober re-claimed number 17.

He likes the number because his dad wore it in college, playing Division III basketball at Champlain College in Burlington, VT.

tops among all major league rookies (also min. 70.0 IP)...also posted a 1.1 WAR, per Baseball Reference...became the first Twins rookie pitcher to surpass 1.0 WAR in a single season since Tyler Duffey in 2015 (1.6 WAR)...finished the season with a record of 4-3, 3.99 ERA (108.1 IP, 48 ER), 24 walks, 117 strikeouts and a .252 opponent batting average in 24 starts combined between St. Paul and Minnesota...Twins went 12-8 in the starts for a .600 winning percentage, the best of any Twins starter...ranked sixth among American League rookies in ERA (4.19, minimum 90.0 IP) and 12th in innings pitched (92.1)...given Bill Boni Award as Twins Most Outstanding Rookie, given by the Twin Cities Chapter of the BBWAA.

2020: Spent spring training on minor league side of Lee County Sports Complex in Fort Myers, FL...was not part of Twins' 60-man Player Pool for season...added to Twins 40-man roster on November 20...ranked 30th-best prospect in Twins system by MLB.com in December.

2019: Split season between three levels of Twins organization, combining to go 8-0, 0.69 ERA (78.2 IP, 6 ER) with nine walks, 100 strikeouts and a .194 opponents batting average in 14 games (13 starts) for GCL Twins, High-A Fort Myers and Double-A Pensacola...led all Twins minor league pitchers (min. 75.0 IP) with a 0.69 ERA (78.2 IP, 6 ER) and 0.81 WHIP...became the first Twins minor league pitcher to allow six-or-fewer earned runs in 78.2-or-more innings pitched since at least 1961...named Florida State League Pitcher of the Week for Fort Myers on April 14 and Southern League Pitcher of the Week for Pensacola on September 2...named Twins minor league Pitcher of the Week twice on the season: once for Fort Myers on August 4 (6.1 IP, 0 ER, 6 H in 1 start) and again on August 25 with Pensacola (10, 7.0 IP, 0 ER, 3 H, 0 BB, 12 K)...held right-handed batters to a .183 (28-for-153) batting average and left-handed batters to .206 (27-for-131).

2018: Made a career-high 14 starts for Low-A Cedar Rapids, going 7-1, 3.84 ERA (75.0 IP, 32 ER)...named Twins minor league Pitcher of the Week in consecutive weeks: July 7, going 1-0 with 7.0 shutout innings and 12 strikeouts vs. Wisconsin for the Kernels, and again July 14, going 1-0 with two runs allowed in 7.0 innings and 10 strikeouts vs. Fort Wayne...became first ever Twin to win the award twice in a season.

2017: Began his spring/summer baseball season playing at College of Charleston, going 7-2, 4.50 ERA (56.0 IP, 28 ER) with 11 walks and 73 strikeouts in 10 starts prior to beginning his professional career with Rookie-Elizabethton in late July, making six appearances (4 starts) for the E-Twins.

PROFESSIONAL: Selected by Twins in 12th round of 2017 First-Year Player Draft; signed by scout Seth Moir...originally selected by Los Angeles-NL in the 23rd round of the 2016 First-Year Player Draft, but elected to return to the College of Charleston for the 2017 season.

| | | | | OBI | ER'S | S PI | TCI | HING | RE | COR | D | | | | | | | |
|--|---|--------------------|--|---|--|--|---|---|--|---|--|--|--|--|---|---|---|--|
| CLUB | W-L | ERA | G | GS | CG | SH | SV | IP | Н | R | ER | HR | НВ | BB | SO | WP | K/9 | BAA |
| Elizabethton | 2-2 | 3.21 | 6 | 4 | 0 | 0 | 0 | 28.0 | 24 | 10 | 10 | 2 | 2 | 3 | 35 | 2 | 11.3 | .229 |
| Cedar Rapids | 7-1 | 3.84 | 14 | 14 | 0 | 0 | 0 | 75.0 | 71 | 32 | 32 | 7 | 0 | 9 | 88 | 1 | 10.6 | .249 |
| GCL Twins | 1-0 | 0.00 | 2 | 1 | 0 | 0 | 0 | 9.0 | 6 | 2 | 0 | 0 | 1 | 1 | 13 | 1 | 13.0 | .176 |
| Fort Myers | 4-0 | 0.99 | 8 | 8 | 0 | 0 | 0 | 45.2 | 39 | 8 | 5 | 1 | 1 | 6 | 53 | 0 | 10.4 | .231 |
| Pensacola | 3-0 | 0.38 | 4 | 4 | 0 | 0 | 0 | 24.0 | 10 | 2 | 1 | 1 | 0 | 2 | 34 | 0 | 12.8 | .123 |
| | | | | D | ID NOT | PLAY | - MIN | OR LEAG | UE SE/ | SON C | ANCEL | LED | | | | | | |
| St. Paul | 1-0 | 2.81 | 4 | 4 | 0 | 0 | 0 | 16.0 | 13 | 5 | 5 | 0 | 0 | 5 | 21 | 0 | 11.8 | .217 |
| MINNESOTA | 3-3 | 4.19 | 20 | 20 | 0 | 0 | 0 | 92.1 | 92 | 45 | 43 | 20 | 1 | 19 | 96 | 1 | 9.4 | .258 |
| Fort Myers | 0-0 | 1.29 | 2 | 2 | 0 | 0 | 0 | 7.0 | 4 | 1 | 1 | 1 | 0 | 1 | 6 | 0 | 7.7 | .167 |
| St. Paul | 0-1 | 4.66 | 2 | 2 | 0 | 0 | 0 | 9.2 | 5 | 6 | 5 | 2 | 1 | 2 | 13 | 1 | 12.1 | .147 |
| MINNESOTA | 2-3 | 3.21 | 11 | - 11 | 0 | 0 | 0 | 56.0 | 48 | 22 | 20 | 4 | 2 | 11 | 51 | 0 | 8.2 | .227 |
| | | | | | | _ | _ | | | | | | | | | _ | | .217 |
| League Totals | 5-6 | 3.82 | 31 | 31 | 0 | 0 | 0 | 148.1 | 140 | 67 | 63 | 24 | 3 | 30 | 147 | 1 | 8.9 | .247 |
| | | (|)BE | R'S | CA | REE | PI | HEL I | INC | : DF | COL | חי | | | | | | |
| | | | | | | | | | 1111 | , 14 | COL | | | | | | | |
| ION | PCT | | G | | | P0 | | Α | лке | E | | | TC | | DP | | | PB |
| r | PCT 1.000 | | G 31 | | | | | | AIK C | | | | TC 14 | | DP | | | PB |
| | | | | ОВ | | PO 4 | | A 10 | REC | E | | | | | | | - | PB |
| | | | | OB | | PO 4 | | 10 'ING | | E | | SF | | ВВ | | SB | OBP | PB — OPS |
| r | | | 31 | | ER' | PO 4 S B | AT'I | 10 ING 3B | REC | 0 OR | D | | 14 | BB 0 | 1 | SB 0 | OBP | OPS |
| r NG | 1.000 | ER'S | 31 AVG .500 | AB 2 | ER' R 0 | P0 4 S B H | AT 1 2B | 10 TING 3B 0 | REC HR | 0 OR RBI 0 | SH 0 | SF 0 | 14 HBP | 0 | 1 SO | | OBP | OPS |
| r NG | 1.000 | ER'S | 31 AVG .500 | 2 OF | ER' R 0 | P0 4 S B H 1 | AT 1 2B | 10 TING 3B 0 | REC HR | 0 OR RBI 0 | SH 0 | SF 0 | 14 HBP | 0 Y | 1 SO | | OBP | OPS |
| r NG | 1.000 OE | | 31 AVG .500 | 2 2 | ER' R 0 ESS | PO 4 S B H 1 ON | AT 1 2B 0 AL | A 10 ING 3B 0 | REC HR 0 JRE | OR RBI 0 | D SH 0 | SF 0 HIS | HBP 0 TOR LEVE | 0 Y | 1 SO 0 | 0 | OBP .500 | OPS 1.000 |
| r N G | 1.000 OE | | 31 AVG .500 | AB 2 POFE | R 0 SS INJURY | PO 4 S B H 1 CON (Groin S | AT 1 2B 0 AL | A 10 ING 3B 0 | REC HR 0 JRE | ORI RBI 0 | D SH 0 ST I | SF 0 HIS | HBP 0 TOR LEVE | 0 Y L esota | 1 SO 0 | 0 | OBP .500 | OPS 1.000 |
| r NG -September 16, 20: | 1.000 OE | | 31 AVG .500 | AB 2 ROFE | R Q SS INJUR Right (| PO 4 S B H 1 CON Groin S | ATT 2B 0 AL Strain | 10 TING 3B 0 | REC HR 0 JRE | 0 RBI 0 | D SH 0 | SF 0 HIS | HBP 0 TOR LEVE | 0 Y L esota | 1 SO 0 | 0 | OBP .500 | OPS 1.000 |
| r -September 16, 20: 0-May 21, 2022 | 1.000 OE 22 | | 31 AVG .500 | 2 OF | R 0 0 0 0 0 0 0 0 0 0 0 0 0 0 0 0 0 0 0 | PO 4 S B H 1 CON CGroin S Groin S Hip St | AT 1 2B 0 AL Strain Strain rain | 10 TING 3B 0 | REC HR 0 JRE | 0 (OR) (RBI 0 (D LI | D SH 0 ST I | SF 0 HIS | HBP 0 TOR LEVEL Minne Minne | 0 Y L esota esota | 1 SO 0 | 0 | OBP .500 | 0PS 1.000 |
| r -September 16, 20: -0-May 21, 2022 nber 28-end of 202 | 1.000 OE 22 | | 31 AVG .500 | 2 2 | Right (Right Right Right | PO 4 S B H 1 ON (Groin S Groin S Hip Str | AT 1 2B 0 AL Strain Strain rain | A 10 ING 3B 0 INJU | REC HR 0 JRE | 0 RBI 0 D L | D SH 0 ST | SF 0 | HBP 0 COR LEVEL Minne Minne Minne | O Y L esota esota esota | 1 SO 0 | 0 | OBP .500 | 0PS 1.000 |
| | Elizabethton Cedar Rapids GCL Twins Fort Myers Pensacola St. Paul MINNESOTA Fort Myers St. Paul | Elizabethton 2-2 | Elizabethton 2-2 3.21 Cedar Rapids 7-1 3.84 GCL Twins 1-0 0.00 Fort Myers 4-0 0.99 Pensacola 3-0 0.38 St. Paul 1-0 2.81 MINNESOTA 3-3 4.19 Fort Myers 0-0 1.29 St. Paul 0-1 4.66 MINNESOTA 2-3 3.21 League Totals 18-4 2.48 League Totals 5-6 3.82 | Elizabethton 2-2 3.21 6 Cedar Rapids 7-1 3.84 14 GCL Twins 1-0 0.00 2 Fort Myers 4-0 0.99 8 Pensacola 3-0 0.38 4 St. Paul 1-0 2.81 4 MINNESOTA 3-3 4.19 20 Fort Myers 0-0 1.29 2 St. Paul 0-1 4.66 2 MINNESOTA 2-3 3.21 11 League Totals 18-4 2.48 42 League Totals 5-6 3.82 31 | CLUB W-L ERA G GS Elizabethton 2-2 3.21 6 4 Cedar Rapids 7-1 3.84 14 14 GCL Twins 1-0 0.00 2 1 Fort Myers 4-0 0.99 8 8 Pensacola 3-0 0.38 4 4 St. Paul 1-0 2.81 4 4 MINNESOTA 3-3 4.19 20 20 Fort Myers 0-0 1.29 2 2 St. Paul 0-1 4.66 2 2 MINNESOTA 2-3 3.21 11 11 League Totals 18-4 2.48 42 39 | CLUB W-L ERA G GS CG Elizabethton 2-2 3.21 6 4 0 Cedar Rapids 7-1 3.84 14 14 0 GCL Twins 1-0 0.00 2 1 0 Fort Myers 4-0 0.99 8 8 0 Pensacola 3-0 0.38 4 4 0 St. Paul 1-0 2.81 4 4 0 MINNESOTA 3-3 4.19 20 20 0 Fort Myers 0-0 1.29 2 2 0 St. Paul 0-1 4.66 2 2 0 MINNESOTA 2-3 3.21 11 11 0 League Totals 18-4 2.48 42 39 0 | CLUB W-L ERA G GS CG SH Elizabethton 2-2 3.21 6 4 0 0 Cedar Rapids 7-1 3.84 14 14 0 0 GCL Twins 1-0 0.00 2 1 0 0 Fort Myers 4-0 0.99 8 8 0 0 Pensacola 3-0 0.38 4 4 0 0 St. Paul 1-0 2.81 4 4 0 0 MINNESOTA 3-3 4.19 20 20 0 0 Fort Myers 0-0 1.29 2 2 0 0 St. Paul 0-1 4.66 2 2 0 0 St. Paul 0-1 4.66 2 2 0 0 MINNESOTA 2-3 3.21 11 11 0 0 League Totals 18- | CLUB W-L ERA G GS CG SH SV Elizabethton 2-2 3.21 6 4 0 0 0 0 0 CCdar Rapids 7-1 3.84 14 14 10 0 | CLUB W-L ERA G GS CG SH SV IP Elizabethton 2-2 3.21 6 4 0 0 0 2.80 Cedar Rapids 7-1 3.84 14 14 0 0 0 75.0 GCL Twins 1-0 0.00 2 1 0 0 0 95.0 Fort Myers 40 0.99 8 8 0 0 45.2 Pensacola 3-0 0.38 4 4 0 0 0 24.0 Brancola 1-0 2.81 4 4 0 0 0 24.0 St. Paul 1-0 2.81 4 4 0 0 0 16.0 MINNESOTA 3-3 4.19 20 20 0 0 0 9.2 St. Paul 0-1 4.66 2 2 0 0 0 9.2 | CLUB W-L ERA 6 GS C6 SH SV IP H Elizabethton 2-2 3.21 6 4 0 0 0 28.0 24 Cedar Rapids 7-1 3.84 14 14 0 0 0 75.0 71 GCL Twins 1-0 0.00 2 1 0 0 0 9.0 6 Fort Myers 4-0 0.99 8 8 0 0 0 24.2 39 Pensacola 3-0 0.38 4 4 0 0 0 24.0 10 St. Paul 1-0 2.81 4 4 0 0 0 16.0 13 MINNESOTA 3-3 4.19 20 20 0 0 0 92.1 92 St. Paul 0-1 4.66 2 2 0 0 7.0 4 < | CLUB W-L ERA G GS CG SH SV IP H R Elizabethton 2-2 3.21 6 4 0 0 0 28.0 24 10 Cedar Rapids 7-1 3.84 14 14 0 0 0 75.0 71 32 GCL Twins 1-0 0.00 2 1 0 0 0 0.50 6 8 Fort Myers 40 0.99 8 8 0 0 0 45.2 39 8 Pensacola 3-0 0.38 4 4 0 0 0 24.0 10 2 St. Paul 1-0 2.81 4 4 0 0 0 16.0 13 5 MINNESOTA 3-3 4.19 20 20 0 0 0 92.1 92 45 Fort Myers 0-0 | CLUB W-L ERA 6 GS CG SN SV IP H R ER Elizabethton 2-2 3.21 6 4 0 0 0 28.0 24 10 10 Cedar Rapids 7-1 3.84 14 14 0 0 0 75.0 71 32 32 GCL Twins 1-0 0.00 2 1 0 0 9.0 6 2 0 Fort Myers 4-0 0.99 8 8 0 0 0 45.2 39 8 5 Pensacola 3-0 0.38 4 4 0 0 0 24.0 10 2 1 St. Paul 1-0 2.81 4 4 0 0 16.0 13 5 5 MINNESOTA 3-3 4.19 20 20 0 0 0 9.2 45 <td< td=""><td>CLUB W-L ERA G GS CG SH SV IP H R ER HR Elizabethton 2-2 3.21 6 4 0 0 0 28.0 24 10 10 2 Cedar Rapids 7-1 3.84 14 14 0 0 0 75.0 71 32 32 7 GCL Twins 1-0 0.00 2 1 0 0 0 9.0 6 2 0 0 Fort Myers 4-0 0.99 8 8 0 0 45.2 39 8 5 1 Pensacola 3-0 0.38 4 4 0 0 0 24.0 10 2 1 1 St. Paul 1-0 2.81 4 4 0 0 0 16.0 13 5 5 0 MINNESOTA 3-3 4.19<!--</td--><td>CLUB W-L ERA 6 6S CG SH SV IP H R ER HR HB Elizabethton 2-2 3.21 6 4 0 0 28.0 24 10 10 2 2 Cedar Rapids 7-1 3.84 14 14 0 0 0.75.0 71 32 32 7 0 GCL Twins 1-0 0.00 2 1 0 0 9.0 6 2 0 0 1 Fort Myers 4-0 0.99 8 8 0 0 0 4.52 39 8 5 1 1 Fort Myers -0 0.38 4 4 0 0 0 24.0 10 2 1 1 0 St. Paul 1-0 2.81 4 4 0 0 0 16.0 13 5 5</td><td>CLUB W-L ERA G GS CG SH SV IP H R ER HR HB BB Elizabethton 2-2 3.21 6 4 0 0 0 28.0 24 10 10 2 2 3 Cedar Rapids 7-1 3.84 14 14 0 0 0 75.0 71 32 32 7 0 9 GCL Twins 1-0 0.09 2 1 0 0 0 9.0 6 2 0 0 0 9 Fort Myers 4-0 0.99 8 8 0 0 0 24.2 10 2 1 1 0 2 Pensacola 3-0 0.38 4 4 0 0 0 10 2 1 1 0 2 St. Paul 1-0 2.81 4 4 0<</td><td>CLUB W-L ERA G GS CG SH SV IP H R ER HR HB BB SO Elizabethton 2-2 3.21 6 4 0 0 28.0 24 10 10 2 2 3 35 Cedar Rapids 7-1 3.84 14 14 0 0 0.75.0 71 32 32 7 0 9 88 GCL Twins 1-0 0.00 2 1 0 0 9.0 6 2 0 0 1<!--</td--><td>CLUB W-L ERA 6 GS CG SH SV IP H R ER HB BB SO WP Elizabethton 2-2 3.21 6 4 0 0 0.28.0 24 10 10 2 2 3 35 2 Cedar Rapids 7-1 3.84 14 14 0 0 0.75.0 71 32 32 7 0 9 8.8 1 GCL Twins 1-0 0.00 2 1 0 0 9.0 6 2 0 0 1 1 1 13 1 Fort Myers 40 0.99 8 8 8 0 0 24.52 39 8 5 0 0 2 1 1 0 2 3 0 0 2 1 1 0 2 3 0 0 2 1</td><td>CLUB W-L ERA G GS GS SH SV IP H R ER HR HB BB SO WP K/9 Elizabethton 2-2 3.21 6 4 0 0 0 28.0 24 10 10 2 2 3 35 2 11.3 Cedar Rapids 7-1 3.84 14 14 0 0 0 75.0 71 32 32 7 0 9 88 1 10.6 GCL Twins 1-0 0.00 2 1 0 0 0 9.0 6 2 0 0 1 1 3 1 10.6 Fort Myers 4-0 0.99 8 8 0 0 0 4.52 39 8 5 1 1 0 2 34 0 12.8 Pensacola 3-0 0.38 4</td></td></td></td<> | CLUB W-L ERA G GS CG SH SV IP H R ER HR Elizabethton 2-2 3.21 6 4 0 0 0 28.0 24 10 10 2 Cedar Rapids 7-1 3.84 14 14 0 0 0 75.0 71 32 32 7 GCL Twins 1-0 0.00 2 1 0 0 0 9.0 6 2 0 0 Fort Myers 4-0 0.99 8 8 0 0 45.2 39 8 5 1 Pensacola 3-0 0.38 4 4 0 0 0 24.0 10 2 1 1 St. Paul 1-0 2.81 4 4 0 0 0 16.0 13 5 5 0 MINNESOTA 3-3 4.19 </td <td>CLUB W-L ERA 6 6S CG SH SV IP H R ER HR HB Elizabethton 2-2 3.21 6 4 0 0 28.0 24 10 10 2 2 Cedar Rapids 7-1 3.84 14 14 0 0 0.75.0 71 32 32 7 0 GCL Twins 1-0 0.00 2 1 0 0 9.0 6 2 0 0 1 Fort Myers 4-0 0.99 8 8 0 0 0 4.52 39 8 5 1 1 Fort Myers -0 0.38 4 4 0 0 0 24.0 10 2 1 1 0 St. Paul 1-0 2.81 4 4 0 0 0 16.0 13 5 5</td> <td>CLUB W-L ERA G GS CG SH SV IP H R ER HR HB BB Elizabethton 2-2 3.21 6 4 0 0 0 28.0 24 10 10 2 2 3 Cedar Rapids 7-1 3.84 14 14 0 0 0 75.0 71 32 32 7 0 9 GCL Twins 1-0 0.09 2 1 0 0 0 9.0 6 2 0 0 0 9 Fort Myers 4-0 0.99 8 8 0 0 0 24.2 10 2 1 1 0 2 Pensacola 3-0 0.38 4 4 0 0 0 10 2 1 1 0 2 St. Paul 1-0 2.81 4 4 0<</td> <td>CLUB W-L ERA G GS CG SH SV IP H R ER HR HB BB SO Elizabethton 2-2 3.21 6 4 0 0 28.0 24 10 10 2 2 3 35 Cedar Rapids 7-1 3.84 14 14 0 0 0.75.0 71 32 32 7 0 9 88 GCL Twins 1-0 0.00 2 1 0 0 9.0 6 2 0 0 1<!--</td--><td>CLUB W-L ERA 6 GS CG SH SV IP H R ER HB BB SO WP Elizabethton 2-2 3.21 6 4 0 0 0.28.0 24 10 10 2 2 3 35 2 Cedar Rapids 7-1 3.84 14 14 0 0 0.75.0 71 32 32 7 0 9 8.8 1 GCL Twins 1-0 0.00 2 1 0 0 9.0 6 2 0 0 1 1 1 13 1 Fort Myers 40 0.99 8 8 8 0 0 24.52 39 8 5 0 0 2 1 1 0 2 3 0 0 2 1 1 0 2 3 0 0 2 1</td><td>CLUB W-L ERA G GS GS SH SV IP H R ER HR HB BB SO WP K/9 Elizabethton 2-2 3.21 6 4 0 0 0 28.0 24 10 10 2 2 3 35 2 11.3 Cedar Rapids 7-1 3.84 14 14 0 0 0 75.0 71 32 32 7 0 9 88 1 10.6 GCL Twins 1-0 0.00 2 1 0 0 0 9.0 6 2 0 0 1 1 3 1 10.6 Fort Myers 4-0 0.99 8 8 0 0 0 4.52 39 8 5 1 1 0 2 34 0 12.8 Pensacola 3-0 0.38 4</td></td> | CLUB W-L ERA 6 6S CG SH SV IP H R ER HR HB Elizabethton 2-2 3.21 6 4 0 0 28.0 24 10 10 2 2 Cedar Rapids 7-1 3.84 14 14 0 0 0.75.0 71 32 32 7 0 GCL Twins 1-0 0.00 2 1 0 0 9.0 6 2 0 0 1 Fort Myers 4-0 0.99 8 8 0 0 0 4.52 39 8 5 1 1 Fort Myers -0 0.38 4 4 0 0 0 24.0 10 2 1 1 0 St. Paul 1-0 2.81 4 4 0 0 0 16.0 13 5 5 | CLUB W-L ERA G GS CG SH SV IP H R ER HR HB BB Elizabethton 2-2 3.21 6 4 0 0 0 28.0 24 10 10 2 2 3 Cedar Rapids 7-1 3.84 14 14 0 0 0 75.0 71 32 32 7 0 9 GCL Twins 1-0 0.09 2 1 0 0 0 9.0 6 2 0 0 0 9 Fort Myers 4-0 0.99 8 8 0 0 0 24.2 10 2 1 1 0 2 Pensacola 3-0 0.38 4 4 0 0 0 10 2 1 1 0 2 St. Paul 1-0 2.81 4 4 0< | CLUB W-L ERA G GS CG SH SV IP H R ER HR HB BB SO Elizabethton 2-2 3.21 6 4 0 0 28.0 24 10 10 2 2 3 35 Cedar Rapids 7-1 3.84 14 14 0 0 0.75.0 71 32 32 7 0 9 88 GCL Twins 1-0 0.00 2 1 0 0 9.0 6 2 0 0 1 </td <td>CLUB W-L ERA 6 GS CG SH SV IP H R ER HB BB SO WP Elizabethton 2-2 3.21 6 4 0 0 0.28.0 24 10 10 2 2 3 35 2 Cedar Rapids 7-1 3.84 14 14 0 0 0.75.0 71 32 32 7 0 9 8.8 1 GCL Twins 1-0 0.00 2 1 0 0 9.0 6 2 0 0 1 1 1 13 1 Fort Myers 40 0.99 8 8 8 0 0 24.52 39 8 5 0 0 2 1 1 0 2 3 0 0 2 1 1 0 2 3 0 0 2 1</td> <td>CLUB W-L ERA G GS GS SH SV IP H R ER HR HB BB SO WP K/9 Elizabethton 2-2 3.21 6 4 0 0 0 28.0 24 10 10 2 2 3 35 2 11.3 Cedar Rapids 7-1 3.84 14 14 0 0 0 75.0 71 32 32 7 0 9 88 1 10.6 GCL Twins 1-0 0.00 2 1 0 0 0 9.0 6 2 0 0 1 1 3 1 10.6 Fort Myers 4-0 0.99 8 8 0 0 0 4.52 39 8 5 1 1 0 2 34 0 12.8 Pensacola 3-0 0.38 4</td> | CLUB W-L ERA 6 GS CG SH SV IP H R ER HB BB SO WP Elizabethton 2-2 3.21 6 4 0 0 0.28.0 24 10 10 2 2 3 35 2 Cedar Rapids 7-1 3.84 14 14 0 0 0.75.0 71 32 32 7 0 9 8.8 1 GCL Twins 1-0 0.00 2 1 0 0 9.0 6 2 0 0 1 1 1 13 1 Fort Myers 40 0.99 8 8 8 0 0 24.52 39 8 5 0 0 2 1 1 0 2 3 0 0 2 1 1 0 2 3 0 0 2 1 | CLUB W-L ERA G GS GS SH SV IP H R ER HR HB BB SO WP K/9 Elizabethton 2-2 3.21 6 4 0 0 0 28.0 24 10 10 2 2 3 35 2 11.3 Cedar Rapids 7-1 3.84 14 14 0 0 0 75.0 71 32 32 7 0 9 88 1 10.6 GCL Twins 1-0 0.00 2 1 0 0 0 9.0 6 2 0 0 1 1 3 1 10.6 Fort Myers 4-0 0.99 8 8 0 0 0 4.52 39 8 5 1 1 0 2 34 0 12.8 Pensacola 3-0 0.38 4 |

H/W: 6-0/204 B/T: R/R
OPENING DAY AGE: 27
BORN: 10/2/1996 in Nagua, DR
RESIDES: Nagua, DR

ACQUIRED: Claimed off waivers from LAA, 1/6/23
M.L. SERVICE: 116 days
OPTIONS USED: 1 of 3
CONTRACT STATUS: Signed thru 2023

PERSONAL: Oliver Ortega Holguin.

CAREER HIGHLIGHTS: Twins mark second organization after being claimed off waivers in offseason from Los Angeles-AL, where he spent first eight years...made major league debut September 8, 2021 at San Diego and recorded first career strikeout (Wil Myers)...named 2019 California League All-Star.

POSTSEASON CAREER: Has never appeared at major league level.

2022

- * Made Angels Opening Day roster for first time in career.
- Earned win April 19 at Houston after tossing 2.0 scoreless innings in relief...victory came during streak of nine consecutive scoreless appearances (April 10-May 6), spanning 13.2 innings pitched.
- Totaled 27 major league appearances across three big league stints...totaled 20 games during first big league stint before being optioned to Triple-A Salt Lake June 12...rejoined Angels June 22 after one game with Bees and made seven relief appearances during second stint with Halos.
- After being optioned back to Salt Lake July 8, spent remainder of season with Bees, with exception of serving as 27th man for Angels'
 August 6 doubleheader at Seattle.
- Designated for release or assignment by Angels December 22 and claimed off waivers by Minnesota January 6, 2023 (Blayne Enlow DFA'd).

2021: Started season with Double-A Rocket City (Los Angeles-AL) making 25 relief appearances and recording 46 strikeouts in 30.2 innings pitched...promoted to Triple-A Salt Lake July 28 and pitched 10.0 innings across seven relief appearances...was unscored upon in five of seven Triple-A outings...contract selected by Angels September 1...at time of MLB promotion was ranked by MLB Pipeline as Angels No. 14 prospect (No. 6 pitching prospect)...made major league debut September 8 at San Diego and worked 1.1 shutout innings...recorded first career strikeout against first batter faced (Wil Myers) and stranded his two inherited runners...earned first major league win in Angels season finale, October 3 at Seattle after 1.1 scoreless innings of relief work.

2020: Did not pitch and was not selected to Angels player pool during COVID-19-shortened major league season...pitched for Licey in Dominican Winter League, appearing in just two games.

2019: Began season with High-A Inland Empire (Los Angeles-AL)...named California League Midseason All-Star...promoted to Double-A Mobile in early August where he finished the season, making five stats for the BayBears...combined to go 4-8, 4.14 ERA (111.0 IP, 51 ER) with two saves, 57 walks, 135 strikeouts and a 1.32 WHIP in 26 games (21 starts) at both levels.

2018: Spent entire season with Low-A Burlington (Los Angeles-AL)...appeared in 19 games (18 starts), while striking out 86 in 82.0 innings.

2017: Did not pitch.

2016: Spent second professional season with AZL Angels and appeared in eight games (5 starts), allowing just nine runs in 28.2 innings pitched... posted a 0.87 WHIP, while holding opponents to a .156 batting average.

2015: Made professional debut with DSL Angels, appearing in 19 games (2 starts)...made debut with 2.0 scoreless innings June 1 at DSL Mariners.

PROFESSIONAL: Originally signed by Los Angeles-AL as international free agent December 10, 2014, signed by scouts Domingo Garcia and Alfredo Ulloa...DFA'd by Angels December 22, 2022 and claimed off waivers by Minnesota January 6, 2023.

| | | | | C | RT | EGA | 'S I | PIT | CHIN | G R | ECO | RD | | | | | | | |
|-------|----------------|-------|------|-----|----|-----|------|-------|----------|-------|-------|-----|----|----|-----|-----|----|------|------|
| YEAR | CLUB | W-L | ERA | G | GS | CG | SH | SV | IP | Н | R | ER | HR | HB | BB | SO | WP | K/9 | BAA |
| 2015 | DSL Angels | 1-3 | 4.33 | 19 | 2 | 0 | 0 | 0 | 43.2 | 43 | 31 | 21 | 0 | 1 | 18 | 37 | 5 | 7.6 | .254 |
| 2016 | AZL Angels | 2-3 | 2.83 | 8 | 5 | 0 | 0 | 0 | 28.2 | 15 | 9 | 9 | 1 | 2 | 10 | 27 | 3 | 8.5 | .156 |
| 2017 | | | | | | | | D | ID NOT F | ITCH | | | | | | | | | |
| 2018 | Burlington | 4-5 | 3.51 | 19 | 18 | 0 | 0 | 0 | 82.0 | 64 | 36 | 32 | 6 | 1 | 41 | 86 | 19 | 9.4 | .215 |
| 2019 | Inland Empire | 4-5 | 3.34 | 21 | 16 | 0 | 0 | 2 | 94.1 | 67 | 44 | 35 | 8 | 2 | 49 | 121 | 11 | 11.5 | .198 |
| | Mobile | 0-3 | 8.64 | 5 | 5 | 0 | 0 | 0 | 16.2 | 23 | 18 | 16 | 0 | 0 | 8 | 14 | 2 | 7.6 | .319 |
| 2020 | | | | | | | N | 0 SEA | SON - DI | D NOT | PITCH | | | | | | | | |
| 2021 | Rocket City | 2-3 | 6.16 | 25 | 0 | 0 | 0 | 5 | 30.2 | 33 | 28 | 21 | 3 | 1 | 13 | 46 | 6 | 13.5 | .266 |
| | Salt Lake | 0-0 | 3.75 | 9 | 0 | 0 | 0 | 0 | 12.0 | 11 | 6 | 5 | 2 | 0 | 5 | 15 | 1 | 11.3 | .229 |
| | LOS ANGELES-AL | 1-0 | 4.82 | 8 | 0 | 0 | 0 | 0 | 9.1 | 12 | 5 | 5 | 1 | 1 | 2 | 4 | 0 | 3.9 | .333 |
| 2022 | Salt Lake | 2-1 | 5.96 | 23 | 0 | 0 | 0 | 2 | 25.2 | 34 | 18 | 17 | 3 | 4 | 8 | 27 | 2 | 9.5 | .321 |
| | LOS ANGELES-AL | 1-3 | 3.71 | 27 | 0 | 0 | 0 | - 1 | 34.0 | 32 | 18 | 14 | 5 | 1 | 18 | 33 | 5 | 8.7 | .250 |
| Minor | League Totals | 15-23 | 4.21 | 129 | 46 | 0 | 0 | 9 | 333.2 | 290 | 190 | 156 | 23 | 11 | 152 | 373 | 49 | 10.1 | .232 |
| Major | League Totals | 2-3 | 3.95 | 35 | 0 | 0 | 0 | 1 | 43.1 | 44 | 23 | 19 | 6 | 2 | 20 | 37 | 5 | 7.7 | .268 |

| | | ORTEGA | S CAREE | R FIELDI | NG RECO | ORD | | |
|----------|-------|--------|---------|----------|---------|-----|----|----|
| POSITION | PCT | G | P0 | Α | E | TC | DP | PB |
| Pitcher | 1.000 | 35 | 2 | 3 | 0 | 5 | 0 | |

| ORTEGA'S | PROFESSIONAL INJUR | ED LIST HISTORY |
|---------------------------------|-----------------------|--------------------|
| DATES | INJURY | LEVEL |
| September 23-end of 2022 season | Right Shoulder Strain | Triple-A Salt Lake |

TWINS LONGEST GAMES BY TIME

9-INNING GAME

4:19 - July 23, 2017 vs. Detroit

4:11 - July 23, 2016 at Boston

4:10 - August 24, 2014 vs. Detroit

4:09 - August 24, 2021 at Boston

4:08 - April 9, 2019 at New York-NL

4:05 - July 25, 1987 at Toronto

4:07 - August 8, 2021 at Houston

4:05 - September 22, 2019 vs. Kansas City

4:05 - September 21, 2021 at Chicago-NL

4:03 - July 28, 2021 vs. Detroit

4:02 - July 21, 2019 vs. Oakland

4:01 - August 3, 2014 at Chicago-AL

4:00 - June 4, 1992 at Texas

4:00 - May 26, 1993 at Oakland

4:00 - April 22, 2017 vs. Detroit

4:00 - April 27, 2018 vs. Cincinnati

4:00 - June 16, 2019 vs. Kansas City

4:00 - April 12, 2022 vs. Los Angeles-NL

EXTRA-INNING GAME

6:26 - May 28, 2017 vs. Tampa Bay (15 innings)

5:56 - April 24, 2016 at Washington (16 innings)

5:47 - May 12, 1972 vs. Milwaukee (22 innings)

5:45 - May 17, 2002 at New York-AL (14 innings)

5:45 - June 18, 2019 vs. Boston (17 innings)

5:42 - June 27, 2019 vs. Tampa Bay (18 innings)

5:40 - August 9, 1967 vs. Washington (20 innings)

5:24 - September 17, 2022 vs. Cleveland (15 innings)

5:17 - September 6, 1969 at Oakland (18 innings)

5:13 - April 18, 2018 vs. Cleveland (16 innings)

5:11 - May 1, 2014 (2) vs. Los Angeles-AL (12 innings)

5:09 - August 16, 2005 at Chicago-AL (16 innings)

5:07 - July 3, 2009 vs. Detroit (16 innings)

5:03 - July 23, 2019 vs. New York-AL (10 innings)

PERSONAL: Christopher Joseph Paddack (pronounced pad-ICK)...Instagram: @paddack29...Padres fans began calling Paddack "the Sheriff" in Spring Training 2019 as an ode to his Texas roots and his cowboy hat and boots he wears on start days...the nickname took off when the Austin, TX native made his debut with the Padres by starting Game 4 of the 2019 season...Padres fans began wearing cowboy hats to his starts and badges with "Paddack's Posse" inscribed on them...had 40-plus family members and friends in attendance for his major league debut, and they too donned cowboy hats and boots in lieu of Paddack jerseys, which weren't yet available...had the word "Relentless" stitched on his glove...in an article in 2019, Paddack said "For me, it's just a reminder — what I'm doing, why I'm doing what I'm doing, If I catch myself with a lack of focus, that's just a focal point for me."...Paddack got a lion with blue eyes and the outline of the state of Texas tattooed on his left forearm following the 2019 season, and also has the number "236" tattooed on his right ribcage, referencing the number the Marlins selected him overall in the 2015 First-Year Player Draft...tt serves as a reminder of how many players were taken before him...his pre-game rituals include eating an entire pizza the night before his start...roots for Texas A&M athletics... participated in 2023 TwinsFest at Target Field in January.

BORN: 1/8/1996 in Austin. TX

RESIDES: Crowley, TX

CAREER HIGHS
IP: 7.2, 2x, last 7/17/19 at MIA
S0: 11, 2x, last 6/18/21 vs. CIN
Walks: 4, 4/6/19 at STL
CG: - Low-Hit CG: - Win-Streak: 4, 8/29/19-8/3/20

OPTIONS USED: 0 of 3

CONTRACT STATUS: Signed thru 2025

CAREER HIGHLIGHTS Twins are third career organization (Miami - 2015-16 and San Diego - 2016-21)... missed almost entire 2022 season recovering from Tommy John surgery on right elbow...made major league debut March 31, 2019 vs. San Francisco...named to Baseball America's Major League All-Rookie Team in 2019...among prospect rankings in the Padres system entering 2019, he was ranked No. 4 by ESPN.com, No. 5 by MLB Pipeline and No. 6 by Baseball America...underwent Tommy John surgery in 2016, missing the entire 2017 season...named 2018 Minor League Pitcher of the Year by Yahoo! Sports and Padres Pitching Prospect of the Year by MLB Pipeline...named to MiLB.com San Diego Organizational All-Star team in 2018.

POSTSEASON CAREER: Made first career postseason start and appearance in Game 1 of the Wild Card Series vs. St. Louis on September 30, 2020, allowing six runs and eight hits in 2.1 IP in San Diego's 7-4 defeat.

2022

- Began season in Minnesota's starting rotation after being acquired the day before Opening Day, April 7, from San Diego in a trade, along with right-handed pitcher Emilio Pagán, in exchange for left-handed pitcher Taylor Rogers and outfielder Brent Rooker.
- Was the club's number six starter as the Twins began the season with a six-man rotation...made first start on April 13 vs. Los Angeles-NL, allowing three runs on six hits in 4.0 innings pitched, with no walks and three strikeouts and was dealt the loss.
- * Set season-high in strikeouts (6) and innings pitched (5.2) in a start April 26 vs. Detroit.
- * Made five starts for the Twins before being placed on 10-day Injured List May 10 with right elbow inflammation.
- Soon after it was diagnosed that he needed Tommy John surgery on right elbow...underwent surgery May 18, ending season...marked his second Tommy John surgery after having the procedure performed in 2016 with San Diego.
- * Signed three-year contract extension January 18, 2023, keeping him with the Twins through 2025.

2021: Made San Diego's Opening Day roster for third consecutive season and was club's number four starter to begin season...did not allow a home run in his first three starts (April 4-15), tying his career-high, and posted another homerless three-start stretch from July 21-August 30... it was his first three-start stretch without allowing a home run since he did so during his rookie 2019 season when he began his career without allowing a homer in his first three starts and then did so again in his fifth through seventh career starts...was the only Padres starter to receive double-digit runs of support, getting 12 runs May 21 vs. Seattle and a franchise-high 19 runs July 16 at Washington in San Diego's record-setting 24-8 victory...it was the second-most runs any hurler received in the majors in 2021, behind only Toronto Steven Matz's 22 September 12 at Baltimore...among all pitchers who tossed at least 100.0 innings, his 7.89 run support average ranked first in the NL and second in the majors behind only Steven Matz's 7.94...struck out a career-high-tying 11 of the 22 batters he faced June 18 vs. Cincinnati in 5.0 innings pitched and 87 pitches...snapped a streak of 54 consecutive starts to begin his career, making his first relief appearance in the first half finale July 11 vs. Colorado due to Ryan Weathers' injury...tossed 2.0 innings of one-run ball with four hits allowed and four strikeouts...earned the win in three consecutive outings from July 16-27, tying a career-high from his rookie 2019 season (April 24-May 6, 2019; the 5th-7th starts of his career)... threw career-high 102 pitches across 6.0 innings July 27 vs. Oakland...threw 5.0-plus innings in 13 of his 22 starts...placed on 10-day Injured List July 30 with left oblique strain suffered in a bulloen session, one of his three IL stints on season...missed the club's next 25 games before being reinstated August 30...placed on the 10-day IL on September 13 with right elbow inflammation and did not return...held left-handed batters to a .214 (46-for-215) batting average and right-handed batters to a .325 (69-for-212) average...relied on three pitches: 4-Seam Fastball (62%), Changeup (26%) and Curveball (12%)...threw 230 curveballs, with opponents hitting .163 off the pitch...among all pitchers who threw at least 100 curveballs in 2021, the average vertical movement of 6.9 inches was 14th highest...his 4.8 walk percentage was a career-low and ranked in the 95th percentile among all ML pitchers...since debut season in 2019 through the end of 2021, his 67.6 first pitch strike percentage was tied with Rick Porcello and Tyler Anderson for the highest percentage in the majors (min. 1,000 batters faced)...led the Padres staff with a 1.83 walks-per-9.0 innings ratio that also ranked tied for ninth in baseball (min. 100.0 IP) and tied for fourth in the NL.

2020: Made his first career Opening Day start July 24 vs. Arizona, tossing 6.0-shutout innings of four-hit ball...from his debut season in 2019 through 2020, posted a 69.8 first pitch strike percentage, which led the majors (min. 700 batters faced)...it ranked ahead of Madison Bumgarner (69.2%), Max Scherzer (68.9%) and Clayton Kershaw (67.8%)...posted 58 strikeouts to 12 walks for a 4.83 SO/BB ratio...among all major league pitchers who made at least 12 starts, his 4.83 SO/BB ratio ranked 10th in the majors and fifth in the NL...four of his 12 free walks came vs. right-handed batters, tied for the fifth-fewest in the majors (min. 100 RHH batters faced)...began the season 2-1 with a 3.18 ERA through his first four starts...went 2-4 with a 5.70 ERA through his final eight starts...with no runners on, opponents hit .296 (40-for-135)...when they got on base, limited opposition to a .213 clip (20-for-94)...allowed 14 home runs, tied for third most in the majors...made 35th career start September 5 vs. Oakland...with 201 career strikeouts through his first 35 career starts.

2019: Broke camp with the Padres and spent the majority of the season with San Diego, ranking second on the club in wins (9) and strikeouts (153) and third in starts (26) and innings pitched (149.2)...became just the third pitcher since 1908 to allow five-or-fewer hits in each of his first nine career starts (min. 3.0 IP-per-start), tying New York-AL's Bill Burbach's nine in 1969 to begin his career and trailing only Milwaukee's Freddy Peralta's 10 such starts in 2018...his 10-straight starts (min. 4.0 IP) from April 12-June 11 allowing one-or-fewer walks tied with Ed Whitson (1984) for the longest streak in San Diego history and fifth longest overall in 2019...struck out a career-high 11 and earned his third consecutive win vs. New York-NL on May 6, tossing 7.2 scoreless IP of four-hit ball...optioned to High-A Lake Elsinore on June 12 and did not pitch before being recalled by San Diego June 22...went 1-3, 7.57 ERA across six starts from July 23 to August 23 before going 2-0, 0.77 ERA across his final four starts of the season from August 29-September 17...surrendered just two home runs through his first seven starts before going on to allow 23 total home runs on the season, including seven outings with two-plus homers allowed...became one of only 14 rookies in major league history to make 25-plus starts and have a sub-1.00 WHIP...his 2.4 pitching WAR was the fourth-highest among all rookie pitchers in 2019 and sixth among all San Diego rookies in a season...among Padres rookies who have made 25+ starts in a season. Paddack posted the lowest WHIP. ERA (3.33). opponent average (.204), opponent OBP (.255), OPS (.635), base runners/9.0 IP (9.21), BB/9.0 IP (1.98), hits/9.0 IP (6.85) and the best SO/BB ratio (4.94)...he led all rookies in 2019 in the preceding categories as well, trailing only Mike Soroka's ERA (2.86) and opponent OPS (.628)...ranked in the top 10 among all major league pitchers (min. 25 starts) in opponent OBP (3rd), WHIP (T-5th), base runners/9.0 IP (6th), opponent batting average (7th) and hits/9.0 IP (9th)...posted a 6.80 SO/BB ratio (68/10) in his 11 starts at home in 2019, the third-highest SO/BB ratio of any rookie in home starts since 1906 (min. 50.0 IP, 10 starts)...named to Baseball America's Major League All-Rookie Team.

2018: Split the season between High-A Lake Elsinore and Double-A San Antonio, striking out 120 while walking only eight (15.00 SO/BB) en route to being named Minor League Pitcher of the Year by Yahoo! Sports and Padres Pitching Prospect of the Year by MLB Pipeline...went 7-3, 2.10 ERA (90.0 IP, 21 ER) in 17 combined starts between both stops...promoted to San Antonio July 5...named California League Midseason All-Star...did not walk more than one batter in any of his 17 starts...among prospect rankings in the Padres system entering 2019, he was ranked No. 4 by ESPN.com, No. 5 by MLB Pipeline and No. 6 by Baseball America...named Mil.B.com organizational All-Star for Padres...named Mil.B.com Staff Choice for Best Starting Pitcher... named Baseball America High Class-A All-Star.

COWBOY UP

Chris claims to have seven cowboy hats that he keeps in his rotation and doesn't necestarily prefer one over another. He says he wears one of his cowboy hats pretty much any time he's not at the ballpark and started wearing them from a young age while growing up in Texas.

2017: Missed the entire 2017 season recovering from Tommy John surgery in August 2016.

2016: Acquired by San Diego from Miami in exchange for right-handed pitcher Fernando Rodney June 30...went a combined 2-0, 0.85 ERA in nine starts between Low-A Greensboro and Low-A Fort Wayne...named South Atlantic League Pitcher of the Week June 26 with Greensboro...allowed just one run across his three starts and 14.0 IP (0.64 ERA) for Fort Worth from July 7-18 before undergoing Tommy John surgery in August.

2015: Made 11 appearances (7 starts) for GCL Marlins in 2015, going 4-3, 2.18 ERA (45.1 IP, 11 ER) and 39 strikeouts.

PROFESSIONAL: Originally selected by Miami in eighth round of 2015 First-Year Player Draft...acquired by San Diego via trade with Miami on June 30, 2016, in exchange for right-handed pitcher Fernando Rodney...acquired by Twins via trade with San Diego on April 7, 2022, along with right-handed pitcher Emilio Pagán and a Player to be Named Later, in exchange for left-handed pitcher Taylor Rogers, outfielder Brent Rooker and cash considerations.

| | | | | P/ | ADD | AC | K'S | PIT | CHIN | IG F | REC | ORD | | | | | | | |
|--------|-------------------|-------|------|----|-----|----|-----|-------|-----------|--------|-----|-----|----|----|----|-----|----|------|------|
| YEAR | CLUB | W-L | ERA | G | GS | CG | SHO | SV | IP | Н | R | ER | HR | HB | BB | SO | WP | K/9 | BAA |
| 2015 | GCL Marlins | 4-3 | 2.18 | 11 | 7 | 0 | 0 | 0 | 45.1 | 37 | 14 | 11 | 1 | 1 | 7 | 39 | 3 | 7.7 | .219 |
| 2016 | Greensboro | 2-0 | 0.95 | 6 | 6 | 0 | 0 | 0 | 28.1 | 9 | 3 | 3 | 2 | 3 | 2 | 48 | 0 | 15.2 | .098 |
| | Fort Wayne | 0-0 | 0.64 | 3 | 3 | 0 | 0 | 0 | 14.0 | 11 | 1 | 1 | 0 | 0 | 3 | 23 | 0 | 14.8 | .212 |
| 2017 | | | | | | | IN | JUREI | D - DID N | IOT PL | ΑY | | | | | | | | |
| 2018 | Lake Elsinore | 4-1 | 2.24 | 10 | 10 | 0 | 0 | 0 | 52.1 | 43 | 13 | 13 | 3 | 4 | 4 | 83 | 0 | 14.3 | .223 |
| | San Antonio | 3-2 | 1.91 | 7 | 7 | 1 | 0 | 0 | 37.2 | 23 | 8 | 8 | 1 | 2 | 4 | 37 | 2 | 8.8 | .177 |
| 2019 | SAN DIEGO | 9-7 | 3.33 | 26 | 26 | 0 | 0 | 0 | 140.2 | 107 | 58 | 52 | 23 | 6 | 31 | 153 | 1 | 9.8 | .204 |
| 2020 | SAN DIEGO | 4-5 | 4.73 | 12 | 12 | 0 | 0 | 0 | 59.0 | 60 | 33 | 31 | 14 | 2 | 12 | 58 | 0 | 8.8 | .262 |
| 2021 | SAN DIEGO | 7-7 | 5.07 | 23 | 22 | 0 | 0 | 0 | 108.1 | 115 | 67 | 61 | 15 | 1 | 22 | 99 | 2 | 8.2 | .269 |
| 2022 | MINNESOTA | 1-2 | 4.03 | 5 | 5 | 0 | 0 | 0 | 22.1 | 25 | 10 | 10 | 0 | 1 | 2 | 20 | 1 | 8.1 | .284 |
| Minor | League Totals | 13-6 | 1.82 | 37 | 33 | 1 | 0 | 0 | 177.2 | 123 | 39 | 36 | 7 | 10 | 20 | 230 | 5 | 11.7 | .193 |
| Ameri | can League Totals | 1-2 | 4.03 | 5 | 5 | 0 | 0 | 0 | 22.1 | 25 | 10 | 10 | 0 | 1 | 2 | 20 | 1 | 8.1 | .284 |
| Nation | nal League Totals | 20-19 | 4.21 | 61 | 60 | 0 | 0 | 0 | 308.0 | 282 | 158 | 144 | 52 | 9 | 65 | 310 | 3 | 9.1 | .239 |
| Major | League Totals | 21-21 | 4.20 | 66 | 65 | 0 | 0 | 0 | 330.1 | 307 | 168 | 154 | 52 | 10 | 67 | 330 | 4 | 9.0 | .242 |

| | PADDACK'S WILD CARD RECORD | | | | | | | | | | | | | | | | | | |
|------|----------------------------|-----|-------|---|----|----|----|----|-----|---|---|----|----|----|----|----|----|-----|------|
| YEAR | OPPONENT | W-L | ERA | G | GS | CG | SH | SV | IP | Н | R | ER | HR | HB | BB | SO | WP | K/9 | BAA |
| 2020 | St. Louis | 0-1 | 23.14 | 1 | 1 | 0 | 0 | 0 | 2.1 | 8 | 6 | 6 | 1 | 0 | 0 | 1 | 0 | 3.9 | .571 |

| | | PADDAC | K'S CARE | ER FIELD | ING REC | ORD | | |
|----------|------|--------|----------|----------|---------|-----|----|----|
| POSITION | PCT | G | P0 | Α | E | TC | DP | PB |
| Pitcher | .895 | 66 | 19 | 32 | 6 | 57 | 1 | |

| | P | ADI | DACK | ('S | BAT | TIN | G R | ECO | RD | | | | | | | |
|---------|-----|-----|------|-----|-----|-----|-----|-----|----|----|-----|----|----|----|-----|-----|
| BATTING | AVG | AB | R | Н | 2B | 3B | HR | RBI | SH | SF | HBP | BB | SO | SB | OBP | OPS |
| Career | 078 | 77 | 3 | 6 | 0 | 0 | 0 | 2 | q | n | 1 | 1 | 45 | Λ | 101 | 179 |

| PADDACK'S PROFESSIONAL INJURED LIST HISTORY | | | | | | | | |
|---|-----------------------------------|---------------------------------------|--|--|--|--|--|--|
| DATES | INJURY | LEVEL | | | | | | |
| May 10-end of 2022 season | Tommy John Surgery on Right Elbow | Minnesota | | | | | | |
| September 13-end of 2021 season | Right Elbow Inflammation | San Diego | | | | | | |
| July 31-August 30, 2021 | Strained Left Oblique | San Diego | | | | | | |
| April 30-May 9, 2021 | Undisclosed Injury | San Diego | | | | | | |
| July 27, 2016-April 30-2018 | Tommy John Surgery on Right Elbow | Low-A Fort Wayne/High-A Lake Elsinore | | | | | | |



EARNED RUNS RULE

The determination of earned-runs is as follows:

An earned-run is a run for which the pitcher is held accountable. In determining earned-runs, the inning should be reconstructed without the errors and passed balls, and the benefit of the doubt should always be given to the pitcher in determining which bases would have been reached with errorless play.

Until 1969, a reliever could not be charged with an earned-run if he entered the game after the side could have been retired but for an error, no matter how many runs he subsequently gave up in that inning. Now, runs scored by batters who reach base off the reliever are charged as earned on that pitcher's record. They are not, however, charged as earned against the team as a whole. Therefore, a discrepancy may occur between the total earned-runs charged against a team and the sum total of the earned-runs charged against the individual pitchers of that team.



H/W: 6-3/216 B/T:L/R
OPENING DAY AGE: 31
BORN: 5/7/1991 in Simpsonville, SC
RESIDES: Charlotte. NC

ACQUIRED: Trade with SD, 4/7/22
M.L. SERVICE: 5 years, 91 days
OPTIONS USED: 2 of 3
CONTRACT STATUS: Signed thru 2023

PERSONAL: Emilio Enrique Pagán...Twitter: @Pagan15...Instagram: @emilio_pagan...he and his wife, Jordyn, have daughters Paxtyn and Lexingtyn...the family is joined by their Staffordshire terrier and boxe mix named Blaze...in 2019 with Tampa Bay, Emilio brought a boom box along for bus and plane rides when the team traveled...teammates were free to borrow it and play the music of their choice...he personally prefers hip-hop of the 1980s and '90s, house music and Latin music, depending on his mood...was in a play called "The Nifty Fifties" in middle school thanks to his older brother, Javy...a week before the play was set to open, another student dropped out of the production...Javy was in the play, and Emilio was often on hand waiting for him to finish rehearsals, so he was pressed into service and had around three lines... Javy still serves the arts, handling some of the business duties for a theatre in Greenville, SC...his father, Javier, was born in Puerto Rico...when he pitched for Puerto Rico at the 2017 World Baseball Classic, Emilio had not yet made his major league debut and got to be teammates with Yadier Molina, Carlos Beltrán and many others he admired...is a big fan of the Carolina Panthers and enjoys playing fantasy football.

IP: 4.0, 2x, last 6/11/17 vs TOR
S0: 5, 3x, last5/18/19 at NYY
Walks: 2, 17x, last 9/17/22 at CLE
CG: -Low-Hit CG: -Save-Streak: 7, 2x, last 8/229/14/19

TWINS ALL-TIME PITCHING LEADERS

2. Joe Nathan, 2005.......12.09

3. Emilio Pagán, 2022......12.00

CAREER HIGHS

CAREER HIGHLIGHTS: Twins are fifth organization (Seattle - 2013-17, Oakland - 2018, Tampa Bay - 2019 and San Diego - 2020-21)...selected to pitch for Team Puerto Rico in the 2023 World Baseball Classic...

pitched for Puerto Rico in the 2017 WBC (2 appearances, 2.0 IP, 0 runs)...made major league debut on May 3, 2017 vs. Los Angeles-AL...named Southern League Midseason All-Star in 2016, Midwest League Midseason All-Star in 2014 and Appalachian League Postseason All-Star in 2013.

POSTSEASON CAREER: Has gone 1-0, 2.25 ERA (8.0 IP, 2 ER) with four walks and five strikeouts in nine postseason appearances with Tampa Bay and San Diego...2020: Appeared in five of the Padres' six postseason games, allowing no runs and two hits (.118 average) and two walks (0.80 WHIP)...tossed scoreless seventh frames in both Wild Card victories vs. St. Louis, earning his first career postseason victory in Game 2 and his season appearance while pitching for Tampa Bay by retiring both batters faced in the AL Wild Card Game at Oakland, ending a 5-1 win...his first two appearances in the ALDS against the Astros were scoreless, but he allowed solo homers to Michael Brantley and Jose Altuve in Game 5.

2022-

- Began season in Minnesota's bullpen after being acquired the day before Opening Day, April 7, from San Diego in a trade, along with right-handed pitcher Chris Paddack, in exchange for left-handed pitcher Taylor Rogers and outfielder Brent Rooker.
- * Was the club's closer through mid-June, going 9-for-12 in save situations from April 10-June 13... earned first save as a Twin April 21 at Kansas City, pitching 1.0 scoreless inning.
- * Earned first win as a Twin May 23 vs. Detroit, setting season-high with four strikeouts (2.0 IP).
- Posted an ERA of 2.12 (17.0 IP, 4 ER) with opponents hitting .200 in 17 appearances through the end of May, but posted a 11.42 ERA (8.2 IP, 11 ER) with three blown saves in 10 June games.
- * Appeared in 300th career major league game September 23 vs. Los Angeles-AL.
- Recorded a strikeout in season-high 14-straight games from August 21-October 4 (24 K/18.2 IP), longest of career.
- Went 0-1, 9.90 ERA (10.0 IP, 11 ER) in 10 games vs. Cleveland and 4-5, 3.40 ERA (53.0 IP, 20 ER) in 49 games vs. the rest of the league.
- Finished the season going 0-0, 2.16 ERA (16.2 IP, 4 ER) with eight walks, 21 strikeouts and a .169 opponent batting average in final 13 appearances from August 23-end of season.
- * Struck out multiple batters in 28 of 59 games and three-plus batters in eight games.
- # Held left-handed batters to a .213 average with three home runs and a .613 OPS, compared to a .270 average with nine home runs and a .903 OPS vs. righties.
- Posted a 1.71 home runs-per-9.0 innings pitched ratio, the fourth-highest in the AL.
- Posted a 12.00 strikeouts-per-9.0 IP ratio, second-best on the club and 10th-best in Twins history (since 1961)...the 12.00 K/9.0 IP ratio
 ranked 13th-best among AL relievers...his 30.7 strikeout percent ranked in the 90th percentile in baseball.
- Posted a 30.5 whiff percentage, ranking in the 84th percentile in baseball.
- Allowed an opponent batting average of .218 (24-for-110) with 42 strikeouts on his fastball...ranked in the 94th percentile in baseball in fastball spin rate (2.517).
- Selected to pitch for Team Puerto Rico in the 2023 World Baseball Classic, marking second career selection (also 2017).

2021: Led Padres bullpen with 19 holds and set career-highs in appearances (67, T-2nd in SD's pen) and innings pitched (63.1 IP, 4th in SD's pen)...his four wins tied his career-high from 2019 with Tampa Bay...earned the winning decision in both of San Diego's first two games and was scoreless across his first seven appearances of the season from April 1-16 (6.0 IP), allowing just three hits...went on to record three other scoreless appearances spanning at least 6.0 IP across six-plus appearances, including a season-high 7.1 consecutive scoreless innings pitched across eight appearances from July 22-August 8...the Padres won seven straight games in which Pagán appeared in from May 5-25, with Pagán going 1-0 with two holds, a 2.57 ERA and 0.71 WHIP during that stretch...the club won 10 of the final 11 games in which Pagán appeared in to close out the first half, including 10 in a row, from June 17-July 11...went 1-0 with five holds, a 2.45 ERA and

CORN DOGS, JACKIE!

Pregame in the Twins clubhouse, Emilio has been known for often playing the song 'Love Me Sexy" sung by Will Ferrell's character, Jackie Moon, from the film Semi Pro. Pagán, who is a fan of Ferrell's movies, finally saw the 2008 film over the last year and thought the song was great so decided to play it to keep himself entertained in the clubhouse.

0.91 WHIP over that span...took a 3.31 season ERÁ into September, but posted a 14.00 ERA (19.0 IP, 14 ER) in his 11 September/October outings to finish the season with a 4.83 ERA...among all pitchers with minimum of 50.0 innings entering September 1 and 9.0 innings from September 1 to the end of season since 2000, the +1.52 ERA increase was the fourth-highest in the majors, behind only Edwin Jackson in 2017 (+1.88), Luis Perez in 2011 (+1.83) and Austin Gomber in 2018 (+1.67)...allowed multiple runs in five of his 11 final outings, including a career-high-tying four earned runs and three home runs in his penultimate outing of the campaign September 29 at Los Angeles-NL...16 home runs allowed were the most by any major league reliever on season, while his 2.27 HR/9.00 innings ratio was fourth-highest in the NL and seventh highest in the majors among qualifying pitchers...posted a 3.65 ERA with a .173 opponent batting average at Petco Park as opposed to a 6.49 ERA with a .303 average on the road...relied on three pitches: 4-Seam Fastball (61%), Cutter (38%) and Changeup (1%)...his 4-seamer had a 2,520 rpm spin rate, ranking in the 91st percentile.

2020: Despite a stint on the 10-day Injured List with right biceps inflammation, his 22 appearances were fourth most out of the San Diego bullpen...over his first 11 outings, went 0-1 with six holds and a 7.36 ERA while converting none of his four save opportunities...went scoreless in 10 of his final 11 outings to close out the regular season, posting a 1.64 ERA and .132 opponent clip...posted a season-high 7.0 scoreless inning streak across seven appearances from August 21-September 16, allowing just two hits (.087 average)...the Padres were 16-6 in games in which he appeared...his blown five saves tied with Washington's Daniel Hudson for the most in the majors...relied on four pitches: Four-Seamer (62.3%), Cutter (35.5%), Curve (1.9%) and Sinker (0.3%)...13 of the 14 opposing hits came vs. the Four-Seamer...appeared in five of the Padres' six Postseason games, allowing no runs and two hits (.118 average), and two walks (0.80 WHIP)...tossed scoreless seventh frames in both Wild Card victories vs. St. Louis, earning his first career Postseason victory in Game 2 and his second Postseason hold in Game 3.

MLB PITCHING LEADERS

| GAMES AMONG RHP SINCE 2019 | 1 |
|----------------------------|------|
| 1. Hector Neris | 236 |
| 2. Scott Barlow | 233 |
| 3. Adam Ottavino | 232 |
| 4. Adam Cimber | 231 |
| 5. Liam Hendriks | 226 |
| 6. Carlos Estevez | .223 |
| Kenley Jansen | 223 |
| 8. Raisel Iglesias | .222 |
| 9. Bryan Shaw | 217 |
| 10. Édwin Diaz | |
| Lou Trivino | 216 |
| 12. Mark Melancon | 215 |
| 13. Emilio Pagán | 214 |

2019: In his fourth appearance with the Rays April 22 vs. Kansas City, he pitched a perfect ninth inning for his first career save...recorded scoreless streaks of 16 appearances and 17.2 IP from April 21-May 31...was the longest scoreless appearance streak of his career and the longest appearance streak by a Rays pitcher since Steve Cishek (18) from July 29-September 5, 2017...struck out the side on 13 pitches (10 strikes) in the eighth inning May 7 vs. Arizona...became second pitcher in franchise history to pitch on his birthday and strike out every batter faced, following Brad Boxberger (0.1 IP) May 27, 2014 at Toronto...inherited two-on, two-out in the seventh inning and his only run allowed in 2.1 innings was a solo homer in the ninth August 29 at Houston...became the first Ray with a traditional save of seven-plus outs since Grant Balfour (2.1 IP) on June 11, 2014 vs. St. Louis...despite spending the first two weeks in Triple-A, led Rays bullpen with 20 saves and 96 strikeouts in 66 appearances...set career bests in ERA (2.31), appearances, innings pitched (70.0), strikeouts, WHIP (0.83) and opponent batting average (.179)...recorded the third-highest strikeout total in Rays history for a reliever, behind Ryan Yarbrough (106) in 2018 and Brad Boxberger (104) in 2014; ranked tied for fifth among AL relievers... ranked fifth in AL with 15 saves after the All-Star break...held opponents to a .179 average, tied for fourth-lowest among AL relievers...posted a .179 clip to both left-and right-handed batters, yielding six home runs to both sides...his 0.83 WHIP ranked second among AL relievers, trailing only Oakland's

Yusmeiro Petit (0.81)...allowed 12 home runs, all in 46 appearances from June 11 through season's end, after yielding no homers in his first 20 appearances...made first-career Postseason appearance by retiring both batters faced in the AL Wild Card Game at Oakland, ending in a 5-1 win... his first two appearances in the ALDS against the Astros were scoreless, but he allowed solo homers to Michael Brantley and Jose Altuve in Game 5.

2018: Made 55 appearances over three stints with Oakland, his first season in the organization...made Opening Day Roster and made his three stints with the big league club...recorded four-or-more outs in 15 of his 55 appearances...went at least 2.0 innings in 10 appearances...was on the Oakland roster for the Wild Card Game against New York-AL but did not pitch...acquired by Tampa Bay from Oakland along with a Competitive Balance Round A draft selection from the A's as part of a three-team trade in which Texas sent Rollie Lacy and Jurickson Profar to Oakland, Tampa Bay sent Kyle Bird, Brock Burke and Yoel Espinal to Texas, and Oakland sent Eli White and cash considerations to Texas December 21, 2018.

2017: Pitched for Puerto Rico in the World Baseball Classic during spring training (2 appearances, 2.0 IP, 0 runs)...made 34 appearances over four stints with Seattle, including major league debut May 3 vs. Los Angeles-AL...allowed only eight walks in 50.1 IP for a 1.43 BB/90 innings ratio, ranking fifth among AL relievers...ranked sixth among AL relievers with a 7.00 SO/BB ratio...selected from Triple-A Tacoma May 2...allowed one inherited run to score plus three runs of his own in 0.1 innings...allowed five runs in his first two appearances but had a 2.45 ERA (47.2 IP, 13 ER) over his final 32 appearances...went on the Paternity List from June 13-16 for the birth of his daughter, Paxtyn...acquired by Oakland November 15.

2016: Combined to go 5-3, 2.49 ERA (65.0 IP, 18 ER) in 41 appearances between Double-A Jackson and Triple-A Tacoma (Seattle)...ranked fourth among Mariners minor leaguers with 10 saves...named to the Southern League Midseason All-Star Team but did not pitch following his June 17 promotion.

2015: Did not allow an earned run over his final 10 appearances spanning 16.0 IP for High-A Bakersfield (Seattle).

2014: Led Seattle minor leaguers with 16 saves and was named to the Midwest League Midseason All-Star Team...made eight appearances for the Gigantes de Carolina in the Puerto Rican Winter League.

2013: Led the Appalachian League with 12 saves and was promoted to Low-A Everett (Seattle) August 14...his run allowed August 22 snapped a streak of 22.1 consecutive scoreless innings to begin his career...named to the Appy League Postseason All-Star team, the only relief pitcher selected.

PROFESSIONAL: Originally selected by Seattle in 10th round of 2013 First-Year Player Draft...acquired by Oakland from Seattle via trade along with Alexander Campos, in exchange for Ryon Healy November 15, 2017...acquired by Tampa Bay from Oakland along with a Competitive Balance Round A draft selection from the A's as part of a three-team trade in which Texas sent Rollie Lacy and Jurickson Profar to Oakland, Tampa Bay sent Kyle Bird, Brock Burke and Yoel Espinal to Texas, and Oakland sent Eli White and cash considerations to Texas December 21, 2018...acquired by San Diego from Tampa Bay in exchange for Manuel Margot and Logan Driscoll on February 8, 2020...acquired by Minnesota via trade with San Diego, along with Chris Paddack and a PTBNL, in exchange for Taylor Rogers, Brent Rooker and cash considerations April 7, 2022.

| | | | | | PAG | ÁN | 'S P | ITO | HIN | 3 RE | ECO | RD | | | | | | | |
|-------|--------------------|-------|------|-----|-----|----|------|-----|-------|------|-----|-----|----|----|----|-----|-----|------|------|
| YEAR | CLUB | W-L | ERA | G | GS | CG | SHO | SV | IP | Н | R | ER | HR | НВ | BB | SO | WP | K/9 | BA |
| 2013 | Pulaski | 1-0 | 0.00 | 15 | 0 | 0 | 0 | 12 | 20.1 | 9 | 0 | 0 | 0 | 1 | 5 | 27 | 1 | 12.0 | .12 |
| | Everett | 0-1 | 4.50 | 5 | 0 | 0 | 0 | 0 | 6.0 | 8 | 4 | 3 | 1 | 0 | 1 | 8 | 1 | 12.0 | .320 |
| 2014 | Clinton | 2-3 | 2.89 | 42 | 0 | 0 | 0 | 16 | 56.0 | 43 | 19 | 18 | 4 | 4 | 14 | 62 | 1 | 10.0 | .214 |
| 2015 | Bakersfield | 3-8 | 2.53 | 42 | 0 | 0 | 0 | 8 | 78.1 | 63 | 29 | 22 | 5 | 5 | 27 | 88 | 4 | 10.1 | .218 |
| 2016 | Jackson | 4-1 | 1.17 | 18 | 0 | 0 | 0 | 9 | 30.2 | 19 | 4 | 4 | 1 | 1 | 11 | 45 | 3 | 13.2 | .170 |
| | Tacoma | 1-2 | 3.67 | 23 | 0 | 0 | 0 | 1 | 34.1 | 28 | 14 | 14 | 6 | 0 | 18 | 39 | 0 | 10.2 | .222 |
| 2017 | Tacoma | 2-1 | 2.56 | 23 | 0 | 0 | 0 | 5 | 31.2 | 19 | 9 | 9 | 0 | 2 | 8 | 36 | 0 | 10.2 | .171 |
| | SEATTLE | 2-3 | 3.22 | 34 | 0 | 0 | 0 | 0 | 50.1 | 39 | 20 | 18 | 7 | 1 | 8 | 56 | - 1 | 10.0 | .212 |
| 2018 | Nashville | 1-0 | 3.00 | 5 | 0 | 0 | 0 | 0 | 6.0 | 5 | 3 | 2 | 2 | 0 | 0 | 11 | 1 | 16.5 | .208 |
| | OAKLAND | 3-1 | 4.35 | 55 | 0 | 0 | 0 | 0 | 62.0 | 55 | 30 | 30 | 13 | 3 | 19 | 63 | 3 | 9.1 | .230 |
| 2019 | Durham | 0-0 | 0.00 | 4 | 1 | 0 | 0 | 2 | 6.0 | 2 | 2 | 0 | 0 | 1 | 4 | 10 | 0 | 15.0 | .095 |
| | TAMPA BAY | 4-2 | 2.31 | 66 | 0 | 0 | 0 | 20 | 70.0 | 45 | 19 | 18 | 12 | 1 | 13 | 96 | 3 | 12.3 | .179 |
| 2020 | SAN DIEGO | 0-1 | 4.50 | 22 | 0 | 0 | 0 | 2 | 22.0 | 14 | 11 | 11 | 4 | 0 | 9 | 23 | 0 | 9.4 | .182 |
| 2021 | SAN DIEGO | 4-3 | 4.83 | 67 | 0 | 0 | 0 | 0 | 63.1 | 56 | 35 | 34 | 16 | 2 | 18 | 69 | 0 | 9.8 | .231 |
| 2022 | MINNESOTA | 4-6 | 4.43 | 59 | 0 | 0 | 0 | 9 | 63.0 | 60 | 36 | 31 | 12 | 1 | 26 | 84 | 3 | 12.0 | .24 |
| Minor | League Totals | 14-16 | 2.41 | 177 | 1 | 0 | 0 | 53 | 269.1 | 196 | 84 | 72 | 19 | 14 | 88 | 326 | 11 | 10.9 | .200 |
| Ameri | ican League Totals | 13-12 | 3.56 | 214 | 0 | 0 | 0 | 29 | 245.1 | 199 | 105 | 97 | 44 | 6 | 66 | 299 | 10 | 11.0 | .216 |
| Natio | nal League Totals | 4-4 | 4.75 | 89 | 0 | 0 | 0 | 2 | 85.1 | 70 | 46 | 45 | 20 | 2 | 27 | 92 | 0 | 9.7 | .219 |
| Major | League Totals | 17-16 | 3.86 | 303 | 0 | 0 | 0 | 31 | 330.2 | 269 | 151 | 142 | 64 | 8 | 93 | 391 | 10 | 10.6 | .217 |

| | PAGÁN'S WILD CARD RECORD | | | | | | | | | | | | | | | | | | |
|--------|--------------------------|-----|------|---|----|----|----|----|-----|---|---|----|----|----|----|----|----|------|------|
| YEAR | OPPONENT | W-L | ERA | G | GS | CG | SH | SV | IP | Н | R | ER | HR | HB | BB | SO | WP | K/9 | BAA |
| 2019 | Oakland | 0-0 | 0.00 | 1 | 0 | 0 | 0 | 0 | 0.2 | 0 | 0 | 0 | 0 | 0 | 0 | 1 | 0 | 13.5 | .000 |
| 2020 | St. Louis | 1-0 | 0.00 | 3 | 0 | 0 | 0 | 0 | 3.0 | 2 | 0 | 0 | 0 | 0 | 2 | 2 | 0 | 6.0 | .182 |
| Wild C | Card Totals | 1-0 | 0.00 | 4 | 0 | 0 | 0 | 0 | 3.2 | 2 | 0 | 0 | 0 | 0 | 2 | 3 | 0 | 7.4 | .154 |

| | PAGÁN'S DIVISION SERIES RECORD | | | | | | | | | | | | | | | | | | |
|--------|--------------------------------|-----|------|---|----|----|----|----|-----|---|---|----|----|----|----|----|----|-----|------|
| YEAR | OPPONENT | W-L | ERA | G | GS | CG | SH | SV | IP | Н | R | ER | HR | HB | BB | SO | WP | K/9 | BAA |
| 2019 | Houston | 0-0 | 7.71 | 3 | 0 | 0 | 0 | 0 | 2.1 | 5 | 3 | 2 | 2 | 0 | 2 | 1 | 0 | 3.9 | .385 |
| 2020 | Los Angeles-NL | 0-0 | 0.00 | 2 | 0 | 0 | 0 | 0 | 2.0 | 0 | 0 | 0 | 0 | 0 | 0 | 1 | 0 | 4.5 | .000 |
| Divisi | on Series Totals | 0-0 | 4.15 | 5 | 0 | 0 | 0 | 0 | 4.1 | 5 | 3 | 2 | 2 | 0 | 2 | 2 | 0 | 4.2 | .263 |

| | PAGÁN'S WORLD BASEBALL CLASSIC RECORD | | | | | | | | | | | | | | | | | | |
|------|---------------------------------------|-----|------|---|----|----|----|----|-----|---|---|----|----|----|----|----|----|-----|------|
| YEAR | CLUB | W-L | ERA | G | GS | CG | SH | SV | IP | Н | R | ER | HR | HB | BB | SO | WP | K/9 | BAA |
| 2017 | Puerto Rico | 0-0 | 0.00 | 2 | 0 | 0 | 0 | 0 | 2.0 | 1 | 0 | 0 | 0 | 0 | 1 | 0 | 0 | 0.0 | .143 |

| | PAGÁN'S CAREER FIELDING RECORD | | | | | | | | | | |
|----------|--------------------------------|-----|----|----|---|----|----|----|--|--|--|
| POSITION | PCT | G | P0 | Α | E | TC | DP | PB | | | |
| Pitcher | .926 | 303 | 13 | 12 | 2 | 27 | 1 | | | | |

| PAGÁN'S BATTING RECORD | | | | | | | | | | | | | | | | |
|------------------------|------|----|---|---|----|----|----|-----|----|----|-----|----|----|----|------|------|
| BATTING | AVG | AB | R | Н | 2B | 3B | HR | RBI | SH | SF | HBP | BB | SO | SB | OBP | OPS |
| Career | .000 | 5 | 0 | 0 | 0 | 0 | 0 | 0 | 0 | 0 | 0 | 0 | 3 | 0 | .000 | .000 |

| PAGÁN'S PROFESSIONAL INJURED LIST HISTORY | | | | | | | | | |
|---|---------------------------|------------|--|--|--|--|--|--|--|
| DATES | INJURY | LEVEL | | | | | | | |
| September 2-10, 2020 | Right Bicens Inflammation | San Diego. | | | | | | | |

SAVE RULE

Credit a pitcher with a save when he meets all three of the following conditions:

- (1) He is the finishing pitcher in a game won by his club; and
- (2) He is not the winning pitcher; and
- (3) He qualifies under one of the following conditions:
 - (a) He enters the game with a lead of no more than three runs and pitches for at least one inning; or
 - (b) He enters the game with the potential tying run either on base, at bat or on deck; or
 - (c) He pitches effectively for at least three innings.

No more than one save may be credited in each game.
It is considered a 'blown save' when a pitcher who has entered a game in a save situation departs with the save situation no longer in effect because he has given up the lead. If the save situation still exists when he leaves the game, he is not charged with a save opportunity. And, if he has not given up the lead when he leaves the game, even though the save situation may no longer exist, he is not charged with a save opportunity.



PERSONAL: Jorge Luis Polanco (Pacheco)...Twitter: @Jorge_Polanco1...Instagram: @jorge_polanco05... wife Lucero (Ramirez)...sons Jorge Luis Jr. (born in 2017), Justin Luis (born in 2018) and Joey Luis (born in 2021)...signed out of San Pedro De Macorís, Dominican Republic one day after 16th birthday on July 6, 2009...hobbies include playing pool, being with family and traveling...participated in 2017-18 Twins Winter Caravan...if he wasn't a baseball player, he would be an accountant or business owner...favorite movie is "Taken" (all installments)...favorite Dominican food is sancocho...participated in 2023 TwinsFest at Target Field in January.

RESIDES: San Pedro De Macoris. DR

CAREER HIGHLIGHTS: Unanimous winner of the 2021 Most Valuable Twin Award, as well as the winner of the Charles O. Johnson Award for Most Improved Twin...is the longest-tenured Twin, making debut June 26, 2014...in 2021, became the fifth Twins hitter with 30+ doubles, 30+ homers, 90+ RBI and 10+ stolen bases in a single season, joining Brian Dozier (2016-17), Gary Gaetti (1986-87), Kirby Puckett (1986) and Tony Oliva (1964)...hit 33 homers and recorded 98 RBI in 2021, setting Twins single-season records for a switch hitter...had five walk-off plate appearances in 2021, matching Twins' single-season record (Kent Hrbek, 1987)...2021 Twins winner of the MLBPAA Heart and Hustle Award...named starting shortstop for AL in 2019 All-Star Game...became 11th Twin to hit for cycle April 5, 2019 at Philadelphia...recorded five hits twice in 2019 (April 5 at Philadelphia and May 8 at Toronto); is one of five players in club history with multiple five-hit games in a season...homered from both sides of plate August 29, 2017 vs. Chicago-AL, the fifth player in club history to do so at the time (Chili Davis, Roy Smalley, Ryan Doumit and Kennys Vargas)...ranked sixth-best prospect in Twins system by Baseball America entering 2016...made major league debut June 26, 2014 at Los Angeles-AL...at 20 years and 356 days old, became the youngest Twin to debut since Joe Mauer at 20 years, 352 days in 2004...named Southern League All-Star in 2015...ranked eighth-best prospect and best strike zone discipline in Twins system by Baseball America entering 2015, and best defensive shortstop in Florida State League by Baseball America.

POSTSEASON CAREER: Has hit .227 (5-for-22) with one home run, two RBI, four walks and a .370 on-base percentage in six career Postseason games...2020: Started at shortstop for both games of the American League Wild Card Series vs. Houston, going 1-for-7 with a walk...2019: played in all three games of ALDS vs. New York-AL, going 3-for-11 with one home run, two RBI, one hit-by-pitch, a stolen base and two walks... hit first homer of series in first inning of Game 1 October 4 at Yankee Stadium, a solo shot to leftfield off James Paxton...2017: made Postseason debut, starting at shortstop, batting third in AL Wild Card Game vs. New York-AL, going 1-for-4 with a walk, two runs scored and two strikeouts in a Twins 8-4 defeat.

CAREER HIGHS

CONTRACT STATUS: Signed thru 2023 (plus 2 year option)

Hits: 5, 2x, last 5/8/19 at TOR RBI: 5, 7/11/21 vs. DET HR: 2, 5x, last 7/6/22 at CWS

GS: - - **SB:** 1, 47x, last 6/2/22 at DET

Hit-Streak: 14, 5/27-6/13/19

WALK-OFF HITS/PA

5/19/17 vs. KC (SF) 8/18/20 vs. MIL (FC) 5/18/21 vs. CWS (1B) 7/11/21 vs. DET (HR) 8/15/21 vs. TB (SF) 8/16/21 vs. CLE (2B) 8/18/21 vs. CLE (1B)

MULTI-HR GAMES

8/29/17 vs. CWS (both sides) 6/9/21 vs. NYY 8/8/21 at HOU 9/11/21 vs. KC 7/6/22 at CWS



2022:

- Was Twins Opening Day second baseman for second time in career and was in Opening Day lineup for fifth time, batting third April 8 vs. Seattle.
- * Hit safely in season-long nine-straight games from April 30-May 8.
- * Recorded season-high with four hits June 7 vs. New York-AL, his 11th career game with four-plus hits.
- * Hit .306 (15-for-49) with a .393 on-base percentage, a .531 slugging percentage and a .923 OPS in 13 June games.
- Placed on 10-day Injured List with lower back tightness June 17, marking first time in career on the major league IL...reinstated on June 28.
- Recorded fifth career multi-homer game July 6 at Chicago-AL.
- Reached safely in 17-straight games from July 2-26, second-longest streak of career...posted a .421 on-base percentage during that span (15 hits, 17 walks).
- * Scored 400th career run on August 10 at Los Angeles-NL.
- Placed on 10-day Injured List with left knee inflammation September 3...played one rehab game with Triple-A St. Paul on September 16 but re-aggravated his knee and did not return.
- # Hit .271 (51-for-188) with an .831 OPS in 54 home games, compared to .198 (37-for-187) with a .671 OPS in 50 road games.
- # Hit .240 (58-for-242) with 11 doubles, 14 home runs, 51 walks and an .832 OPS as a left-handed batter, compared to .226 (30-for-133) with five doubles, two home runs, 13 walks and a .602 OPS as a right-handed batter.
- * Set single-season career-high in walks with 64...ranked in the 98th percentile in baseball in walk percentage (14.4%).
- * Led team in walks (64) and tied for fifth in runs scored (54).
- * Slugged .547 (13 doubles, 12 home runs) against fastballs, 12th-best in the AL (minimum of 900 pitches).

2021: Was Twins Opening Day second baseman for first time in career and was in Opening Day lineup for fourth time...was number three hitter April 1 at Milwaukee and went 0-for-3 with a walk and run scored...played in 500th career game April 5 at Detroit...recorded ninth career game with four-plus hits April 21, going 4-for-6 with four singles and one RBI...recorded three separate multi-hit game streaks of four games: May 7-12 (2, 3, 2, 2), July 7-30 (2, 2, 3, 2) and August 16-19 (2, 2, 2, 3)... streaks are tied for third-longest run of career (career high is 6 games, August 28-September 2, 2019)...had five walk-off plate appearances on season: first walk-off singled in Andrelton Simmons with two outs in bottom of ninth May 18 vs. Chicago-AL in a Twins 5-4 victory...strid walk-off was a sacrifice fly that scored Max Kepler with no outs in bottom of ninth August 15 in a Twins 5-4 victory...

MLB BATTING LEADERS

| POLANCO'S RANKS AMONG Home Runs | 2B SINCE 2021 |
|---------------------------------|---------------|
| Home Runs | 3rd (49) |
| Slugging Percentage | 6th (.465) |
| 0PS+ | T-4th (122) |
| WAR | 4th (7.7) |
| xw0BA | 1st (.352) |
| Barrel % | 4th (10.1) |

fourth walk-off doubled in Kepler with two outs in bottom 10th August 16 vs. Cleveland in a Twins 5-4 victory...fifth walk-off singled in Ryan Jeffers with one out in bottom 11th August 18 vs. Cleveland in a Twins 8-7 victory...the back-to-back walk-off plate appearances August 15 and 16 marked the first time for a Twin since Jacque Jones had consecutive walk-off plate appearances July 19 and 20, 2005 vs. Baltimore...the five walk-off plate appearances on the season matched Kent Hrbek's five walk-offs in 1987 for the most in a single season in Twins history...his third, fourth and fifth walk-offs were all consecutive Twins victories, as he became the third player since the RBI became an official stat in 1920 with a walk-off in three-straight team wins in the regular season (Elias Sports Bureau)...became the first since Tony Peña did so for Pittsburgh in 1982 (June 2 vs. Los Angeles-NL, June 3 vs. Montreal and June 6 vs. San Diego); the other was George Scott who did so for Milwaukee in 1973 (August 11-12 vs. Minnesota and August 14 vs. Chicago-AL) (ESPN Stats & Info, Elias Sports Bureau)...recorded second career multi-homer game and first of season on June 9 vs. New York-AL...recorded two other multi-homer games on season: August 8 at Houston and September 11 vs. Kansas City....set single-game career-high with five RBI on July 11 vs. Detroit...posted season-long 13-game on-base streak from July 7-23; batted .396 (19-for-48) with two doubles, four homers, 15 RBI, eight runs scored, one hit-by-pitch, three walks, a .434 on-base percentage and 1.121 OPS in that span...recorded four extra-base hits September 6 at Cleveland, hitting a career-high three doubles with one home run...became fifth player in baseball with a game in which he had four-or-more extra-base hits and at least one homer this season, joining Colorado's Ryan McMahon (April 6), Milwaukee's Willy Adames (June 19), Los Angeles-NL's Mookie Betts (July 17) and Milwaukee's Luis Urías (August 12)...became sixth player in Twins history (since 1961) with a four-extra-base hit, one-homer game, joining Cesar Tovar (1967), Kirby Puckett (1987), Rich Becker (1996), Corey Koskie (2001) and Nelson Cruz (2020)...the four extra-base hits tied a Twins single-game record (since 1961); Polanco became the seventh player to achieve the feat (9th occurrence); the others were Tovar (1967), Puckett (1987 and 1989), Becker (1996), Koskie (2001), Michael Cuddyer (2005) and Cruz (2019 and 2020)...hit 30th home run of season September 13 at New York-AL and joined Brian Dozier as the only Twins middle infielders to reach the 30-homer mark...his 30th homer also broke a tie with Chili Davis (1991) to set a new Twins single-season record for most home runs by a switch hitter; Polanco finished the season with 33 homers...hit a three-run homer on October 3, ending the season with 98 RBI and breaking a tie with Roy Smalley (95 in 1979) for most single-season RBI by a switch hitter in Twins history...from August 1-end of season, recorded 32 extra-base hits (13 doubles, 1 triple, 18 homers), tied for second most in the American League in that span and tied for fifth most in MLB...overall hit .269 (158-for-588) with 35 doubles, two triples, 33 homers, 98 RBI, 45 walks, 11 stolen bases, 97 runs scored, a .323 on-base percentage, a .503 slugging percentage and an .826 OPS in 152 games...set single-season career highs in homers, RBI and slugging percentage...batted .267 (104-for-390) with 20 doubles, one triple, 24 homers and 66 RBI as a left-handed batter; batted .273 (54-for-198) with 15 doubles, one triple, nine homers and 32 RBI as a right-handed batter...led the Twins in most major offensive categories, including games played, at-bats, runs scored, hits, doubles, home runs, RBI and stolen bases...appeared in 120 games (112 starts) at second base and 39 games (26 starts) at shortstop...posted .974 fielding percentage as second baseman and .948 fielding percentage as shortstop...was Twins winner of the MLBPAA Heart and Hustle Award...became the fifth Twins player with 30-plus homers, 30-plus doubles and 10-plus stolen bases in a season, joining Brian Dozier (2016 and '17), Gary Gaetti (1986 & '87), Kirby Puckett (1986) and Tony Oliva (1964)...his 33 homers ranked second among MLB switch hitters, behind Cleveland's José Ramírez (36), while his 98 RBI were third among MLB switch hitters, trailing only Atlanta's Ozzie Albies (106) and Ramírez (103)...ranked among qualified AL players in doubles (9th), extra-base hits (T-10th), runs scored (T-11th), home runs (T-14th), RBI (T-17th) and slugging percentage (17th)...was a finalist for the American League Silver Slugger Award at second base (Toronto's Marcus Semien was the winner)...was unanimous winner of the Most Valuable Twin Award, as well as the winner of the Charles O. Johnson Award for Most Improved Twin, both awards given by the Twin Cities Chapter of the BBWAA.

2020: Was Twins Opening Day shortstop for third time in career (2017 & 2019), batting third July 24 at Chicago-AL and going 2-for-5 with two RBI and two runs scored...had walk-off plate appearance August 18 vs. Milwaukee, hitting a slow rolling grounder to first base that was ruled a fielder's choice and scored Byron Buxton from third base to give the Twins 4-3, 12-inning victory...hit first career leadoff home run September 1 vs. Detroit (Game 1) off Matthew Boyd; was his fourth homer of the season and first as a right-handed batter...recorded season-high four hits September 4 vs. Detroit; eighth time in career with four-plus hits...hit .289 (43-for-149) with a .327 on-base percentage in first 39 games through September 4, but hit .183 (11-for-60) in final 16 games from September 5-27...committed just two errors on the season, which tied for the third fewest in the league among shortstops with 400.0 innings in the field... .988 fielding percentage as shortstop was third in AL and fourth in MLB... hit safely in 34 of 55 games played...never went more than three games without at least one hit, and only had one three-game gap from September 15-18...had two games with at least three hits: 3-for-5 with a run scored on August 6 at Pittsburgh; 4-for-4 with a run and RBI on September 4 vs. Detroit...led the club with four stolen bases, ranked second with 55 games played and tied for second with 54 hits (also Eddie Rosario)...had 17 multi-hit games, which tied for 12th most in the American League and tied for sixth in baseball among shortstops...from July 24-August 20, had 11 multi-hit efforts in 26 total games played...hit .227 (35-for-154) against right-handed pitchers with five doubles, three home runs, 12 RBI and 12 walks...batted .345 (19-for-55) against lefties with three doubles, one homer and seven RBI...previously, his best single-season batting average against left-handed pitchers was .309 (21-for-68) in 2016...among MLB hitters with at least 50 plate appearances against lefties, his .345 batting average ranked third in the AL and fifth in the majors...among major league players with at least 200 at-bats, Polanco's swing-and-miss percentage (17%) ranked ninth best in baseball...started at shortstop for both games of the AL Wild Card Series vs. Houston, going 1-for-7 with a walk.

2019: Was Twins Opening Day shortstop for second time in career, first since 2017...hit for cycle April 5 at Philadelphia, becoming 11th Twin to do so, first since 2009 (Michael Cuddyer)...went 5-for-5 in game, becoming first player in Twins/Senators franchise history with a cycle and five hits...tied career-high with four RBI April 22 at Houston...recorded five hits again May 8 at Toronto (triple short of cycle)...one of five players in club history with five hits twice in a season (Joe Mauer - 2010, Denard Span - 2009, Kirby Puckett - 1990, and Tony Oliva - 1965)...one of five shortstops in baseball since 1998 with two five-hit games in a season: Derek Jeter ('11, NYY), Jhonny Peralta ('08, CLE), Nomar Garciaparra ('03, BOS), Gary DiSarcina ('98, LAA)...reached safely in 37-straight games May 13-June 25, fifth-longest streak in club history...set career-high with 14-game hitting streak May 27-June 13, hitting. 349 (22-for-63) during the streak...was hitting. 341 (85-for-249) on June 11 through 62 games; at the time was leading the AL in hitting...hit. 326 (29-for-89) in 23 April games and 355 (39-for-110) in 27 May games...was named to AL All-Star team as starting shortstop, the first of career...became the first Twins starter since Joe Mauer was the AL's catcher in 2013; was first Twins shortstop selected to an All-Star Game since Cristian Guzmán in 2001 and the first to start since Roy Smalley in 1979...at the break, ranked third

in the AL in WAR (4.0), fourth in hits (111), fifth in batting average (.316), tied for seventh in doubles (23) and 11th in OPS (.894)...went 1-for-2 in the game with an infield single, an RBI and a strikeout...recorded multiple hits in a career-high six-straight games August 28-September 2... in the game with an infield single, an RBI and a strikeout...recorded multiple hits in a career-high six-straight games August 28-September 2... and an .879 OPS in 27 August games...recorded 100th career double September 14 at Cleveland (Game 2)...hit 40th double September 22 vs. Kansas City, to become the 18th player and 20th instance in Twins history for a player to reach 40 doubles in a season, first since Trevor Plouffe in 2014...led the team with 54 multi-hit games, becoming the first Twin with 50-plus such games since Joe Mauer (55) and Denard Span (54) in 2009...set career highs with 186 hits, 107 runs, 40 doubles, seven triples, 22 home runs, 79 RBI, 60 walks, .295 batting average, .356 on-base percentage, .485 slugging percentage and an .841 OPS...finished sixth in the AL in hits (186); tied for fifth in doubles (40), triples (7) and multi-hit games (54); ninth in WAR (5.4); 10th in runs scored (107); 13th in total bases (306) and 15th in batting average (.295)...played in all three games of ALDS vs. New York-AL, going 3-for-11 with one home run, two RBI, one hit-by-pitch, a stolen base and two walks...hit first homer of series in first inning of Game 1 October 4 at Yankee Stadium, a solo shot to leftfield off James Paxton...finished 13th in AL MVP voting, accumulating 20 voting points, earning two sixth-place votes, one seventh-place vote, two ninth-place votes and two 10th-place votes.

2018: Served 80-game suspension to start the season after violating Major League Baseball's Joint Drug Prevention and Treatment Program...reinstated from Restricted List on July 2 and played in first game that night at Milwaukee, going 0-for-4...hit safely in 15 consecutive starts July 10-30, hitting .305 (18-for-59) during that span...tied career-high with four hits September 16 at Kansas City...hit .310 (35-for-113) with six doubles, three home runs, 14 RBI, eight walks and a .361 on-base percentage in 27 September games...hit .317 (63-for-199) as a left-handed batter and .233 (24-for-103) as a right-handed batter... played 76 of the final 82 Twins games at shortstop...hit .310 (52-for-168) in Twins wins and .261 (35-for-134) in losses...Twins went 38-35 with Polanco in the lineup and 37-49 without...signed five-year contract extension February 14 (along with Max Keoler) with a two-year club option.

| TWINS ALL-TIME LEAD | ERS |
|--|------|
| HITS AMONG SWITCH HITTER | S |
| 1. Roy Smalley (1976-87) | 1046 |
| 2. Cristian Guzman (1999-04) | 871 |
| 3. Jorge Polanco (2014-) | 772 |
| 3. Jorge Polanco (2014-) 4. Butch Wynegar (1876-82) | 697 |
| 5. Gene Larkin (1987-93) | 618 |

2017: Made Twins Opening Day roster for first time in career as shortstop, batting seventh April 3 vs. Kansas City...set single-game career-high with four hits May 22 at Baltimore...tied it with four hits again August 7 vs. Milwaukee...placed on bereavement list June 7-12 to attend funeral of his grandfather... hit safely in season-high 10-straight games August 2-12, hitting .459 (17-0-37) with four doubles, one triple, five RBI and a .487 on-base percentage in that span...homered from both sides of the plate August 29 vs. Chicago-AL, becoming the fifth player in club history to do so, joining Kennys Vargas (2016), Roy Smalley (1986), Chili Davis (1992) and Ryan Doumit (2012)...hit .373 (38-for-102) with 10 doubles, two triples, six home runs, 23 RBI, a .413 on-base percentage and a 1.099 OPS in 27 August games; ranked fifth in baseball in average and tied for eighth in hits for the month...hit .316 (65-for-206) with 42 RBI in 55 games from August 2 through the end of the season, eighth-best batting average in the AL in that span and tied for fifth-most RBI... batted out of the third spot for a majority of final two months; hit .259 (30-for-116) with eight home runs and 22 RBI while batting third in lineup...hit seven of his 13 homer runs against Chicago-AL...hit .260 (84-for-323) with nine home runs as left-handed hitter and .248 (41-for-165) with four homers as right-handed hitter...played 130 games (127 starts) at shortstop, the ninth-most in the AL; most games at position by a Twin since Pedro Florimón played 133 in 2013...set single-season career-highs in games (133), runs (60), hits (125), home runs (13), RBI (74), walks (41) and stolen bases (13)...finished with 74 RBI, fifth-most in club history for a shortstop, while 30 doubles ranked 10th...74 RBI ranked fifth in the AL among shortstops...joined Cleveland's Francisco Lindor and Texas' Elvis Andrus as one of three shortstops in baseball with 30-plus doubles, nor triple with four homers, 70-plus RBI and 10-plus stolen bases.

2016: Began season with Triple-A Rochester but had four different stints with the Twins during season...hit first major league home run May 15 at Cleveland, a solo shot off Trevor Bauer...hit safely in season-high 13 straight games May 20-August 11 (time with Triple-A Rochester in between), hitting .377 (20-for-53) with four doubles, two triples and six RBI in that span...recorded first career three-hit game August 17 at Atlanta; recorded three hits again August 31 at Cleveland and September 13 at Detroit...hit .321 (34-for-106) with five doubles, four triples, eight RBI and 11 runs scored in 26 August games...among AL rookies, he ranked first in triples (4), second in hits (69) and third in batting average (.282)...recorded career-high four RBI, going 3-for-4 with a home run and a double September 13 at Detroit...from time of final recall (July 30) through end of season, ranked third among AL rookies in hits (63), fourth in games (56) and batting average (.288), and tied for fifth in doubles (12) and RBI (23)...combined to hit .279 (150-for-538) with 29 doubles, 10 triples, 13 home runs, 56 runs scored and nine stolen bases in 144 games between Rochester and Minnesota...hit .309 (21-for-68) as right-handed batter and .271 (48-for-177) as left-handed batter for Twins...played 47 games (45 starts) at shortstop, nine (all starts) at third base and five (all starts) at second base.

2015: Optioned from Twins spring training to Double-A Chattanooga March 15...hit second career grand slam in second game April 10 at Montgomery...hit safely in season-high nine-straight games May 22-June 2, hitting, 390 (16-for-41) in that span...hit. 364 (40-for-110) with four doubles, one triple, one home run, 15 RBI and 19 runs scored in 26 May games...recalled by Minnesota June 10 as Eddie Rosario was placed on Paternity List; optioned back after the game...named Southern League All-Star and went 2-for-2 with a run scored as a reserve for the North Division...promoted to Triple-A Rochester July 4...recorded four hits twice on season, once with Chattanooga May 10 vs. Jacksonville and once with Rochester July 12 at Syracuse...recalled by Minnesota again July 29 as Trevor Plouffe was placed on Paternity List; optioned to Chattanooga July 31...hit .323 (21-for-65) against left-handed pitching at Chattanooga and .283 (93-for-329) against right-handed pitching...played 102 minor league games at shortstop and eight games at second base...ranked sixth-best prospect in Twins system by Baseball America entering 2016... also ranked 14th-best prospect in Southern League by same publication.

| TWING AL | I TIME | LEADEDC |
|----------|--------|---------|
| TWINS AL | L-IIME | LEADERS |

| GAMES AMONG ACTIVES | |
|--|-----|
| 1. Max Kepler | 837 |
| 2. Jorge Polanco | 752 |
| GAMES AMONG ACTIVES 1. Max Kepler 2. Jorge Polanco | 585 |

2014: Optioned from Twins spring training to High-A Fort Myers March 9...hit .327 (32-for-98) with six doubles, two home runs, 15 RBI and 20 runs scored in 25 April games...hit safely in 16-straight games May 1-19...named Florida State League Player of the Week lune 16-22, hitting .444 (12-for-27) with one double, one triple, one home run, three RBI and four runs scored in seven games...recalled by Minnesota June 26 when the Twins placed Yohan Pino on the IL...made major league debut June 26 at Los Angeles-AL, entering game as pinch hitter and drawing a walk on four pitches, eventually coming around to score...at 20 years and 356 days old, he became the youngest Twin to debut since

Joe Mauer at 20 years, 352 days in 2004...recorded first major league hit and RBI June 27 at Texas, hitting a two-run triple off Joakim Soria... according to Stats LLC, he became the third player in Twins history to record a triple as first major league hit and the first since Jimmie Hall on April 16, 1963; the first was Bernie Allen on April 10, 1962 vs. the Kansas City AS...optioned to Fort Myers June 30 when the Twins activated Trevor Plouffe...recorded five-hit game for Miracle July 18 at Daytona...recalled again for a day July 24 when the Twins traded Kendrys Morales to Seattle; optioned to Double-A New Britain July 25...hit first Double-A home run August 27 at Binghamton..hit .347 (25-for-72) with three doubles, 13 RBI, 11 runs scored and a .413 on-base percentage in his final 19 games for Rock Cats...ranked eighth-best prospect and best strike-zone discipline in Twins system by Baseball America entering 2015...also rated best defensive shortstop in Florida State League by Baseball America.

2013: Played entire season with Low-A Cedar Rapids and hit two-run homer in first at-bat of the season April 4 vs. Beloit...hit .341 (30-for-88) in 22 April games, highest monthly average in 2013; hit safely in 17 of the 22 games with nine being multi-hit games...named Twins minor league Player of the Week May 3, batting .429 (12-for-28) with three doubles and 10 RBI in seven games...named Midwest League Midseason All-Star... named Twins minor league Player of the Week June 28, recording 11 RBI in five games June 22-27, hitting .500 (12-for-24) during that span... ended season with 12-game hitting streak August 6-September 2, hitting .327 (16-for-49) with six doubles in that span...finished the season sixth in the Midwest League in batting average (.308)...ranked 20th-best prospect in Midwest League...played for Leones del Escogido in the Dominican Winter League following the season...added to Twins 40-man roster November 20...named shortstop on Mil.B.com Twins organization All-Star team... named 10th-best prospect and best strike-zone discipline in the Twins system by Baseball America entering 2014.

2012: Spent entire season with Rookie-Elizabethton...named second baseman on Mil.B.com Twins organization All-Star team.

2011: Played entire season with GCL Twins...ranked 28th-best prospect in Twins organization by Baseball America entering 2012.

2010: Began season in the Dominican Summer League...transferred to GCL July 5...rated best defensive infielder in the Twins system by Baseball America for the second consecutive season...ranked 17th-best prospect in Twins organization by Baseball America entering 2011.

2009: Rated best defensive infielder in the Twins system by Baseball America entering 2010.

PROFESSIONAL: Signed by Twins as undrafted free agent July 6, 2009; signed by scout Fred Guerrero.

| | | | | P | OL/ | ANC | 0'S | PLA | YIN | IG R | ECO | RD | | | | | | | |
|----------|---------------|------|-----|------|-----|-----|-----|-----|-----|------|-----|----|-----|-----|-----|----|----|------|-------|
| YEAR | CLUB | AVG | G | AB | R | Н | 2B | 3B | HR | RBI | SH | SF | HBP | BB | SO | SB | CS | OBP | OPS |
| 2010 | DSL Twins | .250 | 18 | 60 | 5 | 15 | 2 | 0 | 0 | 7 | 0 | 2 | 0 | 6 | 9 | 1 | 3 | .309 | .592 |
| | GCL Twins | .223 | 34 | 103 | 12 | 23 | 5 | 0 | 1 | 12 | 2 | 2 | 0 | 12 | 9 | 2 | 4 | .299 | .600 |
| 2011 | GCL Twins | .250 | 51 | 172 | 21 | 43 | 8 | 3 | 1 | 16 | 2 | 1 | 3 | 15 | 24 | 6 | 4 | .319 | .668 |
| 2012 | Elizabethton | .318 | 51 | 173 | 35 | 55 | 15 | 2 | 5 | 27 | 3 | 5 | 3 | 20 | 26 | 6 | 3 | .388 | .902 |
| 2013 | Cedar Rapids | .308 | 115 | 465 | 76 | 143 | 32 | 10 | 5 | 78 | 3 | 10 | 3 | 42 | 59 | 4 | 4 | .362 | .814 |
| 2014 | Fort Myers | .291 | 94 | 378 | 61 | 110 | 17 | 6 | 6 | 45 | 1 | 6 | 1 | 46 | 60 | 10 | 8 | .364 | .779 |
| | New Britain | .281 | 37 | 146 | 13 | 41 | 6 | 0 | 1 | 16 | 2 | 0 | 0 | 9 | 28 | 7 | 3 | .323 | .665 |
| | MINNESOTA | .333 | 5 | 6 | 2 | 2 | 1 | 1 | 0 | 3 | 0 | 0 | 0 | 2 | 2 | 0 | 0 | .500 | 1.333 |
| 2015 | Chattanooga | .289 | 95 | 394 | 55 | 114 | 17 | 3 | 6 | 47 | 0 | 2 | 0 | 35 | 63 | 18 | 10 | .346 | .739 |
| | Rochester | .284 | 22 | 88 | 7 | 25 | 6 | 0 | 0 | 6 | 0 | 2 | 0 | 4 | 10 | 1 | 0 | .309 | .661 |
| | MINNESOTA | .300 | 4 | 10 | 1 | 3 | 0 | 0 | 0 | 1 | 0 | 0 | 0 | 2 | 1 | 1 | 0 | .417 | .717 |
| 2016 | Rochester | .276 | 75 | 293 | 32 | 81 | 14 | 6 | 9 | 39 | 0 | 4 | 1 | 27 | 51 | 5 | 4 | .335 | .792 |
| | MINNESOTA | .282 | 69 | 245 | 24 | 69 | 15 | 4 | 4 | 27 | 2 | 3 | 3 | 17 | 46 | 4 | 3 | .332 | .757 |
| 2017 | MINNESOTA | .256 | 133 | 488 | 60 | 125 | 30 | 3 | 13 | 74 | 7 | 6 | 2 | 41 | 78 | 13 | 5 | .313 | .723 |
| 2018 | Fort Myers | .333 | 2 | 6 | 1 | 2 | 0 | 0 | 1 | 1 | 0 | 0 | 0 | 2 | 2 | 0 | 0 | .500 | 1.333 |
| | Rochester | .462 | 4 | 13 | 0 | 6 | 0 | 1 | 0 | 0 | 0 | 0 | 0 | 2 | 2 | 0 | 0 | .533 | 1.149 |
| ******** | MINNESOTA | .288 | 77 | 302 | 38 | 87 | 18 | 3 | 6 | 42 | 3 | 1 | 2 | 25 | 62 | 7 | 7 | .345 | .773 |
| 2019 | MINNESOTA | .295 | 153 | 631 | 107 | 186 | 40 | 7 | 22 | 79 | 2 | 7 | 4 | 60 | 116 | 4 | 3 | .356 | .841 |
| 2020 | MINNESOTA | .258 | 55 | 209 | 22 | 54 | 8 | 0 | 4 | 19 | 2 | 1 | . 1 | 13 | 35 | 4 | 2 | .304 | .658 |
| 2021 | MINNESOTA | .269 | 152 | 588 | 97 | 158 | 35 | 2 | 33 | 98 | 0 | 6 | 5 | 45 | 118 | 11 | 6 | .323 | .826 |
| 2022 | St. Paul | .500 | 1 | 2 | 0 | 1 | 0 | 0 | 0 | 1 | 0 | 0 | 0 | 1 | 0 | 0 | 0 | .667 | 1.167 |
| | MINNESOTA | .235 | 104 | 375 | 54 | 88 | 16 | 0 | 16 | 56 | 0 | 4 | 2 | 64 | 95 | 3 | 3 | .346 | .751 |
| Minor | League Totals | .287 | 599 | 2293 | 318 | 659 | 122 | 31 | 35 | 295 | 13 | 34 | 11 | 221 | 343 | 60 | 43 | .348 | .761 |
| Major | League Totals | .270 | 752 | 2854 | 405 | 772 | 163 | 20 | 98 | 399 | 16 | 28 | 19 | 269 | 553 | 47 | 29 | .334 | .779 |

| | | | | PO | LAN | CO | 'S W | ILD | CA | RD | REC | ORI | D | | | | | | |
|--------|-------------|------|---|----|-----|----|------|-----|----|-----|-----|-----|-----|----|----|----|----|------|------|
| YEAR | OPPONENT | AVG | G | AB | R | Н | 2B | 3B | HR | RBI | SH | SF | HBP | BB | SO | SB | CS | OBP | OPS |
| 2017 | New York-AL | .250 | 1 | 4 | 2 | 1 | 0 | 0 | 0 | 0 | 0 | 0 | 0 | 1 | 2 | 0 | 0 | .400 | .650 |
| 2020 | Houston | .143 | 1 | 7 | 0 | 1 | 0 | 0 | 0 | 0 | 0 | 0 | 0 | 1 | 2 | 0 | 0 | .250 | .393 |
| Wild C | ard Totals | .222 | 2 | 11 | 2 | 1 | 0 | 0 | 0 | 0 | 0 | 0 | 0 | 2 | 4 | 0 | 0 | .364 | .753 |

| | | | PC | LAI | NCO | 'S I | IVIC | SIO | N S | ERIE | ES R | REC | ORD | | | | | | |
|------|-------------|------|----|-----|-----|------|------|-----|-----|------|------|-----|-----|----|----|----|----|------|------|
| YEAR | OPPONENT | AVG | G | AB | R | Н | 2B | 3B | HR | RBI | SH | SF | HBP | BB | SO | SB | CS | OBP | OPS |
| 2019 | New York-AL | .273 | 3 | 11 | 1 | 3 | 0 | 0 | 1 | 2 | 0 | 0 | 1 | 2 | 1 | 1 | 0 | .429 | .974 |

| | F | POLANCO | 'S CARE | ER FIELD | ING REC | ORD | | |
|-------------|------|---------|---------|----------|---------|------|-----|----|
| POSITION | PCT | G | P0 | Α | E | TC | DP | PB |
| Shortstop | .959 | 501 | 515 | 1188 | 73 | 1776 | 228 | |
| Second Base | .976 | 222 | 340 | 523 | 21 | 884 | 128 | |
| Third Base | .864 | 9 | 2 | 17 | 3 | 22 | 2 | _ |
| Totals | .964 | 732 | 857 | 1728 | 97 | 2682 | 358 | _ |

| POLANCO'S PROFESSIONAL INJURED LIST HISTORY | | | | | | | | | | | | |
|---|------------------------|--------------------|--|--|--|--|--|--|--|--|--|--|
| DATES | INJURY | LEVEL | | | | | | | | | | |
| September 3-end of 2022 season | Left Knee Inflammation | Minnesota | | | | | | | | | | |
| June 17-28, 2022 | Low Back Tightness | Minnesota | | | | | | | | | | |
| August 16-28, 2013 | Right Groin Strain | Low-A Cedar Rapids | | | | | | | | | | |



OPENING DAY AGE: 26 BORN: 6/5/1996 in San Francisco, CA RESIDES: San Anselmo, CA

M.L. SERVICE: 1 year, 33 days OPTIONS USED: 0 of 3 CONTRACT STATUS: Signed thru 2023

PERSONAL: Joseph Philip Ryan...Instagram: @thejoeryanexperience...born and raised in Marin County, CA - family has lived there for five generations...father, Kurtis, is an extreme athlete and used to take him on week-long camping trips and hiking after school...growing up, his primary sport was water polo, which he played year-round, even during baseball season...used the pandemic pause in 2020 to take Muay Thai training lessons via Zoom...selected by Tampa Bay in seventh round of 2018 First-Year Player Draft out of California State University Stanislaus...went 8-1 with a 1.65 ERA (98.1 IP, 18 ER) in 14 starts as a senior and led all divisions of collegiate baseball with 127 strikeouts...earned three selections to All-American teams, including First Team All-America honors by the Division II Conference Commissioners Association... pitched three seasons at California State University Northridge before transferring to Stanislaus...earned a silver medal with Team USA at the 2020 Tokyo Olympics, going 1-0 with a 1.74 ERA (10.1 IP, 2 ER), one walk and eight strikeouts in two starts; became the first Twins farmhand to record an Olympic victory since Brian Duensing earned the win for Team USA over Team Canada August 16, 2008 at the Beijing Olympics...also pitched for Team USA in the World Baseball Softball Confederation (WBSC) Baseball Americas Qualifier in early June 2021; started once for Team USA against the Dominican Republic June 1, taking a no-decision after allowing three runs on four hits, with one walk and 10 strikeouts...two of those 10 K's were against

CAREER HIGHS IP: 7.2. 9/18/22 at CLE Walks: 5, 5/10/22 vs. HOU SO: 11. 9/22/21 at CHC CG: - -Low-Hit CG: - -Win-Streak: 3, 2x, last 9/13-pres-

former Toronto Blue Jays slugger José Bautista, who was punched out twice by Ryan; Team USA won that game, 8-6, and went on to win the qualifier and clinch an Olympic berth...was roommate with Twins pitcher and fellow 2021 trade acquisition Simeon Woods Richardson during the tournament...spent first major league season wearing uniform number 74, changing to 41 prior to 2022 season...has a passion for martial arts and boxing, mostly for the mental side...worked with Jason Park, a Muay Thai Coach and a UFC coach...enjoys the workout and says it's similar to pitching...participated in 2023 TwinsFest at Target Field in January...his mound warm-up song is "Fire on the Mountain" by the Grateful Dead.

CAREER HIGHLIGHTS: Twins are his second organization, after being selected by Tampa Bay in the seventh round of the 2018 draft...was main piece in Nelson Cruz trade in 2021 that sent Cruz to the Rays...his 181 career strikeouts are the most in Twins/Senators history through a pitcher's first 32 games...posted a 0.74 WHIP in his first nine big league starts, the lowest WHIP by any pitcher in first nine career starts since Christy Mathewson (0.70) from 1900-01...set Twins rookie record for strikeouts with 151 in 2022...in 2022, he led all rookies in baseball in wins (13), innings pitched (147.0), tied for first in starts (27), second in opponent batting average (.211 - min. 125.0 IP), and third in ERA (3.55 - min. 125.0 IP) and strikeouts (151)...entered the 2022 season as the 86th-best prospect in baseball, per Baseball America and 97th by MLB.com (No. 4 in Twins system)...made his major league debut September 1, 2021 vs. Chicago-NL at Target Field (L, 5.0 IP, 3 H, 3 R/ER, 1 BB, 5 K)...earned first career win September 8, 2021 at Cleveland, tossing 7.0 shutout innings (1 H, 4 K); became the first pitcher in American League history to toss seven-or-more shutout innings and allow one-or-fewer base runners in his first two career starts (Stats Perform)...allowed just four baserunners in his third career start in Game 1 September 14, 2021 vs. Cleveland, becoming the first pitcher in American League/National League history to work at least 5.0 innings and allow four-or-fewer base runners in each of his first three career games...fanned career-high 11 batters September 22, 2021 at Chicago-NL; also struck out seven-consecutive batters, a Twins rookie record and one shy of the club record...worked at least 5.0 innings and allowed four-or-fewer base runners through his first four career starts, the only pitcher in AL/NL history (1901-present) to do so...also marked one of two pitchers in AL/NL history to toss at least 5.0 innings and allow three-or-fewer hits in each of his first four career games, alongside San Francisco's Matt Cain in 2005...ended 2021 season as the sixth-best prospect in the Twins organization, per MLB.com.

POSTSEASON CAREER: Has not appeared at the major league level.

in 1996 (age 23.157) and Scott Erickson in 1992 (age 24.064).

- * Made Twins Opening Day roster, the first of career...spent nearly all season with Minnesota.
- * Was club's Opening Day starter April 8 vs. Seattle, allowing two runs on two hits in 4.0 innings pitched with four walks and four strikeouts and was dealt the loss in a Twins 2-1 defeat...became second rookie in franchise history (since 1901) to start on Opening Day, joining Tom Hall on April 8, 1969...became third player in MLB's Expansion Era (since 1961 – the Twins' first season in Minnesota) to make an Opening Day start within the first six games of his career, joining Steve Busby for the Kansas City Royals in 1973 and José Guzman for the Texas Rangers in 1986...at age 25 years, 307 days old, Ryan was the eighth Twins Opening Day starting pitcher under age 26 in the last 30 years, joining: José Berríos

4. 4 tied..... in 2019 (age 24.305), Vance Worley in 2013 (age 25.188), Francisco Liriano in 2009 (age 25.162), Brad Radke in 1997 (age 24.156), Radke

1. Joe Ryan, MIN

MLB ROOKIE PITCHING LEADERS

WINS IN 2022

2. Spencer Strider, ATL......11

3. George Kirby, SEA...... 8

- Posted 20.0-scoreless inning streak from April 15-May 3, longest for a Twins pitcher on season.
- Struck out nine batters in fourth start April 27 vs. Detroit, allowing one run in 7.0 innings pitched...matched season-high with nine two more times during season: August 3 vs. Detroit (5.0 IP) and September 13 vs. Kansas City (7.0 IP).
- Went 3-1, 1.17 ERA (23.0 IP, 3 ER) with six walks and 25 strikeouts in four April starts...his ERA ranked second in the AL and tied for fourth in baseball for the month (minimum 20.0 innings pitched), the lowest ERA for a rookie in March/April (min. 20 IP) in Twins/Senators history (since 1901) and fifth-lowest in any single month, trailing Jim Hughes (0.87 in May 1975), Milo Candini (0.88 in June 1943), Jim Shaw (0.91 in September 1914) and Francisco Liriano (1.13 in May 2006).

- Placed on COVID Injured List May 25...made one rehab start with Triple-A St. Paul June 9 and reinstated June 14.
- Allowed five home runs July 29 at San Diego (also career-high 10 runs), matching a Twins/ Senators franchise record, done three times previously (first since Carlos Silva in 2006)...first pitcher with 10-plus runs allowed since Rick Reed in 2003...prior to that start, had gone 7-3, 2.89 ERA (81.0 IP, 26 ER) in 15 starts.
- Threw 100-plus pitches in seven of 27 starts, including a season-high of 110 August 9 at Los Angeles-AL...also most for Twins starter in 2022.
- * Struck out 41 batters in 32.2 innings pitched (6 starts) in August...tied for fifth-most strikeouts in the AL and tied for ninth in baseball for that month...41 strikeouts were most by Twins rookie in one month since Francisco Liriano struck out 55 in July 2006 (41.2 IP).
- Pitched 7.0 no-hit innings September 13 vs. Kansas City, with two walks and nine strikeouts in a Twins 6-3 victory, throwing 106 pitches... relieved by Jovani Moran, who carried a no-hitter into the ninth inning, only to be broken-up by a Bobby Witt Jr. double...became first rookie in Twins/Senators history (1901-present) with an outing of at least 7.0 no-hit innings...the win over the Royals made him 4-0 against them on the season, becoming the first Twins rookie to earn four-plus wins against one team in a season (Elias).
- Struck out his 145th batter of season September 30 at Detroit (Spencer Torkelson in the second inning), passing Francisco Liriano (144 -2006) and setting a Twins rookie record for strikeouts.
- * Went 3-0, 1.09 ERA (24.2 IP, 3 ER) with eight walks and 27 strikeouts in final four starts from September 13-20.
- Struck out at least five batters in 18 of 27 starts, six-plus in 14 starts, seven-plus in 11 starts and eight-plus in six starts...finished with a 9.2 strikeouts-per-9.0 innings pitched ratio.
- Went 7-4, 3.04 ERA (83.0 IP, 28 ER) in 15 home starts, compared to 6-4, 4.22 ERA (64.0 IP, 30 ER) in 12 road starts.
- Went 6-3, 2.58 ERA (59.1 IP, 17 ER) in 11 day starts, compared to 7-5, 4.21 ERA (87.2 IP, 41 ER) in 16 night starts.
- # Held left-handed hitters to a .202 batting average, compared to .219 vs. right-handers.
- * Led Twins staff in wins (13), innings pitched (147.0) and strikeouts (151), and ranked second in starts (27).
- Finished first in club history in single-season rookie strikeouts (151), third in wins (13) and 17th in innings pitched (147.0).
- * Held opponents to a .174 (54-for-310) batting average with 96 strikeouts vs. his four-seam fastball...threw his fastball 1,436 times, which equaled 60.1% of his pitches...ranked eighth in baseball in amount of four-seam fastballs thrown...also, 60.1% was the third-highest percentage in baseball (minimum 1,000 pitches thrown), trailing only Michael Kopech (61.8%) and Carlos Rodón (61.2%).
- Finished with a .211 opponent batting average, the best in club history among rookies with a minimum of 125.0 innings pitched...his 3.55 ERA was seventh-best under same criteria.
- Led all rookies in baseball in wins (13) and innings pitched (147.0), and was tied for first in starts (27); also ranked second in opponent batting average (.211 - min. 125.0 IP), and third in ERA (3.55 - min. 125.0 IP) and strikeouts (151).
- * Named to MLB.com/MLB Pipeline's 2022 All-Rookie First Team.

2021: Was a non-roster invitee to Tampa Bay Rays spring training and made three appearances (1 start)...worked 3.0 scoreless sinnings (0 H, 0 BB, 4 K)...faced the Twins once, tossing a scoreless fourth inning March 10 at Charlotte Sports Park...optioned from major league camp March 16 and began the season at the Rays alternate training site, before being assigned to Triple-A Durham... made his season and Triple-A debut May 5 at Memphis, earning the win after striking out nine batters and walking none over 5.0 shutout innings (2 hits)...named the Triple-A East Pitcher of the Week for July 5-11; allowed one hit and one walk, with a season-high-tying nine strikeuts, over a career-high-tying 7.0 shutout innings July 11 at Norfolk...acquired by the Twins July 22, alongside minor league right-handed pitcher Drew Strotman, in exchange for designated hitter Nelson Cruz and minor league right-handed pitcher Calvin Faucher...traded while with Team USA in Tokyo, Japan, participating in the Olympics...pitched for Team USA at the 2020 Tokyo Olympics, going 1-0, 1.74 ERA (10.1 IP, 2 ER), one walk and eight strikeouts in two starts...became the first Twins farmhand to record an Olympic victory since Brian Duensing earned the win for Team USA over Team Canada August 16, 2008 at the Beijing Olympics...made his Twins organization debut for Triple-A St. Paul August 20 vs. lowa, upon his return to the U.S....allowed just one hit — a

TAKING MY TIME ON MY RIDE

MLB ROOKIE PITCHING LEADERS

INNINGS PITCHED IN 2022

1. Joe Ryan, MIN147.0

5. Reid Detmers. LAA......129.0

Joe was born in Marin County, California, also the birthplace of mountain biking. Joe's father, Kurt, who enjoys bike racing, was an influence on Joe's passion for the sport. In fact, Joe's love of bikes goes beyond mountain bikes as he rides an old used 1946 Schwinn to the ballpark. He says it's a good warmup for his day and he lives close enough where he can usually get one song in before his arrival.

fourth-inning solo homer – and walked one batter while striking out nine (including the first six batters he faced) in a 4.0-inning no-decision... his performance earned him the Twins minor league Pitcher of the Week award for that time frame...made two starts for the Saints, posting a 2.00 ERA (9.0 IP, 2 ER), two walks and 17 strikeouts in those outings...had his contract selected by the Twins on September 1 and made his major league debut that night vs. Chicago-NL...took the loss after allowing three runs on three hits, with one walk and five strikeouts in 5.0 innings...all four base runners occurred in the third inning, and all three runs allowed came on a Frank Schwindel two-out, three-run homer...earned his first career win on September 8 at Cleveland (7.0 IP, 1 H, 0 R, 0 BB, 4 K)...retired the first 19 batters he faced in the start, becoming the first Twins pitcher to do so since Francisco Liriano retired the first 19 Rangers on June 12, 2011 vs. Texas (Elias Sports Bureau)...also became the first pitcher in American League history to toss seven-or-more shutout innings and allow one-or-fewer base runners within his first two career starts (Stats Perform)...yielded just five total base runners combined in his first two career starts...took a no-decision in his third career start in the first game of a doubleheader September 14 vs. Cleveland (5.0 IP, 3 H, 1 R/ER, 1 HR, 1 BB, 5 K); the Twins lost, 3-1...allowed just four base runners (3 H, 1 BB) in the start, becoming the first pitcher in AL/NL history to work at least 5.0 innings and allow four-or-fewer base runners in each of his first three career games...made his fourth career start September 22 at Chicago-NL (W, 5.0 IP, 3 H, 2 R/ER, 1 BB, 11 K)...earned his second career win and fanned a career-high 11 batters, including the final seven batters he faced and six looking strikeouts...his seven-consecutive strikeouts set a Twins rookie record...also became the first pitcher in Twins history (1961-present) with 11 strikeouts in a complete outing of 5.0 innings-or-less... per ESPN Stats & Info, Ryan became the fourth starter in the Expansion Era (1961-present) to strike out the final seven batters he faced in an outing, joining New York-NL's Tom Seaver (1970), Washington's Stephen Strasburg (2010) and New York-NL's Jacob deGrom (2021)...worked at least 5.0 innings and allowed four-or-fewer base runners through his first four career starts, the only pitcher in AL/NL history (1901-present) to do so...became one of two pitchers in AL/NL history to toss at least 5.0 innings and allow three-or-fewer hits in each of his first four career games, alongside San Francisco's Matt Cain in 2005...made his final start of the season on September 30 vs. Detroit...took a no-decision after allowing a career-high six runs on six hits (2 HR), with two walks and five strikeouts in 4.2 innings...held opposing hitters to a .168 (16-for-95) batting average (LHB - .149, RHB - .188), fourth among major league rookies (min. 90 opp. AB) and the second-lowest single-season mark by a Twins

THE MORE YOU JOE

Most influential people in life: Parents Non-baseball sport to play: Soccer/surfing Favorite food to make: Lamb skewers, garlic sauce, rice, brussel sprouts Favorite opposing ballpark: Oracle Park Favorite baseball memory: Playing Little League through high school with friends.

Go-to pregame meal: Steak & eggs w/potatoes

rookie pitcher (same parameters, 1961-present), behind only Caleb Thielbar in 2013 (.154)... his 30 career strikeouts marked the most in Twins/Senators history through a pitcher's first five games...his 6.00 strikeout-to-walk ratio (30 K, 5 BB) is second in Twins/Senators history (min. 20.0 IP) through a pitcher's first five career games, behind Connie Marrero (6.50 in 1950)...ended the season ranked as the sixth-best prospect in the Twins organization, per MLB.com...ranked 97th-best prospect in baseball by MLB.com, entering 2022.

2020: Was part of the Rays' 60-man player pool and spent the summer at the alternate training site in Port Charlotte, Florida...ranked by *Baseball America* as the No. 12 prospect in the Rays system following the season.

2019: Named Minor League Pitcher of the Year by the Rays Baseball Operations department after going 9-4 with a 1.96 ERA (123.2 IP, 27 ER), 27 walks and 183 strikeouts in 24 games (22 starts) between three levels of the system in his first full professional season...began the campaign with Single-A Bowling Green, promoted to Single-A Charlotte on May 13 and to Double-A Montgomery on August 12...his 183 strikeouts ranked second in the minors and ranked third all-time for a Rays minor leaguer behind Matt Moore in 2011 (210) and 2010 (208)...ranked fifth among Rays minor leaguers in ERA (min. 50.0 IP)...despite only 82.2 IP with the Stone Crabs, his 112 strikeouts tied for sixth in the Florida State League...named FSL Pitcher of the Week for June 17-23 and August 5-11...named the organization's Pitcher of the Month for both July and August, going 2-0 with a 1.49 ERA (48.1 IP, 8 ER) and 75 strikeouts in nine starts over that stretch...yielded three runs-or-fewer in all but one of his 24 appearances, wor runs-or-fewer 19 times and one run-or-fewer 14 times...named to the Rays organizational All-Star Team by MiLB.com...ranked by Baseball America as the No. 98 overall prospect in the minors following the season...was also the No. 10 prospect in the Rays system and No. 10 prospect in the FSL.

2018: Began his professional career with Short-A Hudson Valley...made his professional debut on June 22 vs. Vermont, earning the win after tossing 2.0 scoreless innings in relief (2 H, 3 K)...Twins retiring major league coach Bill Evers was his manager for that game, filling in...went 2-1 with a 3.72 ERA (36.1 IP, 15 ER), 14 walks and 51 strikeouts in 12 games (7 starts) that season...fanned 23 batters over his last three starts, from August 16-28.

PROFESSIONAL: Selected by Tampa Bay in the seventh round of the 2018 First-Year Player Draft out of California State University Stanislaus; signed by Rays scout Alan Hull...previously selected by San Francisco in the 39th round of the 2014 First-Year Player Draft out of Sir Francis Drake High School (CA) but did not sign.

| | RYAN'S PITCHING RECORD | | | | | | | | | | | | | | | | | | |
|-------|------------------------|------|------|----|----|----|----|----|-------|-----|----|----|----|----|----|-----|----|------|------|
| YEAR | CLUB | W-L | ERA | G | GS | CG | SH | SV | IP | Н | R | ER | HR | HB | BB | SO | WP | K/9 | BAA |
| 2018 | Hudson Valley | 2-1 | 3.72 | 12 | 7 | 0 | 0 | 0 | 36.1 | 26 | 15 | 15 | 3 | 3 | 14 | 51 | 2 | 12.6 | .202 |
| 2019 | Bowling Green | 2-2 | 2.93 | 6 | 6 | 0 | 0 | 0 | 27.2 | 19 | 13 | 9 | 2 | 1 | 11 | 47 | 1 | 15.3 | .184 |
| | Charlotte | 7-2 | 1.42 | 15 | 13 | 0 | 0 | 0 | 82.2 | 47 | 16 | 13 | 3 | 5 | 12 | 112 | 5 | 12.2 | .161 |
| | Montgomery | 0-0 | 3.38 | 3 | 3 | 0 | 0 | 0 | 13.1 | 11 | 5 | 5 | 2 | 0 | 4 | 24 | 0 | 16.2 | .220 |
| 2021 | Durham | 4-3 | 3.63 | 12 | 11 | 0 | 0 | 0 | 57.0 | 35 | 25 | 23 | 8 | 3 | 10 | 75 | 3 | 11.8 | .175 |
| | St. Paul | 0-0 | 2.00 | 2 | 2 | 0 | 0 | 0 | 9.0 | 5 | 2 | 2 | 1 | 0 | 2 | 17 | 0 | 17.0 | .161 |
| | MINNESOTA | 2-1 | 4.05 | 5 | 5 | 0 | 0 | 0 | 26.2 | 16 | 12 | 12 | 4 | 0 | 5 | 30 | 1 | 10.1 | .168 |
| 2022 | St. Paul | 0-0 | 0.00 | 1 | 1 | 0 | 0 | 0 | 3.0 | 1 | 0 | 0 | 0 | 0 | 0 | 4 | 0 | 12.0 | .091 |
| | MINNESOTA | 13-8 | 3.55 | 27 | 27 | 0 | 0 | 0 | 147.0 | 115 | 60 | 58 | 20 | 10 | 47 | 151 | 2 | 9.2 | .211 |
| Minor | League Totals | 15-8 | 2.63 | 51 | 43 | 0 | 0 | 0 | 229.0 | 144 | 76 | 67 | 19 | 12 | 53 | 330 | 11 | 13.0 | .176 |
| Major | League Totals | 15-9 | 3.63 | 32 | 32 | 0 | 0 | 0 | 173.2 | 131 | 72 | 70 | 24 | 10 | 52 | 181 | 3 | 9.4 | .204 |

| | RYAN'S CAREER FIELDING RECORD | | | | | | | | | | | | | | | | | |
|----------|-------------------------------|------|----|---|---|----|------|----|-----|----|----|-----|----|----|----|------|------|--|
| POSITION | PCT | G | | P | 0 | | Α | | E | | | TC | | DP | | - 1 | PB | |
| Pitcher | .882 | 32 | | | 3 | | 12 2 | | | | 17 | | | 0 | | _ | | |
| | RYAN'S BATTING RECORD | | | | | | | | | | | | | | | | | |
| BATTING | | AVG | AB | R | Н | 2B | 3B | HR | RBI | SH | SF | HBP | BB | SO | SB | OBP | OPS | |
| Career | | .000 | 2 | 0 | 0 | 0 | 0 | 0 | 0 | 0 | 0 | 0 | 0 | 2 | 0 | .000 | .000 | |

| RY | N'S PROFESSIONAL INJU | RED LIST HISTORY |
|----------------------|-----------------------|------------------|
| DATES | INJURY | LEVEL |
| May 25-June 14, 2022 | COVID IL | Minnesota |





OPTIONS USED: 0 of 3 CONTRACT STATUS: Signed thru 2023

PERSONAL: Aaron Chase Sabato (pronounced sah-BAH-toh)...Twitter: @SabatoAaron...Instagram: @aaron_sabato14...hit .292 (19-for-65) with six doubles, seven home runs, 18 RBI, 20 runs scored, 22 walks and a .478 on-base percentage in 19 games as a sophomore for the University of North Carolina at Chapel Hill before the 2020 season was shortened due to COVID-19...in 2019, set a UNC freshman record for home runs in a season with 18 (8th most in UNC history); also led the team in batting average (.343), hits (79), doubles (25), RBI (63) and slugging percentage (.696), while posting a 1.149 OPS...named 2019 Collegiate Baseball Newspaper Co-National Freshman of the Year, First Team All-American and Freshman All-American; Baseball America and D1Baseball First Team Freshman All-American and Third Team All-American; NCBWA National Freshman Hitter of the Year; ABCA/Rawlings First Team All-American; Perfect Game First Team Freshman All-American; ACC Freshman of the Year and First Team All-ACC...Sabato was ranked as the 41st-best prospect in the 2020 Draft by MLB.com and 35th by Baseball America...prior to UNC, attended the Brunswick School in Greenwich, CT; was ranked as the fourth-best player in the state and the 35th-best shortstop in the country by Perfect Game...older brother, Teddy, also played baseball at UNC, while his father, Ted, played baseball at Mercy College...favorite movie is The Dark Knight, favorite TV show is The Sopranos and his favorite professional sports team is the Dallas Cowboys.

CAREER HIGHLIGHTS: Enters 2023 as the 27th-best prospect in the Twins organization, per MLB.com...entered 2022 as the 16th-best prospect in the Twins organization, per MLB.com...named first baseman on Twins 2021 MiLB.com organizational All-Star team.

2022:

Was an invite to Twins spring training for the first time in career...reassigned to minor league camp March 26.

BORN: 6/4/1999 in Rve Brook, NY

RESIDES: Chapel Hill, NC

- Recorded season-high five RBI twice on season while playing for High-A Cedar Rapids: April 16 at Quad Cities and July 31 at Wisconsin.
- Reached safely in season-long 15-straight games for the Kernels, posting a .344 on-base percentage in that span (12 hits and 9 walks).
- Homered six times in an eight-game span from July 23-31, including three straight from July 23-26, while amassing 16 RBI.
- Recorded fifth career multi-homer game with Kernels on July 31 at Wisconsin.
- * Hit seven home runs with 18 RBI and a 1.084 OPS in 14 July games with Cedar Rapids.
- * Promoted to Double-A Wichita August 11.
- Played in 23 games for Wind Surge from August 11-end of season, recording 18 RBI.
- Combined to hit .215 (80-for-372) with 17 doubles, 22 home runs, 75 RBI and a .774 OPS in 103 games between Wichita and Cedar Rapids... hit .242 (24-for-99) vs. left-handed pitching, compared to .205 (56-for-273) vs. right-handed pitching,
- Combined to play 82 games (all starts) at first base and 21 games (all starts) at designated hitter...made just five errors on season (635 total chances).
- Ranked as 27th-best prospect in Twins system by MLB.com after season.

2021: Was a non-roster depth player at major league spring training...appeared in 22 Grapefruit League games, going 2-for-18 with one RBI, two walks and three runs scored...saw his first professional action with Low-A Fort Myers and High-A Cedar Rapids, hitting a combined .202 (73-for-361) with 18 doubles, 19 home runs, 57 RBI, 69 runs scored in 107 games...began the year with Low-A Fort Myers...recorded his first career hit, a single in the top of the ninth, in his second career game on May 5 at Bradenton...hit his first career home run May 14 vs. Clearwater...recorded his first career multi-homer game August 10 at Bradenton (2 HR)...matched the feat thrice more over the final month of the season with Cedar Rapids: August 29 at Beloit, September 10 at Wisconsin and September 17 at Peoria...set a single-game career high with four RBI June 10, in the Mighty Mussels' 19-3 win at Jupiter...also recorded a career-high three hits in that contest...hit safely in a career-best six-straight games from August 10-18, batting .280 (7-for-25) with two doubles, four home runs, nine RBI and an .840 slugging percentage in that span...promoted to High-A Cedar Rapids August 23 and spent the remainder of the season with the Kernels...batted .202 (73-for-361) with 18 doubles, 19 home runs, 57 RBI, 69 runs scored, 92 walks and a .783 OPS in 107 combined games between the two levels...his 92 walks were second in the Twins system, while his 19 homers tied for sixth most among Twins farmhands...named first baseman on Twins MiLB.com organizational All-Star team...after the conclusion of the season, participated in Instructional League in Fort Myers...ranked 16th-best prospect in Twins system by MLB.com, entering 2022.

2020: Selected by the Twins in the first round (27th overall) of the First-Year Player Draft out of the University of North Carolina...did not appear in a professional game as the minor league season was cancelled due to COVID-19...participated in Instructional League in Fort Myers, FL in October... ranked as the eighth-best prospect in the Twins organization per MLB.com, and seventh best per Baseball America.

PROFESSIONAL: Selected by the Twins in the first round (27th overall) of the 2020 First-Year Player Draft; signed by scout Ty Dawson.

| | SABATO'S PLAYING RECORD | | | | | | | | | | | | | | | | | | |
|-------|-------------------------|------|-----|-----|-----|-----|--------|--------|--------|------|----|----|-----|-----|-----|----|----|------|-------|
| YEAR | CLUB | AVG | G | AB | R | Н | 2B | 3B | HR | RBI | SH | SF | HBP | BB | SO | SB | CS | OBP | OPS |
| 2020 | | | | | | N | O SEAS | 0N - D | ID NOT | PLAY | | | | | | | | | |
| 2021 | Fort Myers | .189 | 85 | 286 | 48 | 54 | 15 | 0 | 11 | 42 | 0 | 1 | 7 | 73 | 117 | 1 | 0 | .365 | .722 |
| | Cedar Rapids | .253 | 22 | 75 | 21 | 19 | 3 | 0 | 8 | 15 | 0 | 2 | 1 | 19 | 32 | 0 | 0 | .402 | 1.015 |
| 2022 | Cedar Rapids | .226 | 80 | 288 | 50 | 65 | 13 | 0 | 17 | 57 | 0 | 3 | 8 | 49 | 111 | 2 | 1 | .351 | .799 |
| | Wichita | .179 | 23 | 84 | 13 | 15 | 4 | 0 | 5 | 18 | 0 | 2 | 3 | 10 | 31 | 2 | 0 | .283 | .688 |
| Minor | League Totals | .209 | 210 | 733 | 132 | 153 | 35 | 0 | 41 | 132 | 0 | 8 | 19 | 151 | 291 | 5 | 1 | .355 | .779 |

| SABATO | D'S PROFESSIONAL INJUREI | LIST HISTORY |
|---------------------------------|----------------------------|------------------|
| DATES | INJURY | LEVEL |
| September 10-end of 2022 season | Left Pinky Finger Fracture | Double-A Wichita |

| | TW | INS LONG | GEST GAM | ES BY INNI | NG | |
|---------|----------------|----------|----------|------------|-------------|------------|
| DATE | OPPONENT | INN | TIME | SCORE | WINNER | LOSER |
| 8-31-93 | Cleveland | 22 | 6:17 | 5-4 | Merriman | Grimsley |
| 5-12-72 | Milwaukee | 22 | 5:47 | 3-4 | Colborn | Blyleven |
| 8-9-67 | Washington | 20 | 5:40 | 7-9 | Baldwin | Roland |
| 8-25-76 | at New York-AL | 19 | 5:27 | 4-5 | Jackson | Burgmeier |
| 7-26-67 | at New York-AL | 18 | 4:35 | 3-2 | Worthington | Tillotson |
| 7-19-69 | at Seattle | 18 | 5:41 | 11-7 | Perry | Gelnar |
| 9-6-69 | at Oakland | 18 | 5:17 | 8-6 | Kaat | Lauzerique |
| 8-8-04 | Oakland Page 1 | 18 | 4:57 | 5-6 | Hammond | Mulholland |
| 6-27-19 | Tampa Bay | 18 | 5:42 | 2-5 | Yarbrough | Harper |
| 4-9-69 | at Kansas City | 17 | 4:32 | 3-4 | Burgmeier | Miller |
| 8-28-76 | at Cleveland | 17 | 4:55 | 3-4 | Buskey | Hughes |
| 9-17-77 | at Texas | 17 | 5:12 | 4-5 | Barker | Carrithers |
| 5-7-95 | at Cleveland | 17 | 6:36 | 9-10 | Poole | Guthrie |
| 6-18-19 | Boston | 17 | 5:45 | 4-3 | Littell | Johnson |
| 7-25-69 | at Cleveland | 16 | 4:26 | 4-2 | Perranoski | Paul |
| 7-12-75 | at New York-AL | 16 | 5:11 | 7-8 | Martinez | Burgmeier |
| 4-20-82 | at Oakland | 16 | 5:03 | 3-4 | Beard | Castillo |
| 6-11-86 | Texas | 16 | 4:32 | 2-6 | Williams | Jackson |
| 5-4-04 | at Seattle | 16 | 4:48 | 3-4 | Villone | Greisinger |
| 8-15-05 | at Chicago-AL | 16 | 5:09 | 9-4 | Romero | Adams |
| 7-3-09 | Detroit | 16 | 5:07 | 9-11 | Dolsi | Dickey |
| 4-24-16 | at Washington | 16 | 5:56 | 5-6 | Perez | Tonkin |
| 4-18-18 | Cleveland | 16 | 5:13 | 2-1 | Busenitz | Tomlin |

ROOKIE QUALIFICATIONS

A player shall be considered a rookie unless, during a previous season, he had (a) exceeded 130 at-bats or 50 innings pitched in the major leagues; or (b) accumulated more than 45 days on the active roster of a major league club, or clubs, during the period of 26-man limit (excluding time in military service and time on the Injured List).



RHP

H/W: 6-4/216 B/T: R/R
OPENING DAY AGE: 30
BORN: 7/1/1992 in Barstow, CA
RESIDES: Barstow, CA

ACQUIRED: Re-signed to minor league contract, 1/23/23
M.L. SERVICE: 6 years, 113 days
OPTIONS USED: 0 of 3
CONTRACT STATUS: Signed thru 2023

PERSONAL: Aaron Jacob Sanchez...Twitter: @A_Sanch18...Instagram: @a_sanch18...the first MLB player born in Barstow, CA...after his debut and successful first season, Barstow City Council declared October 20, 2014, to be "Aaron Sanchez Day"...Aaron's stepfather, Mike Shipley, was drafted in the fourth round of the 1976 MLB draft by the Angels...married to wife, Jessica, and together they have a son, Ace.

CAREER HIGHLIGHTS: 2016 Blue Jays Pitcher of the Year...2016 Blue Jays Most Improved Player...2016 American League All-Star...Toronto's No. 2 prospect in 2015, per Baseball America...Toronto's No. 1 prospect in 2014, per Baseball America...2013 Arizona Fall League All-Prospect Team...2013 Arizona Fall League Rising Star...Toronto's No. 6 prospect in 2012, per Baseball America...2012 Midwest League Pitcher of the Week, July 2...2012 Midwest League Midseason All-Star...Toronto's No. 10 prospect in 2011, per Baseball America.

POSTSEASON CAREER: Is 2-0, 3.32 ERA (19.0 IP, 7 ER) with eight walks and 16 strikeouts in 11 career Postseason games (2 starts), all with Toronto...pitched in the Division Series against Texas and ALCS against Kansas City in 2015, all in relief...made two starts in 2016, one in the DS vs. Texas and one in the ALCS vs. Cleveland.

CAREER HIGHS
IP: 8.0, 5x, last 4/10/18 at BAL
Walks: 7, 4/22/15 vs. BAL
S0: 12, 6/17/16 at DET
CG: -Low-Hit CG: -Win-Streak: 2, 7x, last 8/3-10/19

2022:

- * Signed with Washington as minor league free agent March 14, with spring training invite.
- Began season with Triple-A Rochester and made three starts before having contract selected by Nationals April 23.
- Made seven starts for the Nationals from April 23-May 28, going 3-3, 8.33 ERA (31.1 IP, 29 ER) with eight walks and 16 strikeouts and
 was designated for release or assignment May 28.
- Refused minor league assignment with Washington and became free agent...signed minor league contract with Minnesota June 6 and reported to Triple-A St. Paul.
- * Made eight starts for the Saints from June 8-July 27, going 3-1, 4.26 ERA (38.0 IP, 18 ER) with 11 walks and 26 strikeouts.
- * Had contract selected by Minnesota August 1.
- Filled temporary rotation spot before the Twins acquired right-handed pitcher Tyler Mahle in a trade; made first start with Twins August
 1 vs. Detroit, allowing two runs on four hits in 5.0 innings pitched, with a season-high eight strikeouts.
- * Designated for release or assignment next day and accepted assignment to St. Paul.
- Made two more starts with Saints in mid-August and had contract selected again on August 23 (Mahle IL).
- Finished season with Minnesota, primarily in long-relief role, going 0-1, 4.94 ERA (23.2 IP, 13 ER) with five walks and 17 strikeouts in seven games (2 starts).
- * Re-signed with Minnesota as minor league free agent with invite to spring training January 23, 2023.

2021: Joined San Francisco near the start of Spring Training...started six major league games before being placed on the Injured List on May 8... made appearances with Triple-A Sacramento and Low-A San Jose before rejoining the Giants on July 29...pitched in three more games, with two of those appearances coming out of the bullpen...final start of the season came on August 7 at Milwaukee...pitched fewest major league innings since appearing in eight games with Toronto in 2018.

2020: Missed the season recovering from shoulder surgery to repair a torn capsule in his throwing shoulder that he suffered in September of 2019.

2019: Began the season with Toronto posting a 3-14 record in 23 games...had a career-high ERA and was part of a July 31 trade that sent Sanchez to Houston...started four times for the Astros, going 2-0 with a 4.82 ERA...did not appear in any Postseason games with the Astros.

2018: Posted a 4-6 record in his final full season with the the Blue Jays...Toronto won seven of the last nine starts Sanchez made with the major league team...pitched 6.0-or-more innings in 10 of his 20 major league starts.

2017: Pitched in a career-low eight games while registering career highs in ERA (4.25), opp. avg. (.288) and WHIP (1.72)...made two rehab starts in the minors, one with High-A Dunedin (3.2 IP) and one with Triple-A Buffalo (4.1 IP)...returned to the rotation on July 7 vs. Houston...allowed a career-high eight runs (five earned) over 1.2 innings and failed to record a strikeout for the first time in his career as a starter.

2016: Went at least six innings and allowed exactly one earned run in each of his first three starts...won seven consecutive decisions from April 29-June 29...took a one-hit shutout into the ninth inning on June 7 at Detroit...allowed hits to the first two batters before being removed in a game... selected by AL All-Star Manager, Ned Yost, to replace Craig Kimbrel on the 2016 AL All-Star roster...had a career-high 10-game winning streak from April 29-July 25, 2016, which was the longest active streak in the majors at the im...finished the 2016 season first in the AL in ERA

(3.00), opponent OPS (.625) and slugging percentage (.335), and fourth in opponent batting average (.224)...allowed just a .219 opponent batting average with RISP that season, ninth lowest in the American League...posted a groundball percentage of 54.4, third best in AL...facing RHH that mark jumped to 61.0 percent — the highest in all of baseball...named Blue Jays Pitcher of the Year and Most Improved Player.

2015: Earned his first win of the season and first victory as a starter on April 22 vs. Baltimore...issued seven free passes, the first time since Sept. 8, 1995 that a Toronto starter walked 7+ batters and won the game...tossed a then career-high 8.0 innings on June 5 vs. Houston while allowing just one earned run...did not issue a walk for the first time in his career as a starter...was ejected for the first time in his career after hitting Alcides Escobar in the eighth inning on August 2 vs Kansas City...earned his first Postseason victory in Game 5 vs. Texas in the 2015 ALDS, becoming the youngest pitcher in Blue Jays franchise history to record a playoff win...during the 2015 Postseason, became the third reliever in club history to not allow a run in the playoffs (minimum 6.0 IP)...his nine appearances through the ALDS and ALCS were most among all major league pitchers through the first two rounds of the 2015 playoffs...did not allow a run over his final 11.2 innings pitched of the season (regular and Postseason), dating back to September 26 vs. Tampa Bay...named Toronto's number two prospect by Baseball America.

2014: Made his major league debut on July 23 vs. Boston, tossing 2.0 innings while recording two strikeouts...earned three saves in three opportunities becoming the fourth-youngest pitcher in club history to record a save after collecting his first on August 30 vs. New York-AL...named Toronto's number one prospect by Baseball America.

2013: Pitched for High-A Dunedin, appearing in 22 games and making 20 starts...named Toronto's No. 3 prospect by Baseball America...named Arizona Fall League All-Prospect Team and AFL Rising Stars Team.

2012: Spent the season at Low-A Lansing starting 18 games for the Lugnuts and pitching to a 2.49 ERA...struck out 97 batters which was a career-high...named Midwest League pitcher of the Week on July 2 and Midwest League Midseason All-Star...named Toronto's No. 6 prospect by Baseball America.

2011: In his first full professional season, he split the season between Rookie-Bluefield and Short-A Vancouver...started nine games combined... named Toronto's No. 10 prospect by Baseball America.

2010: Made professional debut pitching in 10 games for Rookie-Auburn and the GCL Blue Jays.

PROFESSIONAL: Originally selected by Toronto in the first round (34th overall) of the 2010 First-Year Player Draft; signed by scouts Blake Crosby and Bob Fontaine (Toronto)...pitched in several MLB organizations, including Toronto (2010-19), Houston (2019), San Francisco (2021), Washington (2022) and Minnesota (2022).

| | | | | S | ANC | ΗE | Z'S | PII | CHII | NG | REC | ORD |) | | | | | | |
|-------|-------------------|-------|-------|-----|-----|----|-----|-------|-----------|---------|-----|-----|----|----|-----|-----|-----|------|------|
| YEAR | CLUB | W-L | ERA | G | GS | CG | SHO | SV | IP | Н | R | ER | HR | НВ | BB | SO | WP | K/9 | BAA |
| 2010 | Auburn | 0-1 | 4.50 | 2 | 2 | 0 | 0 | 0 | 6.0 | 4 | 5 | 3 | 0 | 0 | 5 | 9 | 1 | 13.5 | .182 |
| | GCL Blue Jays | 0-2 | 1.42 | 8 | 8 | 0 | 0 | 0 | 19.0 | 19 | 10 | 3 | 1 | 4 | 12 | 28 | 3 | 13.3 | .271 |
| 2011 | Vancouver | 0-1 | 4.63 | 3 | 3 | 0 | 0 | 0 | 11.2 | 8 | 6 | 6 | 0 | 1 | 8 | 13 | 1 | 10.0 | .195 |
| | Bluefield | 3-2 | 5.48 | 11 | 6 | 0 | 0 | 1 | 42.2 | 45 | 27 | 26 | 4 | 1 | 18 | 43 | 2 | 9.1 | .269 |
| 2012 | Lansing | 8-5 | 2.49 | 25 | 18 | 0 | 0 | 0 | 90.1 | 64 | 33 | 25 | 3 | 7 | 51 | 97 | 6 | 9.7 | .204 |
| 2013 | Dunedin | 4-5 | 3.34 | 22 | 20 | 0 | 0 | 0 | 86.1 | 63 | 40 | 32 | 4 | 5 | 40 | 75 | 4 | 7.8 | .202 |
| 2014 | Buffalo | 0-3 | 4.19 | 8 | 6 | 0 | 0 | 0 | 34.1 | 36 | 20 | 16 | 4 | 1 | 17 | 27 | 2 | 7.1 | .281 |
| | New Hampshire | 3-4 | 3.82 | 14 | 14 | 0 | 0 | 0 | 66.0 | 52 | 34 | 28 | 2 | 7 | 40 | 57 | 2 | 7.8 | .222 |
| | TORONTO | 2-2 | 1.09 | 24 | 0 | 0 | 0 | 3 | 33.0 | 14 | 5 | 4 | 1 | 1 | 9 | 27 | 1 | 7.4 | .128 |
| 2015 | GCL Blue Jays | 0-0 | 9.00 | 1 | 1 | 0 | 0 | 0 | 2.0 | 3 | 2 | 2 | 0 | 0 | 1 | 1 | 0 | 4.5 | .375 |
| | Dunedin | 0-0 | 3.38 | 1 | 1 | 0 | 0 | 0 | 2.2 | 3 | 1 | 1 | 0 | 0 | 2 | 2 | 0 | 6.8 | .300 |
| | Buffalo | 0-1 | 3.60 | 3 | 1 | 0 | 0 | 0 | 5.0 | 6 | 4 | 2 | 0 | 1 | 5 | 4 | 0 | 7.2 | .316 |
| | TORONTO | 7-6 | 3.22 | 41 | 11 | 0 | 0 | 0 | 92.1 | 74 | 35 | 33 | 9 | 3 | 44 | 61 | 8 | 5.9 | .224 |
| 2016 | TORONTO | 15-2 | 3.00 | 30 | 30 | 0 | 0 | 0 | 192 | 161 | 69 | 64 | 15 | 5 | 63 | 161 | 5 | 7.5 | .224 |
| 2017 | Dunedin | 0-0 | 7.36 | 1 | 1 | 0 | 0 | 0 | 3.2 | 6 | 3 | 3 | 0 | 0 | 2 | 3 | 1 | 7.4 | .400 |
| | Buffalo | 0-1 | 8.31 | 1 | 1 | 0 | 0 | 0 | 4.1 | 5 | 4 | 4 | 0 | 0 | 3 | 4 | 1 | 8.3 | .333 |
| | TORONTO | 1-3 | 4.25 | 8 | 8 | 0 | 0 | 0 | 36.0 | 42 | 24 | 17 | 6 | 1 | 20 | 24 | - 1 | 6.0 | .288 |
| 2018 | GCL Blue Jays | 0-0 | 12.00 | 1 | 1 | 0 | 0 | 0 | 3.0 | 5 | 4 | 4 | 0 | 0 | 2 | 4 | 1 | 12.0 | .357 |
| | Dunedin | 0-0 | 2.45 | 1 | 1 | 0 | 0 | 0 | 3.2 | 2 | 1 | 1 | 0 | 0 | 4 | 3 | 0 | 7.4 | .167 |
| | New Hampshire | 0-1 | 6.23 | 1 | 1 | 0 | 0 | 0 | 4.1 | 6 | 4 | 3 | 0 | 1 | 4 | 4 | 0 | 8.3 | .316 |
| | TORONTO | 4-6 | 4.89 | 20 | 20 | 0 | 0 | 0 | 105.0 | 106 | 62 | 57 | 11 | 7 | 58 | 86 | 4 | 7.4 | .262 |
| 2019 | TORONTO | 3-14 | 6.07 | 23 | 23 | 0 | 0 | 0 | 112.2 | 131 | 82 | 76 | 15 | 10 | 59 | 99 | 7 | 7.9 | .290 |
| | HOUSTON | 2-0 | 4.82 | 4 | 4 | 0 | 0 | 0 | 18.2 | 14 | 10 | 10 | 5 | 1 | 9 | 16 | 0 | 7.7 | .200 |
| 2020 | | | | | | | II. | IJURE | D - DID N | NOT PIT | СН | | | | | | | | |
| 2021 | Sacramento | 1-1 | 7.79 | 6 | 6 | 0 | 0 | 0 | 17.1 | 24 | 16 | 15 | 4 | 1 | 10 | 11 | 3 | 5.7 | .333 |
| | San Jose | 0-1 | 6.23 | 1 | 1 | 0 | 0 | 0 | 4.1 | 4 | 4 | 3 | 1 | 0 | 0 | 2 | 0 | 4.2 | .222 |
| | SAN FRANCISCO | 1-1 | 3.06 | 9 | 7 | 0 | 0 | 0 | 35.1 | 32 | 12 | 12 | 2 | 4 | 15 | 26 | 0 | 6.6 | .234 |
| 2022 | Rochester | 1-0 | 3.60 | 3 | 3 | 0 | 0 | 0 | 15.0 | 17 | 6 | 6 | 2 | 0 | 5 | 10 | 1 | 6.0 | .304 |
| | WASHINGTON | 3-3 | 8.33 | 7 | 7 | 0 | 0 | 0 | 31.1 | 47 | 30 | 29 | 6 | 1 | 8 | 16 | 1 | 4.6 | .367 |
| | St. Paul | 3-2 | 3.80 | 10 | 10 | 0 | 0 | 0 | 47.1 | 43 | 24 | 20 | 7 | 9 | 15 | 33 | 1 | 6.3 | .246 |
| | MINNESOTA | 0-1 | 4.71 | 8 | 3 | 0 | 0 | 0 | 28.2 | 31 | 16 | 15 | 2 | 4 | 7 | 25 | 1 | 7.8 | .274 |
| Minor | League Totals | 23-30 | 3.90 | 123 | 105 | 0 | 0 | 1 | 469.0 | 415 | 248 | 203 | 32 | 38 | 244 | 430 | 29 | 8.3 | .241 |
| Ameri | can League Totals | 34-34 | 4.02 | 158 | 99 | 0 | 0 | 3 | 618.1 | 573 | 303 | 276 | 64 | 32 | 269 | 499 | 27 | 7.3 | .245 |
| Natio | nal League Totals | 4-4 | 5.54 | 16 | 14 | 0 | 0 | 0 | 66.2 | 79 | 42 | 41 | 8 | 5 | 23 | 42 | 1 | 5.7 | .298 |
| Major | League Totals | 38-38 | 4.16 | 174 | 113 | 0 | 0 | 3 | 685.0 | 652 | 345 | 317 | 72 | 37 | 292 | 541 | 28 | 7.1 | .250 |

| | S | ANCHEZ | 'S CARE | ER FIELD | ING REC | CORD | | |
|----------|------|--------|---------|----------|---------|------|----|----|
| POSITION | PCT | G | P0 | Α | E | TC | DP | PB |
| Pitcher | .955 | 174 | 44 | 106 | 7 | 157 | 4 | |

| | S | ANC | HEZ | Z'S | BAT | TIN | G F | RECO | ORD | | | | | | | |
|---------|------|-----|-----|-----|-----|-----|-----|------|-----|----|-----|----|----|----|------|------|
| BATTING | AVG | AB | R | Н | 2B | 3B | HR | RBI | SH | SF | HBP | BB | SO | SB | OBP | OPS |
| Career | .000 | 22 | 0 | 0 | 0 | 0 | 0 | 0 | 0 | 0 | 0 | 1 | 12 | 0 | .043 | .043 |

| | | | SA | NC | ΗE | Z'S | ALI | L-ST | 'AR (| AM | IE R | RECO | ORD | | | | | | |
|------|-----------|-----|------|----|----|-----|-----|------|-------|----|------|------|-----|----|----|----|----|-----|------|
| YEAR | HOST | W-L | ERA | G | GS | CG | SH | SV | IP | Н | R | ER | HR | HB | BB | SO | WP | K/9 | BAA |
| 2016 | San Diego | 0-0 | 9.00 | 1 | 0 | 0 | 0 | 0 | 1.0 | 2 | 1 | 1 | 0 | 0 | 1 | 0 | 0 | 0.0 | .400 |

| | SANCHEZ'S DIVISION SERIES RECORD | | | | | | | | | | | | | | | | | | |
|---------|----------------------------------|-----|------|---|----|----|----|----|------|---|---|----|----|----|----|----|----|------|------|
| YEAR | OPPONENT | W-L | ERA | G | GS | CG | SH | SV | IP | Н | R | ER | HR | HB | BB | SO | WP | K/9 | BAA |
| 2015 | Texas | 1-0 | 0.00 | 5 | 0 | 0 | 0 | 0 | 5.1 | 3 | 1 | 0 | 0 | 0 | 1 | 6 | 0 | 10.1 | .167 |
| 2016 | Texas | 0-0 | 9.53 | 1 | 1 | 0 | 0 | 0 | 5.2 | 3 | 6 | 6 | 2 | 0 | 4 | 5 | 0 | 7.9 | .150 |
| Divisio | ons Series Totals | 1-0 | 4.91 | 6 | 1 | 0 | 0 | 0 | 11.0 | 6 | 7 | 6 | 2 | 0 | 5 | 11 | 0 | 9.0 | .158 |

| | | SANC | HEZ | 'S L | EAC | JUE | CH | IAM | PION | SH | IP S | ERI | ES | REC | OR | D | | | |
|--------|-------------|------|------|------|-----|-----|----|-----|------|----|------|-----|----|-----|----|----|----|-----|------|
| YEAR | OPPONENT | W-L | ERA | G | GS | CG | SH | SV | IP | Н | R | ER | HR | HB | BB | SO | WP | K/9 | BAA |
| 2015 | Kansas City | 0-0 | 0.00 | 4 | 0 | 0 | 0 | 0 | 2.0 | 4 | 0 | 0 | 0 | 0 | 1 | 0 | 0 | 0.0 | .400 |
| 2016 | Cleveland | 1-0 | 1.50 | 1 | 1 | 0 | 0 | 0 | 6.0 | 2 | 1 | 1 | 0 | 0 | 2 | 5 | 1 | 7.5 | .105 |
| LCS To | otals | 1-0 | 1.13 | 5 | 1 | 0 | 0 | 0 | 8.0 | 6 | 1 | 1 | 0 | 0 | 3 | 5 | 1 | 5.6 | .207 |

| SANCHEZ | SANCHEZ'S PROFESSIONAL INJURED LIST HISTORY | | | | | | | | |
|------------------------------|---|----------------|--|--|--|--|--|--|--|
| DATES | INJURY | LEVEL | | | | | | | |
| May 5-July 29, 2021 | Right Biceps Tightness | San Francisco | | | | | | | |
| August 21-September 30, 2019 | Right Shoulder Surgery | Houston | | | | | | | |
| June 22-August 25, 2018 | Right Index Finger Contusion | Toronto | | | | | | | |
| July 20-end of 2017 season | Right Middle Finger Blister | Toronto | | | | | | | |
| May 20-July 7, 2017 | Right Middle Finger Laceration | Toronto | | | | | | | |
| May 1-14, 2017 | Split Right Fingernail | Toronto | | | | | | | |
| April 15-30, 2017 | Right Middle Finger Blister | Toronto | | | | | | | |
| June 11-July 25, 2015 | Right Lat Strain | Toronto | | | | | | | |
| May 18-June 21, 2013 | Right Shoulder Strain | High-A Dunedin | | | | | | | |
| July 31-August 15, 2012 | Right Bicens Injury | Low-A Lansing | | | | | | | |

MLB.COM'S TWINS TOP 30 PROSPECTS

PLAYERS 1-10

- 1. Brooks Lee, IF
- 2. Royce Lewis, IF 3. Emmanuel Rodriguez, OF

- 4. Connor Prielipp, LHP
 5. Matt Wallner, OF
 6. Simeon Woods Richardson, RHP
- 7. Marco Raya, RHP
- 8. Misael Urbina, OF
- 9. Matt Canterino, RHP 10. Louie Varland, RHP
- Entering 2023 -

PLAYERS 11-20

- 11. David Festa, RHP
- 12. Austin Martin, IF/OF 13. Jose Salas, IF

- 14. Tanner Schobel, IF 15. Edouard Julien, IF
- 16. Jordan Balazovic, RHP
- 17. Noah Miller, IF

- 18. Brayan Medina, RHP 19. Yasser Mercedes, OF
- 20. Sean Mooney, RHP

- PLAYERS 21-30 21. Jose Rodriguez, OF
- 22. Ronny Henriquez, RHP
 23. Danny De Andrade, INF
 24. Cole Sands, RHP
 25. Blayne Enlow, RHP

- 26. Alejandro Hidalgo, RHP
- 27. Aaron Sabato, 1B
- 28. Steven Cruz, RHP 29. Michael Helman, IF/OF
- 30. Jake Rucker, IF



PERSONAL: Bryson Cole Sands...goes by middle name, Cole...Twitter: @ColeSands...Instagram: @ colesands_26...attended North Florida Christian High School in Tallahassee, FL, where he went 5-1 with a 0.32 ERA, 73 strikeouts and 32 hits allowed in 66.1 innings his senior season...as a senior in 2015, participated in the Under Armour All-American Game at Wrigley Field and was ranked as the 60th-best prospect by Perfect Game and named a First-Team All-American by Louisville Slugger...pitched three seasons at Florida State University, going 19-15, 4.73 ERA (228.1 IP, 120 ER), 87 walks and 210 strikeouts...father, David, also attended Florida State...his older brother, Carson, was selected by the Cubs in the fourth round of the 2014 First-Year Player Draft and played four seasons in the minors from 2014-17.

CAREER HIGHLIGHTS: Made major league debut May 1, 2022 at Tampa Bay...recorded first major league save October 5, 2022 at Chicago-AL...entered 2022 as the 17th-best prospect in the Twins system, per MLB.com.

2022-

- Pitched in first career major league spring training after being added to Twins 40-man roster November 19, 2021.
- Optioned to Triple-A St. Paul March 23.
- Appeared in four games (3 starts) for the Saints from April 4-24 and was recalled by Minnesota April 30 (Bailey Ober IL)...was the first of seven stints with the Twins on the season (2 of which were 29th man recalls).
- Florida native made major league debut in relief May 1 at Tampa Bay, allowing two runs on three hits in 2.0 innings pitched...recorded first major league strikeout in that game, fanning Brandon Lowe.
- Placed on Minnesota's 15-day Injured List August 24 with a right elbow contusion after being struck by a comebacker off the bat of Yuli Gurriel August 23 at Houston...reinstated September 8.
- Earned first career save October 5 at Chicago-AL in the club's final game, allowing one unearned run on four hits in 4.0 innings pitched
 in a Twins 10-1 victory.
- Went 0-0, 3.44 ERA (18.1 IP, 7 ER) in eight relief appearances for Minnesota and 0-3, 9.49 ERA (12.1 IP, 13 ER) in three starts.
- Combined to go 3-9, 5.65 ERA (92.1 IP, 58 ER) with 37 walks and 100 strikeouts in 30 games (16 starts) between St. Paul and Minnesota
 on season.
- * Ranked in the 88th percentile in baseball in curveball spin rate at 2812 rpm.
- Ranked as Twins 24th-best prospect in organization by MLB.com after season.

2021: Began the season with Double-A Wichita and spent the entire year with the Wind Surge...missed time on the 7-day Injured List from June 21-July 14 with a right elbow strain...matched his career high with 10 strikeouts August 14 at Tulsa (5.2 IP, 2 R/ER, 1 BB)...went 2-0, 0.00 ERA (17.0 IP) with seven walks and 14 strikeouts across his last three regular-season starts...started the first game of the Double-A Central Championship Series at Northwest Arkansas, taking the loss (5.0 IP, 7 H, 5 R/ER, 1 BB, 1 HB, 4 K)...held right-handed batters to a .167 (25-for-150) batting average in the regular season, while lefties hit .243 (34-for-140) against him...allowed three-or-fewer earned runs in 18 of 19 outings...also struck out at least six batters six times, including at least eight batters thrice...went 4-2, 2.46 ERA (80.1 IP, 22 ER) with 35 walks, 96 strikeouts and a .203 opponent batting average in 19 games (18 starts)...the Wind Surge went 12-7 when he pitched...finished the season as the 19th-best prospect in the Twins system, per MLB.com...entered 2022 ranked 17th...added to the Twins 40-man roster November 19.

2020: Did not play, as the minor league season was cancelled due to COVID-19...participated in Twins Instructional League during October in Fort Myers.

2019: Split his first professional season between Low-A Cedar Rapids, High-A Fort Myers and Double-A Pensacola, going 7-3 with a 2.68 ERA (97.1 IP, 29 ER), 19 walks and 108 strikeouts in 18 starts...struck out eight batters in 5.0 hitless innings in his professional debut on April 6... fanned 10 batters in 5.0 innings on May 18, allowing eight hits and one run...had two stints on the 7-day Injured List, from June 13-23 (blister) and August 5-12 (left calf strain).

2018: Selected by the Twins in the fifth round of the draft...missed the entire minor league season due to injury.

PROFESSIONAL: Selected by the Twins in the fifth round of the 2018 First-Year Player Draft out of Florida State University; signed by scout Brett Dowdy...originally selected by Houston in the 22nd round of the 2015 First-Year Player Draft but did not sign.

| | | SANDS | CAREER | FIELDIN | IG RECOF | RD | | |
|----------|------|-------|--------|---------|----------|----|----|----|
| POSITION | PCT | G | P0 | Α | E | TC | DP | PB |
| Pitcher | .800 | 11 | 1 | 3 | 1 | 5 | 0 | _ |

CAREER HIGHS

IP: 4.2, 6/12/22 vs. TB **SO:** 5, 6/12/22 vs. TB **Walks:** 5, 9/10/22 vs. CLE

CG: - -Low-Hit CG: - -Win-Streak: - -



| | | | | | SAN | IDS | ' PI | TC | HING | RE | COF | RD. | | | | | | | |
|-------|---------------|-------|------|----|-----|-----|------|-------|----------|--------|------|-----|----|----|----|-----|----|------|------|
| YEAR | CLUB | W-L | ERA | G | GS | CG | SHO | SV | IP | Н | R | ER | HR | HB | BB | SO | WP | K/9 | BAA |
| 2018 | | | | | | | D | ID NO | T PLAY - | INJURE | D | | | | | | | | |
| 2019 | Cedar Rapids | 2-1 | 3.05 | 8 | 8 | 0 | 0 | 0 | 41.1 | 41 | 14 | 14 | 0 | 4 | 11 | 49 | 5 | 10.7 | .258 |
| | Fort Myers | 5-2 | 2.25 | 9 | 9 | 0 | 0 | 0 | 52.0 | 36 | 16 | 13 | 4 | 2 | 7 | 53 | 1 | 9.2 | .199 |
| | Pensacola | 0-0 | 4.50 | 1 | 1 | 0 | 0 | 0 | 4.0 | 4 | 2 | 2 | 0 | 0 | 1 | 6 | 0 | 13.5 | .267 |
| 2020 | | | | | | | N | 0 SEA | SON - DI | D NOT | PLAY | | | | | | | | |
| 2021 | Wichita | 4-2 | 2.46 | 19 | 18 | 0 | 0 | 0 | 80.1 | 59 | 27 | 22 | 6 | 5 | 35 | 96 | 0 | 10.8 | .203 |
| 2022 | St. Paul | 3-6 | 5.55 | 19 | 13 | 0 | 0 | 0 | 61.2 | 78 | 42 | 38 | 9 | 3 | 24 | 72 | 4 | 10.5 | .310 |
| | MINNESOTA | 0-3 | 5.87 | 11 | 3 | 0 | 0 | 1 | 30.2 | 35 | 21 | 20 | 4 | 5 | 13 | 28 | 1 | 8.2 | .276 |
| Minor | League Totals | 14-11 | 3.35 | 56 | 49 | 0 | 0 | 0 | 239.1 | 218 | 101 | 89 | 19 | 14 | 78 | 276 | 10 | 10.4 | .243 |
| Major | League Totals | 0-3 | 5.87 | 11 | 3 | 0 | 0 | 1 | 30.2 | 35 | 21 | 20 | 4 | 5 | 13 | 28 | 1 | 8.2 | .276 |

| SANDS' PRO | DFESSIONAL INJURED LIST | T HISTORY |
|------------------------------|--------------------------|---------------------|
| DATES | INJURY | LEVEL |
| August 24-September 8, 2022 | Right Elbow Contusion | Minnesota |
| May 13-24, 2022 | Left Groin Strain | Triple-A St. Paul |
| June 21-July 14, 2021 | Right Elbow Strain | Double-A Wichita |
| August 20-September 16, 2019 | Right Elbow Inflammation | Double-A Pensacola |
| August 3-12, 2019 | Left Calf Strain | High-A Fort Myers |
| June 11-23, 2019 | Blister | High-A Fort Myers |
| July 31-end of 2018 season | N/A | Rookie-Elizabethton |



OPENING DAY AGE: 26 BORN: 4/12/1996 in San Pedro De Macorís, DR RESIDES: Waddell, AZ

ACQUIRED: Claimed off waivers from ATL, 2/26/23 M.L. SERVICE: 3 years, 95 days OPTIONS USED: 3 of 3 CONTRACT STATUS: Signed thru 2023

PERSONAL: Dennis Anfernee Santana...Twitter: @DennisSantanaRD...his father, a big basketball fan, named him after two greats -- Dennis Rodman and Anfernee "Penny" Hardaway...resides in San Pedro De Macorís, Dominican Republic with his wife Mari, and sons Dennis Jr. and AJ...signed by Los Angeles-NL as a free agent in 2013 by scouts Elvio Jimenez, Patrick Guerrero (brother of the Twins' Fred Guerrero) and Bob Engle.

POSTSEASON CAREER: Has never appeared at major league level.

2022:

- Broke spring camp as a member of Texas' Opening Day roster and went 3-3, 1,44 ERA (31.1 IP, 5 ER) over his first 33 games through July 4.
- From July 5 through the end of the season, went 0-5, 9.55 ERA (27.1 IP, 29 ER) over his final 30 games, including one start.
- * Did not allow a home run through his first 45 games (39.2 IP) to open season...allowed a homer to Jorge Mateo August 2 vs. Baltimore, snapping his 52.2-inning homerless streak dating back to August 2021.
- * Allowed just two home runs in 2022, and his 0.32 HR/9.0 IP figure was the 11th-lowest mark among qualified AL relievers, and the lowest by a qualifying Texas relief pitcher since José Leclerc in 2018 (0.16).
- Stranded a team-high 31-of-40 (77.5%) inherited base runners, the 10th-highest inherited runner scored percentage among qualified AL relievers
- Stranded 57-of-69 (82.6%) inherited runners since joining Texas July 3, 2021, the seventh-best percentage in MLB over that span.
- * Converted one of his three save chances, recording his first career savve May 27 at Oakland.
- Tied Matt Moore for the team lead with a career-best 63 appearances...also registered career highs in wins (3), losses (8), innings (54.2), and strikeouts (54).
- Signed one-year contract with Atlanta January 13...claimed off waivers by Minnesota February 26.

CAREER HIGHS

IP: 3.2. 6/1/18 at COL

Walks: 3, 4x, last 7/23/22 at OAK

SO: 4, 5x, last 8/31/22 vs. HOU

CG: - -

Low-Hit CG: - -

Win-Streak: 2, 2x, last 5/17-18/22





2021: Combined to go 2-4, 4.28 ERA (26 ER/54.2 IP) over 55 relief outings with the Dodgers and Rangers, setting career highs in most every category...was one of the Rangers' most utilized relievers after being acquired from the Dodgers on June 17 in exchange for RHP Kelvin Bautista.. his 35 games in the season's second half led all Texas relievers and ranked tied for third-most in the AL...allowed five of 34 inherited runners (14.7%) to score and stranded 23 of last 25 inherited runners beginning on August 8.

INSIDE STUFF

Dennis' full name is Dennis Anfernee Santana, named after 1980s/90s NBA stars, Dennis Rodman and Anfernee "Penny" Hardaway. Santana says that his dad was a big basketball fan.

2020: Went 1-2 with a 5.29 ERA (17.0 IP, 10 ER) in 12 relief outings for Los Angeles-NL...made his first — and only — Opening Day roster and spent nearly the entire season in the majors aside

from a stint at the alternate training site September 12-28...earned lone win on July 29 at Houston (2.1 IP, 0 R)...did not pitch in the Postseason, but was a member of the taxi squad during the club's run to the 2020 World Series title at Globe Life Field.

2019: Made 3 appearances for Los Angeles-NL, all coming during lone major league stint from April 7-13...spent most of season with Triple-A Oklahoma City...in 10 relief appearances with OKC, he pitched to a 1.72 ERA (15.2 IP, 3 ER) and held opponents to a .179 opponent batting average.

2018: Earned his first MLB call-up after going 1-3 with a 2.54 ERA in 10 minor league starts with Double-A Tulsa and Triple-A Oklahoma City... combined to limit minor league opponents to a .196 opponent batting average with just 16 walks and 65 strikeouts in 49.2 innings...earned Pacific Coast League Pitcher of the Week honors for May 20 during his short stay in OKC (May 18-30)...recalled by the Dodgers and made his MLB debut in relief on June 1 at Colorado (3.2 IP, 5 R/ER), earning his first MLB win in the Dodgers' 11-8 victory...also collected his first big league hit and RBI in his first at-bat, stroking a two-run double in the fourth inning off Tyler Anderson...scratched from what was to be his first scheduled start on June 7 at Pittsburgh and spent rest of the season rehabbing a strained rotator cuff...had two starts for High-A Rancho Cucamonga in California League playoffs (0-0, 3.0 IP, 1 R-ER).

2017: Split time between High-A Rancho Cucamonga and Double-A Tulsa, combining to go 8-7, 4.11 with 129 strikeouts in 118.1 innings pitched over 24 games (21 GS)...began the season with the Quakes and earned a California League Midseason All-Star selection...promoted to Tulsa on July 20 and went 3-1 with a 5.57 ERA in seven starts for the Drillers, while also leading the club to the Texas League championship (1-1 in 2 GS, 13.0 IP, 1 R/O ER, 3 BB, 18 K)...added to the Dodgers' 40-man roster on November 20.

2016: Spent the entire season with Low-A Great Lakes (A)...selected to the Midwest League Midseason All-Star team.

2015: Combined to go 2-5, 6.42 (47.2 IP, 34 ER) in 13 games (11 GS) with the AZL Dodgers and Rookie-Ogden.

2014: Converted from shortstop to pitcher and made his pro debut on the mound with the DSL Dodgers, going 2-1, 1.05 (34.1 IP, 4 ER) in 20 G (1 GS).

2013: In his first professional season, hit .198 (34-172) with two home runs and 25 RBI in 56 games with the Rookie-level DSL Dodgers...marked his only season as a full-time position player...made 51 starts at shortstop.

PROFESSIONAL: Originally signed by Los Angeles-NL as a non-drafted free agent on March 12, 2013...signed by Elvio Jimenez, Patrick Guerrero, and Bob Engle...acquired by Texas from Los Angeles-NL in exchange for LHP Kelvin Bautista on June 17, 2021...claimed off waivers by Minnesota on February 26, 2023.

| SANTANA'S PITCHING RECORD | | | | | | | | | | | | | | | | | | | |
|---------------------------|------------------|-------|-------|-----|----|----|-----|----|-------|-----|------|-----|-----|----|------|-----|----|------|------|
| YEAR | CLUB | W-L | ERA | G | GS | CG | SHO | SV | IP | Н | R | ER | HR | НВ | BB | SO | WP | K/9 | BAA |
| 2014 | DSL Dodgers | 2-1 | 1.05 | 20 | 1 | 0 | 0 | 4 | 34.1 | 19 | 7 | 4 | 1 | 1 | 15 | 38 | 5 | 10 | .156 |
| 2015 | AZL Dodgers | 2-1 | 2.42 | 6 | 4 | 1 | 0 | 0 | 26.0 | 13 | 13 | 7 | 1 | 2 | 17 | 34 | 5 | 11.8 | .144 |
| 2015 | Ogden | 0-4 | 11.22 | 7 | 7 | 0 | 0 | 0 | 21.2 | 35 | 29 | 27 | 3 | 0 | 21 | 18 | 8 | 7.5 | .361 |
| 2016 | Great Lakes | 5-9 | 3.07 | 25 | 14 | 0 | 0 | 0 | 111.1 | 84 | 51 | 38 | 2 | 5 | 56 | 124 | 11 | 10 | .209 |
| 2017 | Rancho Cucamonga | a 5-6 | 3.57 | 17 | 14 | 0 | 0 | 0 | 85.2 | 87 | 44 | 34 | 5 | 11 | 22 | 92 | 7 | 9.7 | .262 |
| | Tulsa | 3-1 | 5.51 | 7 | 7 | 0 | 0 | 0 | 32.2 | 32 | 23 | 20 | 2 | 3 | 23 | 37 | 2 | 10.2 | .256 |
| 2018 | Tulsa | 0-2 | 2.56 | 8 | 8 | 0 | 0 | 0 | 38.2 | 26 | 17 | 11 | 3 | 4 | 14 | 51 | 1 | 11.9 | .183 |
| | Oklahoma City | 1-1 | 2.45 | 2 | 2 | 0 | 0 | 0 | 11.0 | 10 | 3 | 3 | 0 | 0 | 2 | 14 | 0 | 11.5 | .238 |
| | LOS ANGELES-NL | 1-0 | 12.27 | 1 | 0 | 0 | 0 | 0 | 3.2 | 6 | 5 | 5 | 0 | 1 | 1 | 4 | 1 | 9.8 | .375 |
| 2019 | Oklahoma City | 5-9 | 6.94 | 27 | 17 | 0 | 0 | 0 | 93.1 | 111 | 84 | 72 | 16 | 9 | 53 | 105 | 12 | 10.1 | .292 |
| | LOS ANGELES-NL | 0-0 | 7.20 | 3 | 0 | 0 | 0 | 0 | 5.0 | 6 | 4 | 4 | . 1 | 2 | 4 | 6 | 1 | 10.8 | .300 |
| 2020 | LOS ANGELES-NL | 1-2 | 5.29 | 12 | 0 | 0 | 0 | 0 | 17.0 | 15 | 11 | 10 | 4 | 2 | 7 | 18 | 1 | 9.5 | .234 |
| 2021 | Oklahoma City | 0-0 | 10.13 | 3 | 3 | 0 | 0 | 0 | 5.1 | 9 | 6 | 6 | 2 | 0 | 4 | 6 | 0 | 10.1 | .375 |
| 2021 | LOS ANGELES-NL | 0-0 | 6.00 | 16 | 0 | 0 | 0 | 0 | 15.0 | 18 | - 11 | 10 | 0 | 3 | - 11 | 8 | 2 | 4.8 | .300 |
| | Round Rock | 0-0 | 0.00 | 4 | 0 | 0 | 0 | 0 | 4.0 | 0 | 0 | 0 | 0 | 0 | 1 | 9 | 0 | 20.3 | .000 |
| | TEXAS | 2-4 | 3.63 | 39 | 0 | 0 | 0 | 0 | 39.2 | 30 | 20 | 16 | 4 | 0 | 21 | 38 | 2 | 8.6 | .214 |
| 2022 | Round Rock | 0-0 | 0.00 | 2 | 0 | 0 | 0 | 0 | 3.2 | 2 | 0 | 0 | 0 | 0 | 1 | 4 | 0 | 9.8 | .154 |
| | TEXAS | 3-8 | 5.22 | 63 | 1 | 0 | 0 | 1 | 58.2 | 50 | 39 | 34 | 2 | 4 | 28 | 54 | 3 | 8.3 | .228 |
| Minor | League Totals | 23-34 | 4.27 | 128 | 77 | 1 | 0 | 4 | 467.2 | 428 | 277 | 222 | 35 | 35 | 229 | 532 | 51 | 10.2 | .240 |
| Major | League Totals | 7-14 | 5.22 | 63 | 1 | 0 | 0 | 0 | 58.2 | 125 | 90 | 79 | 11 | 12 | 72 | 128 | 10 | 8.3 | .241 |

| | | SANTAN/ | A'S CARE | ER FIELD | ING REC | ORD | | |
|----------|--------|----------|----------|----------|-----------|---------|----|----|
| POSITION | PCT | G | P0 | Α | E | TC | DP | PB |
| Pitcher | .833 | 102 | 2 | 8 | 2 | 12 | 2 | _ |
| | SANTAR | IN'S DDO | FESSION | IAI IAI | IDEN I IS | T LISTO | DV | |

| SANTANA'S | S PROFESSIONAL INJURED | LIST HISTORY |
|---------------------------|---------------------------|-------------------------|
| DATES | INJURY | LEVEL |
| August 3-23, 2022 | Left Ankle Sprain | Texas |
| April 14-24, 2022 | COVID 19 | Texas |
| April 24-26, 2021 | COVID 19 | Los Angeles-NL |
| April 26-May 7, 2019 | Right Biceps Bruise | Triple-A Oklahoma City |
| June 5-end of 2018 season | Right Rotator Cuff Strain | Los Angeles-NL |
| May 18-27, 2017 | Left Hand Contusion | High-A Rancho Cucamonga |
| May 21-30, 2016 | Left Great Toe Sprain | Low-A Great Lakes |

RHP

H/W: 6-2/185 B/T: R/F OPENING DAY AGE: 27 BORN: 12/22/1995 in Plover, WI RESIDES: Plover, WI

ACQUIRED: 19th RD, 2018 MLB Draft
M.L. SERVICE: None
OPTIONS USED: 0 of 3
CONTRACT STATUS: Signed thru 2023

PERSONAL: Austin Schulfer...Twitter: @FollowSchulfer...Instagram: @aschulfer...attended Stevens Point (WI) Area Senior High School...WBCA All-Star...led his team to a Wisconsin Valley Conference title by going 5-1 with a 1.77 ERA as a junior, helping team to a runner-up finish at the WIAA State Tournament...was a second-team All-League choice as a junior...entered his senior season having gone 19-3 in 22 games, allowing just 84 hits in 144.2 innings of work over his first three seasons, striking out 176 batters and recording a 2.62 ERA...Honorable Mention Wisconsin Baseball Coaches Association All-State honoree as a senior...named a first team unanimous Wisconsin Valley All-Conference selection after not allowing a run in conference play...also played football for two seasons...pitched at the University of Wisconsin-Milwaukee from 2015-18...majored in marketing...chose UWM to further his knowledge and baseball career..career goal while in college was to get drafted into the major leagues... broke the University of Wisconsin-Milwaukee school record with 241 strikeouts from 2015-18...First Team All-Horizon League in 2018..finished collegiate career with 241 strikeouts - a school record.

POSTSEASON CAREER: Has never appeared at major league level.

2022-

- * Spent spring training splitting time between the minor league and major league sides, appearing in a few games with the Twins.
- # Began season with Double-A Wichita.
- Posted a 15.1-scoreless inning streak to start season, before allowing two runs (1 earned) May 11 at Northwest Arkansas.
- 4 14 of 15 appearances with Wind Surge were scoreless and was promoted to Triple-A St. Paul May 29.
- Was tied for first in Texas League in saves (7) at time of promotion...also posted a 0.39 ERA with 30 strikeouts in 23.0 innings pitched for the Wind Surge.
- Made final appearance in only start on season September 19 at Indianapolis...faced just three batters and left after getting hit in the head on a throw to second base by catcher Ryan Jeffers.
- * Placed on 7-day Injured List September 20 with a concussion.
- Combined to go 4-3, 3.23 ERA (55.2 IP, 20 ER) with eight saves, 17 walks, 61 strikeouts and a .206 opponent batting average in 44 games (43 starts) between Wichita and St. Paul...held left-handed batters to a .181 average, compared to .221 vs. right-handers.
- * Tied for first among Twins minor leaguers in saves (8) and ranked fourth in games (44).

2021: Spent spring training splitting time between minor league and major league side, appearing in a few games with Twins...allowed just seven home runs on season, three coming in one start July 28 at Northwest Arkansas...set minor league career-high with nine strikeouts July 28 at Northwest Arkansas (5.1 IP)...led Wind Surge in innings pitched (110.0) and starts (24), and ranked second in strikeouts (105).

2020: Did not pitch due to cancellation of minor league season (COVID 19).

2019: Spent second professional season with Low-A Cedar Rapids, splitting season with Kernels in both starting and relief role...was the starter of a combined no-hitter May 22 vs. Burlington, earning the win, pitching 5.0 innings with one walk and seven strikeouts; Jose Martinez pitched 2.0 innings of relief to finish...went 3-4, 4.57 ERA (61.0 IP, 31 ER) in 13 starts for Kernels and 4-2, 2.95 ERA (36.2 IP, 12 ER) in 17 relief appearances... held left-handed batters to a .189 average, compared to .221 vs. righties...led Kernels staff in strikeouts (124) and ranked eighth in Midwest League.

2018: Began professional career with Rookie-Elizabethton, splitting season with E-Twins in both starting and relief roles...earned first professional win in second appearance June 30 at Danville with 3.0 innings of relief...ranked third on staff in innings pitched (40.0).

PROFESSIONAL: Selected by Twins in 19th round of 2018 First-Year Player Draft; signed by scout Joe Bisenius.

| SCHULFER'S PITCHING RECORD | | | | | | | | | | | | | | | | | | | |
|----------------------------|---------------|-------|------|-----|----|----|-----|----|-------|-----|-----|-----|----|----|-----|-----|----|------|------|
| YEAR | CLUB | W-L | ERA | G | GS | CG | SHO | SV | IP | Н | R | ER | HR | HB | BB | SO | WP | K/9 | BAA |
| 2018 | Elizabethton | 3-0 | 1.58 | 11 | 7 | 0 | 0 | 0 | 40.0 | 33 | 13 | 7 | 1 | 5 | 15 | 34 | 3 | 7.7 | .231 |
| 2019 | Cedar Rapids | 7-6 | 3.96 | 30 | 13 | 0 | 0 | 1 | 97.2 | 73 | 48 | 43 | 9 | 9 | 47 | 124 | 11 | 11.4 | .208 |
| 2020 | | | | | | | | | | | | | | | | | | | |
| 2021 | Wichita | 6-8 | 4.34 | 24 | 24 | 0 | 0 | 0 | 110.0 | 109 | 61 | 53 | 7 | 9 | 49 | 105 | 8 | 8.6 | .260 |
| 2022 | Wichita | 0-0 | 0.39 | 15 | 0 | 0 | 0 | 7 | 23.0 | 11 | 2 | 1 | 0 | 3 | 4 | 30 | 7 | 11.7 | .134 |
| | St. Paul | 4-3 | 5.23 | 29 | 1 | 0 | 0 | 1 | 32.2 | 30 | 20 | 19 | 4 | 3 | 13 | 31 | 2 | 8.5 | .256 |
| Minor | League Totals | 20-17 | 3.65 | 109 | 45 | 0 | 0 | 9 | 303.1 | 256 | 144 | 123 | 21 | 29 | 128 | 324 | 31 | 9.6 | .230 |

| SCH | ULFER'S PROFESSIONAL INJU | JRED LIST HISTORY |
|---------------------------------|---------------------------|-------------------|
| DATES | INJURY | LEVEL |
| Sentember 20-end of 2022 season | on Concussion | Triple-A St. Paul |



PERSONAL: Chance Thomas Leo Sisco...Twitter: @chance_sis12...Instagram: @chance_sisco...attended Santiago High School in Corona, CA...wife, Jordan.

RESIDES: Sarasota, FL

CAREER HIGHLIGHTS: Twins mark fourth organization (Baltimore - 2013-21, New York-NL - 2021, Seattle - 2022)...made major league debut on September 2, 2017 vs. Toronto...recorded first major league hit on September 14, 2017 at New York-AL...named Baltimore's number one prospect by Baseball America in 2017...named a 2017 International League Midseason All-Star...selected to the 2017 U.S. Team for the SiriusXM All-Star Futures Game in Miami...named a 2017 Organization All-Star by MiLB.com...named Baltimore's 2016 Brooks Robinson Minor League Player of the Year, and 2016 Eastern League Midseason and Postseason All-Star...named to the 2016 U.S. Team for the SiriusXM All-Star Futures Game in San Diego...named 2015 Orioles MiLB.com organizational All-Star...played in Arizona Fall League in 2015...won 2014 South Atlantic League batting title (.340) with Delmarva...named 2014 SAL Postseason All-Star.

POSTSEASON CAREER: Has never appeared at major league level.

2022.

- Signed a minor league contract with Seattle March 14 and played in spring training for Mariners before being released April 2.
- * Signed to minor league contract with Minnesota and reported to Triple-A St. Paul April 4.
- Played in just 10 games for the Saints from April 9-28, going 6-for-31 (.194) with five walks, two doubles, one home run and three RBI...
 caught seven games for St. Paul.
- * Placed on 7-day Injured List April 30 with left knee strain.
- * Had left knee lateral meniscus surgery May 9, ending his season.

2021: Began the season with Baltimore, appearing in 23 games and batting .154 (10-for-65) with four runs, two doubles, three RBI and six walks...optioned to Triple-A Norfolk May 31...designated for assignment June 18...claimed off waivers by New York-NL on June 25...appeared in five games with the Mets, batting .111 (1-for-9) with one run, one double, one RBI and one walk...appeared for both Triple-A Norfolk (BAL) and Triple-A Syracuse (NYM).

2020: Appeared on his second career Opening Day roster with Baltimore (2018, 2020)...hit by a team-leading six pitches, the seventh-most in the AL; hit by 27 pitches since his MLB debut, tied for the ninth-most in the AL during that span...ranked tied for second on the 0's with 17 walks and fourth with a .364 on-base percentage...drew a career-high three walks in his first start of the season July 26 at Boston...recorded his third career multi-extra-base hit game August 6 vs. Miami (2B and HR).

2019: Started the season with Triple-A Norfolk and was recalled on June 3; made his season debut June 5 at Texas, entering the game as a defensive replacement at catcher...appeared in 45 games with the Tides, batting, 292/.388/.530 (49-for-168) with 10 doubles, 10 home runs, 31 runs scored and 37 RBI...led Orioles minor leaguers in home runs at the time of his call up...named the International League Batter of the Week for the week ending May 6 after hitting .565 with five home runs and 18 RBI...threw out 6-of-34 (17.6%) potential base stealers for Norfolk...hit his first career Eutaw Street home run June 28 vs. Cleveland off of RHP Mike Clevinger...hit by nine pitches, tied for the second-most on the Orioles; has been hit by a combined 20 pitches in the past two seasons, the most on the O's...threw out 3-of-28 (10.7%) potential base stealers while with the Orioles.

2018: Went 3-for-3 in throwing out attempted base stealers April 21 vs. Cleveland; the first time an Orioles catcher had three catcher caught-stealing in a game since Matt Wieters also caught three August 25, 2012 vs. Toronto...stole home as part of a double steal May 12 vs. Tampa Bay (G1) for his first career stolen base; was the first Orioles catcher to steal home (since records began in 1974) and first Oriole to steal home for their first career stolen base since Cal Ripken, Jr. May 31, 1982 vs. Texas...hit by 11 pitches uning the season; led the Orioles and was tied for the 11th-most in the AL...recorded a career-high three RBI May 24 at Chicago-AL...threw out 5-for-37 (13.5%) would be base stealers while with Norfolk...entered 2018 ranked as the No. 3 prospect in the Orioles organization according to Baseball America.

2017: Non-roster invite during Spring Training with the Orioles...made his major league debut September 2 vs. Toronto, entering the game at catcher in the ninth inning (did not have an at-bat)...had his contract selected from Triple-A Norfolk Sept. 1...necorded his first major league his Espt. 1.4 at New York-AL, with a double in the seventh inning...slugged his first major league home run in the ninth inning of the same game...made his first major league start Sept. 24 vs. Tampa Bay as catcher, he went 1-for-4 with one home run, one run, and two RBI...named an International League Midseason All-Star..selected to the U.S. Team of the SiriusXM All-Star Futures Game in Miami...started and went 1-for-3 an RBI triple and one run...named a 2017 organizational All-Star by MiLB.com...entered 2017 ranked as the No. 1 Orioles prospect, the best hitter for average in the organization and having the "Best Strike-Zone Discipline" in the organization, according to Baseball America...also rated as the No. 57 overall prospect by Baseball America and as the No. 99 overall prospect by MLB.com.

CAREER HIGHS

Hits: 3, 6/28/19 vs. CLE RBI: 5, 6/28/19 vs. CLE

HR: 1, 16x, last 8/21/20 vs. BOS

GS: - -

CONTRACT STATUS: Signed thru 2023

SB: 1, 5/12/18 vs. TB

Hit-Streak: 4, 3x, last 8/1-6/20
WALK-OFF HITS/PA
None

MULTI-HR GAMES
None



2016: Named the Brooks Robinson Minor League Player of the Year, finishing second among qualifying Orioles minor league hitters with a .317 batting average...selected as an Eastern League Midseason and Postseason All-Star...ranked fourth in the Eastern League in batting average and first in the league in on-base percentage...following the regular season, selected to Baseball America's Double-A Minor League Classification All-Star Team...named to the U.S. Team of the SiriusXM All-Star Futures Game in San Diego...started and went 1-for-2 with a home run...named to Baseball America's All-Prospect Team for April after batting .321/.465/.411 (18-for-56) that month...entered the season ranked as the third-best Orioles prospect by Baseball America and Baseball Prospectus, and as the fifth-best Orioles prospect, according to MLB.com.

2015: Rated as the "Best Hitter for Average" and as having the "Best Strike-Zone Discipline" in the O's organization, according to Baseball America... named a Mil.B. com organizational All-Stat...rated by Baseball America following the season as the No. 10 prospect in the Carolina League...selected to Baseball America's Minor League Classification High-A All-Star Team...began the season with High-A Frederick...was the starting catcher for the Baysox in Game 5 of the Eastern League Championship Series against Reading (Bowie won the series, 3-2)...following the season, played for the Peoria Javelinas of the Arizona Fall League.

2014: Rated by Baseball America following the season as the Orioles No. 4 prospect, as the "Best Hitter for Average" in the Orioles system, the No. 18 prospect in the South Atlantic League, and as having the "Best Strike-Zone Judgement" in the SAL...selected by Baseball America to the Low Class-A All-Star Team...won the South Atlantic League batting title...broke the franchise record for batting average (.340), previously .320 by Richie Paz in 1998...led the SAL in OBP...named the Organizational Player of the Month for June...posted an 18-game hitting streak, June 30-July 18, the longest hitting streak by a Shorebird since 2005...finished a single shy of the cycle on Aug. 30...named to the SAL Postseason All-Star Team.

2013: After the season, named the No. 10 prospect in the Orioles system by Baseball America...hit his first professional home run on Aug. 24.

PROFESSIONAL: Originally selected by Baltimore in second round (61st overall) in 2013 First-Year Player Draft; signed by Mark Ralston...DFA'd by Orioles on June 18, 2021 and claimed off waivers by New York-NL on June 25, 2021...signed minor league contract with Seattle on March 14, 2022...released by Mariners organization on April 2, 2022 and signed with Minnesota on minor league contract on April 4, 2022.

| | | | | | SI | SCO | 'S P | LAY | NG | REC | OR | D | | | | | | | |
|-------|---------------|------|-----|------|-----|-----|------|-----|----|-----|----|----|----|-----|-----|----|----|------|-------|
| YEAR | TEAM | AVG | G | AB | R | Н | 2B | 3B | HR | RBI | SH | SF | НВ | BB | SO | SB | CS | OBP | OPS |
| 2013 | GCL Orioles | .371 | 31 | 97 | 15 | 36 | 4 | 1 | 1 | 11 | 0 | 1 | 3 | 17 | 21 | 1 | 1 | .475 | .939 |
| | Aberdeen | .200 | 2 | 5 | 1 | 1 | 0 | 0 | 0 | 0 | 0 | 0 | 0 | 1 | 2 | 0 | 0 | .333 | .533 |
| 2014 | Delmarva | .340 | 114 | 426 | 56 | 145 | 27 | 2 | 5 | 63 | 0 | 3 | 7 | 42 | 79 | 1 | 2 | .406 | .854 |
| 2015 | Frederick | .308 | 75 | 263 | 30 | 81 | 12 | 3 | 4 | 26 | 0 | 2 | 2 | 33 | 41 | 8 | 1 | .387 | .809 |
| | Bowie | .257 | 20 | 74 | 9 | 19 | 4 | 0 | 2 | 8 | 1 | 0 | 0 | 9 | 14 | 0 | 1 | .337 | .729 |
| 2016 | Bowie | .320 | 112 | 410 | 53 | 131 | 28 | 1 | 4 | 44 | 1 | 5 | 4 | 59 | 83 | 2 | 2 | .406 | .828 |
| | Norfolk | .250 | 4 | 16 | 4 | 4 | 0 | 0 | 2 | 7 | 0 | 0 | 0 | 2 | 5 | 0 | 0 | .333 | .958 |
| 2017 | Norfolk | .267 | 97 | 344 | 47 | 92 | 23 | 0 | 7 | 47 | 0 | 4 | 8 | 32 | 99 | 2 | 2 | .340 | .736 |
| | BALTIMORE | .333 | 10 | 18 | 3 | 6 | 2 | 0 | 2 | 4 | 0 | 0 | 1 | 3 | 7 | 0 | 0 | .455 | 1.232 |
| 2018 | Norfolk | .242 | 38 | 128 | 22 | 31 | 5 | 0 | 3 | 12 | 0 | 2 | 5 | 16 | 36 | 0 | 0 | .344 | .696 |
| | BALTIMORE | .181 | 63 | 160 | 13 | 29 | 8 | 0 | 2 | 16 | 0 | 0 | 11 | 13 | 66 | 1 | 0 | .288 | .557 |
| 2019 | Norfolk | .292 | 45 | 168 | 31 | 49 | 10 | 0 | 10 | 37 | 0 | 1 | 7 | 20 | 44 | 0 | 0 | .388 | .918 |
| | BALTIMORE | .210 | 59 | 167 | 29 | 35 | 7 | 0 | 8 | 20 | 0 | 0 | 9 | 22 | 61 | 0 | 1 | .333 | .729 |
| 2020 | BALTIMORE | .214 | 36 | 98 | 11 | 21 | 4 | 0 | 4 | 10 | 0 | 0 | 6 | 17 | 41 | 0 | 0 | .364 | .741 |
| 2021 | Norfolk | .205 | 12 | 44 | 7 | 9 | 3 | 0 | 1 | 4 | 0 | 0 | 1 | 7 | 17 | 0 | 0 | .327 | .668 |
| | BALTIMORE | .154 | 23 | 65 | 4 | 10 | 2 | 0 | 0 | 3 | 0 | 0 | 2 | 6 | 18 | 0 | 0 | .247 | .431 |
| | Syracuse | .198 | 34 | 106 | 15 | 21 | 6 | 1 | 5 | 14 | 0 | 0 | 4 | 12 | 26 | 0 | 0 | .303 | .718 |
| | NEW YORK-NL | .111 | 5 | 9 | 1 | 1 | 1 | 0 | 0 | 1 | 0 | 0 | 0 | 1 | 3 | 0 | 0 | .200 | .422 |
| 2022 | St. Paul | .194 | 10 | 31 | 4 | 6 | 2 | 0 | 1 | 3 | 0 | 1 | 0 | 5 | 10 | 0 | 0 | .297 | .652 |
| Minor | League Totals | .296 | 594 | 2112 | 294 | 625 | 124 | 8 | 45 | 276 | 2 | 19 | 41 | 255 | 477 | 14 | 9 | .380 | .806 |
| Major | League Totals | .197 | 196 | 517 | 61 | 102 | 24 | 0 | 16 | 54 | 0 | 0 | 29 | 62 | 196 | 1 | 1 | .317 | .654 |

| | SISCO'S CAREER FIELDING RECORD | | | | | | | | | | | | | | |
|------------|--------------------------------|-----|-----|----|---|------|----|----|--|--|--|--|--|--|--|
| POSITION | PCT | G | P0 | Α | E | TC | DP | PB | | | | | | | |
| Catcher | .992 | 168 | 135 | 52 | 9 | 1111 | 5 | 6 | | | | | | | |
| First Base | _ | 1 | 0 | 0 | 0 | 0 | 0 | _ | | | | | | | |
| Totals | .992 | 169 | 135 | 52 | 9 | 1111 | 5 | 6 | | | | | | | |

| SISCO'S | PROFESSIONAL INJURED | LIST HISTORY |
|-----------------------------|----------------------|-------------------|
| DATES | INJURY | LEVEL |
| April 30-end of 2022 season | Left Knee Strain | Triple-A St. Paul |
| April 25-May 7. 2014 | Left Ribcage Strain | Single-A Delmarva |

IF

H/W: 5-8/210 B/T: R/R
OPENING DAY AGE: 35
BORN: 12/17/1987 in Barranquilla, Colombia
RESIDES: Miami, FL

ACQUIRED: Signed as free agent, 2/23/23
M.L. SERVICE: 7 years, 81 days
OPTIONS USED: 2 of 3
CONTRACT STATUS: Signed thru 2023

PERSONAL: Donovan Solano Preciado...Twitter: @DonovanSolano17...Instagram: @dsolano17...wife, Laura... sons, Donovan and Enoc...father, Luis, was a pitcher in the Colombian baseball leagues...Donovan is one of two sons of Luis Solano and Myriam Preciado...his brother, Jhonatan was a catcher and played parts of three seasons in the Majors with Miami (2015) and Washington (2012-13).

CAREER HIGHLIGHTS: Twins mark seventh organization (St. Louis - 2005-11, Miami - 2012-15, New York-AL - 2016-17, Los Angeles-NL - 2018, San Francisco - 2019-21, Cincinnati - 2022)...in 2020 won the National League's Silver Slugger Award for second basemen...played for Colombia in the 2017 World Baseball Classic...became the 12th player from Colombia to play in the major leagues...made major league debut on May 21, 2012 vs. Colorado...first major league hit on May 22, 2012 vs. Colorado, off Josh Roenicke...hit his first career home run on September 25, 2012 at Atlanta (off Kris Medlen)...on August 1, 2019 at Citizens Bank Park produced a single off Jake Arrieta that was clocked at 109.6 miles per hour, at the time was the hardest hit batted ball in the Statcast Era...on September 21, 2016 at TB's Tropicana Field produced a two-run HR off Erasmo Ramírez that was clocked at 109.2 miles per hour, the hardest hit home run in the Statcast Era.

POSTSEASON CAREER: Has played in five career Postseason games, all coming in the 2021 NLDS against Los Angeles, while playing for San Francisco...went 0-for-8 with one RBI and three strikeouts, starting just Game 2.

2022:

- * Signed one-year contract with Cincinnati March 16.
- Missed first 67 games with a left hamstring strain suffered in a spring training game March 29... reinstated June 21 and made Reds debut in a start at third base.
- Placed on Paternity List from August 16-19.
- * Recorded 2,000th career at-bat in the seventh inning September 10 at Milwaukee, grounding out against Taylor Rogers.
- Recorded 100th career double September 20 vs. Boston, which included a season-high-tying three hits.
- * Missed five games from September 23-28 with an eye infection.
- Made 70 starts at four positions, including 25 at first base, 16 at third base, five at second base and 24 at designated hitter.
- Elected free agency on November 6...signed one-year contract with Minnesota February 23, just two days into official camp.

2021: For the Giants established career highs in doubles (17), homers (7) and walks (25)...made all 78 of his starts at second base...also made two appearances as a defensive replacement at short... missed 24 games in April and May while on the 10-day Injured List with a right calf strain...in August and September missed 21 games while on the Injured List...made his first Postseason roster...played in all five NLDS games vs. Los Angeles-NL.

2020: Made his fourth career Opening Day roster (first with Giants) and first since making Miami's OD roster in 2015...matched his career-high with four hits on July 30 vs. San Diego, with three of those

four knocks being a career-best three doubles...became the first Giant to have three-or-more doubles in a game since Buster Posey had three on September 29, 2017...recorded a career-best six RBI on September 1 at Colorado, going 4-for-6...had a career-best 17-game hit streak from July 25-August 15...earned his first career Silver Slugger Award...his .326 batting average was the fifth-best in the NL behind Juan Soto (.351), Feddie Freeman (.341), Marcell Ozuna (.338) and Trea Turner (.335)...also had a career-best .828 OPS...his 15 multi-hit games were tied with Wilmer Flores for the second-most on the team (Yastrzemski, 17)...started 46 games, making 39 starts at second base, five at third and two at shortstop...his 11 errors were the most of any NL player at any position and the second-most in MLB behind Boston's Rafael Devers (14)...Solano's 11 miscues were the most he's had in any season in his career...ranked ninth in the NL with batting with runners in scoring position, hitting .380 (19-for-50)...hit .350 (21-for-60) against left-handed pitching, the eighth-best mark in the NL...his .434 (23-for-53) average with two outs was the second-best mark in MLB behind CWS's Eloy Jimenez (.438).

DONNIE BARRELS

Solano believes the nickname came from Giants teammate Mike Yastrzemski who started calling him "Donnie Ballgame." Then, some teammates started asking how he got the barrel of the bat on the ball, and somehow the name became "Donnie Barrels."

2019: Was signed by the Giants to a minor league contract, December 17, 2018...on August 1, 2019 at Citizens Bank Park produced a single off Jake Arrieta that was clocked at 109.6 miles per hour, at the time was the hardest hit batted ball in the Statcast Era.

2018: Was signed by the Dodgers to a minor league contract, January 18.

2017: Played for Colombia in the 2017 World Baseball Classic.

2016: Was signed by the Yankees to a minor league contract, December 24, 2015...on September 21, 2016 at TB's Tropicana Field produced a 2-run HR off Erasmo Ramírez that was clocked at 109.2 miles per hour, at the time was the hardest hit home run in the Statcast era.

CAREER HIGHS

Hits: 4. 6x. last 9/1/20 at COL

RBI: 6, 9/1/20 at COL

HR: 2, 2x, last 8/4/19 at COL GS: --

SB: 2, 2x, last 9/7/12 at WAS **Hit-Streak**: 17, 7/25-8/15/20

WALK-OFF HITS/PA

10/2/12 vs. NYM (1B) 7/18/19 vs. NYM (1B) 8/25/20 vs. LAD (HR)

> 9/25/12 at ATL 8/4/19 at COL



MLB BATTING LEADERS BA SINCE 2019 ALL-STAR BREAK (MIN. 900 AB's) 1. Tim Anderson 318 2. Trea Turner 314

 1. IIIm Anderson
 318

 2. Trea Turner
 314

 3. Freddie Freeman
 311

 4. Luis Arraez
 309

 5. Xander Bogaerts
 306

 6. Donovan Solano
 302

2013: Placed on the 10-day Injured List from May 7-June 9, 2013 (strained left intercostal muscle).

2012: Made major league debut on May 21 vs. Colorado. became the 12th player from Colombia to play in the major leagues...his brother, catcher Jhonatan, became the 13th in a career that included stints with the Nationals (2012-2013) and Marlins (2015)...in 2015 for the Marlins they played together in the same game five times, including two starts...recorded first career hit on May 22 vs. Colorado, a single off Josh Roenicke...hit first career home run on September 25 at Atlanta, off Kris Medlen.

2011: Signed by Miami as a minor league free agent on November 22, 2011.

PROFESSIONAL: Signed by St. Louis as a non-drafted free agent on January 14, 2005.

| | | | | | SOL | AN | o's i | PLA' | YIN | G RE | COF | ₹D | | | | | | | |
|-------|-----------------------|------|------|------|---------------|------|---------|----------|-------------------|------|-----|----------|-------------|-----|-----|----|----|------|------|
| YEAR | TEAM | AVG | G | AB | R | Н | 2B | 3B | HR | RBI | SH | SF | НВ | BB | SO | SB | CS | OBP | OPS |
| 2005 | Johnson City | .262 | 45 | 145 | 27 | 38 | 4 | 0 | 0 | 11 | 1 | 1 | 3 | 14 | 22 | 3 | 2 | .337 | .627 |
| | New Jersey | .247 | 22 | 77 | 7 | 19 | 5 | 0 | 0 | 11 | 1 | 0 | 4 | 7 | 12 | 1 | 0 | .341 | .653 |
| 2006 | State College | .282 | 44 | 149 | 22 | 42 | 2 | 0 | 0 | 13 | 1 | 0 1 | 2 | 12 | 17 | 2 | 1 | .342 | .637 |
| 2007 | Quad Cities | .257 | 82 | 292 | 31 | 75 | 8 | 0 | 0 | 30 | 2 | 2 | 6 | 14 | 25 | 5 | 2 | .303 | .587 |
| | Palm Beach | .209 | 50 | 163 | 17 | 34 | 2 | 1 | 0 | 11 | 1 | 1 | 1 | 8 | 21 | 0 | 1 | .249 | .482 |
| 2008 | Palm Beach | .286 | 107 | 402 | 56 | 115 | 15 | 4 | 1 | 31 | 4 | 0 | 2 | 37 | 63 | 1 | 2 | .349 | .700 |
| | Springfield | .264 | 26 | 106 | 11 | 28 | 5 | 0 | 1 | 11 | 4 | 1 | 4 | 5 | 22 | 2 | 1 | .319 | .659 |
| 2009 | Springfield | .207 | 64 | 251 | 27 | 52 | 7 | 1 | 1 | 16 | 3 | 0 | 1 | 21 | 39 | 1 | 0 | .271 | .526 |
| | Memphis | .317 | 52 | 164 | 22 | 52 | 7 | 0 | 0 | 14 | 2 | 0 | 2 | 10 | 27 | 3 | 0 | .364 | .723 |
| 2010 | Memphis | .255 | 102 | 330 | 41 | 84 | 12 | 1 | 4 | 27 | 1 | 0 | 2 | 11 | 35 | 2 | 1 | .283 | .616 |
| 2011 | Springfield | .228 | 27 | 101 | 5 | 23 | 7 | 0 | 2 | 10 | 0 | 0 | 0 | 3 | 16 | 0 | 0 | .250 | .606 |
| | Memphis | .284 | 81 | 229 | 22 | 65 | 21 | 1 | 1 | 23 | 5 | 4 | 1 | 19 | 35 | 2 | 0 | .336 | .733 |
| 2012 | New Orleans | .262 | 36 | 141 | 14 | 37 | 7 | 1 | 0 | 14 | 4 | 1 | 4 | 10 | 27 | 4 | 0 | .327 | .653 |
| | MIAMI | .295 | 93 | 285 | 29 | 84 | 11 | 3 | 2 | 28 | 3 | 5 | 2 | 21 | 58 | 7 | 0 | .342 | .717 |
| 2013 | Jupiter | .429 | 4 | 14 | 0 | 6 | 1 | 0 | 0 | 1 | 0 | 0 | 0 | 0 | 2 | 0 | 0 | .429 | .929 |
| | New Orleans | .379 | 17 | 66 | 8 | 25 | 3 | 1 | 2 | 9 | 0 | 2 | 1 | 4 | 11 | 0 | 0 | .411 | .957 |
| | MIAMI | .249 | 102 | 361 | 33 | 90 | 13 | 1 | 3 | 34 | 2 | 2 | 7 | 23 | 57 | 3 | 1 | .305 | .621 |
| 2014 | New Orleans | .095 | 6 | 21 | 2 | 2 | 1 | 0 | 0 | 3 | 0 | 1 | 0 | 0 | 5 | 0 | 0 | .091 | .234 |
| | MIAMI | .252 | 111 | 310 | 26 | 78 | 11 | 1 | 3 | 28 | 7 | 1 | 3 | 19 | 61 | 1 | 2 | .300 | .623 |
| 2015 | New Orleans | .271 | 36 | 140 | 10 | 38 | 3 | 0 | 0 | 6 | 1 | 2 | 0 | 4 | 24 | 0 | 1 | .288 | .581 |
| | MIAMI | .189 | 55 | 90 | 6 | 17 | 3 | 1 | Ö | 7 | 1 | Ō | 2 | - 1 | 18 | Ö | Ō | .215 | .460 |
| 2016 | Scranton/Wilkes-Barre | 319 | 131 | 511 | 64 | 163 | 33 | 3 | 7 | 67 | 1 | 7 | 2 | 25 | 79 | 2 | 1 | .349 | .785 |
| 2010 | NEW YORK-AL | .227 | 9 | 22 | 5 | 5 | 2 | Ö | 1 | 2 | Ô | Ó | Ō | 1 | 3 | Ō | Ô | .261 | .715 |
| 2017 | Scranton/Wilkes-Barre | .282 | 99 | 373 | 44 | 105 | 29 | 0 | 4 | 48 | 1 | 3 | 4 | 24 | 60 | 1 | 0 | .329 | .721 |
| 2018 | AZL Dodgers | .440 | 8 | 25 | 3 | 11 | <u></u> | 0 | | 3 | 0 | <u>ў</u> | i. | 0 | 1 | 0 | 0 | .444 | .924 |
| 2010 | Oklahoma City | .319 | 81 | 314 | 38 | 100 | 21 | 1 | 4 | 43 | 0 | 6 | 4 | 16 | 40 | 4 | 1 | .353 | .783 |
| 2019 | Sacramento | .322 | 24 | 87 | 12 | 28 | 4 | 0 | 2 | 16 | 0 | 0 | <u>-</u> i- | 9 | 11 | 0 | 0 | .392 | .829 |
| 2010 | SAN FRANCISCO | .330 | 81 | 215 | 27 | 71 | 13 | 1 | 4 | 23 | Ö | 2 | 1 | 10 | 49 | Ö | 1 | .360 | .815 |
| 2020 | SAN FRANCISCO | .326 | 54 | 190 | 22 | 62 | 15 | <u>i</u> | 3 | 29 | 0 | <u>-</u> | 2 | 10 | 39 | 0 | i | .365 | .828 |
| 2021 | Sacramento | .375 | 5 | 16 | . | 6 | 1 | 0 | 0 | 2 | 0 | <u>i</u> | <u>=</u> | 0 | 5 | 0 | 0 | .421 | .859 |
| 2021 | SAN FRANCISCO | .280 | 101 | 307 | 35 | 86 | 17 | 0 | 7 | 31 | 1 | 4 | 7 | 25 | 58 | 2 | 0 | .344 | .748 |
| 2022 | Louisville | .345 | 9 | 29 | 2 | 10 | 4 | 0 | ····· <u>'</u> ·· | 3 | 0 | <u>7</u> | 2 | 2 | 4 | | 0 | .412 | .998 |
| LULL | CINCINNATI | .284 | 80 | 278 | 22 | 79 | 16 | 0 | 4 | 24 | O | 2 | 5 | 19 | 61 | O | 0 | .339 | .724 |
| Minor | League Totals | .279 | 1158 | 4146 | 488 | 1158 | 203 | 14 | 30 | 423 | 34 | 35 | 49 | 255 | 603 | 33 | 13 | .326 | .683 |
| | League Totals | .278 | _ | 2058 | 205 | 572 | 101 | 8 | 27 | 206 | 14 | 17 | 29 | 129 | 404 | 13 | 4 | .327 | .701 |
| majui | League Iotais | .210 | 000 | | | | | | | | | | | 123 | 404 | 13 | - | .321 | ./01 |
| | | | | | ANG | | DIVI | | | | | ECO | | | | | | | |
| YEAR | OPPONENT | AVG | G | AB | R | Н | 2B | 3B | HR | RBI | SH | SF | НВ | BB | SO | SB | CS | OBP | OPS |
| 2021 | Los Angeles-NL | .000 | 5 | 8 | 0 | 0 | 0 | 0 | 0 | 1 | 0 | 1 | 0 | 0 | 3 | 0 | 0 | .000 | .000 |
| | | | S | OLA | NO' | | ARE | ER | 113 | LDIN | | REC | ORD | | | | | | |
| POSIT | TON | PCT | | G | | | P0 | | Α | | E | | | TC | | DP | | | PB |

| | | SOLANO' | S CAREE | R FIELDI | NG REC | ORD | | |
|-------------|-------|---------|---------|----------|--------|------|-----|----|
| POSITION | PCT | G | P0 | Α | E | TC | DP | PB |
| Second Base | .984 | 416 | 669 | 1029 | 28 | 1726 | 226 | _ |
| Third Base | .921 | 49 | 25 | 68 | 8 | 101 | 6 | |
| Shortstop | .976 | 42 | 35 | 88 | 3 | 126 | 18 | _ |
| First Base | 1.000 | 26 | 194 | 19 | 0 | 213 | 25 | _ |
| Outfield | 1.000 | 10 | 13 | 0 | 0 | 13 | 0 | _ |
| Totals | .982 | 543 | 936 | 1204 | 39 | 2179 | 275 | |

| SOLANO'S P | PROFESSIONAL INJURED | LIST HISTORY |
|------------------------------|-------------------------|--------------------------------|
| DATES | INJURY | LEVEL |
| April 4-June 21, 2022 | Left Hamstring Strain | Cincinnati |
| April 22-May 18, 2021 | Right Calf Strain | San Francisco |
| August 26-September 16, 2021 | Right Calf Strain | San Francisco |
| May 23-July 15, 2018 | Right Quadriceps Strain | Triple-A Oklahoma City |
| April 27-May 26, 2017 | Right Calf Strain | Triple-A Scranton/Wilkes-Barre |
| May 6-June 8, 2013 | Left Intercostal Strain | Miami |
| August 24-end of 2010 season | Left Wrist Sprain | Triple-A Memphis |



PERSONAL: Elliot Sebastian Soto...attended Dundee-Crown High School in Carpentersville, IL...garnered Northwest Herald Player of the Year honors following his senior season at Dundee-Crown High School... notched a single-season record after turning in a .455 average his senior season...also holds career records for hits, triples and OBP to accompany All-Conference and All-Area honors for his sophomore, junior and senior seasons...played three seasons of college baseball at Creighton University in Omaha, NE, where he appeared in 50 of 58 games as a true freshman...received MVC All-Conference First Team honors and MVC All-Tournament Team recognition at shortstop as a sophomore after finishing second in the MVC in double plays (52) and assists (197), while leading the league in at-bats (239)...also ranked third in plate appearances (271) and laid down the second-most sacrifice bunts among Valley players (11)...led the team in hits (77), sac bunts (11) and stolen bases (13) as a sophomore.

RESIDES: Elain, IL

CAREER HIGHLIGHTS: Twins are sixth organization (Chicago-NL - 2010-15, '17, Miami - 2015-16, Colorado - 2018-19, Los Angeles-AL - 2020, Los Angeles-NL - 2021)...spent one game with Minnesota in June 2022 but did not appear...spent majority of minor league career as infielder, mostly shortstop (750 games) and second base (153 games)...made major league debut September 25, 2020 with Angels...collected first major league hit September 26, 2020 at Los Angeles-NL, a single off the Dodgers' Tony Gonsolin...named Triple-A Albuquerque's 2019 Defensive Player of the Year...was 2011 Midwest League Midseason All-Star.

CAREER HIGHS
Hits: 2, 9/26/20 at LAD
RBI: -HR: -GS: -SB: -Hit-Streak: 1, 9/26/20
WALK-OFF HITS/PA
None
MULTI-HR GAMES
None

CONTRACT STATUS: Signed thru 2023

POSTSEASON CAREER: Has never appeared at major league level.

2022-

- Began season with Triple-A St. Paul and spent nearly all season there.
- * Recorded at least one RBI in four-straight games (8 total RBI) from April 29-May 5.
- * Hit safely in season-long 12-straight games from April 27-May 12.
- Contract selected by Twins June 13 and spent one game with Minnesota on the bench...designated for release or assignment June 14 and was outrighted back to St. Paul where he finished the season.
- Tied minor league career-high with four hits June 25 at Buffalo.
- * Tied Saints franchise record and set a career-high with four walks August 28 at lowa.
- * Doubled in career-high-tying three-straight games with Saints from September 7-9.

2021: Spent entire season with Triple-A Oklahoma City (Los Angles-NL) after signing a minor league contract January 6...placed on 7-day IL with a left hamstring strain; reinstated June 11...placed on IL again July 5 with a left thumb contusion; played in three games on rehab assignment with AZL Dodgers and reinstated September 2...played all 52 games (49 starts) with OKC at shortstop.

2020: Had his contract selected by Los Angeles-AL September 22 and made his major league debut September 25, replacing SS Andrelton Simmons who opted out of the remainder of the season...collected first major league hit September 26 and capped the day going 2-for-3 with a double, walk and two runs scored.

2019: Posted minor league career highs in runs (79), hits (125), total bases (197), doubles (22), triples (10), home runs (10), RBI (50), stolen bases (8), slugging (.480) and OPS (.860) to accompany a .305 average across 112 games with Triple-A Albuquerque (Colorado)...recorded first career multi-home run game April 8, going 3-for-4 with a pair of homers and four RBI...logged a 16-game hitting streak from July 11 to Aug. 1...elected free agency November 4 and signed a minor league contract with the Angels December 23...tabbed as Triple-A Albuquerque's 2019 Defensive Player of the Year, committing just 13 errors across 108 games at shortstop (86 G), second base (4 G) and third base (19 G) for a .967 fielding percentage.

2018: Slashed .286/.347/.382 with 10 doubles, five triples, a home run and 28 RBI in 81 games with Triple-A Albuquerque (Colorado)...combine to hit .330 between June and July, totaling five doubles, a pair of triples and nine RBI in 35 games...turned in a 4-for-5 performance July 19 vs. El Paso...signed by Acereros del Norte of the Mexican League January 18 before signing a minor league contract with Colorado March 19.

2017: Spent the season with Triple-A lowa after signing a minor league contract with Chicago-NL December 14, 2016...placed on the 7-day Injured List April 6 and was later activated May 11 before landing back on the shelf May 29 until June 5.

2016: Made his Triple-A New Orleans (Miami) debut onApril 18...logged the majority of his innings at second base (36 G) and turned in a .973 fielding percentage (4 E/149 TC) across 270.2 innings...also saw time at shortstop (11 G) and third base (10 G)...placed on the 7-day Injured List April 9 and reactivated April 18...served an additional stint on the IL from July 7 to August 14...elected free agency on November 7 and signed a minor league contract with Chicago (NL) on Dec. 14.

2015: Split the season between Chicago (NL) and Miami's Double-A affiliates after being traded to Miami with RHP Ivan Pineyro on July 31 in exchange for RHP Dan Haren...slashed a combined .256/.366/.292 with 11 doubles, a pair of triples, 26 RBI and a career-high 69 walks across 120 games for Double-A Tennessee (88 G) and Jacksonville (32 G).

- 2014: Made his Triple-A debut while splitting the season between Double-A Tennessee (40 G) and Triple-A lowa (29 G) in the Chicago-NL system, hitting a combined .244 (59-for-242) with 12 doubles, a home run and 23 RBI across 69 games...began the season Tennessee and was promoted to lowa August 1 and spent the balance of the season hitting .241 (26-for-108) with four doubles, a home run and 11 RBI in 29 games as an I-Cub.
- 2013: Split the season between High-A Daytona (39 G) and Double-A Tennessee (45 G) in the Chicago-NL system, totaling a .219 average (56-for-256) with 10 doubles, a pair of home runs and 24 RBI over 84 games...launched his first professional home run on June 24 with Tennessee... began the season with Tennessee before landing on the 7-day Injured List April 11.
- 2012: Made his Southern League debut April 5 and spent the balance of the season amassing a .220 average (46-for-209) with five doubles, four triples and 15 RBI across 82 games with Double-A Tennessee (Chicago-NL)...sent to High-A Daytona on July 16 and hit .231 (6-for-26) with a pair of doubles and one RBI in nine games...recalled to Tennessee on August 11...placed on the 7-day Injured List August 31 and reactivated September 4.
- 2011: Spent the majority of his first, full professional season with Low-A Peoria...selected as a 2011 Midwest League Midseason All-Star with Peoria...ascended to High-A Daytona August 3...placed on the 7-day Injured List June 3 with a hamstring injury.
- 2010: Began his professional career playing 55 games across three levels of the Cubs' minor league system.

PROFESSIONAL: Signed as minor league free agent with Twins on February 16, 2022...previously played in five organizations: Chicago-NL (2015, '17), Miami (2015-16), Colorado (2018-19), Los Angeles-AL (2020), Los Angeles-NL (2021)...drafted by the Minnesota Twins in the 13th round of the 2007 First-Year Player Draft out of Dundee-Crown High School (Carpentersville, IL) but did not sign...originally selected by Chicago-NL in 15th round of 2010 First-Year Player Draft; signed by scout Ty Nichols (Cubs).

| | | | | | SC | TO' | S PI | .AYI | NG | REC | ORD |) | | | | | | | |
|-------|----------------|------|------|------|-----|-----|------|------|----|-----|-----|----|----|-----|-----|----|----|------|-------|
| YEAR | TEAM | AVG | G | AB | R | Н | 2B | 3B | HR | RBI | SH | SF | HB | BB | SO | SB | CS | OBP | OPS |
| 2010 | AZL Cubs | .375 | 4 | 16 | 3 | 6 | 0 | 0 | 0 | 1 | 1 | 0 | 0 | 0 | 2 | 2 | 0 | .375 | .750 |
| | Boise | .271 | 48 | 181 | 24 | 49 | 10 | 1 | 0 | 21 | 2 | 1 | 3 | 9 | 31 | 5 | 0 | .314 | .651 |
| | Peoria | .111 | 3 | 9 | 1 | 1 | 0 | 0 | 0 | 0 | 0 | 0 | 1 | 1 | 1 | 0 | 0 | .273 | .384 |
| 2011 | Peoria | .261 | 87 | 318 | 35 | 83 | 11 | 1 | 0 | 24 | 11 | 2 | 6 | 17 | 58 | 4 | 7 | .309 | .611 |
| | Daytona | .309 | 25 | 81 | 14 | 25 | 2 | 0 | 0 | 5 | 4 | 1 | 1 | 4 | 12 | 1 | 0 | .345 | .678 |
| 2012 | Daytona | .231 | 9 | 26 | 3 | 6 | 2 | 0 | 0 | 1 | 0 | 0 | 0 | 2 | 2 | 0 | 1 | .286 | .593 |
| | Tennessee | .220 | 82 | 209 | 16 | 46 | 5 | 4 | 0 | 15 | 5 | 2 | 1 | 27 | 45 | 2 | 3 | .310 | .592 |
| 2013 | Daytona | .244 | 39 | 135 | 14 | 33 | 8 | 0 | 0 | 18 | 2 | 5 | 3 | 17 | 24 | 2 | 1 | .331 | .635 |
| | Tennessee | .190 | 45 | 121 | 12 | 23 | 2 | 0 | 2 | 6 | 2 | 0 | 0 | 13 | 26 | 1 | 2 | .269 | .525 |
| 2014 | Tennessee | .246 | 40 | 134 | 14 | 33 | 8 | 0 | 0 | 12 | 2 | 0 | 0 | 21 | 21 | 3 | 0 | .348 | .654 |
| | lowa | .241 | 29 | 108 | 13 | 26 | 4 | 0 | 1 | 11 | 0 | 3 | 0 | 8 | 21 | 1 | 0 | .286 | .591 |
| 2015 | Tennessee | .275 | 88 | 306 | 47 | 84 | 10 | 1 | 0 | 18 | 9 | 0 | 2 | 55 | 58 | 5 | 4 | .388 | .702 |
| | Jacksonville | .204 | 32 | 108 | 12 | 22 | 1 | 1 | 0 | 8 | 1 | 1 | 1 | 14 | 24 | 2 | 1 | .298 | .530 |
| 2016 | New Orleans | .241 | 62 | 158 | 22 | 38 | 4 | 1 | 1 | 12 | 3 | 0 | 1 | 28 | 36 | 3 | 0 | .358 | .656 |
| 2017 | lowa | .238 | 81 | 244 | 28 | 58 | 15 | 2 | 2 | 29 | . 7 | 5 | 1 | 26 | 49 | 5 | 2 | .308 | .648 |
| 2018 | Albuquerque | .286 | 81 | 238 | 33 | 68 | 10 | 5 | 1 | 28 | 3 | 3 | 0 | 24 | 41 | 2 | 1 | .347 | .730 |
| 2019 | Albuquerque | .305 | 112 | 410 | 79 | 125 | 22 | 10 | 10 | 50 | 2 | 1 | 5 | 45 | 91 | 8 | 5 | .380 | .860 |
| 2020 | LOS ANGELES-AL | .333 | 3 | 6 | 2 | 2 | 1 | 0 | 0 | 0 | 0 | 0 | 0 | 1 | 1 | 0 | 0 | .429 | .929 |
| 2021 | AZL Dodgers | .500 | 3 | 8 | 1 | 4 | 0 | 1 | 0 | 1 | 0 | 0 | 0 | 1 | 3 | 0 | 0 | .556 | 1.306 |
| | Oklahoma City | .230 | 54 | 174 | 23 | 40 | 9 | 0 | 0 | 15 | 1 | 1 | 3 | 19 | 41 | 3 | 1 | .315 | .596 |
| 2022 | St. Paul | .223 | 92 | 301 | 48 | 67 | 20 | 2 | 4 | 32 | 0 | 0 | 3 | 40 | 77 | 9 | 1 | .320 | .662 |
| Minor | League Totals | .255 | 1017 | 3285 | 442 | 837 | 143 | 29 | 21 | 307 | 55 | 25 | 31 | 371 | 663 | 58 | 29 | .334 | .669 |
| Major | League Totals | .333 | 3 | 6 | 2 | 2 | 1 | 0 | 0 | 0 | 0 | 0 | 0 | 1 | 1 | 0 | 0 | .429 | .929 |

| | SOTO'S CAREER FIELDING RECORD | | | | | | | | | | | | | | |
|-------------|-------------------------------|---|----|---|---|----|----|----|--|--|--|--|--|--|--|
| POSITION | PCT | G | P0 | Α | E | TC | DP | PB | | | | | | | |
| Shortstop | 1.000 | 2 | 2 | 5 | 0 | 7 | 2 | | | | | | | | |
| Second Base | 1.000 | 1 | 1 | 1 | 0 | 2 | 0 | _ | | | | | | | |
| Totals | 1.000 | 3 | 3 | 6 | 0 | 9 | 2 | | | | | | | | |

| SOTO'S | PROFESSIONAL INJURED L | IST HISTORY |
|------------------------------|---------------------------|------------------------|
| DATES | INJURY | LEVEL |
| September 17-25, 2022 | Concussion | Triple-A St. Paul |
| July 5-September 2, 2021 | Left Thumb Contusion | Triple-A Oklahoma City |
| June 2-11, 2021 | Left Hamstring Strain | Triple-A Oklahoma City |
| May 3-10, 2019 | Right Hamstring Strain | Triple-A Albuquerque |
| August 3-13, 2018 | Right Shin Bruise | Triple-A Albuquerque |
| May 28-June 5, 2017 | Right Groin Strain | Triple-A lowa |
| April 6-May 11, 2017 | Right Knee Injury | Triple-A lowa |
| June 16-25, 2015 | Right Shoulder Tendinitis | Double-A Tennessee |
| | | Double-A Tennessee |
| April 9-20, 2013 | Left Thumb Sprain | Double-A Tennessee |
| August 28-end of 2012 season | Right Ankle Sprain | Double-A Tennessee |
| July 29-August 11, 2012 | Left Hamstring Strain | Single-A Daytona |
| June 3-11 2011 | Right Hamstring Strain | Single-A Peoria |



PERSONAL: Brock Allen Stewart...Twitter: @Brock_A_Stewart...Instagram: @brockstew15...graduated from Normal West (IL) High School where he was an All-Conference and All-State selection as senior...set a school record with a .506 average as a junior...father, Jeff, is a former baseball coach at Illinois State and currently serves as a pro scout for Tampa Bay...played four years of college ball at Illinois State, where he pitched and also played infield during his career...made just 12 pitching appearances in college (1 start), appearing one game as a sophomore and 11 (1 start) as a senior, going 3-2 with a 2.36 ERA and limiting opponents to a .198 batting average...combined to hit .266 with 11 homers and 82 RBI in 123 collegiate games.

RESIDES: Charlotte, NC

CAREER HIGHLIGHTS: Twins are fourth organization (Los Angeles-NL - 2014-20, '21; Toronto - 2019; Chicago-NL - 2020)...had Tommy John surgery on right elbow in May 2021...in 2016, became the first Dodger since Hideo Nomo in 1995 to begin the year in Single-A and start in a major league geme in the same season...made major league debut June 29, 2016 at Milwaukee...named the Dodgers' 2016 Branch Rickey Minor League Pitcher of the Year...named a 2016 Texas League Midseason All-Star and a Baseball America minor league All-Star...named 2016 Dodgers MilB.com organizational All-Star and Staff Choice for Best Starting Pitcher in organization...drafted by Dodgers in 2014 as an infielder from Illinois State University, but also pitched, played outfield, third base and second base for the Redbirds.

CAREER HIGHS

CONTRACT STATUS: Signed thru 2023

IP: 5.1, 8/12/19 vs. TEX
SO: 8, 8/28/16 vs. CHC
Walks: 4, 3x, last 9/2/17 at SD
CG: - Low-Hit CG: - -



Win-Streak: 4, 8/17/19-present

POSTSEASON CAREER: Has never appeared at major league level.

2022:

- Signed minor league contract with Minnesota July 14 after spending first half of season recovering from Tommy John surgery on right elbow in May 2021.
- * Began season with FCL Twins and made first appearance August 23.
- Transferred to High-A Fort Myers August 26 where he made three appearances for the Mighty Mussels from August 26-September 2.
- * Transferred to Triple-A St. Paul September 5 where he spent rest of season.
- Made seven appearances for Saints in September, going 0-1, 6.14 ERA (7.1 IP, 5 ER) with one walk and 11 strikeouts...each of final four appearances were scoreless (4.0 IP).

2021: Signed minor league contract with Los Angeles-NL but did not pitch after having Tommy John surgery performed on right elbow...became free agent in November.

2020: Selected by Chicago-NL in minor league phase of Rule 5 Draft December 12, 2019...released by Cubs organization May 28 and did not pitch in affiliated baseball in season due to shortened major league season and cancellation of minor league season (COVID-19).

2019: Appeared in 13 major league contests between the Dodgers and Blue Jays, going 4-0 with a 9.82 ERA (25.2 IP, 28 ER)...claimed off waivers by Toronto July 31...pitched a career-high 5.1 innings in relief August 12 vs. Texas...allowed three runs on five hits...earned the win in Toronto's 19-4 victory...went 3-0 with a 3.14 ERA (14.1 IP, 5 ER) in his first three outings with the Blue Jays from August 7-24...also appeared in 19 games between Triple-A Oklahoma City in the Dodgers system and Triple-A Buffalo in the Blue Jays organization.

2018: Appeared in nine games (2 starts) in the majors for the Dodgers, going 0-1 with a 6.11 ERA (17.2 IP, 12 ER) and striking out 14 batters against nine walks...spent the remainder of the season with the Triple-A Oklahoma City Dodgers, making 19 starts with an ERA of 2.99 (96.1 IP, 32 ER)...struck out 80 batters against 29 walks while holding hitters to a .232 average...effective against left-handed batters, holding them to a .184 average in 19 games with Oklahoma City...ended the season on the 40-mar orster after landing on the 60-day IL with a right oblique strain.

2017: Appeared in 17 games (4 starts) over five stints with the Dodgers, collecting one save, posting a 3.41 ERA (34.1 IP, 13 ER) and striking out 29 batters against 19 walks in 34.1 innings...held hitters to a .226 average and was effective against hitters from both sides of the plate, limiting righties to a .217 mark and holding lefties to a .236 average...as a starter he posted a 5.27 ERA (13.2 IP, 8 ER) in four starts, while recording a save and posting a 2.18 ERA (20.2 IP, 5 ER) in 13 relief appearances...picked up his first big league save June 20 against New York-NL, pitching 3.0 scoreless innings with four strikeouts and a walk...made a combined six starts with High -A Rancho Cucamonga and Triple-A Oklahoma City, going 0-2 with a 4.08 ERA (17.2 IP, 8 ER) and struck out 26 batters against four walks in 17.2 innings...started the season on the 10-day Injured List (March 30) with right shoulder tendinitis and was transferred to the 60-day IL May 29...reinstated from the IL June 7.

2016: Made major league debut after beginning the season with High-A Rancho Cucamonga in the Dodgers' system...became the first Dodger since Hideo Nomo in 1995 to begin the year in Single-A and start in a major league game in the same season...made major league debut June 29 at Milwaukee in a start, allowing five runs on eight hits in 5.0 innings pitched, with two walks and seven strikeouts...earned first major league win September 7 vs. Arizona, allowing one run on five hits in 5.0 innings pitched...named the Dodgers' 2016 Branch Rickey Minor League Pitcher of the Year after combining to go 9-4 with a 1.79 ERA, a .200 opponent batting average and a 0.88 WHIP in 21 starts at Rancho Cucamonga, Double-A Tulsa and Triple-A Oklahoma City...named a Texas League Midseason All-Star and a Baseball America minor league All-Star...named Dodgers MiLB.com organizational All-Star and Staff Choice for Best Starting Pitcher in organization.

2015: Went a combined 4-6 with a 4.46 ERA (101.0 IP, 50 ER) in 25 games (19 starts) between Low-A Great Lakes and High-A Rancho Cucamonga.

2014: Made his pro debut with Rookie-Ogden, going 3-2 with a 3.41 ERA (34.1 IP, 13 ER) in 17 appearances...named MiLB.com Pioneer League Player of the Month in August while with Ogden.

PROFESSIONAL: Originally selected by the New York-NL out of high school in the 40th round of the 2010 draft, but did not sign...selected by Los Angeles-NL in sixth round of 2014 First-Year Player Draft; signed by scout Chet Sergo...claimed off waivers by Toronto July 31, 2019...outrighted off Blue Jays roster October 30, 2019...selected by Chicago-NL in minor league phase of Rule 5 draft December 12, 2019 but released by Cubs May 28, 2020...on December 11, 2020, signed minor league contract with the Dodgers organization...signed two-year minor league contract with Twins on July 14, 2022.

| | STEWART'S PITCHING RECORD YEAR CLUB W-L ERA G GS CG SHO SV IP H R ER HR HB BB SO WP K/9 BAA | | | | | | | | | | | | | | | | | | |
|--------|--|-------|-------|-----|----|----|-----|------|-----------|---------|-----|-----|----|----|-----|-----|----|------|------|
| YEAR | CLUB | W-L | ERA | G | GS | CG | SHO | SV | IP | Н | R | ER | HR | HB | BB | SO | WP | K/9 | BAA |
| 2014 | Ogden | 3-2 | 3.41 | 17 | 1 | 0 | 0 | 3 | 34.1 | 36 | 20 | 13 | 1 | 2 | 17 | 45 | 10 | 11.8 | .259 |
| 2015 | Great Lakes | 2-2 | 2.84 | 7 | 7 | 0 | 0 | 0 | 38.0 | 38 | 13 | 12 | 4 | 1 | 6 | 38 | 4 | 9.0 | .262 |
| | Rancho Cucamonga | a 2-4 | 5.43 | 18 | 12 | 0 | 0 | 0 | 63.0 | 75 | 39 | 38 | 6 | 4 | 18 | 65 | 3 | 9.3 | .291 |
| 2016 | Rancho Cucamonga | a 2-0 | 0.82 | 2 | 2 | 0 | 0 | 0 | 11.0 | 5 | 1 | 1 | 0 | 0 | 2 | 10 | 1 | 8.2 | .135 |
| | Tulsa | 3-4 | 1.37 | 10 | 10 | 1 | 0 | 0 | 59.1 | 41 | 12 | 9 | 0 | 2 | 11 | 65 | 1 | 9.9 | .196 |
| | Oklahoma City | 4-0 | 2.49 | 9 | 9 | 0 | 0 | 0 | 50.2 | 41 | 14 | 14 | 4 | 0 | 6 | 54 | 0 | 9.6 | .217 |
| | LOS ANGELES-NL | 2-2 | 5.79 | 7 | 5 | 0 | 0 | 0 | 28.0 | 33 | 18 | 18 | 7 | 0 | 12 | 25 | 0 | 8.0 | .292 |
| 2017 | Rancho Cucamonga | a 0-1 | 54.00 | 1 | 1 | 0 | 0 | 0 | 0.1 | 3 | 3 | 2 | 0 | 0 | 1 | 1 | 1 | 27.0 | .600 |
| | Oklahoma City | 0-1 | 3.12 | 5 | 5 | 0 | 0 | 0 | 17.1 | 19 | 6 | 6 | 2 | 1 | 3 | 25 | 0 | 13.0 | .279 |
| | LOS ANGELES-NL | 0-0 | 3.41 | 17 | 4 | 0 | 0 | 1 | 34.1 | 28 | 18 | 13 | 4 | 1 | 19 | 29 | 0 | 7.6 | .226 |
| 2018 | Oklahoma City | 3-3 | 2.99 | 19 | 19 | 0 | 0 | 0 | 96.1 | 83 | 34 | 32 | 7 | 2 | 29 | 80 | 2 | 7.5 | .232 |
| | LOS ANGELES-NL | 0-1 | 6.11 | 9 | 2 | 0 | 0 | 0 | 17.2 | 23 | 15 | 12 | 4 | 2 | 9 | 14 | 1 | 7.1 | .303 |
| 2019 | Oklahoma City | 5-7 | 7.34 | 17 | 16 | 0 | 0 | 0 | 76.0 | 97 | 67 | 62 | 19 | 9 | 40 | 67 | 7 | 7.9 | .310 |
| | LOS ANGELES-NL | 0-0 | 18.00 | 3 | 0 | 0 | 0 | 0 | 4.0 | 9 | 8 | 8 | 2 | 0 | 2 | 3 | 1 | 6.8 | .529 |
| | Buffalo | 1-1 | 7.56 | 2 | 1 | 0 | 0 | 0 | 8.1 | 13 | 7 | 7 | 3 | 1 | 3 | 6 | 0 | 6.5 | .371 |
| | TORONTO | 4-0 | 8.31 | 10 | 0 | 0 | 0 | 0 | 21.2 | 28 | 21 | 20 | 9 | 3 | 6 | 16 | 1 | 6.6 | .304 |
| 2020 | Chicago (Ind) | 1-1 | 3.38 | 6 | 3 | 0 | 0 | 0 | 21.1 | 22 | 8 | 8 | 2 | 3 | 4 | 23 | 1 | 9.7 | |
| 2021 | Oklahoma City | | | | | | IN | JURE | D - DID N | IOT PIT | СН | | | | | | | | |
| 2022 | GCL Twins | 0-1 | 9.00 | 1 | 1 | 0 | 0 | 0 | 2.0 | 3 | 2 | 2 | 0 | 0 | 0 | 2 | 0 | 9.0 | .333 |
| | Fort Myers | 0-0 | 9.64 | 3 | 1 | 0 | 0 | 0 | 4.2 | 3 | 5 | 5 | 2 | 1 | 3 | 3 | 2 | 5.8 | .188 |
| | St. Paul | 0-1 | 6.14 | 7 | 0 | 0 | 0 | 0 | 7.1 | 9 | 6 | 5 | 2 | 1 | 1 | 11 | 1 | 13.5 | .290 |
| Minor | League Totals | 25-27 | 3.99 | 118 | 85 | 1 | 0 | 3 | 468.2 | 466 | 229 | 208 | 50 | 24 | 140 | 472 | 32 | 9.1 | .257 |
| | can League Totals | 4-0 | 8.31 | 10 | 0 | 0 | 0 | 0 | 21.2 | 28 | 21 | 20 | 9 | 3 | 6 | 16 | 1 | 6.6 | .304 |
| Nation | nal League Totals | 2-3 | 5.46 | 36 | 11 | 0 | 0 | 1 | 84.0 | 93 | 59 | 51 | 17 | 3 | 42 | 71 | 2 | 7.6 | .282 |
| Major | League Totals | 6-3 | 6.05 | 46 | 11 | 0 | 0 | 1 | 105.2 | 121 | 80 | 71 | 26 | 6 | 48 | 87 | 3 | 7.4 | .287 |

| | S' | TEWART | 'S CARE | ER FIELD | ING REC | ORD | | |
|----------|------|--------|---------|----------|---------|-----|----|----|
| POSITION | PCT | G | P0 | Α | E | TC | DP | PB |
| Pitcher | .917 | 46 | 1 | 10 | 1 | 12 | 1 | |

| STEWART | S PROFESSIONAL INJURED LIS | T HISTORY |
|--------------------------------|---------------------------------------|---------------------------|
| DATES | INJURY | LEVEL |
| May 6-end of 2021 season | Right UCL Injury/"Tommy John" Surgery | Triple-A Oklahoma City |
| May 20-June 10, 2019 | Left Calf Bruise | Triple-A Oklahoma City |
| September 2-end of 2018 season | Right Oblique Strain | Los Angeles-NL |
| March 30-June 7, 2017 | Right Shoulder Tendinitis | Los Angeles-NL |
| July 9-17, 2015 | Left Quad Strain | Single-A Rancho Cucamonga |

QUALIFYING NUMBERS

To qualify for the batting championship, a player must have a minimum of 502 plate appearances or 3.1 plate appearances-pernumber of his team's games.

To qualify for the ERA title a pitcher must have at least 162.0 innings pitched.

To qualify for the fielding championship, a player must have the highest percentage at his position and

- (1) a catcher must have played in at least 81 games.
- (2) an infielder or outfielder must have played in at least 108 games.
- (3) a pitcher must have at least 162.0 innings pitched.

PERSONAL: Michael Anthony Taylor...Twitter: @Taylor_Michael3...Instagram: @mataylor03...wife, Brianna... daughter, Naomi Mae...graduated from Westminster Academy in Fort Lauderdale, FL in 2009.

RESIDES: Boca Raton, FL

CAREER HIGHLIGHTS: 2019 World Series Champion with Washington...leads all MLB outfielders in defensive runs saved since 2020 with 36...2021 American League Rawlings Gold Glove Award® winner...in 2021, led all centerfielders with 11 outfield assists, which ranked fifth among all American League outfielders; led major league centerfielders with 19 defensive runs saved (FanGraphs), 15 outs above average and 14 runs prevented (Baseball Savant)...his 19 defensive runs saved were second among all players at any position, behind only Houston shortstop Carlos Correa (21)...selected to 2014 SiriusXM All-Star Futures Game at Target Field...has six career leadoff home runs: April 10, 2015 at Philadelphia; July 4, 2015 vs. San Francisco; April 15, 2016 at Philadelphia; April 29, 2016 at St. Louis; June 19, 2016 at San Diego, and August 28, 2022 vs. San Diego...made major league debut on August 12, 2014 at Citi Field...recorded first major league hit on August 12, 2014 at New York-NL, singling off Rafael Montero...hit first career home run on August 12, 2014 at New York-NL (off Carlos Torres)...Nationals Mil.B.com organizational All-Star in 2013 and 2014...Carolina League Postseason All-Star in 2013

POSTSEASON CAREER: 2019 World Series Champion with Washington...has hit .316 (12-for-38) with four home runs, 10 RBI, seven runs scored, a .395 on-base percentage and a 1.027 OPS in 16 career Postseason games...his four Postseason home runs are fifth-most in Nationals/Expos history, while his 10 Postseason RBI are tied for fifth with Bryce Harper and Adam Eaton...2019. Appeared in eight of Washington's 17 Postseason games, batting .333 (7-for-21) with two homers, two RBI and four runs scored...hit a solo shot in Game 2 of the NLCS at St. Louis off Adam Wainwright, putting the Nationals on the board in the third inning...also homered in Game 2 of the World Series at Houston, providing the final tally in Washington's 12-3 triumph...2017: Homered twice in the NLDS vs. the Cubs, hitting a grand slam off Wade Davis in Game 4 and a three-run shot off Kyle Hendricks in Game 5...his slam was the first in the franchise's Postseason history, while his four RBI in both games tied the franchise postseason record, which was surpassed by Anthony Rendon (5 RBI) in Game 6 of the 2019 World Series...2016: Appeared in three games of the NLDS vs. the Los Angeles Dodgers, but did

Hits: 4, 4x, last 9/8/17 vs. PHI
RBI: 5, 9/8/17 vs. PHI
HR: 2, 2x, last 6/24/17 vs. CIN
GS: 2, last 9/8/17 vs. PHI
SB: 4, 6/17/18 at TOR
Hit-Streak: 13, 6/2-22/18
WALK-OFF HITS/PA
9/4/15 vs. ATL (HR)
5/22/18 vs. SD (2B)
9/11/20 vs. ATL (1B)
7/28/21 vs. CWS (1B)
7/8/22 vs. CLE (1B)
MULTI-HR GAMES
6/19/16 at SD
6/24/17 vs. CIN

MLB FIELDING LEADERS

DRS AMONG OF'S SINCE 2020

1. Michael A. Taylor

3. Byron Buxton

Monkie Betts

Kyle Tucker

2. Joev Gallo

CAREER HIGHS

CONTRACT STATUS: Signed thru 2023

2022

not start...struck out in his only two at-bats.

- Appeared in 124 games for the Royals after missing 13 games while on the Injured List from May 19-June 3...played in 123 games (114 starts) in centerfield and made one start as the designated hitter.
- Recorded a .990 fielding percentage as a centerfielder and collected eight outfield assists, which ranked tied for third among all major league centerfielders, trailing only Myles Straw (12) and Cedric Mullins (9)...per FanGraphs, his 19 defensive runs saved matched Daulton Varsho for the most among all outfielders in 2022...his 38 defensive runs saved over the last two seasons lead all outfielders, well ahead of Kyle Tucker, who is second with 23.
- Batted .338 (46-for-136) in his first 44 games at Kauffman Stadium through August 7, which ranked as the fourth-highest home batting average in baseball over that stretch (min. 120 AB), trailing Paul Goldschmidt (.365), Jose Altuve (.341) and Nico Hoerner (.340).
- Was reinstated from the 10-day Injured List on June 3 after missing 14 games, and from June 4 through the end of the month, he batted a team-best .329 (24-for-73), which was the 11th-highest mark in the AL and was his best average in any single month of his career (min. 65 AB).
- Over three months from May 1-July 31, he slashed .300/.357/.432 (58-for-192) over 57 games, with 13 extra-base hits (6 doubles, 2 triples, 5 HR), 23 RBI and 24 runs scored...from August 1 through the end of the season, his batting average dropped to just .220 (38-for-173) over his final 50 games.
- # Had a pair of eight-game on-base streaks within the first two months of the season, from April 21-May 1 (.375 OBP) and May 9-16 (.364 OBP).
- Matched a career high with 35 walks (also 2015 with the Nationals) and recorded six games with multiple walks, his most in a single season.
- * Recorded his fifth career walk-off hit on July 8 vs. Cleveland and second with the Royals...his game-winning single also marked his 26th career RBI in the ninth inning-or-later and the seventh that gave his team the lead.
- Made first career pitching appearance with a scoreless eighth inning and a two-run ninth in a loss to Cleveland on July 9, becoming the first Royals position player to pitch in a game since Hanser Alberto recorded one out on the mound on April 20, 2021 vs. Tampa Bay...was just the fourth Royals position player to record six outs in a game, joining Joe Simpson (Sept. 5, 1983), Bill Pecota (June 24, 1991) and David Howard (April 12, 1994)...also became the first Royals position player to record two strikeouts in a pitching appearance, as the previous 19 players combined for four strikeouts.

29

- # Hit his sixth career leadoff HR on August 28 vs. the Padres (off Sean Manaea), his first in more than six years, since June 19, 2016 off Drew Pomeranz in San Diego (with Washington)...also had an RBI single and a two-run single to mark his first multi-RBI game since July 25, while snapping a 4-for-36 skid...marked his third career game with at least four RBI.
- Tied for fourth in the AL with 24 infield hits, which was topped only by Amed Rosario (30), Xander Bogaerts (27) and Steven Kwan (27).
- Acquired by Minnesota via trade with the Royals on January 23, in exchange for minor league right-handed pitcher Steven Cruz and lefthanded pitcher Evan Sisk.

2021: Appeared in a career-high 142 games in his first season with Kansas City after signing as a free agent on Dec. 1, 2020...avoided the Injured List for the entire season, only missing two stints in September while being placed on the Family Medical Emergency List from Sept. 12-17 and 24-28...won his first career Rawlings Gold Glove Award, the first Royals centerfielder to earn the honor since Willie Wilson in 1980...led all centerfielders with 11 outfield assists, which ranked fifth among all American League outfielders...led major league centerfielders with 19 defensive runs saved (FanGraphs), 15 outs above average and 14 runs prevented (Baseball Savant)...his 19 defensive runs saved were second among all players at any position, behind only Houston shortstop Carlos Correa (21)...he ranked third among American League centerfielders with a .992 fielding percentage, being charged with just three errors in 365 total chances...his career-best 11 outfield assists were the most by a Royals center fielder since Melky Cabrera had 13 in 2011...set career highs in games, runs (58), hits (118), sacrifice flies (5) and hit-by-pitches (5), while tying his career best in sacrifice hits (2)...had two outfield assists on Opening Day vs. Texas, throwing out a pair of runners at the plate...it was his third career game with two outfield assists (also April 6, 2016 and June 19, 2017)...hit a solo homer off Texas' Taylor Hearn to become the first Royal to homer on Opening Day since Lucas Duda on March 29, 2018 vs. the White Sox...in the second game on April 3, he hit a 458-foot solo home run in the fifth, becoming the fourth Royal in history to homer in each of the first two team games of the year, following Amos Otis (1977), Clint Hurdle (1981) and Whit Merrifield (2021)...at 111.4 mph, it was his hardest-hit homer in the Statcast Era (since 2015) and his second-longest homer during that span, trailing only a 493-foot shot off Yohan Flande Aug. 20, 2015 at Colorado...added a two-run double in the sixth inning on April 3, marking a franchise-record six RBI in the club's first two games, matching Whit Merrifield, who also had six RBI through two games...he became the 17th player since 1901 to record a home run and three RBI in each of his team's first two games and the second player to do it in 2021, joining Eric Hosmer, who homered and had three RBI in each of San Diego's first two games...agreed to a two-year contract extension to remain in Kansas City through the 2023 season on Sept. 29.

2020: Appeared in 38 games with Washington, making 23 starts - eight in leftfield, eight in centerfield and seven in rightfield...committed just one error in 64 chances (.984 fielding percentage), marking the third-straight season he was charged with exactly one miscue...despite hitting a career-low .196 (18-for-92), slugged .424 as 11 of his 18 hits went for extra bases...that included slugging .453 over his final 21 games (Aug. 31- end of season), with four doubles, three homers and 11 RBI...went 9-for-30 (.300) with two outs, which included seven two-out RBI...homered in his first game of the season, hitting a solo shot vs. the Yankees (off Luis Avilán) on July 25...drove in a season-high three runs in the second game of a doubleheader on Sept. 4 at Atlanta, which included a two-run double and an RBI single...collected his third career walk-off hit, driving in the deciding tally on Sept. 11 vs. Atlanta in the 12th inning of an 8-7 triumph...signed by the Royals on Dec. 1 as a major league free agent.

2019: Limited to just 53 games, opening the year on the Injured List (sprained left knee/hip) and being optioned to Double-A Harrisburg on June 27... recalled to the majors on Sept. 1...opened the year 3-for-his-first-29 (.103), before hitting in eight of his next 10 games with a plate appearance, going 10-for-26 (.385) with four doubles between May 7-26...went just 3-for-20 (.150) in June, before being optioned.

2018: Played in 134 games, his most in three seasons and ranked seventh in the National League in stolen bases (24)...charged with just one error in 239 chances as his .996 fielding percentage ranked tied for second among qualifying NL outfielders, behind only Colorado's Charlie Blackmon (.997)...batted .349 (22-for-63) with five doubles, a homer and 10 RBI during the month of June, which was the highest average of his career in a single month (min. 15 PA)...his June average ranked tied for fifth in the National League...recorded a career-best 13-game hitting streak (June 2-22), going 18-for-43 (.419) with four doubles and a homer during that stretch...tied for the longest streak by a National in 2018...collected his second career walk-off hit on May 22 vs. San Diego, doubling home the winning run in the ninth inning off Matt Strahm...established a career high with four stolen bases on June 17 at Toronto, matching the franchise record...became the second player to collect four steals in a game with the Nationals, joining Trea Turner, who did it twice in 2017.

2017: Set career highs in doubles (23), homers (19) and triples (3), playing in 118 games...also posted a career-best 30 multi-hit games...named a finalist for a Rawlings Gold Glove, tying for second among NL centerfielders with a then-career high eight assists...from April 29, when he became the regular centerfielder taking over for an injured Adam Eaton, to the end of the season, he slashed .280/.331/.508 (106-for-378) with 23 doubles, three triples, 19 homers and 52 RBI...opened the season 2-for-21 (.095)...collected his second career multi-homer game on June 24 vs. Cincinnati, going 4-for-5 with a double, two homers (two-run shot, solo) and three RBI...it also marked his third game with four hits...missed five weeks of action, going on the Injured List with a right oblique strain on July 7...reinstated on Aug. 13, after a 14-day rehab assignment with Double-A Harrisburg... hit the first inside-the-park grand slam in Nationals history on Sept. 8 vs. Philadelphia off Jake Thompson...marked his first inside-the-park homer and second career slam.

2016: Made Washington's Opening Day roster for the second-straight season, but was limited to just 76 games, being optioned to Triple-A Syracuse twice...clubbed a team-high three leadoff home runs: April 15 at Philadelphia off Jeremy Hellickson, April 29 at St. Louis off Mike Leake and June 19 at San Diego off Drew Pomeranz...had a career day on June 19 at San Diego, going 4-for-4 with two homers and a double and also collected a stolen base.

2015: Played in a then-career-high 138 games in his first full season with the Nationals...tied for first among NL rookies in stolen bases (16) and outfield assists (6), while he was fourth in RBI (63), tied for seventh in homers (14), seventh in walks (35) and eighth in hits (108)...clubbed a pair of leadoff home runs: April 10 at Philadelphia (off Jerome Williams) and July 4 vs. San Francisco (off Madison Bumgarner), the first two leadoff homers of his career...slugged his first walk-off blast on Sept. 4 vs. Atlanta in the 10th inning as a pinch hitter, marking the first pinch-hit walk-off homer in Nationals history...hit a go-ahead grand slam in the ninth inning of a May 13 comeback win at Arizona, after entering the game in the seventh in place of Bryce Harper (ejected)...entered the year as the No. 2 prospect in the Nationals system, according to Baseball America... also ranked as the No. 6 prospect entering 2014.

2014: Made his big league debut on Aug. 12 at Citi Field...recorded his first hit (single off Rafael Montero) in the second inning and first home run (2-run shot off Carlos Torres) in the sixth...spent a majority of the season at Harrisburg, but also played 12 games at Triple-A Syracuse...among Nats minor league players, ranked fourth in batting average (.304), second in homers (23) and third in steals (37)...played in SiriusXM All-Star Futures Game at Target Field for U.S. Team...named Eastern League Rookie of the Year...named Eastern League Midseason and Postseason All-Star...named Puerto Rican Winter League All-Star...named MiLB.com organizational All-Star.

2013: Ranked second in the Nationals system with 41 doubles, 58 extra-base hits, 87 RBI and 51 steals...swiped a career-high 51 bags in 58 attempts (87.9% success rate), trailing only Billy Burns (74 steals)...named Carolina League Postseason All-Star...named MiLB.com organizational All-Star.

2011: Played primarily in the outfield, after being drafted as a shortstop and spending his first professional season in the infield.

PROFESSIONAL: Originally selected by Washington in sixth round of 2009 First-Year Player Draft; signed by scout Tony Arango...signed by Kansas City as free agent on December 1, 2020...signed two-year contract extension with Kansas City on September 29, 2021...traded by Royals to Minnesota on January 23, 2023, in exchange for minor league right-handed pitcher Steven Cruz and left-handed pitcher Evan Sisk.

| | | | | | <u>TAY</u> | LOF | <u> </u> | PLA | YIN | G RE | COR | D | | | | | | | |
|--|--|---|--|--|--|--------------------------------------|---|-----------------------------------|--|-------------------------------|---|-------------------------------|----------------------------------|--|--------------------|--|-------------------------|--|---|
| /EAR | TEAM | AVG | G | AB | R | Н | 2B | 3B | HR | RBI | SH | SF | НВ | BB | SO | SB | CS | OBP | OP: |
| 010 | GCL Nationals | .195 | 38 | 128 | 14 | 25 | 4 | 3 | 1 | 12 | 1 | 5 | 1 | 14 | 31 | 1 | 2 | .270 | .567 |
| | Hagerstown | .231 | 5 | 13 | 0 | 3 | 1 | 0 | 0 | 1 | 0 | 0 | 1 | 1 | 2 | 0 | 0 | .333 | .641 |
| 011 | Hagerstown | .253 | 126 | 442 | 64 | 112 | 26 | 7 | 13 | 68 | 4 | 4 | 6 | 32 | 120 | 23 | 12 | .310 | .742 |
|)12 | Potomac | .242 | 109 | 384 | 51 | 93 | 33 | 2 | 3 | 37 | 3 | 1 | 3 | 40 | 113 | 19 | 9 | .318 | .680 |
| 113 | Potomac | .263 | 133 | 509 | 79 | 134 | 41 | 6 | 10 | 87 | 2 | 7 | 8 | 55 | 131 | 51 | 7 | .340 | .767 |
|)14 | Harrisburg | .313 | 98 | 384 | 74 | 120 | 17 | 2 | 22 | 61 | 2 | 1 | 4 | 50 | 130 | 34 | 8 | .396 | .936 |
| | Syracuse | .227 | 12 | 44 | 7 | 10 | 3 | 1 | 1 | 3 | 1 | 0 | 0 | 7 | 14 | 3 | 1 | .333 | .742 |
| | WASHINGTON | .205 | 17 | 39 | 5 | 8 | 3 | Ô | 1 | 5 | Ô | Ö | 1 | 3 | 17 | Ö | 2 | .279 | .638 |
| 015 | Syracuse | .385 | 8 | 26 | 4 | 10 | 1 | 0 | i | 4 | 1 | | | 4 | 10 | 2 | 1 | .452 | .990 |
| 113 | WASHINGTON | .229 | 138 | 472 | 49 | 108 | 15 | 2 | 14 | 63 | 1 | 2 | 1 | 35 | 158 | 16 | 3 | .282 | .641 |
| 016 | Syracuse | .205 | 31 | 117 | 17 | 24 | 5 | <u>4</u> | 1 | 9 | 0 | 2 | <u>!</u> | 12 | 33 | 7 | <u>3</u> | .285 | .57 |
| 110 | • | .203 | | 221 | | 51 | | 0 | 7 | | 0 | | 1 | | 77 | | 3 | .279 | |
| | WASHINGTON | | 76 | | 28 | | 11 | | | 16 | | 1 | | 14 | | 14 | | | .654 |
|)17 | Potomac | .158 | 6 | 19 | 2 | 3 | 0 | 0 | 0 | 0 | 0 | 0 | 0 | 2 | 7 | 1 | 0 | .238 | .396 |
| | Harrisburg | .154 | 6 | 26 | 3 | 4 | 2 | 0 | 1 | 4 | 0 | 0 | 0 | 2 | 8 | 3 | 0 | .214 | .561 |
| | WASHINGTON | .271 | 118 | 399 | 55 | 108 | 23 | 3 | 19 | 53 | 1 | 2 | 1 | 29 | 137 | 17 | | .320 | .80 |
| 18 | WASHINGTON | .227 | 134 | 353 | 46 | 80 | 22 | 3 | 6 | 28 | 2 | 0 | 1 | 29 | 116 | 24 | 6 | .287 | .64 |
| 119 | Harrisburg | .248 | 57 | 218 | 36 | 54 | 16 | 2 | 9 | 35 | 0 | 3 | 1 | 25 | 69 | 10 | 6 | .324 | .78 |
| | WASHINGTON | .250 | 53 | 88 | 10 | 22 | 7 | 0 | 1 | 3 | 2 | 0 | 0 | 7 | 34 | 6 | 0 | .305 | .66 |
| 20 | WASHINGTON | .196 | 38 | 92 | 11 | 18 | 6 | 0 | 5 | 16 | 0 | 0 | 1 | 6 | 27 | 0 | 0 | .253 | .670 |
| 21 | KANSAS CITY | .244 | 142 | 483 | 58 | 118 | 16 | 1 | 12 | 54 | 2 | 5 | 5 | 33 | 144 | 14 | 7 | .297 | .65 |
|)22 | Omaha | .250 | 2 | 8 | 1 | 2 | 0 | 0 | 0 | 2 | 0 | 0 | 0 | 1 | 2 | 0 | 0 | .333 | .583 |
| | KANSAS CITY | .254 | 124 | 414 | 49 | 105 | 10 | 3 | 9 | 43 | 2 | 3 | 2 | 35 | 109 | 4 | 2 | .313 | .670 |
| inor | League Totals | .256 | 631 | 2318 | 352 | 594 | 149 | 24 | 62 | 323 | 14 | 22 | 25 | 245 | 670 | 154 | 47 | .331 | .75 |
| | League Totals | .241 | 840 | 2561 | 311 | 618 | 113 | 12 | 74 | 281 | 10 | 13 | 13 | 191 | 819 | 95 | 30 | .296 | .67 |
| | _ | | | - | AVI | ΔDI | S W | шь | CAI |) D E | RECO | D.D. | | | | | | | |
| AR | OPPONENT | AVG | G | AB | A T L | H | 2B | 3B | HR | RBI | SH | SF | НВ | BB | SO | SB | CS | OBP | OPS |
| 016 | Milwaukee | .000 | 1 | 0 | 1 | 0 | 0 | 0 | 0 | 0 | 0 | 0 | 1 | 0 | 0 | 0 | 0 | 1.000 | 1.000 |
| 110 | WIIIWaukee | .000 | 1 | | | | | | | | | | | U | U | U | U | 1.000 | 1.000 |
| | | | | TAY | LOR | | | SION | | RIE | | COL | | | | | | | |
| AR | OPPONENT | AVG | G | AB | R | Н | 2B | 3B | HR | RBI | SH | SF | HB | BB | SO | SB | CS | OBP | OP: |
|)16 | Los Angeles-NL | .000 | 3 | 2 | 0 | 0 | 0 | 0 | 0 | 0 | 0 | 0 | 0 | 0 | 2 | 0 | 0 | .000 | .000 |
|)17 | Chicago-NL | .333 | 5 | 15 | 3 | 5 | 0 | 0 | 2 | 8 | 0 | 0 | 0 | 3 | 4 | 0 | 0 | .444 | 1.178 |
| 019 | Los Angeles-NL | .333 | 4 | 12 | 1 | 4 | 0 | 0 | 0 | 0 | 0 | 0 | 0 | 1 | 3 | 0 | 0 | .385 | .718 |
| íld C | ard Totals | .310 | 12 | 29 | 4 | 9 | 0 | 0 | 2 | 8 | 0 | 0 | 0 | 4 | 9 | 0 | 0 | .394 | .911 |
| | | TAY | LOF | r's i | EA(| GUE | CH | AMP | ION | SHII | P SE | RIE | S R | ECO | RD | | | | |
| AR | OPPONENT | AVG | G | AB | R | Н | 2B | | | | | | | | | | | | |
| | | | | | | | | 3B | HR | RBI | | SF | НВ | BB | SO | SB | CS | OBP | OPS |
| 119 | St. Louis | .250 | | | 1 | | | 3B | HR 1 | RBI 1 | SH | SF | HB | BB | SO | SB | CS 0 | .250 | |
| 119 | St. Louis | .250 | 2 | 8 | 1 | 2 | 0 | 0 | 1 | 1 | SH 0 | 0 | 0 | BB 0 | SO 4 | SB 0 | CS 0 | .250 | _ |
| | | | 2 | 8 TA | 1 /LO | | 0 | 0 RLD | 1 SEI | 1 RIES | SH 0 | 0 COR | 0 D | 0 | 4 | 0 | 0 | .250 | .87 |
| AR | OPPONENT | AVG | 2 G | TA AB | 1 /LO R | 2 R'S H | 0 WO 2B | 0 RLD 3B | 1 SEI HR | 1 Ries Rbi | SH 0 REC SH | 0 CORI | 0 D HB | 0 BB | 4 S0 | 0 SB | 0 CS | .250 OBP | .875 OP |
| AR | | | 2 | 8 TA AB | 1 /LO R 1 | 2 R'S H | 0 WO 2B 0 | 0 RLD 3B 0 | 1 SEI HR | 1 RIES RBI | SH 0 RE(SH 0 | 0 SF 0 | 0 D | 0 | 4 | 0 | 0 | .250 | .87: OP |
| EAR 019 | OPPONENT Houston | AVG 1.000 | 2 G | 8 TA AB 1 | 1 YLO R 1 | 2 R'S H 1 | 0 WO 2B 0 | 0 RLD 3B 0 | 1 SEI HR 1 | 1 RIES RBI 1 G R | SH 0 REC SH 0 | 0 SF 0 | 0 HB 0 | 0 BB 0 | SO 0 | 0 SB 0 | 0 CS 0 | .250 OBP 1.000 | .875 OP : 5.000 |
| 19 AR | OPPONENT Houston | AVG 1.000 W-L | 2 G 1 | 8 TA AB 1 G | 1 YLO R 1 GS | 2 R'S H 1 OR' | 0 WO 2B 0 'S P SH | 0 3B 0 ITC SV | SEI HR 1 HIN IP | I RIES RBI 1 G RI | SH 0 SH 0 SH 0 ECO | 0 SF 0 RD ER | 0 HB 0 HR | 0 BB 0 | 4 SO 0 | 0 SB 0 | 0 CS 0 | .250 OBP 1.000 | .875 OP: 5.000 |
| 19 2AR | OPPONENT Houston | AVG 1.000 | 2 G 1 ERA 9.00 | 8 TA AB 1 G 1 | 1 R 1 AYL GS 0 | 2 R'S H 1 OR CG 0 | 0 2B 0 S P SH 0 | 0 3B 0 ITC SV | 1 HIN IP 2.0 | RIES RBI 1 G RI H | SH 0 SH 0 FCO R 2 | 0 SF 0 RD ER 2 | 0 HB 0 HR | 0 BB 0 HB | SO 0 | 0 SB 0 | 0 CS 0 | .250 OBP 1.000 | .875 OP: 5.000 |
| EAR 019 EAR 022 | OPPONENT Houston CLUB Kansas City | AVG 1.000 W-L 0-0 | 2 G 1 ERA 9.00 | 8 TA AB 1 T G 1 | 1 R 1 AYL GS 0 | 2 R'S H 1 CG 0 | 0 2B 0 S P SH 0 | 0 3B 0 ITC SV | 1 HIN IP 2.0 | RIES RBI 1 G RI H | SH 0 SH 0 SH 0 ECO | 0 SF 0 RD ER 2 | 0 HB 0 HR 1 | 0 BB 0 HB | 4 SO 0 | 0 SB 0 | 0 CS 0 | .250 OBP 1.000 K/9 9.0 | .879 OP 9 5.000 BA 4 |
| EAR 019 EAR 022 | OPPONENT Houston CLUB Kansas City | AVG 1.000 W-L 0-0 | 2 G 1 ERA 9.00 | 8 TA AB 1 T G 1 AYL G | I YLO R 1 AYL GS 0 | 2 R'S H 1 CG 0 | 0 2B 0 S P SH 0 ARE | 0 3B 0 ITC SV | I HR 1 HIN IP 2.0 | RIES RBI 1 G RI H | SH 0 SH 0 SH 0 ECO R 2 | OR SF O ER 2 | 0 HB 0 HR 1 | 0 BB 0 HB 0 | 4 SO 0 | 0 SB 0 SO 2 DP | 0 CS 0 | .250 OBP 1.000 K/9 9.0 | OP: .875 OP: 5.000 BAA .455 |
| EAR 019 EAR 022 OSIT | OPPONENT Houston CLUB Kansas City ION | AVG 1.000 W-L 0-0 PCT .990 | 2 G 1 ERA 9.00 | 8 TA AB 1 T G 1 | I YLO R 1 AYL GS 0 | 2 R'S H 1 CG 0 | 0 2B 0 S P SH 0 | 0 3B 0 ITC SV | 1 SE HR 1 IP 2.0 | RIES RBI 1 G RI H | SH 0 SH 0 SH 0 ECO R 2 | OR SF O ER 2 | 0 HB 0 HR 1 | 0 BB 0 HB | 4 SO 0 | 0 SB 0 SO 2 | 0 CS 0 | .250 OBP 1.000 K/9 9.0 | .879 OP 9 5.000 BA 4 |
| EAR 019 EAR 022 OSIT utfie | OPPONENT Houston CLUB Kansas City ION | AVG 1.000 W-L 0-0 | 2 G 1 ERA 9.00 | 8 TA AB 1 T G 1 AYL G | I YLO R 1 AYL GS 0 | 2 R'S H 1 CG 0 | 0 2B 0 S P SH 0 ARE | 0 3B 0 ITC SV | 1 HR 1 HIN IP 2.0 A 46 0 | RIES RBI 1 G RI H | SH 0 SH 0 SH 0 ECO R 2 | OR SF O ER 2 | 0 HB 0 HR 1 | 0 BB 0 HB 0 TC 1747 0 | 4 SO 0 | 0 SB 0 SO 2 DP | 0 CS 0 | .250 OBP 1.000 K/9 9.0 | .875 OP: 5.000 BAA .455 |
| EAR D19 EAR D22 DSIT | OPPONENT Houston CLUB Kansas City ION Id | ## AVG 1.000 W-L | 2 G 1 ERA 9.00 | 8 TA AB 1 T G 1 AYL G 769 | I YLO R 1 AYL GS 0 | 2 R'S H 1 CG 0 S C/ | 0 2B 0 S P SH 0 ARE PO 684 0 0 | 0 3B 0 ITC SV | 1 HR 1 P 2.0 A 46 0 2 | RIES RBI 1 G RI H | SH 0 SH 0 FCO R 2 FCO 17 0 0 0 | 0 SF 0 RD ER 2 | 0 HB 0 HR 1 | 0 BB 0 HB 0 TC 1747 0 2 | 4 SO 0 | 0 SB 0 SO 2 DP 8 0 0 | 0 CS 0 | .250 OBP 1.000 K/9 9.0 | .875 OP: 5.000 BAA .455 |
| EAR D19 EAR D22 OSIT utfie rst B | OPPONENT Houston CLUB Kansas City ION Id Dase | AVG 1.000 W-L 0-0 PCT .990 .000 | 2 G 1 ERA 9.00 | 8 TA AB 1 T G 1 AYL G 769 | I YLO R 1 AYL GS 0 | 2 R'S H 1 CG 0 S C/ | 0 2B 0 S P SH 0 ARE P0 684 0 | 0 3B 0 ITC SV | 1 HR 1 HIN IP 2.0 A 46 0 | RIES RBI 1 G RI H | SH 0 SRE(SH 0 ECO R 2 SIG R 17 0 | 0 SF 0 RD ER 2 | 0 HB 0 HR 1 | 0 BB 0 HB 0 TC 1747 0 | 4 SO 0 | 0 SB 0 SO 2 DP 8 0 | 0 CS 0 | .250 0BP 1.000 K/9 9.0 | .875 OP: 5.000 BAA .455 |
| EAR D19 EAR D22 OSIT utfie rst B | OPPONENT Houston CLUB Kansas City ION Id Dase | ## AVG 1.000 W-L 0-0 PCT | 2 G 1 ERA 9.00 | 8 TA AB 1 T G 1 AYL G 769 1 1 771 | I YLO R 1 GS 0 OR'S | 2 R'S H 1 CG 0 S C/ | 0 2B 0 S P SH 0 ARE PO 684 0 0 684 | ORLD 3B 0 ITC SV 0 ER F | 1 HIN IP 2.0 A 46 0 2 48 | 1 RIES RBI 1 G RI H 5 | SH 0 SREC SH 0 ECO R 2 IG R 17 0 0 17 | 0 SF 0 RD ER 2 | 0 HB 0 PRD | 0 BB 0 HB 0 1747 0 2 1749 | 4 SO 0 BB 2 | 0 SB 0 SO 2 DP 8 0 0 | 0 CS 0 | .250 0BP 1.000 K/9 9.0 | .879 5.000 BAA .459 |
| EAR D19 EAR D22 OSIT utfie rst B | OPPONENT Houston CLUB Kansas City ION Id Dase | ## AVG 1.000 W-L | 2 G 1 ERA 9.00 | 8 TA AB 1 T G 1 AYL G 769 1 1 771 | I YLO R 1 GS 0 OR'S | 2 R'S H 1 CG 0 S C/ | 0 2B 0 S P SH 0 ARE PO 684 0 0 684 | ORLD 3B 0 ITC SV 0 ER F | 1 HIN IP 2.0 A 46 0 2 48 | 1 RIES RBI 1 G RI H 5 | SH 0 SH 0 FCO R 2 FCO 17 0 0 0 | 0 SF 0 RD ER 2 | 0 HB 0 PRD | 0 BB 0 HB 0 TC 1747 0 2 | 80 0 8B 2 | 0 SB 0 SO 2 DP 8 0 0 | 0 CS 0 | .250 0BP 1.000 K/9 9.0 | .87: OP 5.00: BAI .45: PB |
| EAR 19 22 DSIT utfie rst E | OPPONENT Houston CLUB Kansas City ION Id Base | PCT .990 .000 1.000 TAYL | 2 G 1 ERA 9.00 T | 8 TA AB 1 T G 1 AYL 6 769 1 777 | ROF | 2 R'S H 1 CG 0 S CA 1 1 TFES: | 0 2B 0 SP SH 0 ARE PO 684 0 0 684 | ORLD 3B 0 ITCI SV 0 ER F | 1 SEI HR 1 HIN IP 2.0 46 0 2 48 IN. | RIES RBI 1 G RI H 5 | SH 0 S REC SH 0 ECO R 2 17 0 0 17 ED I | OCOR SF O ER 2 | 0 HB 0 HR 1 HI | 0 BB 0 0 TC 1747 0 2 1749 ST C LEVE | 80 0 8B 2 | 0 SB 0 SO 2 DP 8 0 0 | 0 CS 0 WP 0 | .250 OBP 1.000 K/9 9.0 | .875 OPS 5.000 BAAA .455 |
| EAR 019 EAR 022 OSIT utfie tche otals | OPPONENT Houston CLUB Kansas City ION Id Jase r 9-June 3, 2022 | ## AVE 1.000 W-L 0-0 PCT .990 .000 .1.000 .990 | 2 G 1 1 ERA 9.00 T. | 8 TAN AB 1 TG 6 1 TO 1 | TLO R 1 CAYL GS 0 OR! | 2 R'S H 1 CG 0 SCA 1 INJUR COVID | 0 2B 0 2S P SH 0 ARE PO 684 0 0 684 | 0 RLD 3B 0 ITCI SV 0 ER F | 1 SEI HR 1 HIN IP 2.0 A 46 0 2 48 | 1 RIES RBI 1 G R H 5 | SH 0 SH 0 FECO R 2 17 0 0 17 FED L | OCOR SF O ER 2 | 0 HB 0 HR 1 DRD | 0 BB 0 HB 0 TC 1747 0 2 1749 ST C LEVE | SO 0 BB 2 DRY | 0 SB 0 2 DP 8 0 0 | 0 CS 0 WP 0 | .250 OBP 1.000 K/9 9.0 | .875 |
| Iarch | OPPONENT Houston CLUB Kansas City ION Id Base | PCT 990 .000 .990 TAYL | 2 G 1 ERA 9.00 T, | 8 TAN AB 1 TG G 1 AYLL G 769 1 1 777 TS P | 1 (LO R 1 CS S O | 2 R'S H 1 CG 0 1 Injury COVID Sprain | 0 WO 2B 0 SH 0 ARE PO 6884 0 0 6884 Y | 0 RLD 3B 0 ITC SV 0 ER F | 1 SEI HR 1 HIN IP 2.0 A 46 0 2 48 IN Hip | 1 RIES RBI 1 G R H 5 DIN | SH 0 0 SH 0 0 FC 0 17 17 17 17 17 17 17 17 17 17 17 17 17 | OCOR SF ORD ER 2 | 0 HB 0 HR 1 | 0 BB 0 HB 0 TC 1747 0 2 1749 STCCLEVEKansWasi | SO 0 BB 2 DRY | 0 SB 0 2 DP 8 0 0 8 8 | 0 CS 0 WP 0 | .250 OBP 1.000 K/9 9.0 | .875 OP: 5.000 BAAA .455 |



PERSONAL: Caleb John Thielbar (pronounced THEEL-bar)...Twitter: @cthielbar56...wife, Carissa is an assistant basketball coach at South Dakota State University in Brookings, SD...couple has a son, Joshua...2005 graduate of Randolph (MN) High School...2009 graduate of South Dakota State University with a degree in Wildlife and Fisheries Management...went 13-16, 5.79 ERA (196.0 IP, 126 ER) with 60 walks and 152 strikeouts in 49 career games (29 starts) for the Jackrabbits from 2006-09...went 5-8, 5.44 ERA (87.2 IP, 53 ER) with 31 walks and 100 strikeouts in 22 games (12 starts) during his senior season in 2009...ended career as the Jackrabbits all-time leader in starts (44) and innings pitched (274.0), and ranked second in strikeouts (196)...enjoys hunting in South Dakota in spare time and offseason...went on Twins Winter Caravan in 2023, visiting Hitchcock and Brookings, SD, and Luverne and Mankato, MN... participated in 2023 TwinsFest at Target Field in January.

RESIDES: Brookings, SD

CAREER HIGHLIGHTS: Is one of 32 Minnesota natives to play for the Twins...was one of three Minnesota natives on 2022 roster at one point (also, Matt Wallner and Louie Varland)...Twins mark sixth major league organization (Milwaukee - 2009-10, Minnesota - 2011-15 & '20-22, San Diego - 2015, Miami Spring Training - 2017. Detroit - 2018-19 and Atlanta - 2019)...finished 2021 season with a record of 7-0, and became the

CONTRACT STATUS: Signed thru 2023

CAREER HIGHS IP: 2.1. 3x. last 4/14/21 vs. BOS S0: 5, 2x, last 4/14/21 vs. BOS Walks: 2, 12x, last 6/19/22 at ARI CG: - -Low-Hit CG: - -Win-Streak: 9, 6/16/21-6/13/22

second Twins pitcher with at least seven wins, no losses and no starts in a season, joining Joe Nathan (7-0 in 64 relief appearances in 2006)... pitched for the St. Paul Saints in the American Association from 2016-17...made 2020 season debut August 4 vs. Pittsburgh, which marked first major league appearance since April 30, 2015...span of five years, three months and three days marked the fourth-longest appearance hiatus in Twins history, trailing Bert Blyleven (9 years, 64 days), Carlos Pulido (9 years, 22 days) and Craig Breslow (7 years, 322 days)...earned the win September 1, 2020 vs. Chicago-AL, which marked his first win since May 4, 2014 at Cleveland, a span of six years and 119 days between wins, the eighth-longest span between victories in Twins/Senators franchise history (Harry Kelley, 4/16/25-6/21/38 - 13 years, 66 days; Mike Fornieles, 9/19/52-6/30/63 - 10 years, 284 days; Bert Blyleven, 5/23/76-8/8/85 - 9 years, 77 days; Nick Altrock, 7/17/1909-6/6/18 - 8 years, 324 days; Joey Haynes, 7/4/40-5/21/49 - 8 years, 321 days; Ćraig Breslow, 5/14/09-4/28/17 - 7 years, 349 days and Andrew Albers, 8/12/13-8/27/21 - 8 years, 15 days)...started MLB career in 2013 in Minnesota with 19.2-consecutive scoreless innings May 20-July 6, setting a Twins record and tving him with the Mets' Joe Smith (April 1-May 5, 2007) for sixth-longest streak in baseball history to begin a career...allowed just five hits during the streak and struck out 17...during the streak, retired 31-consecutive batters faced without allowing a hit; according to the Elias Sports Bureau, it tied Joe Nathan (2006) for the fifth-longest streak in club history...was given the 2013 Bill Boni Award as Twins Most Outstanding Rookie, voted on by the Twin Cities Chapter of the BBWAA.

POSTSEASON CAREER: Made lone career Postseason appearance September 29, 2020 in Game 1 of AL Wild Card Series vs. Houston, pitching 0.1 scoreless inning with one hit allowed.

2022-

- * Made Twins Opening Day roster for third time in career (also 2021 and 2014).
- Made 200th career appearance May 15 vs. Cleveland.
- Placed on Restricted List June 3-6.
- * Earned first career save June 13 at Seattle, pitching 1.0 scoreless inning in a Twins 3-2 victory.
- * Placed on 15-day Injured List July 23 with a strained left hamstring...made one appearance on rehab assignment with Triple-A St. Paul July 31 and was reinstated from Injured List August 3.

| TWINS ALL-TIME PITCHING | LEADERS |
|--------------------------|----------|
| K/9.0 IP AMONG LHP (MIN. | 50.0 IP) |
| 1. Caleb Thielbar, 2022 | 12.13 |
| 2. Taylor Rogers, 2019 | 11.74 |
| 3. Johan Santana, 2002 | 11.38 |
| 4. Glen Perkins, 2013 | 11.06 |
| 5. Caleb Thielbar, 2021 | 10.83 |

- 26 of his final 31 appearances were scoreless, from July 10-end of season, posting a 1.27 ERA (28.1 IP, 4 ER) in that span...the stretch included a 12.0-inning scoreless streak from July 10-August 19.
- Posted ERAs of 2.45 (71. IP, 2 ER) in eight July games, 0.75 ERA (12.0 IP, 1 ER) in 13 August games and 2.25 ERA (12.0 IP,3 ER) in 14 September/October games.
- Threw fastest pitch of career September 15 vs. Kansas City, a 95.4 mph fastball, striking out Kyle Isbel.
- Set career-high with 18 holds, nine coming from August 3-end of season...tied for most holds on club and tied for sixth-most among AL left-handed relievers.
- Allowed just five home runs on the season, four to right-handed batters (Jorge Mateo, Emmanuel Rivera, Buddy Kennedy, Yasmani Grandal) and one to a lefty (Corey Seager).
- Struck out multiple batters in 25 of 67 appearances...struck out season-high three batters nine times.
- Went 2-3, 2.25 ERA (36.0 IP, 9 ER) in 41 home games, compared to 2-0, 5.40 ERA (23.1 IP, 14 ER) in 26 road games.
- # Held left-handed batters to a .225 average with just two extra-base hits and 25 strikeouts, compared to .226 vs. right-handers, with 11 extra-base hits and 55 strikeouts.

AL PITCHING LEADERS

GAMES AMONG LHP IN 2022

3. Cionel Perez, BAL.....

4. Aaron Loup, LAA.....

Colin Poche, TB.....

- Allowed just eight of 43 inherited runners to score for a 18.6 IRS%, the fourth-best percentage in the AL and seventh-best in baseball.
- * Set career-highs in games (67), strikeouts (80), strikeouts-per-9.0 IP (12.1), strikeouts-to-walk ratio (4.4) and holds (18).
- * Led the Twins in appearances (67) and ranked third in relief strikeouts (80).
- * Posted a 12.13 strikeouts-per-9.0 IP ratio, best on the club and eighth-best in Twins history (since 1961).
- Ranked ninth among AL relievers in strikeouts-per-9.0 IP, 11th in relief strikeouts and tied for 11th in appearances...ranked second in games in the AL among lefties, trailing only Jake Diekman (70).
- Averaged 73.0 mph on his curveball, which he threw 24.7% of the time (246 total pitches)... had 22.7 inches of movement on that pitch...the 73.0 mph ranked seventh slowest in baseball (min. 200 pitches).
- Threw fastball at average speed of 92.8 mph, a 1.5 mph increase compared to 2021 (91.3 mph), the 12th-highest in baseball.
- Opponents hit .176 (9-for-51) off his slider, .234 (15-for-64) off his curveball and .245 (27-for-110) off his fastball...his curveball generated a 33.0 whiff percentage (246 pitches).
- Posted a 25.9 opponent hard hit percentage, ranking in the 100th percentile in baseball...also ranked in the 99th percentile in average exit velocity (84.9 mph), in the 92nd percentile in xBA (.193) and 93rd percentile in strikeout percentage (32.7%).

2021: Was an invite to Twins spring training and made Opening Day roster for second time in career, first since 2014...spent entire season with Twins...nine of first 11 appearances were scoreless from April 6-May 7, posting a 3.00 ERA (12.0 IP, 4 ER) with two walks and 22 strikeouts in that span...recorded career-high five strikeouts twice on season: April 6 at Detroit (2.0 IP) and April 14 vs. Boston (2.1 IP)...struck out at least one batter in 10-straight appearances from August 16-September 11, the longest stretch of career...did not allow an earned run in 25 of his final 29 appearances from July 20-October 2, posting a 1.76 ERA (30.2 IP, 6 ER) in that span...the Twins went 18-11 in those games...struck out at least one batter in 45 of 59 appearances and multiple batters in 22 appearances...went 5-0, 2.13 ERA (38.0 IP, 9 ER) with a .215 (29-for-135)

four walks and 23 strikeouts with one save.

opponent batting average in 34 home games, compared to going 2-0, 4.85 ERA (26.0 IP, 14 ER) with a .255 (26-for-102) opponent batting average in 25 road games...held left-handed batters to a .217 (18-for-83) batting average with a .653 OPS and right-handed hitters to a .240 (37-for-154) average with a .721 OPS...set career highs in games (59), innings pitched (64.0), strikeouts (77), holds (13), strikeouts-per-9.0 IP (10.8) and wins (7)...finished tied for second on the club in wins and tied for third in games...finished 7-0, and became the second Twins pitcher with at least seven wins, no losses and no starts in a season, joining Joe Nathan (7-0 in 64 relief appearances in 2006)...was one of nine American League pitchers and IB pitchers in baseball with at least seven wins and at least 10 holds. also one of 15 players in club history to do so...was the only pitcher in baseball with a 1.000 winning percentage (minimum of 7 decisions)...ranked 11th in the AL in games among left-handed pitchers

2020: Was an invite to Twins spring training and eventually began the season on Twins taxi squad...contract selected by Minnesota August 3... made season debut August 4 vs. Pittsburgh, allowing two runs on five hits in 2.1 innings pitched with two walks and three strikeouts...marked first major league appearance since April 30, 2015...a span of five years, three months and three days, fourth-longest appearance hiatus in Twins history, trailing Bert Blyleven (9 years, 64 days), Carlos Pulido (9 years, 22 days) and Craig Breslow (7 years, 322 days)...became second player to wear #72 (Pat Neshek '06)...after his first outing, his next 10 were scoreless from August 7-September 8, pitching 11.0 innings with three walks and 14 strikeouts...earned the win September 1 vs. Chicago-AL, pitching 1.0 scoreless inning, holding a 2-2 tie in the seventh inning (Twins took lead in bottom half)...the 3-2 win snapped a six-game losing streak and kept them from falling 3.5 back in the division...it marked his first win since May 4, 2014 at Cleveland, a span of six years and 119 days between wins, then the seventh-longest span between victories in Twins/Senators franchise history (Harry Kelley, 4/16/25-6/21/38 - 13 years, 66 days; Mike Fornieles, 9/19/52-6/30/63 - 10 years, 284 days; Bert Blyleven, 5/23/76-8/8/85 - 9 years, 77 days, Nick Altrock, 7/17/1909-6/6/18 - 8 years, 324 days; loey Haynes, 7/4/40-5/21-49 - 8 years, 321 days, Craig Breslow, 5/14/09-4/28/17 - 7 years, 349 days)...Andrew Albers (8 years, 15 days) became sixth in 2021...set season-high with four strikeouts August 30 at Detroit (2.0 IP)...recorded 100th career strikeout September 23 vs. Detroit, fanning Victor Reyes...went 0-0, 0.00 ERA (7.1 IP) in eight road games and 2-1, 3.55 ERA (12.2 IP, 5 ER) in nine home games...held left-handed batters to a .136 (3-for-22) batting average and right-handed batters to a .216 (11-for-51) average....line first on club...made Postseason debut September 29 in Game 1 of Al Wild Card Series vs. Houston, pitching 0.1 serceless in

2019: Spent nearly entire season with Triple-A Toledo (Detroit)...finished in Atlanta organization...appeared in 51 games on the season, 50 with Toledo and one with Triple-A Gwinnett (Atlanta) after being traded to Atlanta organization August 30...23 of final 29 appearances were scoreless beginning June 8, posting a 1.25 ERA (50.1 IP, 7 ER) and a .198 opponent batting average in that span...led Mud Hens in games (50) and ranked second in International League (51)...declared free agency November 4 and signed with Mincrota on minor league contract November 29.

2018: Signed with Detroit organization January 22 on minor league contract...began season with Triple-A Toledo...split season between Mud Hens and Double-A Erie, making three stints with Toledo and four stints with Erie...combined to go 7-1, 2.05 ERA (57.0 IP, 13 ER) with five walks, 51 strikeouts and a .225 opponent batting average in 39 games.

2017: Signed with Miami organization November 11, 2016 and was a non-roster invite to Marlins spring training...appeared in three games for the Marlins that spring, allowing five runs on eight hits in 1.2 innings pitched...released March 30...signed back with St. Paul Saints of the independent American Association, appearing in 17 games, going 2-1, 2.01 ERA (22.1 IP, 5 ER).

2016: Pitched for the St. Paul Saints of the independent American Association, second time in career after starting 2011 season there...appeared in 42 games, going 5-2, 2.39 ERA (64.0 IP, 17 ER), with 15 walks, 56 strikeouts and four saves...led Saints in games and was fourth in strikeouts.

2015: Spent third-straight spring training with the Twins...optioned to Triple-A Rochester April 1...made three appearances for the Red Wings and was recalled by the Twins April 17...appeared in six games for the Twins before being optioned May 1...designated for assignment July 31 when the Twins acquired Kevin Jepsen from Tampa Bay...acquired off waivers by San Diego August 8... made nine appearances with Triple-A EI Paso to finish season.

WE GOT NEXT

Caleb's wife, Carissa, is in her ninth season as an assistant woman's basket-ball coach at Caleb's alma matter, South Dakota State University. Over nine seasons (2011-15, '18-23) at SDSU, Carissa has helped lead the Jackrabbits to a 223-71 record, including a WNIT Championship in 2021-22.

2014: Made first career Opening Day roster and was in Twins bullpen all season...earned the win in second appearance April 3 at Chicago-AL... posted 12-game scoreless streak (9.0 IP) April 6-May 13, allowing just five hits and two walks with six strikeouts...allowed just one home run in final 38 games (35.2 IP), a homer by Alex Gordon August 17 vs. Kansas City...set career highs in games (54) and innings pitched (47.2)...inherited bases loaded six times, the most in baseball and only three of 18 total runners in those instances scored.

2013: Optioned from Twins spring training on March 14...began season at Triple-A Rochester...recalled by Minnesota May 20...started MLB career with 19.2-consecutive scoreless innings May 20-July 6, setting a Twins record and tying him with the New York Mets' Joe Smith (April 1-May 5, 2007) for sixth-longest streak in baseball history to begin a career...allowed just five hits during the streak and struck out 17...during the streak, retired 31-consecutive batters without allowing a hit; according to the Elias Sports Bureau, it tied Joe Nathan (2006) for the fifth-longest streak in club history, had streak snapped by a Ben Zobrist home run July 8 at Tampa Bay, the streak was the second longest in club history for a rookie, short of Gerry Arrigo's 33 straight in 1964...earned first major league win June 1 vs. Seattle, tossing 1.0 scoreless inning of relief...posted a .154 opponent batting average, the lowest in Twins history and second lowest in Twins/Senators franchise history (since 1901) behind Johnny Niggeling's 1943 average of .153...posted a 1.76 ERA (46.0 IP, 9 ER), the sixth lowest in Twins history...his 49 games tied for eighth most for a rookie in Twins history...ranked sixth in AL in ERA (minimum 40.0 IP), second among rookies...tied for fifth among AL rookies in appearances...was given the Bill Boni Award as Twins Most Outstanding Rookie, voted on by the Twin Cities Chapter of the BBWAA.

2012: Began season with Single-A Fort Myers, going 1-1, 0.00 ERA (12.1 IP) with four hits allowed, two walks and 16 strikeouts in seven games... transferred to Double-A New Britain April 30...transferred to Triple-A Rochester June 20...recorded first career Triple-A win with 2.0 scoreless innings July 1 vs. Scranton-Wilkes/Barre...recorded first career Triple-A save with 0.1 scoreless inning July 5 vs. Pawtucket...pitched for Peoria Javelinas in the Arizona Fall League, going 1-0, 11.08 ERA (13.0 IP, 16 ER) in 11 games...added to Twins 40-man roster in November.

2011: Started season with the St. Paul Saints in the independent American Association...went 3-3, 2.54 ERA (49.2 IP, 14 ER) with 15 walks and 62 strikeouts in 43 games for the Saints...signed by Minnesota as a minor league free agent August 18 and reported to Single-A Fort Myers... appeared in three games (1 start) tossing 7.1 scoreless innings.

2010: Started season with Single-A Wisconsin (Milwaukee)...transferred to Rookie-Helena August 3...released by Milwaukee December 13.

2009: Began professional career with AZL Brewers, going 6-1, 1.59 ERA (45.1 IP, 8 ER) in 14 appearances (2 starts)...transferred to Single-A Helena August 31 and made two scoreless relief appearances.

PROFESSIONAL: Selected by Milwaukee in 18th round of 2009 First-Year Player Draft; signed by scout Harvey Kuenn Jr.

| | THIELBAR'S PITCHING RECORD | | | | | | | | | | | | | | | | | | |
|-------|----------------------------|-------|------|-----|----|----|-----|----|-------|-----|-----|-----|----|----|-----|-----|----|------|------|
| YEAR | CLUB | W-L | ERA | G | GS | CG | SHO | SV | IP | Н | R | ER | HR | НВ | BB | SO | WP | K/9 | BAA |
| 2009 | AZL Brewers | 6-1 | 1.59 | 14 | 2 | 0 | 0 | 0 | 45.1 | 44 | 16 | 8 | 1 | 0 | 7 | 46 | 3 | 9.1 | .246 |
| | Helena | 0-0 | 0.00 | 2 | 0 | 0 | 0 | 0 | 1.2 | 0 | 0 | 0 | 0 | 0 | 1 | 2 | 0 | 10.8 | .000 |
| 2010 | Helena | 0-0 | 3.68 | 9 | 0 | 0 | 0 | 0 | 14.2 | 16 | 7 | 6 | 2 | 0 | 0 | 9 | 1 | 5.5 | .286 |
| | Wisconsin | 0-2 | 5.60 | 30 | 0 | 0 | 0 | 3 | 53.0 | 65 | 41 | 33 | 6 | 0 | 14 | 43 | 0 | 7.3 | .294 |
| 2011 | Fort Myers | 1-0 | 0.00 | 3 | 1 | 0 | 0 | 0 | 7.1 | 1 | 0 | 0 | 0 | 0 | 5 | 5 | 1 | 6.1 | .042 |
| 2012 | Fort Myers | 1-1 | 0.00 | 7 | 0 | 0 | 0 | 1 | 12.1 | 4 | 1 | 0 | 0 | 2 | 2 | 16 | 0 | 11.7 | .100 |
| | New Britain | 2-0 | 1.80 | 16 | 0 | 0 | 0 | 4 | 25.0 | 18 | 5 | 5 | 1 | 0 | 3 | 26 | 0 | 9.4 | .198 |
| | Rochester | 3-1 | 3.57 | 25 | 1 | 0 | 0 | 1 | 40.1 | 42 | 19 | 16 | 5 | 1 | 16 | 32 | 3 | 7.1 | .266 |
| 2013 | Rochester | 1-1 | 3.76 | 17 | 0 | 0 | 0 | 1 | 26.1 | 27 | 13 | 11 | 1 | 1 | 8 | 34 | 2 | 11.6 | .260 |
| | MINNESOTA | 3-2 | 1.76 | 49 | 0 | 0 | 0 | 0 | 46.0 | 24 | 11 | 9 | 4 | 0 | 14 | 39 | 1 | 7.6 | .154 |
| 2014 | MINNESOTA | 2-1 | 3.40 | 54 | 0 | 0 | 0 | 0 | 47.2 | 51 | 19 | 18 | 3 | 1 | 16 | 35 | 0 | 6.6 | .280 |
| 2015 | Rochester | 5-3 | 2.81 | 29 | 0 | 0 | 0 | 0 | 32.0 | 30 | 10 | 10 | 1 | 1 | 18 | 19 | 0 | 5.3 | .252 |
| | El Paso | 0-0 | 0.73 | 9 | 0 | 0 | 0 | 0 | 12.1 | 9 | 1 | 1 | 1 | 1 | 5 | 7 | 0 | 5.1 | .196 |
| | MINNESOTA | 0-0 | 5.40 | 6 | 0 | 0 | 0 | 0 | 5.0 | 5 | 3 | 3 | 0 | 0 | 0 | 5 | 1 | 9.0 | .263 |
| 2018 | Erie | 3-0 | 1.42 | 27 | 0 | 0 | 0 | 0 | 38.0 | 28 | 7 | 6 | 1 | 0 | 3 | 40 | 1 | 9.5 | .201 |
| | Toledo | 4-1 | 3.32 | 12 | 0 | 0 | 0 | 0 | 19.0 | 20 | 9 | 7 | 2 | 1 | 2 | 11 | 0 | 5.2 | .270 |
| 2019 | Toledo | 2-1 | 3.30 | 50 | 0 | 0 | 0 | 4 | 76.1 | 74 | 29 | 28 | 7 | 2 | 16 | 92 | 3 | 10.8 | .254 |
| | Gwinnett | 0-0 | 0.00 | 1 | 0 | 0 | 0 | 1 | 2.0 | 1 | 0 | 0 | 0 | 0 | 0 | 2 | 0 | 9.0 | .143 |
| 2020 | MINNESOTA | 2-1 | 2.25 | 17 | 0 | 0 | 0 | 0 | 20.0 | 14 | 6 | 5 | 0 | 0 | 9 | 22 | 2 | 9.9 | .192 |
| 2021 | MINNESOTA | 7-0 | 3.23 | 59 | 0 | 0 | 0 | 0 | 64.0 | 55 | 24 | 23 | 8 | 3 | 20 | 77 | 3 | 10.8 | .232 |
| 2022 | St. Paul | 0-0 | 0.00 | 1 | 0 | 0 | 0 | 0 | 1.0 | 0 | 0 | 0 | 0 | 0 | 0 | 1 | 0 | 9.0 | .000 |
| | MINNESOTA | 4-3 | 3.49 | 67 | 0 | 0 | 0 | 1 | 59.1 | 51 | 26 | 23 | 5 | 0 | 18 | 80 | 1 | 12.1 | .226 |
| Minor | League Totals | 28-11 | 2.91 | 252 | 4 | 0 | 0 | 15 | 406.2 | 379 | 158 | 131 | 28 | 9 | 100 | 385 | 14 | 8.5 | .244 |
| Major | League Totals | 18-7 | 3.01 | 252 | 0 | 0 | 0 | 1 | 242.0 | 200 | 89 | 81 | 20 | 4 | 77 | 258 | 8 | 9.6 | .224 |

| | THIELBAR'S WILD CARD RECORD | | | | | | | | | | | | | | | | | | |
|------|-----------------------------|-----|------|---|----|----|----|----|-----|---|---|----|----|----|----|----|----|-----|------|
| YEAR | OPPONENT | W-L | ERA | G | GS | CG | SH | SV | IP | Н | R | ER | HR | HB | BB | SO | WP | K/9 | BAA |
| 2020 | Houston | 0-0 | 0.00 | 1 | 0 | 0 | 0 | 0 | 0.1 | 1 | 0 | 0 | 0 | 0 | 0 | 0 | 0 | 0.0 | .500 |

| | | THIELBA | R'S CARE | ER FIELD | ING REC | ORD | | |
|----------|------|---------|----------|----------|---------|-----|----|----|
| POSITION | PCT | G | P0 | Α | E | TC | DP | PB |
| Pitcher | .943 | 252 | 12 | 21 | 2 | 35 | 0 | |

| THIELB | AR'S PROFESSIONAL INJURED | LIST HISTORY |
|------------------------|---------------------------|--------------|
| DATES | INJURY | LEVEL |
| July 23-August 3, 2022 | Strained Left Hamstring | Minnesota |
| June 3-16, 2021 | Left Groin Strain | Minnesota |
| April 20-24, 2021 | COVID IL | Minnesota |

PERSONAL: Louie Dennis Varland...Twitter: @LouieVarland...Instagram: @louievarland...St. Paul native who attended North St. Paul High School, where he wrestled and played football, in addition to baseball... attended Concordia University, St. Paul...helped out at his father Wade's drywall business when he was younger..his aunts, Denise and Sue, were legendary softball pitchers at North St. Paul...his older brother, Gus, is a pitcher in the Milwaukee Brewers organization; the duo played together at North St. Paul and Concordia, and train together in the offseason...favorite movie is Rocky I, favorite musical artist is the Red Hot Chili Peppers and favorite food is sushi...enjoys fishing during the offseason...favorite sports team is the Minnesota Vikings...favorite opposing ballpark is Guaranteed Rate Field...his favorite pregame meal is Chipotle...participated in the 2023 Twins Winter Caravan, visiting Welch and Rochester, MN, and Mason City, IA...was a featured guest at the Baseball Old Timers Hot Stove League over the winter at the Southview Country Club in St. Paul...participated in 2023 Twinsfest at Target Field in January.

BORN: 12/9/1997 in St. Paul. MN

RESIDES: Maplewood, MN

CAREER HIGHLIGHTS: One of 32 Minnesota natives to play for the Twins and one of 16 to pitch...was one of three Minnesota natives on the Twins roster at one point in 2022 (also, Caleb Thielbar and Matt Wallner)...named Jim Rantz Award winner as Twins minor league Pitcher of the Year in 2021 and 2022, one

IP: 5.2, 9/23/22 vs. LAA
S0: 7, 9/7/22 at NYY
Walks: 2, 2x, last 9/29/22 vs. CWS
C6: - Low-Hit C6: - Win-Streak: 1, 10/5/22

CAREER HIGHS

OPTIONS USED: 0 of 3

CONTRACT STATUS: Signed thru 2023

of two pitchers to ever win the award twice, joining José Berrios (2014-15)...in 2022, led all Twins minor leaguers in strikeouts (146) and innings pitched (126.1), tied for first in games started (23) and was second in ERA (3.06), second in winning percentage (.615), fourth in opponent batting average (.242) and WHIP (1.26), and tied for fifth in wins (8)...made major league debut September 7, 2022 at Yankee Stadium and struck out seven batters in 5.1 innings pitched...first career strikeout, fanning Aaron Judge...earned first major league win October 5, 2022 at Chicago-AL... named starting pitcher on Twins' 2021 MiLB.com Organizational All-Star team...debuted wearing uniform number 49, but switched to 37 during 2022-23 offseason when the Twins acquired Pablo López from Miami.

2022:

- * Began season with Double-A Wichita.
- Struck out minor league season-high 10 batters in second start April 14 at Northwest Arkansas (5.2 IP).
- * Promoted to Triple-A St. Paul August 9.
- Made four starts for the Saints from August 12-31, going 1-1, 1.69 ERA (21.1 IP, 4 ER) with three walks and 27 strikeouts.
- Named Twins minor league Pitcher of the Week four times: June 12 with Wichita, July 3 with Wichita, August 14 with St. Paul and August 28 with St. Paul.
- * Contract selected as 29th man for doubleheader September 7, one of four stints with the Twins (2 as a 29th player).
- Made major league debut in game one of doubleheader September 7 at New York-AL, allowing two runs on three hits in 5.1 innings pitched, with one walk and seven strikeouts...became the fourth pitcher in Twins history (1961-present) with at least seven strikeouts and one-or-fewer walks allowed in his major league debut, joining Hall of Famer Bert Blyleven (7 K, 1 BB June 5, 1970), Yohan Pino (7 K, 1 BB June 19, 2014) and Devin Smeltzer (7 K, 0 BB May 28, 2019)...first career strikeout victim was Aaron Judge in the first inning.
- Earned first career win in final game of season October 5 at Chicago-AL, pitching 5.0 shutout innings with four hits allowed, no walks and
 five strikeouts in a Twins 10-1 victory.
- Led all Twins minor leaguers in strikeouts (146) and innings pitched (126.1), was tied for first in games started (23) and was second in ERA (3.06), second in winning percentage (.615), fourth in opponent batting average (.242) and WHIP (1.26), and tied for fifth in wins (8).
- Combined to go 9-7, 3.19 ERA (152.1 IP, 54 ER) with 48 walks and 167 strikeouts in 29 games (28 starts) between Minnesota, St. Paul and Wichita.
- Went 8-5, 3.06 ERA (126.1 IP, 43 ER), 42 walks, 146 strikeouts, a 1.26 WHIP and a .242 (117-for-484) opponent batting average in 24 minor league games (23 starts)...named Jim Rantz Award winner as Twins Minor League Pitcher of the Year for the second consecutive season, joining José Berríos (2014-15) as the only pitcher to win the award in back-to-back seasons.
- Ranked as 10th-best prospect in Twins organization by MLB.com after season and entering 2023.
- * Ranked as having best control in Twins system by Baseball America, entering 2023.

2021: Began season with Low-A Fort Myers...named Low-A Southeast Pitcher of the Week June 13 while at Fort Myers, making one start at Jupiter, pitching 6.0 shutout innings with two hits allowed, two walks and 11 strikeouts...promoted to High-A Cedar Rapids July 13...recorded double-digit strikeouts four times on season: 10 on May 4 at Bradenton, 11 June 9 at Jupiter, 10 July 9 at St. Lucie and 11 September 15 at Peoria...named Twins minor league Pitcher of the

LOU WORLD ORDER

Louie was a three-sport athlete at North St. Paul High School, earning letters in baseball, wresting and football. He was a two-time MSHSL State Tournament wrestler, two-time MVP, Most Improved, Rookie of the Year, two-time section runner up and four-time captain of the wrestling team. In seventh grade he was 90 pounds and wrestled juniors and seniors in high school in the 112-pound class. He didn't win much but said that he learned a lot.

Week July 25 while at Cedar Rapids, making one start vs. Beloit, pitching 5.0 shutout innings with one hit allowed, two walks and nine strikeouts... named Twins minor league Pitcher of the Week again at Cedar Rapids September 19, making one start at Peoria, allowing two runs (1 earned) on four hits in 6.0 innings pitched with no walks and a season-high 11 strikeouts...combined to go 10-4, 2.10 ERA (103.0 IP, 24 ER) with 30 walks, 142 strikeouts, a .214 opponent batting average and a 1.09 WHIP in 20 games (18 starts) between both levels...held right-handed batters to a .225 (34-for-151) average and left-handed batters to a .250 (28-for-112) average...led all Twins minor leaguers in ERA, strikeouts and WHIP... ranked second in ERA (minimum 100.0 IP)...named starting pitcher on MiLB.com organizational All-Star team...named Jim Rantz Award winner as Twins minor league Pitcher of the Year.

2020: Did not pitch due to the cancellation of the minor league season (COVID 19).

2019: Made his professional debut with Rookie-Elizabethton...made three appearances, one start...struck out 10 batters in 8.2 innings pitched... made professional debut with 2.0 scoreless innings of relief June 22 at Kingsport, walking two and striking out four.


PROFESSIONAL: Selected by Twins in 15th round of 2019 First-Year Player Draft; signed by scout Joe Bisenius.

| | VARLAND'S PITCHING RECORD | | | | | | | | | | | | | | | | | | |
|-------|---------------------------|-------|------|----|----|----|-----|-------|----------|-------|------|----|----|----|----|-----|----|------|------|
| YEAR | CLUB | W-L | ERA | G | GS | CG | SHO | SV | IP | Н | R | ER | HR | HB | BB | SO | WP | K/9 | BAA |
| 2019 | Elizabethton | 0-1 | 2.08 | 3 | 1 | 0 | 0 | 0 | 8.2 | 9 | 2 | 2 | 1 | 0 | 4 | 10 | 1 | 10.4 | .257 |
| 2020 | | | | | | | N | O SEA | SON - DI | D NOT | PLAY | | | | | | | | |
| 2021 | Fort Myers | 4-2 | 2.09 | 10 | 8 | 0 | 0 | 0 | 47.1 | 41 | 14 | 11 | 2 | 3 | 16 | 76 | 5 | 14.5 | .228 |
| | Cedar Rapids | 6-2 | 2.10 | 10 | 10 | 0 | 0 | 0 | 55.2 | 41 | 14 | 13 | 4 | 2 | 14 | 66 | 2 | 10.7 | .202 |
| 2022 | Wichita | 7-4 | 3.34 | 20 | 19 | 0 | 0 | 0 | 105.0 | 102 | 46 | 39 | 14 | 2 | 39 | 119 | 4 | 10.2 | .251 |
| | St. Paul | 1-1 | 1.69 | 4 | 4 | 0 | 0 | 0 | 21.1 | 15 | 5 | 4 | 1 | 2 | 3 | 27 | 0 | 11.4 | .192 |
| | MINNESOTA | 1-2 | 3.81 | 5 | 5 | 0 | 0 | 0 | 26.0 | 26 | 11 | 11 | 4 | 1 | 6 | 21 | 1 | 7.3 | .263 |
| Minor | League Totals | 18-10 | 2.61 | 47 | 42 | 0 | 0 | 0 | 238.0 | 208 | 81 | 69 | 22 | 9 | 76 | 298 | 12 | 11.3 | .231 |
| Major | League Totals | 1-2 | 3.81 | 5 | 5 | 0 | 0 | 0 | 26.0 | 26 | 11 | 11 | 4 | 1 | 6 | 21 | 1 | 7.3 | .263 |

| VARLAND'S CAREER FIELDING RECORD | | | | | | | | | |
|----------------------------------|-------|---|----|---|---|----|----|----|--|
| POSITION | PCT | G | P0 | Α | E | TC | DP | PB | |
| Pitcher | 1.000 | 5 | 0 | 2 | 0 | 2 | 0 | _ | |

VARLAND'S PROFESSIONAL INJURED LIST HISTORY

DATES INJURY LEV



| | MINNESOTA | NATIVES | TO PLAY FOR 1 | WINS |
|----------------------|----------------|---------|-----------------------|------|
| PLAYER | BIRTHPLACE | SEASONS | PLAYER | В |
| Fred Bruckbauer, rhp | New Ulm | 1961 | Jack Morris, rhp | S |
| Tom Burgmeier, Ihp | St. Paul | 1974-77 | Greg Olson, c | M |
| Cole De Vries, rhp | St. Louis Park | 2012-13 | Glen Perkins, Ihp | |
| Jim Eisenreich, cf | St. Cloud | 1982-84 | Mike Poepping, rf | Li |
| Bob Gebhard, rhp | Lamberton | 1971-72 | Tom Quinlan, 3b | S |
| Paul Giel, rhp | Winona | 1961 | Brian Raabe, 2b | N |
| Dave Goltz, rhp | Pelican Rapids | 1972-79 | Michael Restovich, of | R |
| Kent Hrbek, 1b | Minneapolis | 1981-94 | Terry Steinbach, c | N |
| Tom Johnson, rhp | St. Paul | 1974-78 | Dick Stigman, Ihp | N |
| Tom Kelly, 1b | Graceville | 1975 | Jerry Terrell, ss | W |
| Jerry Kindall, 2b | St. Paul | 1964-65 | Caleb Thielbar, Ihp | N |
| Jerry Koosman, Ihp | Appleton | 1979-81 | George Thomas, If | N |
| Mike Mason, Ihp | Faribault | 1988 | Louie Varland, rhp | S |
| Joe Mauer, c/1b | St. Paul | 2004-18 | Matt Wallner, of | F |
| Paul Molitor, dh-1b | St. Paul | 1996-98 | Charley Walters, rhp | N |
| Mike Morin, rhp | Andover | 2019 | Dave Winfield, of | |

| PLAYER | BIRTHPLACE | SEASONS |
|-----------------------|--------------|---------|
| Jack Morris, rhp | St. Paul | 1991 |
| Greg Olson, c | Marshall | 1989 |
| Glen Perkins, Ihp | St. Paul | 2006-17 |
| Mike Poepping, rf | Little Falls | 1975 |
| Tom Quinlan, 3b | | |
| Brian Raabe, 2b | | |
| Michael Restovich, of | | |
| Terry Steinbach, c | | |
| Dick Stigman, Ihp | | |
| Jerry Terrell, ss | | |
| Caleb Thielbar, Ihp | | |
| George Thomas, If | | |
| Louie Varland, rhp | | |
| Matt Wallner, of | | |
| Charley Walters, rhp | | |
| Dave Winfield, of | | |
| , | | |



PERSONAL: Christian Rafael Vázquez...Instagram: @1990colo - 1990 for his birth year and 'colo' for color as reference to his red hair color...wife, Gabriela (married in 2018)...the couple has two sons, Diego (born in November 2019) and Daniel (born April 2022)...graduated from Puerto Rico Baseball Academy High School in 2008...on 1/6/18 (Three Kings Day), he helped hand out toys to children in some of the island's poor communities...in January 2018, helped deliver nearly 10 tons of supplies to aid Hurricane Maria recovery efforts...the jetBlue plane cargo included medical supplies and vaccines, water filtration systems, first aid kits, flashlights, and diapers...in Caguas, he helped distribute food, water and supplies to nearly 300 families, as well as baseball equipment to roughly 100 children...signed autographs and posed for pictures with fans at Red Sox Winter Weekend in 2015, '16, '18, and '20...along with his wife, spearheaded the Red Sox' Players Favorite Things basket auction in 2021 that benefitted The BASE...played minor league ball with Twins Vice President of Hitting Development and Procurement, Alex Hassan while at Short-A Lowell in Boston's organization...Hassan shared a story that one day he sat behind Vázquez on the bus during a team roadtrip and Hassan could see Christian's laptop on AOL Instant Messenger in the seat in front of him and Vázquez's screen name was mlboneday...chose uniform No. 8 for Minnesota because he wanted 7 (retired - Joe Mauer) and 9 (worn by Trevor Larnach), so settled in the middle...he wore No. 7 for Boston and No. 9 for Houston...enjoys Starbucks coffee (lattes) and passes on other coffee shop options...participated in 2023 TwinsFest at Target Field in January...if he wasn't a baseball player, he would be an athletic trainer.

CAREER HIGHLIGHTS: Two-time World Series champion (2018 with Boston and 2022 with Houston)...Twins are third organization (Boston - 2008-22, Houston - 2022)...selected to play in the 2023 World Baseball Classic with Team Puerto Rico, marking first career selection...was behind the plate for the Astros' combined on-hitter in Game 4 of the 2022 World Series (pitchers: Cristian Javier, Bryan Abreu, Rafael Montero, Ryan Pressly), becoming the second catcher in MLB history to catch a no-hitter in the World Series (joining the Yankees' Yogi Berra, who caught Don Larsen's perfect game in Game 5 of the 1956 World Series)...named a

CAREER HIGHS

Hits: 4, 6x, last 8/18/22 vs. CWS

RBI: 5, 9/15/19 at PHI

HR: 2, 3x, last 7/22/22 vs. TOR

GS: 2, last 9/26/20 at ATL

SB: 2, 9/18/20

Hit-Streak: 11, 6/11-25/19

WALK-OFF HITS/PA

8/1/17 vs. CLE (HR)

6/21/19 vs. TOR (HR)

MULTI-HR GAMES

9/15/19 at PHI

7/30/20 at NYM

7/22/22 vs. TOR

finalist for the 2019 American League Rawling's Gold Glove Award® at catcher...hit walk-off homer for Red Sox in 13th inning of 2021 ALDS Game 3 vs. Tampa Bay...caught final pitch of the 2018 World Series, a swinging third strike to Manny Machado...earned the Unsung Hero Award from the Boston Chapter of the BBWAA following the 2017 season...missed entire 2015 season recovering from Tommy John surgery performed on his right elbow...made his major league debut in 2014 and his first Opening Day roster in 2017...played in the Puerto Rican Winter League following the 2011 (Mayaguez), 2012 (Manati), 2013 (Santurce), 2014 (San Juan), 2015 (Mayaguez & Santurce), 2016 (Santurce) and 2021 (Santurce) seasons...named an International League Midseason All-Star and was selected to the 2014 SiriusXM All-Star Futures Game...named Red Sox top defensive catcher by Baseball America entering the 2012, 2013 and 2014 seasons..played for Surprise in the Arizona Fall League in 2012...in 2013, was named MVP of Double-A Portland as well an Eastern League Midseason All-Star...named Baseball America's best defensive catcher in his primary league in four-straight years: 2011 - South Atlantic, 2012 - Carolina, 2013 - Eastern, and 2014 - International...named 2011 Red Sox Minor League Defensive Player of the Year...named a 2012 Carolina League Postseason All-Star.

POSTSEASON CAREER: Two-time World Series champion (2018 with Boston and 2022 with Houston) has hit .250 (23-for-92) with two doubles, two home runs, 11 RBI, 11 runs scored, five walks and a .633 OPS in 31 career Postseason games...ranks second in Red Sox franchise history in Postseason games played at catcher (25 games, 19 starts), trailing only Jason Varitek (62)...2022: Played in six Postseason games for the Astros, including two ALDS games vs. Seattle, one ALCS game vs. New York-AL and three World Series games vs. Philadelphia...hit .235 (4-for-17) with one walk and three RBI...went 2-for-7 with one RBI in three World Series games...drove in two runs with a single in Game 3 of the ALCS at New York-AL...was behind the plate for Houston's combined no-hitter in Game 4 of the World Series (pitchers: Cristian Javier, Bryan Abreu, Rafael Montero, Ryan Pressly), becoming the second catcher in MLB history to catch a no-hitter in the World Series (joining Yogi Berra, who caught Don Larsen's perfect game in Game 5 of the 1956 World Series)...2021: Played in 11 Postseason games, making seven starts and hitting .281 (9-for-32) with one home run and six RBI...hit a walk-off, two-run homer in the 13th inning of Game 3 of the ALDS vs. Tampa Bay...2018: Played 12 of the Red Sox' 14 Postseason games...Boston went 9-1 in his 10 starts...hit a solo homer in Game 4 of the ALDS at New York-AL, becoming the sixth Red Sox catcher to homer in the Postseason...made his first career appearance at first base in Game 3 of the World Series at Los Angeles-NL, switching to the position in the 12th inning and remaining there for the rest of the game...according to Elias, became the fifth non-pitcher ever to appear in a World Series game at a position he had never previously played, joining Boston's Patsy Dougherty (RF in 1903), Washington's Buddy Myer (3B in 1925), Chicago-NL's Stan Hack (SS in 1935) and New York-AL's Alfonso Soriano (RF in 2003)...caught the final pitch of the World Series, as Chris Sale struck out Manny Machado swinging...posted a five-game hit streak in 2018 from ALCS-G4 through WS-G4...tied the longest Postseason hitting streak ever by a Red Sox catcher (also Carlton Fisk in 1975, Rich Gedman in 1986-88 and Jason Varitek in 2003-04)...2017: Made his second career Postseason roster and first Postseason appearances, starting Games 2 and 4 of the ALDS vs. Houston...reached base in four of eight plate appearances (2-for-6, 2 BB), including a 2-for-3 effort with a run scored and walk in Game 2...became the first major league catcher to reach base three times in his Postseason debut since Boston's Jarrod Saltalamacchia in Game 1 of the 2013 ALDS vs. Tampa Bay... 2016: Named to the Red Sox' ALDS roster vs. Cleveland but did not appear in a game.

2022:

- Made Opening Day roster for Boston for sixth time in career and was Opening Day catcher April 8 at New York-AL...fifth-straight Opening Day start at catcher for Red Sox.
- * Placed on COVID Injured List from April 19-20.
- # Hit .356 (26-for-73) with eight doubles, one home run, 16 RBI and a .919 OPS in 22 May games...his average ranked eighth in the AL and his doubles were tied for sixth.
- ▼ Drove in 19 runs in a 23-game span from May 8-June 7...span included a .337 (28-for-83) batting average, an .845 OPS and three three-hit
- # Hit 50th career home run June 21 vs. Detroit, a solo shot off Andrew Chafin.
- Recorded third career multi-homer game July 22 vs. Toronto, both solo shots.
- * Acquired by Houston via trade August 1, in exchange for minor league outfielder Wilyer Abreu and infielder Enmanuel Valdez.
- Went 4-for-6 with two RBI and three runs scored August 18 at Chicago-AL, tying single-game career high in hits.
- # Hit first home run as an Astro in Houston's final game of season October 5 vs. Philadelphia.
- Finished with nine home runs, second-most for single season in career (23 in 2019)...also second most RBI with 52 (72 in 2019).
- Combined to hit .274 (109-for-398) with 23 doubles, nine home runs, 52 RBI, 22 walks and a .315 on-base percentage in 119 games between the Red Sox and Astros...hit .304 (31-for-102) with an .823 OPS vs. left-handed pitching, compared to .264 (78-for-296) vs. righties.
- While playing catcher, hit .266 (97-for-364) with 23 doubles, seven home runs and 47 RBI with a .308 on-base percentage...ranked second among AL catchers in batting average and hits, and third in on-base percentage and doubles.
- Finished tied for first in the AL in catcher caught stealings (16) and tied for fourth among all major league catchers with 11 defensive runs saved (per FanGraphs).
- Played in six Postseason games for the Astros, including two ALDS games vs. Seattle, one ALCS game vs. New York-AL and three World Series games vs. Philadelphia...hit .235 (4-for-17) with one walk and three RBI...went 2-for-7 with one RBI in three World Series games.
- Drove in two runs with a single in Game 3 of the ALCS at New York-AL.
- Was behind the plate for the Astros' combined no-hitter in Game 4 of the World Series, becoming the second catcher in MLB history to catch a no-hitter in the World Series, joining Yogi Berra, who caught Don Larsen's perfect game in Game 5 of the 1956 World Series.
- Selected to play in the 2023 World Baseball Classic with Team Puerto Rico, marking first career selection.

| MLB CATCHING LEADERS |
|---|
| GAMES SINCE 2019 |
| 1. J.T. Realmuto 420 |
| 2. Christian Vázquez401 |
| 2. Christian Vázquez4013. Martín Maldonado386 |
| 4. Yadier Molina |
| |

2021: Made fourth consecutive Opening Day start at catcher for Boston...hit .283 with .721 OPS in 29 games from Opening Day-May 8...stole a base and caught a baserunner stealing on April 6 vs. Tampa Bay...was the second time Vázquez has done both of those things in the same game (also June 27, 2017 vs. MIN)...matched a career-high with 138 games played...led baseball in innings caught (1,051.1), the most by a Red Sox catcher since Jason Varitek in 2008 (1,064.1)...appeared in 132 games at catcher, making 119 starts...also started three games at designated hitter and appeared in two games at third base, two at second base and one at first base...threw out 18 attempted base stealers, tied for the fourth most in baseball (18-for-73, 24.7%)...recorded three pickoffs, most in the

AL and tied for third most in baseball...led Red Sox with eight stolen bases (8-for-12), most among AL catchers and tied for second most by any catcher (Realmuto-13, Alfaro-8)...four of his six home runs tied the score or gave the Sox a lead...played in 11 Postseason games, making seven starts hitting .281 (9-for-32) with one home run and six RBI...hit a walk-off two-run homer in the 13th inning of Game 3 of the ALDS vs. Tampa Bay.

2020: Played in 47 of the Sox' 60 games...made 41 starts at catcher and four at designated hitter...also played 0.2 innings at second base on Aug. 13 vs. Tampa Bay...threw out seven of 28 attempted base stealers (25%)...ranked T-2nd in the AL and T-4th in MLB in runners caught stealing (7)...set career highs in OBP (.344) and OPS (.801)...his .283 batting average and .457 slugging percentage were the second-best marks of his career (.290 AVG in 2017, .477 SLG in 2019)...hit .309 with an .861 OPS and 16 RBI in 24 road games (29-for-94, 9 XBH)...of his seven home runs, three gave the Sox a lead and one tied the score.

2019: Set career highs in games (138), runs scored (66), hits (133), doubles (26), home runs (23), RBI (72), walks (33), extra-base hits (50), slugging percentage (.477) and OPS (.798)...appeared at catcher in 119 games (103 starts), becoming the first Red Sox with 100+ games at catcher since Jarrod Saltalamacchia in 2013 (119)...led the AL in games caught (119) and led the majors in catcher pickoffs (4)...also led AL catchers in hits, extra-base hits, multi-hit games and doubles (tied)... became the first Red Sox catcher to hit 20+ home runs in a season since Jarrod Saltalamacchia in 2012 (25)...made seven starts at first base and one at second base, the first of his career at both positions...also appeared in four games at third base...was one of four players to appear at catcher, first base, second base and third base in 2019 (also Austin NoIa, Kyle Farmer, and Williams Astudillo).

| MLB BATTING LEAD | ERS |
|----------------------------|-----|
| HITS AS CATCHER SINCE 2019 | |
| 1. J.T. Realmuto | |
| 2. Christian Vázquez | 371 |
| 3. Yadier Molina | 315 |
| 4. Willson Contreras | 283 |
| 5. Omar Narváez | 277 |
| l . | |

2018: Made 66 starts at catcher in his fourth major league season...missed nearly two months of the season on the Injured List from July 8-Aug. 31 (right fifth finger fracture)...threw out 10 of 32 attempted base stealers (31.3%)...posted a 3.84 catcher's ERA, the sixth lowest among AL backstops with at least 75 games played...placed on the 10-day IL with a right fifth finger fracture on July 8...on July 10, underwent a pinning procedure (ORIF) of his fractured finger...the surgery was performed by Dr. Matt Leibman at Newton-Wellesley Hospital...appeared in four rehab games between Double-A Portland (I G) and Triple-A Pawtucket (3 G) from 8/27-30...reinstated from the IL on Sept. 1 and appeared in 20 of the Red Sox' final 26 games (12 starts)...scored his 100th career run on Sept. 5 at Atlanta...appeared at third base in both games of a doubleheader on Sept. 26 vs. Baltimore...were his third and fourth career appearances at third base and his only two of 2018...played 12 of the Red Sox' 14 Postseason games...Boston went 9-1 in his 10 starts...hit a solo HR in Game 4 of the ALDS at New York-AL, becoming the sixth Red Sox catcher to homer in the Postseason...made his first career appearance at first base in Game 3 of the World Series at Los Angeles-NL, switching to the position in the 12th inning and remaining there for the rest of the game...according to Elias, became the fifth non-pitcher ever to appear in a World Series game at a position he had never previously played, joining BOS's Patsy Dougherty (RF in 1903), WSH's Buddy Myer (3B in 1925), CHC's Stan Hack (SS in 1935), and NYY's Alfonso Soriano (RF in 2003),...caught the final pitch of the World Series, as Chris Sale struck out Manny Machado swinging.

2017: Earned the Unsung Hero Award from the Boston Chapter of the Baseball Writers Association of America...recorded more runs (43), hits (94), triples (2), home runs (5) and stolen bases (7) than he did in his first three major league seasons combined...hit 18 doubles and recorded 32 RBI, doubling his career totals in each category...led AL catchers with a .290 batting average (94-for-324), the second-highest mark among major league backstops (min. 250 AB)...threw out 19 of 48 attempted base stealers (39.6%), the fourth-highest rate among major league catchers (min. 20 G)...finished second in the AL with a .348 home batting average (54-for155), trailing only Adrian Beltre (.362, min. 100 AB)...finished second in the AL (3rd in the majors) with a .275 batting average with two strikes (47-for-171)...reached base in each of his first seven plate appearances of the season (5-for-5, 2 HBP)...according to Elias, became the first Red Sox hitter to reach base safely in his first seven plate appearances of any season since Ted Cox in 1977 (7 PA)...recorded his first career walk-off RBI on Aug. 1 vs. Cleveland, turning a 10-9 deficit into a 12-10 win with a three-run HR...made his second career Postseason roster and first Postseason

VAZQUEZ FACTS

Favorite offseason activity: Time with family Non-baseball sport to play: Basketball Favorite food to make: Rice and beans Nastiest MLB pitcher: Jhoan Duran Best friend on another team: Xander Bogaerts Favorite vacation destination: Maldives Favorite charitable cause: Autism Favorite ballpark: Fenway Park Go-to pregame meal: PB&J

appearances, starting Games 2 and 4 of the ALDS vs. Houston...reached base in four of eight plate appearances (2-for-6, 2 BB), including a 2-for-3 effort with a run scored and walk in Game 2...became the first major league catcher to reach base three times in his Postseason debut since BOS's Jarrod Saltalamacchia in Game 1 of the 2013 ALDS vs. Tampa Bay.

2016: Returned after missing the entire 2015 season recovering from Tommy John surgery...appeared in 57 major league games (49 starts) over a pair of stints with the Red Sox...also appeared in 42 games with Triple-A Pawtucket...began the season on the IL recovering from Tommy John surgery...played in five rehab games with Pawtucket...activated from the 15-day IL on April 15...optioned to Pawtucket on July 5 and remained with the PawSox until being recalled to the major league club on Sept. 5...caught all 10 innings of the Sox' 3-2 win at Tampa Bay on Sept. 25, when Boston set a then-franchise record with 23 strikeouts...the Sox set a major league record by striking out 11 consecutive batters faced from the fourth-seventh innings...following the season, played for Santurce in the Puerto Rican Winter League...named to the Red Sox' ALDS roster vs. Cleveland but did not appear in a game.

2015: Missed the season recovering from Tommy John surgery (right elbow) performed on April 2 by Dr. James Andrews in Pensacola, FL...placed on the 60-day IL on March 30 with a right elbow sprain...sustained the injury in spring training...returned to game action in the Fall Instructional League in September/October...served only as a designated hitter...also played for Mayaguez and Santurce of the Puerto Rican Winter League; served only as a designated hitter.

2014: Named an International League Midseason All-Star and was selected to the 2014 SiriusXM All-Star Futures Game...did not participate in either due to his call-up...threw out 51.7% of base stealers in 2014 (15 of 29), the best rate in the majors (min. 50 G)...was the best such mark in Red Sox history (since CS began being tracked in the AL in 1920).

2013: Led Double-A Portland with a .289 batting average (99-for-342) and was named team MVP...tabbed an Eastern League Midseason All-Star... led EL backstops by throwing out 47% of attempted base stealers (47 of 101)...named Red Sox Minor League Defensive Player of the Month for April (11 CS in 16 G)...started behind the plate for the Eastern Division in the EL All-Star Game on July 10 in New Britain...promoted to Triple-A Pawtucket on Sept. 1 and made his Triple-A debut the next day in the PawSox' regular season finale...hit .273 (3-for-11) in three Pawtucket playoff games...after the season, played for Santurce of the Puerto Rican Winter League and led the league with 32 games behind the plate...threw out a league-best 63% (17 of 27) of attempted base stealers.

2012: Played the majority of the year with High-A Salem, where he was a Carolina League Postseason All-Star...Also made his Double-A debut with 20 games for Portland...combined to throw out 49 of 122 base stealers (40%), including a CL-best 42% (44 of 105)...named Red Sox Minor League Defensive Player of the Month for June...following the season, played 10 games for Surprise in the Arizona Fall League...also played nine games for Manati of the Puerto Rican Winter League.

2011: Named Red Sox Minor League Defensive Player of the Year...spent the entire season with Low-A Greenville...posted career highs in home runs (18) and RBI (84)...his 84 RBI led the Drive and ranked fourth among Sox minor leaguers...named South Atantic League Player of the Week from June 20-26 (.467, 7-for-15, 4 HR) and Aug. 29-Sept. 4 (.381, 8-for-21, 3 HR)...selected as the Red Sox Minor League Defensive Player of the Month for July...after the season, played three games with Mayaguez of the Puerto Rican Winter League...added to the Red Sox' 40-man roster on Nov. 20.

2010: Played his first full season with Low-A Greenville...led the club with 60 games at catcher...threw out 31 of 76 (41%) attempted base stealers... made his first pro appearances at first base (3 games) and second base (1)...hit his first career grand slam on April 17 at Lexington...recorded three doubles and two RBI in six Drive playoff games.

2009: Split the year between the Rookie-level Gulf Coast League Red Sox and Short-A Lowell...his first hit for the Spinners was a game-tying, pinch hit homer in the ninth inning on July 9 vs. Tri-City.

2008: Led the Gulf Coast League Red Sox with 21 games caught in his pro debut.

PROFESSIONAL: Originally selected by Boston in ninth round of 2008 First-Year Player Draft; signed by scout Edgar Perez...traded by Boston to Houston on August 1, 2022, in exchange for minor league outfielder Wilyer Abreu and infielder Enmanuel Valdez...signed three-year contract with Minnesota on December 16, 2022.



| | | | | | VAL | WUE | <u> </u> | | ш | O R | -0 | עאכ | | | | | | | |
|---------------|------------------|-------|-----|------|--------|----------|-----------------|-----------|----------|-------|-----------|-----------------|------------|------------------|-----|-----------|----|------|--|
| YEAR | CLUB | AVG | G | AB | R | Н | 2B | 3B | HR | RBI | SH | SF | HBP | BB | SO | SB | CS | OBP | OPS |
| 2008 | GCL Red Sox | .190 | 21 | 58 | 7 | 11 | 1 | 0 | 0 | 5 | 1 | 0 | 0 | 6 | 17 | 0 | 0 | .266 | .473 |
| 2009 | GCL Red Sox | .278 | 10 | 36 | 5 | 10 | 5 | 0 | 0 | 7 | 0 | 0 | 1 | 4 | 7 | 0 | 0 | .366 | .783 |
| | Lowell | .123 | 21 | 65 | 4 | 8 | 2 | 0 | 2 | 9 | 0 | 0 | 0 | 11 | 16 | 0 | 0 | .250 | .496 |
| 2010 | Greenville | .263 | 79 | 270 | 34 | 71 | 11 | 0 | 3 | 32 | 0 | 2 | 4 | 23 | 62 | 3 | 1 | .328 | .665 |
| 2011 | Greenville | .283 | 105 | 392 | 71 | 111 | 27 | 3 | 18 | 84 | 0 | 4 | 5 | 43 | 84 | 1 | 1 | .358 | .863 |
| 2012 | Salem | .266 | 81 | 293 | 43 | 78 | 17 | 0 | 7 | 41 | 3 | 2 | 4 | 40 | 70 | 2 | 2 | .360 | .756 |
| | Portland | .206 | 20 | 73 | 11 | 15 | 4 | 0 | 0 | 5 | 0 | 1 | 0 | 8 | 9 | 0 | 0 | .281 | .541 |
| 2013 | Portland | .290 | 96 | 342 | 48 | 99 | 19 | 1 | 5 | 48 | 3 | 4 | 3 | 47 | 44 | 7 | 5 | .376 | .771 |
| | Pawtucket | .000 | 1 | 3 | 0 | 0 | 0 | 0 | 0 | 0 | 0 | 0 | 0 | 1 | 0 | 0 | 0 | .250 | .250 |
| 2014 | Pawtucket | .279 | 66 | 244 | 35 | 68 | 17 | 0 | 3 | 20 | 2 | 2 | 1 | 21 | 52 | 0 | 1 | .336 | .721 |
| | BOSTON | .240 | 55 | 175 | 15 | 42 | 9 | 0 | 1 | 20 | 3 | 4 | 0 | 19 | 33 | 0 | 0 | .308 | .617 |
| 2015 | | | | | | | !! | WURED | | NOT P | LAY | | | | | | | | |
| 2016 | Pawtucket | .270 | 42 | 152 | 19 | 41 | 9 | 0 | 2 | 16 | 0 | 1 | 3 | 15 | 31 | 2 | 0 | .345 | .713 |
| | BOSTON | .227 | 57 | 172 | 21 | 39 | 9 | 1 | 1 | 12 | 0 | 0 | 2 | 10 | 39 | 0 | 0 | .277 | .585 |
| 2017 | BOSTON | .290 | 99 | 324 | 43 | 94 | 18 | 2 | 5 | 32 | 0 | 1 | 3 | 17 | 64 | 7 | 2 | .330 | .735 |
| 2018 | Portland | .500 | 1 | 2 | 1 | 1 | 0 | 0 | 0 | 3 | 0 | 1 | 0 | 0 | 0 | 0 | 0 | .333 | .833 |
| | Pawtucket | .273 | 3 | 11 | 1 | 3 | 0 | 0 | 0 | 1 | 0 | 0 | 0 | 1 | 1 | 0 | 0 | .333 | .606 |
| | BOSTON | .207 | 80 | 251 | 24 | 52 | 10 | 0 | 3 | 16 | 1 | 0 | 4 | 13 | 41 | 4 | 1 | .258 | .540 |
| 2019 | BOSTON | .276 | 138 | 482 | 66 | 133 | 26 | 1 | 23 | 72 | 3 | 3 | 0 | 33 | 101 | 4 | 2 | .321 | .798 |
| 2020 | BOSTON | .283 | 47 | 173 | 22 | 49 | 9 | 0 | 7 | 23 | 0 | 0 | 0 | 16 | 43 | 4 | 3 | .344 | .801 |
| 2021 | BOSTON | .258 | 138 | 458 | 51 | 118 | 23 | 1 | 6 | 49 | 1 | 4 | 2 | 33 | 84 | 8 | 4 | .308 | .659 |
| 2022 | BOSTON | .282 | 84 | 294 | 33 | 83 | 20 | 0 | 8 | 42 | 0 | 3 | 3 | 18 | 51 | 1 | 2 | .327 | .759 |
| | HOUSTON | .250 | 35 | 104 | 8 | 26 | 3 | 0 | - 1 | 10 | 0 | 0 | 0 | 4 | 18 | 0 | 2 | .278 | .585 |
| Minor | League Totals | .266 | 546 | 1941 | 279 | 516 | 112 | 4 | 40 | 271 | 9 | 17 | 21 | 220 | 393 | 15 | 10 | .344 | .734 |
| Major | League Totals | .261 | 733 | 2433 | 283 | 636 | 127 | 5 | 55 | 276 | 8 | 15 | 14 | 163 | 474 | 28 | 16 | .310 | .695 |
| | | | | v | ÁZQ | UEZ | 'S V | VILD | CA | RD | RE(| ORE | | | | | | | |
| YEAR | OPPONENT | AVG | G | AB | R R | UEZ H | 2B | 3B | HR | RBI | SH | SF | HBP | BB | SO | SB | CS | OBP | OPS |
| 2021 | New York-AL | .000 | 1 | 1 AD | 0 0 | 0 | 0 | JD | 0 0 | 0 | <u>оп</u> | <u> </u> | nbr | 0 | 1 | 3D | 0 | .000 | .000 |
| 2021 | New TOTK-AL | .000 | | | | | | | | | | | | U | 1 | U | U | .000 | .000 |
| | | | | VÁZ(| | | | ISIO | | ERI | | RECO | | | | | | | |
| YEAR | OPPONENT | AVG | G | | R | Н | 2B | 3B | HR | RBI | SH | SF | HBP | BB | SO | SB | CS | OBP | OPS |
| 2017 | Houston | .333 | 2 | | 1 | 2 | 0 | 0 | 0 | 0 | 0 | 0 | 0 | 2 | 2 | 0 | 0 | .500 | .833 |
| 2018 | New York-AL | .333 | 3 | | 2 | 3 | 0 | 0 | 1 | 2 | 0 | 0 | 0 | 1 | 2 | 0 | 0 | .400 | 1.067 |
| 2021 | Tampa Bay | .375 | 4 | 16 | 3 | 6 | 0 | 0 | 1 | 4 | 1 | 0 | 0 | 0 | 3 | 0 | 0 | .375 | .938 |
| 2022 | Seattle | .143 | 2 | 7 | 0 | 1 | 0 | 0 | 0 | 0 | 0 | 0 | 0 | 0 | 3 | 0 | 0 | .143 | .286 |
| Divisio | on Series Totals | .316 | 11 | 38 | 6 | 12 | 0 | 0 | 2 | 6 | 1 | 0 | 0 | 3 | 10 | 0 | 0 | .366 | .840 |
| | | VÁZ | QUE | Z'S | LEA | GUE | CH | AMI | PION | NSH | IP S | ERI | ES F | RECO | ORD | | | | |
| YEAR | OPPONENT | AVG | G | AB | R | Н | 2B | 3B | HR | RBI | SH | SF | HBP | BB | SO | SB | CS | OBP | OPS |
| 2018 | Houston | .154 | 5 | 13 | 1 | 2 | 1 | 0 | 0 | 0 | 0 | 0 | 0 | 0 | 3 | 0 | 0 | .154 | .385 |
| 2021 | Houston | .200 | 6 | 15 | 2 | 3 | 1 | 0 | 0 | 2 | 0 | 0 | 0 | 1 | 3 | 0 | 0 | .250 | .517 |
| 2022 | New York-AL | .333 | 1 | 3 | 1 | 1 | 0 | 0 | 0 | 2 | 0 | 0 | 0 | 1 | 0 | 0 | 0 | .500 | .833 |
| LCS To | | .194 | 12 | 31 | 4 | 6 | 2 | 0 | 0 | 4 | 0 | 0 | 0 | 2 | 6 | 0 | 0 | .242 | .500 |
| | | | | | | | | | | | | | | | | | | | |
| | | | | | | EZ'S | | RLE | | RIE | <u> </u> | ECO | | | | | | | |
| YEAR | OPPONENT | AVG | G | AB | R | Н | 2B | 3B | HR | RBI | SH | SF | HBP | BB | SO | SB | CS | OBP | OPS |
| 2018 | Los Angeles-NL | .200 | 4 | | 1 | 3 | 0 | 0 | 0 | 0 | 0 | 0 | 0 | 0 | 3 | 0 | 0 | .200 | .400 |
| 2022 | Philadelphia | .286 | 3 | | 0 | 2 | 0 | 0 | 0 | 1 | 0 | 0 | 1 | 0 | 3 | 0 | 0 | .375 | .661 |
| World | Series Totals | .227 | 7 | 22 | 1 | 5 | 0 | 0 | 0 | 1 | 0 | 0 | 1 | 0 | 6 | 0 | 0 | .261 | .488 |
| | | | V | ÁZG | UE2 | 715 (| ^ A D | EER | FIE | LDI | NG | REC | OPD | · | | | | | |
| POSIT | ION | PCT | v | G | 0 - 7 | | PO | EEK | Α | LUI | | E | OKL | TC | | DP | | | PB |
| Catche | | .994 | | 683 | 1 | | 568 | | 319 | | | <u>r</u> 35 | | 5922 | | 32 | | | 65 |
| First B | | .990 | | 20 | | | 94 | | 9 | | | າວ 1 | | 104 | | 32. 7 | | | J |
| | | | | | | | | | 9 1 | | | | | 104 | | | | | |
| Third I | | 1.000 | | 10 | | | 2 | | <u>1</u> | | | 0 | | | | 0 | | | ······································ |
| Secon | n D926 | .994 | | 71 | 7 | | <u>Z</u> 664 | | 333 | | | 0 3 6 | | 6 6033 | | 1 40 | | | 65 |
| <u>Totals</u> | | | | | | | | | | | | | | | | | | | 00 |
| | | VÁZQ | UE: | Z'S | PRO | FES | SIC | ANC | L IN | JU | REL | LIS | T H | IIST | ORY | | | | |
| DATEC | | | | | | | _ | | | | | | | | | | | | |

INJURY

July 8-September 1, 2018.......Boston.....Boston.....

LEVEL

.Boston.....

DATES



H/W: 6-5/246 B/T: L/R **OPENING DAY AGE: 25** BORN: 12/12/1997 in Forest Lake, MN RESIDES: Forest Lake, MN

ACQUIRED: 1st RD (39th overall), 2019 MLB Draft M.L. SERVICE: 19 days OPTIONS USED: 0 of 3 CONTRACT STATUS: Signed thru 2023

PERSONAL: Matthew John Wallner...Twitter: @Matt Wallner...Instagram: @matt wallner...Forest Lake, MN native who attended Forest Lake High School...named 2016 Minnesota Mr. Baseball...played collegiately at the University of Southern Mississippi for three seasons, hitting .337 (232-for-689) with 39 doubles, 58 home runs and 190 RBI in 189 games...in 2019, named to the Baton Rouge Regional All-Tournament Team, leading the Golden Eagles to the championship round after hitting .308 (4-for-13) with two home runs and five RBI...played for the 2018 USA Baseball Collegiate National Team...in 2017, named the Baseball America Freshman of the Year and was selected to BA All-America Second Team and Freshman All-America First Team...makes offseason home in Mississippi...enjoys watching college football during offseason...favorite non-baseball team is the Minnesota Vikings...favorite vacation spot is the beach...participated in 2023 TwinsFest at Target Field in January.

CAREER HIGHLIGHTS: One of 32 Minnesota natives to play for the Twins...was one of three Minnesota natives on Twins roster at one point in 2022 (also, Caleb Thielbar and Louie Varland)...named Sherry Robertson Award winner as 2022 Twins minor league Player of the Year...made major league debut on September 17, 2022 at Cleveland and recorded his first major league hit in that game, a solo home run off Shane Bieber; became 12th Twin to homer in his first major league game...selected to start in 2022 SiriusXM All-Star Futures Game at Dodger Stadium...entered 2022 as the 14th-best prospect in the Twins organization, per MLB.com.

RBI: 3, 9/28/22 vs. CWS HR: 1. 2x. last 9/27/22 vs. CWS GS: - -SB: 1, 9/29/22 vs. CWS Hit-Streak: 4, 9/18-21/22 **MULTI-HR GAMES**

CAREER HIGHS

Hits: 3, 9/21/22 at KC

POSTSEASON CAREER: Has never appeared at major league level.

2022-

- Began season with Double-A Wichita.
- Recorded four hits three times for the Wind Surge: May 6 vs. Tulsa, June 4 vs. Frisco and July 13 vs. Arkansas.
- Recorded four multi-homer games while at Wichita: April 30 at Arkansas, June 21 vs. San Antonio, June 30 at Springfield and July 4 vs. Amarillo.
- Named Twins minor league Player of the Week three times: June 26 and July 10 with Wind Surge, and September 4 with Saints.
- * Named Texas League Hitter of the Week June 27...led the league with 1.508 OPS, three home runs and six RBI; batted .429 with five walks.
- # Hit .345 (29-for-84) with five doubles, one triple, eight home runs, 17 RBI, 24 runs scored and a 1.214 OPS in 27 June games at Wichita.
- Promoted to Triple-A St. Paul July 14...at time of promotion, ranked first in the Texas League in RBI (64) and intentional walks (5), tied for first in extra base hits (37), second in home runs (21) and walks (62), third in number of pitches seen (1393), tied for third in runs (61), fourth in on base percentage (.436), slugging (.597), OPS (1.033), and extra-base hits (37), and 10th in hits (80).
- ▼ Selected to start in the SiriusXM All-Star Futures Game at Dodger Stadium July 16...batted fifth and played rightfield, going 1-for-2 with a home run, two RBI and one run scored.
- # Hit walk-off single in 10th inning for Saints August 21 vs. Scranton/Wilkes-Barre.
- Recorded first cycle in 30-season Saints franchise history, going 5-for-6 with two doubles, a triple, a homer, six RBI and two runs scored September 1 vs. Omaha...five hits and six RBI tied minor league career highs.
- * Had contract selected by Minnesota September 17.
- * Made major league debut in Game 1 of a doubleheader September 17 at Cleveland...recorded first career hit in that game, a solo home run off Shane Bieber...became 12th Twin to homer in first career major league game.
- * Recorded first career three-hit game September 21 at Kansas City, hitting one double and two
- # Hit home run September 27 vs. Chicago-AL, off Lance Lynn, a ball that registered at 113.8 mph exit velocity, the fifth-hardest hit ball by a Twin on season and 48th hardest in baseball in 2022... the hit was measured at a 45.0° launch angle, one of nine players in baseball to hit a home run at that sharp of launch angle on season...also tied Eduardo Escobar (June 18, 2016 vs. New York-AL) for highest launch angle on a home run in club history in the Statcast Era.
- * Recorded three RBI for Twins September 28 vs. Chicago-AL.
- * Combined to hit .273 (140-for-512) with 35 doubles, four triples, 29 home runs, 105 RBI, 94 runs scored, 102 walks, a .404 on-base percentage, a .527 slugging percentage and a .931 OPS in 146 games between Minnesota, St. Paul and Wichita.
- Ranked first among all Twins minor leaguers in RBI (95), doubles (32) and total bases (248), second in home runs (27) and walks (97), and third in hits (127), runs scored (90) and games played (128).

SHERRY ROBERTSON AWARD

| TWINS ML PLAYER OF THE YEAR | SINCE '13 |
|-----------------------------|-----------|
| Matt Wallner, OF | 2022 |
| Jose Miranda, IF | 2021 |
| None Awarded (no season) | 2020 |
| Trevor Larnach, OF | 2019 |
| Alex Kirilloff, OF | 2018 |
| Mitch Garver, C | 2017 |
| Zack Granite, OF | 2016 |
| Max Kepler, OF/1B | 2015 |
| Kennys Vargas, 1B/DH | 2014 |
| Byron Buxton, OF | 2013 |
| | |

- * Named an outfielder on Minor League Baseball's Texas League All-Star team.
- Named winner of Sherry Robertson Award as Twins minor league Player of the Year...hit .277 (127-for-458) with 32 doubles, four triples, 27 home runs, 95 RBI, 90 runs scored and a .953 OPS in 128 minor league games...became fourth Minnesota native to win award, joining Kent Hrbek (1981). Michael Restovich (1999) and Joe Mauer (2003).
- * Named outfielder on Twins' MiLB.com organizational All-Star team.
- Ranked as Twins fifth-best prospect in organization by MLB.com after season.
- Ranked as sixth-best prospect, best power hitter and best outfield arm in Twins system by Baseball America, entering 2023.
- Ranked as seventh-best prospect in Twins system by MLB.com, entering 2023.

2020: Ranked by MLB.com as the 13th-best prospect in the Twins system...did not appear in a professional game as the minor league season was cancelled due to COVID-19...participated in instructional league in Fort Myers, FL in October.

2021: Spent the entirety of his first full season with Low-A Cedar Rapids, except for a two-game rehab stint with the GCL Twins...notched his first career two-homer game on May 5 vs. Peoria, the second game of the season...went 3-for-4 with a career-high six RBI in the game...went 4-for-5 with one triple and one home run on May 20 vs. Beloit, setting a single-game career high in hits...missed time on the 7-day Injured List from May 20 with a right wrist sprain...later examinations revealed a broken hamate bone that required surgery...appeared in two games on rehab assignment with the GCL Twins, going 2-for-6 with two runs scored...recorded back-to-back three-hit games July 27-28 at Wisconsin, going a combined 6-for-9 with four runs scored, two doubles, three home runs and four RBI...had his second career two-homer game on July 27...overall, batted .264/.350/.508 (68-for-258) with 14 doubles, two triples, 15 home runs, 47 RBI, 28 walks and 39 runs scored in 66 games for the Kernels... played for Scottsdale in the Arizona Fall League after the season...batted .303 (20-for-66) with two doubles, six home runs, 15 RBI, nine walks, 11 runs scored, a .405 on-base percentage, a .606 slugging percentage and a 1.011 OPS in 18 games...ranked among the AFL league leaders in home runs (T-4th), slugging percentage (7th) and OPS (10th).

2019: Made professional debut for Rookie-Elizabethton, playing in his first game June 20 vs. Bluefield...singled in his first career at-bat...hit safely in each of his first eight career games, batting .314 (11-for-35) with one homer and two RBI in that span...promoted to Low-A Cedar Rapids August 21 and finished the season with the Kernels...batted .258/.357/.452 (65-for-252) with 21 doubles, two triples, eight homers, 34 RBI, 42 runs scored and 24 walks in 65 games combined between Elizabethton and Cedar Rapids.

PROFESSIONAL: Selected by the Twins in the first round (39th overall) of the 2019 First-Year Player Draft; signed by scout Derrick Dunbar... originally selected by the Twins in the 32nd round of the 2016 First-Year Player Draft but opted to play college baseball...became the second player in Southern Mississippi history to be drafted by the Twins (Brian Dozier), and the highest Southern Mississippi player to be selected in the draft.

| | | | | 1 | WAL | LNE | R'S | PLA | YIN | G R | ECO | RD | | | | | | | |
|-------|---------------|------|-----|-----|-----|-----|-----|-------|--------|-------|------|----|-----|-----|-----|----|----|------|-------|
| YEAR | CLUB | AVG | G | AB | R | Н | 2B | 3B | HR | RBI | SH | SF | HBP | BB | SO | SB | CS | OBP | OPS |
| 2019 | Elizabethton | .269 | 53 | 208 | 35 | 56 | 18 | 1 | 6 | 28 | 0 | 0 | 11 | 19 | 66 | 1 | 1 | .361 | .813 |
| | Cedar Rapids | .205 | 12 | 44 | 7 | 9 | 3 | 1 | 2 | 6 | 0 | 0 | 4 | 5 | 14 | 0 | 0 | .340 | .794 |
| 2020 | | | | | | | N0 | SEASO | N - DI | D NOT | PLAY | | | | | | | | |
| 2021 | GCL Twins | .333 | 2 | 6 | 2 | 2 | 0 | 0 | 0 | 0 | 0 | 0 | 0 | 0 | 2 | 0 | 0 | .333 | .667 |
| | Cedar Rapids | .264 | 66 | 258 | 39 | 68 | 14 | 2 | 15 | 47 | 0 | 1 | 7 | 28 | 98 | 0 | 1 | .350 | .858 |
| 2022 | Wichita | .299 | 78 | 268 | 61 | 80 | 15 | 1 | 21 | 64 | 0 | 5 | 7 | 62 | 107 | 8 | 5 | .436 | 1.033 |
| | St. Paul | .247 | 50 | 190 | 29 | 47 | 17 | 3 | 6 | 31 | 0 | 0 | 4 | 35 | 63 | 1 | 0 | .376 | .839 |
| | MINNESOTA | .228 | 18 | 57 | 4 | 13 | 3 | 0 | 2 | 10 | 0 | 0 | 2 | 6 | 25 | 1 | 0 | .323 | .709 |
| Minor | League Totals | .269 | 261 | 974 | 173 | 262 | 67 | 8 | 50 | 176 | 0 | 6 | 33 | 149 | 350 | 10 | 7 | .382 | .890 |
| Major | League Totals | .228 | 18 | 57 | 4 | 13 | 3 | 0 | 2 | 10 | 0 | 0 | 2 | 6 | 25 | 1 | 0 | .323 | .709 |

| | WALLNER'S CAREER FIELDING RECORD | | | | | | | | | | |
|----------|----------------------------------|----|----|---|---|----|----|----|--|--|--|
| POSITION | PCT | G | P0 | Α | E | TC | DP | PB | | | |
| Outfield | .935 | 16 | 29 | 0 | 2 | 31 | 0 | | | | |

| WALI | NER'S PROFESSIONAL INJURE | D LIST HISTORY |
|----------------------|---------------------------|--------------------|
| DATES | INJURY | LEVEL |
| May 26-July 20, 2021 | Right Wrist Sprain | Low-A Cedar Rapids |





PERSONAL: Brian Tyler White...Twitter: @twhite409...Instagram: @tywhite09...three-year varsity member as an infielder and catcher at Chase High School in Forest City, NC, receiving Southwestern 2A-3A All-Conference and All-County recognition during all three of his seasons...hit .407 and helped lead Chase NS to the Southwestern 2A-3A conference championship...named to the All-State Team during his senior season...played four seasons at Western Carolina University (2010-2013) as a first and third baseman... Batted .325 with 77 multi-hit games during his career, finishing with the fourth-most hits (287) and 3rd-most doubles (64) in program history...named the Southern Conference Player of the Year as a senior in 2013, while also receiving All-Southern Conference First Team honors and Louisville Slugger Third Team All-American recognition.

RESIDES: Houston, TX

CAREER HIGHLIGHTS: Twins are sixth MLB organization (Houston - 2013-19, Los Angeles-NL - 2019, Toronto - 2021, Milwaukee - 2022, Atlanta - 2022)...played one season for SK in the Korean Baseball Organization in 2020...in April 2016, became the first rookie position player in American League history to win the AL Player of the Week award for the first week of a season (April 4-10)...made major league debut on April 5, 2016 at New York-AL as a pinch hitter and went 1-for-1 with a hit by pitch; singled in his first at-bat against Chasen Shreve...set Astros club records for most RBI within a player's first five major league games (9), most hits within a player's first eight major league games (13), and most homers within a player's first 15 major league games (5)...in 2015, named the MiLB.com Fans' Choice for Best Offensive Player in addition to being named a Double-A Texas League Midseason All-Star.

POSTSEASON CAREER: Has hit .231 (3-for-13) with one double and three walks in eight career postseason games, all with Houston in 2018...2018: Went 2-for-3 with a double and hit-by-pitch in his first-career postseason game in Game 1 of the ALDS vs. Cleveland...drew two intentional walks in Game 2 of the ALDS...

became the fourth player in Astros history with multiple intentional walks in a playoff game...also Jose Altuve (2017 ALDS Game 2), Mike Lamb (2005 NLDS Game 3) and Jose Cruz (3 in 1980 NLCS Game 3)...went 0-for-7 with one walk in five ACLS games vs. Boston, being used mostly in pinch-hitting role.

2022:

- * Was in spring training with Milwaukee after signing as minor league free agent January 11...reassigned to minor league camp March 23 and began season with Triple-A Nashville.
- * Homered twice on July 17 vs. Memphis, driving in season-high four runs.
- Acquired by Atlanta via trade August 16 in exchange for cash...reported to Triple-A Gwinnett where he finished the season.
- * Drew season-high three walks three times on season: April 12 at Gwinnett, July 1 vs. Indianapolis and August 24 at Lehigh Valley.
- * Recorded 500th career minor league RBI August 18 vs. Memphis.
- * Played 49 games (48 starts) at first base and 48 games (all starts) at designated hitter on season.
- Combined to hit .230 (82-for-357) with 13 doubles, two triples, 16 home runs, 58 RBI, 70 walks, a .357 on-base percentage and a .769 OPS in 103 games between Nashville and Gwinnett...16 home runs marked second-most of minor league career (25 with Fresno/Corpus Christi in 2015).
- * Declared free agency November 10 and signed minor league contract with Minnesota December 3.

2021: Played season in the Toronto Blue Jays organization, batting .292 with 13 HR and 65 RBI in 105 games at Triple-A Buffalo...led the Triple-A East in walks (80) and ranked among the leaders in OBP (2nd, .424), batting average (6th, .292), OPS (8th, .900), doubles (T-9th, 26) and RBI (T-9th, 65).

2020: Played nine games for the SK Wyverns of the Korean Baseball Organization...posted a .685 OPS while going 3-for-22 with a double, a homer, four RBJ, six walks and just one strikeout.

2019: Played 71 games for the Houston Astros and 12 contests for the Los Angeles Dodgers...pitched four times for Houston, combining for seven hits and eight runs allowed over 3.1 innings...traded to the Dodgers in exchange for RHP Andre Scrubb on July 25...batted .225 for Houston and .045 for Los Angeles-NL, ending his campaign with a career-long 0-for-20 drought...placed on the Injured List with a right trapezius strain for the remainder of the season on Aug. 13.

2018: Marked the third consecutive season that he saw major league action...posted an .888 OPS (.354 OBP/.533 SLG) in 66 games with Houston... among AL players with at least 200 plate appearances, ranked 10th in OPS...had two stints with the Astros, but became a permanent fixture in Houston's lineup following the All-Star Break...in 51 games after the All-Star Break, hit .287 (51-for-178) with 24 extra-base hits (11 doubles, 3 triples, 10 HR) and a .901 OPS (.350 OBP/.551 SLG)...hit all 12 of his homers and recorded all 42 of his RBI over his final 47 games...hit .305 (18-for-59) with a 1.010 OPS vs. left-handed pitchers, the fifth-best OPS in the American League vs. left-handed pitchers (min. 50PAs)...hit .333

CAREER HIGHS

Hits: 4, 8/4/17 vs. TOR RBI: 5, 8/4/17 vs. TOR

HR: 2, 3x, last 8/15/18 vs. COL

GS: 1, 6/23/19 at NYY

CONTRACT STATUS: Signed thru 2023

SB: 1, 6/10/16 at TB **Hit-Streak**: 8, 8/7-19/18

WALK-OFF HITS/PA

8/29/18 vs. OAK (HR)

5/17/16 at CWS 8/4/17 vs. TOR 8/15/18 vs. COL



(18-for-54) with four homers, 29 RBI and a 1.126 OPS (.422 OBP/.704 SLG) with runners in scoring position...posted an .822 OPS in two-strike counts, the second-best mark in the Majors behind Mookie Betts (.925)...was the third-best single-season mark in franchise history behind Jeff Bagwell (.923 in 1994) and Bill Spiers (.848 in 1997)...opened the season at Triple A Fresno...was recalled to Houston on June 15...optioned to Triple-A on July 15...recalled a final time on July 29...hit a walkoff home run off Jeurys Familia on Aug. 29 vs. Oakland...was his first-career walkoff hit...became the second designated hitter in club history to hit a walkoff homer, joining Chris Carter (June 12, 2014 vs. ARI)...was the 81st walkoff homer hit in the majors during the 2018 season, setting a new single-season major league record...batted .231 (3x13) with a double, three walks and a .444 OBP in eight Postseason games...went 2-for-3 with a double and a hit-by-pitch in his first-career Postseason game in Game 1 of the ALDS vs. Cleveland...drew two intentional walks in Game 2 of the ALDS...became the fourth player in Astros history with multiple intentional walks in a playoff game...also Jose Altuve 2017 ALDS Game 2), Mike Lamb (2005 NLDS Game 3) and Jose Cruz (3 in 1980 NLCS Game 3)...prior to his first recall to Houston, was leading the Triple-A Pacific Coast League in OBP (.444), while ranking third in OPS (1.023) and sixth in batting average (.338)...overall at Triple-A Fresno, hit .333 (85x255) with 18 doubles, 14 homers, 53 RBI and a 1.013 OPS (.444 OBP/.569 SLG) in 70 games... posted a 56-game on-base streak at Triple-A spanning the 2017-18 seasons.

2017: Had 22-game stint with the Houston Astros, his second season in the majors...knocked nine extra-base hits (6 doubles, 3 homers), posting an .853 OPS (.328 OBP/.525 SLG)...per Statcast, posted the 12th-best barrels-per-plate-appearance mark (9.0) among all major league players with at least 30 batted balls...went 4-for-5 with two homers and five RBI on Aug. 4 vs. Toronto...set career highs for hits and RBI in a game...was his second career multi-homer game (also May 17, 2016 at CWS)...hit a solo homer in his first plate appearance on Aug. 5 vs. TOR, becoming the first Astros player with homers in three-straight plate appearances since Craig Biggio in 2006...named the Astros June Minor League Player of the Month after hitting .381 (40-for-105) with 10 doubles, nine homers, 28 RBI and a 1.189 OPS...made the Astros playoff roster for the ALDS vs. Boston, but did not appear in any games.

2016: Made his major league debut, hitting 16 doubles and eight home runs across 86 total games with the Astros...made the Astros major league roster out of Spring Training but ultimately had three stints with Houston...became the first rookie position player in American League history to win the AL Player of the Week award for the first week of a season (April 4-10)...during the week, which spanned six games, hit .556 (10-for-18) with two doubles, three homers and nine RBI, leading all major league hitters in batting average and slugging percentage...set club records for most RBI within a player's first five major league games (9), most hits within a player's first eight major league games (13), and most homers within a player's first 15 major league games (5)...hit .462 (6-for-13) with four doubles, four RBI, one walk and a 1.269 OPS as a pinch-hitter...marked the most pinch-hit doubles by a rookie in club history, and the third-most by an AL rookie since 1974 behind Carlos Baerga and Kevin Reimer, who both recorded five as rookies in 1990...marked the most pinch-hit doubles by an AL player overall since Jim Thome hit four in 2010...played 58 games at first base (50 starts), 15 games as the designated hitter (13 starts), three games at third base (no starts) and two games at second base (one start)...entered Spring Training as a non-roster invitee before making his first career Opening Day roster...was selected to the major league roster on April 1...was optioned to Triple-A Fresno on June 17...recalled to Houston on July 29, before getting optioned to Triple-A on Aug. 20...recalled to Houston on Sept. 2 and remained in the majors for the rest of the season...made his major league debut on April 5 at New Yotk-AL as a pinch hitter and went 1-for-1 with a hit by pitch...singled in his first at-bat against LHP Chasen Shreve...became the sixth player in club history to record his first career hit on Opening Day, and the first since James Mouton on April 4, 1994 vs. Montreal...also became the fifth player in club history to get hit by a pitch in his MLB debut, and the first since Hunter Pence on April 28, 2007...went 3-for-4 with his first-career homer and four RBI on April 7 at New York-AL in what was his third career game...also marked the first RBI of his career...the homer was a two-run shot off RHP Nate Eovaldi... joined George Bjorkman (July 13, 1983 vs. MON) as the only players in club history to have a four-RBI game within their first three games in the majors...the next day on April 8 at Milwaukee, went 3-for-4 with a homer and three RBI...per Elias, became the first major league player to record nine-or-more hits within his first 13 at-bats in the majors since Mike Schemer in 1945 (9-for-13)...also became the second player since at least 1913 to record two games with at least three hits and three RBI within his first four major league games, joining Jack Merson (1951)...homered for the third consecutive game on April 9 at Milwaukee...became the ninth AL player since 1913 to homer in three of his first five games, with the most recent being Josh Phegley (2013) and Yoenis Cespedes (2012)...led the majors in batting (.556) and slugging (1.167) during the week, while leading the AL in OBP (.591) and ranking tied for first in hits (10) and RBI (9)...recorded a double and two homers on May 17 at Chicago-AL for his first career multi-homer game...pitched 1.0 inning of relief on Aug. 18 at Baltimore in a 13-5 Astros loss...gave up a solo homer in the inning... was his first career appearance as a pitcher in the major leagues...named the Fresno July Player of the Month after hitting .322 (28-for-87) with eight homers, 20 RBI and a 1.024 OPS in 23 games during the month...ranked fifth in the Triple-A Pacific Coast League in July OPS.

2015: Was named the MiLB.com Fans' Choice for Best Offensive Player in addition to being named a Double-A Texas League Midseason All-Star.. combined to hit .325 (131-for-403) with 25 doubles, 14 homers and a .939 OPS (.442 OBP/.496 SLG) in 116 games between Triple-A Fresno (57 G) and Double A Corpus Christi (59 G)...received 22 percent of the vote for the Fans' Choice award, beating out fellow Astros farmhand A.J. Reed (18%) and eight other minor league baseball players from various organizations for the honor...was the second Astros minor league player to win the award, with George Springer receiving the nod in 2013...in the postseason with Fresno, batted .359 (14-for-39) with two doubles, three home runs, 11 RBI and five runs scored...in Game 5 of the PCL Championship-clinching victory over Round Rock, hit a go-ahead, two-run homer in the bottom of the first inning that gave the Grizzlies the lead for good...went 2-for-4 with a double, RBI, walk and run scored in the 7-0, Triple-A National Championship win over Columbus at Southwest University Ballpark in El Paso...following the season, played for Estrellas de Oriente in the Dominican Winter League and was named the MVP of the league.

2014: In first full season as a professional, appeared in 114 games between Low-A Quad Cities (71 G) and High-A Lancaster (43 G)...batted .290 (113-for-389) with a career-high 15 homers, 33 doubles and .911 OPS (.410 OBP/.501 SLG) between the two levels...was named the Quad Cities Player of the Month for June after batting .324 (22-for-68) with four doubles, a triple, five homers and a .632 slugging percentage...helped lead the JetHawks to the California League Championship, batting .259 (7-for-27) with two homers in eight Postseason games.

2013: Played in 64 games at three different levels...hit .322 (77-for-239) between Rookie-Greeneville (18g), the Rookie GCL Astros (18g) and Short-A Tri-City (28g)...had a three-double effort on July 12 at GCL Yankees2...helped lead Tri-City to the New York-Penn League Championship.

PROFESSIONAL: Originally selected by Houston in 33rd round of 2013 First-Year Player Draft; signed by scout Tim Bittner...acquired by Los Angeles-NL from Astros in exchange for right-handed pitcher Andre Scrubb on July 25, 2019...released by Dodgers on July 14, 2020...signed with Toronto as free agent on December 21, 2020...signed as minor league free agent with Milwaukee on January 11, 2022...signed as minor league free agent with Minnesota on December 3, 2022.

| | | | | | WH | IITE | 'S P | LAY | ING | RE | COR | D | | | | | | | |
|-------|-------------------|------|-----|------|-----|------|------|-----|-----|-----|-----|----|-----|-----|-----|----|----|------|-------|
| YEAR | CLUB | AVG | G | AB | R | Н | 2B | 3B | HR | RBI | SH | SF | HBP | BB | SO | SB | CS | OBP | OPS |
| 2013 | GCL Astros | .365 | 18 | 63 | 11 | 23 | 9 | 0 | 1 | 15 | 0 | 1 | 7 | 7 | 7 | 0 | 2 | .474 | 1.030 |
| | Greeneville | .344 | 18 | 64 | 10 | 22 | 3 | 0 | 2 | 12 | 0 | 1 | 1 | 7 | 8 | 2 | 0 | .411 | .895 |
| | Tri-City | .286 | 28 | 112 | 19 | 32 | 2 | 0 | 3 | 25 | 0 | 1 | 1 | 13 | 9 | 1 | 0 | .362 | .746 |
| 2014 | Lancaster | .267 | 43 | 150 | 28 | 40 | 13 | 1 | 8 | 23 | 0 | 1 | 7 | 28 | 27 | 0 | 0 | .403 | .930 |
| | Quad Cities | .305 | 71 | 239 | 41 | 73 | 20 | 1 | 7 | 41 | 0 | 4 | 12 | 35 | 40 | 0 | 1 | .414 | .899 |
| 2015 | Corpus Christi | .284 | 59 | 190 | 33 | 54 | 6 | 0 | 7 | 40 | 0 | 2 | 2 | 42 | 35 | 1 | 0 | .415 | .842 |
| | Fresno | .362 | 57 | 213 | 37 | 77 | 19 | 1 | 7 | 59 | 0 | 2 | 2 | 42 | 38 | 0 | 1 | .467 | 1.026 |
| 2016 | Fresno | .241 | 44 | 174 | 28 | 42 | 4 | 1 | 13 | 29 | 0 | 0 | 0 | 16 | 30 | 1 | 1 | .305 | .805 |
| | HOUSTON | .217 | 86 | 249 | 24 | 54 | 16 | 0 | 8 | 28 | 0 | 2 | 2 | 23 | 65 | 1 | 0 | .286 | .664 |
| 2017 | Fresno | .301 | 111 | 436 | 84 | 131 | 22 | 1 | 25 | 89 | 1 | 7 | 6 | 47 | 101 | 7 | 3 | .371 | .899 |
| | HOUSTON | .279 | 22 | 61 | 7 | 17 | 6 | 0 | 3 | 10 | 0 | 1 | 1 | 4 | 16 | 0 | 1_ | .328 | .853 |
| 2018 | Fresno | .333 | 70 | 255 | 55 | 85 | 18 | 0 | 14 | 53 | 0 | 4 | 8 | 46 | 39 | 1 | 1 | .444 | 1.013 |
| | HOUSTON | .276 | 66 | 210 | 27 | 58 | 12 | 3 | 12 | 42 | 0 | 1 | 2 | 24 | 49 | 0 | 1_ | .354 | .888 |
| 2019 | HOUSTON | .225 | 71 | 218 | 16 | 49 | 14 | 0 | 3 | 21 | 0 | 3 | 0 | 32 | 74 | 0 | 0 | .320 | .651 |
| | LOS ANGELES-NL | .046 | 12 | 22 | 2 | 1 | 0 | 0 | 0 | 2 | 0 | 0 | 0 | 4 | 4 | 0 | 0 | .192 | .238 |
| 2020 | SK (KBO) | .136 | 9 | 22 | 3 | 3 | 1 | 0 | 1 | 4 | 0 | 0 | 2 | 6 | 1 | 0 | 0 | .367 | .685 |
| 2021 | Buffalo | .292 | 105 | 353 | 54 | 103 | 26 | 0 | 13 | 65 | 0 | 5 | 5 | 80 | 73 | 2 | 2 | .424 | .900 |
| 2022 | Nashville | .230 | 75 | 269 | 39 | 62 | 11 | 2 | 13 | 46 | 0 | 2 | 4 | 50 | 69 | 4 | 1 | .357 | .788 |
| | Gwinnett | .227 | 28 | 88 | 9 | 20 | 2 | 0 | 3 | 12 | 0 | 4 | 0 | 20 | 19 | 1 | 0 | .357 | .709 |
| Minor | League Totals | .293 | 727 | 2606 | 448 | 764 | 155 | 7 | 116 | 509 | 1 | 34 | 55 | 433 | 495 | 20 | 12 | .400 | .892 |
| Ameri | can League Totals | .241 | 245 | 738 | 74 | 178 | 48 | 3 | 26 | 101 | 0 | 7 | 5 | 83 | 204 | 1 | 2 | .319 | .739 |
| | nal League Totals | .045 | 12 | 22 | 2 | 1 | 0 | 0 | 0 | 2 | 0 | 0 | 0 | 4 | 4 | 0 | 0 | .192 | .238 |
| Major | League Totals | .236 | 257 | 760 | 76 | 179 | 48 | 3 | 26 | 103 | 0 | 7 | 5 | 87 | 208 | 1 | 2 | .316 | .725 |

| | | | | WHI | TE' | S DI | IVIS | ION | SEF | RIES | RE | COR | D | | | | | | |
|------|-----------|------|---|-----|-----|------|------|-----|-----|------|----|-----|-----|----|----|----|----|------|-------|
| YEAR | OPPONENT | AVG | G | AB | R | Н | 2B | 3B | HR | RBI | SH | SF | HBP | BB | SO | SB | CS | OBP | OPS |
| 2018 | Cleveland | .500 | 3 | 6 | 0 | 3 | 1 | 0 | 0 | 0 | 0 | 0 | 1 | 2 | 2 | 0 | 0 | .667 | 1.333 |

| | | MHI. | TE' | S LE | AGI | JE (| HA | MPI | ONS | HIP | SEF | RIES | RE | COR | D | | | | |
|------|----------|------|-----|------|-----|------|----|-----|-----|-----|-----|------|-----|-----|----|----|----|------|------|
| YEAR | OPPONENT | AVG | G | AB | R | Н | 2B | 3B | HR | RBI | SH | SF | HBP | BB | SO | SB | CS | OBP | OPS |
| 2018 | Boston | .000 | 5 | 7 | 0 | 0 | 0 | 0 | 0 | 0 | 0 | 0 | 0 | 1 | 5 | 0 | 0 | .222 | .222 |

| | | WHITE' | S CAREEF | RFIELDIN | IG RECO | RD | | |
|-------------|-------|--------|----------|----------|---------|------|-----|----|
| POSITION | PCT | G | P0 | Α | E | TC | DP | PB |
| First Base | .993 | 175 | 1122 | 74 | 8 | 1204 | 100 | |
| Second Base | 1.000 | 6 | 2 | 3 | 0 | 5 | 0 | _ |
| Third Base | .000 | 3 | 0 | 0 | 0 | 0 | 0 | _ |
| Outfield | 1.000 | 2 | 2 | 0 | 0 | 0 | 0 | — |
| Totals | .993 | 186 | 1126 | 77 | 8 | 1209 | 100 | _ |

| | | | | V | VHI. | TE' | S P | ITC | HING | RE | COI | RD | | | | | | | |
|--------|-----------|-----|-------|---|------|-----|-----|-----|------|----|-----|----|----|----|----|----|----|-----|------|
| YEAR | CLUB | W-L | ERA | G | GS | CG | SH | SV | IP | Н | R | ER | HR | HB | BB | SO | WP | K/9 | BAA |
| 2016 | Houston | 0-0 | 9.00 | 1 | 0 | 0 | 0 | 0 | 1.0 | 1 | 1 | 1 | 1 | 0 | 0 | 0 | 0 | 0.0 | .250 |
| 2017 | Houston | 0-0 | 18.00 | 1 | 0 | 0 | 0 | 0 | 1.0 | 2 | 2 | 2 | 1 | 0 | 0 | 0 | 0 | 0.0 | .400 |
| 2019 | Houston | 0-0 | 21.60 | 4 | 0 | 0 | 0 | 0 | 3.1 | 7 | 8 | 8 | 4 | 0 | 5 | 2 | 0 | 5.4 | .438 |
| Pitchi | ng Totals | 0-0 | 18.56 | 6 | 0 | 0 | 0 | 0 | 5.1 | 10 | 11 | 11 | 6 | 0 | 5 | 2 | 0 | 3.4 | .400 |

| | WHITE'S PROFESSIONAL INJURED I | IST HISTORY |
|-----------------------------|--------------------------------|----------------|
| DATES | INJURY | LEVEL |
| August 12-end of 2019 seaso | nRight Trapezius Strain | Los Angeles-NL |

H/W: 6-0/208 B/T: R/R **OPENING DAY AGE: 26** BORN: 11/23/1996 in Garden Grove, CA RESIDES: Garden Grove, CA

ACQUIRED: 8th RD. 2018 MLB Draft M.L. SERVICE: None OPTIONS USED: 0 of 3 CONTRACT STATUS: Signed thru 2023

PERSONAL: Chris Kenichi Williams...Twitter: @chrisw316...Instagram: @ckw27...attended Garden Grove High School and named All-State as a senior, league MVP as a senior...named All-League selection as a sophomore, junior and senior...named team MVP as a sophomore, junior and senior...member of the conference championship-winning teams as a junior and senior...lettered four times in baseball...began collegiate career with Golden West College in the California Community College Athletic Association and was team MVP in 2015...played three seasons for Clemson University from 2016-18, majoring in management...became Tigers starting catcher in 2017; did not start at catcher late in the season due to his second injury of the year...became the everyday first baseman in 2018...in 2018: named Johnny Bench Award Watch List member...named Third-Team All-ACC selection...hit .281 with 54 runs, 12 doubles, 18 homers, 72 RBIs, a .562 slugging percentage, .401 on-base percentage, 43 walks, seven hit-by-pitches and three steals in 63 games (63 starts, including 59 at first base, three at catcher and one as the DH)...tied for 12th in the nation in RBI, tied for 17th in homers and tied for 22nd in RBI-per-game (1.14)...preseason second-team All-American by Collegiate Baseball Newspaper...No. 5 catcher in the nation in the preseason by D1Baseball...No. 6 senior in the nation in the preseason by Perfect Game...one of the top-75 seniors in the nation in the preseason by D1Baseball...No. 20 ACC prospect for the 2018 draft in the preseason by Baseball America...No. 24 ACC prospect for the 2018 draft in the preseason by D1Baseball...No. 29 ACC prospect for the 2018 draft in the preseason by Perfect Game... named two-time Clemson Regional All-Tournament selection...enjoys golfing in spare time.

- Played a few games with Twins in spring training as minor league depth player, coming over from minor league side occasionally...began season with Double-A Wichita.
- Recorded season-long 12-game hitting streak for Wind Surge from May 10-29, hitting .395 (17-for-43) with a 1.207 OPS in that span.
- # Hit .327 (18-for-55) with a 1.011 OPS in 16 May games for the Wind Surge.
- Named Texas League Player of the Week for July 19, hitting .462 (12-for-26) with three doubles, six home runs, a .500 on-base percentage. a 1.269 slugging percentage and a 1.769 OPS for Wind Surge...also hit grand slam July 14 vs. Arkansas.
- Recorded multiple hits in five-straight games from July 13-17, a stretch that included 11 hits, two doubles, six home runs and 18 RBI.
- # Hit .303 (27-for-89) with 11 home runs, 30 RBI and a 1.130 OPS in 24 July games for the Wind Surge.
- Fromoted to Triple-A St. Paul August 11 where he finished season...at time of promotion, ranked fourth in the Texas League in slugging percentage (.542), sixth in OPS (.914) and seventh in homers (18).
- Recorded three four-RBI games for Saints in August, including consecutive games August 28 at Iowa and August 30 vs. Omaha.
- Played 83 games (81 starts) at first base, 24 games (21 starts) at catcher, seven games (all starts) at designated hitter and six games (all starts) in leftfield for both levels combined.
- Combined to hit .246 (104-for-422) with 21 doubles, one triple, 28 home runs, 89 RBI, a .343 on-base percentage, a .500 slugging percentage and an .843 OPS in 117 games between St. Paul and Wichita...hit .289 (28-for-97) with six homers and a .908 OPS vs. left-handed pitching, compared to .234 (75-for-321) with 21 homers and an .818 OPS vs. righties.
- * Led Twins minor leaguers in home runs (28), second in RBI (89) and slugging percentage (.500), fifth in total bases (211), sixth in walks (67), 10th in hits (104) and tied for 10th in doubles (21).
- * Named first baseman on Twins' MiLB.com organizational All-Star team.

2021: Split season between High-A Cedar Rapids and Double-A Wichita...spent some time on major league side of spring training during March as depth player...played 33 games (32 starts) at catcher and six games (all starts) at first base for both Cedar Rapids and Wichita combined.

2020: Did not play professionally with minor league season cancelled due to COVID-19.

2019: Spent most of season with Low-A Cedar Rapids and was promoted to High-A Fort Myers for 15 games from July 26-August 28...placed on 7-day Injured List with Kernels from July 13-25 with a right ankle sprain...named Midwest League Midseason All-Star...led Kernels in slugging percentage (.473) and OPS (.830)...combined to hit 12 doubles, 11 home runs with 32 RBI in 74 games between Cedar Rapids and Fort Myers.

2018: Began professional career with Rookie-Elizabethton and hit 15 home runs with 51 RBI in 62 games for E-Twins...led club in homers, RBI, runs (39) and walks (40), and ranked second in hits (54)...named Appy League Postseason All-Star.

PROFESSIONAL: Selected by Twins in eighth round of 2018 First-Year Player Draft; signed by scout Matt Williams...originally selected by Tampa Bay in 31st round of 2017 First-Year Player Draft out of Clemson University but decided to continue to play collegiately.

| | | | | | WIL | LIAN | MS' | PLA' | YIN | G RE | CO | ₹D | | | | | | | |
|-------|---------------|------|-----|------|-----|------|-----|--------|--------|--------|------|----|-----|-----|-----|----|----|------|------|
| YEAR | CLUB | AVG | G | AB | R | Н | 2B | 3B | HR | RBI | SH | SF | HBP | BB | SO | SB | CS | OBP | OPS |
| 2018 | Elizabethton | .252 | 62 | 214 | 39 | 54 | 6 | 1 | 15 | 51 | 0 | 4 | 3 | 40 | 52 | 2 | 1 | .372 | .872 |
| 2019 | Cedar Rapids | .218 | 59 | 188 | 33 | 41 | 12 | 3 | 10 | 30 | 0 | 3 | 0 | 42 | 57 | 0 | 0 | .356 | .830 |
| | Fort Myers | .073 | 15 | 41 | 3 | 3 | 0 | 0 | 1 | 2 | 0 | 1 | 1 | 8 | 20 | 1 | 0 | .235 | .382 |
| 2020 | | | | | | | N | O SEAS | ON - D | ID NOT | PLAY | | | | | | | | |
| 2021 | Cedar Rapids | .100 | 17 | 50 | 4 | 5 | 3 | 0 | 0 | 0 | 0 | 0 | 0 | 13 | 27 | 1 | 0 | .286 | .446 |
| | Wichita | .225 | 28 | 89 | 17 | 20 | 5 | 1 | 3 | 15 | 0 | 3 | 1 | 13 | 33 | 0 | 0 | .321 | .725 |
| 2022 | Wichita | .277 | 75 | 271 | 41 | 75 | 16 | 1 | 18 | 58 | 0 | 3 | 1 | 42 | 90 | 2 | 2 | .372 | .915 |
| | St. Paul | .192 | 42 | 151 | 21 | 29 | 5 | 0 | 10 | 31 | 0 | 3 | 1 | 21 | 54 | 0 | 0 | .290 | .714 |
| Minor | League Totals | .226 | 298 | 1004 | 158 | 227 | 47 | 6 | 57 | 187 | 0 | 17 | 7 | 179 | 333 | 6 | 3 | .342 | .797 |

| | WILLIAMS' PROFESSIONAL INJURED | LIST HISTORY |
|------------------|--------------------------------|--------------------|
| DATES | INJURY | LEVEL |
| luly 13-25, 2019 | Right Ankle Sprain | Low-A Cedar Rapids |

HOW TO FIGURE...

BATTING AVERAGE: Divide the number of safe hits by the total number of at-bats (at-bats do not include walks, sacrifices, hit by pitch, or times awarded first on obstruction or interference).

SLUGGING PERCENTAGE: Divide the total bases of all safe hits by the total number of at-bats.

ON-BASE PERCENTAGE: Add the total number of hits, walks and hit by pitch and divide by the total of at-bats, walks, hit-by-pitches and sacrifice flies.

EARNED RUN AVERAGE: Multiply the total number of earned runs by nine, then divide the result by the number of innings pitched.

FIELDING PERCENTAGE: Divide the total putouts and assists by the total of putouts, assists and errors (total chances).

CONSECUTIVE HITTING STREAKS: A consecutive hitting streak shall not be terminated if the plate appearance results in a base on balls, hit batsman, defensive interference, or a sacrifice bunt. A sacrifice fly shall terminate the streak.

WON-LOST PERCENTAGE: Divide the number of games won by the total number of games played.

| PLAYER | DATE | OPP | IP | R | ER | BB | SO | P/K | PLAYER | DATE | OPP | IP | R | ER | BB | SO | P |
|-----------------|---------|--------|-----|---|----|----|----|-------|--------------------|---------|---------|-----|---|----|----|----|------|
| Julio Becquer | 9-10-61 | at KC | 1.1 | 3 | 3 | 1 | 0 | N/A | Chris Gimenez | 6-22-17 | CWS | 1.0 | 0 | 0 | 0 | 0 | 12 |
| César Tovar* | 9-22-68 | OAK | 1.0 | 0 | 0 | 1 | 1 | N/A | Ryan LaMarre | 4-23-18 | at NYY | 0.2 | 1 | 1 | 0 | 0 | 5 |
| Dan Gladden | 6-27-88 | at CAL | 1.0 | 0 | 0 | 0 | 0 | 9/5 | Willians Astudillo | 7-14-18 | TB | 1.0 | 5 | 5 | 0 | 0 | 35/2 |
| Dan Gladden | 5-07-89 | at CLE | 1.0 | 1 | 1 | 1 | 0 | 18/11 | Mitch Garver | 8-6-18 | at CLE | 1.0 | 1 | 0 | 0 | 0 | 14 |
| John Moses | 6-24-89 | at BOS | 1.0 | 0 | 0 | 1 | 0 | 13/7 | Chris Gimenez | 9-2-18 | at TEX | 1.0 | 5 | 5 | 0 | 1 | 29/ |
| John Moses | 5-19-90 | at BOS | 1.0 | 1 | 1 | 0 | 0 | 15/9 | Ehire Adrianza | 7-17-19 | NYM | 1.0 | 5 | 3 | 3 | 0 | 21/ |
| John Moses | 7-31-90 | CAL | 1.0 | 2 | 2 | 2 | 0 | 30/15 | Ehire Adrianza | 8-19-20 | MIL | 1.0 | 1 | 1 | 0 | 0 | 18/ |
| Michael Cuddyer | 7-25-11 | at TEX | 1.0 | 0 | 0 | 1 | 0 | 16/9 | Willians Astudillo | 4-16-21 | at LAA | 1.0 | 0 | 0 | 0 | 0 | 7 |
| Drew Butera | 5-20-12 | at MIL | 1.0 | 0 | 0 | 1 | 1 | 17/9 | Willians Astudillo | 5-17-21 | CWS | 1.0 | 1 | 1 | 0 | 0 | 12 |
| Jamey Carroll | 8-5-13 | at KC | 1.0 | 0 | 0 | 0 | 0 | 9/7 | Willians Astudillo | 6-4-21 | at KC | 1.0 | 0 | 0 | 1 | 0 | 12 |
| Shane Robinson | 8-8-15 | at CLE | 1.0 | 0 | 0 | 1 | 1 | 14/7 | Willians Astudillo | 8-26-21 | at BOS | 1.0 | 0 | 0 | 1 | 0 | 20 |
| Eduardo Escobar | 8-11-16 | HOU | 1.0 | 0 | 0 | 0 | 0 | 16/10 | Nick Gordon | 5-11-22 | vs. HOU | 1.0 | 0 | 0 | 0 | 0 | 16 |
| Chris Gimenez | 5-23-17 | DET | 0.1 | 0 | 0 | 0 | 0 | 4/3 | Nick Gordon | 7-14-22 | vs. CWS | 1.0 | 4 | 3 | 1 | 0 | 19 |
| Chris Gimenez | 5-6-17 | BOS | 0.2 | 0 | 0 | 0 | 0 | 4/3 | Nick Gordon | 7-29-22 | at SD | 1.0 | 0 | 0 | 1 | 0 | 20 |
| Chris Gimenez | 5-31-17 | HOU | 1.0 | 2 | 2 | 0 | 0 | 15/9 | Nick Gordon | 9-3-22 | at CWS | 0.2 | 6 | 6 | 2 | 0 | 30/ |
| Chris Gimenez | 6-6-17 | at SEA | 1.0 | 0 | 0 | 0 | 0 | 9/5 | Jermaine Palacios | 9-3-22 | at CWS | 0.1 | 0 | 0 | 0 | 1 | 4 |
| Chris Gimenez | 6-12-17 | SEA | 1.0 | 2 | 2 | 0 | 0 | 20/13 | * - started gam | е | | | | | | | |



RHP

H/W: 6-5/239 B/T: R/R
OPENING DAY AGE: 26
BORN: 10/11/1996 in Richmond, VA
RESIDES: Chesterfield, VA

ACQUIRED: 7th RD, 2018 MLB Draft
M.L. SERVICE: 113 days
OPTIONS USED: 1 of 3
CONTRACT STATUS: Signed thru 2023

PERSONAL: Josh Stewart Winder (pronounced WINE-der)...Instagram: @j.winder36...selected by Twins in seventh round of 2018 First-Year Player Draft out of Virginia Military Institute...went 16-16 with six complete games, a 4.53 ERA (274.1 IP, 138 ER), 51 walks and 273 strikeouts in 42 starts over three seasons at VMI, including 5-6 with a 5.40 ERA (85.0 IP, 51 ER), 19 walks and 91 strikeouts his junior season...ranked by Baseball America as the No. 2 prospect in the Southern Conference and the Preseason SoCon Pitcher of the Year, and was named Second-Team All-SoCon in 2017...graduated from James River High School in Richmond, VA; was First-Team All-Conference and Second-Team All-Region as a senior...spends his offseasons living in Virginia, hanging out with friends, prepping for baseball season and watching the NFL...participated in 2023 TwinsFest at Target Field in January.

CAREER HIGHLIGHTS: Made Twins Opening Day roster for first time in 2022...fourth player/coach in club history to wear uniform number 74, joining Ronald Torreyes (2019), Travis Blankenhorn (2020) and Joe Ryan (2021)...made major league debut April 12, 2022 vs. Los Angeles-NL...earned first major league win on May 1, 2022 at Tampa Bay...entered 2022 as the seventh-best prospect in the Twins organization, per MLB.com...selected to the American League side in the 2021 SiriusXM All-Star Futures Game...participated in Twins Instructional League in fall 2020...named 2019 Midwest League Midseason All-Star

CAREER HIGHS IP: 6.0, 4x, last 9/22/22 at KC

SO: 8, 5/6/22 vs. OAK **Walks:** 3, 5/12/22 vs. HOU

CG: - -Low-Hit CG: - -

Win-Streak: 2, 2x, last 6/28-7/5/22



2022:

- * Made Twins Opening Day roster for first time in career and began season in bullpen.
- Made major league debut in relief April 12 vs. Los Angeles-NL, allowing one run in 1.0 inning pitched...struck out first career batter, fanning Will Smith in the fifth inning.
- Made three appearances out of the Twins 'pen before making first major league start May 1 at Tampa Bay...earned the win vs. the Rays, pitching 6.0 shutout innings with two hits allowed, one walk and seven strikeouts...became first pitcher in Twins history (since 1961) with 6.0-plus shutout innings and two-or-fewer hits allowed in his first major league start...fifth in Twins/Senators franchise history (since 1901) the others: Mike Fornieles (1952), Wally Holborow (1945), Claude Thomas (1916) and George Dumont (1915)...also became eighth pitcher in club history to throw 6.0-plus scoreless in his first MLB start the others: Devin Smeltzer (2019), Andrew Albers (2013), Anthony Swarzak (2009). Beni Sampson (1998). Eric Milton (1998). Rick Lysander (1983) and Jim Roland (1963).
- Made second start May 6 vs. Oakland, earning second win, pitching 6.0 innings with one unearned run allowed, no walks and a career-high eight strikeouts.
- Placed on 15-day Injured List May 21 with right shoulder impingement...made three starts on rehab assignment with Triple-A St. Paul from June 10-22...reinstated by Minnesota June 23 and optioned to St. Paul.
- Recalled as 27th man for doubleheader at Cleveland June 28 and made the start in game two, pitching 6.0 shutout innings with four hits allowed and earned the win...stayed with Minnesota for three more starts until July 12 then optioned back to St. Paul.
- Placed on Saints' 7-day Injured List with right shoulder impingement syndrome July 22...rehabbed in Fort Myers and made one start for the Low-A Mighty Mussels August 25...reinstated by St. Paul August 30.
- * Made two starts for the Saints from August 30-September 4 and was recalled by Minnesota September 11, where he finished the season.
- * Held left-handed hitters to a .238 average while at Minnesota, compared to .282 vs. right-handed hitters.
- Combined to go 4-7, 4.76 ERA (85.0 IP, 45 ER) with 26 walks and 61 strikeouts in 21 games (17 starts) between Minnesota, St. Paul and Fort Myers on season.

2021: Was a non-roster depth player at Twins spring training...appeared in four games (1 start), going 0-1 with a 4.76 ERA (5.2 IP, 3 ER), three walks and five strikeouts in his first major league spring action...assigned to Double-A Wichita to start the season...matched his career high with nine strikeouts June 8 at Tulsa (ND, 5.0 IP, 6 H, 2 R/ER, 1 HR, 1 BB), doing so for the third time...went 3-0, 1.98 ERA (54.2 IP, 12 ER) with 10 walks and 65 strikeouts in 10 starts for the Wind Surge...promoted to Triple-A St. Paul June 28 and finished the season with the Saints...made his first career Tirple-A appearance July 2 vs. Omaha, starting and earning the win after tossing 5.2 innings of one-run, one hit ball (2 BB, 8 K)...selected to the American League team in the SiriusXM All-Star Futures Game at Coors Field...tossed 0.1 inning (1 R/ER, 1 HR, 1 K, 1 WP)...made four starts for the Saints, going 1-0, 4.67 ERA (17.1 IP, 9 ER) with three walks and 15 strikeouts...placed on the 7-day Injured List August 7 with right shoulder impingement syndrome and missed the rest of the season...went a combined 4-0, 2.63 ERA (72.0 IP, 21 ER) with 13 walks, 80 strikeouts and a 2.11 (55-for-261) opponent batting average in 14 starts between Wichita and St. Paul...added to Twins 40-man roster November 19...ranked as seventh-best prospect in Twins system by MIL8.com, entering 2022.

2020: Did not play in a professional game, as the minor league season was cancelled due to COVID-19...was not part of Twins' 60-man player pool...participated in instructional league in October in Fort Myers, FL...ranked as the 28th-best prospect in the Twins system per MLB.com.

2019: Spent the season with Low-A Cedar Rapids, going 7-2, 2.65 ERA (125.2 IP, 37 ER) with 30 walks and 118 strikeouts in 21 starts...went 5-1, 2.50 ERA (68.1 IP, 19 ER) with 19 walks and 56 strikeouts prior to the All-Star Game, earning a spot on the Midwest League Midseason All-Starteam...tossed 0.2 scoreless inning (2 K) for the West All-Stars...missed time on the 7-day

GREATEST SHOW ON TURF

Josh is a big NFL football fan, watching games every Sunday. Grew up loving the St. Louis Rams when they were the "Greatest Show on Turf" with Kurt Warner, Marshall Faulk, Torry Holt and Isaac Bruce.

IL between July 30 and August 6 with a right hamstring strain...struck out a career-high nine batters twice: April 13 vs. Burlington and August 19 at Quad Cities...recognized as having the best curveball in the Twins minor league system by Baseball America.

2018: Made professional debut with Rookie-Elizabethton, after being drafted...went 3-1, 3.72 ERA (38.2 IP, 16 ER) with six walks and 42 strikeouts in nine starts...first game occurred June 30 at Danville (ND, 3.0 IP, 1 H, 1 UER, 0 BB, 3 K).

PROFESSIONAL: Selected by the Twins in the seventh round of the 2018 First-Year Player Draft out of Virginia Military Institute; signed by scout Matt Williams.

| | | | | W | IND | ER | 'S F | PIT | CHIN | G R | EC0 | RD | | | | | | | |
|-------|---------------|------|-------|----|-----|----|------|-------|----------|-------|-------|----|----|----|----|-----|----|------|------|
| YEAR | CLUB | W-L | ERA | G | GS | CG | SH | SV | IP | Н | R | ER | HR | НВ | BB | SO | WP | K/9 | BAA |
| 2018 | Elizabethton | 3-1 | 3.72 | 9 | 9 | 0 | 0 | 0 | 38.2 | 37 | 17 | 16 | 1 | 0 | 6 | 42 | 2 | 9.8 | .248 |
| 2019 | Cedar Rapids | 7-2 | 2.65 | 21 | 21 | 2 | 0 | 0 | 125.2 | 93 | 43 | 37 | 10 | 5 | 30 | 118 | 5 | 8.5 | .205 |
| 2020 | | | | | | | N | 0 SEA | SON - DI | D NOT | PITCH | | | | | | | | |
| 2021 | Wichita | 3-0 | 1.98 | 10 | 10 | 0 | 0 | 0 | 54.2 | 41 | 12 | 12 | 5 | 0 | 10 | 65 | 2 | 10.7 | .208 |
| | St. Paul | 1-0 | 4.67 | 4 | 4 | 0 | 0 | 0 | 17.1 | 14 | 9 | 9 | 4 | 0 | 3 | 15 | 0 | 7.8 | .219 |
| 2022 | Fort Myers | 0-1 | 18.00 | 1 | 1 | 0 | 0 | 0 | 2.0 | 3 | 4 | 4 | 1 | 0 | 2 | 3 | 0 | 13.5 | .333 |
| | St. Paul | 0-0 | 3.38 | 5 | 5 | 0 | 0 | 0 | 16.0 | 11 | 7 | 6 | 3 | 1 | 6 | 11 | 0 | 6.2 | .186 |
| | MINNESOTA | 4-6 | 4.70 | 15 | 11 | 0 | 0 | 0 | 67.0 | 69 | 37 | 35 | 11 | 5 | 18 | 47 | 2 | 6.3 | .264 |
| Minor | League Totals | 14-4 | 2.97 | 50 | 50 | 2 | 0 | 0 | 254.1 | 199 | 92 | 84 | 24 | 6 | 57 | 254 | 9 | 9.0 | .214 |
| Major | League Totals | 4-6 | 4.70 | 15 | 11 | 0 | 0 | 0 | 67.0 | 69 | 37 | 35 | 11 | 5 | 18 | 47 | 2 | 6.3 | .264 |

| | | WINDER | 'S CAREE | R FIELD | ING RECO | RD | | |
|----------|-------|--------|----------|---------|----------|----|----|----|
| POSITION | PCT | G | P0 | Α | E | TC | DP | PB |
| Pitcher | 1.000 | 15 | 1 | 2 | 0 | 3 | 0 | |

| WINDER | S PROFESSIONAL INJURED LIST | T HISTORY |
|-----------------------------|-------------------------------------|--------------------|
| DATES | INJURY | LEVEL |
| July 22-August 30, 2022 | Right Shoulder Impingement Syndrome | Triple-A St. Paul |
| May 18-June 23, 2022 | Right Shoulder Impingement | Minnesota |
| August 7-end of 2021 season | Right Shoulder Impingement Syndrome | Triple-A St. Paul |
| July 30-August 6, 2019 | Right Hamstring Strain | Low-A Cedar Rapids |

MISCELLANEOUS BASEBALL TERMINOLOGY

WHIP: Walks and hits per innings pitched = add a pitchers walk total with his hit total and divide by the amount of innings pitched.

QUALITY STARTS: A starting pitcher logs at least 6.0 innings and allows three-or-fewer earned runs in an outing.

TOTAL BASES: Number of bases a hitter gains via hits only...single = 1, double = 2, triple = 3, home run = 4.

AT-BAT vs. PLATE APPEARANCE: Plate appearance refers to any time a batter completes a turn batting. (NOTE: A plate appearance cannot be logged if a preceding runner was out on the base paths for a third out or the game ends with a runner scoring from third on a wild pitch or balk). At-bat refers to any turn batting that does not result in a walk, hit by pitch, sac-fly or sac-hit (bunt).

OPS: A player's on-base percentage plus his slugging percentage. MLB average in 2022 was .706. Major League Baseball's leader was New York Yankees outfielder Aaron Judge (1.111).

CLOSE AND LATE: A situation in which the game is in the seventh inning-or-later and the team batting is either leading by one run, tied, or has the potential tying run on base, at-bat, or on deck.

TIMES ON BASE: Includes the total number of times a hitter reaches base as result of a hit, walk, or hit by pitch...does not include times a hitter reaches via error or fielder's choice.

CATCHER'S ERA: The earned run average of a team's pitchers with a particular catcher behind the plate. To compute, multiply nine by the earned runs allowed by the pitchers for that specific catcher, then divide that figure by his innings caught.

HOLD: Credited to a relief pitcher who enters a game in a save situation, records at least one out and leaves the game never having surrendered the lead. NOTE: A pitcher cannot finish a game and earn a hold.



C

H/W: 5-10/194 B/T: L/R
OPENING DAY AGE: 30
BORN: 6/9/1992 in Vista, CA
RESIDES: Scottsdale, AZ

ACQUIRED: Signed as minor league free agent, 1/3/23
M.L. SERVICE: 5 years, 40 days
OPTIONS USED: 2 of 3
CONTRACT STATUS: Signed thru 2023

PERSONAL: Anthony John Wolters (pronounced WALL-ters)...Twitter: @TonyWolters...Instagram: @ tonywolters...native of Vista, California...wife, Katelyn...resides in Scottsdale, AZ during the offseason... son of Debbie and Kelly, has a sister, Alli...enjoys biking, hiking and walking his dog Levi...committed to the University of San Diego prior to signing with Cleveland after the 2010 draft...his jersey number (9) was retired at Rancho Bueno Vista (CA) High School in 2020 along with those of fellow RBV graduates Dave Roberts and Jesse English, as well as former Coach Steve Hargrave...grew up a San Diego Padres fan, his favorite player being Tony Gwynn.

CAREER HIGHLIGHTS: Twins mark fifth organization (Cleveland - 2010-15, Colorado - 2016-20, Chicago-NL - 2021 and Los Angeles-NL - 2022)...made his major league debut April 5, 2016 at Arizona...collected his first major league hit April 10, 2016 vs. San Diego, a single off James Shields, and hit first major league home run vs. Arizona June 25, 2016, off Shelby Miller...appeared in 112 games at catcher in 2019 with the Colorado Rockies, tied with Yorvit Torrealba (2007) for the second-most games at catcher in a single season in franchise history, and was later named as the Rockies' recipient of the MLB Players Association's Heart and Hustle Award...hit two triples July 6, 2018 at Seattle, becoming the first catcher in Rockies franchise history with a two-triple game...began minor league career as infielder, transitioning to a catching role in 2013.

POSTSEASON CAREER: Has appeared in three career Postseason games, all with Colorado in 2018, going 2-for-3 with one RBI...made Postseason debut in the 2018 National League Wild Card Game at Chicago-NL and drove in the game-winning run with an RBI single in the 13th inning...played in two games in the NLDS vs. Milwaukee.

CAREER HIGMS

Hits: 3, 11x, last 8/24/20 at ARI

RBI: 4, 6/25/16 vs. ARI

HR: 1, 7x, last 5/22/19 at PIT

GS: -
SB: 2, 4/14/16 vs. SF

Hit-Streak: 8, 5/1-15/19

WALK-OFF HITS/PA

4/7/18 vs. ATL (BB)

5/26/19 vs. BAL (SF)

MULTI-HR GAMES

None



2022:

- * Was in Los Angeles-NL's spring training as non-roster invite and began season with Triple-A Oklahoma City.
- * Began season on 7-day Injured List.
- Reached base five times June 3 at Round Rock, going 3-for-3 with one walk and one hit-by-pitch.
- * Contract selected by Dodgers August 12.
- Played in two games for the Dodgers from August 13-14, going 0-for-4, and was designated for release or assignment August 15.
- Re-signed with Dodgers organization and reported back to Oklahoma City August 20, where he finished the season.
- * Hit .297 (11-for-37) with four walks and a .366 on-base percentage in final 11 games from September 1-28.
- Caught 60 games (59 starts) for OKC, posting a 22% caught stealing percentage (14 caught stealings in 65 attempts).
- * Played nine games with Toros del Este in the Dominican Winter League following the season.

2021: Was signed by the Pittsburgh Pirates as a free agent to a minor league contract to start the year and was invited to spring training but was released on March 29...was signed by the Chicago Cubs on March 31 and spent 14 games at the major league level...went 3-for-24 with five RBI and 12 strikeouts...assigned to Triple-A lowa on May 22 and played in 38 games, slashing .261/.380/.400 with a .780 OPS, four doubles and four RBI...was released on August 2 and signed a free agent contract with the Dodgers on August 9...caught 50 games (49 starts) at the Triple-A level...homered in back-to-back games on July 2 and July 4 both at Indianapolis, totaling three RBI and going 3-for-8...played two games at first base, four games at third base and 50 games at catcher across both Triple-A teams.

2020: Spent the entire season with Colorado, appearing in 42 games for a .230/.280/.270 slashline with four doubles and eight RBI...finished tied for fifth among National League catchers in starts (35) and ninth in innings caught (283.2)...recorded his lone multi-RBI game on Aug. 15 vs. Houston...had a career-high tying three hits on Aug. 24 at Arizona...made 39 appearances at catcher (35 starts) and threw out three of his 20 baserunners attempting to steal...also appeared at second base for four games.

2019: Set new career highs in games played (121), runs (42), hits (94), doubles (17), RBI (42) and batting average (.262)...career-high eight-game hitting streak May 1-15 (.407, 11-for-27, three doubles, six RBI)...caught two runners stealing in the first inning May 17 at Philadelphia, the first Rockies catcher to catch two in the same inning since Charles Johnson on May 17, 2003 vs. Montreal...hit his lone home run of the season on May 22 at Pittsburgh, snapping a string of 247 homerless at-bats...was his first longball since Aug. 27, 2018...pinch-hit game-tying RBI single in the ninth innings June 20 at Arizona...ranked third in the NL with 20 runners caught stealing and second with a 68.8 stolen-base percentage...his 106-game errorless streak snapped Aug. 19 at Arizona (streak began on Aug. 16, 2018)...was second-longest errorless streak by a catcher in club history (longest: Chris lannetta, 157 games from June 22, 2007 — May 23, 2009) and the second-longest to start a season at 86 total games... was the Rockies' recipient of the MLB Players Alumni Association Heart and Hustle Award.

2018: Made his third consecutive Opening Day roster...drove in the game-winning run with an RBI single off Kyle Hendricks in the 13th inning of the Wild Card Game at Chicago-NL in his Postseason debut...appeared in three Postseason games, including one start at catcher in Game 3, and went 2-for-3 with one RBI...made 56 starts with the Rockies and recorded a catcher's ERA of 4.21 ERA in 489 innings...registered a careerhigh four triples, the second-most among major league catchers...hit two triples on July 6 at Seattle, the first catcher in franchise history with a two-triple game...drew a career-high four walks on Sept. 24 vs. Philadelphia, the first four-walk game by a Rockies player since Michael McKenry drew four walks on Aug. 17, 2014 vs. Cincinnati...tallied four bases-loaded walks, tied for the second-most walks of that kind in MLB, including a bases-loaded walk-off walk April 7 vs. Atlanta in the 10th inning of the 3-2 Rockies win...made his first two appearances as an outfielder in his career, also made two appearances at second base and one at third base.

2017: Began the season with the Rockies on Opening Day and spent the entire year on the active roster...made his second consecutive Opening Day roster in his second major league season...appeared in 83 games across two stirts with the club...started a team-high 66 games behind the plate...recorded a catcher's ERA of 5.07...hit .240 (55-for-229) in 83 games and played 77 games (66 starts) at catcher...also played second base (four games) and third (one game) in a backup role...placed on the 7-day Injured List (concussion) on May 3 and was transferred to the 10-day Injured List on May 12...had a rehab assignment with Triple-A Albuquerque from May 12-16...optioned to Albuquerque on July 22 and batted .250 (14-for-54) with five doubles, one triple, two home runs and nine RBI in 14 games...was later recalled on August 22.

2016: Made his major league debut after beginning the campaign on the Opening Day roster with Colorado...made his major league debut on April 5 at Arizona, entering the game at catcher in the bottom of the eighth inning...first major league hit in his first career start, April 10 vs. San Diego, a single to right off James Shields...hit his first big league home run off Shelby Miller, en route to a career-high four RBI June 25 vs. Arizona...made 58 starts at catcher with the club, going 28-for-30...batted .260 (51-for-196) as a starter, with 13 doubles, two triples, three home runs, 20 RBI, 20 walks and 49 strikeouts...batted .321 (27-for-94) with six doubles, one triple, two home runs and 12 RBI in 29 games after the All-Star Break...post All-Star Break average was 14th best in the NL, second highest among the league's catchers...played seven games at second base and three at shortstop.

2015: For the second-straight season, left knee issues ended his season prematurely...did not play after June 30 and underwent a left knee meniscectomy July 6 in Cleveland (Dr. Richard Parker) to repair a cartilage tear...appeared in 56 games behind the plate and three at shortstop... did not hit above .231 in any of his three minor league months and was 7-for-61 (.115) against left-handed pitchers.

2014: Appeared in 66 games at catcher, committing zero errors over 491 total chances, and threw out 25 of 53 base runners attempting to steal (47%)...played in 10 games at second base and eight games at shortstop...had a left knee strain, ending his season on July 26...played for Peoria in the Arizona Fall League after the season, batting .255 (14-for-55) with five runs and eight RBI in 15 games...added to Cleveland's 40-man roster on November 20.

2013: Entered the season rated the seventh-best prospect in the Cleveland system by MI.B.com...spent the first month of the season at extended Spring Training, working on defense as he transitioned to catcher before being sent to Low-A Carolina, where he spent the remainder of the season...later played in the Arizona Fall League.

2012: Spent the season at Low-A Carolina and led the Carolina League in triples, tied for eighth in doubles, and ninth in runs scored...hit .291 (73-for-251) in the second half, with 17 doubles, seven home runs, 31 RBI and an .818 OPS.

2011: Ranked amongst the best in the New-York Penn League in runs scored (1st, 50), hits (5th, 78), and stolen bases (10th, 19)...named an NYPL Midseason All-Star and the eighth-best prospect in the Cleveland system by Baseball America.

2010: Drafted by Cleveland and made his professional debut with Rookie-level AZL Indians, playing in five games.

PROFESSIONAL: Originally selected by Cleveland in third round of 2010 First-Year Player Draft...selected off waivers by Colorado on February 18, 2016...signed as free agent with Chicago-NL on March 31, 2021...signed as free agent with Los Angeles-NL on August 9, 2021...signed as minor league free agent with Minnesota on January 3, 2023.

| | | | | | WO | TER | RS' I | PLAY | /INC | RE | COF | ₽D | | | | | | | |
|-------|-----------------|------|-----|------|-----|-----|-------|------|------|-----|-----|----|----|-----|-----|----|----|------|------|
| YEAR | TEAM | AVG | G | AB | R | Н | 2B | 3B | HR | RBI | SH | SF | НВ | BB | SO | SB | CS | OBP | OPS |
| 2010 | AZL Indians | .211 | 5 | 19 | 2 | 4 | 0 | 0 | 0 | 3 | 0 | 0 | 0 | 2 | 5 | 2 | 0 | .286 | .496 |
| 2011 | Mahoning Valley | .292 | 69 | 267 | 50 | 78 | 10 | 3 | 1 | 20 | 4 | 1 | 11 | 30 | 49 | 19 | 4 | .385 | .748 |
| 2012 | Carolina | .260 | 125 | 485 | 66 | 126 | 30 | 8 | 8 | 58 | 5 | 3 | 8 | 36 | 104 | 5 | 9 | .320 | .724 |
| 2013 | Carolina | .277 | 80 | 289 | 36 | 80 | 13 | 0 | 3 | 33 | 4 | 3 | 3 | 41 | 58 | 3 | 6 | .369 | .722 |
| 2014 | Akron | .249 | 94 | 341 | 36 | 85 | 15 | 2 | 1 | 34 | 2 | 6 | 3 | 35 | 74 | 3 | 2 | .320 | .633 |
| 2015 | Akron | .209 | 65 | 239 | 23 | 50 | 7 | 2 | 2 | 17 | 2 | 2 | 7 | 21 | 63 | 3 | 2 | .290 | .570 |
| 2016 | Albuquerque | .250 | 2 | 8 | 1 | 2 | 0 | 0 | 0 | 1 | 0 | 0 | 0 | 0 | 1 | 0 | 0 | .250 | .500 |
| | COLORADO | .259 | 71 | 205 | 27 | 53 | 15 | 2 | 3 | 30 | 4 | 0 | 0 | 21 | 53 | 4 | 1 | .327 | .723 |
| 2017 | Albuquerque | .259 | 14 | 54 | 6 | 14 | 5 | 1 | 2 | 9 | 0 | 0 | 1 | 3 | 15 | 0 | 1 | .310 | .810 |
| | COLORADO | .240 | 83 | 229 | 30 | 55 | 8 | 1 | 0 | 16 | 2 | 0 | 2 | 33 | 55 | 0 | 1 | .341 | .625 |
| 2018 | COLORADO | .170 | 74 | 182 | 19 | 31 | 4 | 4 | 3 | 27 | 0 | 2 | 6 | 26 | 33 | 2 | 0 | .292 | .577 |
| 2019 | COLORADO | .262 | 121 | 359 | 42 | 94 | 17 | 2 | 1 | 42 | 2 | 6 | 8 | 36 | 68 | 0 | 1 | .337 | .666 |
| 2020 | COLORADO | .230 | 42 | 100 | 10 | 23 | 4 | 0 | 0 | 8 | 2 | 0 | 1 | 6 | 30 | 0 | 0 | .280 | .550 |
| 2021 | Iowa | .261 | 38 | 115 | 18 | 30 | 4 | 0 | 4 | 17 | 1 | 0 | 4 | 18 | 33 | 1 | 1 | .380 | .780 |
| | CHICAGO-NL | .125 | 14 | 24 | 3 | 3 | 0 | 0 | 0 | 0 | - 1 | 0 | 0 | 5 | 12 | 0 | 1 | .276 | .401 |
| | Oklahoma City | .215 | 26 | 93 | 10 | 20 | 6 | 1 | 2 | 13 | 0 | 1 | 5 | 8 | 20 | 0 | 1 | .308 | .674 |
| 2022 | Oklahoma City | .230 | 61 | 204 | 21 | 47 | 9 | 1 | 0 | 29 | 0 | 2 | 2 | 26 | 58 | 0 | 0 | .321 | .605 |
| | LOS ANGELES-NL | .000 | 2 | 4 | 0 | 0 | 0 | 0 | 0 | 0 | 0 | 0 | 0 | 0 | 3 | 0 | 0 | .000 | .000 |
| Minor | League Totals | .254 | 579 | 2114 | 269 | 537 | 99 | 18 | 23 | 234 | 18 | 18 | 44 | 220 | 480 | 36 | 26 | .334 | .684 |
| Major | League Totals | .235 | 407 | 1103 | 131 | 259 | 48 | 9 | 7 | 123 | 11 | 8 | 17 | 127 | 254 | 6 | 4 | .321 | .635 |

| | | | | W | OLT | ERS | s' W | ILD | CAF | RD R | EC0 | RD | | | | | | | |
|------|------------|-------|---|----|-----|-----|------|-----|-----|------|-----|----|----|----|----|----|----|-------|-------|
| YEAR | OPPONENT | AVG | G | AB | R | Н | 2B | 3B | HR | RBI | SH | SF | НВ | BB | SO | SB | CS | OBP | OPS |
| 2018 | Chicago-NI | 1 000 | 1 | 1 | Λ | 1 | n | Λ | Λ | 1 | Λ | Λ | n | Λ | n | Λ | Λ | 1 000 | 2 000 |

| | | | 1 | NOL. | TER: | S' D | IVI | 101 | I SE | RIE | S RE | COL | ₹D | | | | | | |
|------|-----------|------|---|------|------|------|-----|-----|------|-----|------|-----|----|----|----|----|----|------|-------|
| YEAR | OPPONENT | AVG | G | AB | R | Н | 2B | 3B | HR | RBI | SH | SF | HB | BB | SO | SB | CS | OBP | OPS |
| 2018 | Milwaukee | .500 | 2 | 2 | 1 | 0 | 0 | 0 | 0 | 0 | 0 | 0 | 0 | 0 | 0 | 0 | 0 | .500 | 1.000 |

| | \ | WOLTER! | S' CAREE | R FIELDI | ING REC | ORD | | |
|-------------|-------|---------|----------|----------|---------|------|----|----|
| POSITION | PCT | G | P0 | Α | E | TC | DP | PB |
| Catcher | .995 | 360 | 2540 | 207 | 14 | 2761 | 25 | _ |
| Second Base | 1.000 | 28 | 9 | 22 | 0 | 31 | 4 | _ |
| Third Base | 1.000 | 3 | 1 | 0 | 0 | 1 | 0 | _ |
| Shortstop | .667 | 3 | 0 | 2 | 1 | 3 | 1 | _ |
| Outfield | 1.000 | 3 | 1 | 0 | 0 | 1 | 0 | _ |
| Totals | .995 | 397 | 2551 | 231 | 15 | 2797 | 30 | _ |

| WOLTERS | PROFESSIONAL INJURE | D LIST HISTORY |
|---------------------------------|---------------------|------------------------|
| DATES | INJURY | LEVEL |
| June 28-July 9, 2022 | n/a | Triple-A Oklahoma City |
| September 24-end of 2021 season | Left Eye Laceration | Triple-A Oklahoma City |
| May 3-16, 2017 | Concussion | Colorado |
| June 3-14, 2016 | Concussion | Colorado |
| July 4-end of 2015 season | Left Knee Strain | Double-A Akron |
| August 2-end of 2014 season | Left Knee Strain | Double-A Akron |

TWINS ON INSTAGRAM

| Jorge Alcala | @jorge_luis_alcala28 |
|------------------|----------------------|
| Jordan Balazovic | @jordanbalazovic |
| | @dbanuelos18 |
| Andrew Bechtold | @Bechtold5 |
| Byron Buxton | @buckdaddy103 |
| | @jaircamargoa7c |
| | @cotton cante |
| | @willic001 |
| | @gilbert celestino |
| | @pandacrusher35 |
| | @markanthony 5 |
| | @teamcjcorrea |
| | @danny coulombe |
| | @jdl_87 |
| | @tonydiaz9332 |
| | @dobnak_ |
| Ihnan Duran | @jhoan_duran59 |
| | @blayne enlow |
| | @kyle_farmer |
| | @joeygallo24 |
| | @kylegarlick |
| | @flashgthe3rd |
| | @ggreiner21 |
| | @ggreinerz1 |
| | |
| | @mj_helman01 |
| | @ronnyhenriquez79 |
| | @young_garth22 |
| | @ryan_jeffers27 |
| | @edouardjulien |
| | @kepleroni |
| | @akirilloff19 |
| | @trevorlarnach |
| Brooks Lee | @brookslee22 |

| | @roycelewis |
|-------------------|-----------------------|
| | @yabiie48 |
| | @plopezserra |
| | @18_maeken |
| Tyler Mahle | @mahlebusmostwanted |
| Austin Martin | @austin_martin99 |
| Trevor Megill | @trevormegill |
| Jose Miranda | @jfmp_ |
| Jovani Moran | @jovanimoran_ |
| | @oberbailey |
| | @padddack29 |
| | @jorge_polanco05 |
| Joe Ryan | @thejoeryanexperience |
| Aaron Sabato | @aaron_sabato14 |
| Aaron Sanchez | @a_sanch18 |
| Cole Sands | @colesands_26 |
| Dennis Santana | @dennis_santana12 |
| Austin Schulfer | @aschulfer |
| Chance Sisco | @chance_sisco |
| Donovan Solano | @dsolano17 |
| Elliot Soto | @elliotsoto5 |
| Brock Stewart | @brockstew15 |
| | @mataylor03 |
| Louie Varland | @louievarland |
| Christian Vázguez | @1990colo |
| Matt Wallner | @matt_wallner |
| Tommy Watkins | @tommy_watkins40 |
| | @tywhite09 |
| | @ckw27 |
| | @j.winder36 |
| | @tonywolters |
| | son@simeon_woods10 |
| | |

PERSONAL: Simeon Woods Richardson...Twitter: @simeon_woods...Instagram: @simeon_woods10...fiancée, Sky; engaged in January 2022...the couple did some traveling in the 2021-22 offseason, going to Mexico and Disneyland, among other places...attended Kempner High School in Sugar Land, TX...on the Team USA oster at the 2021 World Baseball Softball Confederation (WBSC) Baseball Americas Qualifier — where he was roommates with Twins pitcher and fellow 2021 trade deadline acquisition Joe Ryan — prior to the 2020 Tokyo Dlympics; was scheduled to start for Team USA against Puerto Rico, but game was cancelled due to weather...also won silver medal with Team USA at Tokyo Olympics; did not pitch in tournament...learned he was traded from Toronto to Minnesota when the Blue Jays' general manager called him at 3 a.m. Tokyo time...is friends with fellow trade deadline acquisition Austin Martin; the two were roommates in 2021 in Wichita...likes to cook, fish and draw in his spare time; claims he can cook almost anything...likes to draw his surroundings, from portraits to landscapes and anything else he sees around him...participated in 2023 TwinsFest at Target Field in January.

RESIDES: Houston, TX

CAREER HIGHS

IP: 5.0. 10/2/22 at DET

SO: 3, 10/2/22 at DET **Walks**: 2, 10/2/22 at DET

CG: - -Low-Hit CG: - -Win-Streak: - -

CONTRACT STATUS: Signed thru 2023



CAREER HIGHLIGHTS: Twins are third organization (New York-NL - 2018-19 and Toronto - 2019-21) after being acquired by Minnesota via trade with the Blue Jays at the 2021 trade deadline, in a deal that sent José

Berrios to Toronto...also part of a trade that brought Marcus Stroman from Toronto to the Mets in 2019...made major league debut in a start October 2, 2022 at Detroit...in 2022, ranked second among all Twins minor leaguers in WHIP (minimum of 70.0 IP), third in strikeouts, innings pitched and ERA (minimum of 70.0 IP) and was also tied for third in starts...finished 2022 as the sixth-best prospect in the Twins system, per MLB.com.

2022

- * Began season with Double-A Wichita.
- Named Texas League Pitcher of the Month in April, going 2-0, 0.00 ERA (21.2 IP) with one unearned run, seven walks and 18 strikeouts in four starts for the Wind Surge.
- * Set minor league career-high with 10 strikeouts (5.0 IP) in final start for Wind Surge on August 16 vs. Tulsa.
- * Promoted to Triple-A St. Paul August 17.
- Made Triple-A debut in a start August 21 vs. Scranton/Wilkes-Barre, allowing three runs on four hits in 3.0 innings pitched, with no walks
 and four strikeouts.
- Went 1-0, 1.29 ERA (28.0 IP, 4 ER) with nine walks and 26 strikeouts in a five-start span from September 2-26 for Saints and had contract selected by Minnesota October 2.
- Made major league debut in a start October 2 at Detroit, allowing three runs (2 earned) on three hits in 5.0 innings pitched, with two walks and three strikeouts and was dealt the loss in a Twins 5-2 defeat...allowed two unearned runs in the bottom of the first...struck out first career batter in the second inning, fanning Victor Reyes...became 13th Twin to debut in 2022, second-most in club history (14 in 2017)...at 22 years and five days old, he became youngest pitcher to debut in 2022 in all of baseball.
- * Optioned by Minnesota October 5 with one game remaining, making room on 28-man roster for Cole Sands.
- Combined to go 5-4, 2.72 ERA (112.2 IP, 34 ER) with 38 walks, 118 strikeouts and a .199 opponents batting average in 24 games (23 starts) between Wichita, St. Paul and Minnesota...held left-handed batters to a .183 average, compared to .211 vs. right-handers.
- Ranked second among all Twins minor leaguers in WHIP (minimum of 70.0 IP), third in strikeouts, innings pitched and ERA (minimum of 70.0 IP) and was also tied for third in starts.
- * Ranked as Twins sixth-best prospect in organization by MLB.com after season.
- * Ranked as Twins 10th-best prospect in Twins system by Baseball America, entering 2023.
- * Named right-handed starting pitcher on Twins' MiLB.com organizational All-Star team.
- Ranked as eighth-best prospect in Twins system by MLB.com, entering 2023.

2021: Was a non-roster invitee to Toronto spring training, his first spring invite...pitched 8.0 scoreless innings (4 H, 2 BB, 8 K) over three games (1 start)...assigned to Double-A New Hampshire to begin the season...struck out seven-or-more batters in each of his first four starts, going 1-0, 2.37 ERA (19.0 IP, 5 ER) with eight walks and 31 strikeouts in that span...set a new single-game career high with nine strikeouts on June 20 vs. Hartford (5.0 IP)...matched that total on July 15 at Hartford (4.2 IP)...on the Temporary Inactive List from May 25-June 9 to join Team USA for the WBSC Baseball Americas Qualifier...did not pitch in the tournament but Team USA qualified for the Olympics...placed on the Temporary Inactive List again on July 20 to join Team USA for the Tokyo Olympics...won a silver medal, but did not pitch...acquired by the Twins alongside IF/OF Austin Martin in exchange for RHP José Berrios on July 30...was in Tokyo with Team USA at the time of the deal, alongside Team USA teammate and fellow

Twins trade acquisition Joe Ryan...returned to the U.S. and made his first appearance for Double-A Wichita on September 4 at Arkansas...started and tossed 1.1 scoreless innings (3 BB, 2 K)...fanned five batters in 3.0 scoreless innings (2 H, 0 BB) on September 14 vs. Arkansas...overall went 3-5, 5.91 ERA (53.1 IP, 35 ER) with 34 walks and 77 strikeouts in 15 games (14 starts) combined between New Hampshire and Wichita...this included 1-1, 6.75 ERA (8.0 IP, 6 ER) with eight walks and 10 strikeouts in four games (3 starts) for the Wind Surge.

2020: Participated in summer camp at Rogers Centre in July...spent the regular season at the club's alternate training site in Rochester, NY.

2019: Started 2019 with Low-A Columbia in the Mets' system, going 3-8, 4.25 ERA (78.1 IP, 37 ER) with 17 walks and 97 strikeouts in 20 starts... dealt to Toronto in the Marcus Stroman trade on July 28...finished his campaign with six starts for High-A Dunedin...at 18 years old, was the youngest pitcher in the Florida State League...went 3-2, 2.54 ERA (28.1 IP, 8 ER) with seven walks and 29 strikeouts in six starts for Dunedin.

2018: Selected by New York-NL in the second round of the 2018 First-Year Player Draft and made his professional debut for the Rookie GCL Mets on July 22; tossed 1.0 scoreless inning (1 K)...posted five scoreless outings (2 starts, 11.1 IP, 2 UER) for the GCL Mets before being transferred to Rookie-Kingsport to finish the season...started twice for Kingsport, posting a 4.50 ERA (6.0 IP, 3 ER), no walks and 11 strikeouts...yielded three earned runs in his final outing of the season on August 29 at Johnson City, the only earned runs he allowed on the year...overall went a combined 1-0, 1.56 ERA (17.1 IP, 3 ER) with four walks, 26 strikeouts and a 1.10 WHIP in seven games (4 starts).

PROFESSIONAL: Acquired by Minnesota on July 30, 2021 along with IF/OF Austin Martin in exchange for RHP José Berríos...traded to the Toronto Blue Jays along with LHP Anthony Kay in exchange for RHP Marcus Stroman and cash considerations on July 28, 2019...selected by the New York Mets in the second round of the 2018 First-Year Player Draft out of Kempner High School (TX); signed by scout Ray Corbett.

| | | | WOO | DS | RIC | HA | RDS | ON | 'S P | ITCI | HIN | GRE | CO | RD | | | | | |
|-------|---------------|-------|------|-----|--------|-------|---------|-------|--------|--------|--------|---------|-------|--------|----|-----|----|------|------|
| YEAR | CLUB | W-L | ERA | G | GS | CG | SH | SV | IP | Н | R | ER | HR | НВ | BB | SO | WP | K/9 | BAA |
| 2018 | GCL Mets | 1-0 | 0.00 | 5 | 2 | 0 | 0 | 1 | 11.1 | 9 | 2 | 0 | 0 | 0 | 4 | 15 | 0 | 11.9 | .209 |
| | Kingsport | 0-0 | 4.50 | 2 | 2 | 0 | 0 | 0 | 6.0 | 6 | 3 | 3 | 1 | 0 | 0 | 11 | 0 | 16.5 | .250 |
| 2019 | Columbia | 3-8 | 4.25 | 20 | 20 | 0 | 0 | 0 | 78.1 | 78 | 44 | 37 | 5 | 1 | 17 | 97 | 5 | 11.1 | .256 |
| | Dunedin | 3-2 | 2.54 | 6 | 6 | 0 | 0 | 0 | 28.1 | 18 | 8 | 8 | 1 | 0 | 7 | 29 | 0 | 9.2 | .182 |
| 2020 | | | | SI | PENT S | EASON | I AT TO | R ALT | ERNATE | TRAINI | NG SIT | E IN RO | CHEST | ER, NY | 1 | | | | |
| 2021 | New Hampshire | 2-4 | 5.76 | 11 | 11 | 0 | 0 | 0 | 45.1 | 42 | 33 | 29 | 5 | 1 | 26 | 67 | 7 | 13.3 | .246 |
| | Wichita | 1-1 | 6.75 | 4 | 3 | 0 | 0 | 0 | 8.0 | 6 | 6 | 6 | 0 | 0 | 8 | 10 | 0 | 11.3 | .207 |
| 2022 | Wichita | 3-3 | 3.06 | 16 | 15 | 0 | 0 | 0 | 70.2 | 56 | 25 | 24 | 4 | 3 | 26 | 77 | 5 | 9.8 | .217 |
| | St. Paul | 2-0 | 2.21 | 7 | 7 | 0 | 0 | 0 | 36.2 | 21 | 10 | 9 | 2 | 0 | 10 | 38 | 1 | 9.3 | .165 |
| | MINNESOTA | 0-1 | 3.60 | - 1 | - 1 | 0 | 0 | 0 | 5.0 | 3 | 3 | 2 | - 1 | 0 | 2 | 3 | 1 | 5.4 | .167 |
| Minor | League Totals | 15-18 | 3.67 | 71 | 66 | 0 | 0 | 1 | 284.2 | 236 | 131 | 116 | 18 | 5 | 98 | 344 | 18 | 10.9 | .223 |
| Major | League Totals | 0-1 | 3.60 | 1 | 1 | 0 | 0 | 0 | 5.0 | 3 | 3 | 2 | 1 | 0 | 2 | 3 | 1 | 5.4 | .167 |

| | WOODS | RICHA | RDSON'S | CAREER | FIELDIN | G RECOR | D | |
|----------|-------|-------|---------|--------|---------|---------|----|----|
| POSITION | PCT | G | P0 | Α | E | TC | DP | PB |
| Pitcher | | 1 | 0 | 0 | 0 | 0 | 0 | |

| WOODS RI | CHARDSON'S PROFESSIONA | L INJURED LIST HISTORY |
|-----------------------|------------------------|------------------------|
| DATES | INJURY | LEVEL |
| June 23-July 26, 2022 | COVID IL | Double-A Wichita |

| GAMES | DATES | OPPOSITION |
|-------|----------------------|---|
| 14 | May 19-June 2, 1982 | Baltimore 2, New York-AL 6, Cleveland 6 |
| 13 | May 26-June 7, 1961 | Washington-AL 3, Cleveland 2, Detroit 4, New York-AL 4 |
| 13 | August 18-31, 2016 | Kansas City 4, Detroit 3, Toronto 3, Cleveland 3 |
| 11 | September 9-21, 2011 | Detroit 3, Kansas City 2, Cleveland 3, New York-AL 1, Seattle 2 |
| 10 | May 21-June 1, 1985 | Boston 5, Milwaukee 5 |
| 10 | August 9-19, 1997 | New York-AL 3, Toronto 2, Boston 4, Detroit 1 |
| 10 | September 9-19, 1998 | Anaheim 1, Oakland 3, Seattle 2, Cleveland 2, Detroit 2 |
| 10 | May 14-24, 2013 | Chicago-AL 2, Boston 3, Atlanta 3, Detroit 2 |
| 9 | August 9-15, 1970 | Oakland 3, Washington-AL 3, Boston 3 |
| 9 | April 16-26, 1978 | Seattle 2, Oakland 5, California 2 |
| 9 | July 13-21, 1978 | Baltimore 3, Boston 4, New York-AL 2 |
| 9 | August 1-9, 1980 | Baltimore 3, Oakland 3, California 3 |
| 9 | April 11-20, 1985 | California 4, Seattle 3, Oakland 2 |
| 9 | June 7-16, 1990 | Toronto 4, Chicago-AL 3, Kansas City 2 |
| 9 | August 15-24, 1990 | Cleveland 2, Toronto 3, Kansas City 3, Texas 1 |
| 9 | June 15-23, 1993 | Toronto 2, New York-AL 4, Boston 3 |
| 9 | May 7-16, 2011 | Boston 3, Detroit 2, Toronto 3, Seattle 1 |
| 9 | April 4-14, 2016 | Baltimore 3, Kansas City 3, Chicago-AL 3 |



TWINS FINAL CLUB STATISTICS 2022

| sekhenn, I | PLAYER | AVG | G | AB | R | Н | 2B | 3B | HR | RBI | SH | SF | HB | BB | SO | SB | CS G | IDP | 01 |
|---|---|---|--|--|---|--|--|---|--|--|--|--|--|---|--|--|---|---|----|
| uston, B | Arraez, L | | | | | 173 | | | 8 | | | 3 | | 50 | 43 | | | | 3 |
| ave. J. 213 54 164 17 35 77 3 5 20 0 2 0 11 49 22 0 2 3 contents. 238 122 311 30 47 4 12 1 2 24 2 0 2 32 77 4 1 3 contents. 340 12 28 58 9 7 1 0 3 6 0 1 1 1 2 1 1 0 2 6 1 0 4 3 6 1 1 1 1 2 1 1 0 2 6 1 0 4 3 6 1 1 1 1 2 1 1 0 1 2 6 1 0 1 1 1 1 2 1 1 0 1 2 6 1 0 1 1 1 1 2 1 1 0 1 2 1 1 1 0 1 1 1 1 | | | | | | | | | | | | 0 | 0 | | | | | 2 | 0 |
| slestino, G. 238 122 311 30 74 12 1 2 24 2 0 2 32 77 4 1 13 orderes, M. 121 28 58 9 7 1 0 3 6 0 1 1 1 21 1 0 2 1 10 2 orderes, G. 291 136 522 70 152 24 1 22 64 0 4 3 61 121 0 1 18 artick, K. 233 66 150 23 35 30 0 9 18 0 1 3 8 48 0 0 2 2 ordoy, J. 000 2 3 2 0 0 0 0 0 0 0 0 0 0 0 0 2 2 0 0 0 0 | Buxton, B | | | | | | | | | | | 1 | 7. | | | 6 | 0 | 0 | 3 |
| nationars, M. 121 28 58 9 7 1 1 0 3 6 0 1 1 1 2 1 1 0 2 arease, C 291 136 552 70 152 24 1 22 64 0 4 3 61 121 0 1 13 aritick, K 233 66 150 23 35 33 0 9 18 0 1 3 8 48 0 0 2 2 dotoy, J 000 2 3 2 0 0 0 0 0 0 0 0 2 2 2 0 0 0 2 dotoy, J 000 2 3 2 0 0 0 0 0 0 0 0 2 2 2 0 0 0 2 dotoy, J 000 2 3 2 0 0 0 0 0 0 0 0 0 2 2 2 0 0 0 0 | ave, J | | | | | | | 3 | | | | 2. | | | 49 | 2 | 0 | 2 | 2 |
| arrea, C. 291 136 522 70 152 24 1 22 64 0 4 3 61 121 0 1 18 arrick, K. 233 66 150 23 35 3 0 0 9 18 0 1 3 8 48 0 0 2 2 aboy, J. 000 2 3 3 2 0 0 0 0 0 0 0 0 0 0 0 2 2 0 0 0 0 | Celestino, G | | | | | | | 1 | | | | 0 | 2. | | | 4 | 1 | | 3 |
| artick, K. 233 66 150 23 35 3 0 9 18 0 1 3 8 48 0 0 2 2 ordor, N. 272 138 409 45 110 28 4 4 9 50 3 6 10 19 105 6 4 8 animitron, N. 272 138 409 45 110 28 4 9 50 3 6 10 19 105 6 4 8 animitron, N. 272 138 409 45 110 28 4 9 50 3 6 10 19 105 6 4 8 animitron, C. 056 22 18 5 1 0 0 0 1 1 1 1 0 0 4 1 14 0 0 0 0 animitron, C. 056 22 18 5 1 0 0 0 1 1 1 1 0 0 4 1 14 0 0 0 0 6 animitron, C. 056 22 18 5 1 0 0 0 1 1 1 1 0 0 0 4 1 14 0 0 0 0 6 animitron, C. 056 22 18 5 1 1 0 0 0 1 1 1 1 0 0 0 4 1 14 0 0 0 0 | | | 28 | | | | | 0 | | | | 1 | 1 | | | 1 | 0 | | 1 |
| adoy, J. 000 2 3 3 2 0 0 0 0 0 0 0 0 2 2 0 0 0 0 | | | | | | | | 1 | | | | 4 | 3 | | | 0 | 1 | 18 | 3 |
| ardon, N | | | | | | | | | | | . | 1. | 3 | | | 0 | 0 | 2 | 2 |
| amilton, B. | | | | | | | | | | | | . | | | | | 0 | 0 | 4 |
| amilton, C. 0.56 22 18 5 1 0 0 1 1 1 0 0 4 14 0 0 0 0 1 6 1 | | | | | | | | | | | 3 | | | 19 | | | 4 | 8 | 3 |
| ffers, R | | | | | | | | | 0 | | 0 | 0 | | 1 | | 3 | 1 | 0 | 1 |
| peler, M. 227 115 388 54 88 18 1 9 43 0 4 5 49 66 3 2 7 1 1101GT. A 250 45 144 14 36 77 0 3 21 0 2 4 5 36 6 0 3 2 7 1 1 101GT. A 250 45 144 14 36 77 0 3 21 0 2 4 5 36 6 0 0 5 1 1 1 1 1 1 1 1 1 1 1 1 1 1 1 1 1 | | | 22 | | | | | 0 | <u>l</u> | | | 0 | | | | 0 | 0 | 0 | 2 |
| minor A | | | | | | | | <u>l</u> | 7 | | 1 | . | | | | | 0 | 6 | 2 |
| Intended | | | | | | | | <u>l</u> | | 43 | . | | | | | | 2 | 7 | 3 |
| pens S | | | 45 | | | | | | | | | 2. | | | | 0 | 0 | 5 | 2 |
| wisk, R. 300 12 40 5 12 4 0 2 5 0 0 0 0 1 5 5 0 0 2 1 iranda, J. 288 125 444 45 119 25 0 15 66 0 1 10 28 91 1 1 19 1 slacios, J. 43 30 70 8 10 0 0 0 2 6 1 2 0 4 27 0 0 2 2 lanco, J. 235 104 375 54 88 16 0 16 56 0 4 2 64 95 3 3 4 anchez, G. 205 128 419 42 86 24 0 16 6 1 0 5 7 40 136 2 0 12 and, M. 083 20 60 1 5 0 0 1 3 0 1 1 9 25 1 0 0 sheeler, G. 285 144 501 61 143 27 3 13 64 0 7 2 41 96 1 0 21 allner, M. 228 18 57 4 13 3 0 2 10 0 0 2 6 6 2 51 1 0 0 sheeler, G. 285 144 501 61 143 27 3 13 64 0 7 2 41 96 1 0 21 allner, M. 228 18 57 4 13 3 0 2 10 0 0 2 6 6 2 51 1 353 38 17 133 11 TICHEN C. 10TH IN ALL.) **ITCHING: (10TH IN ALL.)** **ITCHENG: (20TH | | | 51 | | | | | | | | . | 2. | | | 57 | 0 | 0 | <u>ļ</u> | 3 |
| iranda, 268 125 444 45 119 25 0 15 66 0 1 10 28 91 1 1 19 18 18 18 18 | | | | | | | | | | | | | | 7 | | | | <u>l</u> | 2 |
| Section 143 30 70 8 10 0 0 2 6 1 2 0 4 27 0 0 2 2 2 2 2 2 3 3 4 3 3 3 4 3 3 3 | | | 12 | | | | | | | | . | 0 | | 1 | | 0 | 0 | 2 | 3 |
| Janco, J. 235 104 3/5 54 88 16 0 16 56 0 4 2 64 95 3 3 4 anchez, G 205 128 419 42 86 24 0 16 61 0 5 7 40 136 2 0 12 and, M 983 20 60 1 5 0 0 1 1 3 0 1 1 9 25 1 0 0 21 and, M 983 20 60 1 5 0 0 1 1 3 0 1 1 9 25 1 0 0 21 and, M 228 18 57 4 13 3 0 2 10 0 0 2 6 25 1 0 0 0 1 1 1 0 21 alliner, M 228 18 57 4 13 3 0 2 10 0 0 2 6 25 1 0 0 0 1 1 1 0 21 alliner, M 228 162 5476 696 1356 269 18 178 668 10 46 62 518 1353 38 17 133 and M 1 1 1 1 1 1 1 1 1 1 1 1 1 1 1 1 1 1 | | | | | | | | | | | 0 | 1 | | | 91 | 1 | 1 | . 19 | 3 |
| ancher, G. 205 128 419 42 86 24 0 16 61 0 5 7 40 136 2 0 12 and, M. 083 20 60 1 5 0 0 1 3 0 1 1 9 25 1 0 0 and, M. 228 14 501 61 143 27 3 13 54 0 7 2 41 96 1 0 21 alliner, M. 228 18 57 4 13 3 0 2 10 0 0 2 6 25 18 1353 38 17 133 ITTCHING: (10TH IN A.L.) ITCHER | alacios, J | | | | | | | | | | 1 | 2 | . | | 27 | | | 2 | 1 |
| ane, M | | | | | | | | | | | | 4 | 2 | | | 3 | | 4 | 3 |
| rshela, G. 285 144 501 61 143 27 3 13 64 0 7 2 41 96 1 0 21 allane, M. 228 18 57 4 13 3 0 2 10 0 0 0 2 6 25 1 0 0 0 allane, M. Series 18 157 696 1356 269 18 178 668 10 46 62 518 1353 38 17 133 allane, M. 284 162 5476 696 1356 269 18 178 668 10 46 62 518 1353 38 17 133 allane, M. Series 18 152 5476 696 1356 269 18 178 668 10 46 62 518 1353 38 17 133 allane, M. Series 18 152 5476 696 1356 269 18 178 668 10 46 62 518 1353 38 17 133 allane, M. Series 18 153 3 18 17 13 allane, M. Series 18 153 3 18 17 13 allane, M. Series 18 153 3 18 17 13 allane, M. Series 18 153 3 allane, M. Series 18 153 3 allane, M. Series 18 153 3 allane, M. Series | | | | | | | | | | | . | 5 | 7 | | | 2 | | 12 | 2 |
| Salmer, M 228 18 57 4 13 3 0 2 10 0 0 2 6 25 1 0 0 0 0 0 0 0 0 0 | | | | | | | | | | | | 1. | 1. | | | 1 | | | 2 |
| NNESOTA 248 162 5476 696 1356 269 18 178 668 10 46 62 518 1353 38 17 133 | | | | | | | | | | | | 7 | | | | 1 | | | 3 |
| TITCHING: (10TH IN A.L.) ITCHER W L ERA 6 GS CGSH0 SV IP H R ER HR HB BB SO WP BK calla, J O 0,000 2 0 0 0 0 2.1 2 0 0 0 0 0 2 2 0 0 0 cher, C 2 8 4.56 25 25 0 0 0 0 102.2 87 56 52 12 3 48 84 3 0 amot, Y 1 0,922 10 0 0 0 0 0 13.2 17 14 14 3 1 1 1 14 2 0 amot, Y 1 0 9.22 10 0 0 0 0 0 3.50 23 13 11 7 2 16 31 2 0 amot, Y 1 0 1.46 10 0 0 0 0 12.1 7 3 2 0 0 9 9 1 0 avis, A 0 0 1.62 2 2 0 0 0 0 1.2 1 3 3 0 0 0 4 3 3 0 0 4 3 0 0 avis, A 0 0 1.62 2 2 0 0 0 0 0 1.2 1 3 3 0 0 0 4 3 0 0 avis, A 0 0 1.62 2 2 0 0 0 0 0 3 5.0 23 13 11 7 2 16 31 2 0 avis, A 0 0 1.62 2 2 0 0 0 0 0 1.2 1 3 3 0 0 0 4 3 0 0 avis, A 0 0 1.62 2 2 0 0 0 0 0 1.2 1 3 3 0 0 0 4 3 0 0 avis, A 0 0 1.62 2 2 0 0 0 0 0 1.2 1 3 3 0 0 0 4 3 0 0 avis, A 0 0 1.62 2 2 0 0 0 0 0 1.2 1 3 3 2 0 0 0 9 9 1 0 avis, A 0 0 0 1.62 1 2 2 0 0 0 0 0 1.2 1 3 3 3 0 0 0 4 3 0 0 avis, A 0 0 0 1.62 2 2 0 0 0 0 0 1.2 1 3 3 3 0 0 0 4 3 0 0 avis, A 0 0 0 1.62 2 2 0 0 0 0 0 1 2 44 0 45 24 4 8 1 1 5 39 9 2 0 avis, A 0 0 0 1.62 2 2 0 0 0 0 0 1 24 1 30 10 10 3 2 8 22 2 0 avis, A 0 0 0 0 0 0 1 2 2 1 3 0 0 0 0 1 2 3 1 4 5 4 6 16 89 6 0 avis, A 0 0 0 0 0 0 1 2 2 1 0 0 0 0 0 1 2 3 1 0 0 0 0 0 0 3 2 8 22 2 0 avis, A 0 0 0 0 0 0 1 2 2 1 0 0 0 0 0 0 0 0 1 2 4 1 0 0 0 0 0 0 0 0 0 0 0 0 0 0 0 0 0 0 | | | | | | | | | | | | | | | | | | | .3 |
| ITCHER | IINNESOTA | .248 | 162 | 5476 | 696 | 1356 | 269 | 18 | 178 | 668 | 10 | 46 | 62 | 518 | 1353 | 38 | 17 | 133 | .3 |
| ano, Y | | | | | | | | | | | | | | | | | | | |
| undy, D 8 8 8 4.89 29 29 0 0 0 140,0 151 79 76 24 3 28 94 3 0 ano, Y 1 0 9.22 10 0 0 0 0 132 17 14 14 3 1 11 14 2 0 autombe, D 0 0 1.46 10 0 0 0 0 12.1 7 3 2 0 0 9 9 9 1 0 avis, A 0 0 16.2 2 0 0 0 0 0 12.1 7 3 3 2 0 0 9 9 9 1 0 avis, A 0 0 16.2 2 0 0 0 0 1.2 1 3 3 3 0 0 4 3 0 0 avis, A 1 2 4 4.91 40 0 0 0 2 44.0 45 24 24 8 1 15 39 2 0 avian, J 2 4 1.86 57 0 0 0 8 67.2 50 15 14 6 4 16 89 6 0 avian, J 2 2 3.70 26 0 0 0 1 241 30 10 10 3 2 8 22 2 0 avian, J 2 3 3.00 26 0 0 0 1 241 30 10 10 3 2 8 22 2 0 avian, J 2 4 1.86 57 0 0 0 3 8 67.2 50 15 14 6 4 16 89 6 0 avian, J 2 2 3.70 26 0 0 0 1 241 30 10 10 3 2 8 22 2 0 avian, J 2 3 3 3 0 0 4 3 3 0 avian, J 3 4 1 6 89 6 0 avian, J 4 5 2 3.70 26 0 0 0 1 241 30 10 10 3 2 8 22 2 0 avian, J 5 2 3.70 26 0 0 0 1 1 241 30 10 10 3 2 8 22 2 0 avian, J 5 3 5 8 5 3.08 24 24 0 0 0 0 119.2 99 44 41 11 6 36 117 3 0 avian, J 5 3 6 5 3.08 24 24 0 0 0 0 119.2 99 44 41 11 6 36 117 3 0 aviantiton, I 5 4 3 5 8 5 3.08 24 24 0 0 0 0 119.2 99 44 41 11 6 36 117 3 0 aviantiton, I 5 5 7 4 3.36 65 0 0 0 1 1 72.1 56 29 27 7 3 20 78 2 0 avian, J 5 4 3 8 4 3 1 2 3 9 0 0 avian, J 5 5 7 4 3.36 65 0 0 0 0 1 7.71 7.2 56 29 27 7 7 3 20 78 2 0 avian, J 5 5 7 7 8 7 8 8 8 7 8 8 8 7 8 8 8 7 8 | Ilcala, J | 0 0 | 0.00 | 2 | 0 | 0 0 | 0 | 2.1 | | 2 | 0 | 0 | 0 | 0 | 2 | 2 | . 0 | 0 | 2 |
| ano, Y | | | | | | | | | | | | | | | | | | | 2 |
| otton, J. 2 2 2 2.83 25 0 0 0 0 35.0 23 13 11 7 2 16 31 2 0 0 ululombe, D. 0 0 1.46 10 0 0 0 0 12.1 7 3 2 0 0 9 9 1 0 0 3 wis, A. 0 0 0 16.2 2 0 0 0 0 12.1 7 3 2 0 0 9 9 1 0 0 1 0 0 0 0 16.2 2 0 0 0 0 0 12.1 7 3 2 0 0 0 9 9 1 0 0 0 0 0 0 0 0 0 0 0 0 0 0 | | | | | | | | | | | | | | 3 | | | | <u>U</u> | 2 |
| Dulombe, D O O O O O O O O O O O O O | | | | | | | | | | | | | <u>ə</u> . | <u>1</u> | | | | <u>V</u> | 3 |
| avis, A | | | | | | | | | | | | | | | | | | V | 1 |
| uffey, T 2 4 4.91 40 0 0 0 2 44.0 45 24 24 8 1 15 39 2 0 uran, J 2 4 1.86 57 0 0 8 67.2 50 15 14 6 4 16 89 6 0 uran, J 2 2 3.70 26 0 0 0 7.0 12 6 6 2 0 0 0 4 0 0 0 0 4 0 < | | | | | | | | | | 1 | | | V | . | | | | V | 1 |
| uran, J | | | | | | | | | | . 5 | | | ೪. | <u>V</u> | | | | V | :2 |
| Ilmer, M 2 2 3 370 26 0 0 0 1 24.1 30 10 10 3 2 8 22 2 0 0 nordielz, C 0 0 7.71 2 2 0 0 0 0 7.70 12 6 6 2 0 0 4 0 0 0 nordielz, C 1 0 0 7.71 2 2 0 0 0 0 7.0 12 6 6 2 0 0 4 0 0 0 0 nordiely, C 1 0 0 0 22.09 4 0 0 0 0 1.19.2 99 44 41 11 6 36 117 3 0 nordiely, C 1 0 0 6.75 1 0 0 0 0 1.19.2 99 44 41 11 6 36 117 3 0 0 nordiely, C 1 0 1 2.31 3 0 0 0 0 1 1.12 8 4 3 1 2 3 9 0 0 0 0 0 0 0 0 0 0 0 0 0 0 0 0 0 0 | | | | | | | | | | | | | 6 | <u>+</u> | | | | V | 2 |
| onzález, C O O 7,71 O 12, 6 6 C O O 14, 0 O O 10, 0 O 11, 0 O 0 O 0 0 0 0 0 0 0 0 0 0 | | | | | | | | | | | | | 3 | 7 | | | | V | :2 |
| ordon, N | | | | | | | | | | | | | 2 | <u>+</u> | | | | V | 3 |
| ray, S 8 5 3.08 24 24 0 0 0 119.2 99 44 41 11 6 36 117 3 0 amilton, O 0 6.75 1 0 0 0 0 2.2 3 2 2 1 0 1 0 0 0 0 x, G 7 4 3.36 65 0 0 0 1 1.21 56 29 27 7 3 20 78 2 0 pipez, J 0 1 4.37 23 0 0 0 4 22.2 23 11 11 1 3 1 4 18 3 0 ahle, T 1 1 4.41 4 4 0 0 0 0 16.1 13 8 4 4 0 1 1 1 0 0 0 1 ahle, T 1 1 0 0 0 0 4 22.2 23 11 11 1 1 3 14 18 3 0 ahle, T 1 1 1 4.41 4 4 0 0 0 0 16.1 13 8 8 4 0 4 1 17 49 2 0 inaya, J 1 0 5.59 6 0 0 0 0 1 40.2 25 11 10 0 0 18 54 2 0 oran, J 0 1 2.21 31 0 0 0 1 40.2 25 11 10 0 0 18 54 2 0 oran, J 0 1 2.21 31 0 0 0 0 1 40.2 25 11 10 0 0 18 54 2 0 oran, J 0 1 2.21 31 0 0 0 0 22.1 25 10 10 0 1 2 20 1 0 agán, E 4 6 4.43 59 0 0 0 0 9 63.0 60 36 31 12 1 26 84 3 0 oran, J 0 0 0 3.60 4 0 0 0 0 0 7.2 1 0 0 0 0 0 0 0 0 0 0 0 0 oran, J 0 1 3.52 2 0 0 0 0 0 2.21 25 10 10 0 1 2 20 1 0 oran, J | | | | Λ | | | | | | | | | <u>+</u> | n | | | | V | 4 |
| amilton, 0 0 6.75 1 0 0 0 0 2.2 3 2 1 0 1 0 0 0 0 0 0 0 0 0 0 0 0 0 0 0 0 | | | | 2/ | | | | 119 2 | 1 | | | | £. 11 | . | | | | V | 2 |
| enriquez, R 0 1 2.31 3 0 0 0 0 11.2 8 4 3 1 2 3 9 0 0 0 0 0 0 1 0 0 0 0 0 0 0 0 0 0 0 0 | | | | 6 7 | | | | 2.2 | | | | | | | | | | V | :2 |
| x, G | | | | 3 | | | | | | | | | | | | | | V | 1 |
| pez, J 0 1 4.37 23 0 0 0 4 22.2 23 11 11 11 1 3 14 18 3 0 ahle, T 1 1 4.41 4 4 0 0 0 0 16.1 13 8 8 4 0 4 12 0 0 egill, T 4 3 4.80 39 0 0 0 0 45.0 50 29 24 4 1 17 49 2 0 oran, J 0 1 2.21 31 0 0 0 0 1 40.2 25 11 10 0 0 18 54 2 0 oran, J 0 1 2.21 31 0 0 0 0 1 40.2 25 11 10 0 0 18 54 2 0 oran, J 0 1 2.21 31 0 0 0 0 1 40.2 25 11 10 0 0 18 54 2 0 oran, J 0 1 2.21 31 0 0 0 0 1 40.2 25 11 10 0 0 1 2 20 1 1 51 0 1 addack, C 1 2 40.3 5 5 0 0 0 22.1 25 10 10 0 1 2 20 11 51 0 1 addack, C 1 2 40.3 5 5 0 0 0 0 22.1 25 10 10 0 1 2 20 1 0 agán, E 4 6 4.43 59 0 0 0 9 63.0 60 36 31 12 1 2 6 84 3 0 alacios, J 0 0 0.00 2 0 0 0 0 0 0 2.2 1 0 0 0 0 0 1 2 20 1 0 oran, alacios, J 0 0 0.00 2 0 0 0 0 0 0 0 0 0 0 0 0 1 0 0 0 0 0 | | | | | | | | | | | | | ····· · ·· | | | | | V | :2 |
| able, T | | / | | | | | | | | | | | 1 | | | | | V | :2 |
| egill, T | | 0 1 | | | У | | | | | | | | <u>+</u> | | | | | V | :2 |
| inaya, J | | 1 1 | // // / | | | | | 16.1 | - 1 | | | | | <u>v</u> | | | | V | :2 |
| oran, J. | | 1 1 | | | i | | | | | | 29 | 2/1 | // | - 1 | | | | | |
| ber, B | legill, T | | 4.80 | 39 | | 0 0 | 0 | 45.0 | 5 | 0 | | | 4 0 | <u>l</u> | | | | 0 | 2 |
| addack, C | legill, T linaya, J | 1 0 | 4.80 5.59 | 39 6 | 0 | 0 0 | 0 0 | 45.0 9.2 | 5 | 0 8 | 6 | 6 | 0 0 | | 5 | 11 | 2 | <u>0</u> | 2 |
| agán, E 4 6 4.43 59 0 0 9 63.0 60 36 31 12 1 26 84 3 0 alacios, J. 0 0 0.00 2 0 0 0 0.2 1 0 0 0 0 1 0 0 odriguez, D. 0 1 3.52 2 0 0 0 7.2 7 5 3 3 0 4 4 0 0 yan, J. 13 8 3.55 27 27 0 0 147.0 115 60 58 20 10 47 151 2 0 anchez, A. 0 1 4.71 8 3 0 0 1 30.2 35 21 20 4 7 25 1 0 anchez, A. 0 1 4.71 8 3 0 <t< td=""><td>legill, T linaya, J loran, J</td><td>1 0 0 1</td><td>4.80 5.59 2.21</td><td>39 6 31</td><td>0</td><td>0 0 0 0 0 0</td><td>0 0 1</td><td>45.0 9.2 40.2</td><td>5</td><td>0 8 5</td><td>6 11</td><td>6 10</td><td>4 0 0 Δ</td><td></td><td>5 18</td><td>11 54</td><td>2</td><td>0 0 1</td><td>]</td></t<> | legill, T linaya, J loran, J | 1 0 0 1 | 4.80 5.59 2.21 | 39 6 31 | 0 | 0 0 0 0 0 0 | 0 0 1 | 45.0 9.2 40.2 | 5 | 0 8 5 | 6 11 | 6 10 | 4 0 0 Δ | | 5 18 | 11 54 | 2 | 0 0 1 |] |
| alacios, J | egill, T inaya, J oran, J ber, B | 1 0 0 1 2 3 | 4.80 5.59 2.21 3.21 | 39 6 31 11 | 0 0 11 | 0 0 0 0 0 0 0 0 | 0 0 1 0 | 45.0 9.2 40.2 56.0 | 2 | 0 8 5 8 | 6 11 22 | 6 10 20 | 0 0 4 0 | | 5 18 11 | 11 54 51 | 2 2 0 | 0 0 1 | 2 |
| odríguez, D 0 1 3.52 2 0 0 0 0 7.2 7 5 3 3 0 4 4 0 0 0 0 0 0 0 0 0 0 0 0 0 0 0 | egill, T inaya, J oran, J ber, B addack, C | 1 0 0 1 2 3 1 2 | 4.80 5.59 2.21 3.21 4.03 | 39 6 31 11 5 | 0 0 11 5 | 0 0 0 0 0 0 0 0 0 0 | 0 0 1 0 | 45.0 9.2 40.2 56.0 22.1 | 2 4 2 | 0 8 5 8 5 | 6 11 22 10 | 6 10 20 10 | . | | 5 18 11 2 | 11 54 51 20 | 2 2 0 | 0 0 1 0 | 2 |
| omero, J | egill, T inaya, J oran, J ber, B addack, C agán, E | 1 0 0 1 2 3 1 2 4 6 | 4.80 5.59 2.21 3.21 4.03 4.43 | 39 6 31 11 5 | 0 0 11 5 | 0 0 0 0 0 0 0 0 0 0 | 0 0 1 0 0 | 45.0 9.2 40.2 56.0 22.1 63.0 | 2 4 2 6 | 0 8 5 8 5 0 | 6 11 22 10 36 | 6 10 20 10 31 | 12 | 0 2 1 1 | 5 18 11 2 26 | 11 54 51 20 84 | 2 2 0 1 3 | | 4 |
| yan, J | egill, T inaya, J oran, J ber, B addack, C agán, E alacios, J | 1 0 0 1 2 3 1 2 4 6 | 4.80 5.59 2.21 3.21 4.03 4.43 0.00 | 39 6 31 11 5 59 2 | 0 0 11 5 0 | 0 0 0 0 0 0 0 0 0 0 0 0 | 0 0 1 0 0 9 | 45.0 9.2 40.2 56.0 22.1 63.0 0.2 | 2 4 2 6 | 0 8 5 8 5 0 | 6 11 22 10 36 0 | 6 10 20 10 31 0 | 12 0 | 0 2 1 1 | 5 18 11 2 26 0 | 11 54 51 20 84 | 2 0 1 3 0 | 0 | |
| anchez, A | egill, T inaya, J oran, J ber, B addack, C agán, E alacios, J odríguez, D | 1 0 0 1 2 3 1 2 4 6 0 0 | 4.80 5.59 2.21 3.21 4.03 4.43 0.00 3.52 | 39 6 31 11 5 59 2 | 0 0 11 5 0 0 | 0 0 0 0 0 0 0 0 0 0 0 0 0 0 | 0 0 1 0 0 9 0 | 45.0 9.2 40.2 56.0 22.1 63.0 0.2 7.2 | 2 4 2 6 | 0 8 5 8 5 0 1 | 6 11 22 10 36 0 5 | 6 10 20 10 31 0 | 12 0 3 | 0 2 1 1 0 | 5 18 11 2 26 0 4 | 11 54 51 20 84 1 | 2 2 0 1 3 0 | 0 | 4 |
| ands, C 0 3 5.87 11 3 0 0 1 30.2 35 21 20 4 5 13 28 1 0 neltzer, D 5 2 3.71 15 12 0 0 0 70.1 67 30 29 13 1 19 40 2 0 meltzer, D 1 1 4.61 34 0 0 0 0 27.1 33 18 14 7 1 9 17 0 1 ashak, C 3 0 3.86 11 0 0 0 0 16.1 16 7 7 1 0 0 15 0 0 nielbar, C 4 3 3.49 67 0 0 0 1 5.91 51 26 23 5 0 18 80 1 2 nomburg, T 0 1 2.79 5 0 0 0 0 9.2 4 4 3 1 1 6 4 0 0 nomburg, T 0 1 2.79 5 0 0 0 0 26.0 26 11 1 4 1 6 21 1 0 inder, J 4 6 4.70 15 11 0 0 67.0 69 37 35 11 5 18 47 2 0 | egill, T inaya, J oran, J ber, B addack, C agán, E alacios, J odríguez, D omero, J | 1 0 1 2 3 1 2 4 6 0 0 0 1 0 0 0 | 4.80 5.59 2.21 3.21 4.03 4.43 0.00 3.52 3.60 | 39 6 31 11 5 59 2 2 | 0 0 11 5 0 0 | 0 0 0 0 0 0 0 0 0 0 0 0 0 0 0 0 0 0 | 0 0 1 0 0 9 0 0 | 45.0 9.2 40.2 56.0 22.1 63.0 0.2 7.2 5.0 | 2 4 2 2 6 | 0 8 5 8 5 0 1 7 | 6 11 22 10 36 0 5 | 6 10 20 10 31 0 3 | 12 0 3 0 | 0 2 1 1 0 0 | 5 18 11 2 26 0 4 | 11 54 51 20 84 1 4 | 2 0 1 3 0 0 | 0 0 0 | |
| meltzer, D 5 2 3.71 15 12 0 0 0 7.01 67 30 29 13 1 19 40 2 0 nith, J 1 1 4.61 34 0 0 0 27.1 33 18 14 7 1 9 17 0 1 ashak, C 3 0 3.86 11 0 0 0 16.1 16 7 7 1 0 0 15 0 0 0 15 0 0 0 15 0 0 0 15 0 0 0 15 0 0 0 0 19 2 2 2 3 3 1 1 8 0 1 2 9 1 2 9 1 2 9 1 2 9 0 0 0 9 2 4 4 <td>egill, T inaya, J oran, J ber, B addack, C agán, E alacios, J odríguez, D omero, J</td> <td>1 0 0 1 2 3 1 2 4 6 0 0 0 1 0 0</td> <td>4.80 5.59 2.21 3.21 4.03 4.43 0.00 3.52 3.60 3.55</td> <td>39 6 31 11 5 59 2 2 4 27</td> <td>0 0 11 5 0 0 0 0</td> <td>0 0 0 0 0 0 0 0 0 0 0 0 0 0 0 0 0 0 0 0</td> <td>0 0 1 0 0 9 0 0 0</td> <td>45.0 9.2 40.2 56.0 22.1 63.0 0.2 7.2 5.0 147.0</td> <td>2 2 4 2 6 6 11 11 11 11 11 11 11 11 11 11 11 11</td> <td>0 8 5 8 5 0 1 7 9</td> <td>6 11 22 10 36 0 5 2</td> <td>6 10 20 10 31 0 3 2 58</td> <td>12 0 3 0 20</td> <td>0 2 1 1 0 0 0</td> <td>5 18 11 2 26 0 4 1</td> <td>11 54 51 20 84 1 4 6</td> <td>2 0 1 3 0 0 0</td> <td>0 0 0</td> <td></td> | egill, T inaya, J oran, J ber, B addack, C agán, E alacios, J odríguez, D omero, J | 1 0 0 1 2 3 1 2 4 6 0 0 0 1 0 0 | 4.80 5.59 2.21 3.21 4.03 4.43 0.00 3.52 3.60 3.55 | 39 6 31 11 5 59 2 2 4 27 | 0 0 11 5 0 0 0 0 | 0 | 0 0 1 0 0 9 0 0 0 | 45.0 9.2 40.2 56.0 22.1 63.0 0.2 7.2 5.0 147.0 | 2 2 4 2 6 6 11 11 11 11 11 11 11 11 11 11 11 11 | 0 8 5 8 5 0 1 7 9 | 6 11 22 10 36 0 5 2 | 6 10 20 10 31 0 3 2 58 | 12 0 3 0 20 | 0 2 1 1 0 0 0 | 5 18 11 2 26 0 4 1 | 11 54 51 20 84 1 4 6 | 2 0 1 3 0 0 0 | 0 0 0 | |
| nith, J 1 1 4,61 34 0 0 0 0 27.1 33 18 14 7 1 9 17 0 1 .ashak, C 3 0 3,86 11 0 0 0 16.1 16 7 7 1 0 0 15 0 0 nielbar, C 4 3 3,49 67 0 0 1 59.1 51 26 23 5 0 18 80 1 2 nornburg, T 0 1 2.79 5 0 0 0 26.0 26 11 11 4 1 6 4 0 0 riand, L 1 2 3.81 5 5 0 0 26.0 26 11 11 4 1 6 21 1 0 inder, J 4 6 4.70 15 11 0 0 67.0 69 37 35 11 5 18 47 2 0 | egill, T inaya, J oran, J ber, B addack, C agan, E alacios, J odríguez, D omero, J yan, J anchez, A | 1 0 1 2 3 1 2 4 6 0 0 0 1 0 0 1 1 3 8 0 1 | 4.80 5.59 2.21 3.21 4.03 4.43 0.00 3.52 3.60 3.55 4.71 | 39 6 31 11 5 59 2 2 4 27 8 | 0 0 11 5 0 0 0 0 27 3 | 0 | 0 0 1 0 0 9 0 0 0 | 45.0 9.2 40.2 56.0 22.1 63.0 0.2 7.2 5.0 147.0 28.2 | 2 4 2 6 11 11 | 0 8 5 8 5 0 1 7 9 | 6 11 22 10 36 0 5 2 60 16 | 6 10 20 10 31 0 3 2 58 | 12 0 3 0 20 2 | 0 2 1 1 0 0 0 10 4 | 5 18 11 2 26 0 4 1 47 7 | 11 54 51 20 84 1 4 6 151 | 2 0 1 3 0 0 0 0 | 0 0 0 | |
| ashak, C 3 0 3.86 11 0 0 0 16.1 16 7 7 1 0 0 15 0 0 nielbar, C 4 3 3.49 67 0 0 0 1 59.1 51 26 23 5 0 18 80 1 2 normburg, T 0 1 2.79 5 0 0 0 0 26 24 4 3 1 1 6 4 0 0 arland, L 1 2 3.81 5 5 0 0 0 26 26 11 11 1 4 1 6 21 1 0 inder, J 4 6 4.70 15 11 0 0 67.0 69 37 35 11 5 18 47 2 0 | egill, T inaya, J oran, J ber, B addack, C agán, E alacios, J odríguez, D omero, J yan, J anchez, A | 1 0 1 2 3 1 2 4 6 0 0 1 0 0 1 3 8 0 1 0 3 | 4.80 5.59 2.21 3.21 4.03 4.43 0.00 3.52 3.60 3.55 4.71 5.87 | 39 6 31 11 5 59 2 2 4 27 8 11 | 0 0 11 5 0 0 0 27 3 | 0 | 0 0 1 0 0 0 9 0 0 0 0 | 45.0 9.2 40.2 56.0 22.1 63.0 0.2 7.2 5.0 147.0 28.2 30.2 | 2 4 2 6 1 11 3 3 | 0 8 5 8 5 0 1 7 9 5 | 6 11 22 10 36 0 5 2 60 16 21 | 6 10 20 10 31 0 3 2 58 15 | 12 0 3 0 20 2 4 | 0 2 1 1 0 0 0 10 4 | 5 18 11 2 26 0 4 1 47 7 | 11 54 51 20 84 1 4 6 151 25 | 2 0 1 3 0 0 0 2 1 | 0 0 0 | |
| nielbar, C | egill, T inaya, J oran, J ber, B addack, C agán, E alacios, J odríguez, D mero, J yan, J anchez, A ands, C | 1 0 1 2 3 1 2 4 6 0 0 1 0 0 1 3 8 0 1 0 3 | 4.80 5.59 2.21 3.21 4.03 4.43 0.00 3.52 3.60 3.55 4.71 5.87 | 39 6 31 11 5 59 2 2 4 27 8 11 | 0 0 11 5 0 0 0 27 3 3 | 0 | 0 0 1 0 0 0 9 0 0 0 0 0 | 45.0 9.2 40.2 56.0 22.1 63.0 0.2 7.2 5.0 147.0 28.2 70.1 | 2 4 2 2 6 11 11 3 3 6 | 0 8 5 8 5 0 1 7 9 5 1 5 | 6 11 22 10 36 0 5 2 60 16 21 30 | 6 10 20 10 31 0 3 2 58 15 20 | 12 0 3 0 20 2 4 | 0 2 1 1 0 0 0 10 4 | 5 18 11 2 26 0 4 1 47 7 13 | 11 54 51 20 84 1 4 6 151 25 28 | 2 0 1 3 0 0 0 2 1 1 | 0 0 0 | |
| normburg, T 0 1 2.79 5 0 0 0 9.2 4 4 3 1 1 6 4 0 0 arland, L 1 2 3.81 5 5 0 0 26.0 26 11 11 4 1 6 21 1 0 inder, J 4 6 4.70 15 11 0 0 67.0 69 37 35 11 5 18 47 2 0 | egill, T inaya, J oran, J oran, J ber, B addack, C agán, E alacios, J odríguez, D omero, J yan, J anchez, A aneltzer, D meltzer, D meltzer, D mith, J | 1 0 1 0 1 2 3 1 2 4 6 0 0 0 0 1 13 8 0 1 0 3 5 2 | 4.80 5.59 2.21 3.21 4.03 4.43 0.00 3.52 3.60 3.55 4.71 5.87 3.71 | 39 6 31 11 5 59 2 2 4 27 8 11 15 34 | 0 0 11 5 0 0 0 27 3 3 12 | 0 | 0 0 1 0 0 0 9 0 0 0 0 0 0 | 45.0 9.2 40.2 56.0 22.1 63.0 0.2 5.0 147.0 28.2 30.2 70.1 27.1 | 2 4 2 6 111 3 3 6 | 0 8 5 8 5 0 1 7 9 5 1 5 7 3 | 6 11 22 10 36 0 5 2 60 16 21 30 18 | 6 10 20 10 31 0 3 2 58 15 20 29 | 12 0 3 0 20 2 4 | 0 2 1 1 0 0 0 10 4 | 5 18 11 2 26 0 4 1 47 7 13 | 11 54 51 20 84 1 4 6 151 25 28 40 | 2 0 1 3 0 0 0 2 1 1 1 2 | 0 0 0 | |
| arland, L 1 2 3.81 5 5 0 0 0 26.0 26 11 11 4 1 6 21 1 0 inder, J 4 6 4.70 15 11 0 0 0 67.0 69 37 35 11 5 18 47 2 0 | egill, T inaya, J oran, J ber, B addack, C agán, E alacios, J odríguez, D omero, J yan, J anchez, A ands, C meltzer, D mill mill mill mill mill mill mill mil | 1 0 1 0 1 2 3 1 2 4 6 0 0 0 0 1 13 8 0 1 0 3 5 2 1 1 | 4.80 5.59 2.21 3.21 4.03 4.43 0.00 3.52 3.55 4.71 5.87 3.71 4.61 | 39 6 31 11 5 59 2 2 4 27 8 11 15 34 | 0 0 11 5 0 0 0 27 3 3 12 0 | 0 | 0 0 1 0 0 0 9 0 0 0 0 0 0 0 | 45.0 9.2 40.2 56.0 22.1 63.0 0.2 7.2 5.0 147.0 28.2 30.2 70.1 27.1 16.1 | 2 4 2 6 11 3 3 6 3 | 0 8 5 8 5 0 1 7 9 5 1 5 7 3 6 | 6 11 22 10 36 0 5 2 60 16 21 30 18 7 | 6 10 20 10 31 0 3 2 58 15 20 29 14 7 | 12 0 3 0 20 2 4 | 0 2 1 1 0 0 0 10 4 5 1 | 5 18 11 2 26 0 4 1 47 7 13 19 9 | 11 54 51 20 84 1 4 6 151 25 28 40 17 | 2 2 0 1 3 0 0 0 2 1 1 1 2 0 | 0 0 0 | .2 |
| inder, J 4 6 4.70 15 11 0 0 0 67.0 69 37 35 11 5 18 47 2 0 | egill, T inaya, J oran, J ber, B addack, C agán, E alacios, J odríguez, D omero, J yan, J anchez, A ands, C meltzer, D mith, J tashak, C tielbar, C | 1 0 1 0 1 2 3 1 2 4 6 0 0 0 0 1 13 8 0 1 0 3 5 2 1 1 | 4.80 5.59 2.21 3.21 4.03 4.43 0.00 3.52 3.60 3.55 4.71 4.61 3.86 3.49 | 39 6 31 11 5 59 2 2 4 27 8 11 15 34 11 67 | 0 0 11 5 0 0 0 27 3 3 12 0 | 0 | 0 0 0 1 0 0 9 0 0 0 0 0 0 0 0 0 0 0 0 0 | 45.0 9.2 40.2 56.0 22.1 63.0 0.2 5.0 147.0 28.2 30.2 70.1 27.1 16.1 59.1 | 5 2 4 2 6 11 3 3 3 6 3 1 5 | 0 8 5 8 5 0 1 7 9 5 1 1 5 7 7 3 6 1 | 6 11 22 10 36 0 5 2 60 16 21 30 18 7 | 6 10 20 10 31 0 3 2 58 15 20 29 14 7 23 | 12 0 3 0 20 2 4 | 0 2 1 1 0 0 0 10 4 5 1 | 5 18 11 2 26 0 4 1 47 7 13 19 9 | 11 54 51 20 84 1 4 6 151 25 28 40 17 | 2 0 1 3 0 0 0 2 1 1 2 0 | 0 0 0 | |
| mugg, 4 0 4.70 t3 11 0 0 0 07.0 03 37 33 11 3 18 47 2 0 07.0 07.0 07.0 07.0 07.0 07.0 07.0 | egill, T inaya, J oran, J ber, B addack, C agán, E alacios, J odríguez, D omero, J yan, J anchez, A ands, C meltzer, D mith, J tashak, C tielbar, C tienburg, T | 1 C C C C C C C C C C C C C C C C C C C | 4.80 5.59 2.21 3.21 4.03 4.43 0.00 3.52 3.60 3.55 4.71 5.87 3.71 4.61 3.86 3.35 4.71 | 39 6 31 11 5 59 2 2 4 27 8 11 15 34 11 67 | 0 0 11 5 0 0 0 27 3 3 12 0 0 | 0 0 0 0 0 0 0 0 0 0 0 0 0 0 0 0 0 0 0 | 0 0 0 1 0 0 9 0 0 0 0 0 0 0 0 0 0 0 0 0 | 45.0 9.2 40.2 56.0 22.1 63.0 0.2 7.2 5.0 147.0 28.2 30.2 70.1 27.1 16.1 59.1 | 111 3 3 6 3 1 5 | 0 8 5 8 5 0 1 7 9 5 1 1 5 7 3 6 1 4 | 6 11 22 10 36 0 5 2 60 16 21 30 18 7 26 4 | 6 10 20 10 31 0 3 2 58 15 20 29 14 7 23 | 12 0 3 0 20 2 4 | 0 2 1 1 0 0 0 10 4 5 1 | 5 18 11 2 26 0 4 1 47 7 13 19 9 0 | 11 54 51 20 84 1 4 6 151 25 28 40 17 15 80 | 2 2 0 1 3 0 0 0 2 1 1 1 2 0 0 | 0 0 0 | .1 |
| | egill, T inaya, J oran, J ber, B addack, C agán, E alacios, J odríguez, D omero, J yan, J anchez, A ands, C meltzer, D mith, J tashak, C nielbar, C nornburg, T arland, L | 1 | 4.80 5.59 2.21 3.21 4.03 4.43 0.00 3.52 3.60 3.55 4.71 5.87 3.71 4.61 3.86 3.49 2.79 3.81 | 39 6 31 11 5 5 9 2 4 27 8 11 15 34 11 67 5 | 0 0 11 5 0 0 0 0 27 3 3 3 12 0 0 0 | 0 0 0 0 0 0 0 0 0 0 0 0 0 0 0 0 0 0 0 | 0 0 0 0 0 0 0 0 0 0 0 0 0 0 0 0 0 0 0 | 45.0 9.2 40.2 56.0 22.1 63.0 0.2 5.0 147.0 28.2 30.2 70.1 16.1 59.1 9.2 | 5 2 4 2 6 11 3 3 6 3 1 1 5 | 0 8 5 5 0 1 7 9 5 1 5 7 3 6 1 4 | 6 11 22 10 36 0 5 2 60 16 21 30 18 7 26 4 | 6 10 20 10 31 0 3 2 58 15 20 29 14 7 23 3 | 12 0 3 0 20 2 4 13 7 1 5 | 0 2 1 1 0 0 0 10 4 5 1 1 0 0 | 5 18 11 2 26 0 4 1 47 7 7 13 19 9 0 18 6 | 111 544 5120 844 1 4 66 151 25 28 40 17 15 80 4 | 2 2 0 1 3 0 0 0 2 1 1 2 0 0 0 | 0 0 0 0 0 0 0 1 0 2 0 | |

162 162 0 17 28

1437.0 1320 684 636 184

66 468 1336 50

TWINS FINAL CLUB STATISTICS 2022

| | Н | OME | R | DAD | TO: | TALS |
|----------------------|-----------|------------|------------|------|-----|------|
| AMERICAN LEAGUE | W | L | W | L | W | L |
| VS. BALTIMORE | 2 | 1 | 2 | 2 | 4 | 3 |
| VS. BOSTON | 2 | 1 | 2 | 2 | 4 | 3 |
| VS. NEW YORK | 1 | 2 | 1 | 3 | 2 | 5 |
| vs. Tampa bay | 2 | 1 | 2 | 1 | 4 | 2 |
| VS. TORONTO | 2 | 2 | 2 | 1 | 4 | 3 |
| TOTALS VS. EAST | 9 | 7 | 9 | 9 | 18 | 16 |
| VS. CLEVELAND | 3 | 6 | 3 | 7 | 6 | 13 |
| VS. CHICAGO | 6 | 4 | 4 | 5 | 10 | 9 |
| VS. DETROIT | 7 | 2 | 4 | 6 | 11 | 8 |
| VS. KANSAS CITY | 8 | 2 | 4 | 5 | 12 | 7 |
| TOTALS VS. CENTRAL | 24 | 14 | 15 | 23 | 39 | 37 |
| VS. HOUSTON | 0 | 3 | 0 | 3 | 0 | 6 |
| VS. LOS ANGELES | 1 | 2 | 1 | 2 | 2 | 4 |
| VS. OAKLAND | 3 | 0 | 2 | 1 | 5 | 1 |
| VS. SEATTLE | 2 | 2 | 2 | 1 | 4 | 3 |
| VS. TEXAS | 1 | 3 | 1 | 2 | 2 | 5 |
| TOTALS VS. WEST | 7 | 10 | 6 | 9 | 13 | 19 |
| TOTALS VS. A.L. | 40 | 31 | 30 | 41 | 78 | 84 |
| NATIONAL LEAGUE | W | L | W | L | w | L |
| VS. ARIZONA | 0 | 0 | 1 | 2 | 1 | 2 |
| VS. COLORADO | 2 | 1 | 0 | 0 | 2 | 1 |
| VS. LOS ANGELES-NL | 0 | 2 | 0 | 2 | 0 | 4 |
| VS. MILWAUKEE | 1 | 1 | 0 | 2 | 1 | 3 |
| VS. SAN DIEGO | 0 | 0 | 1 | 2 | 1 | 2 |
| VS. SAN FRANCISCO | 3 | 0 | 0 | 0 | 3 | 0 |
| TOTALS VS. N.L. | 6 | 4 | 2 | 8 | 8 | 12 |
| OVERALL TOTALS | 46 | 35 | 32 | 49 | 78 | 84 |
| DOUBLEHEADERS (HOME) | WON 0 | LOST 0 | SPL | IT 0 | | |
| DOUBLEHEADERS (ROAD) | WON 0 | LOST 2 | SPL | IT 2 | | |
| | н | OME | RI | DAD | то: | TALS |
| | W | L | W | L | W | L |
| SHUTOUTS | 11 | 7 | 6 | 6 | 17 | 13 |
| SHO - INDIVIDUAL | 0 | 0 | 0 | 1 | 0 | 1 |
| EXTRA INNINGS | 4 | 5 | 1 | 5 | 5 | 10 |
| ONE-RUN DECISIONS | 14 | 13 | 6 | 15 | 20 | 28 |
| TWO-RUN DECISIONS | 6 | 5 | 3 | 9 | 9 | 14 |
| VS. LH STARTERS | 15 | 7 | 12 | 15 | 27 | 22 |
| VS. RH STARTERS | 31 | 28 | 20 | 34 | 51 | 62 |
| GRASS FIELDS | 46 | 35 | 26 | 43 | 72 | 78 |
| ARTIFICIAL FIELDS | 0 | 0 | 6 | 6 | 6 | 6 |
| DAY GAMES | 17 | 14 | 16 | 19 | 33 | 33 |
| NIGHT GAMES | 29 | 21 | 16 | 30 | 45 | 51 |
| ATTENDANCE | | | | | | |
| HOME | | (80 DATES) | 22,514 AVG | | | |
| ROAD | 1,825,897 | 22, | 824 AVG | | | |

DID YOU Know?

...that the Twins' longest 9.0-inning game ever played in terms of time was 4 hours and 19 minutes on July 23, 2017 as the Twins lost to the Tigers at Target Field 9-6.

TWINS VS LEFT-HANDERS 2022

| | | H 2B | | HR | | | | | | OBP | |
|-----------------------|--------------------------|--------------|--|----|----------|--|--|--|--------------|----------------------|--------------|
| Royce Lewis | 8 32 1 | 32 | 0 | Q | 13 |) | | | .375 | .444 | .625 |
| | 62 1 84 4 | 9 3 0 13 | | | 1 | 3 | <u></u> |) 15 L 28 | .306 .299 | .377 | .532 |
| | | 0 13 3 12 | | | 18 13 | 324 3 1 | | L | .299 | | |
| | 10 4 | 312 6 2 | | | | } | | | .286 | .335 .375 | .381 |
| Trevor Larnach 4 | 18 4 11 17 1. 31 3 | 2 5 | | | | } | | 2 29) 5) 13) 24 | .277 | .373 | .383 |
| Jose Miranda 13 | 21 3 | S | | | 25 | | ; | 7 | .275 | .333 .309 | .511 |
| Jake Cave 3 | 3 | 9 2 | ·······························i | | | íí | | 12 | .273 | .273 | .394 |
| Luis Arraez 11 | 13 3 | Ö | ······································ | | | 10 | ······ |) | .265 | .331 | .354 |
| Byron Buxton 10 | | | 0 | 10 | 15 | | | 36 | .252 | .325 | .592 |
| Kyle Garlick 7 | 4 1 | 8 1 | Ö | 6 | 12 | 2 | 1 (|) 26 | | .305 | |
| Max Kepler 10 | 74 1: 03 2: 33 3: | 5 8 | 0 | 1 | 12 10 | 13 | } (|) 14 | .243 | .328 | .350 |
| Jorge Polanco 13 | 33 3 | 0 5 | 0 | 2 | 14 | | } (|) 28) 29) 20 | .226 | .293 .292 .267 | .308 |
| Gilberto Celestino 10 | | 3 5 | 0 | 1 | 11 | 1 10 |) (|) 29 | .213 .200 | .292 | .287 |
| | 30 1 | 6 3 | 0 | 1 | | 3 | j (|) 20 | .200 | .267 | .275 |
| | | 4 0 | 0 | 0 | (|) | } |) (| | .333 | .167 |
| Gary Sanchez 10 | | 8 4 | | 3 | 13 |]1 | |) 37 | | .270 | |
| | 7 | ļ | 0 | l | | |) |) | | .143 | |
| | 30 | 4U | ' <u>\</u> | | | | | <u>/</u> | .133 | .156 | |
| | 7 | ۲l | | | ! | <u>{</u> , | | ļ | .118 | .167 | .176 |
| | 23 13 | ۷u | ! | | | {····· | | ······································ | .087 .077 | .192 | .087 .077 |
| Mark Contreras 1 | | 1 | ' | | | ······ | ······ | | .071 | .071 | .143 |
| Billy Hamilton | 1 | i | | | | i | ············ | | .000 | .000 | .000 |
| Jose Godoy | 0 | 0 | 0 | | |) | |) | .000 | 1.000 | .000 |
| 2000.00007 | .× | Ÿ | · · · · · · · · · · · · · · · · · · · | | | | | ······· | | | |
| PITCHER A | IB I | H 2B | 3B | HR | RB | I BE | 3 SI |) BAA | OBP | SLG | OPS |
| lan Hamilton | 1 | 0 0 | 0 | 0 |) (|) [| | .000 | .500 | .000 | .500 |
| Jermaine Palacios | 1 | 0 0 | 0 | C | (|) (|) | .000 | .000 | .000 | .000 |
| Tyler Mahle 1 | 16 | 1 1 | 0 | C | (|) 2 | 2 | .063 | .167 | .125 | .292 |
| | 16 | 2 0 | 0 | C |] | 1 2 | 2 | .125 | | .125 | .347 |
| | 8 | 1 0 | 0 | 0 | (|) 2 | 2 | .125 | | .125 | .425 |
| | 23 | 3 1 | 0 | 0 | (|)] | [| .130 | | .174 | .374 |
| | 4 | 2 0 | 0 | 1 | | 2 3 | } | .143 | .333 | .357 | |
| Danny Coulombe 1 | 8 | 3 0 | 0 | 0 | | 2 3 | } | .167 | | .167 | |
| Griffin Jax 9 | 90 1 | 7 2 | . 0 | 3 | 12 | 2 | 2 | | | .311 | .595 |
| Chris Archer 15 | 3 2 | 9 10 | 0 | 4 | - 11 | . 25 | 4 | | .309 | .333 | |
| Sonny Gray 20 |)3 4 | 1 4 | 3 | 4 | 17 | 1 | | 3 .202 | | .310 | |
| Joe Ryan 26 | | | | 8 | 17 | 27 | | .202 | | .348 | |
| Jhoan Duran 10 | | | 0 | 3 | (| 5 12 | 2 3 | .204 | | .296 | |
| Emilio Pagan 10 | | | 0 | 3 | | 7 9 | 3 | .213 | | .333 | |
| | 6 1 | | 0 | 3 | | 3 8 | 3 1 | | | .429 | |
| | 5 1 | | . 0 | 1 | | 3 8 | 3 10 | | | .309 | |
| Caleb Thielbar 8 | 30 1 | | . 0 | 1 | | 3 9 |) 2 | | | .275 | |
| Jovani Moran 4 | 18 1 | | 0 | 0 | | 3 4 | 1 | .229 | .283 | .271 | |
| Josh Winder 10 |)5 2 | | 0 | 4 | 13 | 3 9 |) 19 | | | .410 | |
| | | 1 0 | 0 | | · (|) | 2 (| | | .250 | |
| | 36 | 9 2 | 1 | | | , | 7 (| | | .361 | .747 |
| Trevor Megill 7 | 6 1 | 9 3 | 0 | 1 | 12 | , | 7 25 | | | .329 | |
| Dylan Bundy 24 | | | 0 | 7 | 31 | | 2 | | | .395 | |
| Bailey Oher 8 | 39 2 | 3 6 | 1 | 1 | | 7 8 | 3 1 | | | .382 | |
| Aaron Sanchez 4 | 12 1 | | 0 | | | 3 |) | | | .333 | |
| Louie Varland 4 | 12 1 | | | 1 | |) |) | | | .405 | |
| | 70 1 | | 0 | Δ | 10 |) | 1 | .271 | | .529 | |
| Joe Smith 3 | 33 1 | | 0 | 3 | | , , | ······ | 7 .303 | | .606 | 1.016 |
| Devin Smeltzer 5 | 52 1 | | 1 | 3 | | | í Í | 7 .308 | | .538 | |
| | | 8 2 | | | | | ······································ | 1 .320 | | .400 | |
| Chris Paddack 3 | 34 1 | 1 3 | 1 | | | : | ······································ | 3 .324 | | .471 | .813 |
| | | 4 C | t | | | |) | .333 | | .333 | |
| | | 5 6 | | | ٠ |) |) 11 | 395 | | .632 | |
| | | 8 3 | n | | | ; | | .400 | | .850 | 1.369 |
| | 9 | Δ n | | | | , | ······································ | .444 | | 1.111 | 1.694 |
| Jhon Romero | 8 | : 5 1 | | | | ············· | í ì | i .625 | | .750 | |
| Jorge Alcala | 2 | 2 | | | | · | i | 1.000 | | 1.000 | 2.000 |
| Austin Davis | 0 | | | | | ······································ | ` |) | - 1.000 | 1.000 | 0.000 |
| . actili buris | | Ÿ | | | | | | | | | 0.000 |

TWINS ALL-TIME LEADERS IN GAMES BY POSITION

| POS | PLAYER | GAMES |
|-----|-------------------------------|-------|
| P | Eddie Guardado (1993-03, '08) | 648 |
| C | Joe Mauer (2004-13, '18) | 921 |
| 1B | Kent Hrbek (1981-94) | 1,609 |
| 2B | Rod Carew (1967-78) | 1,128 |
| SS | Greg Gagne (1983-92) | 1.112 |
| 3B | Gary Gaetti (1981-90) | |
| LF | Dan Gladden (1987-91) | 621 |
| CF | Kirby Puckett (1984-95) | 1.433 |
| RF | Tony Oliva (1962, 64-72) | |
| DH | Paul Molitor (1996-98) | |

Rick Aguilera (1989, 96-99), 490 Earl Battey (1961-67), 831 Justin Morneau (2003-13), 1,124 Chuck Knoblauch (1991-97), 999 Zoilo Versalles (1961-67), 1,062 Rich Rollins (1961-68), 771 Eddie Rosario (2015-20), 581 Torri Hunter (1998-2007), 1,172 Tom Brunansky (1982-88), 795 Randy Bush (1982-93), 347

TWINS VS RIGHT-HANDERS 2022

| BATTER | AB | <u>H</u> | 2B | 3B | HR | RBI | BB | IBB | <u>S0</u> | AVG | OBP | S |
|--|--------------|---------------------------|---------------------|--------------|---------------|--|--|------------|----------------------|--------------------------------------|---------------|---------|
| uis Arraez | 434 | 143 | 29 25 | 0 | 6 | 42 | 40 | 2 | 34 85 | .329 | .386 | 4 |
| ick Gordon | 325 | 94 | 25 | 4 | 8 16 | 42 | 14 | 1 | 85 | .289 | .329 .353 | .4 |
| arlos Correa | 388 | 112 | 11 | 0 | 16 | 46 | 37 | 1 | 93 | .289 | .353 | .4 |
| o Urshela | 353 | 100 | 15 | 1 | 11 | 51 | 30 | 0 | 67 | .283 | .338 | .4 |
| oyce Lewis | 32 | 9 11 | 2 | <u>.</u> | 2 | 5 | 0 | n | 5 18 | .281 | .281 | .5 |
| att Wallner | 40 | 11 | ······ ' | | | 5 8 | 5 | i | 18 | .275 | .383 | .4 |
| ex Kirilloff | 120 | 32 | ···· | | | 21 | 2 | ····· | 30 | .267 | .280 | .4 |
| | | 32 | | | | | | | | 207 | | |
| se Miranda | 313 | 83 | | <u>ų</u> | b | 41 | 21 | <u>V</u> | 67 | .265 | 331 | 3 |
| Iberto Celestino | 203 | 51 | | <u>.</u> | | 13 | 22 | | 48 | .251 | .324 | 3 |
| rge Polanco | 242 | 58 | 11 | 0 | 14 | 42 | 51 | | 67 | 240 | .373 | 4 |
| /le Garlick | 76 | 17 | 2 | 0 | 3 | 6 | 4 | 0 | 67 22 52 | .240 .224 .221 .219 .212 | .263 .315 | .3 |
| ax Kepler | 285 | 63 | 10 | 1 | 8 | 33 | 36 | 1 | 52 | .221 | .315 | .3 |
| ary Sanchez | 310 | 68 | 20 | 0 | 13 | 48 | 25 | 0 | 99 | .219 | .287 | .4 |
| evor Larnach | 113 | 24 | 8 | Ò | 5 | 15 | 14 | ······i | 44 | 212 | .295 | .4 |
| ron Buxton | 237 | 50 | x | | 18 | 36 | 24 | ·····ñ···· | 80 | .211 | .299 | .4 |
| ke Cave | 131 | 26 | | | | 16 | 11 | ····· | 37 | .198 | .257 | 3 |
| | 150 | 20 | | | | 14 | | 0 | 47 | | .247 | |
| an Jeffers | | 25 6 | | | 4 | 14 | 16 | | 4/ | .167 | | 2 |
| rmaine Palacios | 40 | 6 | 0 | 0 | 22 | 5 | 3 | 0 | 20 | .150 | .205 | .3 |
| ark Contreras | 44 | 6 | 0 | 0 | 3 | 5 | 1 | 0 | 15 | .136 | .170 | .3 |
| ndy Leon | 35 12 | 4 | 1 | 0 | 0 | 1 | 4 | 0 | 20 15 18 | .114 | .205 | .1 |
| n Beckham | 12 | 1 | 0 | 0 | 0 | 1 | 0 | 0 | 5 | .083 | 083 | .0 |
| guel Sano | 37 | 3 | ñ | 0 | ······i | 3 | ······7 | Ö | 5 13 | .081 | .222 | i |
| se Godoy | 3 | ŏ | ······· | 0 | ·····. | n | ······································ | <u>0</u> | 2 | .000 | .222 .250 | |
| | 3 | V | V | | | V | | 0 | 2 | .000 | 250 | |
| lly Hamilton | | <u>V</u> | <u>V</u> | 0 | <u>v</u> | <u>V</u> | | <u>v</u> | | | .250 | |
| aleb Hamilton | 11 | U | U | 0 | 0 | U | 4 | U | 8 | .000 | .267 | |
| | | | | | | | | | | | | |
| TCHER | AB | Н | 2B | 3B | HR | RBI | BB | SO | BAA | OBP | SLG | 0 |
| ge Alcala | 6 | 0 | 0 | 0 | 0 | 0 | 1 | 2 | .000 | .143 | .000 | |
| er Thornburg | 19 | 2 | 0 | 0 | Λ | 2 | 3 | 3 | .105 | .227 | .105 | |
| vani Moran | 97 | 14 | | 0 | | | 1/ | 37 | .144 | .252 | .206 | .4 |
| | | | | | | | 14 | | | | | |
| reck Rodriguez | 19 | 3 | 0 | 0 | <u>l</u> | 22 | <u>l</u> | 3 | .158 | .200 | .316 | |
| inny Coulombe | 25 | 4 | 2 | 0 | 0 | 1 | 6 | 5 | .160 | .323 | .240 | |
| arel Cotton | 68 | 11 | 2 | 0 | 4 | 8 | 8 | 16 | .162 | .253 | .368 | .6 |
| ıstin Davis | 6 | 1 | 1 | n | ······ | 3 | 3 | 3 | .167 | .444 | .333 | |
| | | ······ : ····· | | | | | | | .200 | .200 | | |
| neon Woods Richards | | 4 | <u>V</u> | <u>V</u> | | | <u>V</u> | 0 | | | .500 | |
| ailey Ober | 122 | 25 | 4 | | 3 | 15 | 3 | 34 | .205 | .228 | .328 | |
| dy Stashak | 39 | 8 | 3 | 0 | 1 | 7 | 0 | 11 | .205 | .200 | .359 | |
| oan Duran | 134 | 28 | 3 | 1 | 3 | 10 | 4 | 55 | .209 | .239 | .313 | |
| e Ryan | 279 | 61 | 17 | n | 12 | 41 | 20 | 95 | .219 | .283 | .409 | .6 |
| | 174 | | | | ! | | | | 4.13 | 405 | 403 | |
| iffin Jax | 174 | 39 | 5 | | 4 | 23 | 11 | 55 | .224 | .267 | .345 | 6 |
| aleb Thielbar | 146 | 33 | 6 | 1 | 4 | 14 | 9 | 55 | .226 | .271 | .363 | .6 |
| nny Henriquez | 22 | 5 | 2 | 1 | 1 | 3 | 2 | 5 33 | .227 | .320 | .545 | 3. |
| vin Smeltzer | 213 | 51 | 10 | n | 10 | 22 | 15 | 33 | .239 | .288 | .427 | |
| | 238 | 58 | 12 | | | 23 | | | | .327 | .382 | |
| nny Gray | | | 14 | | | | 25 | 59 | .244 | | | |
| nnier Cano | 36 | 9 | 22 | 0 | 1 | 5 | | 9 | .250 | .349 | .389 | |
| ris Archer | 228 | 58 | 16 | 0 | 8 | 36 | 23 | 39 | .254 | .322 | .430 | |
| chael Fulmer | 58 | 15 | 3 | 0 | 2 | 8 | 6 | 12 | .259 | .343 | .414 | |
| iris Paddack | 54 | 14 | | v | <u>.</u> | 6 | ······ | 12 | .259 | .276 | .333 |). |
| | | | 4 | | <u>v</u> | | | | | 2/0 | | |
| uie Varland | 57 | 15 | | 1 | 5 | 8 | 4 | 12 | .263 | .323 | .491 | |
| er Duffey | 98 | 26 | 4 | 0 | 4 | 17 | 8 | 24 | .265 | .318 | .429 | |
| on Romero | 15 | 4 | 1 | 0 | 0 | 4 | 1 | 5 | .267 | .313 | .333 | |
| nilio Pagan | 137 | 37 | 10 | ĭ 1 | a | 27 | 17 | 47 | .270 | .348 | .555 | |
| | | | | . | | | ······ · : | | | | | |
| er Mahle | 43 | 12 | <u>Ų</u> | <u>ų</u> | 4 | 8 | | 8 | .279 | 311 | 558 | |
| ron Sanchez | 71 | 20 | 4 | 0 | 2 | 11 | 5 | 16 | .282 | .338 | .423 | |
| sh Winder | 156 | 44 | 12 | 0 | 7 | 23 | 9 | 28 | .282 | .331 | .494 | 3. |
| an Bundy | 310 | 88 | 15 | 2 | 17 | 41 | 19 | 66 | .284 | .321 | .510 | |
| | 49 | 14 | | | ···········*/ | ······································ | ············† × ······· | 12 | .286 | .397 | .367 | ······· |
| ge Lopez | | | | <u>V</u> |] | <u>4</u> | | | | | | |
| an Minaya | 21 | 6 | 1 | 0 | 0 | 3 | 3 | 7 | .286 | .444 | .333 | |
| Smith | 78 | 23 | 3 | 1 | 4 | 10 | 4 | 10 | .295 | .325 | .513 | 3. |
| | 101 | 31 | 6 | n | 3 | 16 | 10 | 20 | .307 | .366 | .455 | 3. |
| | | | | | | 12 | . | | | | | |
| | 72 | 23 | | <u>ň</u> | | ī ^z | | 12 | .319 | .388 | .542 | |
| le Sands | | 3 | 1 | 0 | 1 | 2 | 0 | 0 | .333 | .333 | .778 | 1.1 |
| le Sands | 9 | | | | | | | | 401 | 401 | | 1.2 |
| evor Megill de Sands n Hamilton ni Chi Gonzalez | 9 19 | 8 | 1 | 0 | 2 | 5 | 0 | 3 | .421 | .421 | ./89 | 1.7 |
| le Sands 1 Hamilton 1i Chi Gonzalez | 9 19 2 | 8 | 1 n | 0 n | 2 | 5 n | 0 n | 3 n | 421 | 421 | 789 500 | |
| le Sands | 9 19 2 | 8 | 1 0 | 0 | 2 | 5 0 | 0 | 0 | .421 .500 .529 | | .500 1.000 | 1.0 |

DID YOU Know?

...that during his career, Kirby Puckett's .318 career batting average was the third-highest among his peers, trailing only Wade Boggs (.333) and Tony Gwynn (.337).

TWINS DAY-BY-DAY 2022

| Date Opp. | Score | W/L | Rcd. | Pos. | GA/ GB | Daily Attendance | Hm Att. | Total Date | Winner/Loser/Save |
|----------------------|-------------|----------------|----------------|-----------------|-------------------|------------------------|-----------------------|---------------|---------------------------------------|
| APRIL (12-9) | Batti | ng: .226 | 6 (153-f | or-676) | | Pitching: 12 | -9-3, 3.16 (185.0 IP | P, 65 ER) | |
| 7 SEA | Post | tponed a | ind mov | red to Friday, | April 8 due to co | old weather and rain/p | otential snow in fore | ecast | |
| 8 SEA# | 1-2 | L | 0-1 | T-3rd | -1.0 | 35,462 | 35,462 | 1 | Ray/Ryan/Steckenrider |
| 9 SEA | 3-4 | L | 0-2 | T-4th | -2.0 | 20,867 | 56,329 | 2 | Muñoz/Duffey/Castillo |
| 10 SEA | 10-4 | W | 1-2 | T-3rd | -1.0 | 17,018 | ,347 | 3 | Ober/Gonzales |
| 11 SEA | 4-0 | W | 2-2 | T-2nd | -0.5 | 12,932 | 86,279 | 4 | Bundy/Flexen |
| 12 LAD 13 LAD | 2-7 0-7 | L | 2-3 2-4 | T-3rd T-4th | -1.5 -2.5 | 16,732 | 103,011 | 5 6 | Hudson/Pagán Kershaw/Paddack |
| 14 OFF DAY | U-7 | L | 2-4 | T-4th | -2.0 | 17,101 | 120,212 | 0 | Reisilaw/raudack |
| 15 at BOS | 8-4 | W | 3-4 | 4th | -2.0 | 36,266 | | | Ryan/Pivetta |
| 16 at BOS | 0-4 | L | 3-5 | T-4th | -3.0 | 34,990 | | | Houck/Gray |
| 17 at BOS | 1-8 | L | 3-6 | 5th | -3.0 | 28,858 | | | Strahm/Ober |
| 18 at BOS | 8-3 | W | 4-6 | 4th | -2.5 | 32,514 | | | Bundy/Hill |
| 19 at KC | 3-4 | L | 4-7 | 5th | -3.0 | 10,303 | | | Garrett/Duffey/Staumont |
| 20 at KC | 0-2 | L | 4-8 | 5th | -2.5 | 8,969 | | | Lynch/Paddack/Barlow |
| 21 at KC | 1-0 | W | 5-8 | 5th | -2.5 | 15,540 | | | Ryan/Greinke/Pagán |
| 22 CWS | 2-1 | W | 6-8 | T-3rd | -1.5 | 14,257 | 134,469 | 7 | Duffey/Graveman/Pagán |
| 23 CWS | 9-2 | W | 7-8 | 2nd | -0.5 | 16,686 | 151,155 | 8 | Bundy/Velasquez |
| 24 CWS | ^6-4 | W | 8-8 | 1st | +0.5 | 16,197 | 167,352 | 9 | Smith/Hendriks |
| 25 OFF DAY | | | | 1st | +1.0 | | | | |
| 26 DET | 5-4 | W | 9-8 | 1st | +2.0 | 11,803 | 179,155 | 10 | Jax/Soto |
| 27 DET | 5-0 | W | 10-8 | 1st | +2.5 | 11,829 | 190,884 | 11 | Ryan/Pineda |
| 28 DET | 7-1 | W | 11-8 | 1st | +3.0 | 19,365 | 210,249 | 12 | Stashak/Skubal/Jax |
| 29 at TB | 1-6 | L | 11-9 | 1st | +3.0 | 9,928 | | | Kluber/Bundy |
| MAY (18-12) | 9-1 | W 202 | 12-9 | 1st or-1014) | +3.0 | 18,846 | -12-10, 3.64 (267.0 | ID 100 FD\ | Stashak/McClanahan |
| | 9-3 | lig: .202 W | 13-9 | | . 2 0 | | -12-10, 3.04 (207.0 | IP, IUO ER) | Winder/Floming |
| 1 at TB 2 at BAL | 2-1 | W | 14-9 | 1st 1st | +3.0 +3.5 | 14,830 7,427 | | | Winder/Fleming Paddack/Baker/Duran |
| 3 at BAL | 7-2 | W | 15-9 | 1st | +4.0 | 6,678 | | | Thielbar/Krehbiel |
| 4 at BAL | 4-9 | | 15-10 | | +3.5 | 7,466 | | | Pérez/Bundy |
| 5 at BAL | 3-5 | | 15-11 | | +2.5 | 8,652 | | | López/Duran |
| 6 OAK | 2-1 | | 16-11 | | +3.0 | 17,509 | | 13 | Winder/Logue/Pagán |
| 7 OAK | 1-0 | | 17-11 | | +3.0 | 22,272 | | 14 | Jax/Kaprielian/Duran |
| 8 OAK | 4-3 | | 18-11 | | +3.0 | 14,295 | 264,325 | 15 | Stashak/Jefferies/Pagán |
| 9 OFF DAY | | | | 1st | +3.0 | | | | • |
| 10H0U | 0-5 | L | 18-12 | 1st | +2.5 | 16,156 | 280,481 | 16 | Verlander/Ryan |
| 11 HOU | | | | 1st | +2.5 | SUSP in | T4 due to inclement | t weather | |
| 12 HOU## | 3-11 | L | 18-13 | 1st | +2.5 | | | 16 | Abreu/Archer |
| HOU | 0-5 | L | 18-14 | 1st | +2.0 | 16,918 | 297,399 | 18 | Garcia/Winder |
| 13 CLE | 12-8 | W | 19-14 | 1st | +3.0 | 18,711 | 316,110 | 19 | Jax/Civale |
| 14 CLE | ^2-3 | | 19-15 | | +2.0 | 22,939 | 339,049 | 20 | Sandlin/Cotton/Clase |
| 15 CLE | 3-1 | | 20-15 | | +3.0 | 19,850 | 358,899 | 21 | Ryan/McKenzie/Pagán |
| 16 at OAK | 3-1 | W | 21-15 | | +3.0 | 3,138 | | | Cano/Logue/Duffey |
| 17 at OAK | 2-5 | | 21-16 | | +2.5 | 3,640 | | | Jackson/Winder/Jiménez |
| 18 at OAK | 14-4 | W | 22-16 | | +3.5 | 7,106 | | | Gray/Jefferies |
| 19 OFF DAY | C 4 | ļu, | 22-16 | | +3.0 | 25 227 | | | Cmaltaer/Lunch/D |
| 20 at KC 21 at KC | 6-4 | | 23-16 | | +3.0 | 25,337 | | | Smeltzer/Lynch/Pagán |
| 22 at KC | 9-2 7-6 | W | 24-16 25-16 | | +4.5 | 17,893 | | | Ryan/Keller Duffey/Staumont/Duran |
| 23 DET | 7-6 5-4 | | 26-16 | | +4.0 +4.5 | 15,482 16,361 | 375,260 | 22 | Duffey/Staumont/Duran Pagán/Chafin |
| 24 DET | 2-0 | | 27-16 | | +5.5 | 17,882 | 393,142 | 23 | Gray/Brieske/Duran |
| 25 DET | ^2-4 | | 27-10 | | +4.5 | 20,375 | 413,517 | 24 | Lange/Megill/Chafin |
| 26 KC | 2-3 | | 27-18 | | +4.5 | 17,657 | 431,174 | 25 | Staumont/Duffey/Barlow |
| 27 KC | 10-7 | | 28-18 | | +5.0 | 21,841 | 453,015 | 26 | Megill/Keller/Pagán |
| 28 KC | 3-7 | | 28-19 | | +5.0 | 22,249 | 475,264 | 27 | Singer/Archer |
| 29 KC | 7-3 | | 29-19 | | +5.0 | 27,195 | 502,459 | 28 | Gray/Greinke |
| 30 at DET | 5-7 | | 29-20 | | +4.5 | 15,191 | , | | Jiménez/Smith/Soto |
| 31 at DET | 8-2 | | 30-20 | | +5.0 | 11,756 | | | Smeltzer/García |
| at DET | 0-4 | | 30-21 | | +5.0 | 12,122 | | | Peralta/Sands |
| IUNE (13-15) | Batti | | | or-967) | | Pitching: 13 | -15-5, 4.18 (247.1 I | IP, 115 ER) | |
| 1 at DET | 0-5 | L | 30-22 | 1st | +5.0 | 13,211 | | | Skubal/Ober |
| 2 at DET | 2-3 | L | 30-23 | 1st | +4.5 | 17,972 | | | Lange/Pagán/Soto |
| 3 at TOR | 9-3 | | 31-23 | | +4.5 | 27,753 | | | Cotton/Kikuchi |
| | 0.10 | 1 | 31-24 | 1st | +4.5 | 36,987 | | | Berríos/Bundy |
| 4 at TOR | 3-12 | L | 01 24 | 131 | T4.5 | 00,007 | | | |
| 4 at TOR 5 at TOR | 3-12 8-6 | | 32-24 | | +4.5 | 34,088 | | | Cotton/Gausman/Moran |

TWINS DAY-BY-DAY 2022

| IIINE (13-15) | Dattin | n. 201 | (252 4- | r_Q67\ | | Ditable~ | 13-15-5 // 10 / 2/7 1 ID 1 | 15 ED\ | |
|---------------------------------------|-----------------|--------------|----------------|--------------|--------------|---------------------|---------------------------------------|----------|---|
| JUNE (13-15) 7 NYY | 4-10 | g: .261 L | 32-25 | 1st | +4.0 | 27,643 | 13-15-5, 4.18 (247.1 IP, 1 530,102 | 29 | Luetge/Sands |
| 8 NYY | 8-1 | W | | 1st | +4.0 | 22,286 | 552,388 | 30 | Archer/Cortes |
| 9 NYY | 7-10 | Ľ | 33-26 | 1st | +3.0 | 26,646 | 579,034 | 31 | Castro/Duran/Holmes |
| 10 TB | 9-4 | W | 34-26 | 1st | +3.0 | 23,761 | 602,795 | 32 | Smeltzer/Rasmussen |
| 11 TB | 6-5 | W | | 1st | +4.0 | 22,741 | 625,536 | 33 | Megill/Baz/Pagán |
| 12 TB | 0-6 | L | 35-27 | 1st | +3.0 | 25,350 | 650,886 | 34 | Springs/Sands |
| 13 at SEA | 3-2 | W | 36-27 | 1st | +3.5 | 12,749 | | | Thielbar/Flexen/Pagán |
| 14 at SEA | 0-5 | L | 36-28 | 1st | +2.5 | 13,019 | | | Gilbert/Ryan |
| 15 at SEA | 5-0 | W | 37-28 | 1st | +2.5 | 15,329 | | | Jax/Gonzales |
| 16 OFF DAY | | | | 1st | +2.0 | | | | |
| 17 at ARI | 2-7 | L | 37-29 | 1st | +1.0 | 26,351 | | | Bumgarner/Smeltzer |
| 18 at ARI | 11-1 | W | 38-29 | 1st | +2.0 | 24,338 | | | Bundy/Weaver |
| 19 at ARI | 1-7 | L | 38-30 | 1st | +1.0 | 30,690 | | | Kelly/Archer |
| 20 OFF DAY | 45.0 | | 00.04 | 1st | +1.0 | 00.044 | | 0.5 | 0. 1 " 101 |
| 21 CLE 22 CLE | ^5-6 | L | 38-31 38-32 | T-1st 2nd | 1.0 | 22,341 | 673,227 | 35 36 | Stephan/Jax/Clase |
| 23 CLE | 10-11 1-0 | L W | 39-32 | | -1.0 | 25,604 24,929 | 698,831 723,760 | 37 | Hentges/Jax/Clase Smeltzer/Plesac/Thielbar |
| 24 COL | 0-1 | Ľ | 39-33 | T-1st | | 24,643 | 748,403 | 38 | Márquez/Bundy/Bard |
| 25 COL | 1-0 | W | 40-33 | 1st | +1.0 | 24,578 | 772,981 | 39 | Archer/Senzatela |
| 26 COL | 6-3 | W | 41-33 | 1st | +2.0 | 28,048 | 801,029 | 40 | Ryan/Feltner/Duran |
| 27 at CLE | 11-1 | W | 42-33 | 1st | +3.0 | 12,554 | | | Gray/McKenzie |
| 28 at CLE | 2-3 | L | 42-34 | 1st | +2.0 | 12,442 | | | Hentges/Pagán/Clase |
| at CLE | 6-0 | W | 43-34 | 1st | +3.0 | 12,145 | | | Winder/Pilkington |
| 29 at CLE | 6-7 | L | 43-35 | 1st | +2.0 | 12,840 | | | Morgan/Cotton |
| 30 at CLE | 3-5 | L | | 1st | +1.0 | 17,066 | | | Clase/Thornburg |
| JULY (9-9) | Batting | | 1 (158-fo | | ,15 | | 9-9-2, 4.87 (160.2 IP, 87 E | | Minous // |
| 1 BAL 2 BAL | 3-2 | W | 44-36 45-36 | 1st | +1.5 | 25,510 | 826,539 | 41 42 | Minaya/López |
| 3 BAL | 4-3 1-3 | L | 45-37 | 1st 1st | +3.0 +2.0 | 20.618 24,424 | 847,157 871,581 | 42 | Pagán/López Wells/Smeltzer/Tate |
| 4 at CWS | ^6-3 | W | 46-37 | 1st | +3.5 | 32,483 | 0/1,301 | 43 | Pagán/Kelly |
| 5 at CW | 8-2 | W | | 1st | +4.5 | 18,566 | | | Winder/Kopech |
| 6 at CWS | ^8-9 | Ľ | 47-38 | 1st | +4.5 | 18,393 | | | Ruiz/Moran |
| 7 OFF DAY | | _ | 47-38 | 1st | +4.5 | , | | | |
| 8 at TEX | 5-6 | L | 47-39 | 1st | +4.5 | 30,392 | | | J. Gray/S. Gray/Martin |
| 9 at TEX | 7-9 | L | 47-40 | 1st | +3.5 | 35,427 | | | Moore/Duran/Martin |
| 10 at TEX | 6-5 | W | 48-40 | 1st | +4.5 | 24,751 | | | Bundy/Burke/Duffey |
| 11 OFF DAY | | | | 1st | +4.0 | | | | |
| 12 MIL | 3-6 | L | 48-41 | 1st | +3.5 | 37,183 | 908,794 | 44 | Gustave/Winder/Hader |
| 13 MIL | 4-1 | W | 49-41 | 1st | +4.5 | *38,802 | 947,596 | 45 | Duran/Hader |
| 14 CWS | 2-12 | L | 49-42 | 1st | +3.5 | 26,907 | 974,503 | 46 | Cueto/Gray |
| 15 CWS | 2-6 | L | 49-43 | 1st | +2.5 | 27,021 | 1,001,424 | 47 | Kopech/Pagán |
| 16 CWS | 6-3 | W | 50-43 | 1st | +2.5 | 28,514 | 1,029,938 | 48 | Bundy/Lynn/Duran |
| 17 CWS | 0-11 | L | 50-44 | 1st | +2.0 | 23,225 | 1,053,163 | 49 | Cease/Archer |
| 18 ALL STAR BREAK 19 ALL STAR GAME | Amorican Los | 20110 | 2 Notion | al Loogu | . 2 | | | | Valdez/Gonsolin/Clase |
| 20 ALL STAR BREAK | Allielicali Lea | igue - | o, mation | iai Leagui | 5 = Z | | | | valuez/dullsulli/Glase |
| 21 ALL STAR BREAK | | | | 1st | +2.0 | | | | |
| 22 OFF DAY | | | | 1st | +1.5 | | | | |
| 23 at DET | 8-4 | W | 51-44 | 1st | +2.0 | 34,205 | | | Ryan/Pineda |
| 24 at DET | 9-1 | W | 52-44 | 1st | +2.0 | 23,570 | | | Gray/García |
| 25 OFF DAY | | | | 1st | +3.5 | | | | |
| 26 at MIL | 6-7 | L | 52-45 | 1st | +2.5 | 28,596 | | | Hader/Duffey |
| 27 at MIL | 4-10 | L | 52-46 | 1st | +1.5 | 35,914 | | | Burnes/Archer |
| 28 OFF DAY | | | | 1st | +2.0 | | | | |
| 29 at SD | 1-10 | | 52-47 | 1st | +1.0 | 43,171 | | | Snell/Ryan |
| 30 at SD | 7-4 | | 53-47 | 1st | +2.0 | 39,574 | | | Gray/Musgrove |
| 31 at SD | 2-3 | | 53-48 | 1st | +1.0 | 37,336 | 14 14 4 2 40 (050 0 10 0 | 7 ED) | Manaea/Bundy/García |
| AUGUST (14-14) 1 DET | Batting | | 5/ /0 | | ,10 | Pitching: 20,231 | 14-14-4, 3.46 (252.0 IP, 9 | | lov/Longo |
| 2 DET | 5-3 | W | | 1st | +1.0 | | 1,073,394 | 50 51 | Jax/Lange Foley/Jax/Soto |
| 3 DET | 3-5 4-1 | W | 54-49 55-49 | 1st | +1.0 +1.0 | 23,394 25,044 | 1,096,788 1,121,832 | 51 52 | Foley/Jax/Soto Ryan/Alexander/López |
| 4 TOR | 3-9 | L | | 1st 1st | +1.0 | *39,030 | 1,160,862 | 53 | Manoah/Pagán |
| 5 TOR | ^6-5 | W | | 1st | +2.0 | 29,593 | 1,190,555 | 54 | Fulmer/Romano |
| 6 TOR | 7-3 | | 57-50 | 1st | +2.0 | 27,471 | 1,218,026 | 55 | Megill/White |
| 7 TOR | ^2-3 | | 57-51 | 1st | +1.0 | 26,155 | 1,244,181 | 56 | Romano/Thilebar |
| 8 OFF DAY | 2.0 | | 0. 01 | 1st | +1.0 | 20,100 | 1,2.17,101 | 55 | nomany filliopal |
| 9 at LAD | 3-10 | - 1 | 57-52 | | T1.0 | 47,874 | | | Urías/Ryan |
| | | | | 2nd | | | | | Price/Fulmer |
| 10 at LAD | 5-8 | L | 0/-03 | | -1.5 | 33,432 | | | |
| 10 at LAD 11 OFF DAY | 5-8 | L | 57-53 | 2nd | -1.5 -1.0 | 53,432 | | | - Trice/Tullilei |

TWINS DAY-BY-DAY 2022

| AUGUST (14-14) | Ratting | g: .243 (228-for-938) | | Ditching. | 14-14-4, 3.46 (252.0 IP | 97 FD) | |
|-----------------------|-------------|----------------------------|----------------|------------------|-------------------------|----------------|--|
| 12 at LAA | | | 1.5 | | 14-14-4, 3.46 (232.U IP | , 97 EK) | Mahla/Candanal |
| 13 at LAA | 4-0 ^3-5 | W 58-53 2nd L 58-54 2nd | -1.5 -1.5 | 33,459 | | | Mahle/Sandoval |
| | | | | 43,027 | | | Pagán/Tepera |
| 14 at LAA 15 KC | 2-4 4-2 | L 58-55 T-2nd | -2.5 -2.0 | 27,515 | 1.000.104 | 57 | Davidson/Archer/Quijada |
| 16 KC | | W 59-55 T-2nd | | 22,003 | 1,266,184 | | Ryan/Bubic/López |
| 16 KC 17 KC | 9-0 4-0 | W 60-55 2nd W 61-55 2nd | -1.0 -1.0 | 23,093 | 1,289,277 | 58 59 | Gray/Greinke |
| | 4-0 | | | 23,543 | 1,312,820 | 59 | Pagán/Lynch |
| 18 OFF DAY 19 TEX | 0.1 | 2nd | -1.0 | 00.007 | 1 225 447 | | D d. /D (// (|
| | 2-1 | W 62-55 2nd | -1.0 | 22,627 | 1,335,447 | 60 | Bundy/Pérez/López |
| 20 TEX | ^3-4 | L 62-56 2nd | -1.0 | 21,781 | 1,357,228 | 61 | Hernández/Thielbar |
| 21 TEX | 0-7 | L 62-57 2nd | -1.5 | 24,802 | 1,382,030 | 62 | Arihara/Ryan/Hearn |
| 22 TEX | 1-2 | L 62-58 2nd | -2.0 | 18,595 | 1,400,625 | 63 | Alexy/Gray/Moore |
| 23 at HOU | 2-4 | L 62-59 2nd | -3.0 | 32,639 | | | Verlander/Sanchez/Abreu |
| 24 at HOU | 3-5 | L 62-60 T-2nd | -4.0 | 27,070 | | | Valdez/Bundy |
| 25 at HOU | 3-6 | L 62-61 T-2nd | -4.0 | 33,320 | | | Garcia/Archer/Montero |
| 26 SF | 9-0 | W 63-61 2nd | -3.0 | 25,246 | 1,425,871 | 64 | Ryan/Wood |
| 27 SF | ^3-2 | W 64-61 2nd | -2.5 | 27,570 | 1,453,441 | 65 | Duran/Leone |
| 28 SF | 8-3 | W 65-61 2nd | -2.0 | 25,285 | 1,478,726 | 66 | Smeltzer/Junis |
| 29 BOS 30 BOS | 4-2 | W 66-61 2nd | -1.5 | 19,581 | 1,498,307 | 67 | Thielbar/Bello/López |
| | 10-5 | W 67-61 2nd | -1.5 | 19,909 | 1,518,216 | 68 | Fulmer/Crawford |
| 31 BOS | 5-6 | L 67-62 2nd | -1.5 | 19,337 | 1,537,553 | 69 | Wacha/Ryan/Barnes |
| SEPT/OCT (11-22) | Batting | | 1.5 | Pitching: | 11-22-4, 4.22 (292.0 IP | , 13/ EK) | |
| 1 OFF DAY | 2.4 | 67-62 2nd | -1.5 -1.0 | 04.010 | | | Handalla /I dana |
| 2 at CWS 3 at CWS | 3-4 0-13 | L 67-63 2nd L 67-64 2nd | -1.0 -1.0 | 24,818 31,655 | | | Hendriks/López Cease/Mahle |
| 4 at CWS | 5-1 | W 68-64 T-1st | -1.0 | 32,305 | | | Bundy/Giolito |
| 5 at NYY | 2-5 | L 68-65 2nd | -1.0 | 38,446 | | | Weissert/Megill/Holmes |
| 6 at NYY | | 68-65 2nd | -1. | | nd moved to Sept. 7 due | e to inclement | |
| 7 at NYY% | ^4-5 | L 68-66 2nd | -2.0 | | | | Weissert/Megill |
| at NYY | 1-7 | L 68-67 2nd | -2.0 | 30,157 | | | Cole/Ryan/Luetge |
| 8 at NYY | 4-3 | W 69-67 T-2nd | -1.5 | 35,551 | | | Jax/Peralta/Fulmer |
| 9 CLE | 6-7 | L 69-68 3rd | -2.5 | 18,595 | 1,556,148 | 70 | Quantrill/Bundy/Clase |
| 10 CLE | 4-6 | L 69-69 3rd | -3.5 | 26,073 | 1,582,221 | 71 | McKenzie/Archer/Clase |
| 11 CLE | 1-4 | L 69-70 3rd | -4.5 | 19,016 | 1,601,237 | 72 | Bieber/Winder/Karinchak |
| 12 OFF DAY | | 3rd | -5.0 | | | | |
| 13 KC | 6-3 | W 70-70 3rd | -5.0 | 19,005 | 1,620,242 | 73 | Ryan/Bubic |
| 14 KC | 4-0 | W 71-70 3rd | -5.0 | 14,927 | 1,635,169 | 74 | Gray/Greinke |
| 15 KC | 3-2 | W 72-70 3rd | -4.0 | 16,595 | 1,651,764 | 75 | Megill/Lynch/Duran |
| 16 at CLE | 3-4 | L 72-71 3rd | -5.0 | 20,669 | | | Stephan/Duran/Clase |
| 17 at CLE | 1-5 | L 72-72 3rd | -6.0 | 18.177 | | | Bieber/Varland |
| at CLE | ^6-7 | L 72-73 3rd | -7.0 | 24,449 | | | McCarty/Rodríguez |
| 18 at CLE | 3-0 | W 73-73 3rd | -6.0 | 19,601 | | | Ryan/Morris/Duran |
| 19 at CLE 20 at KC | 4-11 | L 73-74 3rd L 73-75 3rd | -7.0 -8.0 | 12,168 14,508 | | | Quantrill/Gray/Hentges Coleman/Bundy/Barlow |
| 20 at KC 21 at KC | 4-5 2-5 | L 73-75 3rd L 73-76 3rd | -8.0 -9.0 | 14,508 | | | Misiewicz/Ober/Barlow |
| 22 at KC | 2-3 1-4 | L 73-76 3rd | -10.0 | 12,951 | | | Heasley/Winder/Keller |
| 23 LAA | 2-4 | L 73-78 3rd | -11.0 | 24,896 | 1,676,660 | 76 | Ohtani/Varland/Tepera |
| 24 LAA | 8-4 | W 74-78 3rd | -11.0 | 30,959 | 1,707,619 | 77 | Jax/Detmers |
| 25 LAA | 3-10 | L 74-79 3rd | -12.0 | 24,133 | 1,731,752 | 78 | Suarez/Bundy |
| 26 OFF DAY | | 3rd | -12.0 | | | | |
| 27 CWS | 4-0 | W 75-79 3rd | -11.0 | 23,647 | 1,755,399 | 79 | Ober/Lynn |
| 28 CWS | 8-4 | W 76-79 T-2nd | -11.0 | 22,332 | 1,777,731 | 80 | Thielbar/Cueto |
| 29 CWS | 3-4 | L 76-80 3rd | -12.0 | 23,397 | 1,801,128 | 81 | López/Thielbar/Hendriks |
| 30 at DET | 7-0 | W 77-80 3rd | -12.0 | 18,505 | | | Ryan/Alexander |
| 1 at DET | 2-3 | L 77-81 3rd | -12.0 | 18,307 | | | Norris/Henriquez/Chafin |
| 2 at DET 3 at CWS | 2-5 | L 77-82 3rd L 77-83 3rd | -13.0 | 20,105 | | | Lange/Woods Richardson/Soto |
| 4 at CWS | 2-3 3-8 | L 77-83 3rd L 77-84 3rd | -13.0 -14.0 | 22,891 24,884 | | | Cueto/Jax/Hendriks Giolito/Winder |
| | 3-8 10-1 | L 77-84 3rd W 78-84 3rd | | | | | Varland/Martin/Sands |
| 5 at CWS | 10-1 | w /ŏ-ŏ4 3rd | -14.0 | 18,918 | | | varianu/Martin/Sands |

^{^ -} Denotes Extra-Innings (5-10)

^{* -} Denotes Sellout (12 in 2019; 0 in 2020; 8 in 2021; 2 in 2022)

^{# -} Opener on 4/7 vs. SEA rescheduled for 4/8

^{## -} SUSP game from May 11 vs. HOU

[%] - PPD game from September 6 at NYY

TWINS HOME RUNS 2022 HOME RUNS BY POSITION

CF

DH

PH

TOTAL

1B

2B

Gerrit Cole

Greg Weissert

James Karinchak Kris Bubic

2

@ NYY

@ NYY

CLE

KC

18 9/8

19 9/9

9/7 (2) 17

9/13 20

5 6 7

8 7/13

9 10 7/27 7/31 @ TEX

@ MIL

@ SD

MIL

7/9

3 Josh Hader

1

Martín Pérez

Corbin Burnes

Sean Manaea

3B

SS

| | | 1 | 19 | 13 | 2 B | 21 | 25 | 20 | 25 | | 19 | 0 | 1 | 78 | |
|----------|---------------------|---------------|------------|-------------------|----------------------|-----------------|------------------|--------------|-----------|-----------------------------------|----------|------------------|----------------|-----------|----------------------------------|
| | | | | | | | | | | | | | | | |
| | ARRAEZ (| | _ | . | | 21 | 9/15 | KC | 1 | Daniel Lynch | 11 | 8/6 | TOR | 1 | Tim Mayza |
| No. | Date 4/9 | Opp. | Runs | Pitche Logan | | 22 | 9/30 | @ DET | 2 | Will Vest | 12 | 8/17 | KC | 2 | Daniel Lynch |
| 1 | 6/9 | SEA Nyy | 1 | Gerrit (| | KVIF | GARLICK | (9) | | | 13 14 | 8/19 9/7 (1) | TEX @ NYY | 1 2 | Martín Pérez Domingo German |
| 3 | 6/11 | TB | 4 | Shane | | No | Date | Opp. | Runs | Pitcher | 15 | 9/13 | W NTT | 1 | Kris Bubic |
| 4 | 6/21 | CLE | 3 | Eli Mor | | 1 | 4/18 | @ B0S | 2 | Rich Hill | 13 | 3/13 | NO | 1 | IIII3 Dubic |
| 5 | 7/16 | CHW | 1 | Lance | | 2 | 4/30 | @ TB | 1 | Shane McClanahan | JERM | IAINE PAI | LACIOS (2) | | |
| 6 | 7/31 | @ SD | 1 | Sean N | | 3 | 4/30 | @ TB | 2 | Shane McClanahan | | Date | Opp. | Runs | Pitcher |
| 7 | 8/19 | TEX | 1 | Martín | | 4 | 5/22 | @ KC | 2 | Scott Barlow | 1 | 10/4 | @ CWS | 1 | José Ruiz |
| 8 | 8/31 | BOS | 2 | Michae | el Wacha | 5 | 6/3 | @ TOR | 2 | Yusei Kikuchi | 2 | 10/5 | @ CWS | 2 | Davis Martin |
| | ON BUXTO | N (28) | | | | 6 7 | 6/3 7/14 | @ TOR CHW | 1 1 | Yusei Kikuchi José Ruiz | JORG | E POLAN | CO (16) | | |
| No. | Date | Opp. | Runs | Pitche | | 8 | 7/14 | @ MIL | 1 | Jake McGee | No. | Date | Орр. | Runs | Pitcher |
| 1 | 4/9 | SEA | 2 | Andres | | 9 | 8/26 | SF | 1 | Austin Wynns | 1 | 4/10 | SEA | 1 | Matthew Festa |
| 2 | 4/10 4/10 | SEA SEA | 1 | | Gonzales Gonzales | | GORDON | | • | ridotiii riyiiilo | 2 | 4/18 | @ B0S | 2 | Rich Hill |
| 4 | 4/10 | CHW | 1 | | /elasquez | No. | Date | Opp. | Runs | Pitcher | 3 | 5/7 5/13 | OAK CLE | 1 | James Kaprielian Aaron Civale |
| 5 | 4/24 | CHW | 2 | | Bummer | 1 | 5/29 | KC | 1 | Zack Greinke | 5 | 5/27 | KC | 2 | Brad Keller |
| 6 | 4/24 | CHW | 3 | | lendriks | | 6/23 | CLE | i | Zach Plesac | 6 | 6/4 | @ TOR | 2 | José Berríos |
| 6 7 | 5/1 | @ TB | Ĩ | Josh Fl | | 2 | 6/27 | @ CLE | 2 | Triston McKenzie | 7 | 6/7 | NYY | 1 | Jameson Taillon |
| 8 | 5/5 | @ BAL | 2 | Spense | er Watkins | 4 | 7/2 | BAL | 1 | Jordan Lyles | 8 | 6/28 (2) | | 2 | Konnor Pilkington |
| 9 | 5/6 | OAK | 1 | Zach L | | 5 | 8/5 | TOR | 3 | José Berríos | 9 | 7/2 | BAL | 1 | Jorge López |
| 10 | 5/13 | CLE | 1 | Aaron (| | 6 | 8/30 | BOS | 4 | Ryan Brasier | 10 | 7/5 | @ CHW | 2 | Michael Kopech |
| 11 12 | 5/15 6/3 | CLE @ TOR | 1 2 | | McKenzie Beasley | 7 8 | 9/15 9/17 (2) | KC @ CLE | 2 | Daniel Lynch James Karinchak | 11 | 7/6 | @ CHW | 2 | Lance Lynn |
| 13 | 6/8 | NYY | 1 | Nestor | | 9 | 9/19 | @ CLE | 1 | Cal Quantrill | 12 13 | 7/6 | @ CHW | 1 | Kendall Graveman |
| 14 | 6/9 | NYY | 1 | Gerrit (| | - | | | 1 | Oai Quantiiii | 14 | 7/12 7/16 | MIL | 3 | Jason Alexander Lance Lynn |
| 15 | 6/9 | NYY | 3 | Gerrit (| | | B HAMILI | | D | Ditabas: | 15 | 8/10 | @ LAD | 3 | Ryan Pepiot |
| 16 | 6/10 | TB | 1 | | asmussen | No. 1 | Date 9/25 | Opp. Laa | Runs 1 | Pitcher José Quijada | 16 | 8/25 | @ HOU | 1 | Luis Garcia |
| 17 | 6/10 | TB | 1 | Drew R | asmussen | | | | 1 | Juse Quijaua | l | SÁNCHE | | _ | |
| 18 | 6/13 | @ SEA | 2 | Chris F | | | JEFFERS | | _ | | No. | Date | Opp. | Runs | Pitcher |
| 19 | 6/17 | @ ARI | 1 | | Bumgarner | No. | Date | Opp. | Runs | Pitcher | 1 | 4/10 | SEA | 4 | Marco Gonzales |
| 20 21 | 6/28 (2) | @ CLE BAI | 1 2 | | y Castro | 1 | 4/23 4/27 | CHW DET | 1 2 | Vince Velasquez Michael Pineda | 2 | 5/13 | CLE | 3 | Bryan Shaw |
| 22 | 7/1 7/4 | @ CHW | 2 | Jorge L Johnny | | 3 | 5/3 | @ BAL | 3 | Joey Krehbiel | 3 | 5/16 | @ 0AK | 1 | Domingo Acevedo |
| 23 | 7/10 | @ TEX | 1 | | unning | 4 | 6/8 | NYY | 1 | Nestor Cortes | 4 | 5/17 | @ 0AK | 1 | James Kaprielian |
| 24 | 7/26 | @ MIL | i | Ethan | | 5 | 6/18 | @ ARI | 2 | Caleb Smith | 5 | 5/30 | @ DET | 1 | Beau Brieske |
| 25 | 7/29 | @ SD | 1 | Blake S | | 6 | 7/8 | @ TEX | 2 | Jon Gray | 6 | 5/31 (1) | | 3 | Rony García |
| 26 | 7/30 | @ SD | 1 | Joe Mu | | 7 | 7/10 | @ TEX | 1 | Brock Burke | 7 8 | 6/5 6/18 | @ TOR @ ARI | 2 | Jeremy Beasley Luke Weaver |
| 27 | 8/9 | @ LAD | 2 | Phil Bi | | MAX | KEPLER (| 9) | | | 9 | 6/27 | @ CLE | 3 | Triston McKenzie |
| 28 | 8/14 | @ LAA | 2 | lucker | Davidson | No. | Date | Орр. | Runs | Pitcher | 10 | 7/9 | @ TEX | 2 | Martín Pérez |
| JAKE | CAVE (5) | | | | | 1 | 4/10 | SEA | 1 | Matthew Festa | 11 | 8/10 | @ LAD | 1 | Ryan Pepiot |
| No. | Date | Opp. | Runs | Pitche | | 2 | 4/26 | DET | 2 | Eduardo Rodriguez | 12 | 8/26 | SF | 2 | Alex Wood |
| 1 | 8/4 | TOR | 1 | Anthon | | 3 | 4/27 | DET | 1 | Michael Pineda | 13 | 8/30 | BOS | 1 | Jeurys Familia |
| 2 | 8/28 | SF | 2 | Jakob J | | 4 5 | 4/27 4/30 | DET @ TB | 1 2 | Michael Pineda Javy Guerra | 14 | 9/5 | @ NYY | 2 | Jameson Taillon |
| 4 | 8/30 9/16 | BOS @ CLE | 1 2 | | Crawford McKenzie | 6 | 5/23 | DET | 4 | Elvin Rodriguez | 15 | 9/24 | LAA | 3 | Mike Mayers |
| 5 | 9/18 | @ CLE | 1 | Cody M | | 7 | 6/22 | CLE | 1 | Triston McKenzie | 16 | 10/5 | @ CWS | 3 | Davis Martin |
| | | | - | oody II | 101113 | 8 | 6/29 | @ CLE | 2 | Eli Morgan | | IEL SANÓ | | | |
| No. | | ESTINO (2) | Dune | Pitche | . | 9 | 7/5 | @ CHW | 1 | Michael Kopech | No. | Date | Opp. | Runs | Pitcher |
| 1 | Date 8/12 | Opp. @ Laa | Runs 2 | | Sandoval | AI FX | KIRILLOI | F (3) | | | 1 | 4/15 | @ B0S | 2 | Nick Pivetta |
| 2 | 8/16 | KC | 1 | Zack G | | No. | Date | Opp. | Runs | Pitcher | | JRSHELA | | | |
| | K CONTRE | | _ | | | 1 | 6/29 | @ CLE | 2 | Cal Quantrill | No. | Date | Opp. | Runs | Pitcher |
| No. | Date | Opp. | Runs | Pitche | . | 2 | 7/5 | @ CHW | 1 | Michael Kopech | 1 2 | 4/8 5/14 | SEA CLE | 1 | Robbie Ray Shane Bieber |
| 1 | 8/2 | DET | nuiis 1 | | lanning | 3 | 7/5 | @ CHW | 2 | Vince Velasquez | 3 | 5/14 | CLE | 1 | Triston McKenzie |
| 2 | 8/5 | TOR | i | José Be | | TREV | OR LARN | ACH (5) | | | 4 | 5/29 | KC | 3 | Zack Greinke |
| 3 | 10/1 | @ DET | 1 | | lutchison | No. | Date | Орр. | Runs | Pitcher | 5 | 5/30 | @ DET | 1 | Beau Brieske |
| CVBI | LOS CORR | FA (22) | | | | 1 | 5/25 | DET | 2 | Rony García | 6 | 6/22 | CLE | 3 | Anthony Castro |
| No. | Date | Opp. | Runs | Pitche | r | 2 | 5/28 | KC | 1 | Brady Singer | 7 | 6/29 | @ CLE | 1 | Cal Quantrill |
| 1 | 4/10 | SEA | 1 | | Ramirez | 3 | 5/29 | KC TOD | 1 | Zack Greinke | 8 | 7/6 | @ CHW | 2 | Matt Foster |
| 2 | 5/4 | @ BAL | 2 | Kyle Br | adish | 4 5 | 6/5 6/9 | @ TOR NYY | 1 1 | Adam Cimber Gerrit Cole | 9 | 7/26 | @ MIL | 3 | Trevor Gott |
| 3 | 5/27 | KC | 1 | Brad K | | | | | 1 | dellit cole | 10 11 | 8/1 | DET | 2 | Alex Lange |
| 4 | 6/9 | NYY | 1 | Gerrit (| | | E LEWIS | | _ | | 12 | 8/12 9/13 | @ LAA KC | 1 1 | Mike Mayers Anthony Misiewicz |
| 5 | 6/10 | TB | 2 | | Faucher | No. | Date | Opp. | Runs | Pitcher | 13 | 10/3 | @ CWS | 2 | Johnny Cueto |
| 6 7 | 6/22 | CLE | 1 | | McKenzie McKenzie | 1 | 5/13 5/17 | CLE @ OAK | 4 1 | Bryan Shaw James Kaprielian | | | | - | Johnny Odoto |
| 8 | 6/22 6/27 | CLE @ CLE | 1 2 | Bryan S | McKenzie Shaw | | | | 1 | James Mahilellall | | WALLNE | | Deres | Ditabor |
| 9 | 6/28 (1) | @ CLE | 1 | Sam H | | | MIRANDA | | D | Ditabas: | No. | Date 9/17 (1) | Opp. @ CLE | Runs 1 | Pitcher Shane Bieber |
| 10 | 7/8 | @ TEX | 2 | Jon Gra | | No. | Date 5/6 | Opp. | Runs | Pitcher | 2 | 9/27 | CWS | 2 | Lance Lynn |
| 11 | 7/16 | CHW | 2 | Lance | Lynn | 1 | 5/6 5/30 | OAK @ DET | 1 2 | Zach Logue Beau Brieske | - | 0,21 | 3110 | - | -300 2,1111 |
| 12 | 7/23 | @ DET | 1 | | el Pineda | 3 | 6/3 | @ TOR | 1 | Yusei Kikuchi | | | | | |
| 13 | 7/30 | @ SD | 2 | | Morejon | 4 | 6/3 | @ TOR | 2 | Trevor Richards | | | | | |
| 14 15 | 8/13 8/26 | @ LAA SF | 1 2 | Reid Do | | 5 | 6/28 (2) | @ CLE | 1 | Enyel De Los Santos | | | | | |
| 16 | 9/4 | @ CHW | 2 | Lucas (| | 6 | 7/5 | @ CHW | 2 | Michael Kopech | | | | | |
| | | | | | | | | | | | | | | | |

TWINS HIGHS AND LOWS 2022

| Most At-Bats, Game | 49, 9/17-2 at CLE |
|---|------------------------------------|
| Most Runs, Game | 14, 5/18 at OAK |
| Most Runs, Inning (Team) | 9, 5th inning, 5/13 vs. CLE |
| Most Hits, Game (Team) | |
| Most Hits, Inning (Team)7 | |
| Fewest Hits, Game | |
| Most Doubles, Game | 7, 5/3 at BAL |
| Most Triples, Game | |
| Most Home Runs, Game | 6, 4/10 vs. SEA |
| Most Extra Base Hits, Game | 8, 5/3 at BAL |
| Most RBI, Game | 14, 5/18 at OAK |
| Most Walks | 10, 5/18 at OAK |
| Most Strikeouts | 17, 9/7-1 at NYY |
| Most Stolen Bases, Game | 3, 2x, last: 9/29 vs. CWS |
| Most Caught Stealing, Game | |
| Most Times Grounding Into Double Play, Game | 4, 5/4 at BAL |
| Left On Base, Twins | 14, 2x, last: 8/27 vs. SF |
| | |
| INDIVIDUAL BATTING: | |
| Most At-Bats, Game | 7, Miranda, 9/17-2 at NYY |
| Most Runs, Game | 4, Arraez, 5/18 at OAK |
| Most Hits, Game | 4, 8x, last: Correa, 9/9 vs. CLE |
| Most Doubles, Game2 | , 21x, last: Cave, 9/28 vs. CWS |
| Most Triples, Game | , 18x, last: Jeffers, 9/30 at DET |
| Most Home Runs, Game | 11x, last: Polanco, 7/6 at CWS |
| Most Total Bases, Game | 9, 2x, last: Kirilloff, 7/5 at CWS |
| Most Extra Base Hits, Game2, 6 | 4x, last: Sánchez, 10/5 at CWS |
| 14 . DDI 0 | C 0 0/20 DOC |

| TEAM PITCHING: | |
|-------------------|--|
| Most Runs Allowed | |

TEAM BATTING:

| Most Runs Allowed | 13, 9/3 at CWS |
|------------------------------|-----------------------------|
| Most Hits Allowed | 17. 7/14 vs. CWS |
| Most Home Runs Allowed, Game | |
| Most Strikeouts, Pitchers | |
| Most Walks | |
| moot mano | 20, 00, 1000. 077 2 00 1111 |

 Most RBI, Game
 6, Gordon, 8/30 vs. BOS

 Most Walks, Game
 3, 7x, last: Urshela, 9/23 vs. LAA

Most Times Grounding Into Double Play 2, 3x, last: Miranda, 9/15 vs. KC

TEAM PITCHING (CONTINUED):

| Fewest Hits Allowed | 1, 6/25 vs. COL |
|----------------------------------|-------------------------------------|
| Pitchers Used | 8, 4/12 vs. LAD |
| Scoreless Innings Streak | 31.2, (2nd inn. 8/15-6th inn. 8/19) |
| Wild Pitches | |
| Most Innings, Game, Relievers | 10.0, 9/17-2 at CLE |
| Most Hits, Game, Relievers | 14, 6/13 vs. HOU |
| Most Runs, Game, Relievers | 11, 6/13 vs. HOU |
| Most Home Runs, Game, Relievers | 3, 6/30 at CWS |
| Most Walks, Game, Relievers | 7, 8/18 vs. CLE |
| Most Strikeouts, Game, Relievers | 11, 2x, last: 10/3 at KC |
| | |

| INDIVIDUAL PITCHING: | |
|------------------------------------|-----------------------------------|
| Most Innings, Game, Starter | 8.0, Bundy, 6/18 at ARI |
| Most Innings, Game, Reliever | 5.1, Winder, 4/16 at BOS |
| Most Hits, Starter | 12, Bundy, 9/9 vs. CLE |
| Most Hits, Reliever | 9, Winder, 5/17 at OAK |
| Most Runs, Starter | 10, Ryan, 7/29 at SD |
| Most Runs, Reliever | 6, 2x, last: Gordon, 9/3 at CWS |
| Most Home Runs, Starter | 5, Ryan, 7/29 at SD |
| Most Home Runs, Reliever | 3, 2x, last: Smith, 7/17 vs. CWS |
| Most Walks, Starter | 6, 2x, last Archer, 7/27 at MIL |
| Most Walks, Reliever | 5, Sands, 9/10 vs. CLE |
| Most Strikeouts, Starter | 10, 3x, last Ober, 9/27 vs. CWS |
| Most Strikeouts, Reliever | 5, Moran, 8/31 vs. BOS |
| Winning Streak | |
| Losing Streak | 3, Sands, 5/31-6/12 |
| Low-Hit Complete Game | |
| Most Consecutive Scoreless Innings | 20.0, Ryan, 4/15-5/3 |
| Wild Pitches | 1, 18x, last: Winder, 10/4 at CWS |
| | |

TEAM & INDIVIDUAL FIELDING:

| Errors, Game, Team | 4, 9/7-1 at NYY |
|---|-----------------------|
| Errors, Game, Individual | |
| Errors, Consecutive Games, Team | 5, 10/1-10/5 |
| Errors, Consecutive Games Without, Team | 7. 3x. last: 9/9-9/16 |
| Double plays, Game, Team | 4. 6/8 vs. NYY |

| DATE | OPPONENT | W/L | INN | RECORD AFTER | WINNING PITCHER | LOSING Pitcher | SAVE |
|-----------|------------|--------|------|--------------|--------------------|-------------------|--------|
| April 24 | vs. CWS | W, 6-4 | 10.0 | 8-8 | Smith | Hendriks | |
| May 14 | vs. CLE | L, 2-3 | 10.0 | 19-15 | Sandlin | Cotton | Clase |
| May 25 | vs. DET | L, 2-4 | 10.0 | 27-17 | Lange | Megill | Chafin |
| June 21 | vs. CLE | L, 5-6 | 11.0 | 38-31 | Stephan | Jax | Clase |
| June 29 | at CLE | L, 6-7 | 10.0 | 43-35 | Morgan | Cotton | |
| July 4 | at CWS | W, 6-3 | 10.0 | 46-37 | Pagán | Kelly | |
| July 6 | at CWS | L, 8-9 | 10.0 | 47-38 | Ruiz | Moran | |
| August 1 | vs. DET | W, 5-3 | 10.0 | 54-48 | Jax | Lange | |
| August 5 | vs. TOR | W, 6-5 | 10.0 | 56-50 | Fulmer | Romano | |
| August 7 | vs. TOR | L, 2-3 | 10.0 | 57-51 | Romano | Thielbar | |
| August 13 | at LAA | L, 3-5 | 11.0 | 58-54 | Tepera | Pagán | |
| August 20 | vs. TEX | L, 3-4 | 10.0 | 62-56 | Hernandez | Thielbar | |
| August 27 | vs. SF | W, 3-2 | 10.0 | 64-61 | Duran | Leone | |
| Sept. 7 | at NYY (1) | L, 4-5 | 12.0 | 68-66 | Weissert | Megill | |
| Sept. 17 | at CLE (2) | L, 6-7 | 15.0 | 72-73 | McCarty | Rodríguez | |

| DATE | | PLAYER | POS | TRANSACTION |
|-------------|----------|--------------------------------------|--------------|--|
| 2/1 | | Beckham, Tim | | Signed to minor league contract. |
| 2/6 3/11 | | Robertson, Daniel Minaya, Juan | | Signed to minor league contract. Signed to minor league contract with invite to spring training. |
| 3/12 | 43 | Kiner-Falefa, Isiah | | Acquired via trade with TEX, in exchange for C Mitch Garver. |
| 0/12 | 70 | Henriquez, Ronny | | noquired via clade with 12%, in exchange for a mitter durver. |
| 3/13 | | Gray, Sonny | RHP | Acquired via trade with CIN along with RHP Francis. |
| | | | Pegu | ero, in exchange for RHP Chase Petty. |
| 3/13 | | Sánchez, Gary | | Acquired via trade with NYY, in exchange for 3B Josh |
| 3/17 | | Urshela, GioGodoy, José | | Donaldson, IF Isiah Kiner-Falefa and C Ben Rortvedt. Claimed off waivers from SF. |
| 3/17 | | Gonzalez, Chi Chi | | Signed to minor league contract with invite to spring training. |
| 3/20 | | Maeda, Kenta | | Placed on the 60-Day Injured List (recovery from Tommy John surgery on 9/1/21). |
| | 38 | Smith, Joe | | Signed to one-year contract. |
| 3/21 | 00 | Romero, Jhon | RHP | Claimed off waivers from WAS. |
| 3/22 | | Garza Jr., Ralph | | Designated for release or assignment. |
| 3/23 | | Correa, CarlosBalazovic, Jordan | | Signed to three-year contract. Optioned to Triple-A St. Paul. |
| 3/23 | | Henriquez, Ronny | | Optioned to Triple-A St. Paul. |
| | 77 | | | Optioned to Triple-A St. Paul. |
| | | Strotman, Drew | RHP | Optioned to Triple-A St. Paul. |
| | | Enlow, Blayne | | Optioned to Double-A Wichita. |
| 3/26 | | Vallimont, Chris Lewis, Royce | | Optioned to Double-A Wichita. Optioned to Triple-A St. Paul. |
| 3/20 | | Martin, Austin | | Reassigned to minor league camp. |
| | | Sabato, Aaron | | Reassigned to minor league camp. |
| | 92 | Steer, Spencer | IF | Reassigned to minor league camp. |
| 3/28 | | Thorpe, Lewis | | Outrighted to Triple-A St. Paul. |
| 3/30 | | Archer, Chris Miranda, Jose | | Signed to a one-year contract. Optioned to Triple-A St. Paul. |
| 3/30 | | Larnach, Trevor | | Optioned to Triple-A St. Paul. |
| | | Gonzalez, Chi Chi | | Reassigned to minor league camp. |
| | 44 | Hamilton, lan | RHP | Reassigned to minor league camp. |
| | | Megill, Trevor | | Reassigned to minor league camp. |
| | 49 | Minaya, Juan | RHP | Reassigned to minor league camp. |
| | | Bañuelos, David Hamilton, Caleb | | Reassigned to minor league camp. Reassigned to minor league camp. |
| | | Palacios, Jermaine | | Reassigned to minor league camp. |
| | 72 | Terry, Curtis | IF | Reassigned to minor league camp. |
| | | Fisher, Derek | | Reassigned to minor league camp. |
| 3/31 | | Celestino Gilberto Beckham, Tim | | Optioned to Triple-A St. Paul. |
| 4/3 | 71 | Moran, Jovani | I HP | Reassigned to minor league camp. Optioned to Triple-A St. Paul. |
| ., 0 | | Smeltzer, Devin | | Reassigned to Triple-A St. Paul. |
| | 8 | Cave, Jake | 0F | Reassigned to Triple-A St. Paul. |
| | | Faria, Jake | | Reassigned to Triple-A St. Paul. |
| 4/4 | | Robertson, Daniel Coulombe, Danny | | Reassigned to Triple-A St. Paul. Contract selected. |
| | | Godoy, José | | Designated for release or assignment. |
| 4/7 | | Paddack, Chris | | Acquired via trade with SD along with PTBNL, in |
| | 12 | Pagán, Émilio | RHP | exchange for LHP Taylor Rogers, OF Brent Rooker and cash. |
| | | Stashak, Cody | | Placed on 10-day Injured List. |
| | | Garlick, Kyle | | Reassigned to Triple-A St. Paul. Optioned to Triple-A St. Paul. |
| | | Celestino, Gilberto | | Recalled from Triple-A St. Paul. |
| 4/10 | | Godoy, José | | Cleared waivers, assigned to Triple-A St. Paul. |
| 4/12 | 66 | Alcala, Jorge | RHP | Placed on 10-day Injured List. |
| 4/10 | | Jax, Griffin | | Recalled from Triple-A St. Paul. |
| 4/13 | | Cotton, Jharel | | Designated for release or assignment. |
| | | Rodríguez, Dereck Kirilloff, Alex | | Contract selected from Triple-A St. Paul. Placed on 10-day Injured List. |
| | | Larnach, Trevor | | Recalled from Triple-A St. Paul. |
| 4/15 | | Rodríguez, Dereck | | Designated for release or assignment. |
| | | Garlick, Kyle | | Contract selected from Triple-A St. Paul. |
| 4/16 | 32 | Rodríguez, DereckGray, Sonny | KHP | Cleared waivers, outrighted to Triple-A St. Paul. |
| 4/17 | | Stashak, Cody | | Placed on 10-day Injured List. Returned from rehab, reinstated from 10-day Injured List. |
| 4/20 | | Cotton, Jharel | | Cleared waivers, outrighted to Triple-A St. Paul. |
| 4/23 | 50 | Romero, Jhon | RHP | Placed on 10-day Injured List. |
| | 66 | Alcala, Jorge | RHP | Transferred to 60-day Injured List. |
| 4/20 | | Godoy, José | | Contract selected from Triple-A St. Paul. |
| 4/30 | 10 77 | Ober, Bailey Sands, Cole | KHP | Placed on 10-day Injured List. Recalled from Triple-A St. Paul. |
| 5/2 | | Sanó, Miguel | | Placed on 10-day Injured List. |
| | 30 | Garlick, Kyle | 0F | Placed on 10-day Injured List. |
| | 60 | Godoy, José | C | Optioned to Triple-A St. Paul. |
| | | Sands, Cole | | Optioned to Triple-A St. Paul. |
| | | Miranda, Jose Moran, Jovani | | Recalled from Triple-A St. Paul. Recalled from Triple-A St. Paul. |
| 5/6 | | Arraez, Luis | | Placed on COVID Injured List. |
| 0/0 | | Bundy, Dylan | | Placed on COVID Injured List. |
| | 71 | Moran, Jovani | LHP | Optioned to Triple-A St. Paul. |
| | | Lewis, Royce | | Recalled from Triple-A St. Paul. |
| | 17 | Sands, Cole | KHP NE/18 | Recalled from Triple-A St. Paul. Returned from rehab, reinstated from 10-day Injured List. |
| | 19 | MITHUIT, AICX | OI/ID | recurred from reman, remistated from 10-day injured list. |

| DATE | | PLAYER | POS | TRANSACTION |
|-------|----------|--|--------|---|
| 5/7 | 77 | Sands, Cole | | Optioned to Triple-A St. Paul. |
| 5/8 | | Gray, Sonny Larnach, Trevor | | Returned from rehab, reinstated from 10-day Injured List. Placed on 10-day Injured List. |
| 3/0 | | Godoy, José | | Recalled from Triple-A St. Paul. |
| 5/10 | | Correa, Carlos | | Placed on 10-day Injured List. |
| | 20 | Paddack, Chris | RHP | Placed on 15-day Injured List. |
| | 55 | Contreras, Mark | 0F | Contract selected from Triple-A St. Paul. |
| | 45 | Cotton, Jharel | RHP | Contract selected from Triple-A St. Paul. |
| 5/11 | | Coulombe, Danny | | Placed on 15-day Injured List. |
| | | Cano, Yennier Romero, Jhon | | Contract selected from Triple-A St. Paul. |
| 5/12 | | Godoy, José | | Transferred to 60-day Injured List. Optioned to Triple-A St. Paul. |
| 0/12 | | Paddack, Chris | | Transferred to 60-day Injured List. |
| | | Arraez, Luis | | Reinstated from COVID Injured List. |
| | | Sands, Cole | | Appointed as 27th man. |
| 5/14 | | Kirilloff, Alex | | Optioned to Triple-A St. Paul. |
| | | Sanó, Miguel | | Transferred to 60-day Injured List. |
| 5/16 | | Smeltzer, Devin Contreras, Mark | | Contract selected from Triple-A St. Paul. Optioned to Triple-A St. Paul. |
| 3/10 | | Garlick, Kyle | | Returned from rehab, reinstated from 10-day Injured List. |
| 5/17 | | Cotton, Jharel | | Designated for release or assignment. |
| 0,1, | | Bundy, Dylan | | Reinstated from COVID Injured List. |
| 5/18 | | Lewis, Royce | | Optioned to Triple-A St. Paul. |
| | | Correa, Carlos | | Reinstated from 10-day Injured List. |
| 5/20 | | Cotton, Jharel | | Cleared waivers, accepted assignment to Triple-A St. Paul. |
| 5/21 | | Smeltzer, Devin | | Optioned to Triple-A St. Paul. |
| | | Winder, Josh Vallimont, Chris | | Placed on 15-day Injured List. Designated for release or assignment. |
| | | Megill, Trevor | | Contract selected from Triple-A St. Paul. |
| | | Ober, Bailey | | Returned from rehab, reinstated from 10-day Injured List. |
| 5/22 | | Stashak, Cody | | Placed on 15-day Injured List. |
| | | Larnach, Trevor | | Returned from rehab, reinstated from 10-day Injured List. |
| 5/25 | 41 | Ryan, Joe | RHP | Placed on COVID Injured List. |
| | | Smeltzer, Devin | | Recalled from Triple-A St. Paul. |
| 5/27 | | Vallimont, Chris Celestino, Gilberto | | Claimed off waivers by Baltimore. Placed on COVID Injured List. |
| JILI | | Coulombe, Danny | | Returned from rehab, reinstated from 15-day Injured List. |
| 5/28 | | Cano, Yennier | | Optioned to Triple-A St. Paul. |
| | 53 | Coulombe, Danny | LHP | Placed on 15-day Injured List. |
| | 71 | Moran, Jovani | LHP | Recalled from Triple-A St. Paul. |
| = 100 | 49 | Minaya, Juan | RHP | Contract selected from Triple-A St. Paul. |
| 5/29 | | Miranda, Jose | | Optioned to Triple-A St. Paul. |
| 5/30 | | Lewis, Royce | | Recalled from Triple-A St. Paul. |
| 3/30 | | Lewis, Royce Miranda, Jose | | Placed on 10-day Injured List. Recalled from Triple-A St. Paul. |
| 5/31 | | Correa, Carlos | | Placed on COVID Injured List. |
| | | Palacios, Jermaine | | Contract selected from Triple-A St. Paul. |
| | | Sands, Cole | | Appointed as 27th man. |
| 6/2 | | Gray, Sonny | | Placed on 15-day Injured List. |
| C /2 | | Cano, Yennier | | Recalled. |
| 6/3 | | Kepler, Max Megill, Trevor | | Placed on Restricted List. Placed on Restricted List. |
| | | Pagán, Emilio | | Placed on Restricted List. |
| | | Thielbar, Caleb | | Placed on Restricted List. |
| | | Cotton, Jharel | | Contract selected from Triple-A St. Paul. |
| | 51 | González, Chi Chi | RHP | Contract selected from Triple-A St. Paul. |
| | | Hamilton, lan | | Contract selected from Triple-A St. Paul. |
| CIA | | Contreras, Mark | | Recalled from Triple-A St. Paul. |
| 6/4 | | González, Chi Chi Celestino, Gilberto | | Returned to Triple-A St. Paul. Reinstated from COVID Injured List. |
| 6/6 | | Cotton, Jharel | | Returned to Triple-A St. Paul. |
| 0/0 | | Hamilton, Ian | | Returned to Triple-A St. Paul. |
| | | Contreras, Mark | | Returned to Triple-A St. Paul. |
| | | Ober, Bailey | | Placed on 15-day Injured List. |
| | 26 | Kepler, Max | OF | Reinstated from Restricted List. |
| | 58 | Megill, Trevor | RHP | Reinstated from Restricted List. |
| | | Pagán, Emilio Thielbar, Caleb | | Reinstated from Restricted List. Reinstated from Restricted List. |
| 6/7 | | Garlick, Kyle | | Placed on 10-day Injured List. |
| 0// | | Sands, Cole | | Recalled from Triple-A St. Paul. |
| | 49 | Minaya, Juan | RHP | Designated for release or assignment. |
| 6/8 | 87 | Palacios, Jermaine | IF | Returned to Triple-A St. Paul. |
| | | Correa, Carlos | | Reinstated from COVID Injured List. |
| C/10 | | Cotton, Jharel | | Contract selected from Triple-A St. Paul. |
| 6/10 | | Minaya, Juan Cano, Yennier | | Cleared waivers, outrighted to Triple-A St. Paul. Optioned to Triple-A St. Paul. |
| 6/11 | 33 33 | Lewis, Royce | IF | Uptioned to Triple-A St. Paul. Transferred to 60-day Injured List. |
| 0/11 | 51 | González, Chi Chi | RHP | Contract selected from Triple-A St. Paul. |
| 6/12 | 51 | González, Chi Chi | RHP | Designated for release or assignment. |
| | 48 | Thornburg, Tyler | RHP | Contract selected from Triple-A St. Paul. |
| 6/13 | 77 | Sands, Cole | RHP | Optioned to Triple-A St. Paul. |
| | C 1 | Stashak, Cody | RHP | Transferred to 60-day Injured List. |
| | | Soto, Elliot | | Contract selected from Triple-A St. Paul. |

| 6/14 6/15 | | PLAYER | POS | TRANSACTION |
|---|---|--|---|---|
| 3/15 | | González, Chi Chi | | Claimed off waivers by Milwaukee. |
| 6/15 | 80 | Soto, Elliot | اا | Designated for release or assignment. |
| 5/15 | | Ryan, Joe | | Returned from rehab, reinstated from COVID Injured List. |
| | | Moran, Jovani | | Optioned to Triple-A St. Paul. |
| /1.0 | | Gray, Sonny | | Reinstated from 15-day Injured List. |
| /16 | | Polanco, Jorge | | Placed on 10-day Injured List. Recalled from Triple-A St. Paul. |
| /17 /19 | | Kirilloff, Alex | | |
| /19 | | Megill, Trevor Garlick, Kyle | | Placed on 15-day Injured List. Returned from rehab, reinstated from 10-day Injured List. |
| /20 | | Robertson, Daniel | | Traded to Philadelphia in exchange for cash considerations. |
| /23 | | Winder, Josh | | Returned from rehab, reinstated from 15-day Injured List and optioned to Triple-A St. Paul. |
| /25 | | Larnach, Trevor | | Placed on 10-day Injured List. |
| 11 2 3 | | Contreras, Mark | | Recalled from Triple-A St. Paul. |
| /26 | | Smith, Joe | | Placed on 15-day Injured List. |
| 720 | | Moran, Jovani | | Recalled from Triple-A St. Paul. |
| /28 | | Winder, Josh | | Appointed as 27th man. |
| ,, 20 | | Contreras, Mark | | Optioned to Triple-A St. Paul. |
| | | Polanco, Jorge | | Reinstated from 10-day Injured List. |
| '/1 | 48 | Thornburg, Tyler | RHP | Designated for release or assignment. |
| | | Minaya, Juan | | Contract selected from Triple-A St. Paul. |
| /4 | | Minaya, Juan | | Designated for release or assignment. |
| | | Megill, Trevor | | Returned from rehab, reinstated from 15-day Injured List. |
| /5 | | Archer, Chris | | Placed on 15-day Injured List. |
| | | Winder, Josh | | Recalled from Triple-A St. Paul. |
| //6 | | Minaya, Juan | | Cleared waivers, accepted assignment to Triple-A St. Paul. |
| //8 | | Thornburg, Tyler | | Cleared waivers, accepted assignment to Triple-A St. Paul. |
| /13 | | Winder, Josh | | Optioned to Triple-A St. Paul. |
| | | Smith. Joe | | Reinstated from 15-day Injured List. |
| 7/15 | | Jeffers, Ryan | | Placed on 10-day Injured List. |
| | | Hamilton, Caleb | | Contract selected from Triple-A St. Paul. |
| 7/17 | | Smeltzer, Devin | | Optioned to Triple-A St. Paul. |
| | | Archer, Chris | | Reinstated from 15-day Injured List. |
| 7/23 | 56 | Thielbar, Caleb | LHP | Placed on 15-day Injuréd List. |
| | | Cano, Yennier | | Recalled from Triple-A St. Paul. |
| 7/26 | 67 | Celestino, Gilberto | 0F | Optioned to Triple-A St. Paul. |
| | 53 | Coulombe, Danny | LHP | Transferred to 60-day Injured List. |
| | | Sanó, Miguel | | Returned from rehab, reinstated from 60-day Injured List. |
| //29 | 15 | Urshela, Gio | IF | Placed on Paternity List. |
| | 67 | Celestino, Gilberto | 0F | Recalled from Triple-A St. Paul. |
| 7/30 | | Sanó, Miguel | | Placed on 10-day Injured List. |
| | | Kepler, Max | | Placed on 10-day Injured List. |
| | 16 | Ober, Bailey | RHP | Transferred to 60-day Injured List. |
| | 55 | Contreras, Mark | 0F | Recalled from Triple-A St. Paul. |
| | | Beckham, Tim | | Contract selected from Triple-A St. Paul. |
| 7/31 | | Contreras, Mark | | Optioned to Triple-A St. Paul. |
| | | Cano, Yennier | | Optioned to Triple-A St. Paul. |
| 3/1 | | Contreras, Mark | | Recalled from Triple-A St. Paul. |
| | | Celestino, Gilberto | | Placed on Paternity List. |
| | | Godoy, José | | Designated for release or assignment. |
| | | Urshela, Gio | | Reinstated from Paternity List. |
| | | Sanchez, Aaron | | Contract selected from Triple-A St. Paul. |
| 3/2 | 48 | López, Jorge | RHP | Acquired via trade with BAL along with cash considerations, in exchange for LHP Co |
| | | | | Povich, RHP Yennier Cano, LHP Juan Rojas and RHP Juan Nunez. |
| | 51 | Mahle, Tyler | RHP | Acquired via trade with CIN, in exchange for IF Spencer Steer, IF Christian Encarnac |
| | | | | Strand and LHP Steve Hajjar. |
| | | Fulmer, Michael | | Acquired via trade from DET in exchange for RHP Sawyer Gipson-Long. |
| | | Sanchez, Aaron | | Designated for release or assignment. |
| | 15 | Cotton, Jharel | | Designated for release or assignment. |
| | | | | Placed on 10-day Injured List. |
| | 19 | Kirilloff, Alex | | Tractor on 10 day injured list. |
| | 19 22 | Sanó, Miguel | IF | Transferred to 60-day Injured List. |
| | 19 22 8 | Sanó, Miguel Cave, Jake | IF 0F | Transferred to 6Ô-day Injured List. Contract selected from Triple-A St. Paul. |
| 2/2 | 19 22 8 48 | Sanó, Miguel Cave, Jake López, Jorge | IF OF RHP | Transferred to 60-day Injured List. Contract selected from Triple-A St. Paul. Activated to major league roster. |
| 3/3 | 19 22 8 48 38 | Sanó, Miguel Cave, Jake López, Jorge Smith, Joe | IF 0F RHP RHP | Transferred to 6Û-day Injured List. Contract selected from Triple-A St. Paul. Activated to major league roster. Designated for release or assignment. |
| 3/3 | 19 22 8 48 38 90 | Sanó, Miguel Cave, Jake López, Jorge Smith, Joe Hamilton, Caleb | IF OF RHP RHP | Transferred to 6Û-day Injured List. Contract selected from Triple-A St. Paul. Activated to major league roster. Designated for release or assignment. Optioned to Triple-A St. Paul. |
| 3/3 | 19 22 8 48 38 90 56 | Sanó, Miguel | IF OF RHP C LHP | Transferred to 60-day Injured List. Contract selected from Triple-A St. Paul. Activated to major league roster. Designated for release or assignment. Optioned to Triple-A St. Paul. Returned from rehab, reinstated from 15-day Injured List. |
| | 19 22 8 48 38 90 56 39 | Sanó, Miguel | IFOFRHPCLHP | Transferred to 60-day Injured List. Contract selected from Triple-A St. Paul. Activated to major league roster. Designated for release or assignment. Optioned to Triple-A St. Paul. Returned from rehab, reinstated from 15-day Injured List. Contract selected from Triple-A St. Paul. |
| | 19 22 8 48 38 90 56 39 71 | Sanó, Miguel | IFOFRHPCCLHP | Transferred to 6Û-day Injured List. Contract selected from Triple-A St. Paul. Activated to major league roster. Designated for release or assignment. Optioned to Triple-A St. Paul. Returned from rehab, reinstated from 15-day Injured List. Contract selected from Triple-A St. Paul. Optioned to Triple-A St. Paul. |
| | 19 22 8 48 38 90 56 39 71 30 | Sanó, Miguel | IFOFRHPCLHPC | Transferred to 60-day Injured List. Contract selected from Triple-A St. Paul. Activated to major league roster. Designated for release or assignment. Optioned to Triple-A St. Paul. Returned from rehab, reinstated from 15-day Injured List. Contract selected from Triple-A St. Paul. Optioned to Triple-A St. Paul. Placed on 10-day Injured List. |
| | 19 22 8 48 38 90 56 39 71 30 67 | Sanó, Miguel. Cave, Jake | IFOFRHPCLHPCLHPC | Transferred to 60-day Injured List. Contract selected from Triple-A St. Paul. Activated to major league roster. Designated for release or assignment. Optioned to Triple-A St. Paul. Returned from rehab, reinstated from 15-day Injured List. Contract selected from Triple-A St. Paul. Optioned to Triple-A St. Paul. Placed on 10-day Injured List. Reinstated from Paternity List. |
| 3/4 | 19 22 8 48 38 90 56 39 71 30 67 51 | Sanó, Miguel Cave, Jake | IFOFRHPCLHPCLHPOF | Transferred to 60-day Injured List. Contract selected from Triple-A St. Paul. Activated to major league roster. Designated for release or assignment. Optioned to Triple-A St. Paul. Returned from rehab, reinstated from 15-day Injured List. Contract selected from Triple-A St. Paul. Optioned to Triple-A St. Paul. Placed on 10-day Injured List. Reinstated from Paternity List. Activated to major league roster. |
| 3/4 | 19 22 8 48 38 90 56 39 71 30 67 51 21 | Sanó, Miguel. Cave, Jake. López, Jorge Smith, Joe Hamilton, Caleb. Thielbar, Caleb. León, Sandy. Moran, Jovani. Garlick, Kyle. Celestino, Gilberto Mahle, Tyler. Duffey, Tyler | IFOFRHPCLHPCLHPOFOFRHP | Transferred to 60-day Injured List. Contract selected from Triple-A St. Paul. Activated to major league roster. Designated for release or assignment. Optioned to Triple-A St. Paul. Returned from rehab, reinstated from 15-day Injured List. Contract selected from Triple-A St. Paul. Optioned to Triple-A St. Paul. Placed on 10-day Injured List. Reinstated from Paternity List. Activated to major league roster. Designated for release or assignment. |
| 3/4 | 19 22 8 48 38 90 56 39 71 30 67 51 21 | Sanó, Miguel. Cave, Jake López, Jorge Smith, Joe Hamilton, Caleb. Thielbar, Caleb. León, Sandy Moran, Jovani. Garlick, Kyle Celestino, Gilberto Mahle, Tyler. Duffey, Iyler. Sands, Cole | IFOFCLHPOFOFRHPRHP | Transferred to 60-day Injured List. Contract selected from Triple-A St. Paul. Activated to major league roster. Designated for release or assignment. Optioned to Triple-A St. Paul. Returned from rehab, reinstated from 15-day Injured List. Contract selected from Triple-A St. Paul. Optioned to Triple-A St. Paul. Placed on 10-day Injured List. Reinstated from Paternity List. Activated to major league roster. Designated for release or assignment. Recalled from Triple-A St. Paul. |
| 3/4 | 19 22 8 48 38 90 56 39 71 30 67 51 21 77 | Sanó, Miguel Cave, Jake. López, Jorge Smith, Joe Hamilton, Caleb. Thielbar, Caleb. León, Sandy Moran, Jovani Garlick, Kyle. Celestino, Gilberto Mahle, Tyler Duffey, Tyler Sands, Cole. Cotton, Jharel. | IFOFC | Transferred to 60-day Injured List. Contract selected from Triple-A St. Paul. Activated to major league roster. Designated for release or assignment. Optioned to Triple-A St. Paul. Returned from rehab, reinstated from 15-day Injured List. Contract selected from Triple-A St. Paul. Optioned to Triple-A St. Paul. Placed on 10-day Injured List. Reinstated from Paternity List. Activated to major league roster. Designated for release or assignment. Recalled from Triple-A St. Paul. Cleared waivers, accepted assignment to Triple-A St. Paul. |
| 3/4 | 19 22 8 48 38 90 56 39 71 30 67 51 21 77 45 | Sanó, Miguel. Cave, Jake. López, Jorge Smith, Joe. Hamilton, Caleb. Thielbar, Caleb. León, Sandy. Moran, Jovani. Garlick, Kyle. Celestino, Gilberto Mahle, Tyler. Duffey, Tyler Sands, Cole. Cotton, Jharel. Sanchez, Aaron. | IF | Transferred to 60-day Injured List. Contract selected from Triple-A St. Paul. Activated to major league roster. Designated for release or assignment. Optioned to Triple-A St. Paul. Returned from rehab, reinstated from 15-day Injured List. Contract selected from Triple-A St. Paul. Optioned to Triple-A St. Paul. Placed on 10-day Injured List. Reinstated from Paternity List. Activated to major league roster. Designated for release or assignment. Recalled from Triple-A St. Paul. Cleared waivers, accepted assignment to Triple-A St. Paul. Cleared waivers, accepted assignment to Triple-A St. Paul. |
| 3/4 | 19 22 8 48 38 90 56 39 71 30 67 51 21 77 45 43 60 | Sanó, Miguel. Cave, Jake | IF | Transferred to 60-day Injured List. Contract selected from Triple-A St. Paul. Activated to major league roster. Designated for release or assignment. Optioned to Triple-A St. Paul. Returned from rehab, reinstated from 15-day Injured List. Contract selected from Triple-A St. Paul. Optioned to Triple-A St. Paul. Placed on 10-day Injured List. Reinstated from Paternity List. Activated to major league roster. Designated for release or assignment. Recalled from Triple-A St. Paul. Cleared waivers, accepted assignment to Triple-A St. Paul. Cleared waivers, accepted assignment to Triple-A St. Paul. Claimed off waivers by PIT. |
| 3/4 3/5 | 19 22 8 48 38 90 56 39 71 30 67 51 21 77 45 43 60 38 | Sanó, Miguel Cave, Jake. López, Jorge Smith, Joe Hamilton, Caleb Thielbar, Caleb. León, Sandy Moran, Jovani Garlick, Kyle. Celestino, Gilberto Mahle, Tyler. Duffey, Tyler. Sands, Cole Cotton, Jharel Sanchez, Aaron Goddy, José Smith, Joe | IF | Transferred to 60-day Injured List. Contract selected from Triple-A St. Paul. Activated to major league roster. Designated for release or assignment. Optioned to Triple-A St. Paul. Returned from rehab, reinstated from 15-day Injured List. Contract selected from Triple-A St. Paul. Optioned to Triple-A St. Paul. Placed on 10-day Injured List. Reinstated from Paternity List. Activated to major league roster. Designated for release or assignment. Recalled from Triple-A St. Paul. Cleared waivers, accepted assignment to Triple-A St. Paul. Cleared waivers, accepted assignment to Triple-A St. Paul. Claimed off waivers by PIT. Released. |
| 3/4 3/5 | 19 22 8 48 38 90 56 39 71 30 67 51 21 77 45 43 60 83 85 55 | Sanó, Miguel. Cave, Jake. López, Jorge Smith, Joe Hamilton, Caleb. Thielbar, Caleb. León, Sandy Moran, Jovani. Garlick, Kyle Celestino, Gilberto Mahle, Tyler Duffey, Tyler Sands, Cole. Cotton, Jharel. Sanchez, Aaron Godoy, José Smith, Joe Contreras, Mark | IF OF RHP RHP C LHP C C LHP OF OF RHP RHP RHP RHP RHP C C RHP | Transferred to 60-day Injured List. Contract selected from Triple-A St. Paul. Activated to major league roster. Designated for release or assignment. Optioned to Triple-A St. Paul. Returned from rehab, reinstated from 15-day Injured List. Contract selected from Triple-A St. Paul. Optioned to Triple-A St. Paul. Placed on 10-day Injured List. Reinstated from Paternity List. Activated to major league roster. Designated for release or assignment. Recalled from Triple-A St. Paul. Cleared waivers, accepted assignment to Triple-A St. Paul. Claimed off waivers by PIT. Released. Optioned to Triple-A St. Paul. |
| 3/4 3/5 3/6 | 19 22 8 48 38 90 56 39 71 30 67 51 21 77 45 43 60 38 55 26 | Sanó, Miguel. Cave, Jake | IF | Transferred to 60-day Injured List. Contract selected from Triple-A St. Paul. Activated to major league roster. Designated for release or assignment. Optioned to Triple-A St. Paul. Returned from rehab, reinstated from 15-day Injured List. Contract selected from Triple-A St. Paul. Optioned to Triple-A St. Paul. Placed on 10-day Injured List. Reinstated from Paternity List. Activated to major league roster. Designated for release or assignment. Recalled from Triple-A St. Paul. Cleared waivers, accepted assignment to Triple-A St. Paul. Cleared waivers, accepted assignment to Triple-A St. Paul. Cleared waivers, A St. Paul. Released. Optioned to Triple-A St. Paul. Reinstated from 10-day Injured List. |
| 3/4 3/5 3/6 3/8 | 19 22 8 48 38 90 56 39 71 30 67 51 21 77 45 43 60 38 55 52 21 | Sanó, Miguel Cave, Jake. López, Jorge Smith, Joe Hamilton, Caleb Thielbar, Caleb. León, Sandy Moran, Jovani Garlick, Kyle. Celestino, Gilberto Mahle, Tyler. Duffey, Tyler. Sands, Cole. Cotton, Jharel Sanchez, Aaron. Godoy, José Smith, Joe Contreras, Mark Kepler, Max Duffey, Tyler. | | Transferred to 60-day Injured List. Contract selected from Triple-A St. Paul. Activated to major league roster. Designated for release or assignment. Optioned to Triple-A St. Paul. Returned from ehab, reinstated from 15-day Injured List. Contract selected from Triple-A St. Paul. Optioned to Triple-A St. Paul. Placed on 10-day Injured List. Reinstated from Paternity List. Activated to major league roster. Designated for release or assignment. Recalled from Triple-A St. Paul. Cleared waivers, accepted assignment to Triple-A St. Paul. Cleared waivers, accepted assignment to Triple-A St. Paul. Claimed off waivers by PIT. Released. Optioned to Triple-A St. Paul. Reinstated from 10-day Injured List. Released. |
| 8/3 8/4 8/5 8/6 8/8 8/17 | 19 22 8 8 90 566 39 71 30 67 51 21 77 45 43 60 38 555 26 | Sanó, Miguel. Cave, Jake. López, Jorge Smith, Joe Hamilton, Caleb. Thielbar, Caleb. León, Sandy Moran, Jovani. Garlick, Kyle. Celestino, Gilberto Mahle, Tyler Duffey, Tyler Sands, Cole. Cotton, Jharel. Sanchez, Aaron. Goddy, José Smith, Joe. Contreras, Mark Kepler, Max Duffey, Tyler Jewell, Jake | | Transferred to 60-day Injured List. Contract selected from Triple-A St. Paul. Activated to major league roster. Designated for release or assignment. Optioned to Triple-A St. Paul. Returned from rehab, reinstated from 15-day Injured List. Contract selected from Triple-A St. Paul. Optioned to Triple-A St. Paul. Placed on 10-day Injured List. Reinstated from Paternity List. Activated to major league roster. Designated for release or assignment. Recalled from Triple-A St. Paul. Cleared waivers, accepted assignment to Triple-A St. Paul. Cleared waivers, accepted assignment to Triple-A St. Paul. Cleased. Optioned of Triple-A St. Paul. Released. Optioned to Triple-A St. Paul. Reinstated from 10-day Injured List. Released. Acquired off waivers from CLE, assigned to Triple-A St. Paul. |
| 8/4 8/5 8/6 8/8 | 19 22 8 48 38 90 56 39 71 30 67 51 21 77 45 43 60 38 55 26 21 | Sanó, Miguel Cave, Jake. López, Jorge Smith, Joe Hamilton, Caleb Thielbar, Caleb. León, Sandy Moran, Jovani Garlick, Kyle. Celestino, Gilberto Mahle, Tyler. Duffey, Tyler. Sands, Cole. Cotton, Jharel Sanchez, Aaron. Godoy, José Smith, Joe Contreras, Mark Kepler, Max Duffey, Tyler. | | Transferred to 60-day Injured List. Contract selected from Triple-A St. Paul. Activated to major league roster. Designated for release or assignment. Optioned to Triple-A St. Paul. Returned from ehab, reinstated from 15-day Injured List. Contract selected from Triple-A St. Paul. Optioned to Triple-A St. Paul. Placed on 10-day Injured List. Reinstated from Paternity List. Activated to major league roster. Designated for release or assignment. Recalled from Triple-A St. Paul. Cleared waivers, accepted assignment to Triple-A St. Paul. Cleared waivers, accepted assignment to Triple-A St. Paul. Claimed off waivers by PIT. Released. Optioned to Triple-A St. Paul. Reinstated from 10-day Injured List. Released. |

| DATE | | PLAYER | POS | TRANSACTION |
|--------------|----|----------------------------------|------|---|
| 8/23 | 25 | Buxton, Byron | 0F | Placed on 10-day Injured List. |
| | | Kirilloff, Alex | | Transferred to 60-day Injured List. |
| | | Sanchez, Aaron | | Contract selected from Triple-A St. Paul. |
| | | Hamilton, Caleb | | Recalled from Triple-A St. Paul. |
| 8/24 | | Sands, Cole | | Placed on 15-day Injured List. |
| | | Smeltzer, Devin | | Recalled from Triple-A St. Paul. |
| 8/26 | | Beckham, Tim | | Designated for release or assignment. |
| 0.100 | | Garlick, Kyle | | Returned from rehab, reinstated from 10-day Injured List. |
| 8/29 | | Smeltzer, Devin | | Optioned to Triple-A St. Paul. |
| 0.001 | | Moran, Jovani | | Recalled from Triple-A St. Paul. |
| 8/31 | | Davis, Austin | | Claimed off waivers from BOS. |
| 9/1 | | Larnach. Trevor | | Transferred to 60-day Injured List. |
| | | Davis, Austin | | Activated to major league roster. |
| 0./2 | | Hamilton, Billy | | Contract selected from Triple-A St. Paul. |
| 9/3 | | Moran, Jovani Mahle, Tyler | | Optioned to Triple-A St. Paul. |
| | | | | Reinstated from 15-day Injured List. |
| | | Jeffers, Ryan Polanco, Jorge | | Transferred to 60-day Injured List. Placed on 10-day Injured List. |
| | | Palacios, Jermaine | | Contract selected from Triple-A St. Paul. |
| 9/4 | | | | |
| 9/4 | | Mahle, Tyler Moran, Jovani | | Placed on 15-day Injured List. Recalled from Triple-A St. Paul. |
| 9/7 | | Jewell, Jake | | Designated for release or assignment. |
| 3/ / | | Varland, Louie | | Contract selected, recalled as 29th man. |
| 9/8 | 21 | Davis, Austin | I HP | Designated for release or assignment. |
| 3/0 | | Sands, Cole | | Returned from rehab, reinstated from 15-day Injured List. |
| 9/11 | | Sands, Cole | | Optioned to Triple-A St. Paul. |
| 3/11 | 17 | Archer, Chris | RHP | Placed on 15-day Injured List. |
| | 45 | Cotton, Jharel | RHP | Contract selected from Triple-A St. Paul. |
| | | Winder, Josh | | Recalled from Triple-A St. Paul. |
| | | Davis. Austin | | Released. |
| 9/16 | | Cotton, Jharel | | Designated for release or assignment. |
| | | Garlick, Kyle | | Placed on 10-day Injured List. |
| | 16 | Ober, Bailey | RHP | Returned from rehab, reinstated from 60-day Injured List. |
| | 55 | Contreras, Mark | 0F | Recalled from Triple-A St. Paul. |
| | 68 | Dobnak, Randy | RHP | Cleared outright waivers, accepted assignment to Triple-A. |
| 9/17 | | Varland, Louie | | Recalled as 29th man. |
| | | Kepler, Max | | Placed on 10-day Injured List. |
| | | Strotman, Drew | | Designated for release or assignment. |
| | | Wallner, Matt | | Contract selected from Triple-A St. Paul. |
| | | Megill, Trevor | | Placed on COVID Injured List. |
| | | Rodríguez, Dereck | | Contract selected from Triple-A St. Paul. |
| 9/18 | | Rodríguez, Dereck | | Optioned to Triple-A St. Paul. |
| | | Henriquez, Ronny | | Recalled from Triple-A St. Paul. |
| | | Cotton, Jharel | | Claimed off waivers by SF. |
| 9/19 | | Strotman, Drew | | Claimed off waivers by TEX. |
| 9/20 | | Rodríguez, Dereck | | Outrighted off the 40-man roster. |
| | | Gray, Sonny | | Placed on 15-day Injured List. |
| 0.000 | | Megill, Trevor | | Reinstated from COVID Injured List. |
| 9/23 | | Sanchez, Aaron | | Designated for release or assignment. |
| 0.00 | | Varland, Louie | | Recalled from Triple-A St. Paul. |
| 9/25 | | Sanchez, Aaron | | Outrighted to Triple-A St. Paul. |
| 9/27 | | León, Sandy | | Placed on 10-day Injured List. |
| 10/1 | | Jeffers, Ryan | | Returned from rehab, reinstated from 60-day Injured List. |
| 10/1 10/2 | 70 | Henriquez, Ronny | KHP | Optioned. |
| 10/2 | | León, Sandy | | Transferred to 60-day Injured List. |
| 10/2 | | Woods Richardson, Sin | | Contract selected. |
| 10/3 | | Garlick, Kyle | | Transferred to 60-day Injured List. |
| | | Megill, Trevor Sanchez, Aaron | | Placed on 15-day Injured List. Contract selected. |
| 10/5 | | Woods Richardson, Si | | Ontract selected. Optioned. |
| 10/0 | | Sands, Cole | | Recalled. |
| | 11 | Salids, Gule | ппг | Necalieu. |

NOTE: Includes transactions during 2022 regular season.

FINAL STANDINGS 2022

AMERICAN LEAGUE

| EAST DIVISION | WON | LOST | PCT. | GB | HOME | ROAD |
|-----------------------|------|------------|------|------|-------|-------|
| X-NEW YORK YANKEES | 99 | 63 | .611 | - | 57-24 | 42-39 |
| Y-TORONTO | 92 | 70 | .568 | 7.0 | 47-34 | 45-36 |
| Y-TAMPA BAY | 86 | 76 | .531 | 13.0 | 51-30 | 35-46 |
| BALTIMORE | 83 | 79 | .512 | 16.0 | 45-36 | 38-43 |
| BOSTON | 78 | 84 | .481 | 21.0 | 43-38 | 35-46 |
| CENTRAL DIVISION | WON | LOST | PCT. | GB | HOME | ROAD |
| X-CLEVELAND | 92 | 70 | .568 | - | 46-35 | 46-35 |
| CHICAGO WHITE SOX | 81 | 81 | .500 | 11.0 | 37-44 | 44-37 |
| MINNESOTA | 78 | 84 | .481 | 14.0 | 46-35 | 32-49 |
| DETROIT | 66 | 96 | .407 | 26.0 | 36-46 | 30-50 |
| KANSAS CITY | 65 | 97 | .401 | 27.0 | 39-42 | 26-55 |
| WEST DIVISION | WON | LOST | PCT. | GB | HOME | ROAD |
| X-HOUSTON | 106 | 56 | .654 | - | 55-26 | 51-30 |
| Y-SEATTLE | 90 | 72 | .556 | 16.0 | 46-35 | 44-37 |
| LOS ANGELES ANGELS | 73 | 89 | .451 | 33.0 | 40-41 | 33-48 |
| TEXAS | 68 | 94 | .420 | 38.0 | 34-47 | 34-47 |
| OAKLAND | 60 | 102 | .370 | 46.0 | 29-51 | 31-51 |
| | NATI | ONAL LEAGU | IE | | | |
| EAST DIVISION | WON | LOST | PCT. | GB | HOME | ROAD |
| X-ATLANTA | 101 | 61 | .623 | - | 55-26 | 46-35 |
| Y-NY METS | 101 | 61 | .623 | - | 54-27 | 47-34 |
| Y-PHILADELPHIA | 87 | 75 | .537 | 14.0 | 47-34 | 40-41 |
| MIAMI | 69 | 93 | .426 | 32.0 | 34-47 | 35-46 |
| WASHINGTON | 55 | 107 | .340 | 46.0 | 26-55 | 29-52 |
| CENTRAL DIVISION | WON | LOST | PCT. | GB | HOME | ROAD |
| X-ST. LOUIS | 93 | 69 | .574 | - | 53-28 | 40-41 |
| MILWAUKEE | 86 | 76 | .531 | 7.0 | 46-35 | 40-41 |
| CHICAGO CUBS | 74 | 88 | .457 | 19.0 | 37-44 | 37-44 |
| CINCINNATI | 62 | 100 | .383 | 31.0 | 33-48 | 29-52 |
| PITTSBURGH | 62 | 100 | .383 | 31.0 | 34-47 | 28-53 |
| WEST DIVISION | WON | LOST | PCT. | GB | HOME | ROAD |
| X-LOS ANGELES DODGERS | 111 | 51 | .685 | - | 57-24 | 54-27 |
| Y-SAN DIEGO | 89 | 73 | .549 | 22.0 | 44-37 | 45-36 |
| SAN FRANCISCO | 81 | 81 | .500 | 30.0 | 44-37 | 37-44 |
| ARIZONA | 74 | 88 | .457 | 37.0 | 40-41 | 34-47 |

X-DIVISION CHAMPION Y-WILD CARD

COLORADO

2022 POSTSEASON RESULTS

68

94

43.0

.420

41-40

AL WILD CARD SERIES (3 GM SERIES): Cleveland defeated Tampa Bay, 2-0
AL WILD CARD SERIES (3 GM SERIES): Seattle defeated Toronto, 2-0
NL WILD CARD SERIES (3 GM SERIES): Philadelphia defeated St. Louis, 2-0
NL WILD CARD SERIES (3 GM SERIES): San Diego defeated New York, 2-1
AL DIVISION SERIES (5 GM SERIES): New York defeated Cleveland, 3-2
AL DIVISION SERIES (5 GM SERIES): Houston defeated Seattle, 3-0
NL DIVISION SERIES (5 GM SERIES): Philadelphia defeated Atlanta, 3-1
NL DIVISION SERIES (5 GM SERIES): San Diego defeated Los Angeles, 3-1
AL CHAMPIONSHIP SERIES (7 GM SERIES): Houston defeated New York, 4-0
NL CHAMPIONSHIP SERIES (7 GM SERIES): Philadelphia defeated San Diego, 4-1
WORLD SERIES (7 GM SERIES): Houston defeated Philadelphia, 4-2

27-54

MISCELLANEOUS BATTING DATA 2022

| | 202 | 22 DE | SIGN | ATE | D HI | TTER | S | | | | |
|----------------|-----|-------|------|-----|------|------|----|-----|------|------|------|
| PLAYER | AB | Н | 2B | 3B | HR | RBI | BB | SO | AVG | OBP | SLG |
| Luis Arraez | 143 | 46 | 10 | 1 | 1 | 10 | 11 | 9 | .322 | .369 | .427 |
| Byron Buxton | 128 | 29 | 5 | 1 | 9 | 15 | 17 | 41 | .227 | .331 | .492 |
| Gary Sanchez | 123 | 27 | 10 | 0 | 5 | 21 | 13 | 46 | .220 | .314 | .423 |
| Jose Miranda | 75 | 28 | 7 | 0 | 1 | 10 | 5 | 14 | .373 | .434 | .507 |
| Trevor Larnach | 25 | 9 | 4 | 0 | 1 | 5 | 2 | 7 | .360 | .407 | .640 |
| Kyle Garlick | 20 | 5 | 0 | 0 | 1 | 6 | 2 | 6 | .250 | .304 | .400 |
| Ryan Jeffers | 20 | 3 | 0 | 0 | 0 | 1 | 2 | 8 | .150 | .227 | .150 |
| Carlos Correa | 16 | 2 | 0 | 0 | 1 | 2 | 3 | 6 | .125 | .300 | .313 |
| Gio Urshela | 16 | 2 | 0 | 0 | 0 | 1 | 1 | 1 | .125 | .176 | .125 |
| Jorge Polanco | 13 | 2 | 0 | 0 | 0 | 0 | 6 | 6 | .154 | .421 | .154 |
| Tim Beckham | 10 | 1 | 0 | 0 | 0 | 0 | 0 | 4 | .100 | .100 | .100 |
| Alex Kirilloff | 10 | 0 | 0 | 0 | 0 | 0 | 0 | 2 | .000 | .000 | .000 |
| Max Kepler | 8 | 3 | 1 | 0 | 0 | 3 | 1 | 1 | .375 | .444 | .500 |
| Miguel Sano | 6 | 0 | 0 | 0 | 0 | 0 | 0 | 4 | .000 | .000 | .000 |
| Matt Wallner | 3 | 1 | 0 | 0 | 0 | 0 | 0 | 0 | .333 | .500 | .333 |
| Nick Gordon | 1 | 0 | 0 | 0 | 0 | 0 | 0 | 1 | .000 | .000 | .000 |
| Billy Hamilton | 0 | 0 | 0 | 0 | 0 | 0 | 0 | 0 | - | - | - |
| Caleb Hamilton | 0 | 0 | 0 | 0 | 0 | 0 | 0 | 0 | - | - | - |
| TEAM | 617 | 158 | 37 | 2 | 19 | 74 | 63 | 156 | .256 | .336 | .415 |

| 2022 PINCH HITTERS | | | | | | | | | | | |
|--------------------|-----|----|----|----|----|-----|----|----|-------|-------|-------|
| PLAYER | AB | Н | 2B | 3B | HR | RBI | BB | SO | AVG | OBP | SLG |
| Kyle Garlick | 17 | 4 | 0 | 0 | 0 | 0 | 0 | 7 | .235 | .316 | .235 |
| Gilberto Celestino | 12 | 2 | 0 | 0 | 0 | 3 | 2 | 3 | .167 | .286 | .167 |
| Luis Arraez | 11 | 2 | 0 | 0 | 0 | 0 | 2 | 2 | .182 | .308 | .182 |
| Gary Sanchez | 9 | 1 | 0 | 0 | 0 | 1 | 2 | 2 | .111 | .273 | .111 |
| Max Kepler | 8 | 2 | 1 | 0 | 0 | 0 | 1 | 4 | .250 | .333 | .375 |
| Jake Cave | 7 | 1 | 0 | 1 | 0 | 1 | 0 | 2 | .143 | .143 | .429 |
| Tim Beckham | 5 | 0 | 0 | 0 | 0 | 0 | 0 | 3 | .000 | .000 | .000 |
| Byron Buxton | 5 | 0 | 0 | 0 | 0 | 0 | 0 | 4 | .000 | .000 | .000 |
| Ryan Jeffers | 4 | 2 | 0 | 0 | 0 | 3 | 0 | 0 | .500 | .500 | .500 |
| Jose Miranda | 4 | 1 | 0 | 0 | 0 | 0 | 0 | 0 | .250 | .250 | .250 |
| Mark Contreras | 3 | 0 | 0 | 0 | 0 | 0 | 0 | 1 | .000 | .250 | .000 |
| Nick Gordon | 3 | 0 | 0 | 0 | 0 | 0 | 3 | 2 | .000 | .500 | .000 |
| Trevor Larnach | 3 | 2 | 1 | 0 | 0 | 1 | 1 | 0 | .667 | .750 | 1.000 |
| Gio Urshela | 3 | 2 | 1 | 0 | 0 | 0 | 0 | 0 | .667 | .667 | 1.000 |
| Billy Hamilton | 2 | 0 | 0 | 0 | 0 | 0 | 0 | 1 | .000 | .000 | .000 |
| Caleb Hamilton | 2 | 0 | 0 | 0 | 0 | 0 | 0 | 2 | .000 | .000 | .000 |
| Alex Kirilloff | 2 | 0 | 0 | 0 | 0 | 0 | 0 | 1 | .000 | .000 | .000 |
| Jermaine Palacios | 2 | 0 | 0 | 0 | 0 | 0 | 0 | 0 | .000 | .000 | .000 |
| Carlos Correa | 1 | 1 | 0 | 0 | 0 | 1 | 1 | 0 | 1.000 | 1.000 | 1.000 |
| Matt Wallner | 1 | 0 | 0 | 0 | 0 | 0 | 0 | 0 | .000 | .000 | .000 |
| Jorge Polanco | 0 | 0 | 0 | 0 | 0 | 0 | 1 | 0 | - | 1.000 | - |
| TEAM | 104 | 90 | 3 | 1 | 0 | 10 | 13 | 34 | .192 | .306 | .240 |

| PLAYER | PINCH-HIT | S YEARS | PLAYER | PINCH-HITS | YEARS |
|-----------------|-----------|--------------------|--------------|------------|--------------|
| Randy Bush | 74 | 1982-93 (12) | Don Mincher | 25 | 1961-66 (6) |
| Chip Hale | 51 | 1989-96 (5) | Glenn Adams | 24 | 1977-81 (5) |
| Rich Reese | 42 | 1964-73 (10) | Bob Allison | 24 | 1961-70 (10) |
| Jose M. Morales | 36 | 1978-80 (3) | Steve Braun | 24 | 1971-76 (6) |
| Tony Oliva | 32 | 1962-76 (15) | Craig Kusick | 24 | 1973-79 (7) |
| Frank Kostro | 26 | 1964-65, 67-69 (5) | Rich Rollins | 24 | 1961-68 (8) |
| Denny Hocking | 25 | 1993-2003 (11) | Gene Larkin | 23 | 1987-93 (7) |

MISCELLANEOUS FIGURES 2022

| TWINS AT A | GLANCE IN 2022 |
|---|--|
| Record: 78-84 Home Record: 46-35 Road Record: 32-49 Record in series: 21-24-6 Record in home series: 14-8-4 Record in road series: 7-16-2 Series Openers: 25-26 Series Finales: 25-26 Rubber Games: 7-7 Sweeps/Swept: 8-7 April: 12-9 May: 18-12 June: 13-15 July: 10-12 August: 14-14 September/October: 11-22 Day Games: 33-34 Night Games: 45-50 vs. American League East: 18-16 vs. American League West: 13-19 vs. National League: 8-12 Games vs. LH Starter: 27-22 Games vs. RH Starter: 51-62 Twins score first: 62-28 Opponent scores first: 26-56 Come-from-behind wins: 19 | Leading after 7/8 inn: 67-7/68-3 Trailing after 7/8 inn: 5-66/5-70 Tied after 7/8 inn: 6-11/5-11 Extra-innings: 5-10 1-run games: 20-28 Twins out-hit opp: 64-14 Opp. out-hit Twins: 10-63 Twins/Opp. have = hits: 4-7 Run Differential: +12 (696-684) Twins get Quality Start: 26-9 Twins starter goes 6+ IP: 27-12 Most games over .500: 11, 5/24 Most games over .500: 5, 2x, last 9/27 Longest win-streak: 7, 4/21-28 Longest losing-streak: 6, 8/20-25 When Twins score 4+ 63-20 When Twins score 4+ 63-20 When Twins score 3- 15-64 Twins get 10+ hits: 43-21 Days in First Place 108 Days in Second Place 31 Days in Fourth Place 6 Days in Firth Place 4 Walk-Off WAL: 9/8 Shutouts W/L: 17/13 Complete Games: 0 |

| Come-nom-bennia wins: | 19 | • | | |
|--|----------------------|-----------------------|------------------|---------------------|
| | TWINS PACESET | TERS OF 2022 | | |
| BATTING | | | | |
| Average:Arraez, .316 | RBI: | Miranda, 66 | Walks: | Polanco, 64 |
| Runs:Arraez, 88 | Total Bases: | Correa, 244 | Strikeouts: | Sánchez, 136 |
| Hits:Arraez, 173 | Slugging Pct.: | Correa, .467 | Fewest SO: | Arraez, 43 (547 AB) |
| Bunt Hits:Jeffers, 2 | On-Base Pct.: | Arraez, .375 | GIDP: | Urshela, 21 |
| Singles:Arraez, 133 | Games: | . Arraez/Urshela, 144 | Fewest GIDP: | Buxton, 0 (340 AB) |
| Doubles:Arraez, 31 | At-Bats: | | Sacrifice Bunts: | Gordon, 3 |
| Triples:Gordon, 4 | Stolen Bases: | Buxton/Gordon, 6 | Sacrifice Flies: | Urshela, 7 |
| Home runs:Buxton 28 | SB Pct. : Gor | rdon, 60% (6-for-10) | Hit-by-Pitch: | .Gordon/Miranda, 10 |
| | PITC | HING | | |
| ERA:Gray, 3.08 | Shutouts: | None | Earned Runs: | Bundy, 76 |
| Wins:Ryan, 13 | Innings Pitched: | Bundy, 147.0 | Walks: | Archer, 48 |
| Win Percentage: Ryan, .619 (13-8) | Relief App.: | Thielbar, 67 | Intentional Walk | s:López, 4 |
| Losses:Archer/Dylan/Bundy, 8 | Games Finished: | | Strikeouts: | Ryan, 151 |
| Saves:Pagán, 9 | Hits: | Bundy, 151 | | Ryan, 10 |
| Games:Thielbar, 67 | BA Against: | | Wild Pitches: | Duran, 6 |
| Games Started:Bundy, 29 | Home Runs: | | | Thielbar, 2 |
| Complete Games:None | Runs: | | | Gray/Ryan, 2 |
| Hitting qualifications based on minimum of Pitching qualifications based on minimum of | | team games | | |

DID YOU Know?

...the longest home run ever hit by a Twin was estimated at 520 feet. Harmon Killebrew crushed the three-run blast off California righty Lew Burdette, which landed in the sixth row of the upper deck at Metropolitan Stadium on June 3, 1967. The ball cracked the seat, and was later painted orange to commemorate the event. The seat is now located in the Mall of America — the former site of "Met" Stadium — bolted to a wall in the amusement park, marking the height and position where the ball would have landed in the upper deck.

MORE WINS FOR THE TWINS.

OFFICIAL AIRLINE OF THE MINNESOTA TWINS.





MAJOR LEAGUE BASEBALL



Rob Manfred succeeded Bud Selig as Commissioner on January 25, 2015.

1271 Avenue of the Americas New York, NY 10020 (212) 931-7800 FAX: (212) 949-5654 www.MLB.com



OFFICE OF THE COMMISSIONER

EXECUTIVES

| Rob Manfred | |
|----------------------|--|
| Allan H. (Bud) Selig | |
| | |
| | |
| Dan Halem | Deputy Commissioner, Baseball Administration and Chief Legal Officer |
| Chris Marinak | |
| Tony Reagins | |
| Bob Starkey | |
| Karin Timpone | Executive Vice President, Chief Marketing Officer |
| Lara Pitaro Wisch | Executive Vice President & General Counsel |
| | |

COMMUNICATIONS (212) 931-7878: FAX (212) 949-5654

| (212) 931-7878; FAX (212) 9 |)49-5654 |
|--|-----------------------------|
| Chief Communications Officer: | Pat Courtney |
| Senior Vice President, Communications | Matt Bourne |
| Vice President, Communications | John Blundell, Mike Teevan |
| Vice President, Corporate Communications | Steve Arocho |
| Senior Director, Business Communications | Ileana Peña |
| Director, Communications | Donald Muller |
| Director, Business & Technology Communications | David Hochman |
| Senior Manager, Communications | Yolayna Alvarez |
| Senior Manager, Communications, Minor League Baseball | |
| Senior Coordinator, Corporate Communications | Abigayle Goodman |
| Senior Coordinator, Communications | Julie Lopez |
| Executive Assistant, Communications | |
| Official Historian | John Thorn |
| BROADCASTING | |
| Executive Vice President, Media and Business Development | Kenny Gersh |
| Senior Vice President, Broadcast Products & Services | Ryan Zander |
| Senior Vice President, Business Development and Global Media | Dominic Balsamo |
| Vice President, Broadcasting & Scheduling | Chuck Torres |
| Director, International Programming & Operations | Daryl Martins |
| Senior Manager, Broadcasting | Dewey Gong |
| Manager, Broadcasting and Scheduling | |
| LABOR RELATIONS | |
| Senior Vice President, Deputy General Counsel, Labor Relations | Patrick Houlihan |
| Vice President, Drug, Health & Safety Programs | Jon Coyles |
| Vice President & Deputy General Counsel | |
| Director, Drug, Health & Safety Programs | Lindsey Ingraham |
| Senior Counsel | Vanish Grover, Justin Wiley |
| Senior Coordinator, Drug, Health & Safety Programs | Isabel Caro |
| Coordinator, Drug, Health & Safety Programs | Mary Ney |
| | |

EAP, Latin America



BALTIMORE ORIOLES

333 West Camden Street, Baltimore, MD 21201 1-888-848-BIRD

April 4-7, 2016

July 1-3, 1966

4 Jersey St., Boston, MA 02215 (617) 226-6000

| TM | |
|--|--|
| | ole Park at Camden Yards (44,487), opened 1992 333-400-318 |
| Executive Vice President and General Field Manager Director, Public Relations | John Angelos ManagerMike EliasBrandon Hyde (5th season w/BAL)Jackie Harig slicationsNate Rowan |
| 2022 Record | 83-79, fourth place AL East |
| 2022 Twins vs. Baltimore 5/2 | 7/1BALW3-2 7/2BALW4-3 7/3BALL1-3 |

| Last Baltimore Sweep | at MIN | at BAL |
|------------------------|-----------------|--------------------|
| 4-Game | July 5-8, 2018 | August 20-23, 2015 |
| 3-Game | May 24-26, 2021 | April 20-21, 2019 |
| Last Millingsota Sweep | at wiin | al DAL |

September 7-9, 1999

August 22-25, 2011

| SERIE | S RESULT | S, LAST 20 | YEARS |
|-----------|----------|------------|---------|
| YEAR | HOME | ROAD | TOTALS |
| 2002 | 1-2 | 0-3 | 1-5 |
| 2003 | 2-1 | 2-2 | 4-3 |
| 2004 | 1-2 | 4-2 | 5-4 |
| 2005 | 2-1 | 1-2 | 3-3 |
| 2006 | 2-1 | 4-2 | 6-3 |
| 2007 | 3-0 | 4-0 | 7-0 |
| 2008 | 1-2 | 2-1 | 3-3 |
| 2009 | 2-1 | 0-2 | 2-3 |
| 2010 | 2-2 | 3-1 | 5-3 |
| 2011 | 0-4 | 2-2 | 2-6 |
| 2012 | 2-2 | 0-3 | 2-5 |
| 2013 | 1-2 | 2-1 | 3-3 |
| 2014 | 2-1 | 1-3 | 3-4 |
| 2015 | 3-0 | 4-0 | 7-0 |
| 2016 | 1-2 | 0-3 | 1-5 |
| 2017 | 2-2 | 3-0 | 5-2 |
| 2018 | 4-0 | 2-1 | 6-1 |
| 2019 | 3-0 | 3-0 | 6-0 |
| 2021 | 3-0 | 1-2 | 4-2 |
| 2022 | 2-1 | 2-2 | 4-3 |
| SINCE '61 | 166-157 | 143-180 | 309-337 |

| Won-Lost Record at Stadium | |
|---|--------|
| Metropolitan Stadium (1961-1981) | 68-77 |
| Metrodome (1982-2009) | 73-64 |
| Target Field (2010-present) | 25-16 |
| Memorial Stadium (1961-1991) | 88-117 |
| Oriole Park/Camden Yards (1992-present) | 55-63 |
| | |



3-Game

4-Game

BOSTON RED SOX

Won-Lost Record at Stadium

| Principal Owner John W. He Chairman Thomas C. Wer President/CEO Sam Kenn Chief Baseball Officer Chaim Blo Field Manager Alex Cora (5th season w/Bt |
|--|
| Chief Baseball Officer |
| |
| Field Manager Alex Cora (5th season w/R) |
| |
| Director, Baseball Communications and Media RelationsAbby Murg |
| Director, Baseball Communications and Media RelationsJustin Lo |

| 2022 Twins vs. Boston | |
|-----------------------|----------------|
| 4/15 at BOSW 8-4 | 8/29 BOSW4-2 |
| 4/16 at BOS L 0-4 | 8/30 BOSW 10-5 |
| 4/17 at BOS L 1-8 | 8/31 BOSL 5-6 |
| 4/18 at BOS W 8-3 | |

| Last Minnesota Sweep | at MIN | at BOS |
|----------------------|------------------|------------------|
| 3-Game | May 25-27, 2015 | June 13-15, 1994 |
| 4-Game | August 1-4, 1966 | July 18-21, 1991 |
| | | |
| Last Boston Sweep | at MIN | at BOS |
| 3-Game | May 17-19, 2013 | June 16-18, 2014 |

4-Game July 3-6, 2000 August 14-17, 1997

| SERIE | S RESULT | S, LAST 20 | YEARS |
|-----------|----------|------------|---------|
| YEAR | HOME | ROAD | TOTALS |
| 2002 | 2-1 | 1-2 | 3-3 |
| 2003 | 2-1 | 2-1 | 4-2 |
| 2004 | 2-1 | 2-1 | 4-2 |
| 2005 | 2-1 | 0-3 | 2-4 |
| 2006 | 3-0 | 2-1 | 5-1 |
| 2007 | 1-2 | | 3-4 |
| 2008 | 3-1 | 0-3 | 3-4 |
| 2009 | 2-2 | | 2-4 |
| 2010 | 2-1 | | 2-3 |
| 2011 | 1-2 | | 2-5 |
| 2012 | 0-3 | 3-1 | 3-4 |
| 2013 | | | 3-4 |
| 2014 | 2-1 | | 2-4 |
| 2015 | | | 5-2 |
| 2016 | 1-2 | | 3-4 |
| 2017 | 1-2 | | 2-5 |
| 2018 | | | 3-4 |
| 2019 | 1-2 | | 3-3 |
| 2021 | 1-3 | 1-2 | 2-5 |
| 2022 | 2-1 | 2-2 | 4-3 |
| SINCE '61 | 183-137 | 137-187 | 320-324 |

 Metropolitan Stadium (1961-1981)
 87-58

 Metrodome (1982-2009)
 80-58

 Target Field (2010-present)
 16-21

 Fenway Park (1961-present)
 137-187

S

CHICAGO WHITE SOX

333 West 35th St., Chicago, IL 60616 (312) 674-1000

2401 Ontario St., Cleveland, OH 44115

9/17 at CLE(1) L 1-5

9/17 at CLE(2) L 6-7

9/18 at CLE W 3-0

9/19 at CLE...... L 4-11

(216) 420-4200

| | .Guaranteed Rate Field (40,615), opened 1991330-400-335 |
|-------------------------------------|---|
| | Jerry Reinsdorf rRick Hahn |
| Field Manager | Pedro Grifol (1st season w/CWS) |
| Senior Director, Media Relations | Bob Beghtol |
| Assistant Director, Media Relations | Ray Garcia |

| 2022 Record | 81-81, second place AL Centra |
|--|--|
| 2022 Record U 2022 Twins vs. Chicago 4/22 | 9/2at CWSL3-4 9/3at CWSL0-13 9/4at CWSW5-1 9/27CWSW4-0 9/28CWSW8-4 9/29CWSW8-4 |
| 7/14 CWS L 2-12 7/15 CWS L 2-6 7/16 CWS W 6-3 7/17 CWS L 0-11 | 10/3 at CWS L 2-3 10/4 at CWS L 3-8 10/5 at CWS W 10-1 |

| Last Minnesota Sweep | at MIN | at CWS |
|----------------------|-------------------------|----------------------|
| 3-Game | April 22-24, 2022 | August 27-29, 2019 |
| 4-Game | Sept. 28-Sept. 30, 2018 | June 22-24, 1979 |
| Last Chicago Sweep | at MIN | at CWS |
| 3-Game | April 11-14, 2016 | June 29-July 1, 2021 |
| 4-Game | Never | June 6-9, 2008 |

| SERII | ES RESULT | S, LAST 20 | YEARS |
|-----------|-----------|------------|-----------|
| YEAR | HOME | ROAD | TOTALS |
| 2002 | 7-3 | 4-5 | 11-8 |
| 2003 | 7-2 | 3-7 | 10-9 |
| 2004 | 4-6 | 6-3 | 10-9 |
| 2005 | 3-6 | 4-5 | 7-11 |
| 2006 | 5-5 | 5-4 | 10-9 |
| 2007 | 5-4 | 4-5 | 9-9 |
| 2008 | 8-1 | 2-8 | 10-9 |
| 2009 | 7-2 | 5-4 | 12-6 |
| 2010 | 6-3 | 7-2 | 13-5 |
| 2011 | 3-6 | 6-3 | 9-9 |
| 2012 | 2-7 | 2-7 | 4-14 |
| 2013 | 5-5 | 6-3 | 11-8 |
| 2014 | 6-4 | 4-5 | 10-9 |
| 2015 | 8-2 | 5-4 | 13-6 |
| 2016 | 4-6 | 3-6 | 7-12 |
| 2017 | 6-3 | 6-4 | 12-7 |
| 2018 | 7-3 | 5-4 | 12-7 |
| 2019 | 6-3 | 7-3 | 13-6 |
| 2020 | 2-1 | 3-4 | 5-5 |
| 2021 | 4-5 | 2-8 | 6-13 |
| 2022 | 6-4 | 4-5 | 10-9 |
| SINCE '61 | 280-211-2 | 239-254-1 | 519-465-3 |

| Won-Lost Record at Stadium |
|---|
| Metropolitan Stadium (1961-1981)101-70-2 |
| Metrodome (1982-2009) 114-89 |
| Target Field (2010-present) |
| Comiskey Park (1961-1990)117-114 |
| Milwaukee County Stadium (1968-1969) 2-0 |
| Guaranteed Rate Field (1991-present)120-140-1 |



6/27 at CLE......... 11-1

6/28 at CLE(1) L 2-3

6/28 at CLE(2)W........ 6-0

6/29 at CLE...... L 6-7

CLEVELAND GUARDIANS

 Stadium (Capacity)...
 Progressive Field (34,830), opened 1994

 Dimensions (L-C-R)
 325-405-325

| Chairman & Chief Executive Officer | Paul J. Dolan |
|--|------------------------------------|
| President, Baseball Operations | Chris Antonetti |
| General Manager | Mike Chernoff |
| Field Manager | Terry Francona (11th season w/CLE) |
| Director, Baseball Information & Player Relation | ısBart Swain |
| Director, Communications & Player Relations | Court Berry-Tripp |
| Manager, Communications | Austin Controulis |
| | |

| Manager, Communications | Austin Controulis |
|--------------------------|-------------------------------|
| 2022 Record | 92-70, first place AL Central |
| 2022 Twins vs. Cleveland | |
| 5/13 CLEW 12-8 | 6/30 at CLE L 3-5 |
| 5/14 CLE L 2-3 | 9/9 CLE L 6-7 |
| 5/15 CLE | 9/10 CLE L 4-6 |
| 6/21 CLE L 5-6 | 9/11 CLE L 1-4 |
| 6/22 CLE L 10-11 | 9/16 at CLE L 3-4 |
| | |

| Last Minnesota Sweep | at MIN | at CLE |
|----------------------|----------------------|--------------------|
| 3-Game | September 9-11, 2022 | June 23-25, 2017 |
| 4-Game | June 7-10, 1991 | Never |
| Last Cleveland Sweep | at MIN | at CLE |
| 3-Game | September 9-11, 2022 | August 29-31, 2016 |
| 1_Cama | luno 16-19, 2017 | April 8_11 2002 |

| SERI | ES RESULTS | 5, LAST 20 | YEARS |
|-----------|------------|------------|-----------|
| YEAR | HOME | ROAD | TOTALS |
| 2002 | 7-2 | 4-6 | 11-8 |
| 2003 | 4-6 | 6-3 | 10-9 |
| 2004 | 7.0 | Г. Г. | 12-7 |
| 2005 | 5-4 | 4-6 | 9-10 |
| 2006 | 6-3 | 5-5 | 11-8 |
| 2007 | 2-7 | 2-7 | 4-14 |
| 2008 | 7-2 | 3-6 | 10-8 |
| 2009 | 6-3 | A E | 10-8 |
| 2010 | 6-3 | 6-3 | 12-6 |
| 2011 | 4-5 | 3-6 | 7-11 |
| 2012 | 6-3 | 6-3 | 12-6 |
| 2013 | 3-7 | | 6-13 |
| 2014 | 4-5 | | 8-11 |
| 2015 | 6-3 | C 1 | 12-7 |
| 2016 | 4-5 | 5-5 | 9-10 |
| 2017 | 1-9 | 6-3 | 7-12 |
| 2018 | 5-4 | 4-6 | 9-10 |
| 2019 | 4-6 | 5-4 | 9-10 |
| 2020 | 6-1 | 1-2 | 7-3 |
| 2021 | 5-4 | 6-4 | 11-8 |
| 2022 | 3-6 | 3-7 | 6-13 |
| SINCE '61 | 241-220-1 | 204-254 | 445-474-1 |

| Won-Lost Record at Stadium | |
|----------------------------------|-----------|
| Metropolitan Stadium (1961-198 | 1)75-70-1 |
| Metrodome (1982-2009) | 109-89 |
| Target Field (2010-present) | 56-60 |
| Hiram Bithorn Stadium (2018) | 1-1 |
| Cleveland Stadium (1961-1993). | 96-116 |
| Progressive Field (1994-present) | 108-138 |

到

DETROIT TIGERS

2100 Woodward Ave., Detroit, MI 48201 (313) 471-2000

P.O. Box 288, Houston, TX 77001-0288

(713) 259-8900

| Stadium (Capacity) | Comerica Park (41,083), opened 2000 |
|--------------------|-------------------------------------|
| Dimensions (L-C-R) | 342-412-330 |
| | |

| 2022 Twins vs. Detroit | |
|------------------------|-------------------|
| 4/26 DETW 5-4 | 6/2 at DET L 2-3 |
| 4/27 DETW 5-0 | 7/23 at DETW 8-4 |
| 4/28 DET | 7/24 at DETW 9-1 |
| 5/23 DET | 8/1 DET |
| 5/24 DETW 2-0 | 8/2 DET L 3-5 |
| 5/25 DET L 2-4 | 8/3 DET |
| 5/30 at DET L 5-7 | 9/30 at DETW 7-0 |
| 5/31 at DET (1)W 8-2 | 10/1 at DET L 2-3 |
| 5/31 at DET (2) L 0-4 | 10/2 at DET L 2-5 |
| 6/1 at DET L 0-5 | |

| Last Minnesota Sweep | at MIN | at DET |
|----------------------|-----------------------|-----------------------|
| 3-Game | April 26-28, 2022 | September 24-26, 2019 |
| 4-Game | July 8-11, 2021 | September 21-24, 2017 |
| Last Detroit Sweep | at MIN | at DET |
| 3-Game | September 20-22, 2016 | July 17-18, 2021 |
| 4-Game | Never | May 27-29, 1983 |

| SERII | ES RESULT | S, LAST 20 | YEARS |
|-----------|-----------|------------|-----------|
| YEAR | HOME | ROAD | TOTALS |
| 2002 | 9-1 | 5-3 | 14-4 |
| 2003 | 8-1 | 7-3 | 15-4 |
| 2004 | 5-5 | 7-2 | 12-7 |
| 2005 | 7-2 | 4-6 | 11-8 |
| 2006 | 6-4 | 2.7 | 8-11 |
| 2007 | 1-8 | 5-4 | 6-12 |
| 2008 | 6-3 | 5-4 | 11-7 |
| 2009 | 8-2 | 4-5 | 12-7 |
| 2010 | 7-2 | 2-7 | 9-9 |
| 2011 | 2-7 | 2-7 | 4-14 |
| 2012 | 2-7 | 6-3 | 8-10 |
| 2013 | 4-5 | 4-6 | 8-11 |
| 2014 | 5-4 | 5-5 | 10-9 |
| 2015 | 5-5 | | 8-11 |
| 2016 | 0-9 | 4-6 | 4-15 |
| 2017 | 4-5 | 7-3 | 11-8 |
| 2018 | 7-3 | 5-4 | 12-7 |
| 2019 | 6-3 | 8-2 | 14-5 |
| 2020 | 6-1* | 0-3 | 6-4 |
| 2021 | 7-3 | 4-5 | 11-8 |
| 2022 | 7-2 | 4-6 | 11-8 |
| SINCE '61 | 257-206* | | 486-435-1 |

*Home record includes 1-0 as visiting team in home ballpark...Twins were visitors as part of doubleheader

Won-Lost Record at Stadium

| Metropolitan Stadium (1961-1981 |) 81-67 |
|---------------------------------|-----------|
| Metrodome (1982-2009) | 114-83 |
| Target Field (2010-present) | 62-56 |
| Tiger Stadium (1961-1999) | 127-125-1 |
| Comerica Park (2000-present) | 102-104 |



HOUSTON ASTROS

| | Minute Maid Park (41,168), opened 2000 315-409-326 |
|---------------|---|
| | Jim Crane Dana Brown |
| Field Manager | Dusty Baker (4th season w/HOU) Gene Dias |
| | Steve Grande |

| , | | | | | | | | | |
|-------------|---------|-------|---------|---------|---|-------|--------|-------|-------|
| 2022 Record | 106-56, | first | place A | AL West | & | World | Series | Chami | oions |

2022 Twins vs. Houston

| 5/10 HOUL 0-5 | 8/23 at HOU L 2-4 |
|-----------------|-------------------|
| 5/11 HOU L 3-11 | 8/24 at HOU L 3-5 |
| 5/12 HOU L 0-5 | 8/25 at HOU L 3-6 |

| Last Minnesota Sweep 3-Game | at MIN August 2-4, 2013 | at HOU Never |
|--------------------------------|-----------------------------------|--------------------|
| 4-Game | Never | Never |
| Last Houston Sweep | at MIN | at HOU |
| 3-Game | May 10-12, 2022 | August 23-25, 2022 |

| ALL-TIME SERIES RESULTS | | | | |
|-------------------------|-------|-------|--------|--|
| YEAR | HOME | ROAD | TOTALS | |
| 1997 | | 2-1 | 2-1 | |
| 1998 | | 1-1 | 1-1 | |
| 1999 | 1-2 | | 1-2 | |
| 2000 | | 2-1 | 2-1 | |
| 2001 | 2-1 | | 2-1 | |
| 2006 | | 2-1 | 2-1 | |
| 2009 | 1-2 | | 1-2 | |
| 2013 | 3-0 | 2-1 | 5-1 | |
| 2014 | 1-2 | 2-1 | 3-3 | |
| 2015 | 2-1 | 1-2 | 3-3 | |
| 2016 | 1-3 | 1-2 | 2-5 | |
| 2017 | 0-3 | 1-2 | 1-5 | |
| 2018 | 2-1 | 0-3 | 2-4 | |
| 2019 | 3-1 | 1-2 | 4-3 | |
| 2021 | 1-2 | 3-1 | 4-3 | |
| 2022 | 0-3 | 0-3 | 0-6 | |
| ALL-TIME | 17-21 | 18-21 | 35-42 | |

| Won-Lost Record at Stadium | |
|---------------------------------|-------|
| Metrodome (1999-2009) | 4-5 |
| Target Field (2013-present) | 13-16 |
| Astrodome (1997-1999) | 5-3 |
| Minute Maid Park (2000-present) | 15-19 |



KANSAS CITY ROYALS

One Royal Way, Kansas City, MO 64129 (816) 921-8000

| | Kauffman Stadium (37,903), opened 1973 330-410-330 |
|--|---|
| Executive Vice President/General Manage Field ManagerVice President, Communications | John Sherman I.J. Picollo Matt Quatraro (1st season w/KC) Sam Mellinger Nick Kappel |

| 2022 Record | 65-97, fifth place AL Cen |
|----------------------------|---------------------------|
| 2022 Twins vs. Kansas City | |
| 4/19 at KC L 3-4 | 8/15 KC |
| 4/20 at KC L 0-2 | 8/16 KC |
| 4/21 at KC | 8/17 KCW 4-0 |
| 5/20 at KCW 6-4 | 9/13 KCW 6-3 |
| 5/21 at KC | 9/14 KCW 4-0 |
| 5/22 at KC | 9/15 KC |
| 5/26 KC L 2-3 | 9/20 at KC L 4-5 |
| 5/27 KC | 9/21 at KC L 2-5 |
| 5/28 KCL 3-7 | 9/22 at KC L 1-4 |
| 5/29 KC | |

| Last Minnesota Sweep | at MIN | at KC |
|----------------------|-----------------------|-----------------|
| 3-Game | September 13-15, 2022 | May 20-22, 2022 |
| 4-Game | June 29-July 2, 1970 | June 2-5, 2011 |

| Last Kansas City Sweep | at MIN | at KC |
|------------------------|-------------------|-----------------------|
| 3-Game | October 2-4, 2015 | September 20-22, 2022 |
| 4-Game | May 7-10, 1999 | August 18-21, 2016 |

| SERIES RESULTS, LAST 20 YEARS | | | | |
|-------------------------------|---------|---------|---------|--|
| YEAR | HOME | ROAD | TOTALS | |
| 2002 | 6-3 | 8-2 | 14-5 | |
| 2003 | 5-5 | 3-6 | 8-11 | |
| 2004 | 8-1 | 4-6 | 12-7 | |
| 2005 | 6-3 | 7-3 | 13-6 | |
| 2006 | 5-4 | 7-3 | 12-7 | |
| 2007 | 5-4 | 4-5 | 9-9 | |
| 2008 | 5-4 | 7-2 | 12-6 | |
| 2009 | 5-4 | 7-2 | 12-6 | |
| 2010 | 7-2 | 6-3 | 13-5 | |
| 2011 | 6-3 | 4-5 | 10-8 | |
| 2012 | 5-4 | 6-3 | 11-7 | |
| 2013 | 2-8 | 2-7 | 4-15 | |
| 2014 | 5-5 | 3-6 | 8-11 | |
| 2015 | 2-7 | 5-5 | 7-12 | |
| 2016 | 3-6 | 1-9 | 4-15 | |
| 2017 | 6-3 | 5-5 | 11-8 | |
| 2018 | 7-2 | 2-8 | 9-10 | |
| 2019 | 8-2 | 6-3 | 14-5 | |
| 2020 | 3-1 | 2-4 | 5-5 | |
| 2021 | 4-5 | 5-5 | 9-10 | |
| 2022 | 8-2 | 4-5 | 12-7 | |
| SINCE '61 | 238-187 | 206-226 | 444-413 | |

| Won-Lost Record at Stadium | |
|----------------------------------|---------|
| Metropolitan Stadium (1969-1981) | 59-47 |
| Metrodome (1982-2009) | 113-90 |
| Target Field (2010-present) | 66-50 |
| Municipal Stadium (1969-1972) | |
| Kauffman Stadium (1973-present) | 189-207 |



LOS ANGELES ANGELS

| Stadium (Capacity) | 2000 Gene Autr | y Way, Anaheim, CA 92806 (714) 940-2000 um (45,603), opened 1966 |
|--|-------------------------------|--|
| | | |
| President General Manager Field Manager Senior Director, Communicat | Phil ions. | John Carpino Perry Minasian Nevin (2nd season w/LAA) Adam Chodzko |
| 2022 Record | | 73-89, third place AL West |
| 2022 Twins vs. Los Angeles 8/12 at LAA | 3-5 9/24 LAA | L2-4 W8-4 L3-10 |
| Last Minnesota Sweep | at MIN | at LAA |
| 3-Game | April 15-17, 2016 | May 20-23, 2019 |
| 4-Game | September 27-30, 1993 | September 22-25, 1988 |
| | at MIN July 31-August 2, 2009 | |

September 4-7, 2014

| SERI | ES RESULT! | S, LAST 20 | YEARS |
|-----------|------------|------------|---------|
| YEAR | HOME | ROAD | TOTALS |
| 2002 | 3-3 | 2-1 | 5-4 |
| 2003 | 2-1 | 2-4 | 4-5 |
| 2004 | 3-3 | 1-2 | 4-5 |
| 2005 | 3-4 | 1-2 | 4-6 |
| 2006 | 1-2 | 1-2 | 2-4 |
| 2007 | 2-1 | 1-5 | 3-6 |
| 2008 | 1-3 | 2-2 | 3-5 |
| 2009 | 3-3 | 1-3 | 4-6 |
| 2010 | 2-1 | 3-1 | 5-2 |
| 2011 | 1-2 | 2-4 | 3-6 |
| 2012 | 3-3 | 0-3 | 3-6 |
| 2013 | 3-0 | 2-1 | 5-1 |
| 2014 | 0-4 | 0-3 | 0-7 |
| 2015 | 1-3 | 1-2 | 2-5 |
| 2016 | 3-0 | 1-2 | 4-2 |
| 2017 | 2-1 | 3-1 | 5-2 |
| 2018 | 1-2 | 2-2 | 3-4 |
| 2019 | 2-1 | 3-0 | 5-1 |
| 2021 | 1-3 | 1-2 | 2-5 |
| 2022 | 1-2 | 1-2 | 2-4 |
| SINCE '61 | 178-193 | 176-191 | 354-384 |

| Won-Lost Record at Stadium | |
|----------------------------------|---------|
| Metropolitan Stadium (1961-1981) | 83-89 |
| Metrodome (1982-2009) | 75-82 |
| Target Field (2010-present) | 20-22 |
| Wrigley Field (1961) | 4-5 |
| Dodger Stadium (1962-1965) | 19-17 |
| Angel Stadium (1966-present) | 153-169 |



NEW YORK YANKEES

One East 161st St., Bronx, NY 10451 (718) 293-4300

| | Yankee Stadium (46,537), opened 2009 318-408-314 | |
|--------------------------------------|--|--|
| Managing General Partner/Chairperson | | |
| 2022 Record | 99-63, first place AL East | |
| 2022 Twins vs. New York 6/7 | 9/5 at NYY L 2-5 9/6 at NYY L 4-5 9/7 at NYY L 1-7 9/8 at NYY W 4-3 | |

| Last Minnesota Sweep 3-Game | at MIN September 6-8, 1991 | at NYY August 9-11, 1968 |
|--------------------------------|-------------------------------|------------------------------------|
| 4-Game | July 3-5, 1967 | Never |
| Last New York Sweep | at MIN | at NYY |
| 3-Game | July 7-9, 2009 | August 19-21, 2021 |
| 4-Game | July 1-4, 2013 | April 23-26, 2018 |

| SERIES RESULTS, LAST 20 YEARS | | | |
|-------------------------------|---------|-----------|-----------|
| YEAR | HOME | ROAD | TOTALS |
| 2002 | 0-3 | 0-3 | 0-6 |
| 2003 | 0-4 | 0-3 | 0-7 |
| 2004 | 2-1 | 0-3 | 2-4 |
| 2005 | 2-1 | 1-2 | 3-3 |
| 2006 | 2-1 | 1-2 | 3-3 |
| 2007 | 1-2 | 1-3 | 2-5 |
| 2008 | 4-3 | 0-3 | 4-6 |
| 2009 | 0-3 | 0-4 | 0-7 |
| 2010 | 1-2 | 1-2 | 2-4 |
| 2011 | 1-3 | 1-3 | 2-6 |
| 2012 | 1-2 | 2-2 | 3-4 |
| 2013 | 0-4 | 2-1 | 2-5 |
| 2014 | 1-3 | 2-1 | 3-4 |
| 2015 | 1-2 | 0-3 | 1-5 |
| 2016 | 1-3 | 1-2 | 2-5 |
| 2017 | 2-1 | 0-3 | 2-4 |
| 2018 | 2-1 | 0-4 | 2-5 |
| 2019 | 1-2 | 1-2 | 2-4 |
| 2021 | 1-2 | 0-4 | 1-6 |
| 2022 | 1-2 | 1-3 | 2-5 |
| SINCE '61 | 146-181 | 118-200-1 | 264-381-1 |

| Won-Lost Record at Stadium | |
|----------------------------------|-------|
| Metropolitan Stadium (1961-1981) | 69-77 |
| Metrodome (1982-2009) | 64-77 |
| Target Field (2010-present) | |
| Yankee Stadium I (1961-73;76-08) | |
| Shea Stadium (1974-1975) | |
| Yankee Stadium II (2009-present) | 11-34 |



OAKLAND ATHLETICS

| Owner/Managing Partner | John Fisher |
|--|--------------------------------|
| President | Dave Kaval |
| Senior Advisor to the Managing Partner | Billy Beane |
| General Manager | David Forst |
| Field Manager | Mark Kotsay (2nd season w/OAK) |
| Director, Baseball Communications | Mark Ling |
| Manager, Baseball Information | Mike Selleck |
| Manager, Baseball Communications | Olivia Hummer |

| 2022 Record | 102, 5th | place A | L West |
|--------------------|----------|---------|--------|
| | | | |

| 2022 Twins vs. Oakland | |
|------------------------|-------------------|
| 5/6 OAK | 5/16 at OAKW 3-1 |
| 5/7 0AK | 5/17 at OAK L 2-5 |
| 5/8 OAK | 5/18 at OAKW 14-4 |

| Last Minnesota Sweep | at MIN | at OAK |
|------------------------------|-----------------------------------|------------------------------------|
| 3-Game | May 6-8, 2022 | July 18-20, 1997 |
| 4-Game | July 12-15, 2007 | August 13-15, 1993 |
| | | |
| Last Oakland Sweep | at MIN | at OAK |
| Last Oakland Sweep 3-Game | at MIN April 7-10, 2014 | at OAK April 20-21, 2021 |

| SERIE | S RESULT | S, LAST 20 | YEARS |
|-------------|--------------|----------------|---------|
| YEAR | HOME | ROAD | TOTALS |
| 2002 | 1-2 | 2-4 | 3-6 |
| 2003 | 6-0 | 2-1 | 8-1 |
| 2004 | 1-3 | 1-2 | 2-5 |
| 2005 | 1-3 | 3-3 | 4-6 |
| 2006 | 5-1 | 1-3 | 6-4 |
| 2007 | 4-0 | 1-2 | 5-2 |
| 2008 | 2-1 | 3-4 | 5-5 |
| 2009 | 1-2 | 3-4 | 4-6 |
| 2010 | 4-2 | 2-1 | 6-3 |
| 2011 | 1-2 | 3-2 | 4-4 |
| 2012 | 3-3 | 1-2 | 4-5 |
| 2013 | 1-2 | 0-4 | 1-6 |
| 2014 | 0-3 | 1-3 | 1-6 |
| 2015 | 3-1 | 1-2 | 4-3 |
| 2016 | 2-1 | 0-3 | 2-4 |
| 2017 | 2-1 | 1-2 | 3-3 |
| 2018 | 1-3 | 1-2 | 2-5 |
| 2019 | 2-2 | 1-2 | 3-4 |
| 2021 | 1-2 | 0-3 | 1-5 |
| 2022 | 3-0 | 2-1 | 5-1 |
| SINCE '68* | 178-139 | 133-176 | 311-315 |
| *excludes 1 | 961-1967 vs. | Kansas City At | hletics |

| Won-Lost Record at Stadium | |
|----------------------------------|---------|
| Metropolitan Stadium (1968-1981) | 69-46 |
| Metrodome (1982-2009) | 86-71 |
| Target Field (2010-present) | 23-22 |
| Oakland Coliseum (1968-present) | 133-176 |

EARLY STATES

SEATTLE MARINERS

1250 First Avenue South, Seattle, WA 98134 Mailing Address: P.O. Box 4100, Seattle, WA 98194 (206) 346-4000

April 25-28, 1991 Never

September 13-15, 1996 May 25-27, 2018

May 29-June 1, 2003 Never

One Tropicana Drive, St. Petersburg, FL 33705

at SEA

July 8-11, 2013

| | | -Mobile Park (47,480), opened 1999 331-401-326 |
|---|------------------------|---|
| President, Baseball Operation Executive Vice President & Ge Field Manager | ns neral Manager | John Stanton Jerry Dipoto Justin HollanderScott Servais (8th season w/SEA)Tim Hevly |
| 2022 Record | | 90-72, second place AL West |
| 2022 Twins vs. Seattle 4/8 SEA L 4/9 SEA L 4/10 SEA W 4/11 SEA W | .3-4 6/14 10-4 6/15 | at SEAW3-2 at SEAL0-5 at SEAW5-0 |
| Last Minnesota Sweep | | at SEA |

| SERII | ES RESULT | S, LAST 20 | YEARS |
|-----------|-----------|------------|-----------|
| YEAR | HOME | ROAD | TOTALS |
| 2002 | 2-1 | 3-3 | 5-4 |
| 2003 | 1-5 | 2-1 | 3-6 |
| 2004 | 3-0 | 2-4 | 5-4 |
| 2005 | 3-1 | 3-3 | 6-4 |
| 2006 | 4-1 | 1-2 | 5-3 |
| 2007 | 1-2 | 5-1 | 6-3 |
| 2008 | 3-0 | 2-4 | 5-4 |
| 2009 | 4-3 | 1-2 | 5-5 |
| 2010 | 3-0 | 3-4 | 6-4 |
| 2011 | 2-4 | 1-1 | 3-5 |
| 2012 | 1-3 | 1-5 | 2-8 |
| 2013 | 2-1 | 2-2 | 4-3 |
| 2014 | 2-1 | 3-1 | 5-2 |
| 2015 | 2-2 | 2-1 | 4-3 |
| 2016 | 1-2 | 3-0 | 4-2 |
| 2017 | 2-2 | 1-2 | 3-4 |
| 2018 | 1-2 | 0-3 | 1-5 |
| 2019 | 2-1 | 3-1 | 5-2 |
| 2021 | 1-2 | 1-2 | 2-4 |
| 2022 | 2-2 | 2-1 | 4-3 |
| SINCE '61 | 124-111-1 | 104-128 | 228-239-1 |



4-Game

Last Seattle Sweep

3-Game

4-Game

TAMPA BAY RAYS

| | | (727) 825-3242 |
|---|---------------------------------|---|
| | | Tropicana Field (25,025), opened 1990 315-404-322 |
| Presidents President, Baseball Operat Senior Vice President Base Field Manager | ionseball Operations, (| Stuart Sternberg Brian Auld & Matt Silverman Erik Neander General Manager Peter Bendix Kevin Cash (9th season w/TB) Information Jason Wallace |
| 2022 Record | 86- | 76, third place AL East (Wild Card Series) |
| 2022 Twins vs. Tampa Bay 4/29 at TB L 4/30 at TB W 5/1 at TB W | 9-1 | 6/10 TB W 9-4 6/11 TB W 6-5 6/12 TB L 0-6 |
| | July 1-3, 2005 | at TB May 6-8, 2005 06 Never |
| Last Tampa Bay Sweep 3-Game | at MIN July 18-20, 20 | at TB 14 April 20-22, 2018 |

| SERIE | S RESULT | S, LAST 20 | YEARS |
|----------|----------|------------|--------|
| YEAR | HOME | ROAD | TOTALS |
| 2002 | 4-0 | 1-2 | 5-2 |
| 2003 | 3-0 | 3-0 | 6-0 |
| 2004 | 3-3 | 1-2 | 4-5 |
| 2005 | 3-0 | 3-0 | 6-0 |
| 2006 | 4-0 | 2-1 | 6-1 |
| 2007 | 2-2 | 1-2 | 3-4 |
| 2008 | 1-1 | 2-2 | 3-3 |
| 2009 | 2-1 | 1-2 | 3-3 |
| 2010 | 1-3 | 2-2 | 3-5 |
| 2011 | 2-4 | 1-3 | 3-7 |
| 2012 | 0-3 | 1-2 | 1-5 |
| 2013 | 1-2 | 0-4 | 1-6 |
| 2014 | 0-3 | 2-1 | 2-4 |
| 2015 | 2-1 | 2-1 | 4-2 |
| 2016 | 1-3 | 2-1 | 3-4 |
| 2017 | 1-2 | 1-2 | 2-4 |
| 2018 | 3-1 | 0-3 | 3-4 |
| 2019 | 2-1 | 3-1 | 5-2 |
| 2021 | 2-1 | 1-2 | 3-3 |
| 2022 | 2-1 | 2-1 | 4-2 |
| ALL-TIME | 48-42 | 39-45 | 87-87 |

| Won-Lost Record at Stadium | |
|--------------------------------|-------|
| Metrodome (1998-2009) | 31-17 |
| Target Field (2010-present) | 17-25 |
| Tropicana Field (1998-present) | 39-45 |

4-Game

Stadium (Capacity).....

Last Minnesota Sweep

TEXAS RANGERS

734 Stadium Drive, Arlington, TX 76011 (817) 533-1972

......Globe Life Field (40,518), opened 2020

| Dimensions (L-C-R) | 329-407-326 |
|---|--|
| Managing Partner and Majority Owner Executive Committee Executive Vice President and General Manager Field Manager Vice President, Baseball Communications Director, Baseball Communications | Bob Simpson Chris Young Bruce Bochy (1st season w/TEX) Rich Rice |

| 2022 Record | 68-94. | fourth | place AL West |
|-------------|--------|--------|---------------|
| | | | |

| 2022 Twins vs. Texas | |
|----------------------|----------------|
| 7/8 at TEX L 5-6 | 8/19 TEX |
| 7/9 at TEX L 7-9 | 8/20 TEX L 3-4 |
| 7/10 at TEXW 6-5 | 8/21 TEX L 0-7 |
| | 8/22 TEX L 1-2 |

| 3-Game | September 3-5, 2010 | June 18-20, 2021 |
|------------------|---------------------|--------------------|
| 4-Game | Never | August 15-18, 2019 |
| | | _ |
| Last Texas Sweep | at MIN | at TEX |
| 3-Game | April 13-15, 2012 | July 8-10, 2003 |
| 4-Game | April 22-25, 1999 | June 26-28, 1987 |

| SERIE | S RESULT | S, LAST 20 | YEARS |
|-------------|----------|--------------------------|---------|
| YEAR | HOME | ROAD | TOTALS |
| 2002 | 4-2 | 2-1 | 6-3 |
| 2003 | 3-0 | 2-4 | 5-4 |
| 2004 | 3-0 | 2-2 | 5-2 |
| 2005 | 2-4 | 1-2 | 3-6 |
| 2006 | 1-2 | 3-3 | 4-5 |
| 2007 | 5-1 | 2-1 | 7-2 |
| 2008 | 4-3 | 1-2 | 5-5 |
| 2009 | 2-1 | 4-3 | 6-4 |
| 2010 | 6-0 | 1-3 | 7-3 |
| 2011 | 3-1 | 2-2 | 5-3 |
| 2012 | 0-3 | 2-5 | 2-8 |
| 2013 | 2-2 | 2-1 | 4-3 |
| 2014 | 1-3 | 1-2 | 2-5 |
| 2015 | 2-1 | | 3-3 |
| 2016 | 2-1 | 3-1 | 5-2 |
| 2017 | 2-2 | 2-1 | 4-3 |
| 2018 | 1-2 | 1-2 | 1-2 |
| 2019 | 2-1 | 4-0 | 6-1 |
| 2021 | 1-3 | 3-0 | 4-3 |
| 2022 | 1-3 | 1-2 | 2-5 |
| *eveludes 1 | 150-129 | 132-153 Washington Sc | 282-282 |

*excludes 1961-1971 vs. Washington Senators

Won-Lost Record at Stadium Metropolitan Stadium (1972-1981) 42-37 Metrodome (1982-2009) 85-70 Target Field (2010-present)......23-22 Arlington Stadium (1972-1993)......71-86 Globe Life Park in Arlington (1994-2019)...... 57-65 Globe Life Field (2021-present)......4-2



TORONTO BLUE JAYS

at TEX

(416) 341-1000

......Rogers Centre (41,500), opened 1989 Stadium (Capacity)...... Chairman, Toronto Blue Jays Edward Rogers Vice Chairman, Rogers Communications Inc......Phil Lind President & Chief Executive Officer..... Executive Vice President, Baseball Operations/General Manager.....Ross Atkins Field ManagerJohn Schneider (2nd season w/TOR) Vice President, CommunicationsAndrea Goldstein 2022 Twins vs. Toronto

| 6/3 at TOR W | 8-12 8/5 8-6 8/6 | TORL3-9 TORW6-5 TORW7-3 TORL2-3 |
|--|---------------------|--|
| Last Minnesota Sweep 3-Game 4-Game | | |
| Last Toronto Sweep 3-Game 4-Game | | |

| SERIE | S RESULT | S, LAST 20 | YEARS |
|----------|----------|------------|---------|
| YEAR | HOME | ROAD | TOTALS |
| 2002 | 3-0 | 3-1 | 6-1 |
| 2003 | 0-3 | 3-0 | 3-3 |
| 2004 | 2-1 | 2-1 | 4-2 |
| 2005 | 2-1 | 2-1 | 4-2 |
| 2006 | 1-3 | 1-2 | 2-5 |
| 2007 | 4-3 | 0-3 | 4-6 |
| 2008 | 0-3 | 0-3 | 0-6 |
| 2009 | 1-3 | 2-2 | 3-5 |
| 2010 | 1-3 | 2-3 | 3-6 |
| 2011 | 0-3 | 1-2 | 1-5 |
| 2012 | 2-2 | 0-3 | 2-5 |
| 2013 | 0-3 | 1-2 | 1-5 |
| 2014 | 2-1 | 2-1 | 4-2 |
| 2015 | 2-1 | 0-4 | 2-5 |
| 2016 | 1-3 | 0-3 | 1-6 |
| 2017 | 2-2 | 2-1 | 4-3 |
| 2018 | 1-2 | 3-0 | 4-2 |
| 2019 | 1-3 | 3-0 | 4-3 |
| 2021 | 2-2 | 1-2 | 3-4 |
| 2022 | 2-2 | 2-1 | 4-3 |
| ALL-TIME | 98-111 | 82-119 | 180-230 |

| Won-Lost Record at Stadium | |
|------------------------------------|-------|
| Metropolitan Stadium (1961-1981) | 20-5 |
| Metrodome (1982-2009) | 62-79 |
| Target Field (2010-present) | 16-27 |
| Exhibition Stadium (1977-May 1989) | 30-40 |
| Rogers Centre (June 1989-present) | 52-79 |



ARIZONA DIAMONDBACKS

Never May 20-22, 2011

401 East Jefferson St., Phoenix, AZ 85004 (602) 462-6500

| Stadium (Capacity) | |
|---|--|
| Managing General Partner. President & Chief Executive Officer Executive Vice President & General Manager Field Manager Vice President, Communications Manager, Player & Media Relations | Derrick HallMike HazenTorey Lovullo (7th season w/ARI)Casey Wilcox |

| 2022 Record | 74-88, | fourth | place NL West | |
|-------------|--------|--------|---------------|--|
|-------------|--------|--------|---------------|--|

| Last Arizona Sweep | at MIN | at ARI |
|-------------------------------|--------------------|--------|
| 3-Game | August 18-20, 2017 | Never |
| 2-Game | | Never |
| Last Minnesota Sweep | at MIN | at ARI |
| 6/18 at ARIW 6/19 at ARI L | | |
| 6/17 at ARI L | | |
| 2022 Twins vs. Arizona | | |

| ALL-TIME SERIES RESULTS | | | |
|-------------------------|------|------|--------|
| YEAR | HOME | ROAD | TOTALS |
| 2003 | 1-2 | | 1-2 |
| 2004 | | 2-1 | 2-1 |
| 2005 | | 2-1 | 2-1 |
| 2008 | 3-0 | | 3-0 |
| 2011 | | 0-3 | 0-3 |
| 2014 | 2-1 | | 2-1 |
| 2017 | 3-0 | | 3-0 |
| 2022 | | 1-2 | 1-2 |
| ALL-TIME | 9-3 | 5-7 | 14-10 |

| Won-Lost Record at Stadium | |
|-----------------------------|-----|
| Metrodome (2003-2008) | 4-2 |
| Target Field (2014-present) | 5-1 |
| Chase Field (2004-present) | 5-7 |



ATLANTA BRAVES

755 Battery Avenue, SE, Atlanta, GA 30339-3017 (404) 614-1463

| Stadium (Capacity) | |
|---|---|
| Chairman President and CEO, Atlanta Braves President, Baseball Operations and General Mana Field Manager Vice President, Communications Director, Baseball Communications. Manager, Baseball Communications | Derék Schiller Iger Alex Anthopoulos Brian Snitker (8th season w/ATL) Beth Marshall Jonathan Kerber |

| 2022 Record | 101-61 | , first place NL East |
|-------------|--------|-----------------------|
|-------------|--------|-----------------------|

| 201 | 9 Twins vs. A | tlanta | |
|------|---------------|--------|-------|
| 8/5. | ATL | W | 5-3 |
| 8/6 | ATL | L | .7-12 |
| 8/7 | ATL | L | .7-11 |

| Last Minnesota Sweep | at MIN | at ATL |
|--|--|---|
| 2-Game | Never | August 16-17, 2016 |
| 3-Game | June 12-14, 2007 | Never |
| Last Atlanta Sweep 2-Game 3-Game | at MIN July 26-27, 2016 Never | at ATL Never May 20-22, 2013 |

| ALL-TIME SERIES RESULTS | | | |
|-------------------------|------|------|--------|
| YEAR | HOME | ROAD | TOTALS |
| 2002 | 1-2 | | 1-2 |
| 2007 | 3-0 | | 3-0 |
| 2010 | 1-2 | | 1-2 |
| 2013 | | 0-3 | 0-3 |
| 2016 | 0-2 | 2-0 | 2-2 |
| 2019 | 1-2 | | 1-2 |
| ALL-TIME | 6-8 | 2-3 | 8-11 |

| Won-Lost Record at Stadium | |
|-----------------------------|-----|
| Metrodome (2002-07) | 4-2 |
| Target Field (2010-present) | 2-6 |
| Turner Field (2013-16) | 2-3 |



CHICAGO CUBS

1060 West Addison St., Chicago, IL 60613-4397 (773) 404-2827

June 29-July 1, 2018

June 2-4, 2000

| | Wrigley I | |
|---|-------------------------------------|--|
| President, Baseball Operati General Manager Field Manager Senior Vice President, Com | ons | Jed HoyerCarter Hawkins id Ross (4th season w/CHC)Julian Green |
| 2022 Record | 7 | 4-88, third place NL Central |
| 2021 Twins vs. Chicago 8/31 CHC L 9/1 CHC L 9/21 at CHC W 9/22 at CHC W | . 0-3 . 9-5 | |
| Last Minnesota Sweep 2-Game 3-Game | at MIN Never June 23-25, 2006 | at CHC September 21-22, 2021 Never |
| Last Chicago Sweep 2-Game | at MIN August 31-September 1, 20 | at CHC 21 Never |

| AL | L-TIME SE | RIES RESU | LTS |
|----------|-----------|-----------|--------|
| YEAR | HOME | ROAD | TOTALS |
| 1997 | | 1-2 | 1-2 |
| 1998 | 2-1 | | 2-1 |
| 1999 | | 1-2 | 1-2 |
| 2000 | 1-2 | | 1-2 |
| 2001 | | 0-3 | 0-3 |
| 2006 | 3-0 | | 3-0 |
| 2009 | | 2-1 | 2-1 |
| 2012 | 2-1 | | 2-1 |
| 2015 | 1-2 | | 1-2 |
| 2018 | | 0-3 | 0-3 |
| 2020 | | 2-1 | 2-1 |
| 2021 | 0-2 | 2-0 | 2-2 |
| ALL-TIME | 9-8 | 8-12 | 17-20 |

| Won-Lost Record at Stadium | |
|------------------------------|------|
| Metrodome (1998-2006) | 6-3 |
| Target Field (2012-present) | 3-5 |
| Wrigley Field (1997-present) | 8-12 |



3-Game

3-Game

CINCINNATI REDS

| | TM 100 Joe Nuxhall Way, Cin | cinnati, OH 45202 (513) 765-7800 |
|---|--------------------------------|--|
| | Great American Ball Park (42,2 | |
| Vice President, General Man Field Manager Vice President, Media Relati Director, Media Relations | ager | Nick Krall 5th season w/CIN)Rob ButcherLarry Herms |
| 2022 Record | 62-100, tied-fourt | h place NL Central |
| 2021 Twins vs. Cincinnati 6/21 CIN W 6/22 CIN L 7 8/3 at CIN W 8/4 at CIN L | '-10 7-5 | |
| Last Minnesota Sweep 2-Game | at MIN Never | at CIN Never |
| 3-Game | July 7-8, 2001 | Never |
| Last Cincinnati Sweep 2-Game | at MIN Never | at CIN Never |

| ALL-TIME SERIES RESULTS | | | |
|-------------------------|------|------|--------|
| YEAR | HOME | ROAD | TOTALS |
| 1997 | 2-1 | | 2-1 |
| 1998 | | 1-2 | 1-2 |
| 1999 | 2-1 | | 2-1 |
| 2000 | | 0-3 | 0-3 |
| 2001 | 3-0 | | 3-0 |
| 2012 | | 2-1 | 2-1 |
| 2015 | | 1-2 | 1-2 |
| 2018 | 1-2 | | 1-2 |
| 2020 | 1-2 | | 1-2 |
| 2021 | 1-1 | 1-1 | 2-2 |
| ALL-TIME | 10-7 | 5-9 | 15-16 |

| Won-Lost Record at Stadium |
|---|
| Metrodome (1997-2001) 7-2 |
| Target Field (2018-present) |
| Cinergy Field (1998-2000) 1-5 |
| Great American Ball Park (2012-present) 4-4 |



COLORADO ROCKIES

 Owner, Chairman & CEO.
 Richard L. Monfort

 Senior Vice President & General Manager.
 Bill Schmidt

 Field Manager
 Bud Black (7th season w/CoL)

 Vice President, Communications & Marketing
 Alyssa Bruno

 Senior Director, Communications
 Cory Little

| 6/24 | COL | L | 0-1 |
|------|-----|---|-----|
| 6/25 | COL | W | 6-0 |
| 6/26 | COL | W | 6-3 |

| Last Minnesota Sweep 2-Game | at MIN Never | at COL Never |
|--------------------------------|------------------------|-----------------|
| 3-Game | Never | Never |
| Last Colorado Sweep | at MIN | at COL |
| 2-Game | Never | Never |
| 3-Game | Never | Never |

| ALL-TIME SERIES RESULTS | | | |
|-------------------------|------|------|--------|
| YEAR | HOME | ROAD | TOTALS |
| 2003 | 2-1 | | 2-1 |
| 2008 | | 1-2 | 1-2 |
| 2010 | 2-1 | | 2-1 |
| 2014 | | 2-1 | 2-1 |
| 2017 | 1-2 | | 1-2 |
| 2022 | 2-1 | | 2-1 |
| ALL-TIME | 7-5 | 3-3 | 10-8 |

| Won-Lost Record at Stadium | |
|-----------------------------|-----|
| Metrodome (2003) | 2-1 |
| Target Field (2010-present) | 5-4 |
| Coors Field (2008-present) | 3-3 |



LOS ANGELES DODGERS

1000 Vin Scully Avenue, Los Angeles, CA 90012 (323) 224-1301

| Stadium (Capacity) Dimensions (L-C-R) | |
|---|-----------------|
| Chairman & Owner | Mark Walter |
| President & Chief Executive Officer | Stan Kasten |
| President, Baseball Operations | Andrew Friedman |
| Executive Vice President & General Manager. | |
| Senior Vice President, Baseball Operations | Josh Byrnes |
| Field Manager | |
| Senior Director, Public Relations | Joe Jareck |
| Director, Player Relations & Publicity | Juan Dorado |

2022 Twins vs. Los Angeles

| 4/12 LAD L 2-7 | 8/9 at LAD L 3-10 |
|----------------|-------------------|
| 4/13 LAD L 0-7 | 8/10 at LAD L 5-8 |

| Last Minnesota Sweep | at MIN | at LAD |
|------------------------|----------------------|-------------------|
| 2-Game | Never | Never |
| 3-Game | June 26-28, 2006 | Never. |
| Last Los Angeles Sweep | at MIN | at LAD |
| 2-Game | April 12-13, 2022 | August 9-10, 2022 |
| 3-Game | April 30-May 1, 2014 | July 24-26, 2017 |

| ALL-TIME SERIES RESULTS | | | |
|-------------------------|------|------|--------|
| YEAR | HOME | ROAD | TOTALS |
| 2005 | | 1-2 | 1-2 |
| 2006 | 3-0 | | 3- 0 |
| 2011 | 2-1 | | 2- 1 |
| 2014 | 0-3 | | 0-3 |
| 2017 | | 0-3 | 0-3 |
| 2022 | 0-2 | 0-2 | 0-4 |
| ALL-TIME | 5-6 | 1-7 | 6-13 |

| Won-Lost Record at Stadium | |
|-------------------------------|-----|
| Metrodome (2006) | 3-0 |
| Target Field (2011-present) | 2-6 |
| Dodger Stadium (2005-present) | 1-7 |



MIAMI MARLINS

| Miami | | 501 Marlins Way, Miami, FL 33125 (305) 480-1300 |
|--|---------------------------------|---|
| | | loanDepot Park (37,446), opened 2012 344-400-335 |
| Chief Executive Officer General Manager Field Manager Senior Vice President, Comm | unications and Ou | Bruce ShermanTBASkip Schumaker (1st seson w/MIA) treach Jason LatimerJon Erik Alvarez |
| 2022 Record | | 69-93, fourth place NL East |
| 2019 Twins vs. Miami 7/30at MIAW | 7-4 | |
| 2-Game | at MIN Never Never | at MIA Never Never |

Never

| ALL-TIME SERIES RESULTS | | | |
|-------------------------|------|------|--------|
| YEAR | HOME | ROAD | TOTALS |
| 2002 | 2-1 | | 2-1 |
| 2007 | | 2-1 | 2-1 |
| 2013 | 1-1 | 0-2 | 1-3 |
| 2016 | 2-1 | | 2-1 |
| 2019 | | 2-1 | 2-1 |
| ALL-TIME | 5-3 | 4-4 | 9-7 |
| | | | |

| Won-Lost Record at Stadium | |
|-----------------------------|-----|
| Metrodome (2002) | 2-1 |
| Target Field (2013-present) | 3-2 |
| Dolphin Stadium (2007) | 2-1 |
| Marlins Park (2013-present) | 2-3 |



Last Miami Sweep

2-Game

3-Game

MILWAUKEE BREWERS

June 25-26, 2013

| PFWERS | One Bre | ewers Way, Milwaukee, WI 53214 (414) 902-4500 |
|--|-------------------------------------|--|
| | | nily Field (41,700), opened 2001 344-400-345 |
| Senior Vice President & Ge Field Manager Senior Director, Media Rela | neral ManagerCr ations | Mark Attanasio Matt Arnold aig Counsell (9th season w/MIL) Mike Vassallo Andrew Gruman |
| 2022 Record | | 86-76, second place NL Central |
| 2022 Twins vs. Milwaukee 7/12 MIL L 7/13 MIL W | | at MIL 6-7 at MIL 4-10 |
| Last Minnesota Sweep 2-Game 3-Game | August 7-8, 2017 | at MIL August 9-10, 2017 September 15-17, 1978 |
| 3-Game | June 24-25, 1998 July 8-10, 1988 | at MIL July 26-27, 2022 July 2-4, 2018 August 24-27, 1995 |

| SERIE | S RESULT | S, LAST 20 | YEARS | |
|---|----------|------------|--------|--|
| YEAR | HOME | ROAD | TOTALS | |
| 2002 | 2-1 | 2-1 | 4-2 | |
| 2003 | 2-1 | | 3-3 | |
| 2004 | 1-2 | 1-2 | 2-4 | |
| 2005 | 2-1 | 1-2 | 3-3 | |
| 2006 | 3-0 | 2-1 | 5-1 | |
| 2007 | 1-2 | 2-1 | 3-3 | |
| 2008 | 2-1 | 2-1 | 4-2 | |
| 2009 | 3-0 | 2-1 | 5-1 | |
| 2010 | 2-1 | 0-3 | 2-4 | |
| 2011 | 2-1 | 0-3 | 2-4 | |
| 2012 | 1-2 | | 3-3 | |
| 2013 | 2-0 | 2-0 | 4-0 | |
| 2014 | 1-1 | | 2-2 | |
| 2015 | 1-2 | 1-2 | 2-4 | |
| 2016 | 1-1 | 1-1 | 2-2 | |
| 2017 | 2-0 | 2-0 | 4-0 | |
| 2018 | 1-2 | 0-3 | 1-5 | |
| 2019 | 1-1 | 1-1 | 2-2 | |
| 2020 | 2-1 | 2-1 | 4-2 | |
| 2021 | 2-1 | 2-1 | 4-2 | |
| 2022 | 1-1 | 0-2 | 1-3 | |
| *excludes 1969 vs. Seattle Pilots 240-231 | | | | |

| Won-Lost | Record | at Stadiu | m |
|----------|--------|-----------|---|

| WOII-LUST RECOLU AT STANIUIII | |
|--------------------------------------|-------|
| Metropolitan Stadium (1970-1981) | 41-35 |
| Metrodome (1982-2009) | 68-58 |
| Target Field (2010-present) | 19-14 |
| Milwaukee County Stadium (1970-2000) | 83-93 |
| American Family Field (2001-present) | 29-31 |



NEW YORK METS

41 Seaver Way, Flushing, NY 11368 (718) 565-4330

| Stadium (Capacity) Dimensions (L-C-R) | |
|---|----------------|
| Owner, Chairman & Chief Executive Officer President Executive Vice President, General Manager | Sandy Alderson |
| Field Manager | |
| Vice President, Communications | Harold Kaufman |
| Senior Director, Communications | Ethan Wilson |
| Director, Communications & Publications | Zach Weber |
| | |

| 2022 Record | .101-61 | . tied-first | place NL | East | (Wild) | Card | Series) |
|-------------|---------|--------------|----------|------|--------|------|---------|
| | | | | | | | |

| 2019 Twins vs. New York | |
|-------------------------|-----------------|
| 4/9 at NYM 14-8 | 7/16 NYM L 2-3 |
| 4/10 at NYM L 6-9 | 7/17 NYM L 4-14 |

| Last Minnesota Sweep | at MIN | at NYM |
|----------------------|--------------------------------|-----------------------|
| 2-Game | Never | Never |
| 3-Game | June 8-10, 2004 | Never |
| Last New York Sweep | at MIN | at NYM |
| 2-Game | July 16-17, 2019 | Never |
| 3-Game | April 12-13, August 19, 2013 S | September 16-18, 2016 |

| ALL-TIME SERIES RESULTS | | | |
|-------------------------|------|------|--------|
| YEAR | HOME | ROAD | TOTALS |
| 2002 | | 1-2 | 1-2 |
| 2004 | 3-0 | | 3-0 |
| 2007 | | 2-1 | 2-1 |
| 2010 | | 1-2 | 1-2 |
| 2013 | 0-3 | | 0-3 |
| 2016 | | 0-3 | 0-3 |
| 2019 | 0-2 | 1-1 | 1-3 |
| ALL-TIME | 3-5 | 5-9 | 8-14 |

| Won-Lost Record at Stadium | |
|-----------------------------|-----|
| Metrodome (2004) | 3-0 |
| Target Field (2013-present) | 0-5 |
| Shea Stadium (2002-2007) | 3-3 |
| Citi Field (2010-present) | 2-6 |



PHILADELPHIA PHILLIES

at PHI

One Citizens Bank Way, Philadelphia, PA 19148 (215) 463-6000

| Stadium (Capacity) | |
|--|------------|
| Managing Partner | |
| President, Baseball Operations Vice President & General Manager | |
| Executive Vice President | |
| Field Manager | |
| Vice President, Baseball Communications | |
| Director, Baseball Communications | Chris Ware |

2022 Record......87-75, third place NL East & National League Champions

2019 Twins vs. Philadelphia o+ DUI

Last Minnesota Sween

| 4/J at FII | 4-10 |
|------------|------|
| 4/6 at PH | |
| 4/7 at PH | 1-2 |

| Never | Never |
|--------|---------------------|
| Never | Never |
| | |
| at MIN | at PHI |
| Never | Never |
| Never | Never |
| | Never at MIN Never |

at MIN

| AL | ALL-TIME SERIES RESULTS | | | |
|----------|-------------------------|------|--------|--|
| YEAR | HOME | ROAD | TOTALS | |
| 2002 | | 2-1 | 2-1 | |
| 2004 | 1-2 | | 1-2 | |
| 2010 | | 2-1 | 2-1 | |
| 2012 | 1-2 | | 1-2 | |
| 2013 | 2-1 | | 2-1 | |
| 2016 | 2-1 | | 2-1 | |
| 2019 | | 1-2 | 1-2 | |
| ALL-TIME | 6-6 | 5-4 | 11-10 | |

Won-Lost Record at Stadium Metrodome (2004)..... Target Field (2012-present)..... Veterans Stadium (2002) 2-1 Citizens Bank Park (2010-present)



PITTSBURGH PIRATES

115 Federal Street, Pittsburgh, PA 15212 (412) 323-5000

| Stadium (Capacity) Dimensions (L-C-R) | |
|--|--------------------------------------|
| Chairman of the Board | |
| PresidentGeneral Manager | |
| Field Manager | |
| Director, Baseball Communications Director, Media Relations | |
| 2022 Record | 62-100, tied-fourth place NL Central |
| 2021 Twins vs. Pittsburgh 4/23 PIT | |

| Last Minnesota Sweep | at MIN | at PIT |
|-----------------------|------------------|------------------|
| 2-Game | August 3-4, 2020 | May 19-20, 2015 |
| 3-Game | Never | June 16-18, 2006 |
| Last Pittsburgh Sweep | at MIN | at PIT |
| 2-Game | July 29-28, 2015 | Never |

Never

| ALL-TIME SERIES RESULTS | | | |
|-------------------------|------|------|--------|
| YEAR | HOME | ROAD | TOTALS |
| 1997 | 2-1 | | 2-1 |
| 1998 | | 1-2 | 1-2 |
| 1999 | 2-1 | | 2-1 |
| 2000 | | 1-2 | 1-2 |
| 2001 | 2-1 | | 2-1 |
| 2006 | | 3-0 | 3-0 |
| 2009 | 2-1 | | 2-1 |
| 2012 | | 1-2 | 1-2 |
| 2015 | 0-2 | 2-0 | 2-2 |
| 2018 | 2-0 | 1-1 | 3-1 |
| 2020 | 2-0 | 1-1 | 3-1 |
| 2021 | 1-2 | | 1-2 |
| ALL-TIME | 13-8 | 10-8 | 23-16 |

| Won-Lost Record at Stadium | |
|----------------------------------|-----|
| Metrodome (1997-2009) | 8-4 |
| Target Field (2015-present) | 5-4 |
| Three Rivers Stadium (1998-2000) | 2-4 |
| PNC Park (2006-present) | 8-4 |



4/25 PIT L 2-6

3-Game

2-Game

3-Game

ST. LOUIS CARDINALS

Never

700 Clark St., St. Louis, MO 63102

June 15-16, 2015

July 15-17, 2001

| Last St. Louis Sweep | at MIN | at STL | |
|--|-----------------------------------|--|--|
| 3-Game | Never | Never | |
| Last Minnesota Sweep 2-Game | at MIN July 28-29, 2020 | at STL) May 7-8, 2018 | |
| 2021 Twins vs. St. Louis 7/30 at STL L 7/31 at STL W 8/1 at STL L | 8-1 3-7 | | |
| | | 93-69, first place NL Central | |
| Director, Communications | | Brian Bartow | |
| Field Manager | - | Oliver Marmol (2nd season w/ STL) | |
| President of Baseball Ope | rations | William O. DeWitt, Jr. John Mozeliak | |
| | | Busch Stadium (44,158), opened 2006 336-400-335 | |
| | | (314) 345-9600 | |

Never

| ALL-TIME SERIES RESULTS | | | |
|-------------------------|------|------|--------|
| YEAR | HOME | ROAD | TOTALS |
| 1997 | | 0-3 | 0-3 |
| 1998 | 2-1 | | 2-1 |
| 1999 | | 2-1 | 2-1 |
| 2000 | 2-1 | | 2-1 |
| 2001 | | 0-3 | 0-3 |
| 2009 | | 2-1 | 2-1 |
| 2015 | 2-0 | 0-2 | 2-2 |
| 2018 | 1-1 | 2-0 | 3-1 |
| 2020 | 2-0 | 1-1 | 3-1 |
| 2021 | | 1-2 | 1-2 |
| ALL-TIME | 9-3 | 8-13 | 17-16 |

| Won-Lost Record at Stadium | |
|----------------------------------|-----|
| Metrodome (1998-2000) | 4-2 |
| Target Field (2015-present) | |
| Busch Stadium II (1997-2001) | 2-7 |
| Busch Stadium III (2006-present) | 6-6 |



SAN DIEGO PADRES

100 Park Boulevard, San Diego, CA 92101 (619) 795-5000

| Stadium (Capacity) Dimensions (L-C-R) | |
|---|---------------|
| Chairman | |
| President, Baseball Operations & General Manage | |
| Field Manager | |
| Director, Media Relations & Baseball Information. | Darren Feeney |
| Manager, Media Relations & Baseball Information | JP Nolan |
| | |

| 2022 Record | 89-73 | , second | place NL West |
|-------------|-------|----------|---------------|
|-------------|-------|----------|---------------|

| 2022 | Twins | VS. | San | Diego | |
|------|-------|-----|-----|-------|--|
| | | | | | |

3-Game

| 7/29 at SD | L 1-10 |
|------------|--------|
| 7/30 at SD | 7-4 |
| 7/31 at SD | L2-3 |

| Last Minnesota Sweep 2-Game 3-Game | at MIN September 12-13, 2017 June 17-19, 2011 | at SD May 20-21, 2014 June 24-26, 2008 |
|--|--|---|
| Last San Diego Sweep | at MIN | at SD |
| 2-Game | Never | Never |

| ALL-TIME SERIES RESULTS | | | |
|-------------------------|------|------|--------|
| YEAR | HOME | ROAD | TOTALS |
| 2003 | | 2-1 | 2- 1 |
| 2005 | 1-2 | | 1- 2 |
| 2008 | | 3-0 | 3- 0 |
| 2011 | 3-0 | | 3- 0 |
| 2014 | 1-1 | 2-0 | 3-1 |
| 2017 | 2-0 | 1-1 | 3-1 |
| 2022 | | 1-2 | 1-2 |
| ALL-TIME | 7-3 | 9-4 | 16-7 |

Won-Lost Record at Stadium Metrodome (2005) 1-2 Target Field (2011-present) 6-1 Qualcomm Stadium (2003) 2-1 PETCO Park (2008-present) 7-3



NTS SAN FRANCISCO GIANTS

24 Willie Mays Plaza, San Francisco, CA 94107 (415) 972-2000

| | (1-1, 11 = -111 |
|---|-------------------------------|
| Stadium (Capacity) Dimensions (L-C-R) | |
| President of Baseball OperationsGeneral Manager | |
| Field Manager | Gabe Kapler (4th season w/SF) |
| Vice President, Media Relations | Matt Chisholm |
| Manager, Media Relations | Megan Brown |
| Manager, Baseball Information | Mike Passanisi |
| 2022 Record | 81-81, third place NL West |
| 2022 Twins vs. San Francisco | |
| 8/26 SF | |
| 8/27 SFW3-2 | |
| 8/28 SFW8-3 | |

| Last Minnesota Sweep | at MIN | at SF |
|--------------------------|--------------------|-----------------|
| 2-Game | Never | Never |
| 3-Game | August 26-28, 2022 | Never |
| Last San Francisco Sweep | at MIN | at SF |
| 2-Game | Never | Never |
| 3-Game | Never | May 23-25, 2014 |

| ALL-TIME SERIES RESULTS | | | |
|-------------------------|------|------|--------|
| YEAR | HOME | ROAD | TOTALS |
| 2003 | | 2-1 | 2- 1 |
| 2005 | 1-2 | | 1- 2 |
| 2011 | | 1-2 | 1-2 |
| 2014 | | 0-3 | 0-3 |
| 2017 | | 2-1 | 2-1 |
| 2022 | 3-0 | | 3-0 |
| ALL-TIME | 4-2 | 5-7 | 9-9 |

| Won-Lost Record at Stadium | |
|----------------------------|-----|
| Metrodome (2005) | 1-2 |
| Target Field (2022) | 3-0 |
| Oracle Park (2003-present) | 5-7 |



Last Washington Sweep

2-Game

3-Game

WASHINGTON NATIONALS

1500 South Capitol St., S.E., Washington, D.C. 20003 (202) 640-7000

| | | lationals Park (41,313), opened 2008 336-402-335 |
|--|-------------------|---|
| President of Baseball Operati Field Manager Senior Vice President, Chief C | ons/General Manag | Mark D. Lerner rerMike Rizzo Dave Martinez (6th season w/WAS) ficerJennifer GiglioKyle Brostowitz |
| 2022 Record | | 55-107, fifth place NL East |
| 2019 Twins vs. Washington 9/10 WAS | -6 | |
| Last Minnesota Sweep 2-Game | | at WAS Never |
| | | June 15-17, 2004 (Montreal) |

Never

at MIN

Never

| ALL-TIME SERIES RESULTS | | | | | | | | | | |
|-------------------------|-------------|------------|--------|--|--|--|--|--|--|--|
| YEAR | HOME | ROAD | TOTALS | | | | | | | |
| 2004 | | 3-0 (MTL) | 3-0 | | | | | | | |
| 2007 | 1-2 | | 1-2 | | | | | | | |
| 2008 | 3-0 | | 3-0 | | | | | | | |
| 2013 | | 1-2 | 1-2 | | | | | | | |
| 2016 | | 0-3 | 0-3 | | | | | | | |
| 2019 | 1-2 | | 1-2 | | | | | | | |
| ALL-TIME* | 5-4 | 1-5 | 6-9 | | | | | | | |
| *avaludaa 21 | OOA of Mont | roal Evaco | | | | | | | | |

'excludes 2004 at Montreal Expos

| Won-Lost Record at Stadium | |
|------------------------------------|-----|
| Metrodome (2007-08) | 4-2 |
| Target Field (2019-present) | 1-2 |
| Olympic Stadium in Montreal (2004) | 3-0 |
| Nationale Park (2013 procent) | 1_5 |

TOP ACTIVE OPPOSITION VS. TWINS HITTERS BATTING AVERAGE (MIN. 100 AB) HOME RUNS 2. Salvador Pérez......180 Carlos Santana 31 3. Salvador Perez......31 3. José Abreu 177 4. Carlos Santana 175 5. Alcides Escobar...... 165 6. Mike Moustakas21 6. Michael Brantley 155 7. José Ramírez 154 José Ramírez21 8. Josh Donaldson19 8. Eric Hosmer......134 9. Whit Merrifield......127 Longoria 17 **PITCHERS** STRIKEOUTS ERA (MIN. 75.0 IP) 1. Justin Verlander.....22 2. Justin Verlander 2.76 Chris Sale11 Chris Sale...... 176 David Price11 Corey Kluber 167 Mike Clevinger...... 3.13 4. Corey Kluber.....10 4. Carlos Carrasco...... 130 5. Matthew Boyd...... 126 5. Shane Bieber................. 3.20 5. Danny Duffy......9 Corey Kluber 3.33 Max Scherzer9 6. Danny Duffy......125 7. Matthew Boyd8 7. Jose Quintana...... 124 Lucas Giolito.....8 8. David Price......123 9. Archer, Bieber7 9. José Quintana...... 4.05 Carrasco, Quintana......7 10. Zack Greinke 117 10. Carlos Carrasco 4.12

at WAS

April 22-24, 2016

Never

2022 TWINS INTERLEAGUE PLAY

| DATE | OPPONENT | W/L | SCORE | WINNER | LOSER | ATTENDANCE | RECORD | ALL-TIME |
|------|-------------------|--|-------|-----------|-----------|------------|--------|----------|
| 4/12 | Los Angeles-NL | L | 2-7 | Hudson | Pagán | 16,732 | 0-1 | 242-221 |
| 4/13 | Los Angeles-NL | L | 0-7 | Kershaw | Paddack | 17,101 | 0-2 | 242-222 |
| 6/17 | at Arizona | L | 2-7 | Bumgarner | Smeltzer | 26,351 | 0-3 | 242-223 |
| 6/18 | at Arizona | W | 11-1 | Bundy | Weaver | 24,338 | 1-3 | 243-223 |
| 6/19 | at Arizona | L | 1-7 | Kelly | Archer | 30,690 | 1-4 | 243-224 |
| 6/24 | Colorado | L | 0-1 | Marquez | Bundy | 24,643 | 1-5 | 243-225 |
| 6/25 | Colorado | W | 6-0 | Archer | Senzatela | 24,578 | 2-5 | 244-225 |
| 6/26 | Colorado | W | 6-3 | Ryan | Feltner | 28,048 | 3-5 | 245-225 |
| 7/12 | Milwaukee | L | 3-6 | Gustave | Winder | 37,183 | 3-6 | 245-226 |
| 7/13 | Milwaukee | W | 4-1 | Duran | Hader | 38,802 | 4-6 | 246-226 |
| 7/26 | at Milwaukee | L | 6-7 | Hader | Duffey | 28,596 | 4-7 | 246-227 |
| 7/27 | at Milwaukee | L | 4-10 | Burnes | Archer | 35,914 | 4-8 | 246-228 |
| 7/29 | at San Diego | <u> L </u> | 1-10 | Snell | Ryan | 43,171 | 4-9 | 246-229 |
| 7/30 | at San Diego | W | 7-4 | Gray | Musgrove | 39,574 | 5-9 | 247-229 |
| 7/31 | at San Diego | L | 2-3 | Manaea | Bundy | 37,336 | 5-10 | 247-230 |
| 8/9 | at Los Angeles-NL | <u> L </u> | 3-10 | Urías | Ryan | 47,874 | 5-11 | 247-231 |
| 8/10 | at Los Angeles-NL | L | 5-8 | Price | Fulmer | 53,432 | 5-12 | 247-232 |
| 8/26 | San Francisco | W | 9-0 | Ryan | Wood | 25,246 | 6-12 | 248-232 |
| 8/27 | San Francisco | W | 3-2 | Duran | Leone | 27,570 | 7-12 | 249-232 |
| 8/28 | San Francisco | W | 8-3 | Smeltzer | Junis | 25,285 | 8-12 | 250-232 |

TWINS INTERLEAGUE PLAY RECORD BY YEAR



TWINS INTERLEAGUE PLAY HISTORY

PITCHERS HITTING

TEAM RECORDS

| YEAR | AVG | AB | R | Н | 2B | 3B | HR | RBI | SH | SF | BB | SC |
|--------|------|-----|----|----|----|----|----|-----|----|----|----|-----|
| 1999 | .056 | 18 | 0 | 1 | 0 | 0 | 0 | 0 | 0 | 0 | 3 | 8 |
| 2000 | .176 | 17 | 1 | 3 | 2 | 0 | 0 | 0 | 2 | 0 | 0 | Ç |
| 2001 | .353 | 17 | 2 | 6 | 2 | 0 | 0 | 1 | 1 | 0 | 0 | L |
| 2002 | .227 | 22 | 0 | 5 | 0 | 0 | 0 | 1 | 1 | 0 | 1 | 6 |
| 2003 | .200 | 20 | 1 | 4 | 0 | 0 | 0 | 0 | 5 | 0 | 2 | 7 |
| 2004 | .143 | 21 | 0 | 3 | 0 | 0 | 0 | 2 | 2 | 0 | 0 | 8 |
| 2005 | .091 | 22 | 1 | 2 | 0 | 0 | 0 | 0 | 2 | 0 | 0 | į |
| 2006 | .105 | 19 | 1 | 2 | 0 | 0 | 0 | 1 | 3 | 0 | 1 | 1(|
| 2007 | .080 | 25 | 2 | 2 | 1 | 1 | 0 | 1 | 5 | 0 | 1 | |
| 2008 | .277 | 18 | 2 | 5 | 1 | 0 | 0 | 3 | 5 | 0 | 0 | į |
| 2009 | .000 | 21 | 0 | 0 | 0 | 0 | 0 | 0 | 5 | 0 | 1 | 1(|
| 2010 | .176 | 17 | 0 | 3 | 0 | 0 | 0 | 0 | 5 | 0 | 0 | (|
| 2011 | .150 | 20 | 0 | 3 | 1 | 0 | 0 | 1 | 0 | 0 | 1 | Ī |
| 2012 | .053 | 19 | 1 | 1 | 0 | 0 | 0 | 1 | 1 | 0 | 1 | 11 |
| 2013 | .053 | 19 | 0 | 1 | 0 | 0 | 0 | 0 | 4 | 0 | 0 | 11 |
| 2014 | .091 | 22 | 0 | 2 | 1 | 0 | 0 | 1 | 0 | 0 | 0 | 14 |
| 2015 | .150 | 20 | 0 | 3 | 0 | 0 | 0 | 0 | 0 | 0 | 0 | 1(|
| 2016 | .125 | 24 | 1 | 3 | 0 | 0 | 0 | 0 | 2 | 0 | 2 | 14 |
| 2017 | .174 | 23 | 3 | 4 | 1 | 0 | 0 | 5 | 1 | 0 | 0 | 8 |
| 2018 | .100 | 20 | 2 | 2 | 0 | 0 | 0 | 0 | 2 | 0 | 0 | 1(|
| 2019 | .000 | 14 | 2 | 0 | 0 | 0 | 0 | 0 | 3 | 0_ | 2 | |
| 2020 | | | | | | | | | | | | |
| 2021 | .118 | 17 | 1 | 2 | 0 | 0 | 0 | 0 | 1 | 0 | 0 | 1(|
| TOTALS | .138 | 465 | 21 | 64 | 9 | 1 | 0 | 18 | 49 | 0 | 14 | 203 |

| Last Minnesota Sweep Last Sweep of Minnesota | |
|---|--|
| Largest Margin, Victory1 | |
| Most Runs Scored Most Runs Allowed | |
| Twins Home Record Twins Road Record | |
| Winning Streak Losing Streak | |

**Universal DH implemented prior to 2022 season

INDIVIDUAL HIGHS

| WINS, Career | 16, J. Santana |
|--------------------|---------------------------------------|
| Season | |
| | 11, Radke |
| Season | 4, Radke (2005) |
| SAVES, Career | 27, Nathan |
| Season | |
| STRIKEOUTS, Career | |
| Season | 43, Liriano (2006); E. Santana (2017) |

PITCHING

| пп | IIING |
|-------------------------------|------------------------------------|
| AVERAGE (min. 150 AB), Career | |
| Season | |
| HITS, Career | 284, Mauer |
| | 30, Mauer (2006) |
| HR, Career | 33, Hunter |
| | 9, Plouffe (2012); Garver (2019) |
| RBI, Career | 123, Mauer |
| Season | 20, Cuddyer (2006); Morneau (2006) |
| | |



TWINS ANNUAL TEAM BATTING

| 1995 | YEAR | AVG | G | AB | R | Н | 2B | 3B | HR | RBI | SH | SF | НВР | BB | <u>S0</u> | SB | GDP |
|--|------|------|-------|-------|--------|-------|--------|----|-------|-----|-------|----|-------|-----|-----------|-----|-------|
| 1964 | 1961 | .250 | 161 | 5417 | 707 | 1353 | 215 | 40 | 167 | 665 | 67 | 42 | 33 | 597 | 840 | 47 | 141 |
| 1965 | | | | | | | | | | | | | | | | | |
| 1966 | | | | | | | | | | | | | | | | | |
| 1966 | | | | | | | | | | | | | | | | | |
| 1966 | | | | | | | | | | | | | | | | | |
| 1968 | | | | | | | | | | | | | | | | | |
| 1969 *2.68 162 +5677 *790 *1520 +246 32 163 *733 65 40 43 599 906 115 114 1970 *2.62 162 5484 744 1438 230 *41 153 694 79 38 42 501 905 75 732 1971 2.60 160 *5414 654 1406 197 31 116 618 64 57 25 512 846 66 +158 1972 2.44 154 *5234 537 1277 182 31 93 506 73 28 35 478 905 1973 +270 +162 *5625 738 +1521 *240 44 120 688 34 40 34 598 954 87 +150 1974 272 +163 *5632 673 *1530 190 37 111 632 64 40 46 520 797 47 +159 1975 271 159 5514 724 1497 215 28 121 669 62 46 40 563 746 81 127 1976 *274 +162 *5574 *748 *1556 222 51 81 691 *93 49 41 550 714 416 121 1977 *282 161 *5639 *867 +1588 273 60 123 804 81 56 43 563 746 81 127 1978 *276 162 5542 666 1472 259 47 82 621 *109 55 33 604 684 99 139 1980 *255 161 5530 673 764 148 256 46 112 714 +142 53 31 526 683 66 116 1980 *255 161 5530 673 746 81 74 74 74 74 74 74 74 7 | | | | | | | | | | | | | | | | | |
| 1970 *2,602 162 5483 744 1438 230 *41 153 694 79 38 42 501 905 57 132 1971 2.041 154 *5234 557 1277 182 31 93 506 73 28 35 478 905 53 7197 1973 +2.70 +162 *5555 738 +1521 *240 44 120 688 34 40 46 520 791 74 +159 1974 2.71 159 5514 724 1497 215 28 121 669 62 46 40 46 520 791 74 +159 1975 2.71 159 5514 724 1497 215 28 121 669 62 46 40 563 746 81 127 1976 *2.74 +162 *5554 *74.4 *1526 222 51 81 691 *93 49 41 550 714 146 121 1977 *2.82 161 *5539 *867 *1588 273 60 123 804 81 56 43 563 *75 105 115 1978 2.67 162 5522 666 1472 259 47 82 621 *109 55 33 604 684 99 139 1979 2.78 *162 5544 764 1544 256 46 192 714 +142 53 33 526 668 66 116 1980 2.65 161 5530 670 1468 252 46 99 634 92 51 21 436 67 802 1983 2.61 162 5501 709 1463 224 44 148 624 22 51 24 474 887 38 149 1983 2.61 162 5501 709 1463 224 44 148 624 22 51 24 474 887 38 149 1983 2.61 162 5501 709 1463 224 44 148 624 22 51 24 474 887 38 149 1984 2.65 162 5560 709 1463 224 44 148 624 22 51 24 474 887 38 149 1988 2.76 162 5541 657 1473 289 33 116 678 39 477 31 502 779 68 113 1988 2.76 162 5541 677 1478 289 33 116 678 39 378 33 35 32 388 113 128 1988 2.76 162 5541 677 1478 289 35 196 700 44 38 37 501 377 88 123 1999 2.65 162 5561 709 1463 289 38 151 710 | | | 162 | | | | | | | | | | | | | | |
| 1971 | | | | | | | | | | | | | | | | | |
| 1972 244 154 *5234 537 1277 182 31 93 506 73 28 35 478 905 53 129 1973 + 270 + 162 *5655 738 + 1521 *240 44 120 688 34 40 34 598 58 87 + 150 1974 272 + 163 *5632 673 *1530 190 37 111 632 64 40 46 520 791 74 + 159 1975 271 159 5514 724 1497 215 28 121 669 62 46 40 46 520 791 74 + 159 1976 *274 + 162 *5574 *743 *1526 222 51 81 691 *93 49 41 550 714 146 121 1977 + 282 162 *5554 *667 + 1588 273 60 123 804 81 56 43 563 754 105 115 1978 278 *162 5544 667 + 1588 273 60 123 804 81 56 43 560 754 105 115 1980 265 161 5533 670 468 525 46 6112 714 + 142 53 31 526 693 66 116 1980 265 161 5533 670 468 525 46 6112 714 + 142 53 31 526 693 66 116 1981 240 *110 3676 378 884 147 *36 694 47 359 36 27 11 275 497 34 95 1982 257 162 5544 657 474 259 34 44 48 624 22 51 24 474 887 38 149 1983 261 162 5501 709 1463 280 41 141 671 29 45 29 467 802 47 150 1984 265 162 5565 673 874 446 257 39 196 700 44 38 37 501 797 81 123 1987 261 162 5501 740 1446 257 39 196 700 44 38 37 501 797 81 123 1988 276 162 5581 740 1542 278 35 117 691 51 58 39 47 31 502 779 81 123 1989 276 162 5586 776 4154 278 35 117 691 51 58 39 47 31 502 779 81 123 1989 276 162 5581 740 1542 278 35 117 691 51 58 39 47 31 502 779 81 123 1989 266 162 5581 740 444 450 | | | | *5414 | | | | | | | | | | | | | |
| 1973 | | | | | | | | | | | | | | | | | |
| 1974 272 +163 **5632 673 **1530 190 37 111 632 64 40 46 520 791 74 +189 1975 271 159 5514 724 1497 215 222 51 81 691 **93 49 41 550 714 146 121 1976 **274 +162 **5574 **743 **1526 222 51 81 691 **93 49 41 550 714 146 121 1977 +282 161 **5639 +867 +1588 273 60 123 804 81 56 43 563 754 105 115 1978 -267 162 5542 666 1472 259 47 82 621 **109 55 33 604 684 99 131 1979 278 **162 5544 674 1544 255 46 197 644 144 55 31 526 693 661 16 1980 265 161 5530 670 1468 252 46 99 634 92 513 1981 240 **110 3676 378 884 147 **36 49 634 92 513 1982 257 162 5544 657 147 234 44 148 624 22 51 24 474 887 38 149 1983 261 162 5501 709 1463 280 41 141 671 29 45 29 467 802 44 150 1984 265 162 5562 673 1473 259 33 114 676 29 45 29 467 802 47 150 1986 261 162 5503 705 1453 282 41 141 678 39 47 31 502 779 81 123 1987 261 162 5531 741 1446 257 39 196 700 44 38 37 501 797 81 123 1988 276 162 5581 740 1542 278 35 176 673 47 39 38 523 898 13 128 1991 276 162 5581 740 1542 278 35 176 673 47 49 49 40 526 747 107 157 1992 276 162 5586 776 4154 275 27 104 701 46 59 453 47 74 74 74 74 74 74 7 | | | | | | | | | | | | | | | | | |
| 1976 **.274 + 162 **5574 **743 * 1526 222 51 81 691 **93 49 41 550 714 146 121 1977 **.282 161 **5639 **4867 + 1588 273 60 123 804 81 56 43 563 754 105 1978 2.78 * 162 5524 666 1472 259 47 82 621 * 109 55 33 604 684 99 139 1979 2.78 * 162 5544 764 1544 256 46 112 714 + 142 53 31 526 693 66 116 1981 2.40 * 110 3676 378 884 147 **36 47 359 36 27 11 275 497 34 95 1982 2.57 162 5544 675 1427 234 44 148 624 22 51 24 474 887 38 149 1983 2.61 162 5601 709 1463 280 41 141 671 29 45 29 467 802 44 150 1984 2.65 162 5559 705 1453 282 41 141 678 39 47 31 502 779 68 117 1986 2.61 162 5544 776 1422 258 35 196 700 44 38 37 501 57 279 68 117 1988 2.74 162 5541 776 1422 258 35 196 700 44 38 37 501 37 88 113 128 1988 2.76 162 5541 776 1422 258 35 196 700 44 38 37 501 37 88 113 128 1988 2.76 162 5541 768 1422 258 35 196 703 47 39 38 523 898 113 128 1999 2.65 162 5441 776 1542 278 35 117 103 37 50 55 528 832 107 130 1999 2.65 162 5549 666 1458 281 39 100 625 40 49 40 526 747 101 167 1992 4.277 162 5562 774 1544 275 27 104 701 46 59 453 527 834 123 130 1994 2.76 133 3952 554 169 163 332 477 13 47 47 47 47 47 47 47 1997 2.70 162 5634 777 1522 305 40 132 730 20 56 60 455 747 101 157 1999 2.64 161 5495 666 686 1458 281 39 100 625 40 49 40 526 747 101 167 1999 2.64 161 5495 666 686 1458 281 39 100 625 40 40 40 50 50 60 1994 2.70 162 5634 777 1522 305 40 3 | 1974 | .272 | +163 | *5632 | 673 | *1530 | 190 | 37 | 111 | 632 | 64 | 40 | 46 | 520 | 791 | 74 | +159 |
| 1977 | 1975 | | 159 | 5514 | | | 215 | 28 | 121 | 669 | | 46 | 40 | 563 | 746 | 81 | 127 |
| 1978 267 162 5522 666 1472 259 47 82 621 *109 55 33 604 684 99 139 | | | | | | | | | | | | | | | | | |
| 1979 | | | | | | | | | | | | | | | | | |
| 1980 | | | | | | | | | | | | | | | | | |
| 1981 2.240 *1110 | | | | | | | | | | | | | | | | | |
| 1982 | | | | | | | | | | | | | | | | | |
| 1984 | | | | | | | | | | | | | | | | | |
| 1986 | | | | | | | | | | | | | | | | | |
| 1985 | | | | | | | | | | | | | | | | | |
| 1986 | | | | | | | | | | | | | | | | | |
| 1987 | | | | | | | | | | | | | | | | | |
| 1988 274 162 5510 759 1508 294 31 151 710 37 50 55 528 832 107 130 1989 276 162 5581 740 1542 278 35 117 691 51 58 39 478 743 111 126 1990 265 162 5589 666 1458 281 39 100 665 40 49 +53 445 749 96 148 1991 +280 162 5556 776 +1557 270 42 140 733 44 49 40 526 747 107 157 157 1992 +277 162 5582 747 +1544 275 27 104 701 46 59 +53 527 834 123 130 1993 264 162 5601 693 1480 261 27 121 642 27 37 51 493 850 83 +150 1994 276 113 3952 594 1092 239 23 103 556 22 34 *41 359 635 94 93 1995 279 144 5005 703 1398 270 34 120 662 18 36 58 471 916 105 152 1996 288 162 5673 877 1633 332 +47 118 812 20 63 65 576 958 143 172 1997 270 162 5634 772 1522 305 40 132 730 20 56 60 495 1121 151 117 1998 266 162 5641 734 1499 285 32 115 691 18 52 45 506 915 112 +155 1999 264 161 5495 686 1450 285 30 105 643 24 56 49 500 978 118 151 2000 270 162 5615 748 1516 325 *49 116 711 25 38 64 495 1083 146 124 2002 272 161 5582 768 1518 +348 36 167 731 34 52 56 472 1089 79 121 2003 277 162 5655 801 1567 318 *45 155 755 42 56 63 512 1027 91 139 2004 266 162 5623 780 1494 310 24 191 735 46 40 64 513 982 116 130 2005 259 162 5656 781 1494 310 24 191 735 46 40 64 513 982 116 130 2005 259 162 5656 881 1567 318 *45 155 755 42 56 63 512 839 112 149 2008 279 4163 5608 817 1539 271 40 172 770 51 57 45 55 500 90 77 151 668 40 668 1450 273 36 118 661 30 41 40 439 1264 70 133 242 162 5566 | | | | | | | | | | | | | | | | | |
| 1989 | | | | | | | | | | | | | | | | | |
| 1990 | | | | | | | | | | | | | | | | | |
| 1991 | | | | | | | | | | | | | | | | | |
| 1992 | | | | | | | | | | | | | | | | | |
| 1994 .276 | 1992 | | | | 747 | | 275 | 27 | 104 | | 46 | 59 | +53 | | 834 | 123 | |
| 1995 .279 144 5005 703 1398 270 34 120 662 18 36 58 471 916 105 152 1996 .288 162 5673 877 1633 332 +47 118 812 20 63 65 576 958 143 172 1997 .270 162 5664 772 1522 305 40 132 730 20 56 60 495 1121 151 117 1998 .266 162 5641 734 1499 285 32 115 691 18 52 45 506 915 112 +155 1999 .264 161 5495 686 1450 285 30 105 643 24 56 49 500 978 118 115 2000 .270 162 5615 748 1516 325 *49 116 124 202 272 161 5582 768 1518 | | | 162 | | | | | | | | | | | | | | |
| 1996 .288 162 5673 877 1633 332 +47 118 812 20 63 65 576 958 143 172 1997 .270 162 5634 772 1522 305 40 132 730 20 56 60 495 1121 151 117 1998 .266 162 5641 734 1499 285 32 115 691 18 52 45 506 915 112 +155 1999 .264 161 5495 686 1450 285 30 105 643 24 56 49 500 978 118 151 2000 .270 162 5615 748 1516 325 *49 116 711 24 51 35 556 1021 90 143 2001 .272 161 5582 768 1518 348 | | | | | | | | | | | | | | | | | |
| 1997 .270 162 5634 772 1522 305 40 132 730 20 56 60 495 1121 151 117 1998 .266 162 5641 734 1499 285 32 115 691 18 52 45 506 915 112 +155 1999 .264 161 5495 686 1450 285 30 105 643 24 56 49 500 978 118 151 2000 .270 162 5560 771 1514 328 38 164 717 25 38 64 495 1083 146 124 2002 .272 161 5582 768 1518 +348 36 167 731 34 52 56 472 1089 79 121 2003 .277 162 5564 688 1441 269 | | | | | | | | | | | | | | | | | |
| 1998 .266 162 5641 734 1499 285 32 115 691 18 52 45 506 915 112 +155 1999 .264 161 5495 686 1450 285 30 105 643 24 56 49 500 978 118 151 2000 .270 162 5560 771 1514 328 38 164 717 25 38 64 495 1083 146 124 2002 .272 161 5582 768 1518 +348 36 167 731 34 52 56 472 1089 79 121 2003 .277 162 5655 801 1567 318 *45 155 755 42 52 63 712 1089 79 121 2004 .266 162 5653 780 1441 269 | | | | | | | | | | | | | | | | | |
| 1999 .264 161 5495 686 1450 285 30 105 643 24 56 49 500 978 118 151 2000 .270 162 5565 748 1516 325 *49 116 711 24 51 35 556 1021 90 143 2001 .272 162 5560 771 1514 328 38 164 717 25 38 64 495 1083 146 124 2002 .272 161 5582 768 1518 +348 36 167 731 34 52 56 472 1089 79 121 2003 .277 162 5655 801 1567 318 *45 155 755 42 52 63 512 1027 94 139 2004 .266 162 5663 780 1494 310 | | | | | | | | | | | | | | | | | |
| 2000 .270 162 5615 748 1516 325 *49 116 711 24 51 35 556 1021 90 143 2001 .272 162 5560 771 1514 328 38 164 717 25 38 64 495 1083 146 124 2002 .272 161 5582 768 1518 +348 36 167 731 34 52 56 472 1089 79 121 2003 .277 162 5655 801 1567 318 *45 155 755 42 52 63 512 1027 94 139 2004 .266 162 5623 780 1494 310 24 191 735 46 40 64 513 382 116 130 2006 .289 162 5562 781 140 273 | | | | | | | | | | | | | | | | | |
| 2001 .272 162 5560 771 1514 328 38 164 717 25 38 64 495 1083 146 124 2002 .272 161 5582 768 1518 +348 36 167 731 34 52 56 472 1089 79 121 2003 .277 162 5655 801 1567 318 *45 155 755 42 52 63 512 1027 94 139 2004 .266 162 5663 780 1494 310 24 191 735 46 40 64 513 382 116 130 2005 .259 162 5564 688 1441 269 32 134 644 42 42 59 485 978 102 +155 2006 +.287 162 5602 #801 1608 275 <td></td> | | | | | | | | | | | | | | | | | |
| 2002 2.72 161 5582 768 1518 +348 36 167 731 34 52 56 472 1089 79 121 2003 2.77 162 5655 801 1567 318 *45 155 755 42 52 63 512 1027 94 139 2004 2.66 162 5623 780 1494 310 24 191 735 46 40 64 513 382 116 130 2005 2.59 162 5564 688 1441 269 32 134 644 42 42 59 485 978 102 +155 2006 +.287 162 5602 #801 1608 2.75 34 143 754 31 55 50 490 872 101 163 2007 2.64 162 5502 718 1460 2.73 36 118 671 34 45 48 512 839 112 149 2008 2.79 #163 5641 829 1572 298 49 111 791 52 72 36 529 979 102 142 2009 2.74 #163 5608 817 1539 2.71 40 172 770 51 57 45 585 1021 85 147 2010 2.73 162 5568 781 1521 318 *41 142 749 38 53 39 559 967 68 159 2011 2.47 162 5467 619 1357 259 25 103 572 31 2.5 37 440 1048 92 115 2012 2.60 162 5564 614 1346 285 15 151 590 29 32 52 533 1430 52 103 2014 2.54 162 5564 614 1346 285 15 151 590 29 32 52 533 1430 52 103 2014 2.54 162 5567 715 1412 316 27 128 675 25 44 53 544 1329 99 97 2015 2.47 162 5467 696 1349 277 44 156 661 30 41 40 439 1264 70 133 2016 2.51 162 5567 78 1444 286 31 206 781 26 30 44 513 1426 91 96 2017 2.60 162 5567 78 1412 316 27 128 675 25 44 53 544 1329 99 97 2015 2.47 162 5467 696 1349 277 44 156 661 30 41 40 439 1264 70 133 2016 2.51 162 5618 722 1409 288 35 200 690 27 43 44 513 1426 91 96 2017 2.60 162 5567 78 1412 316 27 128 675 25 44 53 544 1329 99 97 2015 2.47 162 5467 696 1349 277 44 156 661 30 41 40 439 1264 70 133 2016 2.51 162 5618 722 1409 288 35 200 690 27 43 44 513 1426 91 96 2017 2.60 162 5557 815 1444 286 31 206 781 26 39 46 593 1342 95 105 2018 2.50 162 5567 738 1379 317 22 166 704 19 38 37 534 1328 47 89 2019 2.70 162 5732 939 1547 318 23 +307 +906 10 41 81 525 1334 28 47 89 2019 2.70 162 5732 939 1547 318 23 +307 +906 10 41 81 525 1334 28 101 2020 2.42 60 1937 269 468 81 3 91 258 2 14 29 186 528 14 38 2021 2.41 162 5431 729 1311 271 17 228 690 7 42 70 525 1405 54 122 2022 2.48 162 5431 729 1311 271 17 228 690 7 42 70 525 1405 54 122 2022 2.48 162 5431 729 1311 271 17 228 690 7 42 70 525 1405 54 122 2022 2.48 162 5431 729 1311 271 17 228 690 7 42 70 525 1405 54 122 2022 2.48 1 | | | | | | | | | | | | | | | | | |
| 2003 | | 272 | | | | | | | | | | | | | | | |
| 2004 .266 162 5623 780 1494 310 24 191 735 46 40 64 513 982 116 130 2005 .259 162 5564 688 1441 269 32 134 644 42 42 59 485 978 102 +155 2006 +.287 162 5502 #801 1608 275 34 143 754 31 55 50 490 872 101 163 2007 .264 162 5522 718 1460 273 36 118 671 34 45 48 512 839 112 149 2008 .279 #163 5641 829 1572 298 49 111 791 52 72 36 529 979 102 142 2009 .274 #163 5608 817 1539 271 | | | | | | | | | | | | | | | | | |
| 2005 .259 162 5564 688 1441 269 32 134 644 42 42 59 485 978 102 +155 2006 +.287 162 5602 #801 1608 275 34 143 754 31 55 50 490 872 101 163 2007 .264 162 5522 718 1460 273 36 118 671 34 45 48 512 839 112 149 2008 .279 #163 5641 829 1572 298 49 111 791 52 72 36 529 979 102 142 2009 .274 #163 5608 817 1539 271 40 172 770 51 57 45 585 1021 88 147 2010 .273 162 5568 781 1521 318 | | | | | | | | | | | | | | | | | |
| 2006 +.287 162 5602 #801 1608 275 34 143 754 31 55 50 490 872 101 163 2007 .264 162 5522 718 1460 273 36 118 671 34 45 48 512 839 112 149 2008 .279 #163 5641 829 1572 298 49 111 791 52 72 36 529 979 102 142 2009 .274 #163 5608 817 1539 271 40 172 770 51 57 45 585 1021 85 147 2010 .273 162 5568 781 1521 318 *41 142 749 38 53 39 559 967 68 159 2011 .247 162 5487 619 1357 259 | | | | | | | | | | | | | | | | | |
| 2007 .264 162 5522 718 1460 273 36 118 671 34 45 48 512 839 112 149 2008 .279 #163 5641 829 1572 298 49 111 791 52 72 36 529 979 102 142 2009 .274 #163 5608 817 1539 271 40 172 770 51 57 45 585 1021 81 147 2010 .273 162 5568 781 1521 318 *41 142 749 38 53 39 559 967 68 159 2011 .247 162 5487 619 1357 259 25 103 572 31 25 37 440 1048 92 115 2012 .260 162 5562 701 1448 270 | | | | | | | | | | | | | | | | | |
| 2008 .279 #163 5641 829 1572 298 49 111 791 52 72 36 529 979 102 142 2009 .274 #163 5608 817 1539 271 40 172 770 51 57 45 585 1021 85 147 2010 .273 162 5568 781 1521 318 *41 142 749 38 53 39 559 967 68 159 2011 .247 162 5487 619 1357 259 103 572 31 25 37 440 1048 92 115 2012 .260 162 5562 701 1448 270 30 131 666 33 *56 53 505 1069 *135 149 2012 .260 162 5564 614 1346 285 15 | | | | | | | | | | | | | | | | | |
| 2010 .273 162 5568 781 1521 318 *41 142 749 38 53 39 559 967 68 159 2011 .247 162 5487 619 1357 259 25 103 572 31 25 37 440 1048 92 115 2012 .260 162 5562 701 1448 270 30 131 666 33 *56 53 505 1069 *135 149 2013 .242 162 5564 614 1346 285 15 151 590 29 32 52 533 1430 52 103 2014 .254 162 5567 715 1412 316 27 128 675 25 44 53 544 1329 99 97 2015 .247 162 5467 696 1349 277 | 2008 | .279 | #163 | 5641 | 829 | 1572 | 298 | 49 | 111 | 791 | 52 | 72 | 36 | 529 | 979 | 102 | 142 |
| 2010 .273 162 5568 781 1521 318 *41 142 749 38 53 39 559 967 68 159 2011 .247 162 5487 619 1357 259 25 103 572 31 25 37 440 1048 92 115 2012 .260 162 5562 701 1448 270 30 131 666 33 *56 53 505 1069 *135 149 2013 .242 162 5564 614 1346 285 15 151 590 29 32 52 533 1430 52 103 2014 .254 162 5567 715 1412 316 27 128 675 25 44 53 544 1329 99 97 2015 .247 162 5467 696 1349 277 | 2009 | | #163 | 5608 | | 1539 | | | | 770 | | | | | | | 147 |
| 2012 .260 162 5562 701 1448 270 30 131 666 33 *56 53 505 1069 *135 149 2013 .242 162 5564 614 1346 285 15 151 590 29 32 52 533 1430 52 103 2014 .254 162 5567 715 1412 316 27 128 675 25 44 53 544 1329 99 97 2015 .247 162 5467 696 1349 277 44 156 661 30 41 40 439 1264 70 133 2016 .251 162 5618 722 1409 288 35 200 690 27 43 44 513 1426 91 96 2018 .250 162 5526 738 1379 317 | | .273 | | | | | | | | | | | | | | | |
| 2013 | | | | | | | | | | | | | | | | | |
| 2014 .254 162 5567 715 1412 316 27 128 675 25 44 53 544 1329 99 97 2015 .247 162 5467 696 1349 277 44 156 661 30 41 40 439 1264 70 133 2016 .251 162 5618 722 1409 288 35 200 690 27 43 44 513 1426 91 96 2017 .260 162 5557 815 1444 286 31 206 781 26 39 46 593 1342 95 105 2018 .250 162 5526 738 1379 317 22 166 704 19 38 37 534 1328 47 89 2019 .270 162 5732 939 1547 318 | | | | | | | | | | | | | | | | | |
| 2015 .247 162 5467 696 1349 277 44 156 661 30 41 40 439 1264 70 133 2016 .251 162 5618 722 1409 288 35 200 690 27 43 44 513 1426 91 96 2017 .260 162 5557 815 1444 286 31 206 781 26 39 46 593 1342 95 105 2018 .250 162 5526 738 1379 317 22 166 704 19 38 37 534 1328 47 89 2019 .270 162 5732 939 1547 318 23 +307 +906 10 41 81 525 1334 28 101 2020 .242 60 1937 269 468 81 3 91 258 2 14 29 186 528 14 38 | | | | | | | | | | | | | | | | | |
| 2016 .251 162 5618 722 1409 288 35 200 690 27 43 44 513 1426 91 96 2017 .260 162 5557 815 1444 286 31 206 781 26 39 46 593 1342 95 105 2018 .250 162 5526 738 1379 317 22 166 704 19 38 37 534 1328 47 89 2019 .270 162 5732 939 1547 318 23 +307 +906 10 41 81 525 1334 28 101 2020 .242 60 1937 269 468 81 3 91 258 2 14 29 186 528 14 38 2021 .241 162 5431 729 131 271 1 | | | | | | | | | | | | | | | | | |
| 2017 .260 162 5557 815 1444 286 31 206 781 26 39 46 593 1342 95 105 2018 .250 162 5526 738 1379 317 22 166 704 19 38 37 534 1328 47 89 2019 .270 162 5732 939 1547 318 23 +307 +906 10 41 81 525 1334 28 101 2020 .242 60 1937 269 468 81 3 91 258 2 14 29 186 528 14 38 2021 .241 162 5431 729 1311 271 17 228 690 7 42 70 525 1405 54 122 2022 .248 162 5476 696 1356 269 18 178 668 10 46 62 518 1353 38 133 | | | | | | | | | | | | | | | | | |
| 2018 .250 162 5526 738 1379 317 22 166 704 19 38 37 534 1328 47 89 2019 .270 162 5732 939 1547 318 23 +307 +906 10 41 81 525 1334 28 101 2020 .242 60 1937 269 468 81 3 91 258 2 14 29 186 528 14 38 2021 .241 162 5431 729 1311 271 17 228 690 7 42 70 525 1405 54 122 2022 .248 162 5476 696 1356 269 18 178 668 10 46 62 518 1353 38 133 Totals .263 336,273 88,553 2,208 41,805 2,809 31,466 5,158 | | | | | | | | | | | | | | | | | |
| 2019 .270 162 5732 939 1547 318 23 +307 +906 10 41 81 525 1334 28 101 2020 .242 60 1937 269 468 81 3 91 258 2 14 29 186 528 14 38 2021 .241 162 5431 729 1311 271 17 228 690 7 42 70 525 1405 54 122 2022 .248 162 5476 696 1356 269 18 178 668 10 46 62 518 1353 38 133 Totals .263 336,273 88,553 2,208 41,805 2,809 31,466 5,158 | | | | | | | | | | | | | | | | | |
| 2020 .242 60 1937 269 468 81 3 91 258 2 14 29 186 528 14 38 2021 .241 162 5431 729 1311 271 17 228 690 7 42 70 525 1405 54 122 2022 .248 162 5476 696 1356 269 18 178 668 10 46 62 518 1353 38 133 Iotals .263 336,273 88,553 2,208 41,805 2,809 31,466 5,158 | | | | | | | | | | | | | | | | | |
| 2021 .241 162 5431 729 1311 271 17 228 690 7 42 70 525 1405 54 122 2022 .248 162 5476 696 1356 269 18 178 668 10 46 62 518 1353 38 133 Totals .263 336,273 88,553 2,208 41,805 2,809 31,466 5,158 | | | | | | | | | | | | | | | | | |
| 2022 .248 162 .5476 .696 .1356 .269 .18 .178 .668 .10 .46 .62 .518 .1353 .38 .133 Totals .263 .336,273 .88,553 .2,208 .41,805 .2,809 .31,466 .5,158 | | | | | | | | | | | | | | | | | 122 |
| Totals .263 336,273 88,553 2,208 41,805 2,809 31,466 5,158 | | | | | | | | | | | | | | | | | |
| | | | 102 | | 300 | | 200 | | 1,0 | | 10 | | - 02 | | 2000 | | 200 |
| | | | 9,811 | | 44,400 | | 16,203 | | 8,769 | | 2,793 | | 2,718 | | 58,517 | | 8,003 |

(+ - denotes major league leadership; # - denotes tie for major league leadership; * - denotes league leadership)

TWINS ANNUAL TEAM PITCHING

| YEAR 1961 | - W 70 | 90 | 4.28 | CG 49 | SHO 14 | 23 | 1432.1 | 5517 | 1415 | .256 | 778 | ER 681 | HR 163 | HB 45 | BB 570 | 914 | WP 42 | <u>BK</u> *1 |
|--------------|-----------|----------|--------------|----------|-----------|----------|-------------------|--------------|--------------|------|------------|------------|------------|-----------|---------------|-------------|-----------------|-----------------|
| 1961 | 91 | 71 | 3.89 | *53 | 11 | 23 27 | 1452.1 | 5524 | 1415 | .253 | 713 | 633 | 166 | 43 | *493 | *948 | 55 | 3 |
| 1963 | 91 | 70 | 3.28 | 58 | 12 | 30 | 1446.1 | 5468 | 1322 | .242 | 602 | 527 | 162 | 24 | 459 | 941 | 57 | 3 |
| 1964 | 79 | 83 | 3.58 | *47 | 4 | 28 | 1477.2 | 5600 | 1361 | .243 | 678 | 587 | 181 | 31 | 545 | 1099 | 73 | 3 |
| 1965 | +102 | 60 | 3.14 | 32 | 11 | 45 | 1457.1 | 5444 | 1278 | .235 | 600 | 508 | 166 | 27 | 503 | 934 | 44 | 2 |
| 1966 | 89 | 73 | 3.13 | +52 | 9 | 28 | 1438.2 | 5374 | 1246 | .232 | 581 | 501 | 139 | 27 | *392 | 1015 | 52 | +1 |
| 1967 | 91 | 71 | 3.14 | *58 | 16 | 24 | 1461.0 | 5509 | 1336 | .243 | 590 | 509 | 115 | 40 | *396 | 1089 | 49 | 3 |
| 1968 | 79 | 83 | 2.89 | 46 | 14 | 29 | 1433.1 | 5325 | 1221 | .229 | 546 | 461 | *92 | 42 | *414 | 996 | 52 | 6 |
| 1969 | 97 | 65 | 3.24 | 41 | 8 | *43 | +1497.2 | 5636 | 1388 | .246 | 618 | 539 | 119 | 38 | 524 | 906 | 48 | 1 |
| 1970 | 98 | 64 | 3.23 | 26 | 12 | *58 | 1448.1 | 5450 | 1329 | .244 | 605 | 520 | ^130 | 37 | 486 | 940 | 38 | 4 |
| 1971 | 74 | 86 | 3.81 | 43 | 9 | 25 | 1416.2 | 5385 | 1384 | .257 | 670 | 600 | 139 | 40 | 529 | 895 | 42 | 3 |
| 1972 1973 | 77 81 | 77 81 | 2.84 | 37 48 | 17 +18 | 34 34 | 1399.1 | 5164 5561 | 1188 1443 | .230 | 535 692 | 441 608 | 105 115 | 37 36 | 444 519 | 838 879 | +26 | 5 5 |
| 1974 | 82 | 80 | 3.64 | 43 | 11 | +29 | 1451.2 1455.1 | 5529 | 1445 | .260 | 669 | 589 | 115 | 38 | 513 | 934 | 38 | 3 |
| 1975 | 76 | 83 | 4.05 | 57 | 7 | 22 | 1423.0 | 5375 | 1381 | .257 | 736 | 640 | 137 | 36 | 617 | 846 | 49 | 6 |
| 1976 | 85 | 77 | 3.69 | 29 | 11 | 23 | 1459.0 | 5483 | 1421 | .259 | 704 | 599 | 89 | 38 | 610 | 762 | 61 | 12 |
| 1977 | 84 | 77 | 4.36 | 35 | 4 | 25 | 1442.0 | 5561 | 1546 | .278 | 776 | 698 | 151 | 37 | 507 | 737 | 48 | 5 |
| 1978 | 73 | 89 | 3.69 | 48 | 9 | 26 | 1459.2 | 5521 | 1468 | .266 | 678 | 599 | 102 | 33 | 520 | 703 | 51 | 14 |
| 1979 | 82 | 80 | 4.13 | 31 | 6 | 33 | 1444.1 | 5578 | 1590 | .285 | 725 | 663 | 128 | 15 | 452 | 721 | 39 | 7 |
| 1980 | 77 | 84 | 3.93 | 35 | 9 | 30 | 1451.0 | 5529 | 1502 | .272 | 724 | 634 | 120 | 23 | 468 | 744 | 32 | 10 |
| 1981 | 41 | 68 | 3.98 | 13 | 6 | 22 | 979.2 | 3757 | 1021 | .272 | 486 | 433 | 79 | 17 | 376 | 500 | 19 | 14 |
| 1982 | 60 | +102 | 4.72 | 26 | 7 | 30 | 1433.0 | 5516 | 1484 | .269 | 819 | 752 | 208 | +12 | 643 | 812 | 45 | 12 |
| 1983 | 70 | 92 | 4.66 | 20 | 5 | 39 | 1437.1 | 5572 | 1559 | .280 | 822 | 745 | 163 | 35 | 580 | 748 | 41 | 13 |
| 1984 | 81 | 81 | 3.85 | 32 | 9 | 38 | 1437.2 | 5504 | 1429 | .260 | 675 | 615 | 159 | 35 | 463 | 713 | 38 | 7 |
| 1985 1986 | 77 71 | 85 91 | 4.48 | +41 | 7 | 34 24 | 1426.1 1432.2 | 5473 5619 | 1468 1579 | .268 | 782 839 | 710 759 | 164 200 | 30 46 | *462 503 | 767 937 | 51 58 | 11 |
| 1987 | 85 | 77 | 4.77 | 16 | 4 | 39 | 1432.2 | 5514 | 1465 | .266 | 806 | 734 | 210 | 50 | 564 | 990 | 62 | 5 10 |
| 1988 | 91 | 71 | 3.93 | 18 | 9 | 52 | 1431.2 | 5477 | 1457 | .266 | 672 | 625 | 146 | 42 | 453 | 897 | 43 | 38 |
| 1989 | 80 | 82 | 4.28 | 19 | 8 | 38 | 1429.1 | 5548 | 1495 | .269 | 738 | 680 | 139 | 38 | 500 | 851 | 46 | 13 |
| 1990 | 74 | 88 | 4.12 | 13 | 13 | 43 | 1435.2 | 5531 | 1509 | .273 | 729 | 658 | 134 | 27 | 489 | 872 | 55 | 5 |
| 1991 | *95 | 67 | 3.69 | 21 | 12 | 53 | 1449.1 | 5491 | 1402 | .255 | 652 | 595 | 139 | 27 | 488 | 876 | 57 | 5 |
| 1992 | 90 | 72 | 3.70 | 16 | 13 | 50 | 1453.0 | 5472 | 1391 | .254 | 653 | 598 | 121 | 36 | 479 | 923 | 52 | 5 |
| 1993 | 71 | 91 | 4.71 | 5 | 3 | 44 | 1444.1 | 5618 | 1591 | .283 | 830 | 756 | 148 | 45 | *514 | 901 | 43 | 13 |
| 1994 | 53 | 60 | 5.68 | 6 | 4 | 29 | 1005.0 | 4009 | 1197 | .299 | 688 | 634 | 153 | 31 | 388 | 602 | 43 | 4 |
| 1995 | 56 | +88 | 5.76 | 7 | 2 | 27 | 1272.2 | 5052 | 1450 | .287 | 889 | 815 | 210 | 36 | 533 | 790 | 52 | 4 |
| 1996 1997 | 78 68 | 84 94 | 5.28 5.00 | 13 10 | 5 4 | 31 30 | 1439.2 1434.0 | 5645 5641 | 1561 1596 | .277 | 900 | 844 796 | 233 187 | 41 33 | 581 *495 | 959 908 | 49 66 | 3 |
| 1997 | 70 | 92 | 4.75 | 7 | 8 | 42 | 1434.0 | 5715 | 1622 | .284 | 861 818 | 764 | 180 | 44 | +457 | 952 | 55 | 6 5 |
| 1999 | 63 | *97 | 5.01 | 13 | 8 | 34 | 1423.1 | 5621 | 1591 | .283 | 845 | 792 | 208 | *28 | 487 | 927 | 57 | 6 |
| 2000 | 69 | *93 | 5.14 | 6 | 4 | 35 | 1432.2 | 5696 | 1634 | .287 | 880 | 819 | 212 | +35 | 516 | 1042 | 68 | 4 |
| 2001 | 85 | 77 | 4.51 | 12 | 8 | 45 | 1441.1 | 5576 | 1494 | .268 | 766 | 722 | 192 | 56 | 445 | 965 | 58 | 2 |
| 2002 | 94 | 67 | 4.12 | 8 | 9 | 47 | 1444.2 | 5578 | 1454 | .261 | 712 | 662 | 184 | *45 | 439 | 1026 | 62 | 3 |
| 2003 | 90 | 72 | 4.41 | 7 | 8 | 45 | 1462.0 | 5699 | 1526 | .268 | 758 | 716 | 187 | 50 | 402 | 997 | 62 | 9 |
| 2004 | 92 | 70 | *4.03 | 4 | 9 | 48 | +1476.0 | 5702 | 1523 | .267 | *715 | *661 | 167 | 54 | *431 | 1123 | 45 | ^1 |
| 2005 | 83 | 79 | 3.71 | *9 | 8 | 44 | 1464.1 | 5590 | 1458 | .261 | 662 | 604 | 169 | 43 | +348 | 965 | 35 | 4 |
| 2006 | 96 | 66 | 3.95 | 1 | 6 | 40 | 1439.1 | 5586 | 1490 | .267 | 683 | 632 | 182 | +36 | | ^1164 | 40 | 3 |
| 2007 2008 | 79 88 | 83 75 | 4.15 4.16 | 5 5 | 8 10 | 38 42 | 1436.2 *1459.0 | 5588 5715 | 1505 1568 | .269 | 725 745 | 663 675 | 185 183 | 51 +31 | 420 +406 | 1094 995 | 46 45 | 5 4 |
| 2008 | 87 | 75 76 | 4.16 | 4 | 7 | 42 | *1459.0 | 5663 | 1542 | .272 | 745 765 | 726 | 185 | +31 | *466 | 1052 | 43 | 3 |
| 2010 | 94 | 68 | 3.95 | 9 | 13 | 40 | 1453.0 | 5603 | 1493 | .266 | 671 | 638 | 155 | 47 | +383 | 1032 | *41 | 4 |
| 2011 | 63 | 99 | 4.58 | 7 | 8 | 32 | 1421.2 | 5571 | 1564 | .281 | 804 | 724 | 161 | 54 | 480 | 940 | 47 | 5 |
| 2012 | 66 | 96 | 4.77 | 3 | 6 | 35 | 1438.2 | 5610 | 1536 | .274 | 832 | 762 | 198 | 57 | 465 | 943 | 60 | ^2 |
| 2013 | 66 | 96 | 4.55 | 1 | 7 | 40 | 1450.1 | 5679 | 1591 | .280 | 788 | 733 | 168 | 44 | 458 | 985 | 50 | 4 |
| 2014 | 70 | 92 | 4.57 | 2 | 7 | 38 | 1435.0 | 5665 | 1588 | .280 | 777 | 728 | 147 | 45 | 408 | 1031 | 50 | 6 |
| 2015 | 83 | 79 | 4.07 | 2 | 12 | 45 | 1443.0 | 5600 | 1506 | .269 | 700 | 653 | 163 | *41 | 413 | 1046 | 54 | 2 |
| 2016 | 59 | +103 | 5.08 | 4 | 3 | 26 | 1443.0 | 5722 | 1617 | .283 | 889 | 814 | 221 | 41 | 479 | 1191 | 83 | 7 |
| 2017 | 85 | 77 | 4.59 | 6 | 11 | 42 | 1436.0 | 5587 | 1487 | .266 | 788 | 732 | 224 | 69 | 483 | 1166 | 52 | 8 |
| 2018 | 78 | 84 | 4.50 | 2 | 25 | 37 | 1443.1 | 5560 | 1425 | .256 | 775 | 721 | 198 | 80 | 573 | 1377 | 59 | *0 |
| 2019 2020 | 101 36 | 61 24 | 4.18 | 1 | 10 | ^50 | 1463.1 | 5671 | 1456 448 | .257 | 754 215 | 680 204 | 198 | 61 21 | 452 | 1463 535 | 71 20 | 5 |
| 2020 | 73 | 89 | 3.58 4.83 | 0 | 9 | 17 42 | 513.1 1419.1 | 1927 5460 | 1392 | .252 | 834 | 762 | +62 239 | 62 | 170 484 | 1317 | 48 | 1 |
| 2021 | 78 | 84 | 3.98 | 0 | 17 | 28 | 1419.1 | 5458 | 1320 | .242 | 684 | 636 | 184 | 66 | 468 | 1336 | 50 | 4 |
| Totals | 70 | 4,936 | | 1,302 | 17 | 2,214 | | 336,832 | 1020 | .265 | | 0,504 | | 2,487 | | 58,571 | - 00 | 365 |
| | 4,867 | | 4.17 | | 542 | - | 87,503.0 | | 89,142 | | 44,646 | | 9,979 | | 29,361 | | 3,076 | |

^{(+ —} denotes major league leadership; ^ — denotes tie for league leadership; * — denotes league leadership)

TWINS ANNUAL TEAM FIELDING

| YEAR | PCT | G | PO | A | E | TC | DP | TP | PB |
|--------------|-------|-------------|---------|---------|------------|--------------|-------|----|-----|
| 1961 | .971 | 161 | 4296 | 1628 | 174 | 6098 | 150 | 0 | 16 |
| 1962 | .979 | *163 | 4379 | 1778 | 129 | 6286 | *173 | 0 | 13 |
| 1963 | .976 | 161 | 4333 | 1597 | 144 | 6074 | 140 | 0 | 13 |
| 1963 1964 | .977 | 163 *162 | 4416 | 1645 | 145 | 6206 | 131 | 0 | 18 |
| 1965 | .973 | *162 | 4366 | 1770 | 172 | 6308 | 158 | 0 | 16 |
| 1966 | .977 | 162 | 4316 | 1589 | 139 | 6044 | 118 | +1 | 5 |
| 1967 | .978 | +164 | 4383 | 1595 | 132 | 6110 | 123 | 0 | 14 |
| 1968 | .973 | 162 | 4300 | 1712 | 170 | 6182 | 117 | 1 | 9 |
| 1969 | .977 | 162 | +4503 | 1856 | 150 | +6509 | 177 | 0 | 18 |
| 1970 | .980 | 162 | 4345 | 1636 | 123 | 6104 | 130 | 0 | 11 |
| 1971 | .980 | 160 | 4248 | 1603 | 118 | 5969 | 134 | 0 | 12 |
| 1972 | .974 | 154 | 4198 | 1730 | 159 | 6087 | 133 | 0 | 7 |
| 1973 | .978 | +162 | 4355 | 1761 | 139 | 6255 | 147 | 0 | 19 |
| 1974 | .976 | +163 | 4366 | 1771 | 151 | 6288 | 164 | 0 | 7 |
| 1975 | .973 | 159 | 4269 | 1842 | 170 | 6281 | 147 | 0 | 9 |
| 1976 | .973 | +162 | 4377 | 1823 | 170 | 6372 | +182 | +1 | 11 |
| 1970 | | +102 | | 1932 | | 6402 | | | |
| 1977 1978 | .978 | 161 | 4326 | 1932 | 144 | 6402 | 184 | 0 | 10 |
| 1978 | .977 | 162 | 4379 | 1943 | 146 | 6468 | 171 | 0 | 7 |
| 1979 | .979 | *162 | 4333 | +2007 | 134 | *6474 | +203 | 0 | 5 |
| 1980 | .977 | 161 | 4353 | *1996 | 148 | *6497 | 192 | 0 | 8 |
| 1981 | .978 | *110 | 2939 | 1268 | 96 | 4303 | 103 | 0 | 3 |
| 1982 | .982 | 162 | 4299 | 1560 | 108 | 5967 | 162 | 1 | 6 |
| 1983 | .980 | 162 | 4312 | 1700 | 121 | 6133 | 170 | +1 | 11 |
| 1984 | .980 | 162 | 4313 | 1678 | *120 | 6111 | 134 | +1 | 4 |
| 1985 | .980 | 162 | 4279 | 1732 | 120 | 6131 | 139 | 0 | 13 |
| 1986 | .980 | 162 | 4298 | 1626 | 118 | 6042 | 168 | 0 | 12 |
| 1987 | +.984 | +162 | 4282 | 1609 | +98 | 5989 | 147 | 0 | 21 |
| 1988 | +.986 | *162 | 4295 | 1500 | +84 | 5879 | 155 | +2 | 13 |
| 1989 | .982 | *162 | 4288 | 1598 | 107 | 5993 | 141 | 0 | 8 |
| 1990 | .983 | +162 | 4307 | 1705 | 101 | 6113 | 161 | +2 | 11 |
| 1991 | .985 | 162 | 4348 | 1779 | 95 | 6222 | 161 | 0 | 12 |
| 1992 | .985 | 162 | 4359 | 1776 | 95 | 6230 | 155 | 0 | 14 |
| 1993 | .984 | 162 | 4333 | 1755 | 100 | 6188 | 160 | 0 | 21 |
| 1994 | .982 | 113 | 3015 | 1186 | 75 | 4276 | 99 | Ö | 5 |
| 1995 | .981 | 144 | 3818 | 1487 | 100 | 5405 | 141 | Ö | 11 |
| 1996 | .984 | 162 | 4319 | 1519 | 94 | 5932 | 142 | 0 | 11 |
| 1007 | .983 | 162 | 4302 | 1694 | 101 | 6097 | 170 | 0 | 14 |
| 1997 1998 | .982 | 162 | 4343 | 1585 | 101 108 | 6097 6036 | 135 | 0 | 11 |
| 1999 | .985 | 161 | 4270 | 1613 | 92 | 5975 | 150 | 0 | 12 |
| 2000 | .983 | 162 | 4270 | 1526 | 102 | 5926 | 155 | 0 | 13 |
| 2000 | .982 | 162 | | 1542 | 102 | 5974 | 118 | 0 | 4 |
| 2001 | | | 4324 | | | 5830 | 124 | | ^5 |
| 2002 | +.987 | 161 | 4334 | 1422 | +74 | 2020 | 124 | 0 | |
| 2003 | .985 | 162 | 4386 | 1481 | 87 | 5954 | 114 | 0 | 10 |
| 2004 | .984 | 162 | +4428 | 1658 | 101 | 6187 | 158 | 0 | *6 |
| 2005 | .984 | 162 | 4393 | 1764 | 102 | *6259 | 171 | 0 | 9 |
| 2006 | .986 | 162 | 4318 | 1647 | 84 | 6049 | 135 | 1 | 5 |
| 2007 | .984 | 162 | 4310 | 1611 | 95 | 6017 | 151 | 0 | 6 |
| 2008 | .982 | 163 | 4377 | 1682 | 108 | 6167 | 168 | 0 | 4 |
| 2009 | .987 | 163 | 4359 | 1565 | 76 | 6000 | 135 | 0 | 16 |
| 2010 | .987 | 162 | 4358 | 1710 | 78 | 6146 | 150 | 0 | 8 |
| 2011 | .980 | 162 | 4265 | 1621 | 119 | 6005 | 153 | 0 | 12 |
| 2012 | .983 | 162 | 4316 | +1784 | 107 | 6207 6155 | +188 | 0 | 8 |
| 2013 | .987 | 162 | 4351 | 1723 | 81 | 6155 | 178 | 0 | 6 |
| 2014 | .984 | 162 | 4305 | 1579 | 97 | 5981 | 136 | 0 | 8 |
| 2015 | .986 | 162 | 4329 | 1637 | 86 | 6052 | 150 | 0 | 3 |
| 2016 | .979 | 162 | 4329 | 1610 | 126 | 6065 | 172 | 0 | 9 |
| 2017 2018 | .987 | 162 | 4308 | 1477 | 78 | 5863 | 143 | 1 | 16 |
| 2018 | .984 | 162 | 4330 | 1454 | 97 | 5881 | 127 | 0 | 12 |
| 2019 | .981 | 162 | 4390 | 1405 | 111 | 5906 2019 | 130 | +2 | 15 |
| 2020 | .990 | 60 | 1540 | 459 | ^20 | 2019 | 39 | 0 | 7 |
| 2021 | .982 | 162 | 4258 | 1420 | 107 | 5785 | 138 | 1 | 13 |
| 2022 | .985 | 162 | 4310 | 1306 | 83 | 5699 | 119 | ^2 | 12 |
| Totals | .981 | 9,811 | 262,501 | 100,683 | 7,012 | 370.196 | 7.274 | 17 | 647 |
| | | -, | , | , | -, | , | -, | | |

TWINS ANNUAL ATTENDANCE

| | I W | nna Gni | UAL A | ILUNAN | J E | |
|------------------|----------|----------------------|--------------|------------------------|----------|------------------|
| | HOME | | | | ROAD | |
| AVERAGE | OPENINGS | ATTENDANCE | YEAR | ATTENDANCE | OPENINGS | AVERAGE |
| 16,756 | 75 | 1,256,723 | 1961 | 798,856 | 68 | 11,748 |
| 18,857 | 76 | 1,433,116 | 1962 | 933,850 | 73 | 12,792 |
| 18,509 | 76 | *1,406,652 | 1963 | 704,531 | 70 | 10,064 |
| 15,285 | 79 | 1,207,514 | 1964 | 908,892 | 68 | 13,366 |
| 19,003 | 77 | *1,463,268 | 1965 | 1,178,475 | 69 | 17,079 |
| 16,356 | 77 | 1,259,374 | 1966 | 1,099,594 | 67 | 16,412 |
| 19,520 | 76 | 1,483,547 | 1967 | 1,325,806 | 71 | 18,673 |
| 15,043 | 76 | 1,143,257 | 1968 | 1,117,915 | 72 | 15,527 |
| 17,299 | 78 | 1,349,327 | 1969 | 1,071,961 | 76 | 14,105 |
| 16,388 | 77 | 1,261,887 | 1970 | 1,220,644 | 78 | 15,649 |
| 12,545 | 75 69 | 940,858 | 1971 1972 | 1,079,903 | 75 | 14,399 |
| 11,564 | 76 | 797,901 | 1972 | 846,606 | 71 75 | 11,924 |
| 11,941 | | 907,499 | | 1,168,020 | | 15,574 |
| 8,603 | 77 73 | 662,401 | 1974 | 968,275 | 75 71 | 12,910 |
| 10,098 | 75 75 | 737,156 | 1975 1976 | 892,629 | 71 | 12,572 14.151 |
| 9,539 | 75 77 | 715,394 1,162,727 | | 1,089,625 | 77 75 | |
| 15,100 10,505 | 75 | 787,878 | 1977 1978 | 1,416,698 1,316,701 | 73 | 18,889 18,037 |
| | | | 1979 | | 73 78 | |
| 14,274 | 75 73 | 1,070,521 | 1979 | 1,471,004 | 78 77 | 18,859 |
| 10,537 7,951 | 73 59 | 769,206 469,206 | 1981 | 1,363,019 844.101 | 49 | 17,702 17,227 |
| 11,373 | 81 | 921.186 | 1982 | 1.452.080 | 79 | 18,381 |
| 10,737 | 80 | 858,939 | 1983 | 1,502,733 | 79 | 19,516 |
| 19,737 | 81 | 1,598,692 | 1984 | 1,549,501 | 76 | 20,388 |
| 20,393 | 81 | 1,651,814 | 1985 | | 76 75 | 21,394 |
| 15,499 | 81 | 1,255,453 | 1986 | 1,604,574 1,707,440 | 75 79 | 21,613 |
| 25,703 | 81 | 2,081,976 | 1987 | 1,880,273 | 78 | 24,106 |
| 37,416 | 81 | *3,030,672 | 1988 | 1,980,570 | 77 | 25.722 |
| 28,117 | 81 | 2,277,438 | 1989 | 1,988,012 | 77 | 25,722 |
| 21,895 | 80 | 1,751,584 | 1990 | 2,003,575 | 78 | 25,687 |
| 28,319 | 81 | 2,293,842 | 1991 | 2,306,583 | 80 | 28,832 |
| 30.647 | 81 | 2,482,428 | 1992 | 2,274,513 | 79 | 28,791 |
| 25,292 | 81 | 2,048,673 | 1993 | 2,300,021 | 78 | 29,487 |
| 23,704 | 59 | 1.398.565 | 1994 | 1.695.166 | 54 | 31.392 |
| 14,690 | 72 | 1,057,667 | 1995 | 1,634,586 | 71 | 23.022 |
| 17,967 | 80 | 1,437,352 | 1996 | 2,013,348 | 80 | 25,169 |
| 17,421 | 81 | 1,411,064 | 1997 | 2,095,535 | 80 | 26,194 |
| 14,395 | 81 | 1,165,980 | 1998 | 2.161.775 | 81 | 26,689 |
| 14,850 | 81 | 1,202,829 | 1999 | 2,245,944 | 80 | 28,074 |
| 13,093 | 81 | 1,059,715 | 2000 | 2,332,786 | 81 | 28,800 |
| 22,287 | 80 | 1,782,926 | 2001 | 2,274,453 | 81 | 28,080 |
| 23,759 | 81 | 1,924,473 | 2002 | 2,144,110 | 80 | 26,801 |
| 24.025 | 81 | 1.946.011 | 2003 | 2,027,406 | 81 | 25,030 |
| 23,598 | 81 | 1,911,418 | 2004 | 2,144,301 | 80 | 26,804 |
| 25,114 | 81 | 2,304,243 | 2005 | 2,217,442 | 81 | 27,376 |
| 28,210 | 81 | 2,285,018 | 2006 | 2,267,564 | 81 | 27,995 |
| 28,350 | 81 | 2,296,383 | 2007 | 2,501,160 | 81 | 30,549 |
| 28,425 | 81 | 2,302,431 | 2008 | 2,402,520 | 81 | 29,299 |
| 29,466 | 82 | 2,416,237 | 2009 | 2,251,837 | 81 | 27,800 |
| 39,798 | 81 | 3,223,640 | 2010 | 2,215,392 | 81 | 27,351 |
| 39,112 | 81 | 3,168,107 | 2011 | 2,344,923 | 81 | 28,950 |
| 34,512 | 81 | 2,776,354 | 2012 | 2,284,261 | 81 | 28,201 |
| 30,588 | 81 | 2,477,644 | 2013 | 2,188,785 | 81 | 27,022 |
| 27,785 | 81 | 2,250,606 | 2014 | 2,128,518 | 79 | 26,943 |
| 27,408 | 81 | 2,220,054 | 2015 | 2,344,521 | 80 | 29,307 |
| 24,245 | 81 | 1,963,912 | 2016 | 2,215,948 | 81 | 27,357 |
| 25,641 | 80 | 2,051,279 | 2017 | 2,223,833 | 80 | 27,798 |
| 24,489 | 80 | 1,959,197 | 2018 | 2,188,388 | 81 | 27,017 |
| 28,322 | 81 | 2,294,152 | 2019 | 1,880,642 | 81 | 23,217 |
| | 31 | | 2020 | | 29 | |
| 16,377 | 80 | 1,310,199 | 2021 | 1,360,356 | 79 | 17,220 |
| 22,514 | 80 | 1,801,128 | 2022 | 1,825,897 | 80 | 22,824 |
| 20,937 | 4,773 | 99,936,693 | TOTALS | 104,978,377 | 4,660 | 22,527 |

(* — denotes league leadership)

MISC. ATTENDANCE FACTS AND FIGURES

- Through the first 12 seasons at Target Field, the Twins have drawn 27,464,644 total fans in 969 home dates (3,223,640 in 2010; 3,168,107 in 2011; 2,776,354 in 2012; 2,477,644 in 2013; 2,250,606 in 2014; 2,220,054 in 2015, 1,963,912 in 2016, 2,051,279 in 2017, 1,959,197 in 2018, 2,294,152 in 2019, 1,310,199 in 2021 and 1,801,128 in 2022), averaging 28,343 fans per opening. The 2020 season was played without fans due to COVID-19 and the 2021 season had limited capacity crowds.
- The Twins have sold out 183 regular season dates at Target Field in 969 openings since 2010. They sold out 81 in 2010, 57 in 2011, eight in 2012, six in 2013, none in 2014, six in 2015, one in 2016, one in 2017, one in 2018, 12 in 2019, 8 in 2021 and 2 in 2022.

| IWINS CONSECUTIVE HOME CROWD STREAKS | | | | |
|--------------------------------------|-----------------------|--------------------------------------|--|--|
| | IMING CONSECUTIVE IIC | JIIL OKOTTO STREAMS | | |
| AT LEAST | OPENINGS | DATES | | |
| 10,000 | 1,383 | September 21, 2001-end of 2019 | | |
| 20,000 | 403 | September 18, 2009-September 7, 2014 | | |
| 30,000 | 169 | September 18, 2009-August 27, 2012 | | |
| | | July 3-August 31, 2010 | | |
| 50.000 | 44 | July 8-22, 1988 | | |
| | | | | |

TWINS HOME ATTENDANCE HIGHS

| EVENT | OPPONENT | DATE | ATTENDANCE |
|--------------------------|-----------------|--------------------|--|
| World Series Game | St. Louis | October 25. 1987 | |
| Championship Series Game | Anaheim | October 9, 2002 | |
| Division Series Game | Oakland | October 5, 2002 | |
| All-Star Game | National League | July 16. 1985 | 54.960 |
| Opening Day | Toronto | April 8. 1988 | 53.067 |
| Single Weekday | Detroit | October 6 2009 | 54 088 |
| Single Weeknight | Kansas City | September 25, 1987 | 52,704 |
| Doublohoodor | California | Iuly 16 1067 | 12 110 |
| Twi-Night Doubleheader | Oakland | July 28, 1990 | 51,017 |
| Saturday Morning | Chicago-AL | September 17, 1988 | |
| Saturday Afternoon | New York-AL | August 13, 1988 | |
| Saturday Night | Milwaukee | July 9. 1988 | |
| Sunday | Kansas City | September 27, 1987 | 51,017 46,439 51,963 52,293 53,106 |
| Holiday Morning | New York-Al | May 30, 1962 | 39.720 |
| Afternoon | Baltimore | July 4. 1992 | 48,028 |
| Night | Kansas City | July 4. 1973 | 45.890 |
| Doubleheader | Chicago-AĹ | July 4. 1961 | |
| Twi-Nighter | Texas | Julý 4, 1975 | 39,720 48,028 45,890 23,592 25,714 |
| Three-Date Series | New York-Al | August 12-14, 1988 | 155,509 |
| | Friday Night | | 52,230 |
| | | | |
| | | | 51,316 |
| Four-Date Series | Oakland | August 16-19, 1991 | 191,938 |
| | | | 50,019 |
| | Saturday Night | | |
| | Sunday Night | | 44,295 |
| | Monday Night | | 45,544 |
| Season, Home | | 2010 | |
| Season, Road | | 2007 | 2.501.160 |
| Game, Road | New York-AL | June 20. 1965 | 71,245 |
| | | | 537 |

| TWING REGILLAR SEASON HOME | CDOMPC OF EU OOU OD MODE |
|----------------------------|--------------------------|
| | |

| RANK | ATTENDANCE | DATE | OPPONENT | D-N | DAY | SCOR |
|------|------------|---------|--|-----|-----------|----------|
| | | | Detroit | D | Tuesday | |
| 1 | 53 106 | 9-27-87 | Kansas City | D | Sundav | 8- |
| | 53.067 | 4-8-88 | TorontoTexas | NN | Friday | 6- |
| | 53.031 | 4-10-92 | Texas | NN | Friday | 7- |
| | E2 701 | 0.25.07 | Kanaga City | N | Friday | Α. |
| | 52.625 | 10-1-88 | California New York-AL Milwaukee Baltimore | NN | Saturdav | 10- |
| | 52,394 | 4-4-89 | New York-AL | N | Tuesday | 2- |
| | 52,293 | 7-9-88 | Milwaukee | N | Saturday | 4- |
| | 52,284 | 7-22-88 | Baltimore | N | Friday | 6- |
| J | 52.2/9 | 4-6-82 | Seattle | N | Tuesdáy | 7-1 |
| 1 | 52,230 | 8-12-88 | Seattle New York-AL | N | Friday | 4- |
| 2 | 52,080 | 8-17-91 | Oakland | N | Saturday | 12- |
| | 52,008 | | 0akland | N | Saturday | 4- |
| 1 | 51,963 | 8-13-88 | New York-AL | D | Saturday | 12- |
| 5 | 51,863 | 5-16-84 | Toronto | D | Wednesday | 7- |
| ô | 51,717 | 4-25-87 | California | N | Saturday | 8- |
| 7 | 51,687 | 7-27-88 | Toronto | D | Wednesday | 1- |
| 3 | 51,617 | 4-6-93 | Chicago-AL | N | Tuesday | 5-1 |
| 9 | 51,316 | 8-14-88 | New York-AL | D | Sunday | 6- |
| D | 51,285 | 7-8-88 | Milwaukee | N | Friday | 3- |
| 1 | 51.163 | 4-15-85 | California | N | Mondav | 0- |
| 2 | 51,155 | 10-4-09 | Kansas City | D | Sunday | 13- |
| 3 | 51,122 | 9-5-87 | Milwaukee | N | Saturday | 2- |
| 1 | 51 085 | 6-30-91 | Chicago-Al | D | Sunday | 3- |
| 5 | 51,058 | 10-5-91 | Toronto | N | Saturday | 3- |
| ô | 51,043 | 8-1-92 | Milwaukee | N | Saturday | 9- |
| 7 | 51,017 | 7-28-90 | Oakland | N | Saturday | 1-4 & 9- |
| 3 | 51,011 | 9-7-96 | California Texas | N | Saturday | 6- |
| 9 | 50,818 | 4-11-92 | Texas | N | Saturday | 8-1 |
| J | 50,525 | 6-29-91 | Chicago-AL Toronto | N | Saturday | 4- |
| 1 | 50,465 | 8-22-92 | Toronto | N | Saturday | 2- |
| 2 | 50,237 | 8-8-87 | Oakland | N | Saturday | 9- |
| 3 | 50,020 | 7-10-88 | Milwaukee Oakland | D | Sunday | 2- |
| 4 | 50.019 | 8-16-91 | Oakland | N | Friday | 5- |

TARGET FIELD TOP ATTENDANCE FIGURES

EXHIBITION: 32,995 on Friday, April 2, 2010 vs. St. Louis

REGULAR SEASON: 41,378 on Saturday, July 2, 2011 vs. Milwaukee

POSTSEASON: 42,035 on Thursday, October 7, 2010 (Game 2) vs. New York-AL

2-GAME SERIES: 77,887 from May 10-11, 2011 vs. Detroit

3-GAME SERIES: 123,385 from July 1-3, 2011 vs. Milwaukee

4-GAME SERIES: 164,950 from August 18-21, 2011 vs. New York-AL

ANY EVENT: 44,152 on July 18, 2015 for Kenny Chesney's "The Big Revival" tour and Jason Aldean's "The Burn It Down" tour

TWINS INDIVIDUAL SINGLE-GAME RECORDS

| | BATTINI | G AND BASERUNNING - | |
|--|---|--|--|
| CATEGORY | RECORD | PLAYER | OPPONENT AND DATE |
| At-Bats | */ | Gladden | Texas, May 20, 1989 |
| | | Willingham | Chicago-AL, August 3, 2014 Milwaukee, May 12, 1972 |
| X-Inning | 10 | | |
| | | Ihompson (22 inn.) | Milwaukee, May 12, 1972 |
| | | lovar (22 inn.) | Milwaukee, May 12, 1972 |
| _ | _ | Mack (22 inn.) | Cleveland, August 31, 1993 |
| Runs | 5 | Carew | Chicago-AL, June 26, 1977 |
| | | | Toronto, September 16, 1983 |
| | | Molitor | Detroit, April 24, 1996 |
| | | Rivas | Cleveland, June 4, 2002 |
| Hits | 6 | Puckett | Milwaukee, August 30, 1987 |
| | | | Texas, May 23, 199 |
| Extra-Base Hits | 4 | 9 times, last Polanco | Cleveland, September 6, 202 |
| Total Bases | 14 | Puckett | Milwaukee, August 30, 198 |
| Singles | 5 | 13 times, last Rosario | Kansas City (second game), July 1, 201 |
| Doubles | 4 | Puckett | |
| friples | *3 | Span | Detroit, June 29, 2010 |
| • | | Landreaux | Texas, July 3, 1980 |
| Home runs, Inning | *2 | Cuddyer | Kansas City, August 23, 200 |
| Home runs, Game | 3 | Allison | Texas, July 3, 198 |
| , | | Killebrew | Boston (first game), September 21, 1963 |
| | | | Kansas City, July 3, 197 |
| | | Morneau | Chicago-AL (second game), July 6, 2007 |
| | | | Cleveland, August 1, 2016 |
| | | Dozier | Kansas City Sentember 5, 2011 |
| | | Rosario | Seattle June 13 201 |
| | | Ruxton | Seattle, June 13, 2017 Toronto, August 27, 2017 |
| | | Rosario | Cleveland, June 3, 2018 |
| | | | Cleveland, June 6, 2019 |
| | | | |
| | | Cruz | |
| | | | |
| RRI | 8 | G Adams | Chicago-AL, May 16, 202 |
| (DI | 0 | | Texas, May 20, 1989 |
| Walks | 5 | 2mallov | Baltimore, May 7, 1978 |
| Strikanute | 5 | Allicon | Detroit, September 2, 1965 |
| Y_Inning | 5 | 6 times last Sanó (17 inn) | Boston, June 18, 2019 |
| CDP | 3 | Torroll | Seattle, April 11, 1977 |
| uDI | J | I M Morales | Milwaukee, May 17, 1980 |
| Cacrificae | 2 | Plylovon | Mılwaukee, May 17, 1980 Baltimore, July 27, 1970 |
| Sacrifica Eliac | | A2 times last Corden | Detroit, August 2, 2022 |
| Y_Inning | 2 | 2 times last Dozier (11 inn.) | Milwaukaa May 10 2011 |
| Lit by Ditch | | Kockio | Milwaukee, May 19, 2012 Chicago-AL, July 27, 2004 |
| | J | Kusick (11 inn) | Milwaukee, August 27, 1975 |
| Ý Inning | | | WIIIWaunce, August 21, 131, |
| X-Inning | | | |
| X-Inning | 4 | Hisle | Kansas City, June 30, 1976 |
| X-InningStolen Bases | 4 | Hisle | Kansas City, June 30, 1976 |
| X-InningStolen Bases | 4 | Hisle | Kansas City, June 30, 1976 |
| X-InningStolen Bases | RECORD 13.0 | Hisle | |
| X-Inning | RECORD 13.0 | Hisle PITCHING PLAYER Merrit Radke | |
| X-Inning | RECORD 13.0 | Hisle PITCHING PLAYER Merrit Radke | |
| X-Inning Stolen Bases CATEGORY Innings Pitched X-Inning. | RECORD 13.0 15 | Hisle PITCHING PLAYER Merritt Radke Pavano Zahn (10 inn.) | OPPONENT AND DATI New York-AL (second game), July 26, 196: Anaheim, August 27, 200. Chicago-AL, August 19, 201(Toronto, August 26, 1978 |
| X-Inning | RECORD 13.0 | . Hisle | |
| X-Inning | RECORD 13.0 | Hisle | |
| X-Inning | RECORD 13.0 | Hisle | |
| X-Inning | RECORD 13.0 | . Hisle PITCHING PLAYER Merritt Radke Pavano Zahn (10 inn.) Reed Albury Decker Zahn | |
| X-Inning Stolen Bases CATEGORY Innings Pitched X-Inning X-Inning | RECORD 13.0 | Hisle PITCHING PLAYER Merritt Radke Zahn (10 inn.) Reed Albury Decker Zahn W. Banks | |
| X-Inning Stolen Bases CATEGORY Innings Pitched X-Inning X-Inning | RECORD 13.0 | . Hisle PITCHING PLAYER Merrit Radke Pavano Zahn (10 inn.) Reed Albury Decker Zahn W. Banks W. Banks Mahomes | |
| X-Inning Stolen Bases CATEGORY Innings Pitched X-Inning X-Inning | RECORD 13.0 | . Hisle PITCHING PLAYER Merrit Radke Pavano Zahn (10 inn.) Reed Albury Decker Zahn W. Banks W. Banks Mahomes | |
| X-Inning. Stolen Bases CATEGORY Innings Pitched | RECORD 13.0 | Hisle | |
| X-Inning. Stolen Bases CATEGORY Innings Pitched | RECORD 13.0 | Hisle | |
| X-Inning. Stolen Bases | RECORD 13.0 | Hisle PITCHING PLAYER Merritt Radke Pavano Zahn (10 inn.) Reed Albury Decker Zahn W. Banks Mahomes Reed Ryan Blyleven Sliva | |
| X-Inning. Stolen Bases | RECORD 13.0 | Hisle PITCHING PLAYER Merritt Radke Pavano Zahn (10 inn.) Reed Albury Decker Zahn W. Banks Mahomes Reed Ryan Blyleven Sliva | |
| X-Inning. Stolen Bases | RECORD 13.0 15 15 11 10 5 | Hisle PITCHING PLAYER Merritt Radke Pavano Zahn (10 inn.) Reed Albury Decker Zahn W Banks Mahomes Reed Ryan Blyleven Silva | |
| X-Inning. Stolen Bases | RECORD 13.0 15. 15. 11. 10. 5. | Hisle PITCHING PLAYER Merrit Radke Pavano Zahn (10 inn.) Reed Albury Decker Zahn W. Banks Wanomes Reed Ryan Blyleven Silva Ryan J. Santana | |
| X-Inning. Stolen Bases | RECORD 13.0 15. 15. 11. 10. 15. 17. 8 | Hisle PITCHING PLAYER Merritt Radke Pavano Zahn (10 inn.) Reed Albury Decker Zahn W. Banks Mahomes Reed Ryan Blyleven Silva Ryan J. Santana Maeda | |
| X-Inning. Stolen Bases | RECORD 13.0 15. 15. 11. 10. 15. 17. 8 | Hisle PITCHING PLAYER Merritt Radke Pavano Zahn (10 inn.) Reed Albury Decker Zahn W Banks Mahomes Reed Ryan Blyleven Silva Ryan J Santana Maeda Maeda Roland | |
| X-Inning. Stolen Bases | RECORD 13.0 15. 15. 11. 10. 15. 17. 8 | Hisle PITCHING PLAYER Merritt Radke Pavano Zahn (10 inn.) Reed Albury Decker Zahn W. Banks Mahomes Reed Ryan Silva Ryan J. Santana Maeda Roland | |
| X-Inning Stolen Bases | RECORD 13.0 15. 15. 11. 10. 15. 17. 8 | Hisle PITCHING PLAYER Merritt Radke Pavano Zahn (10 inn.) Reed Albury Decker Zahn W. Banks Mahomes Reed Ryan Blyleven Silva Ryan J. Santana Maeda Roland Tiant T. Hall | |
| X-Inning. Stolen Bases | RECORD 13.0 15. 15. 11. 10. 15. 17. 8 | Hisle PITCHING PLAYER Merritt Radke Pavano Zahn (10 inn.) Reed Albury Decker Zahn W. Banks Mahomes Reed Ryan Blyleven Silva Ryan J. Santana Maeda Roland Tiant T. Hall Hughes | |
| X-Inning. Stolen Bases | RECORD 13.0 15. 15. 11. 10. 15. 11. 10. 19. 10. 17. 18. 9. | Hisle PITCHING PLAYER Merritt Radke Pavano Zahn (10 inn.) Reed Albury Decker Zahn W. Banks Mahomes Reed Byleven Silva Byleven Silva Ryan J. Santana Maeda Roland Tiant Ti Hall Hughes Berengier | |
| X-Inning. Stolen Bases | RECORD 13.0 15. 15. 11. 10. 15. 11. 10. 19. 10. 17. 18. 9. | Hisle PITCHING PLAYER Merritt Radke Pavano Zahn (10 inn.) Reed Albury Decker Zahn W. Banks Mahomes Reed Byleven Silva Byleven Silva Ryan J. Santana Maeda Roland Tiant Ti Hall Hughes Berengier | |
| X-Inning. Stolen Bases | ### RECORD 13.0 15. 15. 11. 10. 10. 17. 17. 18. 9. 9. 17. 18. 17. 18. 19. | Hisle PITCHING PLAYER Merritt Radke Pavano Zahn (10 inn.) Reed Albury Decker Zahn W Banks Mahomes Reed Ryan Blyleven Silva Ryan J. Santana Maeda Roland Tiant T. Hall Hughes Berenguer 9 times, last Cressend. Blyleven | |
| X-Inning. Stolen Bases | RECORD 13.0 15. 15. 11. 10. 5 3 *4. 4. 4. 4. 4. | Hisle PITCHING PLAYER Merrit Radke Pavano Zahn (10 inn.) Reed Albury Decker Zahn W. Banks Mahomes Reed Ryan Blyleven Silva Yan J. Santana Maeda Roland Tiant T. Hall Hughes Berengue 9 times, last Cressend Blyleven Blyleven | |
| X-Inning Stolen Bases CATEGORY Innings Pitched Hits X-Inning Runs. Earned Runs. Strikeouts Consecutive Strikeouts Walks Intentional Walks Hit Batsmen Wild Pitches Balks | ### ################################## | Hisle PITCHING PLAYER Merritt Radke Pavano Zahn (10 inn.) Reed Albury Decker Zahn W. Banks Mahomes Reed Ryan Blyleven Silva Ryan J. Santana Maeda Roland Tiant T. Hall Hughes Berrios Blyleven Slyleven Silva Ryan J. 9 J. 9 J. 9 Hall Hughes Berrios Blyleven | |

TWINS TEAM SINGLE-GAME RECORDS

| BATTING AND BASE-RUNNING | | | |
|-------------------------------|--------------|---|--|
| CATEGORY | RECORD | OPPONENT AND DATE | |
| At-Bats | 50 4 times | last, Chicago-AL, August 3, 2014 | |
| | | | |
| Runs | 24 | | |
| Runs, Both Clubs | | | |
| | | Seattle, June 13, 2017 | |
| | | Seattle, September 29, 1989 | |
| Hits, Both Clubs | 42 2 times | last, Seattle, June 13, 2017 | |
| Extra-Base Hits | | last, Texas, July 5, 2019 | |
| | | Cleveland, July 13, 1996 | |
| Total Bases. | 48 | | |
| Singles | 21 | Seattle, June 13, 2017 | |
| | | Seattle, September 29, 1989 | |
| | | | |
| | | last. Texas, June 14, 2015 | |
| | | last, Los Angeles-AL, May 23, 2019 | |
| Homo Pune Roth Clube | 11 2 times | last, Los Angeles-AL, May 23, 2019 | |
| Duna Dattad In | 21 2 tilles | last, Cleveland, June 4, 2002 | |
| Ruis Datted III | ZZ Z UIIIES | | |
| Runs Batted in, Both Clubs | | Detroit, April 24, 1996 | |
| walks | 14 3 times | last, Kansas City, August 5, 2006 | |
| | | Seattle, July 19, 1969 | |
| | | Kansas City, September 10, 1976 | |
| X-Inning | 22 2 times | last, (10 inn.) Baltimore, May 15, 1978 | |
| | | Kansas City A's, September 14, 1965 | |
| X-Inning | 5 (22 inn.) | Milwaukee, May 12, 1972 | |
| Intentional Walks, Both Clubs | 5 2 times | last, Boston, August 28, 1984 | |
| X-Inning | 7(22 inn.) | Milwaukee, May 12, 1972 | |
| Strikeouts | 19 | Cleveland (first game), August 17, 2017 | |
| X-Inninσ | 22 (18 inn) | | |
| | | last, Detroit, September 22, 2016 | |
| | | | |
| | | last, Chicago-AL, July 23, 2012 | |
| V Inning | J 0 (IIIIES | | |
| | | | |
| Sacrifice Life | | | |
| | | | |
| Sacrifice Files | 4 times | last, Toronto, August 26, 2016 | |
| X-inning | 4 times | last, Baltimore, May 10, 2005 | |
| Hit-by-Pitch | 4 2 times | last, Kansas City, April 13, 1971 | |
| X-Inning | (1/ inn.) | Cleveland, May 7, 1995 | |
| Left on Base | 17 2 times | last, Milwaukee, September 4, 1990 | |
| | | last, (22 inn.) Milwaukee, May 12, 1972 | |
| | | Seattle, September 9, 1992 | |
| Opponent Stolen Bases | | last, New York-AL, May 10, 1987 | |
| X-Inning | 12(12 inn.) | | |
| | | last, Cincinnati, June 29, 2015 | |
| | | | |
| Largest Margin of Victory | 21 (23-2) | | |
| | | Kansas City A's. April 25, 1961 | |
| | | Kansas City As, April 23, 1301 | |
| | | California. April 23, 1980 | |
| | | | |
| | | last, (5th inn.) Boston, May 20, 1994 | |
| Opponent Kuns in Inning | 12 | | |
| Consecutive Scoring Innings | | last, San Diego, September 12, 2017 | |
| Hits in Inning | 2 times | | |
| Opponent Hits in Inning | 10 4 times | last, (4th inn.) Oakland, September 11, 2013 | |
| | | last, (1st inn.) San Francisco, June 21, 2011 | |
| | | Toronto, September 4, 1992 | |
| Most Players 2+ Hits | 9 3 times | last, Houston, June 6, 1999 | |
| Most Baserunners | 34 | | |
| | | Seattle, July 19, 1969 | |
| | | Boston, May 20, 1994 | |
| | | | |

| LONGEST SCORELESS INNING STREAKS FOR TWINS STARTERS | | | |
|---|---------|------------------------------|--|
| PITCHER | STREAK | DATES | |
| Johan Santana | 33.0 IP | August 28-September 24, 2004 | |
| Scott Erickson | 29.1 IP | April 21-May 7, 1991 | |
| Frank Viola | 29.0 IP | April 26-May 10, 1988 | |
| Jim Kaat | 27.1 IP | August 19-31, 1966 | |
| Jake Odorizzi | 22.1 IP | April 29-May 15, 2019 | |
| | 22.0 IP | | |
| , | | | |

TWINS TEAM SINGLE-GAME RECORDS

| | | - PITCHING | |
|-------------------------|---------|-------------|--|
| CATEGORY | RECORD | | OPPONENT AND DATE |
| | | | Texas, July 25, 2011 |
| | | | |
| Kuns | 23 | (23-6) | |
| Earned Runs | 20 | | |
| Home Kuns | / | | Texas, September 13, 1986 |
| Strikeouts | 19 | (10:) | Texas, August 19, 2007 |
| X-INDING | | (13 INII.) | |
| Walks | 13 | 2 times | last, Boston (second game), May 2, 1971 |
| INTERITIONAL WAIKS | 4 | 3 times | last, Cleveland (second game, 15 innings)), September 17, 2023 |
| HIT Batsmen | 4 | 3 times | last, Unicago-NL, September 21, 202 |
| WIId Pitches | 4 | 10 times | last, Chicago-AL, August 29, 2019 |
| X-Inning | 4 | (13 inn.) | |
| | | | last, New York-AL, April 19, 1988 |
| | | | last, Seattle, April 8, 202 |
| | | | Cleveland, September 26, 201 |
| X-Inning | 10 | (18 inn.) | Tampa Bay, June 27, 2019 |
| Pitchers, Both Clubs | 1/ | | Cleveland, September 26, 201 |
| | | | Tampa Bay, June 27, 2019 |
| Pitchers In Inning | 5 | 2 times | last, (8th inn.), Kansas City, September 9, 201 |
| | | - FIELDING | - |
| CATEGORY | RECORD | | OPPONENT AND DATE |
| | | | last, Milwaukee, August 7, 1990 |
| X-Inning | 42 | (22 inn.) | Cleveland, August 31, 1993 |
| | | | Boston, July 4, 1990 |
| | | | Milwaukee, May 12, 1972 |
| Assists. Both Clubs | 37 | | Detroit, June 11, 1980 |
| X-Inning. | 67 | (22 inn.) | |
| Errors | 7 | | |
| Opponent Errors | 6 | 3 times | |
| | | | Los Angeles-AL, April 16, 1963 |
| Frrors Both Clubs | 9 | (20, | Cleveland, September 3, 1972 |
| | | | Los Angeles-AL, April 16, 1963 |
| Passed Balls | 3 | (10 11111.) | |
| | | | Baltimore, August 1, 1962 |
| | | | last, Anaheim, August 3, 2004 |
| X-Inninσ | 6 | (10 inn) | Toronto, August 29, 1977 |
| | | | Texas, August 2, 2006 |
| X-Inning | 5 | 2 times | last (12 inn) Toronto August 25 198/ |
| Double Plays Roth Clubs | 10 | 2 (111103 | last, (12 inn.) Toronto, August 25, 1984 Boston, July 18, 1990. |
| X_Inning | 10 8 | (12 inn) | Toronto, August 25, 1984 |
| | | | Boston, July 17, 1990 |
| The Hays | | | |
| OATEGORY | DECORD | VISCELLANE | OUS |
| CATEGORY Playare Used | RECORD | | OPPONENT AND DATEKansas City, October 4, 1987 |
| Y Inning | | /10 inn) | |
| A-IIIIIIIg | ∠/ | (1∠ 1ПП.) | Kansas City, September 29, 1970 |
| | | | |
| | | | Kansas City, September 29, 1970 |
| | | | Seattle, September 13, 1996 |
| A-inning | / | (ZZ INN.) | Milwaukee, May 12, 1972 |
| | | | last, Cleveland, August 31, 199 |
| Longest Game | 4:19 | /17: ` | Detroit, July 23, 201 |
| | | | Cleveland, May 7, 199 |
| Snortest Game | 1:33 | | Toronto, September 28, 198 |
| | | | |
| | | | Detroit, September 4, 2021 |
| | | | |
| | | | last, Baltimore, July 16, 2012 |
| Warmest, Road | 109 | | Texas, June 27, 198 |
| Coldest Home Start | 27 | | Seattle , April 7, 201 Detroit, April 9, 199 |
| Coldest Road | 30 | | Dotroit April 0 100 |

TWINS INDIVIDUAL SEASON RECORDS

- BATTING AND BASERUNNING -

| | DAITING A |
|----------------------------|-----------------------|
| Average | |
| Games | |
| Plate Appearances | /44, Puckett, 1985 |
| At-Bats | 691, Puckett, 1985 |
| Runs | 140. Knoblauch. 1996 |
| Hits | |
| RBI | 140 Killebrew 1969 |
| Extra-Base Hits | 84 Oliva 1964 |
| Total Bases | 37/ Oliva 196/ |
| Slugging Percentage | 639 Cruz 2019 |
| On-Base Percentage | 149 Carow 1977 |
| Pinch-Hit Average (20+ AB) | 1445, Galew, 1577 |
| Pinch Hits | |
| Bunt Hits | 30 Cómez 2008 |
| Infield Hits | |
| Singles | 180 Carew 1974 |
| Doubles | |
| Triples | 20 Guzmán 2000 |
| Home Runs, Right-Handed | 49 Killehrew 1964 '69 |
| Home Runs, Left-Handed | 36 Kenler 2019 |
| Home Runs, Rookie | 33 Hall 1963 |
| Home Runs, Home | 29 Killehrew 1961 |
| Home Runs, Road | 28 Killahraw 1962 |
| Grand Slams | 2 Allicon 1061 |
| dialiu Sialiis | Carew. 1976 |
| | Hrbek, 1985 |
| | |
| | Puckett, 1992 |
| | Hunter, 2007 |

| ٠, | SEKONNING |
|----|--|
| | Consecutive Games w/ a Home Run, 5, Killebrew, 3x, in 1964, '70 Cordova, 1995 Dozier, 2016 Cruz, 2019 |
| | Walks |
| | Hit-by-Pitch |
| | Strikeouts |
| | Ground Into Double Play28, Killebrew, 1970 |
| | Plouffe, 2015 |
| | Fewest Ground Into Double Play 1 (min. 500 PA), Buxton, 2017 |
| | Sacrifice Hits |
| | Brunansky, 1985 |
| | Consecutive Games Played319. Morneau. 2007-09 |
| | Consecutive Game Hit-Śtreak |
| | Consecutive Hits |
| | Walker, 1998 |
| | Consecutive Times on Base |
| | Knoblauch, 1996 |
| | Walker, 1998 Multi-Hit Games74, Puckett, 1989 |
| | 4-Hit Games |
| | Puckett, 1988 |
| | Consecutive Hitless At-Bats53, Chance, 1967 |
| | Stolen Bases |
| | Caught Stealing |
| | |

- PITCHING

| ERA | |
|---------------------------------|-----------------------|
| Win Percentage800 (12-3), J. Sa | |
| Wins | |
| Relief Wins | |
| Losses | |
| Decisions | |
| Saves | |
| Games | |
| Games Started | |
| Complete Games | |
| Consecutive Complete Games | 8, Pascual, 1964 |
| Relief Appearances | |
| Games Finished | #84, Marshall, 1979 |
| Innings Pitched | 325.0, Blyleven, 1973 |
| Hits | |
| Runs | 141, Viola, 1983 |
| Earned Runs | 129, Hawkins, 1999 |
| Home Runs | #50, Blyleven, 1986 |
| Strikeouts | 265, J. Santana, 2004 |
| Walks | 127, J. Hughes, 1975 |
| Intentional Walks | |
| | |

| N | G ————— | | |
|---|-------------------------------------|------------------------|-------|
| ١ | Hit Batsmen | | 1962 |
| | Wild Pitches | 15, Goltz, | 1976 |
| | | Smithson, | |
| | | Morris, J. Santana. | |
| | Balks | | |
| | | Straker, | |
| | | Berenguer, Banks. | |
| | Pickoffs | | |
| | Shutouts | | |
| | Shutouts Lost | 5, Stigman, | 1964 |
| | | Decker, | |
| | Consecutive Shutout Innings Pitched | Viola, | |
| | 1-0 Games Won | 3, Blyleven, | 1971 |
| | 1-0 Games Lost | 2, many pl | ayers |
| | Consecutive Wins17, | | |
| | Single Season | | |
| | Single Season | | |
| | - | | |

(# — denotes major league record; + — denotes league record; * — denotes tie for league record)

| FIELDING BY POSITION — | | | | | | | |
|------------------------|--------------|------|-----|------|------|----|------------|
| POSITION | PLAYER | YEAR | G | PO | Α | Ε | FIELDING % |
| Р | Jim Perry | 1971 | 40 | 17 | 44 | 0 | 1.000 |
| С | Joe Mauer | 2007 | 91 | 598 | 35 | 1 | .998 |
| 1B | Joe Mauer | 2017 | 125 | 947 | 63 | 2 | .998 |
| 2B | Rob Wilfong | 1980 | 120 | 238 | 337 | 3 | .995 |
| 3B | Gary Gaetti | 1988 | 115 | 105 | 189 | 7 | .977 |
| SS | Leo Cardenas | 1971 | 153 | 266 | 445 | 11 | .985 |
| 0F* | Max Kepler | 2019 | 130 | 277 | 4 | 0 | 1.000 |
| 0F* | Ben Revere | 2012 | 121 | 274 | 8 | 0 | 1.000 |
| All | TEAM | 2009 | 163 | 4359 | 1565 | 76 | .987 |

| TWINS 200-PLUS HITS IN A SEASON | | | | | |
|---------------------------------|------|------|---------------|------|------|
| PLAYER | YEAR | HITS | PLAYER | YEAR | HITS |
| Tony Oliva | 1964 | 217 | Kirby Puckett | 1986 | 223 |
| Tony Oliva | 1970 | 204 | Kirby Puckett | 1987 | 207 |
| César Tovar | 1971 | 204 | Kirby Puckett | 1988 | 234 |
| Rod Carew | 1973 | 203 | Kirby Puckett | 1989 | 215 |
| Rod Carew | 1974 | 218 | Kirby Puckett | 1992 | 210 |
| Rod Carew | 1976 | 200 | Paul Molitor | 1996 | 225 |
| Rod Carew | 1977 | 239 | | | |

TWINS TEAM SEASON RECORDS

| | MISCELL/ | ANFOLIS - | |
|--|--------------------|---|---|
| Highest Win Percentage (102-60) | | Most One-Run Games Won | 35 in 1069 |
| Lowest Win Percentage (59-103) | | Most Extra-Innings | |
| Best Home Percentage (57-24) | | Most Extra-Inning Games Won | |
| Best Road Percentage (55-26) | | Most Night Games | |
| Most Consecutive Wins | | Most Night Games Won | 69 in 1991, '02 and '06 |
| Most Consecutive Losses | | Most Day Games | 94 in 1961 |
| Most Doubleheaders | | Most Day Games Won | |
| Most Doubleheaders Won | | Most Players Used | 62 in 2022 |
| Most Games | | Fewest Players Used | |
| Fewest Games | | Most Pitchers | |
| Most Home Games Most Road Games | | Fewest Pitchers Most Pinch-Hitters | |
| Most One-Run Games | | Fewest Pinch-Hitters | |
| | BATTING AND B | ASERUNNING - | |
| Highest Batting Average | | Most Consecutive Games with a HR1 | 6 in 1979 and '21, 2x in 2017 |
| Lowest Batting Average | | Most Runs Batted In | |
| Highest Pinch-Hit Average | | Fewest Runs Batted In | 522 in 1968 |
| Lowest Pinch-Hit Average | | Most Walks | |
| Most At-Bats | | Fewest Walks | |
| Fewest At-Bats | | Most Intentional Walks | |
| Most Runs | | Fewest Intentional Walks | |
| Fewest Runs Most Hits | | Most Strikeouts Fewest Strikeouts | |
| Fewest Hits | | Most GIDP | |
| Most Bunt Hits | | Fewest GIDP | |
| Most Extra-Base Hits. | | Most Sacrifice Hits | |
| Fewest Extra-Base Hits | | Fewest Sacrifice Hits | |
| Most Total Bases | | Most Sacrifice Flies | |
| Fewest Total Bases | 1878 in 1968 | Fewest Sacrifice Flies | 25 in 2011 |
| Highest Slugging Percentage | | Most Hit-by-Pitch | |
| Lowest Slugging Percentage | | Fewest Hit-by-Pitch | |
| Most Singles | | Most Left on Base | |
| Fewest Singles | | Fewest Left on Base | |
| Most Doubles | | Most Stolen Bases | |
| Fewest Doubles Most Triples | | Fewest Stolen Bases Most Caught Stealing | |
| Fewest Triples | | Fewest Caught Stealing | |
| Most Home Runs | | Highest Stolen Base Percentage7 | |
| Fewest Home Runs | | Lowest Stolen Base Percentage | |
| Most Grand Slams | | Consecutive Scoreless Innings | 30.0 in 1964 and '78 |
| Fewest Grand Slams | PITCH | IINC | |
| Lowest ERA | | Most Intentional Walks | |
| Highest ERA | 5.28 in 1996 | Fewest Intentional Walks | 10 in 2019 |
| Most Wins | 102 in 1965 | Most Hit Batsmen | 80 in 2018 |
| Fewest Wins | | Fewest Hit Batsmen | |
| Most Losses | | Most Wild Pitches | |
| Fewest Losses | | Fewest Wild Pitches | |
| Most Saves | | Most Balks | |
| Fewest Saves | | Fewest Balks Most Pickoffs | |
| Most Innings Pitched Fewest Innings Pitched | 1/16 2 in 1971 | Most Complete Games | 29 III 1979 allu 03 79' bac 2962 in 1963 |
| Most Runs Allowed | | Fewest Complete Games | |
| Fewest Runs Allowed | | Consecutive Complete Games | 7 in 1962 |
| Most Earned Runs Allowed | | Most Consecutive Games without a CG | 262 from 2018 to 2019 |
| Fewest Earned Runs Allowed | | Most Relievers Used | |
| Most Hits Allowed | | Fewest Relievers Used | |
| Fewest Hits Allowed | | Most Shutouts Won | |
| Most Home Runs Allowed | | Fewest Shutouts Won | |
| Fewest Home Runs Allowed | | Most Shutouts Lost | .14 in 1964, '72, '90 and '06 |
| Most Strikeouts | 1463 in 2019 | Fewest Shutouts Lost | 2 in 2017 |
| Fewest Strikeouts | | Consecutive Shutout Innings Pitched | 32.0 in 2004 |
| Most WalksFewest Walks | | Most 1-0 Games Won Most 1-0 Games Lost | |
| | FIELD | | |
| Most Errors | | Highest Fielding Percentage987 i | n 2002, '09, '10. '13 and '17 |
| Fewest Errors | | Lowest Fielding Percentage | |
| Most Consecutive Errorless Games | | Most Chances | 6509 in 1969 |
| Most Passed Balls | 21 in 1987 and '93 | Fewest Chances | 5700 in 2022 |
| Fewest Passed Balls | | Most Putouts | |
| Most Double Plays | 203 in 1979 | Fewest Putouts | |
| Fewest Double Plays | 114 in 2003 | Most Assists | |
| Most Consecutive Games with a Double Pla | y1/ in 19/9 | Fewest Assists | 1306 in 2022 |

*excludes shortened seasons of 1972, 1981, 1994 and 1995 (strikes), as well as 2020 (COVID-19)

BATTING

| HITS 239+ Rod Carew. | | SINGLE SEASON | i | | | CAREER |
|--|-------|---------------|------|------|--|----------------|
| 365+ Rod Carew 1974 338 Minty Puckett 1984-55 356+ Rod Carew 1974 359 Rod Carew 1975 306 Brian Harper 1988-35 356 Kuthy Puckett 1988 306 Brian Harper 1988-35 307 308 Brian Harper 1988-35 309 Rod Carew 1973 304 Tony Oliva 1982-76 347 208 Manur 1972 304 Tony Oliva 1982-76 347 208 Manur 1982 304 Tony Oliva 1982-76 347 208 Manur 1982 304 Tony Oliva 1982-76 347 208 Manur 1982 347 208 Manur 1982 348 Tony Oliva 1982-76 347 208 Manur 1982 348 Tony Oliva 1982-76 348 Manur 1982 348 Manur 1981-86 348 Manur 1982-76 348 Man | | | | | | |
| 364 | .388+ | Rod Carew | 1977 | .334 | | |
| 1958 1960 1975 1988 | .365+ | Joe Mauer | 2009 | .318 | Kirby Puckett | 1984-95 |
| 256 | | | | | | |
| 1909 1907 1908 1908 1909 | | | | | | |
| 347 See Mauer | | | | | | |
| 341 Paul Millor 1996 286 Larry Hisle 1937 274 3394 Kirby Puckett 1989 284 Deard Span 2008-12 284 Mickey Hatcher 1981-86 19 | | | | | | |
| 1948 | | | | | | |
| | | | | | | |
| 1644 César Tivar | | | | | | |
| Sear Flower | .339+ | Kirby Puckett | 1989 | | | |
| 164+ Cesar lower | | | | .284 | | |
| 1638 Harmon Killebrew 1967 1858 Joe Mauer 2004-18 162** Harmon Killebrew 1966 1747 Kent Hirbek 1984-95 162** Roy Smalley 1979 1635 Roy Carew 1967-78 162** Harmon Killebrew 1966 1747 Kent Hirbek 1984-95 162** Roy Smalley 1979 1635 Rod Carew 1967-78 1616 Toiny Oliva 1964 1361 Gary Gaetti 1984 1611 Toiny Oliva 1964 1361 Gary Gaetti 1984 1611 Toiny Oliva 1964 1361 Gary Gaetti 1984-195 1612 Roy Smalley 1979 1970 1278 Justin Morneau 2003-13 1611 Kirly Puckett 1985 1236 Bob Allison 1961-70 1612 Kirly Puckett 1985 1236 Bob Allison 1961-70 1613 Kirly Puckett 1985 1236 Bob Allison 1961-70 1614 Kirly Puckett 1985 1236 Bob Allison 1961-70 1615 Roy Oliva 1964 1639 1639 1639 1639 1639 1639 1639 1616 Paul Molitor 1996 1635 1639 | 164. | | 1067 | 1020 | | |
| 163-# Sarin Michierw 1964 1965 1747 Kent Hitch 1984-95 1676 1747 Kent Hitch 1987-2007 1677-78 1678-78 1747 17 | | | | | | |
| 162** Harmon Killebrew 1966 174 | | | | | | |
| Harmon Killebrew 1969 1676 Tony Oliva 1962-76 1672** Korp Smalley 1979 1633 Red Carew 1967-78 1676 Tony Oliva 1964-76 1970 1635 Red Carew 1967-78 1981-90 1615 Tony Oliva 1964 1361 Cary Gaetti 1981-90 1615 Tony Oliva 1964 1361 Cary Gaetti 1981-90 1615 Kirly Puckett 1985 1278 Justin Morneau 2003-13 1615 Kirly Puckett 1986 1616 Paul Molitor 1996 1617 1996 1618 1617 1618 1617 1618 1617 1618 1617 1618 161 | | | | | | |
| 162*** Boy Smalley | | | | | | |
| 162" + Gary Gaetti | | | | | | |
| 151 150 | | | | | | |
| 161 | | | | | | |
| 161 | | | | | | |
| Nirby Puckett | | | | | | |
| | | | | 1230 | DUD AIIISUII | 1301-70 |
| AT-BATS | | | | | | |
| 1914 1924 1936 1936 1939 1938 1939 | | | | | | AT-BATS |
| Sear Stript Puckett 1986 6930 Joe Mauer 2004-18 | 691+ | Kirby Puckett | 1985 | 7244 | Kirby Puckett | 1984-95 |
| 1961-74 1964 1965 1966 | | | | | | |
| 1966 666 | | | | | | |
| Section Sect | | | | | | |
| 1964 1972 1972 1972 1973 1974 1975 | | | | | | |
| 1971 1972 1973 1974 1975 | | | | | | |
| 1988 4989 Gary Gaett 1981-90 1965 1976 | | | | | | |
| César Tovar | | | | | | |
| Runs | | | | | | |
| RUNS 1996 1071 Kirby Puckett 1984-95 1071 Kirby Puckett 1986 1071 Kirby Puckett 1071 Kirby | | | | | | |
| 140 Chuck Knoblauch. 1996 1071 Kirby Puckett 1884-95 1084-95 | | | | | | |
| 128+ | 1/10 | | | 1071 | Kirhy Puckett | 1981_95 |
| 126+ Zoilo Versalles | | | | | | |
| 1970 | | | | | | |
| 119 | | | | | | |
| 117 | | | | | | |
| Brian Dozier | | | | | | |
| 109* Tony Oliva 1964 713 Chuck Knoblauch 1991-97 109 | | | | | | |
| 109 | | | | | | |
| 107 Tony Oliva 1965 648 Bob Allison 1961-70 | | | | | | |
| 107 Chuck Knoblauch 1995 2019 | | | | | | |
| Note | | | | 040 | D0D / III 13011 | |
| 1977 2304 Kirby Puckett 1984-95 | 107 | | | | | |
| 234+ Kirby Puckett 1988 2123 Joe Mauer 2004-18 225* Paul Molitor 1996 2085 Rod Carew 1967-78 218+ Rod Carew 1974 1749 Kent Hrbek 1981-94 217+ Tony Oliva 1964 1713 Harmon Killebrew 1961-74 210+ Kirby Puckett 1989 1343 Torii Hunter 1997-2007, ¹15 210+ Kirby Puckett 1992 1318 Justin Morneau 2003-13 207** Kirby Puckett 1997 1970 1970 1970 204* Tony Oliva 1970 1970 1970 204* Tony Oliva 1970 1970 1970 204* César Tovar. 1971 1970 204* Tony Oliva 1988 3412 Harmon Killebrew 1981-94 355 Kirby Puckett 1986 3412 Harmon Killebrew 1961-74 358+ Kirby Puckett 1988 3040 Joe Mauer 2004-18 351 Rod Carew 1977 3002 Tony Oliva 1962-76 333 Kirby Puckett 1987 2792 Rod Carew 1967-78 331 Justin Morneau 2006 2318 Torii Hunter 1997-2007, ¹15 328 Harmon Killebrew 1961 2302 Justin Morneau 2003-13 329 Harmon Killebrew 1961 2302 Justin Morneau 2003-13 320 Harmon Killebrew 1961 2302 Justin Morneau 2003-13 321 Harmon Killebrew 1961 2302 Justin Morneau 2003-13 324 Harmon Killebrew 1961 2302 Justin Morneau 2003-13 324 Harmon Killebrew 1969 2181 Gary Gaetti 1981-90 | | | | | | — HITS — |
| Paul Molitor 1996 2085 Rod Carew 1967-78 | 239+ | Rod Carew | 1977 | 2304 | Kirby Puckett | 1984-95 |
| 1986 1917 Tony Oliva 1962-76 | 234+ | Kirby Puckett | 1988 | 2123 | Joe Mauer | 2004-18 |
| 1914 1749 | 225* | Paul Molitor | 1996 | 2085 | Rod Carew | 1967-78 |
| 1964 1713 Harmon Killebrew 1961-74 | 223 | Kirby Puckett | 1986 | 1917 | Tony Oliva | 1962-76 |
| 1989 1343 Torii Hunter 1997-2007, '15 | 218+ | Rod Carew | 1974 | | | |
| 1982 1318 Justin Morneau 2003-13 | 217+ | Tony Oliva | 1964 | | Harmon Killebrew | 1961-74 |
| 207** Kirby Puckett 1987 1276 Gary Gaetti 1981-90 1991-97 | 215+ | Kirby Puckett | 1989 | 1343 | Torii Hunter | 1997-2007, '15 |
| 1970 1991-97 204* | 210+ | | | | | |
| Total Bases | | | | | | |
| TOTAL BASES TOTAL BASES | | | | 1197 | Chuck Knoblauch | 1991-97 |
| 374+ Tony Oliva 1964 3453 Kirby Puckett 1984-95 365 Kirby Puckett 1986 3412 Harmon Killebrew 1961-74 358+ Kirby Puckett 1988 3040 Joe Mauer 2004-18 351 Rod Carew 1977 3002 Tony Oliva 1962-76 336 Brian Dozier 2016 2976 Kent Hrbek 1981-94 333 Kirby Puckett 1987 2792 Rod Carew 1967-78 331 Justin Morneau 2006 2318 Torii Hunter 1997-2007, 15 328 Harmon Killebrew 1961 2302 Justin Morneau 2003-13 324 Harmon Killebrew 1969 2181 Gary Gaetti 1981-90 | 204* | | 1971 | | | |
| 365 Kirby Puckett 1986 3412 Harmon Killebrew 1961-74 358+ Kirby Puckett 1988 3040 Joe Mauer 2004-18 351 Rod Carew 1977 3002 Tony Oliva 1962-76 336 Brian Dozier 2016 2976 Kent Hrbek 1981-94 333 Kirby Puckett 1987 2792 Rod Carew 1967-78 331 Justin Morneau 2006 2318 Torii Hunter 1997-2007, '15 228 Harmon Killebrew 1961 2302 Justin Morneau 2003-13 324 Harmon Killebrew 1969 2181 Gary Geetti 1981-90 | 374 · | | 1004 | 2452 | | |
| 358+ Kirby Puckett 1988 3040 Joe Mauer 2004-18 351 Rod Carew 1977 3002 Tony Oliva 1962-76 336 Brian Dozier 2016 2976 Kent Hrbek 1981-94 333 Kirby Puckett 1987 2792 Rod Carew 1967-78 331 Justin Morneau 2006 2318 Torii Hunter 1997-2007, 15 328 Harmon Killebrew 1961 2302 Justin Morneau 2003-13 324 Harmon Killebrew 1969 2181 Gary Geetti 1981-90 | | | | | | |
| 351 Rod Carew 1977 3002 Tony Oliva 1962-76 336 Brian Dozier 2016 2976 Kent Hrbek 1981-94 333 Kirby Puckett 1987 2792 Rod Carew 1967-78 331 Justin Morneau 2006 2318 Torii Hunter 1997-2007, '15 328 Harmon Killebrew 1961 2302 Justin Morneau 2003-13 324 Harmon Killebrew 1969 2181 Gary Gaetti 1981-90 | | | | | | |
| 336 Brian Dozier 2016 2976 Ken't Hrbek 1981-94 333 Kirby Puckett 1987 2792 Rod Carew 1967-78 331 Justin Morneau 2006 2318 Torii Hunter 1997-2007, '15 328 Harmon Killebrew 1961 2302 Justin Morneau 2003-13 324 Harmon Killebrew 1969 2181 Gary Gaetti 1981-90 | | | | | | |
| 333 Kirby Puckett 1987 2792 Rod Carew 1967-78 331 Justin Morneau 2006 2318 Torii Hunter 1997-2007, 15 328 Harmon Killebrew 1961 2302 Justin Morneau 2003-13 324 Harmon Killebrew 1969 2181 Gary Gaetti 1981-90 | | | | | | |
| 331 Justin Morneau 2006 2318 Torii Hunter 1997-2007, '15 328 Harmon Killebrew 1961 2302 Justin Morneau 2003-13 324 Harmon Killebrew 1969 2181 Gary Gaetti 1981-90 | | | | | | |
| 328 Harmon Killebrew 1961 2302 Justin Morneau 2003-13 324 Harmon Killebrew 1969 2181 Gary Gaetti 1981-90 | | | | | | |
| 324 Harmon Killebrew | | | | | | |
| | | | | | | |
| 22.3 IUII UIIV UIIV 1 1 1001 DUD MIIISUII | | | | | | |
| | JZJ | iony onva | 13/U | 1001 | יייייייייייייייייייייייייייייייייייייי | 1961-70 |

BATTING

| | | DALL | IIIU | | |
|----------|--------------------------------------|------|------------|-----------------------------|---------|
| | SINGLE SEASON | ı | | CAREER | |
| | DOUBLES - | | | DOUBLES - | |
| 47 | Justin Morneau | 2008 | 428 | Joe Mauer | 2004-18 |
| 46 | Marty Cordova | 1996 | 414 | Kirby Puckett | 1984-95 |
| 46 | Delmon Young | | 329 | Tony Oliva | |
| 45**+ | Zoilo Versalles | | 312 | Kent Hrbek | |
| 45 | Kirby Puckett | | 305 | Rod Carew | |
| 45+ | Chuck Knoblauch | | 289 | Justin Morneau | |
| 45 | Torii Hunter | | 281 | Torii Hunter | |
| 44 | Matt Lawton | | 252 | Gary Gaetti | |
| 43* | Tony Oliva | | 239 | Michael Cuddyer | |
| 43 | Joe Mauer | 2010 | 232 | Harmon Killebrew | 1961-/4 |
| | TRIPLES - | | | TRIPLES — | |
| 20+ | Cristian Guzmán | | 90 | Rod Carew | 1967-78 |
| 16* | Rod Carew | | 61 | Cristian Guzmán | |
| 15+ | Eddie Rosario | | 57 | Kirby Puckett | |
| 14* | Chuck Knoblauch | | 56 | Zoilo Versalles | |
| 14+ | Cristian Guzmán | | 51 | Chuck Knoblauch | |
| 14+ | Cristian Guzmán | | 48 | Tony Oliva | |
| 13* | Zoilo Versalles | | 45 | César Tovar | |
| 13* | César Tovar | | 41 | Bob Allison | |
| 13 | Kirby Puckett | | 36 | Denard Span | |
| 12** | Zoilo Versalles | | 35 | Greg Gagne | |
| 12 | Rod Carew | | 35 | Michael Cuddyer | 2001-11 |
| 12 | Lyman Bostock | | | | ĺ |
| | HOME RUNS | | | HOME RUNS | |
| 49+ | Harmon Killebrew | | 475 | Harmon Killebrew | |
| 49+ | Harmon Killebrew | | 293 | Kent Hrbek | |
| 48* | Harmon Killebrew | | 221 | Justin Morneau | |
| 46 | Harmon Killebrew | | 220 | Tony Oliva | |
| 45+ | Harmon Killebrew | | 214 | Torii Hunter | |
| 44**+ | Harmon Killebrew | | 211 | Bob Allison | |
| 42 | Brian Dozier | | 207 | Kirby Puckett | |
| 41 | Nelson Cruz | | 201 | Gary Gaetti | |
| 41 39 | Harmon Killebrew Harmon Killebrew | | 167 163 | Brian Dozier | |
| 33 | natilion killeblew | 1300 | 103 | Tom Brunansky | 1302-00 |
| | RUNS BATTED IN | | | RUNS BATTED IN - | |
| 140+ | Harmon Killebrew | 1969 | 1325 | Harmon Killebrew | |
| 130 | Justin Morneau | | 1086 | Kent Hrbek | |
| 129 | Justin Morneau | | 1085 | Kirby Puckett | |
| 126* | Harmon Killebrew | | 947 | Tony Oliva | |
| 122 | Harmon Killebrew | | 923 | Joe Mauer | |
| 121 | Kirby Puckett | | 860 | Justin Morneau | |
| 119* | Harmon Killebrew | | 792 | Torii Hunter | |
| 119* | Larry Hisle | | 758 | Gary Gaetti | |
| 113 | Harmon Killebrew | | 733 | Rod Carew | |
| 113 | Harmon Killebrew | | 642 | Bob Allison | |
| 113 | Paul Molitor | 1996 | | | |
| | WALKS | | | WALKS - | |
| 145* | Harmon Killebrew | | 1321 | Harmon Killebrew | |
| 131+ | Harmon Killebrew | | 939 | Joe Mauer | |
| 128 | Harmon Killebrew | | 838 | Kent Hrbek | |
| 114+ | Harmon Killebrew | | 641 | Bob Allison | |
| 107 | Harmon Killebrew | | 613 | Rod Carew | |
| 106 | Harmon Killebrew | | 549 | Roy Smalley | |
| 103 | Bob Allison | | 513 | Chuck Knoblauch | |
| 103+ | Harmon Killebrew | | 501 | Justin Morneau | |
| 98 95 | Chili Davis | | 450 448 | Kirby Puckett Tony Oliva | |
| 30 | STRIKEOUTS - | 1331 | 440 | STRIKEOUTS - | 1302-70 |
| 183 | Miguel Sanó | 2021 | 1314 | Harmon Killebrew | 1961-74 |
| 178 | Miguel Sanó | 2016 | 1042 | Miguel Sanó | |
| 173 | Miguel Sanó | | 1034 | Joe Mauer | |
| 159 | Miguel Sanó | | 975 | Torii Hunter | |
| 150 | Byron Buxton | 2017 | 965 | Kirby Puckett | |
| 148 | Brian Dozier | | 877 | Gary Gaetti | |
| 145+ | Bobby Darwin | | 842 | Bob Allison | |
| 142+ | Harmon Killebrew | | 839 | Justin Morneau | |
| 142 | Carlos Gómez | | 830 | Brian Dozier | |
| 141 | Josh Willingham | | 805 | Michael Cuddyer | 2001-11 |
| 141 | Brian Dozier | 2017 | | | |

BATTING

SINGLE SEASON

- STOLEN BASES -62 49 46 Chuck Knoblauch......1995 45 45 41 40 38 37

CAREER

| | STOLEN BASES - | |
|-----|-----------------|----------------|
| 276 | Chuck Knoblauch | 1991-97 |
| 271 | Rod Carew | 1967-78 |
| 186 | César Tovar | 1965-72 |
| 134 | Kirby Puckett | 1984-95 |
| 128 | Torii Hunter | 1997-2007, '15 |
| 116 | Dan Gladden | 1987-91 |
| 102 | Cristian Guzmán | 1999-2004 |
| 98 | Brian Dozier | 2012-18 |
| 96 | Matt Lawton | 1995-2001 |
| 92 | Larry Hisle | 1973-77 |
| | | |

PITCHING

| NGL | | |
|-----|--|--|
| | | |

| WINS | | | | | |
|------|---|------|--|--|--|
| 25* | Jim Kaat | 1966 | | | |
| 24* | Jim Perry | 1970 | | | |
| 24+ | Frank Viola | 1988 | | | |
| 21 | Camilo Pascual | 1963 | | | |
| 21* | Mudcat Grant | 1965 | | | |
| 20* | 10x, last Johan Santana | 2004 | | | |
| | (Goltz tied for league-lead in '77) | | | | |
| | (S. Erickson tied for league-lead in '91) | | | | |

| ı | n | c | c | r | c | |
|---|---|---|---|---|---|--|

| 18 | Geoff Zahn | 1980 |
|--|--|---|
| 18 | Allan Anderson | 1990 |
| 17 | Jim Kaat | 1961 |
| 17 | Jim Perry | 1971 |
| 17 | Bert Blyleven | |
| 17 | Rich Robertson | |
| | | |
| | EARNED RUN AVERAGE | |
| 2.45* | Allan Anderson | 1988 |
| 2.46 | Camilo Pascual | 1963 |
| 2.49 | Dave Goltz | 1978 |
| 2.52 | Bert Blyleven | 1973 |
| 2.53 | Dean Chance | 1968 |
| 2.53 | Jim Merritt | 1967 |
| 2.54 | Jim Perry | 1966 |
| 2.61* | Johan Santana | 2004 |
| 2.62 | Ray Corbin | |
| 2.62 | Lee Stange | |
| | | |
| | | |
| 004 | GAMES | |
| 90* | Mike Marshall | 1979 |
| 83**+ | Mike MarshallEddie Guardado | 1979 1996 |
| 83**+ 81 | Mike Marshall Eddie Guardado J.C. Romero. | 1979 1996 2002 |
| 83**+ 81 79 | Mike Marshall Eddie Guardado. J.C. Romero. Eddie Guardado. | 1979 1996 2002 1998 |
| 83**+ 81 79 79* | Mike Marshall. Eddie Guardado. J.C. Romero. Eddie Guardado. Matt Guerrier. | 1979 1996 2002 1998 2009 |
| 83**+ 81 79 79* 78* | Mike Marshall | 1979 1996 2002 1998 2009 |
| 83**+ 81 79 79* 78* 77 | Mike Marshall. Eddie Guardado. J.C. Romero. Eddie Guardado. Matt Guerrier. Bill Campbell. Mike Trombley. | 1979 1996 2002 1998 2009 1976 1998 |
| 83**+ 81 79 79* 78* 77 | Mike Marshall. Eddie Guardado. J.C. Romero Eddie Guardado. Matt Guerrier Bill Campbell. Mike Trombley. Juan Rincón. | 1979 1996 2002 1998 2009 1976 1998 |
| 83**+ 81 79 79* 78* 77 77 | Mike Marshall. Eddie Guardado. J.C. Romero. Eddie Guardado Matt Guerrier. Bill Campbell. Mike Trombley. Juan Rincón. Bob Wells. 1999 | 19791996200219982009197619982004 and 2000 |
| 83**+ 81 79 79* 78* 77 | Mike Marshall. Eddie Guardado. J.C. Romero Eddie Guardado. Matt Guerrier Bill Campbell. Mike Trombley. Juan Rincón. | 19791996200219982009197619982004 and 2000 |
| 83**+ 81 79 79* 78* 77 77 | Mike Marshall. Eddie Guardado. J.C. Romero. Eddie Guardado Matt Guerrier. Bill Campbell. Mike Trombley. Juan Rincón. Bob Wells | 19791996200219982009197619982004 and 20002008 |
| 83**+ 81 79 79* 78* 77 77 | Mike Marshall Eddie Guardado. J.C. Romero. Eddie Guardado. Matt Guerrier. Bill Campbell. Mike Trombley. Juan Rincón. Bob Wells. Matt Guerrier. GAMES STARTED | 19791996200219982009197619982004 and 20002008 |
| 83**+ 81 79 79* 78* 77 77 76 76 | Mike Marshall. Eddie Guardado. J.C. Romero. Eddie Guardado. Matt Guerrier. Bill Campbell. Mike Trombley Juan Rincón. Bob Wells | 19791996200219982009197619982004 and 20002008 |
| 83**+ 81 79 79* 78* 77 77 76 76 76 | Mike Marshall. Eddie Guardado. J.C. Romero Eddie Guardado. Matt Guerrier. Bill Campbell Mike Trombley. Juan Rincón. Bob Wells | 197919962002199820091976196819651966 |
| 83**+ 81 79 79* 78* 77 76 76 76 42+ 41+ 40* | Mike Marshall Eddie Guardado. J.C. Romero. Eddie Guardado. Matt Guerrier. Bill Campbell. Mike Trombley. Juan Rincón. Bob Wells. 1999 Matt Guerrier. Jim Kaat. Jim Parry. | 19791996200219982009197619982004 and 2000200819651966 |
| 83**+ 81 79 79* 78* 77 76 76 42+ 41+ 40* 40 | Mike Marshall. Eddie Guardado. J.C. Romero. Eddie Guardado. Matt Guerrier. Bill Campbell. Mike Trombley. Juan Rincón. Bob Wells. Matt Guerrier. GAMES STARTED Jim Kaat. Jim Kaat. Jim Perry. Bert Blyleven. | 19791996200219982009197619982004 and 200020081965196619701973 |
| 83**+ 81 79 79* 78* 77 76 76 42+ 41+ 40* 40 39 | Mike Marshall. Eddie Guardado. J.C. Romero. Eddie Guardado. Matt Guerrier. Bill Campbell. Mike Trombley Juan Rincón. Bob Wells. 1999: Matt Guerrier. GAMES STARTED Jim Kaat. Jim Kaat. Jim Ferry. Bert Blyleven. Mudcat Grant. | 1979199620021998200919782004 and 200020081965196519731973 |
| 83**+ 81 79 79* 78* 77 76 76 76 42+ 41+ 40* 40 39 39** | Mike Marshall Eddie Guardado. J.C. Romero. Eddie Guardado. Matt Guerrier. Bill Campbell. Mike Trombley. Juan Rincón. Bob Wells. 1999 Matt Guerrier. Jim Kaat. Jim Faat. Jim Perry. Bert Byleven. Mudcat Grant Dean Chance. | 19791996200219982099197619982008200819651966197319651965 |
| 83**+ 81 79 79* 78* 77 76 76 42+ 41+ 40* 40 39 | Mike Marshall. Eddie Guardado. J.C. Romero. Eddie Guardado. Matt Guerrier. Bill Campbell. Mike Trombley Juan Rincón. Bob Wells. 1999: Matt Guerrier. GAMES STARTED Jim Kaat. Jim Kaat. Jim Ferry. Bert Blyleven. Mudcat Grant. | 19791996200219982009197619761966196619661970196319651966 |

CAREER

| | WINS- | |
|------|----------------------|-----------------|
| 189 | Jim Kaat | 1961-73 |
| 149 | Bert Blyleven | |
| 148 | Brad Radke | 1995-2006 |
| 128 | Jim Perry | 1963-72 |
| 112 | Frank Viola | 1982-89 |
| 96 | Dave Goltz | 1972-79 |
| 93 | Johan Santana | 2000-07 |
| 88 | Camilo Pascual | 1961-66 |
| 75 | Kevin Tapani | 1989-95 |
| 67 | Dave Boswell | 1964-70 |
| 67 | Kyle Gibson | 2013-19 |
| | LOSSES - | |
| 152 | Jim Kaat | |
| 139 | Brad Radke | 1995-2006 |
| 138 | Bert Blyleven | 1970-76, '85-88 |
| 93 | Frank Viola | 1982-89 |
| 90 | Jim Perry | 1963-72 |
| 79 | Dave Goltz | 1972-79 |
| 68 | Kyle Gibson | 2013-19 |
| 65 | Joe Mays | 1999-2005 |
| 63 | Kevin Tapani | 1989-95 |
| 60 | Scott Erickson | 1990-95 |
| 57 | 3x, last: Kyle Lohse | 2001-06 |
| | EARNED RUN AV | FD40F |
| 2.67 | Dean Chance | |
| 3.03 | Jim Merritt | |
| 3.15 | Jim Perry | |
| 3.22 | Johan Santana | |
| 3.28 | Bert Blyleven | |
| 3.28 | Jim Kaat | |
| 3.31 | Camilo Pascual | |
| 3.35 | Dick Woodson | |
| 3.35 | Mudcat Grant | |
| 3.40 | Matt Guerrier | |
| 0.10 | | |
| 648 | Eddie Guardado | |
| 490 | Rick Aguilera | |
| 468 | Jim Kaat | |
| 460 | Joe Nathan | |
| 420 | Matt Guerrier | |
| 409 | Glen Perkins | |
| 386 | Juan Rincón | |
| 378 | Brad Radke | |
| 376 | Jim Perry | |
| 376 | Jesse Crain | |
| 0,0 | | |
| 422 | Jim Kaat | |
| 377 | Brad Radke | |
| 345 | Bert Blyleven | |
| 259 | Frank Viola | |
| 249 | Jim Perry | |
| 215 | Dave Goltz | |
| 188 | Kyle Gibson | |
| 180 | Kevin Tapani | |
| 179 | Camilo Pascual | |
| | | |

39

20+ 19+

IISTORY/RECORDS

TWINS ALL-TIME TOP TEN

PITCHING

CAREER

SINGLE SEASON

| | SINGLE SEASON | | | | |
|---|--|---|--|--|--|
| | COMPLETE GAMES | | | | ETE GAMES — |
| 25 | Bert Blyleven | 1973 | 141 | | 1970-76, '85-88 |
| 20 | Bert Blyleven | | 133 | | 1961-73 |
| 19* | Jim Kaat | | 80 | | 1972-79 |
| 19 | Bert Blyleven | | 72 | | 1961-66 |
| 19 | Dave Goltz | | 61 | | 1963-72 |
| 18* | Camilo Pascual | | 54 | | 1982-89 |
| 18* | Camilo Pascual | | 37 | | 1964-70 |
| 18* | Dean Chance | | 37 | | 1995-2006 |
| 17 | Bert Blyleven | 1971 | 36 | Mudcat Grant | 1964-67 |
| 16 | 2x, last Bert Blyleven | 1986 | 36 | Geoff Zahn | 1977-80 |
| | SHUTOUTS | | | | гиоти гиоти |
| 9+ | Bert Blyleven | 1072 | 29 | Port Divious | 1970-76, '85-88 |
| 3+ 8**+ | Camilo Pascual | | 23 | lim Koot | 1970-70, 63-66 |
| 6* | | | 23 18 | | |
| 6 | Mudcat Grant | | 17 | | |
| 5**+ | Dean Chance | | 11 | | |
| 5**+ | | | | | |
| 5^^+ 5 | Camilo Pascual Dean Chance | | 11 10 | | |
| | | | 10 | | |
| 5 5 | Bert Blyleven | | 10 | | |
| 5 4 | Geoff Zahn | | 10 7 | | 1995-2006 |
| 4 | JX, IdSt Fidlik VIOId | 1304 | 7 | | |
| | | | 1 | | 1990-95 |
| | SAVES | | | | SAVES ————— |
| 47 | Joe Nathan | 2009 | 260 | Joe Nathan | 2004-11 |
| 45* | Eddie Guardado | 2002 | 254 | Rick Aguilera | 1989-98 |
| 44 | Joe Nathan | 2004 | 120 | Glen Perkins | 2006-17 |
| 43 | Joe Nathan | 2005 | 116 | Eddie Guardado | 1993-2003, '08 |
| 42 | Jeff Reardon | 1988 | 108 | Ron Davis | 1982-86 |
| 42 | Rick Aguilera | 1991 | 104 | Jeff Reardon | 1987-89 |
| 41 | Rick Aguilera | | 88 | | 1964-69 |
| 41 | Eddie Guardado | | 76 | | 1968-71 |
| 39 | Joe Nathan | | 54 | | 1978-80 |
| 38 | Rick Aguilera | 1998 | 51 | Bill Campbell | 1973-76 |
| | | I | | | |
| | INNINGS PITCHED | | | INNING | S PITCHEN — |
| 325.0 | Bert Blyleven | 1973 | 2959.1 | | S PITCHED |
| 325.0 304.2* | Bert Blyleven | | 2959.1 2566.2 | Jim Kaat | 1961-73 |
| 304.2* | Bert Blyleven | 1966 | 2566.2 | Jim Kaat Bert Blyleven | 1961-73 1970-76, '85-88 |
| 304.2* 303.0 | Bert Blyleven | 1966 | 2566.2 2451.0 | Jim Kaat Bert Blyleven Brad Radke | |
| 304.2* 303.0 292.0 | Bert Blyleven | 1966 1977 1968 | 2566.2 2451.0 1883.1 | Jim Kaat Bert Blyleven Brad Radke Jim Perry | |
| 304.2* 303.0 292.0 287.1 | Bert Blyleven | | 2566.2 2451.0 1883.1 1772.2 | Jim Kaat Bert Blyleven Brad Radke Jim Perry Frank Viola | |
| 304.2* 303.0 292.0 287.1 283.2* | Bert Blyleven | | 2566.2 2451.0 1883.1 1772.2 1638.0 | Jim Kaat Bert Blyleven Brad Radke Jim Perry Frank Viola Dave Goltz | |
| 304.2* 303.0 292.0 287.1 283.2* 281.0 | Bert Blyleven Jim Kaat Dave Goltz Dean Chance Bert Blyleven Dean Chance Bert Blyleven | | 2566.2 2451.0 1883.1 1772.2 1638.0 1308.2 | Jim Kaat | |
| 304.2* 303.0 292.0 287.1 283.2* 281.0 278.2 | Bert Blyleven | | 2566.2 2451.0 1883.1 1772.2 1638.0 1308.2 1284.2 | Jim Kaat | |
| 304.2* 303.0 292.0 287.1 283.2* 281.0 278.2 278.1 | Bert Blyleven | 1966 1977 1968 1968 1972 1967 1974 1970 | 2566.2 2451.0 1883.1 1772.2 1638.0 1308.2 1284.2 1171.1 | Jim Kaat | |
| 304.2* 303.0 292.0 287.1 283.2* 281.0 278.2 | Bert Blyleven | 1966 1977 1968 1968 1972 1967 1974 1970 | 2566.2 2451.0 1883.1 1772.2 1638.0 1308.2 1284.2 | Jim Kaat | |
| 304.2* 303.0 292.0 287.1 283.2* 281.0 278.2 278.1 275.2 | Bert Blyleven | | 2566.2 2451.0 1883.1 1772.2 1638.0 1308.2 1284.2 1171.1 1087.0 | Jim Kaat. Bert Blyleven. Brad Radke. Jim Perry. Frank Viola. Dave Goltz. Johan Santana. Camilo Pascual. Kevin Tapani. Kyle Gibson. | |
| 304.2* 303.0 292.0 287.1 283.2* 281.0 278.2 278.1 | Bert Blyleven Jim Kaat Dave Goltz Dean Chance Bert Blyleven Dean Chance Bert Blyleven Jim Perry Bert Blyleven Bert Blyleven Bert Blyleven Bert Blyleven | | 2566.2 2451.0 1883.1 1772.2 1638.0 1308.2 1284.2 1171.1 | Jim Kaat. Bert Blyleven. Brad Radke Jim Perry Frank Viola Dave Goltz. Johan Santana. Camilo Pascual Kevin Tapani Kyle Gibson. V Jim Kaat. | |
| 304.2* 303.0 292.0 287.1 283.2* 281.0 278.2 278.1 275.2 | Bert Blyleven | | 2566.2 2451.0 1883.1 1772.2 1638.0 1308.2 1284.2 1171.1 1087.0 | Jim Kaat. Bert Blyleven. Brad Radke Jim Perry Frank Viola Dave Goltz. Johan Santana. Camilo Pascual Kevin Tapani Kyle Gibson. V Jim Kaat. | |
| 304.2* 303.0 292.0 287.1 283.2* 281.0 278.2 278.1 275.2 | Bert Blyleven | | 2566.2 2451.0 1883.1 1772.2 1638.0 1308.2 1284.2 1171.1 1087.0 | Jim Kaat. Bert Blyleven. Brad Radke Jim Perry. Frank Viola Dave Goltz. Johan Santana. Camilo Pascual Kevin Tapani Kyle Gibson V Jim Kaat. Bert Blyleven. | |
| 304.2* 303.0 292.0 287.1 283.2* 281.0 278.2 278.1 275.2 | Bert Blyleven Jim Kaat Dave Goltz Dean Chance Bert Blyleven Dean Chance Bert Blyleven Jim Perry Bert Blyleven Bert Blyleven Bert Blyleven WALKS Jim Hughes Rich Robertson | | 2566.2 2451.0 1883.1 1772.2 1638.0 1308.2 1284.2 1171.1 1087.0 | Jim Kaat. Bert Blyleven. Brad Radke Jim Perry Frank Viola Dave Goltz. Johan Santana. Camilo Pascual. Kevin Tapani Kyle Gibson V Jim Kaat. Bert Blyleven. Jim Perry | 1961-73 1970-76, 85-88 1995-2006 1963-72 1982-89 1972-79 2000-07 1961-66 1989-95 2013-19 |
| 304.2* 303.0 292.0 287.1 283.2* 281.0 278.2 278.1 275.2 | Bert Blyleven | | 2566.2 2451.0 1883.1 1772.2 1638.0 1308.2 1284.2 1171.1 1087.0 | Jim Kaat. Bert Blyleven. Brad Radke Jim Perry Frank Viola Dave Goltz Johan Santana Camilo Pascual Kevin Tapani Kyle Gibson V Jim Kaat. Bert Blyleven. Jim Perry Frank Viola | |
| 304.2* 303.0 292.0 287.1 283.2* 281.0 278.2 278.1 275.2 127 116* 107 102 101 101 | Bert Blyleven | | 2566.2 2451.0 1883.1 1772.2 1638.0 1308.2 1284.2 1171.1 1087.0 | Jim Kaat. Bert Blyleven. Brad Radke Jim Perry Frank Viola Dave Goltz. Johan Santana. Camilo Pascual. Kevin Tapani Kyle Gibson V Jim Kaat. Bert Blyleven. Jim Perry Frank Viola Dave Goltz. Dave Goltz. Dave Goltz. Dave Boswell | |
| 304.2* 303.0 292.0 287.1 283.2* 281.0 278.2 278.1 275.2 127 116* 107 102 101 101 | Bert Blyleven Jim Kaat Dave Goltz Dean Chance Bert Blyleven Dean Chance Bert Blyleven Jim Perry. Bert Blyleven Camilo Pascual | | 2566.2 2451.0 1883.1 1772.2 1638.0 1308.2 1171.1 1087.0 694 674 541 521 493 460 445 | Jim Kaat. Bert Blyleven. Brad Radke Jim Perry Frank Viola Dave Goltz. Johan Santana. Camilo Pascual Kevin Tapani Kyle Gibson V Jim Kaat. Bert Blyleven. Jim Perry Frank Viola Dave Goltz. Dave Boswell Brad Radke | 1961-73 1970-76, 85-88 1995-2006 1995-2006 1963-72 1982-89 1972-79 2000-07 1961-66 1988-95 2013-19 201 |
| 304.2* 303.0 292.0 287.1 283.2* 281.0 278.2 278.1 275.2 127 116* 107 102 101 100 99 | Bert Blyleven Jim Kaat Dave Goltz Dean Chance Bert Blyleven Dean Chance Bert Blyleven Jim Perry Bert Blyleven WALKS Jim Hughes Rich Robertson Dave Boswell Jim Perry Dick Woodson Bert Blyleven Camilo Pascual Dave Boswell | 1966 1977 1968 1972 1967 1974 1970 1971 1970 1975 1975 1975 1987 1987 1969 | 2566.2 2451.0 1883.1 1772.2 1638.0 1308.2 1284.2 1171.1 1087.0 694 674 541 521 493 460 445 431 | Jim Kaat. Bert Blyleven. Brad Radke Jim Perry. Frank Viola. Dave Goltz. Johan Santana. Camilo Pascual Kevin Tapani Kyle Gibson. V Jim Kaat. Bert Blyleven. Jim Perry. Frank Viola. Dave Goltz. Dave Goltz. Dave Boswell Brad Radke. Camilo Pascual | 1961-73 1970-76, 85-88 1995-2006 1963-72 1982-89 1972-79 1984-88 1995-2006 1989-95 1989-95 1972-79 1984-89 1972-79 1984-70 1995-2006 |
| 304.2* 303.0 292.0 287.1 283.2* 278.1 275.2 278.1 275.2 116* 107 102 101 100 99 98 | Bert Blyleven Jim Kaat Dave Goltz Dean Chance Bert Blyleven Dean Chance Bert Blyleven Jim Perry Bert Blyleven WALKS Jim Hughes Rich Robertson Dave Boswell Jim Perry Dick Woodson Bert Blyleven Dave Boswell Dave Boswell Camilo Pascual Dave Boswell Camilo Pascual | 1966 1977 1968 1972 1968 1972 1967 1974 1970 1971 1975 1975 1986 1967 1971 1972 1987 1961 1969 1964 | 2566.2 2451.0 1883.1 1772.2 1638.0 1308.2 1771.1 1087.0 694 674 541 521 493 460 445 431 392 | Jim Kaat. Bert Blyleven. Brad Radke Jim Perry. Frank Viola Dave Goltz. Johan Santana. Camilo Pascual. Kevin Tapani Kyle Gibson V Jim Kaat. Bert Blyleven. Jim Perry. Frank Viola Dave Goltz. Dave Boswell Brad Radke. Camilo Pascual. Kyle Gibson | 1961-73 1970-76, 85-88 1995-2006 1963-72 1982-89 1972-79 1961-73 1972-79 1961-73 1972-79 1961-73 1972-79 1961-73 1972-79 1964-70 1995-2006 1964-70 1995-2006 1964-70 1995-2006 1961-79 |
| 304.2* 303.0 292.0 287.1 283.2* 281.0 278.2 278.1 275.2 127 116* 107 102 101 100 99 | Bert Blyleven. Jim Kaat. Dave Goltz. Dean Chance. Bert Blyleven. Dean Chance. Bert Blyleven. Jim Perry. Bert Blyleven. Camile Pascual. Dave Boswell. | | 2566.2 2451.0 1883.1 1772.2 1638.0 1308.2 1284.2 1171.1 1087.0 694 674 541 521 493 460 445 431 | Jim Kaat. Bert Blyleven. Brad Radke Jim Perry. Frank Viola Dave Goltz. Johan Santana. Camilo Pascual. Kevin Tapani Kyle Gibson V Jim Kaat. Bert Blyleven. Jim Perry. Frank Viola Dave Goltz. Dave Boswell Brad Radke. Camilo Pascual. Kyle Gibson | 1961-73 1970-76, 85-88 1995-2006 1963-72 1982-89 1972-79 1984-88 1995-2006 1989-95 1989-95 1972-79 1984-89 1972-79 1984-70 1995-2006 |
| 304.2* 303.0 292.0 287.1 283.2* 278.1 275.2 278.1 275.2 116* 107 102 101 100 99 98 | Bert Blyleven. Jim Kaat. Dave Goltz. Dean Chance. Bert Blyleven. Dean Chance. Bert Blyleven. Jim Perry. Bert Blyleven. Camile Pascual. Dave Boswell. | | 2566.2 2451.0 1883.1 1772.2 1638.0 1308.2 1771.1 1087.0 694 674 541 521 493 460 445 431 392 | Jim Kaat. Bert Blyleven. Brad Radke Jim Perry Frank Viola Dave Goltz. Johan Santana. Camilo Pascual. Kevin Tapani Kyle Gibson V Jim Kaat. Bert Blyleven. Jim Perry Frank Viola Dave Goltz. Dave Boswell Brad Radke Camilo Pascual. Kyle Gibson Scott Erickson | 1961-73 1970-76, 85-88 1995-2006 1963-72 1982-89 1972-79 2000-07 1961-66 1989-95 2013-19 |
| 304.2* 303.0 292.0 287.1 283.2* 278.1 275.2 278.1 275.2 116* 107 102 101 100 99 98 | Bert Blyleven Jim Kaat Dave Goltz Dean Chance Bert Blyleven Dean Chance Bert Blyleven Jim Perry Bert Blyleven WALKS Jim Hughes Rich Robertson Dave Boswell Jim Perry Dick Woodson Bert Blyleven Dave Boswell Dave Boswell Camilo Pascual Dave Boswell Camilo Pascual | 1966 1977 1968 1972 1967 1974 1970 1971 1971 1975 1975 1996 1967 1971 1972 1987 1961 1969 1964 1975 | 2566.2 2451.0 1883.1 1772.2 1638.0 1308.2 1771.1 1087.0 694 674 541 521 493 460 445 431 392 | Jim Kaat. Bert Blyleven. Brad Radke Jim Perry. Frank Viola Dave Goltz. Johan Santana. Camilo Pascual Kyle Gibson V Jim Kaat. Bert Blyleven. Jim Perry. Frank Viola Dave Goltz. Johan Santana Camilo Pascual Kyle Gibson V Jim Kaat. Bert Blyleven. Jim Perry. Frank Viola Dave Boswell Brad Radke Camilo Pascual Kyle Gibson Scott Erickson STR Bert Blyleven. | 1961-73 1970-76, 85-88 1995-2006 1963-72 1982-89 1972-79 2000-07 1961-66 1982-89 2013-19 VALKS 1961-73 1970-76, 85-88 1972-79 1964-70 1995-2006 1961-66 2013-19 1990-95 18EOUTS |
| 304.2* 303.0 292.0 287.1 283.2* 278.2 278.1 275.2 127 107 102 101 101 100 99 98 97 | Bert Blyleven. Jim Kaat. Dave Goltz. Dean Chance. Bert Blyleven. Dean Chance. Bert Blyleven. Jim Perry. Bert Blyleven. Camid Pascual. Dave Boswell. Camido Pascual. Dave Boswell. Camido Pascual. 2x, last Vic Albury. | | 2566.2 2451.0 1883.1 1772.2 1638.0 1308.2 1284.2 1171.1 1087.0 694 674 541 521 493 460 445 431 392 367 | Jim Kaat. Bert Blyleven. Brad Radke Jim Perry. Frank Viola Dave Goltz. Johan Santana. Camilo Pascual Kyle Gibson V Jim Kaat. Bert Blyleven. Jim Perry. Frank Viola Dave Goltz. Johan Santana Camilo Pascual Kyle Gibson V Jim Kaat. Bert Blyleven. Jim Perry. Frank Viola Dave Boswell Brad Radke Camilo Pascual Kyle Gibson Scott Erickson STR Bert Blyleven. | 1961-73 1970-76 85-88 1995-2006 1963-72 1982-89 1970-79 2000-07 1961-66 1983-95 2013-19 VALKS 1961-73 1970-76 85-88 1972-79 1982-89 1972-79 1964-70 1995-2006 1961-66 2013-19 1990-95 |
| 304.2* 303.0 292.0 297.1 287.1 283.2* 278.2 278.1 275.2 116* 107 100 101 100 99 98 97 | Bert Blyleven | | 2566.2 2451.0 1883.1 1772.2 1638.0 1308.2 1171.1 1087.0 694 674 541 521 493 460 445 431 392 367 | Jim Kaat. Bert Blyleven. Brad Radke Jim Perry. Frank Viola Dave Goltz. Johan Santana Kevin Tapani Kyle Gibson V Jim Kaat. Bert Blyleven. Jim Perry Frank Viola Dave Goltz. Dave Boswell Brad Radke Camilo Pascual Kyle Gibson Scott Erickson. | 1961-73 1970-76, 85-88 1995-2006 1963-72 1982-89 1972-79 2000-07 1961-66 1982-89 2013-19 VALKS 1961-73 1970-76, 85-88 1972-79 1964-70 1995-2006 1961-66 2013-19 1990-95 18EOUTS |
| 304.2* 303.0 292.0 297.1 283.2* 278.1 278.2 278.1 275.2 127 116* 107 101 101 100 99 98 97 | Bert Blyleven Jim Kaat Dave Goltz Dean Chance Bert Blyleven Bert Blyleven Jim Perry Bert Blyleven Bert Blyleven WALKS Jim Hughes Rich Robertson Dave Boswell Jim Perry Dick Woodson Bert Blyleven Camilo Pascual Dave Boswell Camilo Pascual Dave Boswell Camilo Pascual Dave Boswell Camilo Pascual Dave Boswell STRIKEOUTS Johan Santana Bert Blyleven STRIKEOUTS | | 2566.2 2451.0 1883.1 1772.2 1638.0 1308.2 1284.2 1171.1 1087.0 694 674 541 521 493 460 445 431 392 367 | Jim Kaat. Bert Blyleven. Brad Radke Jim Perry. Frank Viola Dave Goltz. Johan Santana. Camilo Pascual. Kevin Tapani Kyle Gibson V Jim Kaat. Bert Blyleven. Jim Perry. Frank Viola Dave Goltz. Dave Boswell Brad Radke. Camilo Pascual. Kyle Gibson Scott Erickson. | 1961-73 |
| 304.2* 303.0 292.0 287.1 283.2* 278.2 278.2 278.1 107 101 101 101 100 99 98 97 266* 249 245+ 238+ | Bert Blyleven Jim Kaat Dave Goltz Dean Chance Bert Blyleven Dean Chance Bert Blyleven Jim Perry Bert Blyleven | 1966 1977 1978 1979 1979 1975 1975 1975 1975 1976 1977 1977 1977 1977 1977 1977 1977 1977 1978 1964 1975 1975 1975 1975 1975 1975 1976 1977 | 2566.2 2451.0 1883.1 1772.2 1638.0 1308.2 1284.2 1171.1 1087.0 694 674 541 521 493 460 445 431 392 367 | Jim Kaat. Bert Blyleven. Brad Radke Jim Perry. Frank Viola Dave Goltz. Johan Santana Kevin Tapani Kyle Gibson V Jim Kaat. Bert Blyleven. Jim Perry Frank Viola Dave Goltz. Sove Goltz. S | 1961-73 |
| 304.2* 303.0 292.0 287.1 283.2* 278.2 278.2 278.2 275.2 278.1 107 102 101 101 101 100 98 97 265* 249 245+ 248+ 238+ 238+ 238+ 238+ 238+ 248+ 238+ 238+ 248+ 248+ 248+ 248+ 248+ 248+ 248+ 24 | Bert Blyleven. Jim Kaat. Dave Goltz. Dean Chance. Bert Blyleven. Dean Chance. Bert Blyleven. Jim Perry. Bert Blyleven. WALKS Jim Hughes. Rich Robertson. Dave Boswell. Jim Perry. Dick Woodson. Bert Blyleven. Strikeouts Jim Pascual. Dave Boswell. Camilo Pascual. Dave Boswell. Camilo Pascual. Bert Blyleven. STRIKEOUTS Johan Santana. Bert Blyleven. Bert Blyleven. | | 2566.2 2451.0 1883.1 1772.2 1638.0 1308.2 1171.1 1087.0 694 674 541 521 493 460 445 431 392 367 | Jim Kaat. Bert Byleven. Brad Radke Jim Perry. Frank Viola Dave Goltz. Johan Santana. Camilo Pascual. Kevin Tapani Kyle Gibson V Jim Kaat. Bert Byleven. Jim Perry Frank Viola Dave Goltz. Dave Boswell Brad Radke. Camilo Pascual. Kyle Gibson Scott Erickson STR Bert Blyleven. Jim Kaat. Brad Radke Johan Santana Frank Viola Jim Kaat. Brad Radke Johan Santana Frank Viola Jim Kaat. | 1961-73 1970-76, 85-88 1995-2006 1963-72 1982-89 1970-76, 85-88 1995-2006 1989-95 1889-95 1889-95 1889-95 1889-95 1889-95 1889-95 1889-9 |
| 304.2* 303.0 287.1 283.2* 278.2 278.1 275.2 278.1 107 102 101 100 101 100 99 97 265* 249 245+ 238+ 235 234 | Bert Blyleven. Jim Kaat. Dave Goltz. Dean Chance. Bert Blyleven. Dean Chance. Bert Blyleven. Jim Perry. Bert Blyleven. Dave Boswell. Jim Perry. Dick Woodson. Bert Blyleven. Camilo Pascual. Dave Boswell. Camilo Pascual. 2x, last Vic Albury. STRIKEOUTS Johan Santana. Bert Blyleven. Bert Blyleven. Bert Blyleven. Bert Blyleven. Dohan Santana. Johan Santana. Johan Santana. Johan Santana. | 1966 1977 1978 1978 1979 1975 1975 1976 1977 1977 1977 1977 1977 1977 1977 1977 1978 | 2566.2 2451.0 1883.1 1772.2 1638.0 1308.2 1171.1 1087.0 694 674 541 521 493 367 2035 1824 1467 1381 1214 1025 994 | Jim Kaat. Bert Blyleven. Brad Radke Jim Perry Frank Viola Dave Goltz. Johan Santana Camilo Pascual Kevin Tapani Kyle Gibson V Jim Kaat. Bert Blyleven. Jim Perry Frank Viola Dave Goltz. Dave Boswell Brad Radke Camilo Pascual Kyle Gibson Str Bert Blyleven. Jim Kaat. Bert Blyleven. Jim Farak Kylola Jim Perry Camilo Pascual | 1961-73 |
| 304.2* 303.0 292.0 287.1 283.2* 278.2 278.2 278.1 107 101 101 101 100 99 98 97 258 249 245+ 235+ 234 234 233 | Bert Blyleven Jim Kaat Dave Goltz Dean Chance Bert Blyleven Dean Chance Bert Blyleven Jim Perry. Bert Blyleven WALKS Jim Hughes. Rich Robertson Dave Boswell Jim Perry. Dick Woodson Bert Blyleven Camilo Pascual Dave Boswell Camilo Pascual Dave Boswell STRIKEOUTS Johan Santana Bert Blyleven STRIKEOUTS Johan Santana Johan Santana Johan Santana Johan Santana Dean Chance Bert Blyleven | 1966 1977 1978 1979 1975 1975 1975 1975 1975 1975 1976 1977 | 2566.2 2451.0 1883.1 1772.2 1638.0 1308.2 1284.2 1171.1 1087.0 694 674 541 521 493 460 445 431 392 367 2035 1824 1467 1381 1214 1025 994 887 | Jim Kaat. Bert Blyleven. Brad Radke Jim Perry. Frank Viola Dave Goltz. Johan Santana. Camilo Pascual Kevin Tapani Kyle Gibson V Jim Kaat. Bert Blyleven. Jim Perry Frank Viola Dave Boswell Brad Radke Camilo Pascual Kyle Gibson Scott Erickson STR Bert Blyleven. Jim Kaat. Bert Brad Radke Camilo Pascual Kyle Gibson Scott Erickson STR Berd Radke Jim Pary Jim Kaat. Jim Pary Camilo Pascual Jim Camilo Pascual Jim Pary Camilo Pascual Jim Perry Camilo Pascual Jim Perry Camilo Pascual Jim Perry Camilo Pascual Jim Pery Camilo Pascual Dave Goltz. | 1961-73 |
| 304.2* 303.0 292.0 287.1 283.2* 278.2 278.2 278.1 107 102 101 101 100 99 97 265* 249 245+ 238+ 238+ 233 238 | Bert Blyleven. Jim Kaat. Dave Goltz. Dean Chance. Bert Blyleven. Dean Chance. Bert Blyleven. Jim Perry. Bert Blyleven. WALKS Jim Hughes. Rich Robertson. Dave Boswell. Jim Perry. Dick Woodson. Bert Blyleven. Camilo Pascual. Dave Boswell. Camilo Pascual. 2x, last Vic Albury. STRIKEOUTS Johan Santana. Bert Blyleven. Bert Blyleven. Bert Blyleven. Johan Santana. Johan Santana. Johan Santana. Johan Santana. Dean Chance. Bert Blyleven. Bert Blyleven. Bert Blyleven. | | 2566.2 2451.0 1883.1 1772.2 1638.0 1308.2 1771.1 1087.0 694 674 541 521 493 460 445 431 392 367 2035 1824 1467 1381 1214 1025 994 877 878 | Jim Kaat. Bert Blyleven. Brad Radke Jim Perry. Frank Viola. Dave Goltz. Johan Santana. Camilo Pascual Keyin Tapani. Kyle Gibson V Jim Kaat. Bert Blyleven. Jim Perry. Frank Viola. Dave Goltz. Dave Boswell Brad Radke. Camilo Pascual Kyle Gibson Scott Erickson. STR Bert Blyleven. Jim Kaat. Bert Blyleven. Jim Kaat. Bert Blyleven. Jim Fary. Camilo Pascual Kyle Gibson Scott Erickson. STR Bert Blyleven. Jim Kaat. Jim Kaat. Brad Radke. Johan Santana Frank Viola Johan Santana Frank Viola Jim Perry. Camilo Pascual Dave Goltz. Dave Goltz. Dave Goltz. Dave Goltz. Dave Boswell | |
| 304.2* 303.0 287.1 283.2* 278.2 278.2 278.1 275.2 278.1 107 101 101 100 99 98 97 258 249 245+ 235 234 233 | Bert Blyleven Jim Kaat Dave Goltz Dean Chance Bert Blyleven Dean Chance Bert Blyleven Jim Perry. Bert Blyleven WALKS Jim Hughes. Rich Robertson Dave Boswell Jim Perry. Dick Woodson Bert Blyleven Camilo Pascual Dave Boswell Camilo Pascual Dave Boswell STRIKEOUTS Johan Santana Bert Blyleven STRIKEOUTS Johan Santana Johan Santana Johan Santana Johan Santana Dean Chance Bert Blyleven | | 2566.2 2451.0 1883.1 1772.2 1638.0 1308.2 1284.2 1171.1 1087.0 694 674 541 521 493 460 445 431 392 367 2035 1824 1467 1381 1214 1025 994 887 | Jim Kaat. Bert Blyleven. Brad Radke Jim Perry. Frank Viola. Dave Goltz. Johan Santana. Camilo Pascual Keyin Tapani. Kyle Gibson V Jim Kaat. Bert Blyleven. Jim Perry. Frank Viola. Dave Goltz. Dave Boswell Brad Radke. Camilo Pascual Kyle Gibson Scott Erickson. STR Bert Blyleven. Jim Kaat. Bert Blyleven. Jim Kaat. Bert Blyleven. Jim Fary. Camilo Pascual Kyle Gibson Scott Erickson. STR Bert Blyleven. Jim Kaat. Jim Kaat. Brad Radke. Johan Santana Frank Viola Johan Santana Frank Viola Jim Perry. Camilo Pascual Dave Goltz. Dave Goltz. Dave Goltz. Dave Goltz. Dave Boswell | 1961-73 |

PITCHING

SINGLE SEASON

| | HOME RUNS ALLOWED - | |
|--|---|--|
| 50+ | Bert Blyleven | 1986 |
| 46 | Bert Blyleven | 1987 |
| 40**+ | Brad Radke | 1996 |
| 39+ | Pedro Ramos | 1961 |
| 39+ | Jim Perry | 1971 |
| 38+ | Carlos Silva | 2006 |
| 37 | Frank Viola | 1986 |
| 35+ | Mike Smithson | 1984 |
| 35 | Eric Milton | 2000 |
| | Fide Millery | 0001 |
| 35 | Eric Milton | |
| .857 | WIN PERCENTAGE | |
| | | 2020 |
| .857 | WIN PERCENTAGE ———————————————————————————————————— | 2020 |
| .857 .800+ | WIN PERCENTAGE Kenta Maeda (6-1) | 2020 20032006 |
| . 857 .800+ | WIN PERCENTAGE Kenta Maeda (6-1). Johan Santana (12-3). Francisco Liriano (12-3) | |
| . 857 .800+ .800+ | WIN PERCENTAGE Kenta Maeda (6-1) | |
| .857 .800+ .800+ .774+ .773* | WIN PERCENTAGE Kenta Maeda (6-1) | |
| .857 .800+ .800+ .774+ .773* | WIN PERCENTAGE Kenta Maeda (6-1). Johan Santana (12-3) Francisco Liriano (12-3). Frank Viola (24-7). Bill Campbell (17-5). Jim Perry (20-6). | 2020 2003 2006 1988 1976 1969 2004 |
| .857 .800+ .800+ .774+ .773* .769 | WIN PERCENTAGE Kenta Maeda (6-1) Johan Santana (12-3) Francisco Liraino (12-3) Frank Viola (24-7) Bill Campbell (17-5) Jim Perry (20-6) Johan Santana (20-6) | 2020 2003 2006 1988 1976 1969 2004 2009 |

CAREER

| | HOME RUNS ALLOW | ED ——— |
|------|------------------------|-----------------|
| 326 | Brad Radke | 1995-06 |
| 270 | Jim Kaat | 1961-73 |
| 243 | Bert Blyleven | 1970-76, '85-88 |
| 213 | Frank Viola | 1982-89 |
| 166 | Jim Perry | 1963-72 |
| 149 | Eric Milton | 1998-2003 |
| 144 | Johan Santana | 2000-07 |
| 128 | Kyle Lohse | 2001-06 |
| 127 | Joe Mays | 1999-2005 |
| 127 | Kyle Gibson | 2013-19 |
| | WIN PERCENTAGE | |
| .717 | Juan Berenguer (33-13) | |
| .679 | Johan Santana (93-44) | |
| .611 | Jesse Crain (33-21) | |
| .607 | Camilo Pascual (88-57) | |
| .604 | Bill Campbell (32-21) | |
| .588 | Mudcat Grant (50-35) | 1964-67 |
| .587 | Jim Perry (128-90) | |
| .583 | Glen Perkins (35-25) | |
| .574 | Kevin Slowey (39-29) | |
| .568 | Scott Baker (63-48) | 2005-12 |

+ led major leagues; * led league; ** tied for league lead

BOLD indicates player still active with Twins

NOTE: Career batting based on 2000 at-bats; season batting and pitching records based on qualifying players; career pitching records based on 500.0 innings pitched; career win percentage determined by at least 30 wins

TWINS ALL-TIME .300 HITTERS BY YEAR

| (minimum 502 plate appearances) | | | | | | | | |
|---------------------------------|---------------------------------|-----------------|-----|-------------------|---------|------|-------------------|--|
| YEAR | | | | PLAYER | AVERAGE | YEAR | PLAYER AVERAGE | |
| 1961 | Earl Battey | 302 | 983 | _ | | 2002 | Jacque Jones | |
| 1962 | _ | 1 | 984 | Kent Hrbek | | 2003 | A.J. Pierzynski | |
| 1963 | Rich Rollins | | | Mickey Hatcher | | | Jacque Jones | |
| 1964 | Tony Oliva | *.323 | 985 | _ | | | Doug Mientkiewicz | |
| 1965 | Tony Oliva | *.321 1 | | Kirby Puckett | | 2004 | _ | |
| 1966 | Tony Oliva | 307 | 987 | Kirby Puckett | | 2005 | _ | |
| 1967 | _ | 1 | 988 | Kirby Puckett | | 2006 | Joe Mauer+.347 | |
| 1968 | _ | | | Kent Hrbek | | | Justin Morneau | |
| 1969 | Rod Carew | *.332 | | Gary Gaetti | | 2007 | _ | |
| | Tony Oliva | 309 | 989 | Kirby Puckett | *.339 | 2008 | Joe Mauer*.328 | |
| 1970 | Tony Oliva | | 990 | _ | | | Justin Morneau300 | |
| | César Tovar | 300 | 991 | Kirby Puckett | | 2009 | Joe Mauer+.365 | |
| 1971 | Tony Oliva | *.337 1 | 992 | Kirby Puckett | | | Denard Span | |
| | César Tovar | 311 | | Shane Mack | | | Jason Kubel | |
| | Rod Carew | | | Brian Harper | | 2010 | Joe Mauer | |
| 1972 | Rod Carew | *.318 1 | 993 | Brian Harper | | 2011 | _ | |
| 1973 | Rod Carew | | 994 | Kirby Puckett | | 2012 | Joe Mauer | |
| 1974 | Rod Carew | *.364 | | Chuck Knoblauch | | 2013 | Joe Mauer | |
| 1975 | Rod Carew | *.359 1 | 995 | Chuck Knoblauch | | 2014 | _ | |
| | Steve Braun | 302 | | Kirby Puckett | | 2015 | _ | |
| 1976 | Rod Carew | 331 | 996 | Chuck Knoblauch | 341 | 2016 | _ | |
| | Lyman Bostock | 323 | | Paul Molitor | 341 | 2017 | Joe Mauer | |
| 1977 | Rod Carew | *.388 | | Marty Cordova | | 2018 | _ | |
| | Lyman Bostock | 336 | 997 | Paul Molitor | | 2019 | Nelson Cruz | |
| | Larry Hisle | 302 | 998 | Todd Walker | | 2020 | Nelson Cruz | |
| 1978 | Rod Carew | *.333 | 999 | _ | | 2021 | _ | |
| 1979 | Ken Landreaux | 305 2 | 000 | Matt Lawton | 305 | 2022 | Luis Arraez*.316 | |
| 1980 | John Castino | 302 | | Corey Koskie | | | | |
| 1981 | _ | 2 | 001 | Doug Mientkiewicz | | | | |
| 1982 | Kent Hrbek | 301 | | Cristian Guzmán | 302 | | | |
| (* — lea | ague leadership; + — major leag | gue leadership) | | | | | | |

ISTORY/RECORDS

TWINS ROOKIE ALL-TIME SINGLE-SEASON TOP TEN

BATTING

| .323* | BATTING AVER | | 101 | GAMES — | 100 |
|----------------------|-----------------|--------|----------------|---|-----|
| | Tony Oliva | | 161 | Tony Oliva | |
| 319 | Danny Santana | | 159 | Bernie Allen | |
| 301 | Kent Hrbek | | 159 | Rich Rollins | |
| 298 | Rich Rollins | | 157 | Tim Teufel | |
| 296 | Kirby Puckett | | 156 | Jimmie Hall | |
| 294 | Denard Span | 2008 | 156 | Steve Lombardozzi | 198 |
| 292 | Rod Carew | 1967 | 153 | Bobby Randall | 19 |
| 285 | John Castino | 1979 | 153 | Luis Rivas | 200 |
| 282 | Lyman Bostock | 1975 | 151 | Chuck Knoblauch | 199 |
| 281 | Chuck Knoblauch | 1991 | 149 | Butch Wynegar | 197 |
| | AT-BATS | | | RUNS | |
| 672 | Tony Oliva | 1964 | 109* | Tony Oliva | |
| 624 | Rich Rollins | 1962 | 96 | Rich Rollins | 190 |
| 573 | Bernie Allen | 1962 | 88 | Jimmie Hall | 190 |
| 68 | Tim Teufel | 1984 | 82 | Kent Hrbek | 198 |
| 565 | Chuck Knoblauch | | 81 | Marty Cordova | |
| 63 | Luis Rivas | | 79 | Bernie Allen | |
| 557 | Kirby Puckett | | 78 | Chuck Knoblauch | |
| 534 | Butch Wynegar | | 76 | Tom Brunansky | |
| 532 | | | 76 | | |
| | Kent Hrbek | | | Tim Teufel | |
| 514 | Rod Carew | | 72 | Dan Ford | |
| 17* | Tony Oliva | | 43* | Tony Oliva | |
| .86 | Rich Rollins | | 30 | | |
| | | | | Tom Brunansky | |
| 65 | Kirby Puckett | | 30 | Tim Teufel | |
| 160 | Kent Hrbek | | 27 | Bernie Allen | |
| 159 | Chuck Knoblauch | | 27 | Marty Cordova | |
| 154 | Bernie Allen | | 27 | Danny Santana | |
| 150 | Rod Carew | | 25 | Gary Gaetti | |
| 150 | Luis Rivas | 2001 | 25 | Jose Miranda | 202 |
| 149 | Tim Teufel | 1984 | 24 | Chuck Knoblauch | 199 |
| 142 | Marty Cordova | 1995 | 24 | Jacque Jones | 199 |
| | | S ———— | | RUNS BATTED IN - | |
| 33 | Jimmie Hall | | 96 | Rich Rollins | |
| 32 | Tony Oliva | | 94 | Tony Oliva | |
| 25 | Gary Gaetti | 1982 | 92 | Kent Hrbek | 198 |
| 24 | Marty Cordova | 1995 | 84 | Gary Gaetti | 198 |
| 23 | Kent Hrbek | 1982 | 84 | Marty Cordova | 199 |
| 22 | Bobby Darwin | 1972 | 80 | Jimmie Hall | 190 |
| 20 | Tom Brunansky | | 80 | Bobby Darwin | 19 |
| 18 | Miguel Sanó | | 69 | Butch Wynegar | |
| 17 | Max Kepler | | 66 | Jose Miranda | |
| 16 | Rich Rollins | | 64 | Bernie Allen | |
| | | | | STOLEN BASES — | |
| 79 | Butch Wynegar | | 34 | Ben Revere | 20 |
| 76 | Tim Teufel | | 31 | Luis Rivas | |
| 75 | Rich Rollins | | 25 | Willie Norwood | |
| 71 | Tom Brunansky | | 25 | Chuck Knoblauch | |
| 63 | Jimmie Hall | | 21 | Darin Mastroianni | |
| 62 | Bernie Allen | | 20 | | |
| | | | | Marty Cordova | |
| | CHUCK KNODIAUCH | 1991 | 20 | Danny Santana | |
| 59 | | | | | |
| 59 54 | Kent Hrbek | | 18 | Denard Span | |
| 59 54 54 53 | | 1982 | 18 16 14 | Denard Span César Tovar 2x, last Chad Allen | 196 |

NOTE: Batting average based on at least 400 plate appearances

DID YOU Know?

...that in 1964 outfielder Tony Oliva earned American League Rookie of the Year honors with a .323 batting average. At the time, it was the highest league-leading average by a rookie in AL history. Since then, just four players have posted higher averages for an American League rookie: Fred Lynn (.331) in 1975, Kevin Seitzer (.323) in 1987, Ichiro Suzuki (.350) in 2001 and Mike Trout (.326) in 2012.

^{* -} Led all American League hitters

TWINS ROOKIE ALL-TIME SINGLE-SEASON TOP TEN

PITCHING

| 16 | Jim Hughes | |
|--------------|-----------------------------|------|
| 14 | Roger Erickson | |
| 13 | Joe Ryan | |
| 12 | Kevin Tapani | 1990 |
| 12 | Mark Redman | 2000 |
| 12 | Jesse Crain | 2005 |
| 12 | Francisco Liriano | 2006 |
| 12 | Glen Perkins | 2008 |
| 12 | Scott Diamond | |
| 11 | 3x, last Nick Blackburn | |
| | LOSSES | |
| 15 | Paul Thormodsgard | 1977 |
| 14 | Jim Hughes | |
| 14 | Brad Radke | |
| 14 | Eric Milton | |
| 13 | | |
| | Roger Erickson | |
| 13 | Terry Felton | |
| 12 | Rick Lysander | |
| 11 | Ray Corbin | |
| 11 | Joe Mays | |
| 11 | Nick Blackburn | 2008 |
| | | |
| 1.00 | EARNED RUN AVERAGE* | |
| 1.86 1.98 | Jhoan Duran Doug Corbett | |
| | | |
| 2.16 | Garry Roggenburk | |
| 2.16 | Francisco Liriano | |
| 2.34 | José Mijares | |
| 2.67 | Dave Goltz | |
| 2.71 | Jesse Crain | |
| 2.87 | Scott Erickson | |
| 2.92 | Pete Cimino | 1966 |
| 3.10 | Tyler Duffey | 2015 |
| | GAMES | |
| 75 73 | Jesse Crain | |
| | Doug Corbett | |
| 71 | José Mijares | |
| 61 | Rick Lysander | |
| 61 | Ryne Harper | |
| 60 | Len Whitehouse | |
| 60 | Gary Wayne | |
| 57 | Taylor Rogers | 2016 |
| 57 | Jhoan Duran | 2022 |
| 52 | Ray Corbin | 1971 |
| | COMPLETE GAMES - | |
| 14 | Roger Erickson | 1978 |
| 12 | Jim Hughes | |
| 8 | Paul Thormodsgard | |
| 6 | Gary Serum | |
| 5 | Tom Hall | |
| 5 | Bert Blyleven | |
| 4 | | |
| | Vic Albury | |
| 3 | Joe Bonikowski | |
| 3 | Al Williams | |
| 3 | Frank Viola | 1982 |
| | | |

* - Earned run average based on at least 50.0 innings pitched

| | GAMES STARTED | |
|-------|----------------------|------|
| 37 | Paul Thormodsgard | 1977 |
| 37 | Roger Erickson | |
| 34 | Jim Hughes | 1975 |
| 33 | Nick Blackburn | |
| 32 | Eric Milton | |
| 28 | Kevin Tapani | 1990 |
| 28 | Brad Radke | 1995 |
| 27 | Scott Diamond | 2012 |
| 27 | Joe Ryan | 2022 |
| 26 | Les Straker | 1987 |
| 26 | Glen Perkins | 2008 |
| | SAVES — | |
| 23 | Doug Corbett | 1980 |
| 8 | Jhoan Duran | 2022 |
| 7 | Bill Campbell | 1973 |
| 4 | Garry Roggenburk | 1963 |
| 4 | Pete Cimino | 1966 |
| 4 | Dan Naulty | 1996 |
| 3 | Lee Stange | |
| 3 | Ray Corbin | |
| 3 | Jim Strickland | |
| 3 | Tom Johnson | |
| 3 | Terry Felton | |
| 3 | Rick Lysander | |
| | | |
| 265.2 | Roger Erickson | |
| 249.2 | Jim Hughes | |
| 218.0 | Paul Thormodsgard | |
| 193.1 | Nick Blackburn | |
| 184.1 | Gary Serum | |
| 181.0 | Brad Radke | |
| 173.0 | Scott Diamond | |
| 172.1 | Eric Milton | |
| 171.0 | Joe Mays | |
| 164.0 | 2x, last: Vic Albury | |
| | WALKS - | |
| 127 | Jim Hughes | 1975 |
| 80 | Vic Albury | |
| 79 | Roger Erickson | |
| 76 | Terry Felton | |
| 70 | | |
| | Ray Corbin | |
| 70 | Eric Milton | |
| 67 | Joe Mays | |
| 65 | Paul Thormodsgard | |
| 63 | Pete Redfern | |
| 59 | Les Straker | 1987 |
| | STRIKEOUTS - | |
| 151 | Joe Ryan | |
| 144 | Francisco Liriano | 2006 |
| 135 | Bert Blyleven | 1970 |
| 130 | Jim Hughes | |
| 121 | Roger Erickson | |
| 117 | Mark Redman | |
| 115 | Joe Mays | |
| 110 | Trevor May | |
| 107 | Eric Milton | |
| 101 | Kevin Tapani | |
| 101 | | 1330 |

DID YOU Know?

...that the Twins' best homestand ever took place during the 1991 season. The team went 10-0 from June 3-13 against Baltimore (3-0), Cleveland (4-0) and New York (3-0). The franchise's best road trip resulted in seven wins in eight tries, accomplished twice. The first was a New York, Milwaukee and Boston trip, April 28 to May 7, 1972, and the second came 30 years later on a Cleveland, Detroit and Chicago trip from July 17-July 24, 2002. The Twins have had two 10-win road trips, going 10-7 between July 23 and August 8, 1963 and 10-6 from August 14-27, 1967.

TWINS MONTHLY RECORDS

| | MARCH | APRIL | MAY | JUNE | JULY | AUGUST | SEPTEMBER | OCTOBER |
|--------------|----------|---------------|----------------|----------------|----------------|----------------|----------------|------------|
| 1961 | | 9-6 | 10-18 | 10-21 | 16-11 | 12-18 | 13-15 | 0-1 |
| 1962 | _ | 9-9 | 18-12 | 15-15 | 15-11 | 19-13 | 15-11 | _ |
| 1963 | | 9-10 | 14-12 | 20-10 | 14-17 | 18-10 | 16-11 | 1.0 |
| 1964 | _ | 7-6 8-3 | 17-13 | 15-16 | 11-18 22-9 | 16-13 19-13 | 12-14 17-9 | 1-3 |
| 1965 1966 | | 6-3 4-6 | 19-12 16-15 | 16-13 15-17 | 16-14 | 21-11 | 16-9 | 1-1 1-1 |
| 1967 | _ | 5-10 | 15-12 | 16-12 | 17-13 | 21-11 | 17-12 | 0-1 |
| 1968 | | 11-6 | 13-15 | 14-14 | 10-19 | 18-17 | 13-12 | U-1 |
| 1969 | | 13-7 | 12-12 | 16-14 | 23-7 | 15-12 | 17-12 | 1-1 |
| 1970 | _ | 12-6 | 19-7 | 14-12 | 17-11 | 14-18 | 21-10 | 1-0 |
| 1971 | _ | 9-12 | 16-12 | 13-15 | 9-17 | 13-15 | 14-15 | _ |
| 1972 | _ | 8-3 | 15-9 | 12-17 | 12-16 | 14-15 | 14-15 | 2-2 |
| 1973 | _ | 9-8 | 16-11 | 14-14 | 14-17 | 11-19 | 17-12 | _ |
| 1974 | _ | 9-11 | 11-12 | 12-19 | 18-12 | 15-14 | 16-11 | 1-1 |
| 1975 | _ | 6-10 | 17-9 | 10-20 | 12-21 | 18-10 | 13-13 | _ |
| 1976 | _ | 5-9 | 16-12 | 12-18 | 18-11 | 13-19 | 18-8 | 3-0 |
| 1977 | _ | 13-9 | 16-8 | 13-15 | 17-14 | 16-13 | 7-18 | 2-0 |
| 1978 | _ | 8-16 | 11-12 | 11-13 | 15-15 | 13-19 | 15-13 | 0-1 |
| 1979 | | 13-7 | 14-12 | 12-15 | 16-14 | 14-16 | 13-16 | _ |
| 1980 | _ | 10-10 | 8-19 | 13-13 | 16-12 | 10-21 | 17-7 | 3-2 |
| 1981 1982 | _ | 6-12 9-13 | 8-20 3-26 | 3-7 8-17 | 14-13 | 9-13 13-15 | 14-14 12-16 | 1-2 1-2 |
| 1982 | _ | 9-15 11-11 | 3-26 11-17 | 9-18 | 12-15 | 14-15 | 12-15 | 1-2 |
| 1984 | | 11-11 | 13-12 | 13-14 | 17-10 | 15-16 | 12-16 | 1-1 |
| 1985 | | 11-13 | 10-16 | 12-13 | 13-15 | 12-16 | 16-14 | 3-2 |
| 1986 | | 8-13 | 11-16 | 14-13 | 10-16 | 12-17 | 13-14 | 3-2 |
| 1987 | _ | 12-9 | 14-14 | 17-11 | 13-14 | 13-15 | 16-11 | 0-3 |
| 1988 | _ | 8-13 | 17-10 | 17-10 | 15-12 | 17-13 | 15-13 | 2-0 |
| 1989 | _ | 10-12 | 13-15 | 17-12 | 11-14 | 17-12 | 12-16 | 0-1 |
| 1990 | _ | 7-12 | 21-7 | 7-21 | 15-14 | 9-19 | 13-14 | 2-1 |
| 1991 | _ | 9-11 | 14-14 | 22-6 | 16-10 | 17-12 | 15-10 | 2-4 |
| 1992 | _ | 9-12 | 18-8 | 18-11 | 16-11 | 12-17 | 14-12 | 3-1 |
| 1993 | _ | 8-14 | 12-13 | 12-15 | 11-16 | 13-17 | 14-14 | 1-2 |
| 1994 | _ | 9-16 | 16-8 | 15-12 | 7-20 | 6-4 | _ | _ |
| 1995 | _ | 2-3 | 8-20 | 7-19 | 13-14 | 12-16 | 14-15 | 0-1 |
| 1996 | _ | 13-12 | 10-16 | 15-13 | 13-14 | 16-14 | 11-15 | _ |
| 1997 | | 11-15 | 12-16 | 12-13 | 13-14 | 8-20 | 12-16 | |
| 1998 | _ | 11-16 | 13-13 | 14-14 | 13-13 | 9-20 | 10-16 | _ |
| 1999 2000 | | 9-14 11-15 | 9-18 13-14 | 11-15 12-16 | 15-11 12-15 | 12-16 | 7-21 10-18 | 0-2 0-1 |
| 2000 | _ | 18-6 | 16-11 | 12-16 | 12-15 | 11-14 11-18 | 10-18 | 4-2 |
| 2001 | _ | 16-11 | 15-13 | 15-12 | 19-7 | 15-14 | 14-10 | 4-Z — |
| 2002 | 1-0 | 11-14 | 19-9 | 12-15 | 10-16 | 18-11 | 19-7 | _ |
| 2004 | _ | 15-7 | 12-16 | 14-12 | 17-10 | 15-13 | 17-11 | 2-1 |
| 2005 | _ | 15-8 | 14-13 | 13-13 | 12-16 | 16-13 | 11-16 | 2-0 |
| 2006 | _ | 9-15 | 15-13 | 19-7 | 18-8 | 16-12 | 18-11 | 1-0 |
| 2007 | _ | 14-11 | 13-14 | 15-12 | 13-14 | 13-16 | 11-16 | _ |
| 2008 | 1-0 | 12-14 | 15-13 | 17-11 | 15-10 | 17-12 | 11-15 | _ |
| 2009 | _ | 11-11 | 14-16 | 15-12 | 12-12 | 14-14 | 16-11 | 5-0 |
| 2010 | _ | 15-8 | 16-12 | 12-15 | 15-11 | 18-10 | 17-10 | 1-2 |
| 2011 | _ | 9-17 | 8-19 | 17-9 | 16-13 | 7-21 | 6-20 | _ |
| 2012 | _ | 6-16 | 12-16 | 14-13 | 12-14 | 9-19 | 13-15 | 0-3 |
| 2013 | _ | 11-12 | 12-17 | 13-13 | 9-17 | 13-17 | 8-20 | _ |
| 2014 | 0-1 | 12-11 | 13-16 | 12-16 | 11-15 | 11-18 | 11-15 | _ |
| 2015 | | 10-12 | 20-7 | 11-17 | 12-13 | 14-14 | 15-13 | 1-3 |
| 2016 | _ | 7-17 | 8-19 | 10-17 | 15-11 | 9-20 | 8-19 | 2-0 |
| 2017 | — 1-1 | 12-11 | 14-12 | 14-15 | 10-15 | 20-10 | 14-14 | 1-0 |
| 2018 2019 | | 8-14 | 13-15 21-8 | 13-14 | 14-13 13-11 | 14-14 | 15-13 | _ |
| 2019 | 2-1 | 15-9 | 21-0 | 15-12 | 13-11 5-2 | 17-11 15-14 | 18-9 16-8 | |
| 2020 | | 9-15 | 13-16 | 11-14 | 5-2 11-16 | 15-14 | 13-14 | 2-1 |
| 2021 | _ | 12-9 | 18-12 | 13-15 | 10-12 | 14-13 | 10-18 | 1-4 |
| Won | 5 | 609 | 840 | 817 | 838 | 867 | 834 | 57 |
| Lost | 3 | 657 | 824 | 851 | 811 | 916 | 819 | 55 |
| Pct. | .626 | .481 | .505 | .490 | .508 | .486 | .505 | .509 |

DID YOU Know?

...that only once in their 62 seasons have the Twins won three games in a row by the same score. They beat Boston on September 3, 1987, 2-1, and followed with 2-1 victories over Milwaukee the next two days, all three of which took place in the Metrodome. The Twins have twice lost three games in a row by the same score. They were 2-1 games, July 21-23, 1967, at California, and 4-3 decisions, May 2-4, 1988, the first two coming at Milwaukee and the third at Baltimore.

TWINS RECORD BY DATE

MARCH (5-3) / APRIL (609-657)

MAY (840-824)

| 28 1-0 | 29 0-1 | 30 0-1 | 31 4-1 | 1 4-5 | 2 5-5 | 3 12-4 | | |
|-------------|-------------|-------------|-------------|--------------|-------------|-----------|-------------|-----|
| 4 | 5 | 6 | 7 | 8 | 9 | 10 | 4 | 5 |
| 6-10 | 16-11 | 17-17 | 18-16 | 17-18 | 17-29 | 23-24 | 29-26 | 2 |
| 11* | 12 | 13 | 14 | 15 | 16 | 17 | 11 | 1 2 |
| 23-23 | 25-21 | 16-32 | 25-23 | 21-29 | 25-23 | 24-27 | 19-31 | |
| 18 | 19 | 20 | 21 | 22 | 23 | 24 | 18 | 3 |
| 26-27 | 20-25 | 25-28 | 30-20 | 26-26 | 18-28 | 22-30 | 29-23 | |
| 25 28-25 | 26 26-24 | 27 27-24 | 28 22-30 | 29* 20-28 | 30 27-25 | | 25 31-26 | 2 2 |

| MAI (070 027) | | | | | | | | |
|---------------|-------|-------|-------|------------|------------|------------|--|--|
| | | | | 1 28-24 | 2 28-20 | 3 25-28 | | |
| 4 | 5 | 6 | 7 | 8 | 9 | 10 | | |
| 29-26 | 25-24 | 26-28 | 29-24 | 30-25 | 28-20 | 21-29 | | |
| 11 | 12 | 13 | 14 | 15 | 16 | 17 | | |
| 19-31 | 29-21 | 28-24 | 24-33 | 30-26 | 24-30 | 28-26 | | |
| 18 | 19 | 20 | 21 | 22 | 23 | 24 | | |
| 29-23 | 30-29 | 25-32 | 26-31 | 25-28 | 22-29 | 26-25 | | |
| 25 | 26 | 27 | 28 | 29 | 30 | 31 | | |
| 31-26 | 28-25 | 30-25 | 32-23 | 27-26 | 29-31 | 28-32 | | |

JUNE (817-851)

JULY (838-811)

| | | | (0 | 00., | | |
|-------------|-------------|-------|-------|-------|-------|-------|
| 1 | 2 | 3 | 4 | 5 | 6 | 7 |
| 24-29 | 25-32 | 25-28 | 27-28 | 21-34 | 31-22 | 30-23 |
| 8 | 9 | 10 | 11 | 12 | 13 | 14 |
| 29-29 | 21-36 | 29-27 | 25-25 | 28-25 | 26-29 | 32-25 |
| 15 | 16 | 17 | 18 | 19 | 20 | 21* |
| 27-29 | 29-27 | 23-35 | 28-24 | 29-24 | 27-28 | 21-35 |
| 22* | 23 | 24 | 25 | 26 | 27 | 28 |
| 26-32 | 28-27 | 35-27 | 24-30 | 36-21 | 27-34 | 32-24 |
| 29 24-34 | 30 30-26 | | | | | |

| JULI (030-011) | | | | | | | | | |
|----------------|-------------|-------------|-------------|-------------|------------|------------|--|--|--|
| | | 1 32-26 | 2 31-30 | 3 31-29 | 4 32-35 | 5 36-23 | | | |
| 6 | 7 | 8 | 9 | 10 | 11 | 12 | | | |
| 28-26 | 21-37 | 22-28 | 21-26 | 24-17 | 24-17 | 18-18 | | | |
| 13 | 14 | 15 | 16 | 17 | 18 | 19 | | | |
| 24-15 | 17-24 | 24-22 | 20-28 | 26-28 | 23-34 | 32-29 | | | |
| 20 | 21 | 22 | 23 | 24 | 25* | 26 | | | |
| 26-26 | 35-24 | 27-27 | 29-29 | 29-28 | 30-24 | 32-26 | | | |
| 27 31-24 | 28 34-25 | 29 24-29 | 30 29-28 | 31 26-28 | | | | | |

AUGUST (867-916)

SEPTEMBER (834-819) / OCTOBER (57-55)

| | | nouot | ,, (00 | , 0.0, | <u>'</u> | |
|-------------|-------------|-------------|--------|--------|----------|-------|
| 1 | 2 | 3 | 4 | 5 | 6 | 7 |
| 28-31 | 26-32 | 39-19 | 30-32 | 28-34 | 28-32 | 28-35 |
| 8 | 9 | 10 | 11 | 12 | 13 | 14 |
| 31-26 | 22-32 | 27-28 | 26-31 | 29-29 | 28-29 | 24-31 |
| 15 | 16 | 17 | 18 | 19 | 20 | 21 |
| 38-25 | 30-21 | 29-29 | 27-31 | 29-33 | 26-34 | 24-29 |
| 22* | 23 | 24 | 25 | 26 | 27 | 28 |
| 25-27 | 26-35 | 27-30 | 27-28 | 24-32 | 30-28 | 26-26 |
| 29 30-32 | 30 23-30 | 31 32-23 | | | | |

| | | | 1 34-24 | 2 32-26 | 3 30-29 | 4 25-35 |
|------------|----------|----------|------------|------------|------------|------------|
| 5* | 6 | 7 | 8 | 9 | 10 | 11 |
| 25-31 | 23-32 | 36-22 | 25-29 | 31-24 | 30-26 | 31-27 |
| 12 | 13 | 14 | 15 | 16 | 17 | 18 |
| 18-35 | 28-27 | 31-29 | 28-31 | 33-21 | 28-28 | 27-31 |
| 19 | 20 | 21 | 22 | 23 | 24 | 25 |
| 27-28 | 29-23 | 25-31 | 34-22 | 34-16 | 28-21 | 27-32 |
| 26 | 27 | 28 | 29 | 30 | 1 | 2 |
| 23-26 | 23-31 | 26-29 | 21-28 | 21-25 | 17-17 | 18-14 |
| 3* 9-13 | 4 5-8 | 5 4-2 | 6 3-1 | 7 1-0 | | |

* denotes a tie is excluded

TWINS HOME AND ROAD RECORDS

| | но | ME | | | | RO | AD | |
|----------|----------|------|--------------|--------------|--------------|----------|----------|----------------|
| WON | LOST | TIED | PCT. | YEAR | PCT. | WON | LOST | TIED |
| 36 | 44 | 1 | .450 | 1961 | .425 | 34 | 46 | 0 |
| 45 | 36 | 1 | .556 | 1962 | .568 | 46 | 35 | 0 |
| 48 | 33 | 0 | .593 | 1963 | .538 | 43 | 37 | 0 |
| 40 | 41 | 1 | .494 | 1964 | .481 | 39 | 42 | 0 |
| 51 | 30 | 0 | .630 | 1965 | .630 | 51 | 30 | 0 |
| 49 | 32 | 0 | .605 | 1966 | .494 | 40 | 41 | 0 |
| 52 | 29 40 | 0 | .642 | 1967 | .481 | 39 | 42 | 2 |
| 41 | | 0 | .506 | 1968 | .469 | 38 | 43 | 0 |
| 57 51 | 24 30 | 0 | .704 .630 | 1969 1970 | .494 .580 | 40 47 | 41 34 | 0 |
| 37 | 42 | 0 | .468 | 1971 | .457 | 37 | 44 | 0 |
| 42 | 32 | 0 | .568 | 1972 | .438 | 35 | 45 | 0 |
| 37 | 44 | 0 | .457 | 1973 | .543 | 44 | 37 | 0 |
| 48 | 33 | 1 | .593 | 1974 | .420 | 34 | 47 | 0 |
| 39 | 43 | 0 | .476 | 1975 | .481 | 37 | 40 | Ö |
| 44 | 37 | 0 | .543 | 1976 | .506 | 41 | 40 | 0 |
| 48 | 32 | 0 | .600 | 1977 | .444 | 36 | 45 | 0 |
| 38 | 43 | 0 | .469 | 1978 | .432 | 35 | 46 | 0 |
| 39 | 42 | 0 | .481 | 1979 | .531 | 43 | 38 | 0 |
| 44 | 36 | 0 | .550 | 1980 | .407 | 33 | 48 | 0 |
| 24 | 36 | 1 | .400 | 1981 | .347 | 17 | 32 | 0 |
| 37 | 44 | 0 | .457 | 1982 | .284 | 23 | 58 | 0 |
| 37 | 44 | 0 | .457 | 1983 | .407 | 33 | 48 | 0 |
| 47 | 34 | 0 | .580 | 1984 | .420 | 34 | 47 | 0 |
| 49 | 35 | 0 | .583 | 1985 | .359 | 28 | 50 | 0 |
| 43 | 38 | 0 | .531 | 1986 | .346 | 28 | 53 | 0 |
| 56 | 25 | 0] | .691 | 1987 | .358 | 29 | 52 | 0 |
| 47 | 34 | 0 | .580 | 1988 | .543 | 44 | 37 | 0 |
| 45 | 36 | 0 | .556 | 1989 | .432 | 35 | 46 | 0 |
| 41 | 40 | 0 | .506 | 1990 | .407 | 33 | 48 | 0 |
| 51 | 30 | 0 | .630 | 1991 | .543 | 44 | 37 | 0 |
| 48 | 33 | 0 | .593 | 1992 | .519 | 42 | 39 | 0 |
| 36 32 | 45 27 | 0 | .444 .542 | 1993 1994 | .432 .389 | 35 21 | 46 33 | 0 |
| 29 | 43 | 0 | .403 | 1995 | .375 | 27 | 45 | 0 |
| 39 | 43 | 0 | .403 | 1996 | .488 | 39 | 41 | 0 |
| 35 | 46 | 0 | .432 | 1997 | .407 | 33 | 48 | 0 |
| 35 | 46 | 0 | .432 | 1998 | .432 | 35 | 46 | 0 |
| 31 | 50 | 0 | .383 | 1999 | .405 | 32 | 47 | 1 |
| 36 | 45 | 0 | .444 | 2000 | .407 | 33 | 48 | 0 |
| 47 | 34 | 0 | .580 | 2001 | .469 | 38 | 43 | 0 |
| 54 | 27 | 0 | .667 | 2002 | .500 | 40 | 40 | 0 |
| 48 | 33 | 0 | .593 | 2003 | .519 | 42 | 39 | 0 |
| 49 | 32 | 0 | .605 | 2004 | .531 | 43 | 38 | 0 |
| 45 | 36 | 0 | .556 | 2005 | .469 | 38 | 43 | 0 |
| 54 | 27 | 0 | .667 | 2006 | .519 | 42 | 39 | 0 |
| 41 | 40 | 0 | .506 | 2007 | .469 | 38 | 43 | 0 |
| 53 | 28 | 0 | .654 | 2008 | .427 | 35 | 47 | 0 |
| 49 | 33 | 0 | .598 | 2009 | .469 | 38 | 43 | 0 |
| 53 | 28 | 0 | .654 | 2010 | .506 | 41 | 40 | 0 |
| 33 | 48 | 0 | .407 | 2011 | .370 | 30 | 51 | 0 |
| 31 | 50 | 0 | .383 | 2012 | .432 | 35 | 46 | 0 |
| 32 | 49 | 0 | .395 | 2013 | .420 | 34 | 47 | 0 |
| 35 | 46 | 0 | .432 | 2014 | .432 | 35 | 46 | 0 |
| 46 | 35 | 0 | .568 | 2015 | .457 | 37 | 44 | 0 |
| 30 | 51 | 0 | .370 | 2016 | .358 | 29 | 52 | 0 |
| 41 | 40 | 0 | .506 | 2017 | .543 | 44 | 37 | 0 |
| 49 | 32 | 0 | .605 | 2018 | .358 | 29 | 52 | 0 |
| 46 24 | 35 7 | 0 | .568 .774 | 2019 2020 | .679 .414 | 55 12 | 26 17 | 0 |
| 38 | 43 | 0 | .469 | 2021 | .414 | 35 | 46 | 0 |
| 46 | 35 | 0 | .568 | 2022 | .395 | 32 | 49 | 0 |
| 2,628 | 2,286 | 5 | .535 | TOTALS | .458 | 2,239 | 2,650 | 3 |
| -,520 | _,_00 | | .000 | . U.NEU | . 700 | _,_00 | _,000 | - _ |

| TWINS LONGEST HIT-LESS STREAKS | | | | | | | |
|--|---|--|--|--|--|--|--|
| PLAYER AT-BATS DATES Dean Chance, p. 53 April 9-July 28, 1967 Oswaldo Arcia, of. 31. June 11-22, 2 Butch Wynegar, c. 39 September 4-24, 1978 Glenn Adams, of. 30. August 16-September 4, 1978 Jerry Zimmerman, c. 37 May 25-June 11, 1967 Randy Bush, of. 30. August 16-September 4, 1978 Dick Stigman, p. 35 August 12, 1962-April 23, 1963 Greg Gagne, ss. 30. August 30-September 12, 1962-Bermaine Palacios, inf. Jermaine Palacios, inf. 34 June 7-September 30, 2022 Zoilo Versalles, ss. 29. August 24-September 10, 2100-Versalles, ss. Gene Larkin, 1b. 33 September 16-29, 1988 Lary Hisle, of. 28. May 9-June 9, 1 Greg Gagne, ss. 32 June 19-July 4, 1991 Roy Smalley, ss. 28. August 26-September 6, 1 Bob Miller, p. 31 Mays 24-September 25, 1988 Edde Rosario, of. 28. April 26-May 1, 28. Steve Lombardozzi, 2b. 31 August 24-September 28, 1969 Bende Rosario, of. 28. April 26-May 4, 29. | 978 1984 1987 2022 1966 1998 1973 1977 | | | | | | |

TWINS CAREER BATTING

(1,500 OR MORE AT-BATS)

| PLAYER | YEARS | AVG | G | AB | R | Н | 2B | 3B | HR | RBI | ВВ | SO |
|----------------------------|---------------------------|--------------|------------|--------------|------------|------------|------------|----------|----------|------------|------------|------------|
| Bernie Allen | 1962-66 | .246 | 492 | 1595 | 195 | 392 | 75 | 10 | 32 | 163 | 165 | 212 |
| Bob Allison | 1961-70 | .254 | 1236 | 3926 | 648 | 999 | 167 | 41 | 211 | 642 | 641 | 842 |
| Earl Battey | 1961-67 | .278 | 853 | 2762 | 297 | 768 | 115 | 10 | 76 | 350 | 328 | 315 |
| Steve Braun | 1971-76 | .284 | 751 | 2429 | 333 | 689 | 103 | 14 | 35 | 273 | 356 | 285 |
| Tom Brunansky | 1982-88 | .250 | 916 | 3313 | 450 | 829 | 154 | 13 | 163 | 469 | 394 | 589 |
| Steve Brye | 1970-76 | .261 | 537 | 1641 | 194 | 428 | 76 | 10 | 22 | 156 | 117 | 227 |
| Randy Bush | 1982-93 | .251 | 1219 | 3045 | 388 | 763 | 154 | 26 | 96 | 409 | 348 | 505 |
| Byron Buxton | 2015-22 | .244 | 585 | 1955 | 315 | 477 | 113 | 20 | 98 | 255 | 138 | 622 |
| Leo Cardenas | 1969-71 | .263 | 473 | 1720 | 193 | 453 | 83 | 12 | 39 | 210 | 159 | 266 |
| Rod Carew | 1967-78 | .334 | 1635 | 6235 | 950 | 2085 | 305 | 90 | 74 | 733 | 613 | 716 |
| Alexi Casilla | 2006-12 | .250 | 515 | 1580 | 210 | 395 | 72 | 14 | 11 | 147 | 121 | 225 |
| John Castino | 1979-84 | .278 | 666 | 2320 | 293 | 646 | 86 | 34 | 41 | 249 | 177 | 298 |
| Ron Coomer | 1995-00 | .278 | 676 | 2397 | 283 | 667 | 121 | 7 | 77 | 364 | 132 | 317 |
| Marty Cordova | 1995-99 | .277 | 628 | 2322 | 336 | 643 | 139 | 14 | 79 | 385 | 233 | 498 |
| Mike Cubbage | 1976-80 | .266 | 555 | 1681 | 195 | 447 | 66 | 18 | 29 | 226 | 181 | 193 |
| Michael Cuddyer | 2001-11 | .272 | 1139 | 4072 | 606 | 1106 | 239 | 35 | 141 | 580 | 411 | 805 |
| Bobby Darwin | 1972-75 | .257 | 490 | 1817 | 210 | 467 | 59 | 11 | 70 | 282 | 139 | 453 |
| Brian Dozier | 2012-18 | .248 | 955 | 3742 | 593 | 928 | 202 | 21 | 167 | 491 | 402 | 830 |
| Eduardo Escobar | 2012-18 | .258 | 671 | 2228 | 266 | 575 | 138 | 18 | 63 | 284 | 153 | 482 |
| Dan Ford | 1975-78 | .272 | 570 | 1999 | 303 | 543 | 106 | 25 | 57 | 287 | 155 | 364 |
| Lew Ford | 2003-07 | .272 | 494 | 1514 | 228 | 412 | 80 | 10 | 32 | 172 | 147 | 236 |
| Gary Gaetti | 1981-90 | .256 | 1361 | 4989 | 646 | 1276 | 252 | 25 | 201 | 758 | 358 | 877 |
| Greg Gagne | 1983-92 | .249 | 1140 | 3386 | 452 | 844 | 183 | 35 | 69 | 335 | 188 | 676 |
| Dan Gladden | 1987-91 | .268 | 645 | 2470 | 358 | 661 | 117 | 26 | 38 | 238 | 169 | 326 |
| Lenny Green | 1961-64 | .268 | 485 | 1514 | 233 | 406 | 71 | 11 | 27 | 140 | 204 | 113 |
| Cristian Guzmán | 1999-04 | .266 | 841 | 3277 | 458 | 871 | 142 | 61 | 39 | 289 | 166 191 | 491 |
| Jimmie Hall | 1963-66 | .269 | 573 | 1885 | 282 | 507 | 73 | 16 | 98 | 288 | | 358 |
| Brian Harper | 1988-93 | .306 | 730 | 2503 | 283 | 767 | 156 | 6 | 48 | 346 | 111 | 128 |
| Mickey Hatcher | 1981-86 | .284 | 672 | 2366 | 256 | 671 | 127 | 15 | 26 | 260 | 109 | 158 |
| Larry Hisle | 1973-77 1993-03 | .286 .252 | 662 876 | 2437 2204 | 369 273 | 697 556 | 109 109 | 23 17 | 87 25 | 409 215 | 251 188 | 478 412 |
| Denny Hocking | | .282 | 1747 | | 903 | 1749 | 312 | 18 | 293 | 1086 | 838 | 798 |
| Kent Hrbek Torii Hunter | 1981-94 1997-2007, '15 | .268 | 1373 | 6192 5013 | 739 | 1343 | 281 | 26 | 214 | 792 | 354 | 975 |
| Jacque Jones | 1999-2005 | .279 | 976 | 3492 | 492 | 974 | 189 | 15 | 132 | 476 | 231 | 737 |
| Max Kepler | 2015-22 | .232 | 837 | 2955 | 432 | 686 | 162 | 13 | 129 | 400 | 345 | 603 |
| Harmon Killebrew | 1961-74 | .260 | 1939 | 6593 | 1047 | 1713 | 232 | 21 | 475 | 1325 | 1321 | 1314 |
| Chuck Knoblauch | 1991-97 | .304 | 1013 | 3939 | 713 | 1197 | 210 | 51 | 43 | 391 | 513 | 453 |
| Corev Koskie | 1998-2004 | .280 | 816 | 2788 | 438 | 781 | 180 | 13 | 101 | 437 | 385 | 647 |
| Jason Kubel | 2004-11, '14 | .269 | 798 | 2715 | 346 | 729 | 148 | 14 | 105 | 442 | 269 | 591 |
| Gene Larkin | 1987-93 | .266 | 758 | 2321 | 275 | 618 | 131 | 12 | 32 | 266 | 268 | 278 |
| Tim Laudner | 1981-89 | .225 | 734 | 2038 | 221 | 458 | 97 | 5 | 77 | 263 | 190 | 553 |
| Matt Lawton | 1995-2001 | .277 | 771 | 2672 | 423 | 739 | 163 | 13 | 72 | 384 | 408 | 335 |
| Shane Mack | 1990-94 | .309 | 633 | 2161 | 351 | 668 | 119 | 24 | 67 | 315 | 200 | 381 |
| Joe Mauer | 2004-18 | .306 | 1858 | 6930 | 1018 | 2123 | 428 | 30 | 143 | 923 | 939 | 1034 |
| Pat Meares | 1993-98 | .265 | 742 | 2464 | 304 | 653 | 120 | 21 | 41 | 303 | 95 | 432 |
| Doug Mientkiewicz | 1998-2004 | .275 | 643 | 2147 | 273 | 590 | 146 | 6 | 43 | 266 | 300 | 308 |
| Don Mincher | 1961-66 | .244 | 590 | 1511 | 220 | 369 | 73 | 9 | 90 | 265 | 220 | 278 |
| George Mitterwald | 1966-73 | .239 | 514 | 1578 | 156 | 377 | 53 | 4 | 50 | 176 | 141 | 391 |
| Paul Molitor | 1996-98 | .312 | 422 | 1700 | 237 | 530 | 102 | 17 | 23 | 271 | 146 | 186 |
| Justin Morneau | 2003-13 | .278 | 1278 | 4749 | 669 | 1318 | 289 | 16 | 221 | 860 | 501 | 839 |
| Pedro Muñoz | 1990-95 | .275 | 483 | 1587 | 186 | 436 | 70 | 8 | 61 | 234 | 91 | 387 |
| Al Newman | 1987-91 | .231 | 618 | 1647 | 209 | 380 | 59 | 7 | 0 | 135 | 178 | 162 |
| Tony Oliva | 1962-76 | .304 | 1676 | 6301 | 870 | 1917 | 329 | 48 | 220 | 947 | 448 | 645 |
| Trevor Plouffe | 2010-16 | .247 | 723 | 2638 | 332 | 651 | 148 | 10 | 96 | 357 | 218 | 582 |
| Jorge Polanco | 2014-22 | .270 | 752 | 2854 | 405 | 772 | 163 | 20 | 98 | 399 | 269 | 553 |
| Kirby Puckett | 1984-95 | .318 | 1783 | 7244 | 1071 | 2304 | 414 | 57 | 207 | 1085 | 450 | 965 |
| Nick Punto | 2004-10 | .248 | 747 | 2365 | 311 | 587 | 102 | 21 | 12 | 194 | 271 | 440 |
| Rich Reese | 1964-73 | .260 | 807 | 1918 | 238 | 498 | 72 | 17 | 50 | 241 | 151 | 253 |
| Luis Rivas | 2000-05 | .262 | 565 | 1884 | 258 | 493 | 86 | 26 | 30 | 177 | 113 | 289 |
| Rich Rollins | 1961-68 | .272 | 888 | 3048 | 395 | 830 | 117 | 20 | 71 | 369 | 253 | 382 |
| Eddie Rosario | 2015-20 | .277 | 697 | 2661 | 400 | 738 | 134 | 22 | 119 | 388 | 133 | 539 |
| Miguel Sanó | 2015-22 | .234 | 694 | 2502 | 386 | 585 | 123 | 6 | 162 | 418 | 333 | 1042 |
| Roy Smalley | 1976-82, '85-87 | .262 | 1148 | 3997 | 551 | 1046 | 184 | 21 | 110 | 485 | 549 | 606 |
| Denard Span | 2008-12 | .284 | 589 | 2354 | 360 | 669 | 105 | 36 | 23 | 230 | 254 | 321 |
| Danny Thompson | 1970-76 | .251 | 630 | 2022 | 177 | 508 | 67 | 11 | 14 | 181 | 107 | 216 |
| César Tovar | 1965-72 | .281 | 1090 | 4142 | 646 | 1164 | 193 | 45 | 38 | 319 | 299 | 307 |
| Ted Uhlaender | 1965-69 | .262 | 543 | 1846 | 226 | 483 | 70 | 16 | 23 | 186 | 112 | 178 |
| Zoilo Versalles | 1961-67 | .252 | 1065 | 4148 | 564 | 1046 | 188 | 56 | 86 | 401 | 251 | 606 |
| Gary Ward | 1979-83 | .285 | 417 | 1543 | 216 | 439 | 80 | 20 | 51 | 219 | 115 | 260 |
| Rob Wilfong | 1977-82 | .262 | 554 | 1591 | 210 | 417 | 59 | 15 | 22 | 152 | 135 | 224 |
| Butch Wynegar | 1976-82 | .254 | 794 | 2746 | 325 | 697 | 112 | 9 | 37 | 325 | 358 | 259 |
| Delmon Young | 2008-11 | .287 | 497 | 1845 | 233 | 530 | 106 | 7 | 47 | 273 | 93 | 333 |
| | | | | | | | | | | | | |

[—] **bold** indicates player still active with Twins

TWINS CAREER PITCHING

(400.0 OR MORE INNINGS PITCHED)

| Rick Aguillera 1988-99 3.50 40 47 694.0 641 298 270 179 598 S 101 Allan Anderson 1988-91 4.11 49 54 818.2 901 424 374 211 339 Scort baker 2005-12 4.15 63 48 958.0 987 456 442 224 770 179 598 598 500 512 4.15 63 48 958.0 987 456 442 224 770 179 598 598 500 512 4.15 63 48 958.0 987 456 442 224 770 179 598 598 500 512 4.08 55 43 779 181.1 710 385 354 253 779 198 500 512 4.08 55 43 779 181.1 710 385 354 253 779 198 500 512 4.08 55 43 779 181.1 710 385 354 253 779 198 500 512 4.08 55 48 58 818.2 1038 490 441 202 388 500 512 4.08 55 48 58 58 818.2 1038 490 441 202 388 500 512 4.08 55 48 58 58 818.2 1038 490 441 202 388 500 512 4.08 59 58 818.2 1038 490 441 202 388 500 512 4.09 500 512 4.09 500 512 4.09 500 512 4.09 500 512 4.09 500 512 4.09 500 512 4.09 500 512 4. | PLAYER | YEARS | ERA | W | L | IP | Н | R | ER | ВВ | 80 |
|--|-------------------|----------------|------|-----|-----|--------|------|------|------|-----|------|
| Sort Baker 2005-12 415 63 48 958.0 987 456 442 224 770 Image Demanger 1987-90 370 33 318.1 375 382 172 379 José Berrios 2016-21 4.08 555 43 781.1 710 385 354 253 379 José Berrios 1970-76, 85-88 3.28 149 138 25562 2359 1044 934 674 202 388 Bert Bylewen 1970-76, 85-88 3.28 149 138 25562 2359 1044 934 674 203 Bert Bylewen 1984-70 3.49 67 54 1036.1 823 443 402 408 855 John Butcher 1984-86 4.48 24 28 502.2 563 273 250 120 204 Bobby Castillo 1982-84 3.98 23 24 402.1 378 194 178 169 825 Bobby Castillo 1982-84 3.98 23 24 402.1 378 194 178 169 205 Bobby Castillo 1973-76 318 36 38 652.1 638 325 278 261 334 Bert Bylewen 1971-75 3.84 36 38 652.1 638 325 278 261 334 Bran Dumsing 2001-15 4.13 411 37 649.1 691 324 238 203 428 Bran Dumsing 2001-15 4.13 411 37 649.1 691 324 238 203 428 Bran Dumsing 2001-15 4.13 411 37 649.1 691 324 238 203 428 Bran Dumsing 2013-19 4.52 67 68 1097.0 1142 586 546 392 384 Bran Dumsing 2013-19 4.52 67 68 1097.0 1142 586 546 392 384 Bran Dumsing 2013-19 4.52 67 68 1097.0 1142 586 546 392 384 Bran Dumsing 2013-19 4.52 67 68 1097.0 1142 586 546 392 384 Bran Dumsing 2013-19 4.52 67 68 1097.0 1142 586 546 392 384 Bran Dumsing 2013-19 4.52 67 68 69 791 1035 599 499 505 527 Bran Dumsing 2013-19 4.52 67 68 1097.0 1142 586 546 392 384 Bran Dumsing 2013-19 4.52 67 68 1097.0 1142 586 546 392 385 527 Bran Dumsing 2013-19 4.52 67 68 1097.0 1142 586 546 392 385 527 Bran Dumsing 2013-19 4.52 67 68 1097.0 1142 586 586 586 586 586 586 586 586 586 586 586 586 586 586 586 5 | Rick Aguilera | 1989-99 | 3.50 | 40 | 47 | 694.0 | 641 | 298 | 270 | 179 | 586 |
| Juan Berenguer 1987-90 370 33 31 31 418.1 355 182 172 213 379 Nick Blackburn 2007-12 4.85 4.35 5.5 818.2 1003 490 441 202 385 779 Nick Blackburn 170-76, 85-88 32, 149 138 556 818.2 1003 490 441 202 389 1004 1914-70 3.49 67 54 1006 1006 1006 1007-100 1914-70 3.49 67 54 1006 1006 1007-100 1007-100 1007-100 1008 1009-100 1 | | | | | | | | | | | |
| Jose Berrios 2016-21 4.08 55 43 781.1 710 385 354 253 720 728 | | | | | | | | | | | |
| Nick Blackblum | | | | | | | | | | | |
| Bert Blykeen 1970-76, 78-88 3.28 149 138 2566.2 2369 1044 934 674 2035 2026 | | | | | | | | | | | |
| Dave Boswell | | | | | | | | | | | |
| John Burcher 1984-86 4.48 2-4 28 502.2 563 273 250 120 204 BIII Campbell 1973-76 3.13 32 21 460.2 417 178 169 183 322 Bobby Castillo 1982-84 3.98 23 24 402.1 378 194 178 199 220 Debar Channe 1967-69 2.67 41 34 664 0. 544 244 197 197 196 504 198 198 198 199 200 1 | | | | | | | | | | | |
| Bill Campbell 1973-76 3.13 32 21 460.2 417 178 160 183 322 Bobby Castillo 1982-84 3.38 23 24 40.21 378 194 178 166 504 Bobby Castillo 1971-75 3.38 23 24 40.21 378 194 178 166 504 Bobby Castillo 1971-75 3.38 23 24 40.21 378 194 178 166 504 Bobby Castillo 1971-75 3.38 23 25 27.8 124 197 166 504 Bobby Castillo 1971-75 3.34 36 36 65.1 638 325 278 20 20 22 22 310 Bobby Castillo 1971-75 4.09 29 34 503.1 486 254 229 272 310 Bobby Castillo 1971-75 3.4 10 31 41 3 41 3 64.9 1 691 324 298 272 310 Borge Erickson 1978-82 4.10 31 47 712.0 769 375 324 226 322 Bobby Castillo 1978-82 4.10 31 47 712.0 769 375 324 226 322 Bobby Castillo 1978-82 4.20 61 60 979.1 1035 509 459 367 527 Bobby Castillo 1972-79 3.48 96 79 1638 0 1654 279 634 493 887 Bobby Castillo 1972-79 3.48 96 79 1638 0 1654 279 634 493 887 Bobby Castillo 1983-2003 308 4.53 33 7 48 704.2 674 388 335 270 610 Bobby Castillo 1983-2003 308 4.53 33 7 48 704.2 674 388 335 270 610 Bobby Castillo 1985-2003 5.05 44 57 818.0 955 47 489 29 27 489 257 228 228 174 388 Bobby Castillo 1985-2003 5.05 44 57 818.0 955 47 459 299 532 Borrel Jackson 1978-82 4.33 20 27 418.0 955 47 459 299 532 Borrel Jackson 1978-82 4.33 20 27 418.1 443 241 211 205 22 67 Borrel Jackson 1978-83 4.83 20 27 411.0 425 29 27 1295 1080 694 1824 Borrel Jackson 1978-83 4.83 20 27 411.0 425 29 27 1295 1080 694 1824 Borrel Jackson 1978-84 8.83 15 57 988.1 1025 24 38 20 27 411.0 425 29 297 1295 1080 694 1824 Borrel Jackson 1978-86 8.83 15 57 988.1 1005 557 522 183 183 183 295 Borrel Jackson 1978-88 8.83 15 57 988.1 1005 557 522 183 183 183 183 183 183 184 182 182 183 183 183 183 183 183 183 183 183 183 | | | | | | | | | | | |
| Bobby Castelle 1982-84 1987-85 1987-86 1987-86 1987-86 1987-86 1987-86 1987-86 1987-86 1987-86 1987-86 1987-86 1993-76 1987-86 1993-76 1988-86 1993-76 1988-86 1993-76 1988-86 1993-76 1988-86 1993-76 1988-86 1993-86 1998- | | | | | | | | | | | |
| Dean Chance | | | | | | | | | | | |
| Ray Corbin 1971-75 3.84 36 38 652.1 638 325 278 261 348 | | | | | | | | | | | |
| Joe Decker 1973-76 4.09 29 34 503.1 486 254 229 272 310 Barian Duensing 2009-15 413 41 37 6619.1 691 324 298 208 429 Jife Duffey 2015-22 4.57 29 27 475.0 478 264 241 137 466 Roger Erickson 1978-82 4.10 31 47 712.0 769 375 324 226 322 Scatt Erickson 1990-95 4.22 61 60 979.1 1035 509 459 367 527 Scatt Erickson 1990-95 4.22 61 60 979.1 1035 509 459 367 527 Scatt Erickson 1992-97 3.48 96 79 1638.0 1654 729 634 438 887 Mudcat Grant 1992-003, 08 4.53 37 48 704 2 674 368 355 270 610 Mart Guerrier 2004-10, 14 3.40 19 2.6 500.0 470 204 189 157 322 Inm Haghes 1974-77 4.30 2.5 21 455.1 354 178 152 186 431 Lafrey Hawkins 1995-2003 50.5 44 57 818.0 956 497 459 299 532 Inm Hughes 1974-77 4.30 2.5 30 441.1 443 241 211 205 226 Darrell Jackson 1978-82 4.38 20 27 411.0 425 219 200 186 229 Lark Kajikin 1968-71 3.07 3.28 189 152 2395.1 2395.1 239 249 239 Sate Kajikin 1968-79 3.48 3.60 3.74 2.6 2.6 501.1 542 2.38 2.9 2.9 2.9 Sate Kajikin 1968-79 3.5 | Dean Chance | | | | | | | | | | |
| Brian Duensing 2009-15 4.13 41 37 649-1 691 324 298 208 428 Color 426 457 29 27 475.0 478 264 241 137 466 Roger Erickson 1978-82 4.10 31 47 712.0 769 375 324 226 321 256 Erickson 1990-95 4.22 61 60 979-1 1035 509 459 367 527 866 5012 1912-79 3.48 96 79 1638.0 1654 729 634 493 887 190-80 6012 1912-79 3.48 96 79 1638.0 1654 729 634 493 887 126die Giauridado 1933-2003, 708 4.53 37 48 704.2 674 368 329 163 377 Eddie Giauridado 1933-2003, 708 4.53 37 48 704.2 674 368 325 217 610 10 10 10 10 10 10 10 10 10 10 10 10 1 | | | | | | | | | | | |
| Tyler Duffey | | | | | | | | | | | |
| Roger Erickson 1978-82 4,10 31 47 712,0 769 375 324 226 327 Keyle Gibson 1990-95 4.22 61 60 979.1 1035 509 459 367 527 Kyle Gibson 2013-19 4.52 67 68 1087.0 1142 586 546 392 845 Dave Goltz 1972-79 3.48 96 79 1638.0 1654 729 634 493 887 Eddie Guardade 1934-2003, 708 4.53 37 48 704.2 674 308 355 270 610 Mark Gurine 1989-95 4.19 29 27 489.2 527 252 228 174 388 Jim Hughes 1956-2003 5.05 44 57 818.0 956 497 459 290 532 Jim Hughes 1974-77 4.30 25 21 4551 481 241 </td <td>Brian Duensing</td> <td>2009-15</td> <td></td> <td></td> <td></td> <td>649.1</td> <td>691</td> <td>324</td> <td>298</td> <td></td> <td>428</td> | Brian Duensing | 2009-15 | | | | 649.1 | 691 | 324 | 298 | | 428 |
| Skoft Erickson 1990-95 4,22 61 60 979.1 1035 509 459 367 527 529 2013-19 452 67 68 1087.0 1142 586 546 392 845 Dave Goltz 1972-79 3,48 95 79 1638.0 1654 729 634 493 887 Mudcat Grant 1954-67 3,35 50 35 780.2 783 340 291 163 377 6166 Guardado 193-2003.7 98 4.53 37 48 704.2 674 388 355 270 610 Matt Guerrier 2004-10,14 3,40 19 26 500.0 470 204 189 157 322 Mark Guthrie 1988-95 4.19 29 27 489.2 527 252 228 174 388 Tom Hall 1966-71 3,00 25 21 455.1 354 178 152 186 431 LaTory Hawkins 1995-2003 5.05 44 57 818.0 956 497 459 290 532 Jim Hughes 1974-77 4,30 25 30 441.1 443 241 211 205 226 Jim Hughes 2014-18 4,43 32 29 448.9 2557 252 124 163 360 Darrell Jackson 1978-82 4,38 20 27 411.0 425 219 200 186 229 Jerry Kosman 1978-81 3,77 39 35 601.1 518 272 199 200 186 229 Jerry Kosman 1979-81 3,77 39 35 601.1 524 238 212 133 289 Jerry Kosman 1979-81 3,77 39 35 601.1 524 238 212 133 289 Jerry Kosman 1979-86 8,85 8 57 52 151 10 30 437 324 388 Klyle Lohse 2001-06 4,88 51 57 908.1 1052 522 493 299 541 388 Klyle Lohse 2001-16 4,88 51 57 908.1 1052 522 493 299 541 388 Jim Martit 1966-68 3,03 37 41 686.2 583 260 231 135 527 Jim Kartin 1998-2003 4,76 57 51 598.7 1100 557 522 297 150 Jim Kartin 1998-2003 4,76 57 51 51 871 100 557 522 297 150 Jen Martin 1998-2004 4,76 57 51 51 871 100 557 522 297 151 Jen Martin 1998-2004 4,76 57 51 51 871 100 557 522 297 151 Jen Martin 1998-2005 4,85 48 57 1284 2 1130 541 472 431 994 Caril Pavano 2009-12 4,32 33 33 579.2 664 303 278 101 311 Jen Martin 1998-2005 4,54 44 48 740 144 208 181 102 142 Jen Kartin 1998-2005 4,54 44 48 740 144 208 181 102 142 Jen Kartin 1998-2005 4,54 44 48 740 144 208 181 102 142 Jen Kartin 1998-2005 4,54 44 48 740 144 208 181 102 142 Jen Kartin 1998-2005 4,54 44 48 740 144 208 181 102 142 Jen Kartin 1998-2005 4,54 44 48 740 144 208 181 102 142 Jen Kartin 1998-2005 4,54 44 48 1309 2451.0 2643 1233 1150 445 1467 Jen Kartin 1998-2005 4,54 44 48 1309 2451.0 264 303 303 32 27 265 Jen Kartin 1998-2005 4,54 44 48 1309 2451. | Tyler Duffey | 2015-22 | 4.57 | | 27 | 475.0 | 478 | 264 | 241 | | 466 |
| Nyle Gibison | Roger Erickson | 1978-82 | 4.10 | 31 | 47 | 712.0 | 769 | 375 | 324 | 226 | 321 |
| Dave Coltz 1992-79 3.48 96 79 1638.0 1654 729 634 433 887 Mudcat Grant 1994-67 3.35 50 35 780.2 783 340 291 163 377 Edite Guardado 1993-2003, 08 4.53 37 48 704.2 783 340 291 163 377 Edite Guardado 1993-2003, 08 4.53 37 48 704.2 674 368 355 270 610 Matt Gurrier 2004-10, 14 3.00 19 26 500.0 470 204 189 157 322 Mark Guthrine 1989-89 4.19 29 27 489.2 577 252 228 181 174 380 Jim Haghes 1974-77 4.30 25 30 441.1 443 241 211 205 226 Jim Haghes 1974-77 4.33 32 29 489.2 256 | Scott Erickson | 1990-95 | | | | | 1035 | | 459 | | |
| Mudcat Grant 1964-67 3.35 50 35 780.2 783 340 291 153 377 Eddie Guardadd 193-2003, 08 4.53 37 48 704.2 674 368 355 270 610 Mark Guthrine 1939-95 4.19 29 27 489.2 527 252 228 174 388 Common Hall 1958-71 3.00 25 21 455.1 354 178 152 186 431 LaTroy Hawkins 1995-2003 5.05 44 57 818.0 956 497 459 290 552 Phil Hughes 2014-18 4.43 32 29 489.2 567 251 241 63 360 Darrell Jackson 1978-82 4.38 20 27 410.0 425 219 200 166 229 188 152 2959.1 2927 1295 1080 694 1824 | Kyle Gibson | 2013-19 | 4.52 | 67 | 68 | 1087.0 | 1142 | 586 | 546 | 392 | 845 |
| Eddie Guardado 1993-2003, '08 | Dave Goltz | 1972-79 | 3.48 | 96 | 79 | 1638.0 | 1654 | 729 | 634 | 493 | 887 |
| Matt Guerrier 2004-10, '14 3.40 19 26 500.0 470 204 189 157 322 Mark Guthrie 1989-95 4.19 29 27 489.2 527 252 228 174 388 Tom Hall 1966-71 3.00 25 21 455.1 354 178 152 186 431 LaTroy Hawkins 1998-2003 5.05 44 57 818.0 956 497 459 290 532 Jim Hughes 2014-18 4.43 32 29 489.2 567 251 241 63 360 Darrell Jackson 1978-82 4.38 20 27 411.0 425 219 200 186 229 Irim Kast 1951-83 3.77 39 35 601.1 618 276 252 186 361 Jerry Kosman 1978-81 3.77 39 35 601.1 618 276 | Mudcat Grant | 1964-67 | 3.35 | 50 | 35 | 780.2 | 783 | 340 | 291 | 163 | 377 |
| Mark Guthrie 1889-95 4.19 29 27 489.2 527 252 228 174 388 Tom Hall 1968-71 3.00 25 21 455.1 354 178 152 186 431 Lal Tom Hall 1995-2003 5.05 44 57 818.0 956 497 459 290 332 Jim Hughes 1974-77 4.30 25 30 441.1 443 241 211 205 226 Phill Hughes 2014-18 4.43 32 29 489.2 567 251 241 63 300 Darrell Jackson 1978-81 3.77 39 35 601.1 618 275 186 694 1824 Jim Kadat 1961-63 3.74 26 26 510.1 524 238 212 133 289 752 783.1 700 377 324 788 Kyle Lohse 2001-06 4.88 | Eddie Guardado | 1993-2003, '08 | 4.53 | 37 | 48 | 704.2 | 674 | 368 | 355 | 270 | 610 |
| Tom Hall | Matt Guerrier | 2004-10, '14 | 3.40 | 19 | 26 | 500.0 | 470 | 204 | 189 | 157 | 322 |
| LaTroy Hawkins 1995-2003 5.05 44 57 818.0 956 497 459 290 532 Jim Hughes 1974-77 4.30 25 30 441.1 443 241 211 205 226 Phil Hughes 2014-18 4.43 32 29 489.2 567 251 241 63 360 Darrell Jackson 1978-82 4.38 20 27 411.0 425 219 200 186 229 1m Kaat 1961-73 3.28 189 152 29591 2927 1295 1080 694 1824 Jerry Kosman 1979-81 3.77 39 35 601.1 618 276 252 186 361 Jack Kralick 1961-63 3.74 26 26 510.1 524 238 212 133 889 152 2950 1292 740 377 324 88 Kyle Lohse 2001-06 4.88 51 57 908.1 1025 522 493 228 561 John Merritt 1965-68 3.03 37 41 686.2 583 260 231 135 527 Eric Milton 1998-2003 4.76 57 51 997.1 1000 557 522 269 715 John Marth 1982-203 4.76 57 51 997.1 1000 557 522 269 715 John Marth 1982-203 4.76 57 51 997.1 1000 557 522 269 715 John Marth 1982-203 4.76 57 51 987.1 1000 557 522 269 715 John Marth 1981-66 3.31 88 57 1284.2 1130 541 472 431 994 Carl Pavano 2009-12 4.32 33 33 579.2 654 303 278 111 134 561 Camilo Pascual 1963-72 3.15 128 90 1883.1 1711 736 659 541 1025 John Marth 1985-68 3.03 37 44 683.1 309 118 111 134 561 Camilo Pascual 1963-72 3.15 128 90 1883.1 1711 736 659 541 1025 John Marth 1985-68 3.03 37 44 683.1 309 118 111 134 561 Camilo Pascual 1961-66 3.31 88 57 1284.2 1130 541 472 431 994 Jim Perry 1963-72 3.15 128 90 1883.1 1711 736 659 541 1025 Jim Perry 1963-72 3.15 128 90 1883.1 1711 736 659 541 1025 Jim Perry 1963-72 3.15 128 90 1883.1 1711 736 659 541 1025 Jim Perry 1963-72 3.15 128 90 1883.1 1711 736 659 541 1025 Jim Perry 1963-72 3.15 128 90 1883.1 1711 736 659 541 1025 Jim Perry 1993-796 4.25 48 744 48 714.0 764 409 360 360 426 Juan Rincón 2001-08 3.69 30 26 441.0 444 208 181 182 412 Jim Perry 1993-796 4.25 48 744 48 714.0 764 409 330 306 426 Juan Rincón 2001-08 3.69 30 26 441.0 444 208 181 182 412 Jim Perry 1993-2005 4.35 25 20 407.2 395 215 197 209 336 Kericking and 1993-86 5.20 25 32 509.1 546 333 294 215 282 Jim Rincón 2001-08 3.69 30 25 525.1 480 233 233 150 445 146 Jim Perry 1993-2005 4.35 30 34 44 1308.2 1668 303 3276 244 328 318 2004 47 48 318 304 484 24 42 48 48 319 444 209 244 333 34 444 209 | Mark Guthrie | 1989-95 | 4.19 | 29 | 27 | 489.2 | 527 | 252 | 228 | 174 | 388 |
| Jim Hughes 1974-77 4,30 25 30 441.1 443 241 211 205 226 Phil Hughes 2014-18 4,43 32 29 489.2 567 251 241 63 360 Darrell Jackson 1978-82 4,38 20 27 411.0 425 219 200 168 229 Jim Kaat 1961-73 3.28 189 152 2959:1 2927 1295 1080 694 1824 Jack Kralick 1961-63 3,74 26 26 510.1 524 238 212 133 289 Francisco Liriano 2001-106 4.88 51 57 908.1 1025 522 493 289 561 Joe Mays 1999-2005 4.85 48 65 946.1 1052 545 510 303 487 Jim Kerritt 1956-86 3.03 37 41 686.2 583 260 <td>Tom Hall</td> <td>1968-71</td> <td>3.00</td> <td>25</td> <td>21</td> <td>455.1</td> <td>354</td> <td>178</td> <td>152</td> <td>186</td> <td>431</td> | Tom Hall | 1968-71 | 3.00 | 25 | 21 | 455.1 | 354 | 178 | 152 | 186 | 431 |
| Phil Hughes 2014-18 4.43 32 29 489.2 567 251 241 63 360 Darrell Jackson 1978-82 4.38 20 27 411.0 425 219 200 186 229 Im Kaat 1961-73 3.28 189 152 2997 1295 1080 694 1824 Jerry Kosman 1979-81 3.77 39 35 601.1 618 276 525 186 361 Jack Kralick 1961-83 3.74 26 26 510.1 524 238 212 133 289 Francisco Liriano 2005-12 4.33 50 52 783.1 727 400 377 324 788 Kyle Lohse 2001-96 4.88 51 57 598.1 1025 522 493 289 561 Joe Mays 1999-2005 4.85 48 65 946.1 1052 545 510 303 487 Jim Merritt 1965-68 3.03 37 41 686.2 583 260 231 135 527 Eric Milton 1998-2003 4.76 57 51 987.1 1000 557 522 269 715 Joe Nathan 2004-11 2.16 24 13 463.1 309 118 111 134 561 Camilo Pascual 1961-66 3.31 88 57 1284.2 1130 541 472 431 994 Carl Pavano 2009-12 4.32 33 33 579.2 654 303 278 101 311 Glen Perkins 2006-17 3.88 35 25 624.1 646 290 269 158 504 Jim Perry 1963-72 3.15 128 90 1883.1 1711 736 659 541 1025 Brad Radke 1995-2006 4.22 4.84 714.0 764 409 360 306 426 Juan Rincón 2001-08 3.69 30 26 441.0 414 408 181 182 412 Frank Konriguez 1999-88 5.20 25 32 509.1 546 333 294 215 282 J.C. Romero 1999-2005 4.35 29 31 494.0 516 626 238 180 203 Lack Kralicke 1995-200 4.24 48 714.0 764 409 360 306 426 Juan Rincón 1988-87 4.36 39 29 532.2 606 287 276 84 381 J.C. Romero 1999-2005 4.35 29 31 494.0 516 626 238 180 203 J.C. Romero 1999-2005 4.35 39 30 36 406.2 303 325 255 244 380 J.C. Romero 1988-85 4.36 39 29 532.2 606 287 276 84 395 Mike Smithson 1984-87 4.46 47 48 816.0 870 446 404 227 4 | LaTroy Hawkins | 1995-2003 | 5.05 | 44 | 57 | 818.0 | 956 | 497 | 459 | 290 | 532 |
| Darrell Jackson | Jim Hughes | 1974-77 | 4.30 | 25 | 30 | 441.1 | 443 | 241 | 211 | 205 | 226 |
| Darrell Jackson 1978-82 4.38 20 27 411.0 425 219 200 186 229 Jim Kaat 1961-73 3.28 189 152 2959.1 2927 1295 1080 694 1824 Jack Kralick 1961-63 3.77 39 35 601.1 618 276 252 186 361 Jack Kralick 1961-63 3.74 26 26 510.1 524 238 212 133 289 Francisco Liriano 2001-06 4.88 51 57 908.1 1025 522 493 289 561 Joe Miss 1999-2005 4.85 48 65 946.1 1052 552 493 289 561 Lim Merritt 1965-68 3.03 37 41 686.2 583 260 231 135 522 269 715 Joe Wathan 2004-11 2.16 24 13 463.1 <td></td> <td>2014-18</td> <td>4.43</td> <td>32</td> <td>29</td> <td>489.2</td> <td>567</td> <td>251</td> <td>241</td> <td>63</td> <td>360</td> | | 2014-18 | 4.43 | 32 | 29 | 489.2 | 567 | 251 | 241 | 63 | 360 |
| Jerry Kossman | | 1978-82 | 4.38 | 20 | 27 | 411.0 | 425 | 219 | 200 | 186 | |
| Jack Kralick 1961-63 3.74 26 26 510.1 524 238 212 133 289 Francisco Liriano 2005-12 4.33 50 52 783.1 727 400 377 324 788 Kyle Lohse 2001-06 4.88 51 57 908.1 1025 522 493 289 561 Joe Mays 1999-2005 4.85 48 65 946.1 1052 545 510 303 487 Jim Merritt 1965-68 3.03 37 41 686.2 583 20 231 135 527 Jim Chillon 1998-2003 4.76 57 51 987.1 1000 557 522 269 715 Joe Nathan 2004-11 2.16 24 13 463.1 309 118 111 134 561 Carl Pavano 2009-12 4.32 33 33 5792 2654 303 | Jim Kaat | 1961-73 | 3.28 | 189 | 152 | 2959.1 | 2927 | 1295 | 1080 | 694 | 1824 |
| Jack Kralick | Jerry Koosman | 1979-81 | 3.77 | 39 | 35 | 601.1 | 618 | 276 | 252 | 186 | 361 |
| Kyle Lohse 2001-06 4.88 51 57 908.1 1025 522 493 289 561 Joe Mays 1999-2005 4.85 48 65 946.1 1052 545 510 303 487 Jim Merritt 1965-68 3.03 37 41 686.2 583 260 231 135 527 Eric Milton 1998-2003 4.76 57 51 987.1 1000 557 522 269 715 Joe Wathan 2004-11 2.16 24 13 463.1 309 118 111 134 661 Caril Pavano 2009-12 4.32 33 33 579.2 654 303 278 101 311 Glen Perkins 2006-17 3.88 35 25 624.1 646 290 269 158 504 Jim Perry 1963-72 3.15 128 90 1883.1 1711 736 | | | 3.74 | 26 | 26 | 510.1 | 524 | 238 | 212 | 133 | |
| Dee Mays 1999-2005 | Francisco Liriano | 2005-12 | 4.33 | 50 | 52 | 783.1 | 727 | 400 | 377 | 324 | 788 |
| Jim Merritt 1965-68 3.03 3.7 41 686.2 583 260 231 135 527 Eric Milton 1998-2003 4.76 5.7 51 987.1 1000 557 522 269 715 Joe Nathan 2004-11 2.16 24 13 463.1 309 118 111 134 561 Carl Pavano 2009-12 4.32 33 33 579.2 554 303 278 101 311 Glen Perkins 2006-17 3.88 35 25 624.1 666 290 269 158 504 Jim Perry 1963-72 3.15 128 90 1883.1 1711 736 659 541 1025 Brad Radke 1995-2006 4.22 148 139 2451.0 2643 1233 1150 445 146 Pete Redfern 1976-82 4.54 42 48 714.0 764 409 <td>Kyle Lohse</td> <td>2001-06</td> <td>4.88</td> <td>51</td> <td>57</td> <td>908.1</td> <td>1025</td> <td>522</td> <td>493</td> <td>289</td> <td>561</td> | Kyle Lohse | 2001-06 | 4.88 | 51 | 57 | 908.1 | 1025 | 522 | 493 | 289 | 561 |
| Jim Merritt 1965-68 3.03 3.7 41 686.2 583 260 231 135 527 Eric Milton 1998-2003 4.76 5.7 51 987.1 1000 557 522 269 715 Joe Nathan 2004-11 2.16 24 13 463.1 309 118 111 134 561 Carl Pavano 2009-12 4.32 33 33 579.2 654 303 278 101 311 Glen Perkins 2006-17 3.88 35 25 624.1 646 290 269 158 504 Jim Perry 1963-72 3.15 128 90 1883.1 1711 736 659 541 1025 Brad Radke 1995-2006 4.22 148 139 2451.0 2643 1233 1150 445 1462 Juan Rincón 2001-08 3.69 30 26 441.0 764 409 <td>Joe Mays</td> <td>1999-2005</td> <td>4.85</td> <td>48</td> <td>65</td> <td>946.1</td> <td>1052</td> <td>545</td> <td>510</td> <td>303</td> <td>487</td> | Joe Mays | 1999-2005 | 4.85 | 48 | 65 | 946.1 | 1052 | 545 | 510 | 303 | 487 |
| | | | 3.03 | 37 | 41 | 686.2 | 583 | 260 | 231 | 135 | 527 |
| Camilo Pascual 1961-66 3.31 88 57 1284.2 1130 541 472 431 994 Carl Pavano 2009-12 4.32 33 33 579.2 654 303 278 101 311 Gen Perkins 2006-17 3.88 35 25 624.1 646 290 269 158 504 Jim Perry 1963-72 3.15 128 90 1883.1 1711 736 659 541 1025 Brad Radke 1995-2006 4.22 148 139 2451.0 2643 1233 1150 445 1462 Juan Rincón 2001-08 3.69 30 26 441.0 764 409 360 306 426 Juan Rincón 2001-08 3.69 30 26 441.0 764 409 360 306 426 Juan Rincón 2001-08 3.69 30 26 441.0 764 409 <td>Eric Milton</td> <td>1998-2003</td> <td>4.76</td> <td>57</td> <td>51</td> <td>987.1</td> <td>1000</td> <td>557</td> <td>522</td> <td>269</td> <td>715</td> | Eric Milton | 1998-2003 | 4.76 | 57 | 51 | 987.1 | 1000 | 557 | 522 | 269 | 715 |
| Camilo Pascual 1961-66 3.31 88 57 1284.2 1130 541 472 431 994 Carl Pavano 2009-12 4.32 33 33 579-2 654 303 278 101 311 Glen Perkins 2006-17 3.88 35 25 624 1 646 290 269 158 504 Jim Perry 1963-72 3.15 128 90 1883.1 1711 736 659 541 1025 Brad Radke 1995-2006 4.22 148 139 2451.0 2643 1233 1150 445 1462 Juan Rincón 2001-08 3.69 30 26 441.0 764 409 360 306 426 Juan Rincón 2001-08 3.69 30 26 441.0 764 409 360 306 426 Juan Rincón 2001-08 3.69 30 25 509.1 546 333 <td>Joe Nathan</td> <td>2004-11</td> <td>2.16</td> <td>24</td> <td>13</td> <td>463.1</td> <td>309</td> <td>118</td> <td>111</td> <td>134</td> <td>561</td> | Joe Nathan | 2004-11 | 2.16 | 24 | 13 | 463.1 | 309 | 118 | 111 | 134 | 561 |
| Glen Perkins 2006-17 3.88 35 25 624 646 290 269 158 504 1025 584 1026 584 1026 584 1025 1025 1 | Camilo Pascual | 1961-66 | 3.31 | 88 | 57 | 1284.2 | 1130 | 541 | 472 | 431 | 994 |
| Jim Perry 1963-72 3.15 128 90 1883.1 1711 736 659 541 1025 Brad Radke 1995-2006 4.22 148 139 245.1.0 2643 1233 1150 445 1467 Pete Redfern 1976-82 4.54 42 48 714.0 764 409 360 306 426 Juan Rincón 2001-08 3.69 30 26 441.0 744 208 181 182 412 Frank Rodriguez 1995-98 5.20 25 32 509.1 546 333 294 215 282 J.C. Romero 1999-2005 4.35 25 20 407.2 395 215 197 209 336 Ervin Santana 2015-18 3.68 30 25 525.1 480 235 215 159 414 Johan Santana 2000-07 3.22 93 44 1308.2 1068 <t< td=""><td>Carl Pavano</td><td>2009-12</td><td>4.32</td><td>33</td><td>33</td><td>579.2</td><td>654</td><td>303</td><td>278</td><td>101</td><td>311</td></t<> | Carl Pavano | 2009-12 | 4.32 | 33 | 33 | 579.2 | 654 | 303 | 278 | 101 | 311 |
| Jim Perry 1963-72 3.15 128 90 1883.1 1711 736 659 541 1025 Brad Radke 1995-2006 4.22 148 139 245.1.0 2643 1233 1150 445 1467 Pete Redfern 1976-82 4.54 42 48 714.0 764 409 360 306 426 Juan Rincón 2001-08 3.69 30 26 441.0 744 208 181 182 412 Frank Rodriguez 1995-98 5.20 25 32 509.1 546 333 294 215 282 J.C. Romero 1999-2005 4.35 25 20 407.2 395 215 197 209 336 Ervin Santana 2015-18 3.68 30 25 525.1 480 235 215 159 414 Johan Santana 2000-07 3.22 93 44 1308.2 1068 <t< td=""><td>Glen Perkins</td><td>2006-17</td><td>3.88</td><td>35</td><td>25</td><td>624.1</td><td>646</td><td>290</td><td>269</td><td>158</td><td>504</td></t<> | Glen Perkins | 2006-17 | 3.88 | 35 | 25 | 624.1 | 646 | 290 | 269 | 158 | 504 |
| Pete Redfern 1976-82 4.54 42 48 714.0 764 409 360 306 426 Juan Rincón 2001-08 3.69 30 26 441.0 414 208 181 182 412 Frank Rodríguez 1995-98 5.20 25 32 5091 546 333 294 215 282 J.C. Romero 1999-2005 4.35 25 20 407.2 395 215 197 209 336 Ervin Santana 2015-18 3.68 30 25 525.1 480 235 215 159 414 Johan Santana 2000-07 3.22 93 44 1308.2 1068 500 468 364 1381 Ken Schrom 1983-85 4.34 29 31 494.0 516 262 238 180 203 Carlos Silva 2004-07 4.42 47 45 773.2 942 412 | | 1963-72 | 3.15 | 128 | 90 | 1883.1 | 1711 | 736 | 659 | 541 | 1025 |
| Pete Redfern 1976-82 4.54 42 48 714.0 764 409 360 306 426 Juan Rincón 2001-08 3.69 30 26 441.0 414 208 181 182 412 Frank Rodríguez 1995-98 5.20 25 32 5091 546 333 294 215 282 J.C. Romero 1999-2005 4.35 25 20 407.2 395 215 197 209 336 Ervin Santana 2015-18 3.68 30 25 525.1 480 235 215 159 414 Johan Santana 2000-07 3.22 93 44 1308.2 1068 500 468 364 1381 Ken Schrom 1983-85 4.34 29 31 494.0 516 262 238 180 203 Carlos Silva 2004-07 4.42 47 45 773.2 942 412 | Brad Radke | 1995-2006 | 4.22 | 148 | 139 | 2451.0 | 2643 | 1233 | 1150 | 445 | 1467 |
| Frank Rodriguez 1995-98 5.20 25 32 509.1 546 333 294 215 282 J.C. Romero 1999-2005 4.35 25 20 407.2 395 215 197 209 336 Ervin Santana 2015-18 3.68 30 25 525.1 480 235 215 159 414 Johan Santana 2000-07 3.22 93 44 1308.2 1068 500 468 364 1381 Ken Schrom 1983-85 4.34 29 31 494.0 516 262 238 180 203 Carlos Silva 2004-07 4.42 47 45 773.2 942 412 380 112 306 Kevin Slowey 2007-11 4.66 39 29 532.2 606 287 276 84 395 Mike Stigman 1962-65 3.69 37 37 643.2 551 278 | Pete Redfern | | | | 48 | 714.0 | | | | 306 | |
| J.C. Romero 1999-2005 4.35 25 20 407.2 395 215 197 209 336 Ervin Santana 2015-18 3.68 30 25 525.1 480 235 215 159 414 Johan Santana 2000-07 3.22 33 44 1308.2 168 500 468 364 1381 Ken Schrom 1983-85 4.34 29 31 494.0 516 262 238 180 203 Carlos Silva 2004-07 4.42 47 45 773.2 942 412 380 112 306 Kevin Slowey 2007-11 466 39 29 532.2 606 287 276 84 395 Mike Smithson 1984-87 4.46 47 48 816.0 870 446 404 227 438 Dick Stigman 1962-65 3.69 37 37 643.2 551 278 | Juan Rincón | 2001-08 | 3.69 | 30 | 26 | 441.0 | 414 | 208 | 181 | 182 | 412 |
| Ervin Santana 2015-18 3.68 30 25 525.1 480 235 215 159 414 Johan Santana 2000-07 3.22 93 44 1308.2 1068 500 468 364 1381 Ken Schrom 1983-85 4.34 29 31 494.0 516 262 238 180 203 Carlos Sitiva 2004-07 4.42 47 45 773.2 942 412 380 112 306 Kevin Slowey 2007-11 4.66 39 29 532.2 606 287 276 84 395 Mike Smithson 1984-87 4.46 47 48 816.0 870 446 404 227 438 Dick Stigman 1962-65 3.69 37 37 643.2 255 228 264 248 538 Anthony Swarzak 2009-14 4.48 16 24 439.2 482 234 <td>Frank Rodriguez</td> <td>1995-98</td> <td>5.20</td> <td>25</td> <td>32</td> <td>509.1</td> <td>546</td> <td>333</td> <td>294</td> <td>215</td> <td>282</td> | Frank Rodriguez | 1995-98 | 5.20 | 25 | 32 | 509.1 | 546 | 333 | 294 | 215 | 282 |
| Johan Santana 2000-07 3.22 93 44 1308.2 1068 500 468 364 1381 Ken Schrom 1983-85 4.34 29 31 494.0 516 262 238 180 203 Carlos Silva 2004-07 4.42 47 45 773.2 942 412 380 112 306 Kevin Slowey 2007-11 4.66 39 29 532.2 606 287 276 84 395 Mike Smithson 1984-87 4.46 47 48 816.0 870 446 404 227 438 Dick Stigman 1962-65 3.69 37 37 643.2 551 278 264 248 538 Anthony Swarzak 2009-14 4.48 16 24 439.2 482 234 219 127 267 Kevin Tapani 1989-95 4.06 75 63 1171.1 1228 565 <td></td> <td>1999-2005</td> <td></td> <td>25</td> <td>20</td> <td>407.2</td> <td>395</td> <td>215</td> <td>197</td> <td>209</td> <td></td> | | 1999-2005 | | 25 | 20 | 407.2 | 395 | 215 | 197 | 209 | |
| Johan Santana 2000-07 3.22 93 44 1308.2 1068 500 468 364 1381 Ken Schrom 1983-85 4.34 29 31 494.0 516 262 238 180 203 Carlos Silva 2004-07 4.42 47 45 773.2 942 412 380 112 306 Kevin Slowey 2007-11 4.66 39 29 532.2 606 287 276 84 395 Mike Smithson 1984-87 4.46 47 48 816.0 870 446 404 227 438 Dick Stigman 1962-65 3.69 37 37 643.2 551 278 264 248 538 Anthony Swarzak 2009-14 4.48 16 24 439.2 482 234 219 127 267 Kevin Tapani 1989-95 4.06 75 63 1171.1 1228 565 <td>Ervin Santana</td> <td>2015-18</td> <td>3.68</td> <td>30</td> <td>25</td> <td>525.1</td> <td>480</td> <td>235</td> <td>215</td> <td>159</td> <td>414</td> | Ervin Santana | 2015-18 | 3.68 | 30 | 25 | 525.1 | 480 | 235 | 215 | 159 | 414 |
| Ken Schrom 1983-85 4.34 29 31 494.0 516 262 238 180 203 Carlos Silva 2004-07 4.42 47 45 773.2 942 412 380 112 306 Kevin Slowey 2007-11 4.66 39 29 532.2 606 287 276 84 395 Mike Smithson 1984-87 4.46 47 48 816.0 870 446 404 227 438 Dick Stigman 1962-65 3.69 37 37 643.2 551 278 264 248 538 Anthony Swarzak 2009-14 4.48 16 24 439.2 482 234 219 127 267 Kevin Tapani 1989-95 4.06 75 63 1171.1 1228 565 528 255 724 Mike Trombley 1992-2002 4.53 30 34 645.2 668 353 | Johan Santana | | | 93 | 44 | | 1068 | 500 | 468 | 364 | |
| Carlos Silva 2004-07 4.42 47 45 773.2 942 412 380 112 306 Kevin Slowey 2007-11 4.66 39 29 532.2 606 287 276 84 395 Mike Smithson 1984-87 4.46 47 48 816.0 870 446 404 227 438 Dick Stigman 1962-65 3.69 37 37 643.2 551 278 264 248 538 Anthony Swarzak 2009-14 4.48 16 24 439.2 482 234 219 127 267 Kevin Tapani 1989-95 4.06 75 63 117.1.1 1228 565 528 255 724 Mike Trombley 1992-2002 4.53 30 34 645.2 668 353 325 244 528 Frank Viola 1982-89 3.86 112 93 177.2.2 1775 84 | Ken Schrom | | | | 31 | | 516 | 262 | 238 | 180 | |
| Kevin Slowey 2007-11 4.66 39 29 532.2 606 287 276 84 395 Mike Smithson 1984-87 4.46 47 48 816.0 870 446 404 227 438 Dick Stigman 1962-65 3.69 37 37 643.2 551 278 264 248 538 Anthony Swarzak 2009-14 4.48 16 24 439.2 482 234 219 127 267 Kevin Tapani 1989-95 4.06 75 63 1171.1 1228 565 528 255 724 Mike Trombley 1992-2002 4.53 30 34 645.2 668 353 325 244 528 Frank Viola 1982-89 3.86 112 93 1772.2 1775 842 760 521 1214 Al Williams 1980-84 4.24 35 38 642.2 670 330< | Carlos Silva | | 4.42 | 47 | 45 | | 942 | 412 | 380 | 112 | |
| Mike Smithson 1984-87 4.46 47 48 816.0 870 446 404 227 438 Dick Stigman 1962-65 3.69 37 37 643.2 551 278 264 248 538 Anthony Swarzak 2009-14 4.48 16 24 439.2 482 234 219 127 267 Kevin Tapani 1989-95 4.06 75 63 1171.1 1228 565 528 255 724 Mike Trombley 1992-2002 4.53 30 34 645.2 668 353 325 244 528 Frank Viola 1892-89 3.86 112 93 1772.2 1775 842 760 521 1214 Al Williams 1980-84 4.24 35 38 642.2 670 330 303 227 262 Dick Woodson 1959-74 3.35 33 30 561.0 488 244 | | | | | | | | | | | |
| Dick Stigman 1962-65 3.69 37 37 643.2 551 278 264 248 538 Anthony Swarzak 2009-14 4.48 16 24 439.2 482 234 219 127 267 Kevin Tapani 1989-95 4.06 75 63 1171.1 1228 565 528 255 724 Mike Trombley 1992-2002 4.53 30 34 645.2 668 353 325 244 528 Frank Viola 1982-89 3.86 112 93 1772.2 1775 842 760 521 1214 Al Williams 1980-84 4.24 35 38 642.2 670 330 303 227 262 Dick Woodson 1969-74 3.35 33 30 561.0 488 244 209 241 303 Al Worthington 1964-69 2.62 37 31 473.1 379 16 | | | | | | | | | | | |
| Anthony Swarzak 2009-14 4.48 16 24 439.2 482 234 219 127 267 Kevin Tapani 1989-95 4.06 75 63 1171.1 1228 555 528 255 724 Mike Trombley 1992-2002 4.53 30 34 645.2 668 353 325 244 528 Frank Viola 1982-89 3.86 112 93 1772.2 1775 842 760 521 1214 Al Williams 1980-84 4.24 35 38 642.2 670 330 303 227 262 Dick Woodson 1964-74 3.35 33 30 561.0 488 244 209 241 303 Al Worthington 1964-69 2.62 37 31 473.1 379 162 138 186 399 Geoff Zahn 197-80 3.90 53 53 852.0 948 429 </td <td></td> | | | | | | | | | | | |
| Kevin Tapani 1989-95 4.06 75 63 1171.1 1228 565 528 255 724 Mike Trombley 1992-2002 4.53 30 34 645.2 668 353 325 244 528 Frank Viola 1982-89 3.86 112 93 1772.2 1775 842 760 521 1214 Al Williams 1980-84 4.24 35 38 642.2 670 330 303 227 262 Dick Woodson 1959-74 3.35 33 30 561.0 488 244 209 241 303 Al Worthington 1964-69 2.62 37 31 473.1 379 162 138 186 399 Geoff Zahn 1977-80 3.90 53 53 852.0 948 429 369 254 348 | | | | | | | | | | | |
| Mike Trombley 1992-2002 4.53 30 34 645.2 668 353 325 244 528 Frank Viola 1982-89 3.86 112 93 1772.2 1775 842 760 521 1214 Al Williams 1980-84 4.24 35 38 642.2 670 330 303 227 262 Dick Woodson 1969-74 3.35 33 30 561.0 488 244 209 241 303 Al Worthington 1964-69 2.62 37 31 473.1 379 162 138 186 399 Geoff Zahn 1977-80 3.90 53 53 852.0 948 429 369 254 348 | | | | | | | | | | | |
| Frank Viola 1982-89 3.86 112 93 1772.2 1775 842 760 521 1214 Al Williams 1980-84 4.24 35 38 642.2 670 330 303 227 262 Dick Woodson 1969-74 3.35 33 30 561.0 488 244 209 241 303 Al Worthington 1964-69 2.62 37 31 473.1 379 162 138 186 399 Geoff Zahn 1977-80 3.90 53 53 852.0 948 429 369 254 348 | | | | | | | | | | | |
| Al Williams 1980-84 4.24 35 38 642.2 670 330 303 227 262 Dick Woodson 1969-74 3.35 33 30 561.0 488 244 209 241 303 Al Worthington 1964-69 2.62 37 31 473.1 379 162 138 186 339 Geoff Zahn 1977-80 3.90 53 53 852.0 948 429 369 254 348 | | | | | | | | | | | |
| Dick Woodson 1969-74 3.35 33 30 561.0 488 244 209 241 303 Al Worthington 1964-69 2.62 37 31 473.1 379 162 138 186 399 Geoff Zahn 1977-80 3.90 53 53 852.0 948 429 369 254 348 | | | | | | | | | | | |
| Al Worthington 1964-69 2.62 37 31 473.1 379 162 138 186 399 Geoff Zahn 1977-80 3.90 53 53 852.0 948 429 369 254 348 | | | | | | | | | | | |
| Geoff Zahn 1977-80 3.90 53 53 852.0 948 429 369 254 348 | | | | | | | | | | | |
| | | | | | | | | | | | |
| | | | 0.00 | 00 | 00 | 002.0 | 340 | TLU | 000 | 204 | 070 |

PLAYERS WHO PLAYED ENTIRE CAREER WITH TWINS

(MINIMUM OF 10 YEARS PLAYED)

| Bob Allison1961-70 | Tony Oliva 1962-76 |
|--------------------|-----------------------|
| Randy Bush1982-93 | Glen Perkins 2006-17 |
| Kent Hrbek 1981-94 | Kirby Puckett 1984-95 |
| Joe Mauer2004-18 | Brad Radke 1995-2006 |

BATTING DATA - TWINS YEARLY LEADERS

| | AVERAGE | | HOME RUNS | | RUNS BATTED II | N |
|------------|---------------------------------|-----------------------------|----------------------|-----|----------------|------|
| 1961 — | Battey | .302 | Killebrew | 46 | ı Killebrew | 122 |
| 1962 — | Rollins | .298 | Killebrew | *48 | Killebrew | *126 |
| 1963 — | Rollins | .307 | Killebrew | +45 | Killebrew | 96 |
| 1964 — | Oliva | *.323 | Killebrew | +49 | Killebrew | 111 |
| 1965 — | Oliva | *.321 | Killebrew | 25 | Oliva | 98 |
| 1966 — | Oliva | .307 | Killebrew | 39 | Killebrew | 110 |
| 1967 — | Carew | .292 | Killebrew | #44 | Killebrew | 113 |
| 1968 — | Oliva | .289 | Allison | 22 | Oliva | 68 |
| 1969 — | Carew | *.332 | Killebrew | +49 | Killebrew | +140 |
| 1970 — | Oliva | .325 | Killebrew | 41 | Killebrew | 113 |
| 1971 — | Oliva | *.337 | Killebrew | 28 | Killebrew | *119 |
| 1972 — | Carew | *.318 | Killebrew | 26 | Darwin | 80 |
| 1973 — | Carew | +.350 | Darwin | 18 | Oliva | 92 |
| 1974 — | Carew | +.364 | Darwin | 25 | Darwin | 94 |
| 1975 — | Carew | +.359 | Ford | 15 | Carew | 80 |
| 1976 — | Carew | .331 | Ford | 20 | Hisle | 96 |
| 1977 — | Carew | +.388 | Hisle | 28 | Hisle | *119 |
| 1978 — | Carew | *.333 | Smalley | 19 | Ford | 82 |
| 1979 — | Landreaux | .305 | Smalley | 24 | Smalley | 95 |
| 1980 — | Castino | .302 | Castino | 13 | Castino | 64 |
| 1981 — | Castino | .268 | Smalley | 7 | Hatcher | 37 |
| 1982 — | Hrbek | .301 | Ward | 28 | Hrbek | 92 |
| 1983 — | Hrbek | .297 | Brunansky | 28 | Ward | 88 |
| 1984 — | Hrbek | .311 | Brunansky | 32 | Hrbek | 107 |
| 1985 — | Puckett | .288 | Brunansky | 27 | Hrbek | 93 |
| 1986 — | Puckett | .328 | Gaetti | 34 | Gaetti | 108 |
| 1987 — | Puckett | .332 | Hrbek | 34 | Gaetti | 109 |
| 1988 — | Puckett | .356 | Gaetti | 28 | Puckett | 121 |
| 1989 — | Puckett | *.339 | Hrbek | 25 | Puckett | 85 |
| 1990 — | Puckett | .298 | Hrbek | 22 | Gaetti | 85 |
| 1991 — | Puckett | .319 | Davis | 29 | Davis | 93 |
| 1992 — | Puckett | .329 | Puckett | 19 | Puckett | 110 |
| 1993 — | Harper | .304 | Hrbek | 25 | Puckett | 89 |
| 1994 — | Puckett | .317 | Puckett | 20 | Puckett | *112 |
| 1995 — | Knoblauch | .333 | Cordova | 24 | Puckett | 99 |
| 1996 — | Knoblauch and Molitor | .341 | Cordova | 16 | Molitor | 113 |
| 1997 — | Molitor | .305 | Cordova | 15 | Molitor | 89 |
| 1998 — | Walker | .316 | Lawton | 21 | Lawton | 77 |
| 1999 — | Walker | .279 | Coomer | 16 | Cordova | 70 |
| 2000 — | Lawton | .305 | Jones | 19 | Lawton | 88 |
| 2001 — | Mientkiewicz | .306 | Hunter | 27 | Koskie | 103 |
| 2002 — | Jones | .300 | Hunter | 29 | Hunter | 94 |
| 2003 — | Pierzynski | .312 | Hunter | 26 | Hunter | 102 |
| 2004 — | Ford | .299 | Koskie | 25 | Hunter | 81 |
| 2005 — | Mauer | .294 | Jones | 23 | Morneau | 79 |
| 2006 — | Mauer | +.347 | Morneau | 34 | Morneau | 130 |
| 2007 — | Mauer | .293 | Morneau | 31 | Morneau | 111 |
| 2008 — | Mauer | *.328 | Morneau | 23 | Morneau | 129 |
| 2009 — | Mauer | +.365 | Cuddyer | 32 | Kubel | 103 |
| 2010 — | Mauer | .327 | Thome | 25 | Young | 112 |
| 2011 — | Cuddyer | .284 | Cuddyer | 20 | Valencia | 72 |
| 2012 — | Mauer | .319 | Willingham | 35 | Willingham | 110 |
| 2013 — | Mauer | .324 | Dozier | 18 | Morneau | 74 |
| 2014 — | Suzuki | .288 | Dozier | 23 | Plouffe | 80 |
| 2015 — | Mauer | .265 | Dozier | 28 | Plouffe | 86 |
| 2016 — | Dozier | .268 | Dozier | 42 | Dozier | 99 |
| 2017 — | Mauer | .305 | Dozier | 34 | Dozier | 93 |
| 2018 — | Rosario | .288 | Rosario | 24 | Rosario | 77 |
| 2019 — | Cruz | .311 | Cruz | 41 | Rosario | 109 |
| 2020 — | Cruz | .303 | Cruz | 16 | Rosario | 42 |
| 2021 — | Polanco | .269 | Polanco | 33 | Polanco | 98 |
| 2022 — | Arraez | *.316 | Buxton | 28 | Miranda | 66 |
| (+ — maior | league leadership; # tie for ma | ainr league leadershin: * 🗕 | - league leadership) | | 1 | |

| TWINS LONGEST F | HITTING STREAKS |
|--|---|
| PLAYER GAMES DATES | PLAYER GAMES DATES |
| Ken Landreaux | David Ortiz |
| Brian Harper | Nick Punto19July 4-28, 2006 |
| Lenny Green | Rod Carew |
| Brian Dozier | Rod Carew |
| Brian Dozier | Gary Gaetti |
| Kent Hrbek | Chuck Knoblauch 18August 7-26, 1997 |
| Kirby Puckett | Tony Oliva |
| Marty Cordova | Tony Oliva |
| Cristian Guzmán | Kent Hrbek |
| Torii Hunter | Kirby Puckett |
| Shane Mack | Kent Hrbek |
| Ben Revere | Kent Hrbek |
| Ted Uhlaender | Chuck Knoblauch 17July 29-August 18, 1993 |
| Chuck Knoblauch 20September 2-25, 1991 | Paul Molitor |
| Bob Allison | Cristian Guzmán 17 |
| Roy Smalley | Trevor Plouffe |
| D=f== H===== 10 | |

BATTING DATA - GAME HIGHS FOR HITS

| | | | 4-HI | T GAME | s ——— 2 | | | |
|------------------------------|----------------------------|-----------------------------------|--------------------------|----------|--------------|------------|-----------------------|-----------------|
| PLAYER | # | PLAYER | # | | PLAYER | # | PLAYER | # |
| Puckett | | | 8 | | | 6 | | |
| Carew | | | 8 | | | 6 | | 4 |
| Oliva | 24 | Ward, G | 8 | | Brye | 5 | Kepler | 4 |
| Mauer | 23 | Bostock | <u>7</u> | | Cruz | 5 | Mientkiew | icz4 |
| Knoblauch | | | 7 | | | 5 | | 4 |
| Span | | | <u>7</u> | | | 5 | | 4 |
| Hrbek | | | 7 | | | 5 | Walker | 4 |
| Versalles | | | 7 | | | 5 | Washingto | n4 |
| Gaetti | | | 7 | | | 5 | | 4 |
| Lawton | | | 7 | | | 5 | | s 3 or fewer |
| Morneau | | | 6 | | | 5 | | |
| Rosario | | Coomer | 6 | | Becker | 4 | | |
| Cuddyer | | | 6 | | | 4 | | |
| Guzmán | | | 6 | | | 4 | | |
| Koskie | | | 6 | | | 4 | | |
| Hisle | 9 | | 6 | | Cubbage | 4 | | |
| Killebrew | | | 6 | | | 4 | | |
| Polanco | | | 6 | | | 4 | | |
| Rollins | 9 | PIETZYNSKI | 6 | | | 4 | | |
| DI AVET | | ODDOUELT - | | | | | opposition of | |
| PLAYER | DATE | OPPONENT AB | HITS | 1 #, | PLAYER | DATE | OPPONENT AB | HITS |
| Z. Versalles | 5-27-61 | at WAS 5 | 3 1B, 2 2B | 31 | P. Molitor | 8-8-98 | BAL 5 | 4 1B, 2B |
| H. Killebrew L. Green | 6-12-61 | at BOS 6 | 4 1B, HR | 32 | D. Hocking | 6-27-99 | at DET 6 | 2 1B, 3 2B |
| L. Green T. Oliva | 7-16-61 (2) 7-21-65 (1) | at CLE 6 at BOS 6 | 3 1B, 2B, 3B 4 1B, 2B | 33 | D. Hocking | 5-18-00 | at OAK 6 | 2 1B, 2 2B, HR |
| T. Oliva | 7-21-65 (1) | at WAS 5 | 4 1B, 2B 5 1B | 34 | J. Jones | 7-22-02 | at CWS 6 | 2 1B, 2 2B, HR |
| R. Carew | 5-8-67 | WAS 5 | 4 1B, 2B | 35 | J. Jones | 5-6-03 | at TB 5 | 2 1B, 2 2B, 2 H |
| T. Oliva | 9-8-67 (2) | at BAL 5 | 5 1B | 36 | C. Guzmán | 5-7-04 | at OAK (13 inn.) 6 | 3 1B, 2 2B |
| J. Roseboro | 4-29-68 | at BOS 5 | 3 1B, 2B, HR | 37 | T. Hunter | 6-1-05 | CLE 5 | 2 1B, 2 2B, HR |
| T. Uhlaender | 4-29-68 6-23-68 | NYY 5 | 5 1B | 38 | J. Mauer | 6-27-06 | LAD 5 | 5 1B |
| T. Oliva | 6-29-69 (2) | at KC 5 | 2 1B, 2B, 2 HR | | | | | |
| R. Carew | 4-18-70 | at OAK 5 | 5 1B | 39 | J. Bartlett | 8-6-06 | at KC 5 | 3 1B, 2 2B |
| L. Cardenas | 9-29-70 | KC (12 inn.) 6 | 5 1B | 40 | J. Morneau | 9-19-06 | at BOS 5 | 3 1B, 2 2B |
| R. Carew | 5-12-72 | KC (12 inn.) 6 MIL (22 inn.) 7 | 3 1B, 2 2B | 41 | J. Morneau | 7-10-08 | at DET (11 inn.) 5 | 2 1B, 2 2B, HR |
| R. Carew | 8-14-73 | DET 6 | 4 1B, 2B | 42 | J. Mauer | 8-29-08 | at OAK 5 | 4 1B, 2B |
| L. Hisle | 9-3-73 | at KC 5 | 4 1B, 2B | 43 | D. Span | 7-3-09 | DET (16 inn.) 8 | 4 1B, 3B |
| R. Carew | 5-25-77 (1) | at BOS 6 | 4 1B, 2B | 44 | D. Span | 8-8-09 | at DET 5 | 4 1B, 2B |
| T. Teufel | 9-16-83 | TOR 5 | 2 1B, 3B, 2 HR | 45 | J. Mauer | 4-24-10 | at KC (12 inn.) 5 | 3 1B, 2B, 3B |
| M. Hatcher | 4-27-85 | OAK 5 | 4 1B, 2B | 46 | J. Mauer | 7-26-10 | at KC 5 | 3 1B, 2B, HR |
| B. Beane K. Hrbek | 4-29-86 6-7-86 | at NYY 5 at KC 5 | 4 1B, HR | 47 | J. Mauer | 8-14-13 | CLE (12 inn.) 7 | 4 1B, HR |
| | 7-18-89 | CLE 5 | 3 1B, 2B, HR 5 1B | 48 | D. Santana | 8-3-14 | at CWS 6 | 3 1B, 2B, 3B |
| G. Larkin D. Gladden | 9-29-89 | at SEA (11 inn.) 5 | 5 1B | 49 | D. Salitalia | 8-22-14 | | |
| K. Puckett | 5-14-90 | OAK 5 | 3 1B, 2 2B | | E. Escobar | | DET 6 | 3 1B, 3B, HR |
| K. Puckett K. Puckett | 6-6-90 | at TOR 5 | 4 1B, 2B | 50 | E. Escobar | 6-13-17 | SEA 6 | 5 1B |
| K. Puckett | 8-15-93 | at OAK 5 | 3 1B, 2 HR | 51 | E. Rosario | 7-1-17 (2) | at KC 5 | 5 1B |
| K. Puckett | 4-8-94 | OAK (10 inn.) 6 | 4 1B, 2B | 52 | L. Forsythe | 8-16-18 | DET 5 | 3 1B, 2 2B |
| G. Myers | 4-24-96 | at DET 6 | 3 1B, 2 2B | 53 | J. Polanco | 4-5-19 | at PHI 5 | 2 1B, 2B, 3B, H |
| C. Knoblauch | 6-1-96 | at TEX 5 | 5 1B | 54 | J. Polanco | 5-8-19 | at TOR 5 | 3 1B, 2B, HR |
| P. Molitor | 8-27-96 | at TOR (11 inn.) 5 | 5 1B | 55 | C. Cron | 5-23-19 | at LAA 6 | 2 1B, 2 2B, HR |
| P. Molitor | 5-23-97 | OAK 5 | 4 1B, 2B | 56 | B. Buxton | 4-28-21 | at CLE 5 | 2 1B, 2 2B, HR |
| | | | | 00 | D. Dunton | . 20 21 | 01 022 | 2 15, 2 25, 111 |
| | | | | T GAME | | | | |
| # | | DATE | | NENT | AB | HITS | 0.1.11.0: | |
| 1 | K. Pucket | | | MIL | 6 | | es, 2 doubles, 2 home | runs |
| 2 | K. Pucket | tt 5-23 | -91 IEX (. | l1 inn.) | 7 | 5 singi | es, 1 triple | |
| | | | TWINS 4-PLUS H | IT GAM | | ON | | |
| YEAR | # | YEAR | # | | YEAR | # | YEAR | # |
| 1961 | 12 | | 19 | | | 15 | 2009 | 20 |
| 1962 | | | 13 | | 1994 | | | |
| 1963 | | | 11 | | 1995 | | | |
| 1964 | 1/ | | 18 | | | 20 | 2012 | 1 |
| 1965 | | | 2 | | | 19 | | |
| 1966 | | | 11 | | | 13 | | 10 |
| 1967 | | | 12 | | | 10 | | (|
| 1968 | / | | 17 | | 2000 | 15 | ZUIb | |
| 1969 | 1/ | | 9 | | | 18 | ZU1/ | 15 |
| 1970 | 14 | | 18 | | | 13 | | 10 |
| | | | 10 | | | 14 | | 22 |
| 1971 | | 1922 | 20 | | 2004 | 9 | 2020 | |
| 1971 1972 | | | | | | | | |
| 1971 1972 1973 | 18 | 1989 | 13 | | 2005 | | | |
| 1971 1972 1973 1974 | 18 21 | 1989 1990 | 13 | | 2006 | 20 | 2022 | 8 |
| 1971 1972 1973 | 18 21 | 1989 1990 1991 | 13 | | 2006 | 20 | 2022 | 8 772 |

BATTING DATA - HOME RUNS

| IM | CIDE | D | AII | mu | DAIA - NUI | NE NY | MO | | INC | IDE |
|------|-------------|-------|----------|----------|--------------|-------|----------|----------|------|------------|
| | SIDE ARK | | TWINS | | | n | PPONENT | 2 | | IDE IRK |
| HOME | | TOTAL | HOME | ROAD | YEAR | TOTAL | HOME | ROAD | HOME | ROAD |
| 1 | 0 | 167 | 92 | 75 | 1961 | 163 | 89 | 74 | 1 | 1 |
| Ô | 1 | 185 | 97 | 88 | 1962 | 166 | 96 | 70 | 0 | 2 |
| Õ | 2 | 225 | 112 | 113 | 1963 | 162 | 99 | 63 | Ö | 1 |
| 2 | ī | 221 | 115 | 106 | 1964 | 181 | 88 | 93 | 0 | 1 |
| 1 | 2 | 150 | 67 | 83 | 1965 | 166 | 89 | 77 | ĺ | 0 |
| i | Ō | 144 | 94 | 50 | 1966 | 139 | 83 | 56 | 0 | 0 |
| 1 | 0 | 131 | 70 | 61 | 1967 | 115 | 63 | 52 | 0 | 1 |
| 0 | 0 | 105 | 50 | 55 | 1968 | 92 | 51 | 41 | 0 | 0 |
| 1 | Ö | 163 | 79 | 84 | 1969 | 119 | 61 | 58 | 0 | 2 |
| 0 | 0 | 153 | 66 | 87 | 1970 | 130 | 53 | 77 | 0 | 0 |
| 0 | 1 | 116 | 57 | 59 | 1971 | 139 | 71 | 68 | 0 | 0 |
| 1 | 0 | 93 | 52 | 41 | 1972 | 105 | 54 | 51 | 2 | 0 |
| 0 | 0 | 120 | 56 | 64 | 1973 | 115 | 60 | 55 | 1 | 0 |
| 0 | 1 | 111 | 60 | 51 | 1974 | 115 | 55 | 60 | 0 | 0 |
| 1 | 1 | 121 | 75 | 46 | 1975 | 137 | 88 | 49 | 0 | 2 |
| 0 | 0 | 81 | 34 | 47 | 1976 | 89 | 52 | 37 | 0 | 1 |
| 0 | 0 | 123 | 61 | 62 | 1977 | 151 | 79 | 72 | 0 | 0 |
| 0 | 0 | 82 | 44 | 38 | 1978 | 102 | 39 | 63 | 0 | 0 |
| 2 | 0 | 112 | | 45 | | 128 | | | | |
| 1 | 1 | 99 | 67 | 45 | 1979 1980 | 120 | 61 | 67 56 | 0 | 0 |
| 0 | 0 | 47 | 51 25 | 48 22 | 1980 | 79 | 64 47 | 32 | 1 | 0 |
| | | | | | | | | | 0 | |
| 2 | 2 | 148 | 81 | 67 | 1982 | 208 | 110 | 98 | 0 | 1 |
| 0 | 1 | 141 | 56 | 85 | 1983 | 163 | 91 | 72 | 0 | 1 |
| 3 | 0 | 114 | 63 | 51 | 1984 | 159 | 77 | 82 | 2 | 0 |
| 1 | 0 | 141 | 71 | 70 | 1985 | 164 | 83 | 81 | 0 | 0 |
| 3 | 0 | 196 | 116 | 80 | 1986 | 200 | 107 | 93 | 1 | 0 |
| 1 | 1 | 196 | 106 | 90 | 1987 | 210 | 92 | 118 | 0 | 1 |
| 2 | 0 | 151 | 76 | 75 | 1988 | 146 | 79 | 67 | 0 | 1 |
| 0 | 0 | 117 | 59 | 58 | 1989 | 139 | 69 | 70 | 1 | 0 |
| 1 | 0 | 100 | 46 | 54 | 1990 | 134 | 69 | 65 | 3 | 0 |
| 0 | 1 | 140 | 62 | 78 | 1991 | 139 | 75 | 64 | 0 | 0 |
| 0 | 0 | 104 | 56 | 48 | 1992 | 121 | 56 | 65 | 0 | 1 |
| 0 | 0 | 121 | 56 | 65 | 1993 | 148 | 70 | 78 | 0 | 0 |
| 1 | 0 | 103 | 48 | 55 | 1994 | 153 | 88 | 65 | 0 | 0 |
| 0 | 0 | 120 | 59 | 61 | 1995 | 210 | 120 | 90 | 0 | 0 |
| 0 | 0 | 118 | 61 | 57 | 1996 | 233 | 121 | 112 | 1 | 0 |
| 3 | 0 | 132 | 59 | 73 | 1997 | 187 | 92 | 95 | 0 | 0 |
| 0 | 0 | 115 | 51 | 64 | 1998 | 180 | 93 | 87 | 0 | 0 |
| 0 | 1 | 105 | 47 | 58 | 1999 | 208 | 109 | 99 | 0 | 0 |
| 1 | 0 | 116 | 54 | 62 | 2000 | 212 | 106 | 106 | 0 | 1 |
| 0 | i | 164 | 76 | 88 | 2001 | 192 | 89 | 103 | 0 | 0 |
| 0 | 0 | 167 | 68 | 99 | 2002 | 184 | 82 | 102 | ĺ | 0 |
| 0 | 0 | 155 | 76 | 79 | 2003 | 187 | 95 | 92 | Õ | 0 |
| 0 | Ö | 191 | 89 | 102 | 2004 | 167 | 83 | 84 | Ö | 0 |
| 0 | Ö | 134 | 67 | 67 | 2005 | 169 | 81 | 88 | ő | 0 |
| 0 | 0 | 143 | 69 | 74 | 2006 | 182 | 79 | 103 | 0 | 0 |
| 1 | 0 | 118 | 48 | 70 | 2007 | 185 | 82 | 103 | 2 | 0 |
| 0 | 0 | 111 | 56 | 55 | 2008 | 183 | 82 | 101 | 0 | 1 |
| 0 | 0 | 172 | 96 | 76 | 2009 | 185 | 93 | 92 | 0 | 1 |
| 0 | 0 | 142 | 52 | 90 | 2010 | 155 | 64 | 91 | 0 | 2 |
| 0 | 0 | 103 | 46 | 57 | 2011 | 161 | 80 | 81 | 1 | 1 |
| 0 | 0 | 131 | 69 | 62 | 2012 | 198 | 98 | 100 | 1 | 0 |
| 0 | 0 | 151 | 68 | 83 | 2012 | 168 | 74 | 94 | 0 | 0 |
| 0 | 1 | 128 | 67 | 61 | 2014 | 147 | 72 | 75 | 0 | 0 |
| 0 | 0 | 156 | 85 | 71 | 2014 | 163 | 79 | 84 | 1 | 0 |
| 1 | 1 | | | 102 | | | | | | |
| | | 200 | 98 | | 2016 | 221 | 114 | 107 | 0 | 0 |
| 2 | 0 | 206 | 110 | 96 | 2017 | 224 | 102 | 122 | 0 | 0 |
| 0 | 0 | 166 | 86 | 80 | 2018 | 198 | 88 | 110 | 0 | 1 |
| 0 | 0 | 307 | 137 | 170 | 2019 | 198 | 98 | 100 | 0 | 1 |
| 0 | 1 | 91 | 43 | 48 | 2020 | 62 | 26 | 36 | 0 | 0 |
| 0 | 0 | 228 | 112 | 116 | 2021 | 239 | 121 | 118 | 1 | 0 |
| 0 | 0 | 178 | 89 | 89 | 2022 | 184 | 80 | 104 | 1 | 0 |
| 34 | 20 | 8,769 | 4,358 | 4,411 | TOTALS | 9,979 | 5,031 | 4,948 | 22 | 24 |

| | TWII | NS CAREER L | EADOFF HOMER | S | |
|---------------------|--|-------------|--|---|--|
| PLAYER Brian Dozier | 1999-05 1991-97 2015-22 1987-91 2015-22 2003-06 1961-67 1990-94 2008-12 1965-72 2014-16 1984-95 | | 30 players tied TOTALS LAST 10 Byron Buxton Luis Arraez Byron Buxton Luis Arraez Byron Buxton Byron Buxton Byron Buxton Byron Buxton Byron Buxton Byron Buxton Max Kepler | PARS DATE 7/26/22 at MIL 7/16/22 vs. CWS 6/17/22 at ARI. Me 6/9/22 vs. CIE 4/10/22 vs. CIE 9/10/21 vs. DET 9/10/21 vs. CLE 8/16/21 vs. CLE 8/16/21 vs. CLE | 1 179 PITCHEREthan SmallLance Lynn adison BumgarnerGerrit ColeAaron Civale Marco GonzalesKyle Funkhouser Daniel LynchCal Quantrill |

BATTING DATA - HOME RUNS

| _ | | T | WINS | | INSID | E-THE-PA | RK HON | ME RUNS - |
|----------|------------------|--------------------|-------------------|------------------|-------------|---------------|--------|---------------|
| # | PLAYER | DATE | PITCHER | INN | ON | OPP | # | PLAYER |
| # | Killebrew | 7-4-61 | McLish | | 2 | CWS | | Geiger |
| 3 | Versalles | 4-27-62 | Donovan | 8 9 1 | 20 | at CLE | | Fox |
| 3 | Hall, J | 9-22-63 | Heffner | 1 | 1 | at BOS | 3 | Howser |
| 4 | Power | 9-28-63 | Ford | 1 | 0 | at NYY | 4 | Howser |
| 5 | Oliva | 7-4-64 | Bouton | 5 | 0 | at NYY | 5 | Landis |
| 6 | Rollins | 8-4-64 | Monbouquette | 5 2 8 9 | 1 | BOS | 6 | Mathews |
| 7 | Oliva | 9-4-64 | Gray | 8 | 1 | BOS | 7 | Repoz |
| 8 | Versalles | 4-22-65 | Ramos | 9 | Ō | at NYY | | Scott |
| 9 | Hall, J | 6-4-65 | Koplitz | 4 | 0 | WAS | | Alomar |
| 10 | Rollins | 6-18-65 | Stafford | 4 | 0 | at NYY | 10 | Blair |
| 11 | Oliva | 6-4-66 | Kelley | 1 2 8 | 0 | CLE | 11 | Allen |
| 12 | Uhlaender | 5-8-67 | Ortega | 2 | <u>l</u> | WAS | 12 | Allen |
| 13 | Carew | 5-13-69 | Cuellar | 8 | 0 | BAL | 13 | May |
| 14 | Nettles, J | 7-22-71 | Peterson | 7 | | at NYY | 14 | LeFlore |
| 15 16 | Soderholm* | 10-4-72 6-24-74 | Frailing Clyde | 6 | 0 | CWS at TEX | 15 | Patek |
| 17 | Thompson Ford | 6-24-74 | Ciyae Blue | 4 | 1 | OAK | 16 | Brett |
| 18 | Brye* | 0-1/-/3 | Osteen | | 0 | at CWS | 17 | Cerone |
| 19 | Landreaux | 9-7-75 5-8-79 | Moore | 7 | 0 | TOR | 18 | Stapleton |
| 20 | Castino | 5-0-73 E 1E 70 | Lyle | | 0 | TEX | 19 | Wathan |
| 21 | Sofield | 5-15-79 7-11-80 | Abbott | / | | at SEA | | Wilson |
| 22 | Cubbage | 8-20-80 | Todd | 6 | 1 | TOR | 21 | Whitaker |
| 23 | Brunansky | 5-28-82 | Guidry | 4 | 0 | NYY | 22 | Pasqua |
| 24 | Brunansky | 7-19-82 | Augustine | 3 | | MII | 23 | Tartabull |
| 25 | Ward | 9-10-82 | Gura | ў | 2 | at KC | | Tartabull |
| 26 | Hrbek | 9-30-82 | Leal | ····i | 3 2 1 | at TOR | 25 | Carter |
| 27 | Brunansky | 9-25-83 | Creel | 6 | 0 | at KC | 26 | Espinoza |
| 28 | Bush | 6-23-84 | Seaver | 6 | 0 | CWS | | José |
| 29 | Teufel | 6-24-84 | Dotson | 9 | 2 | CWS | 28 | Karkovice |
| 30 | Hrbek | 9-11-84 | Leibrandt | 9 7 6 6 | 1 | KC | 29 | White, D |
| 31 | Engle | 7-3-85 | Heaton | 6 | | CLE | 30 | Erstad |
| 32 | Washington | 7-3-86 | Boddicker | | 2 | BAL | | Christenson |
| 33 | Gagne | 10-4-86 | Bannister | 2 | | CWS | 32 | Beltrán |
| 34 | Gagne | 10-4-86 | Bannister | 2 4 2 6 | 2 0 1 | CWS | | Crawford |
| 35 | Gaetti | 5-31-87 9-24-87 | Robinson | 2 | 0 | at DET | | Fielder |
| 36 | Gagne | 9-24-87 | Hough | 6 | 1 | TEX | | Teahen |
| 37 | Lombardozzi | 7-8-88 | Wegman | 6 8 6 | 1 | MIL | 36 | Gardner |
| 38 | Lombardozzi | 9-28-88 | Burns | 8 | 0 | OAK | | DeJesus |
| 39 | Larkin | 5-26-90 | Boddicker | | 0 | BOS | | Bautista |
| 40 | Pagliarulo | 5-19-91 5-17-94 | Petry | 3 | 0 | at DET | | Betancourt |
| 41 | Mack | 5-17-94 4-26-97 | Key | 4 | 0 | NYY TEX | | Granderson |
| 42 | Becker | 4-26-97 5-25-97 | Witt Prieto | 5 | 0 | OAK | 41 | Bourjos |
| 43 | Meares Kelly | 8-8-97 | Gooden | 3 | 1 | NYY | 42 | McCann |
| 44. | Walker | 9-5-99 | Rupe | 4 | 1 | at TB | 43 | Butera |
| 46 | Moeller | 7-29-00 | Mendoza | 8 | 2 | NYY | 44 | Mondesi |
| 47 | Hunter | 7-25-00 | Guthrie | 6 | | at OAK | | Kiermaier |
| 48 | Mauer | 7-21-07 | Shields | x | | LAA | 46 | Arozarena |
| 49 | Suzuki | 5-20-14 | Vincent | 8 | 2 | at SD | (*- | – denotes pin |
| 50 | Núñez | 6-2-16 | Moore | <u>ٽ</u> | 0 | TB | | |
| 51 | Buxton | 10-2-16 | Sale | ·····†··· | 0 | at CWS | | |
| 52 | Dozier | 10-2-16 4-16-17 | Shields | . | | CWS | | |
| 53 | Buxton | 8-18-17 | Godley | 4 | 0 | ARI | | |
| 54 | Buxton | 9-15-20 | Dunning | 3 | 0 | at CWS | | |
| ×7 | | | 54!!!!!!5 | | | | 1 | |

| | OPPONENTS | | | | | | | | | | |
|--|----------------|---|------------------|--|-------------------|--------|--|--|--|--|--|
| # | PLAYER | DATE | PITCHER | INN | ON | OPP | | | | | |
| 1 | Geiger | 8-8-61 | Pascual | 3 2 4 5 6 5 5 2 | 0N 3 0 2 | at BOS | | | | | |
| 2 3 4 5 6 7 8 9 | Fox | 9-6-61 | Ramos | 2 | 0 | CWS | | | | | |
| 3 | Howser | 4-12-62 6-16-62 | Lee | 4 | 2 | at KC | | | | | |
| 4 | Howser | 6-16-62 | Stange | 5 | | at KC | | | | | |
| 5 | Landis | 4-21-63 5-3-64 | Lasher | 6 | 0 0 0 1 | at CWS | | | | | |
| 6 | Mathews | 5-3-64 | Kaat | 5 | 0 | at KC | | | | | |
| 7 | Repoz Scott | 7-9-65 7-29-67 | Boswell | 5 | 0 | NYY | | | | | |
| 8 | Scott | 7-29-67 | Perry | 2 | 1 | at BOS | | | | | |
| 9 | Alomar | 6-23-69 | Woodson | 1 | | at CAL | | | | | |
| 10 | Blair | 8-8-69 | Miller | 1 | 0 | at BAL | | | | | |
| 11 12 13 14 15 16 17 | Allen | 7-31-72 | Blyleven | 1 | 0 2 1 | CWS | | | | | |
| 12 | Allen | 7-31-72 | Blyleven | 5 | 1 | CWS | | | | | |
| 13 | May | 6-11-73 | Kaat | 3 | 1 | MIL | | | | | |
| 14 | LeFlore | 5-27-75 | Blyleven | 5 | 0 | at DET | | | | | |
| 15 | Patek | 7-31-72 6-11-73 5-27-75 8-7-75 | Albury | 1 | 0 0 0 2 | at KC | | | | | |
| 16 | Brett | 10-3-76 | Hughes | 9 | 0 | at KC | | | | | |
| 17 | Cerone | 10-3-76 5-4-80 | Verhoeven | 5 | 2 | NYY | | | | | |
| 18 19 | Stapleton | 5-3-82 9-23-83 | Felton | 1 | 1 | at BOS | | | | | |
| 19 | Wathan | 9-23-83 | Pettibone | 7 | 0 | at KC | | | | | |
| 20 | Wilson | 6-1-84 | Smithson | 3 | 2 | KC | | | | | |
| 21 | Whitaker | 7-13-84 | Lysander | 11 | 0 2 1 | DET | | | | | |
| 22 | Pasqua | 7-12-86 | Anderson | 7 | | NYY | | | | | |
| 20 21 22 23 24 25 26 27 28 29 30 31 32 33 34 35 36 37 | Tartabull | 7-13-84 7-13-84 7-12-86 10-3-87 5-25-88 7-18-89 7-21-90 | Blyleven | 5 3 5 1 9 5 1 7 3 11 7 2 6 6 8 2 4 | 0 | at KC | | | | | |
| 24 | Tartabull | 5-25-88 | Blyleven | 6 | 0 | at KC | | | | | |
| 25 | Carter | 7-18-89 | Viola Guthrie | 6 | 0 | CLE | | | | | |
| 26 | Espinoza | 7-21-90 | Guthrie | 8 | 0 | NYY | | | | | |
| 27 | José | 7-29-90 8-30-90 | West | 2 | 0 0 0 3 | OAK | | | | | |
| 28 | Karkovice | 8-30-90 | West | 4 | 3 | CWS | | | | | |
| 29 | White, D | 6-1-92 | Willis | 10 | | TOR | | | | | |
| 30 | Erstad | 9-6-96 | Radke | 9 | 0 | CAL | | | | | |
| 31 | Christenson | 5 21 00 | Hawkins | 8 | | at OAK | | | | | |
| 32 | Beltrán | 8-4-02 | Lohse | 1 | 0 | KC | | | | | |
| 33 | Crawford | 8-4-02 4-13-07 6-17-07 5-27-08 | Santana | 6 | 0 0 0 2 | TB | | | | | |
| 34 | Fielder | 6-17-07 | Nathan | 9 | 0 | MIL | | | | | |
| 35 | Teahen | 5-27-08 | Nathan | 9 | 2 | at KC | | | | | |
| 36 | Gardner | 5-15-09 | Crain | 7 | 0 0 1 | at NYY | | | | | |
| 37 | DeJesus | 4-23-10 | Pavano | 6 | 0 | at KC | | | | | |
| 38 | Bautista | 7-7-10 | Slowey | 5 | 1 | at TOR | | | | | |
| 38 | Betancourt | 5-15-09 4-23-10 7-7-10 6-25-11 8-21-11 | Swarzak | 1 6 9 7 6 5 | 0 | at MIL | | | | | |
| 40 | Granderson | 8-21-11 | Mijares | 7 | | NYY | | | | | |
| 41 | Bourjos | 4-11-17 | Pavano | 5 | 2 | LAA | | | | | |
| 42 | McCann | 4-29-15 | Thompson | 6 | | DET | | | | | |
| 43 | Butera | 7-22-18 4-2-19 | Hildenberger | 7 | 2 | at KC | | | | | |
| 44 | Mondesi | 4-2-19 | Rogers | 8 | 0 | at KC | | | | | |
| 45 | Kiermaier | 8-13-21 6-10-22 | Gant | 5 6 7 8 6 | 0 | TB | | | | | |
| 46 | Arozarena | 6-10-22 | Smeltzer | 7 | 0 | TB | | | | | |
| | | | | | | | | | | | |

(* --- denotes pinch-hitter)

2-PLUS-HOMER GAMES -

| PLAYER Killebrew | # |
|---------------------|----|
| Morneau | |
| Oliva | |
| Hrbek | |
| Allison | |
| Gaetti | 13 |
| Puckett | 13 |
| Kepler | 12 |
| Brunansky | 11 |
| Cruz | 11 |
| Sanó | |
| Rosario | |
| Hunter | |
| Mincher | |
| Buxton | |
| Dozier | |
| Hall, J | |
| Jones, J | |
| Koskie | 8 |

| TWINS ALL-TIM | F |
|---------------|---|
| PLAYER | i |
| Coomer | 7 |
| Garver | |
| Cuddyer | |
| Darwin | |
| Kubel | |
| Muñoz, P. | |
| Polanco | |
| Reese | |
| Schoop | |
| Smalley | 5 |
| Bush | |
| Cordova | |
| | |
| Davis, C | |
| Escobar | |
| Laudner | |
| | |
| Lawton | |
| LeCroy | 4 |

| # |
|-----|
| .4 |
| . 4 |
| .3 |
| .3 |
| .3 |
| .3 |
| .3 |
| .3 |
| .2 |
| |
| .2 |
| .2 |
| .2 |
| .2 |
| .2 |
| .2 |
| .2 |
| .2 |
| |

Kirilloff..... Knoblauch

| PLAYER | # |
|--------------|-----|
| Kusick | 2 |
| Mack | 2 |
| | |
| Meares | |
| Mientkiewicz | 2 |
| Mitterwald | 2 |
| Ortiz | |
| | |
| Power | |
| Prince | 2 |
| Rollins | 2 |
| Salas | 2 |
| Steinbach | 2 |
| Teufel | 2 |
| Tovar | |
| | |
| Winfield | |
| Young, D | 2 |
| 50 players | 1 |
| TOTAL4 | 164 |
| - | |

TWO-HOMER INNING

Michael Cuddyer7th inning, August 23, 2009 at Kansas City

BATTING DATA - GRAND SLAMS

| | | U | A | IIIU | DAIA | ull | MIND O | LAMI | | | |
|----|------------|-------------------|--------|--------|-------------|------|---------------------|--------------|-------------|------------|-------------|
| # | PLAYER | DATE | INNING | OPP. | PITCHER | # | PLAYER | DATE | INNING | OPP. | PITCHER |
| 1 | Allison | 4-16-61 | 1st | at BAL | Estrada | 68 | J. M. Morales | 6-19-80 | 3rd | DET | Schatzeder |
| 2 | Dobbek | 5-19-61 | 3rd | KC | Rakow | 69 | Wilfong | 9-17-80 | 7th | at MIL | Mitchell |
| 3 | Allison | 6-27-61 | 6th | BOS | Conley | - 00 | | 0 17 00 | , , , , , | ut | |
| 4 | Killebrew | 7-1-61 | 9th | at KC | Kunkel | 70 | Smalley | 4-18-81 | 3rd | at CAI | Travers |
| 5 | Allison | 7-3-61 | 7th | CWS | Lown | 70 | Siliality | 4-10-01 | Jiu | at UNL | IIaveis |
| | | | 9th | CWS | | 71 | Mord | E 10 00 | 446 | BOS | Tarrar |
| 6 | Becquer*^ | 7-4-61 | | | Hacker | | Ward | 5-10-82 | 4th | | Torrez |
| 7 | Lepcio | 7-13-61 | 1st | at CLE | Grant | 72 | Hrbek | 6-10-82 | 5th | KC | Armstrong |
| 8 | Tuttle | 8-13-61 | 4th | DET | Regan | 73 | Brunansky+ | 7-19-82 | 3rd | MIL | Augustine |
| | | | | | | 74 | Gaetti | 7-26-82 | 1st | at SEA | Bannister |
| 9 | Mincher | 4-28-62 | 7th | at CLE | Funk | 75 | Gaetti | 9-19-82 | 5th | KC | Armstrong |
| 10 | Mincher | 5-3-62 | 1st | BAL | Pappas | | | | | | |
| 11 | Power | 5-13-62 | 7th | KC | Pfister | 76 | Brunansky | 9-1-83 | 7th | at BOS | Aponte |
| 12 | Allison | 7-18-62 | 1st | CLE | Latman | | , | | | | |
| 13 | Killebrew | 7-18-62 | 1st | CLE | Perry | 77 | Hrbek | 4-16-84 | 6th | CAL | Curtis |
| 14 | Power | 9-19-62 | 6th | DET | Humphreys | 78 | Bush | 7-28-84 | 5th | CAL | Slaton |
| 14 | IOWEI | 3-13-02 | Ulli | DLI | Humpineys | 70 | DUSII | 7-20-04 | JUI | UAL | Siatuii |
| 15 | ICH - b | 5-24-63 | 5th | CWS | Harden at | 79 | 0 44. | F 0 0F | 1.4 | NYY | 0 |
| | Killebrew | | | | Herbert | | Gaetti | 5-8-85 | 1st | | Cowley |
| 16 | Power | 5-29-63 | 5th | WAS | Coates | 80 | Bush | 5-12-85 | 1st | at BAL | Dixon |
| 17 | Mincher | 7-14-63 | 1st | CLE | Latman | 81 | Hrbek | 7-18-85 | 7th | NYY | Fisher |
| 18 | Killebrew | 9-11-63 | 8th | CLE | Bell | 82 | Hrbek | 7-22-85 | 2nd | BAL | Davis |
| | | | | | | 83 | Hrbek | 8-15-85 | 5th | SEA | Long |
| 19 | Battey | 5-1-64 | 6th | at KC | Drabowsky | | | | | | |
| 20 | Oliva | 5-7-64 | 6th | LA | Spring | 84 | Gaetti | 7-5-86 | 1st | BAL | Flanagan |
| 21 | Killebrew | 5-17-64 | 4th | at BOS | Wilson | 85 | Lombardozzi | 10-3-86 | 4th | CWS | Dotson |
| 22 | Rollins | 7-19-64 | 7th | LA | D. Lee | 00 | EOIII DOI GOLLI | 10 0 00 | | 0110 | 5000011 |
| 23 | Mincher | 8-23-64 | 8th | at DET | Gladding | 86 | Brunansky | 5-20-87 | 6th | at CLE | Candiotti |
| 23 | MILICIE | 0-23-04 | OUI | at DET | diadullig | | | | | | |
| | | | | | | 87 | Laudner | 6-14-87 | 2nd | at CWS | DeLeon |
| 24 | Pascual | 4-27-65 | 1st | at CLE | Williams | | | | | | |
| 25 | Versalles | 9-30-65 | 5th | at BAL | Pappas | 88 | Gaetti | 5-22-88 | 9th | at TEX | Williams |
| | | | | | | 89 | Gagne | 6-3-88 | 2nd | OAK | Stewart |
| 26 | Hall, J^ | 8-2-66 | 9th | BOS | McMahon | 90 | Dwyer* | 9-15-88 | 6th | CWS | Pall |
| 27 | Rollins | 8-23-66 | 3rd | at WAS | Richert | | • | | | | |
| 28 | Killebrew | 9-3-66 | 7th | NYY | Womack | 91 | C. Castillo | 4-11-89 | 8th | at DET | Hernandez |
| 29 | Mincher | 9-23-66 | 1st | DET | McLain | 92 | Gladden | 5-31-89 | 6th | at KC | Gordon |
| 23 | WIIIIGIIGI | 3-23-00 | 131 | DLI | MICEAIII | 93 | Dwyer | 6-10-89 | 8th | CWS | Thigpen |
| 30 | Rollins | 6-12-67 | 3rd | DET | Marshall | 94 | Hrbek | 9-12-89 | 7th | TOR | Ward |
| 30 | KOIIIIS | 0-12-07 | 310 | DEI | Marshall | 94 | пгрек | 9-12-69 | / [[] | IUK | waru |
| | | | | | | | | | | | |
| 31 | Killebrew | 4-29-69 | 3rd | KC | Nelson | 95 | Harper | 5-5-90 | 8th | at MIL | Plesac |
| 32 | Reese* | 8-3-69 | 7th | BAL | McNally | 96 | Gaetti | 9-23-90 | 1st | TEX | Hough |
| 33 | Tovar | 9-4-69 | 10th | at OAK | Krausse | | | | | | |
| 34 | Killebrew | 9-7-69 | 2nd | at OAK | Blue | 97 | Muñoz | 6-12-91 | 1st | NYY | Johnson |
| | | | | | | 98 | Mack | 6-14-91 | 5th | at CLE | Nichols |
| 35 | Alyea | 4-15-70 | 6th | at CAL | Messersmith | 99 | Hrbek | 7-31-91 | 2nd | at NYY | Sanderson |
| 36 | Renick | 4-18-70 | 4th | at OAK | Downing | 100 | Mack | 9-2-91 | 8th | CLE | Olin |
| 37 | Reese* | 6-7-70 | 6th | at WAS | Bosman | 100 | maon | 0 2 01 | 0111 | OLL | 0 |
| 38 | Renick* | 6-30-70 | 6th | KC | Johnson | 101 | Mack | 5-24-92 | 4th | at DET | Tanana |
| 39 | Alyea | 9-7-70 | 1st | MIL | Krausse | 102 | Puckett | 5-29-92 | 4th | DET | Lancaster |
| 40 | | | 2nd | CAL | | 102 | | 6-3-92 | 3rd | TOR | |
| 40 | Cardenas | 9-15-70 | ZIIU | UAL | Bradley | | Puckett | | | | Guzmán |
| | | | | | | 104 | Harper | 8-1-92 | 8th | MIL | Henry |
| 41 | Nettles, J | 7-20-71 | 6th | at NYY | Bahnsen | 105 | Puckett | 8-14-92 | 3rd | at SEA | Fisher |
| 42 | Killebrew* | 9-3-71 | 6th | OAK | Grant | | | | | | |
| | | | | | | 106 | Hrbek | 4-21-93 | 5th | MIL | Lloyd |
| 43 | Killebrew | 5-28-72 | 3rd | TEX | Gogolewski | 107 | Winfield | 4-23-93 | 3rd | DET | Moore |
| 44 | Soderholm | 6-26-72 | 7th | CAL | Fisher | 108 | Puckett | 6-12-93 | 3rd | OAK | B. Witt |
| 45 | Reese* | 7-9-72 | 7th | NYY | McDaniel | 109 | Puckett | 9-11-93 | 5th | at TEX | Pavlik |
| 46 | Darwin | 7-10-72 | 1st | MIL | Stephenson | | | | | | |
| | | | | | | 110 | Walbeck | 5-4-94 | 6th | at MIL | Orosco |
| 47 | Walton* | 4-17-73 | 7th | CAL | Barber | 111 | Mack | 7-8-94 | 1st | CLE | Grimsley |
| 48 | Darwin | 6-29-73 | 8th | at CAL | Ryan | 112 | Puckett | 8-10-94 | 2nd | BOS | Bankhead |
| | | | | | | 112 | I UCNCII | 0-10-34 | ZIIU | 503 | Dalikileau |
| 49 | Oliva | 8-17-73 | 2nd | at CLE | Bosman | 110 | Dunkatt | C 1C 0F | CAL | at CEA | lahuaa: |
| | Damida | 4 14 74 | 741 | 1/0 | Dist | 113 | Puckett | 6-16-95 | 6th | at SEA | Johnson |
| 50 | Darwin | 4-14-74 | 7th | KC | Bird | 114 | Merullo | 8-5-95 | 7th | KC | Brewer |
| 51 | Soderholm | 6-14-74 | 3rd | at CLE | Sanders | | | | | | |
| 52 | Hisle | 8-24-74 | 2nd | at BAL | Garland | 115 | Knoblauch | 6-5-96 | 4th | CAL | Eichhorn |
| 53 | Roof | 9-8-74 | 6th | at KC | Mingori | 116 | Lawton | 6-30-96 | 3rd | at KC | Gubicza |
| | | | | | | | | | | | |
| 54 | Oliva* | 6-29-75 | 6th | at TEX | Umbarger | 117 | Molitor | 4-3-97 | 2nd | DET | Blair |
| • | ***** | | | | | 118 | Jackson | 5-16-97 | 4th | BOS | Borland |
| 55 | Carew | 6-26-76 | 2nd | at OAK | Mitchell | 119 | Colbrunn* | 8-4-97 | 5th | TOR | Daal |
| 56 | Carew | 7-4-76 | 8th | CAL | Monge | 120 | Miller | 9-22-97 | 2nd | MIL | D'Amico |
| | | | | | | 120 | HILLEL | 3-22-31 | ZIIU | WIIL | D MIIIICU |
| 57 | Cubbage | 7-7-76 7-30-76 | 8th | at MIL | Castro | 101 | Coomer | 1 25 00 | O+r- | ot CEA | Clasumb |
| 58 | Wynegar | | 5th | OAK | Bosman | 121 | Coomer | 4-25-98 | 9th | at SEA | Slocumb |
| 59 | Carew* | 9-9-76 | 7th | at TEX | Hargan | 122 | Lawton | 5-9-98 | 6th | NYY | Pettitte |
| | | | | | | 123 | Gates | 6-21-98 | 4th | at CWS | Bere |
| 60 | Hisle | 4-24-77 | 4th | at TEX | Briles | | | | | | |
| 61 | Hisle | 5-25-77 | 7th | at BOS | Murphy | 124 | Lawton* | 4-17-99 | 8th | at CLE | Spradlin |
| 62 | Adams, G | 6-26-77 | 2nd | CWS | Stone | 125 | Hunter | 4-26-99 | 4th | BOS | Wakefield |
| 63 | Cubbage | 8-5-77 | 4th | CLE | Dobson | 126 | Hocking | 6-4-99 | 2nd | HOU | Hampton |
| 64 | Carew | 8-12-77 | 3rd | at DET | Crawford | 127 | Koskie | 7-24-99 | 5th | SEA | Rodriguez |
| 04 | Odicw | 0-12-11 | Jiu | at DL1 | oramioru | 141 | NOSNIC | 1-4-33 | JUII | JLA | Nouriguez |
| 65 | \$wallou* | 6-25-78 | /l+h | at CMC | Willoughby | 128 | Canizaro | 8-25-00 | /l+h | DET | Blair |
| | Smalley* | | 4th | at CWS | Willoughby | | Canizaro | | 4th | | Blair |
| 66 | Cubbage | 8-8-78 | 6th | SEA | Parrott | 129 | Ortiz | 9-7-00 | 1st | at BOS | R. Martinez |
| | | | | | | | - denotes pinch-hit | ter; + — den | otes inside | -tne-park; | |
| 67 | Edwards | 7-15-79 | 3rd | at TOR | Clancy | ^ — | denotes walk-off) | | | | |

BATTING DATA - GRAND SLAMS

| | | D | | INU | DAIA. | ·un | AND | OLAMO | | | |
|-----|------------|---------|--------|--------|-----------|-----|---------------|----------------------|-------------|------------|------------|
| # | PLAYER | DATE | INNING | OPP. | PITCHER | # | PLAYER | DATE | INNING | OPP. | PITCHER |
| 130 | Hunter | 6-8-01 | 5th | PIT | Oliveras | 170 | Cuddver | 8-3-11 | 5th | at LAA | Takahashi |
| 131 | Guzmán | 6-24-01 | 7th | at DET | Borkowski | 171 | Tosoni | 9-27-11 | 6th | KC | Mazzaro |
| 132 | Jones | 7-12-01 | 2nd | at MIL | Haynes | -/- | 1000111 | 0 2, 11 | 0111 | 110 | mazzaro |
| 133 | Koskie | 9-8-01 | 4th | at ANA | Rapp | 172 | Mauer | 9-1-12 | 2nd | at KC | Hochevar |
| | | | | | | 173 | Doumit | 9-29-12 | 8th | DET | Benoit |
| 134 | Jones | 5-28-02 | 2nd | at TEX | Park | 170 | Dodinic | 0 20 12 | 0111 | 02. | Donoit |
| 135 | Hunter | 7-5-02 | 7th | at SEA | Nelson | 174 | Herrmann | 7-23-13 | 10th | at LAA | Frieri |
| 136 | Cuddyer | 8-1-02 | 3rd | CWS | Wright | 175 | Morneau | 8-9-13 | 4th | at CWS | Jones |
| | • | | | | • | 176 | Colabello | 9-2-13 | 9th | at HOU | Lo |
| 137 | Pierzynski | 5-7-03 | 5th | at TB | Kennedy | 170 | 001000110 | 0 2 10 | 0111 | 411100 | 20 |
| 138 | Pierzynski | 6-12-03 | 1st | COL | Oliver | 177 | Arcia | 6-5-14 | 3rd | MIL | Peralta |
| | • | | | | | 1// | 711010 | 0 0 11 | 010 | | rorana |
| 139 | LeCroy* | 5-19-04 | 9th | at TOR | Adams | 178 | Plouffe | 5-3-15 | 3rd | CWS | Danks |
| 140 | Punto | 7-22-04 | 7th | TB | Colome | 179 | Plouffe | 7-17-15 | 6th | at OAK | Gray |
| | | | | | | 180 | Rosario | 9-3-15 | 3rd | CWS | Samardzija |
| 141 | Hunter | 6-1-05 | 3rd | CLE | Lee | | | | | | |
| 142 | Morneau | 9-30-05 | 8th | DET | Walker | 181 | Kepler | 7-10-16 | 5th | at TEX | Griffin |
| | | | | | | 182 | Buxton | 9-4-16 | 2nd | CWS | Ranaudo |
| 143 | Hunter | 4-5-06 | 8th | at TOR | Frasor | | | | | | |
| 144 | Batista | 5-19-06 | 8th | at MIL | Capellan | 183 | Dozier | 8-8-17 | 4th | MIL | Garza |
| 145 | Cuddyer | 6-7-06 | 8th | at SEA | Soriano | 184 | Rosario | 8-20-17 | 1st | ARI | Shipley |
| 146 | Cuddyer | 6-10-06 | 7th | BAL | Halama | 185 | Kepler | 8-26-17 | 8th | at TOR | Tepera |
| 147 | Kubel^ | 6-13-06 | 12th | BOS | Tavarez | 186 | Mauer | 9-17-17 | 5th | TOR | Rowley |
| 148 | Morneau | 6-14-06 | 6th | BOS | Delcarmen | | | * | •••• | | , |
| 149 | Hunter | 6-28-06 | 1st | LAD | Perez | 187 | Rosario | 4-20-18 | 8th | at TB | Romo |
| | | | | | | 188 | Adrianza | 6-12-18 | 7th | at DET | Saupold |
| 150 | Hunter | 4-17-07 | 5th | at SEA | Weaver | 189 | Grossman | 7-2-18 | 5th | at MIL | Suter |
| 151 | Hunter | 5-18-07 | 3rd | at MIL | Capuano | 190 | Dozier^ | 7-15-18 | 10th | vs. TB | Andriese |
| 152 | Mauer | 6-29-07 | 5th | at DET | Verlander | 191 | Cave | 8-15-18 | 2nd | vs. KC | Duffv |
| 153 | Kubel | 7-6-07 | 4th | at CWS | Garland | 192 | Mauer | 9-11-18 | 5th | vs. NYY | Kahnle |
| 154 | Hunter | 8-15-07 | 9th | at SEA | Green | | | | | | |
| 155 | Cuddyer | 8-22-07 | 1st | SEA | Batista | 193 | Buxton | 5-18-19 | 2nd | at SEA | LeBlanc |
| | | | | | | 194 | Sanó | 9-14-19 | 8th | at CLE | Goody |
| 156 | Kubel | 4-9-08 | 6th | at CWS | Masset | | | | | | , |
| 157 | Morneau | 4-25-08 | 3rd | at TEX | Millwood | 195 | Cave | 7-26-20 | 1st | at CWS | López |
| 158 | Kubel | 5-25-08 | 8th | at DET | Cruceta | 196 | Rosario | 8-10-20 | 3rd | at MIL | Houser |
| 159 | Morneau | 9-5-08 | 5th | DET | Galarraga | | | | | | |
| | | | | | | 197 | Cruz | 4-5-21 | 2nd | at DET | Ureña |
| 160 | Kubel | 4-19-09 | 8th | LAA | Bulger | 198 | Sanó | 5-20-21 | 1st | at LAA | Canning |
| 161 | Crede^ | 5-13-09 | 13th | DET | Lyon | 199 | Garver | 7-27-21 | 1st | DET | Alexander |
| 162 | Mauer | 5-21-09 | 6th | at CWS | Gobble | 200 | Jeffers | 7-28-21 | 4th | DET | Peralta |
| 163 | Morneau | 5-24-09 | 7th | MIL | Stetter | | | | | | |
| 164 | Morneau | 7-20-09 | 2nd | at OAK | Gonzalez | 201 | Sánchez | 4-10-22 | 1st | SEA | Gonzales |
| 165 | Young | 10-2-09 | 1st | KC | DiNardo | 202 | Lewis | 5-13-22 | 5th | CLE | Shaw |
| | | | | | | 203 | Kepler | 5-23-22 | 1st | DET | Rodriguez |
| 166 | Kubel | 5-16-10 | 8th | at NYY | Rivera | 204 | Arraez | 6-11-22 | 3rd | TB | Baz |
| 167 | Kubel | 7-25-10 | 3rd | at BAL | Arrieta | 205 | Gordon | 8-30-22 | 5th | BOS | Brasier |
| 168 | Valencia | 7-26-10 | 1st | at KC | Greinke | (*- | - denotes pir | nch-hitter; + — deno | otes inside | -the-park; | |
| 169 | Valencia | 9-25-10 | 1st | at DET | Bonderman | ^ | denotes wal | k-off) | | | |
| | | | | | | | | | | | |

TWINS CAREER GRAND SLAM LEADERS -

| PLAYER | GRAND SLAMS | YEARS | PLAYER | GRAND SLAMS | YEARS |
|------------------|-------------|----------------|---------------|-------------|-----------|
| Harmon Killebrew | 10 | 1961-74 | Shane Mack | 4 | 1990-94 |
| Torii Hunter | 9 | 1997-2007, '15 | Eddie Rosario | 4 | 2015-20 |
| Kent Hrbek | 8 | 1981-94 | Tom Brunansky | 3 | 1982-88 |
| Jason Kubel | 7 | 2004-11, '14 | Mike Cubbage | 3 | 1976-80 |
| Justin Morneau | 7 | 2003-13 | Bobby Darwin | 3 | 1972-75 |
| Kirby Puckett | 7 | 1984-95 | Larry Hisle | 3 | 1973-77 |
| Gary Gaetti | 6 | 1981-90 | Max Kepler | 3 | 2015-22 |
| Michael Cuddyer | | | Matt Lawton | 3 | 1995-2001 |
| Joe Mauer | 5 | 2004-18 | Tony Oliva | 3 | 1962-76 |
| Don Mincher | 5 | 1961-66 | Vic Power | 3 | 1962-64 |
| Bob Allison | 4 | 1961-70 | | 3 | |
| Rod Carew | 4 | 1967-78 | Rich Rollins | 3 | 1961-68 |

GRAND SLAM INDIVIDUAL RECORDS —

| Grand Slams, Game | |
|----------------------|--------------------------------|
| | |
| Grand Slams, Career | |
| Pinch-Hit GS, Season | |
| | |
| Inside-the-Park GS | Brunansky July 19 1982 vs. MII |

GRAND SLAM TEAM RECORDS ————

| Grand Slams, Game | 2, Allison and Killebrew, July 18, 1962 vs. CLE |
|----------------------------|---|
| Most Grand Slams, Season | |
| Fewest Grand Slams, Season | |
| Pinch-Hit GS Season | 2 Reese and Renick 1970 |

BATTING DATA - 3-PLUS HRs IN AN INNING

| DATE 5-10-61 | <u>INN</u> 2 | PLAYERS Gardner Versalles Killebrew | PITCHERS Hall Hall Stock | OPPONENT Baltimore | DATE 6-1-87 | 1 NN 7 | PLAYERS Gladden Gaetti Brunansky | PITCHERS Clemens Clemens Gardner | OPPPONENT at Boston |
|------------------------|-----------------|--|--|-----------------------|----------------|------------------|---|--|------------------------|
| 6-19-62 | 4 | Kaat Power Allison | Zanni Zanni Zanni | at Chicago-AL | 9-27-87 | 1 | Puckett * Gaetti * Hrbek | Leibrandt Leibrandt Leibrandt | Kansas City |
| 7-18-62 | 1 | Allison * Battey * Killebrew | Latman Latman Perry | Cleveland | 7-31-91 | 2 | Davis Mack Hrbek | Sanderson Sanderson Sanderson | at New York-AL |
| 5-2-64 | 11 | Oliva + Allison + J. Hall + Killebrew + | Pfister Pfister Pfister Handrahan | at Kansas City | 5-2-92 | 5 | Mack Puckett * Hrbek * Bush | Sanderson Sanderson Sanderson Sanderson | at New York-AL |
| 6-14-64 | 6 | Killebrew J. Hall Kaat | Duckworth Duckworth Duckworth | at Washington | 4-9-00 | 6 | Coomer + Jones + LeCroy + | Rigby Rigby Rigby | at Kansas City |
| 6-28-64 | 7 | Versalles Killebrew * Allison * | Fisher Fisher Fisher | Chicago-AL | 7-12-01 | 3 | Mientkiewicz+ Koskie+ Hunter+ | Haynes Haynes Haynes | at Milwaukee |
| 8-8-64 | 5 | Oliva J. Hall * Allison * | Donovan Donovan Bell | at Cleveland | 8-19-02 | 1 | Jones* Guzmán* Ortiz | Glover Glover Glover | at Chicago-AL |
| 6-9-66 | 7 | Rollins * Versalles * Oliva + | Hunter Hunter Lindblad | Kansas City | 5-8-09 | 5 | Mauer* Morneau* Buscher | Jakubauskas Jakubauskas Batista | Seattle |
| 5-14-68 | 1 | Mincher + Killebrew + | Lindblad Wyatt Hunter | Oakland | 8-10-10 | 2 | Thome Hardy Mauer | Garcia Garcia Garcia | at Chicago-AL |
| 4-15-70 | 6 | Oliva Rollins Tovar | Hunter Hunter Messersmith | at California | 8-6-12 | 2 | Willingham* Morneau* Doumit | McAllister McAllister Tomlin | at Cleveland |
| 7-12-72 | 5 | Alyea Cardenas Renick | Messersmith Queen Brett | Milwaukee | 5-30-13 | 4 | Dozier* Mauer* Doumit | Lohse Lohse Lohse | Milwaukee |
| 7-15-73 | 8 | Darwin * Soderholm * Mitterwald + | Brett Brett G. Perry | Cleveland | 8-3-14 | 9 | Parmelee+ Arcia+ Fryer+ | Rienzo Rienzo Rienzo | at Chicago-AL |
| 5-8-79 | 7 | Lis + Holt + Smalley * | G. Perry G. Perry Moore | Toronto | 6-26-16 | 6 | Dozier+ Plouffe+ Kepler+ | Eovaldi Eovaldi Eovaldi | at New York-AL |
| | | Kusick * Landreaux | Moore Moore | | 5-2-17 | 7 | Buxton* Dozier* Mauer | Valdez Valdez Valdez | Oakland |
| 9-17-80 | 7 | Wilfong G. Adams * R. Jackson * | Mitchell Mitchell LaPoint | at Milwaukee | 8-8-17 | 4 | Rosario Dozier* | Garza Garza | Milwaukee |
| 5-16-82 | 1 | R. Johnson * Brunansky * Castino | Pashnick Pashnick Pashnick | at Detroit | 4-26-19 | 2 | Kepler* Cruz+ Rosario+ | Garza Cobb Cobb | Baltimore |
| 6-7-82 | 8 | Washington + Brunansky + Hrbek + | Creel Creel Quisenberry | Kansas City | 4-27-19 | 8 | Cron+ Gonzalez Castro* | Yacabonis Yacabonis | Baltimore |
| 8-19-82 | 1 | Brunansky Ward * Gaetti * | McGregor McGregor Boddicker | Baltimore | 5-18-19 | 3 | Kepler* Cron Sanó | Yacabonis LeBlanc LeBlanc | at Seattle |
| 5-16-83 | 9 | Engle * Mitchell * Gaetti Hatcher | Beard Beard Beard Burgmeier | Oakland | 5-23-19 | 7 | Schoop Sanó Schoop | Markel Ramirez Ramirez | at Los Angeles-AL |
| 5-23-83 | 5 | Brunansky * Engle * Ward | G. Davis G. Davis Welchel | at Baltimore | 8-3-19 | 2 | Cron Polanco* | Allen Duffy Duffy Duffy | Kansas City |
| 7-25-83 | 3 | Ward Hrbek Washington | Caldwell Caldwell Gibson | Milwaukee | 4-28-21 | 1 | Cruz* Buxton Donaldson Polanco | Allen Allen Allen Allen | at Cleveland |
| 6-4-86 | 7 | Brunansky Smalley Reed | Stieb Stieb Acker | at Toronto | 9-17-21 | 3 | Polanco+ Donaldson+ | Ryu Ryu | at Toronto |
| 6-20-86 | 5 | Washington Hrbek * Brunansky * | Oelkers Oelkers Oelkers | Cleveland | 6-9-22 | 1 | Sanó+ Arraez* Buxton* Correa* | Stripling Cole Cole Cole | New York-AL |

PITCHING DATA - YEARLY LEADERS

| | WINS | | ERA | | STRIKEOUTS | |
|------------------|-------------------------|---------------------|------------------------|------------------------------|-------------------------|------------|
| 1961 — | Pascual | 15-16 | Pascual | 3.46 | Pascual | *221 |
| 1962 — | Pascual | 20-11 | Kaat | 3.14 | Pascual | *206 |
| 1963 — | Pascual | 21-9 | Pascual | 2.47 | Pascual | *202 |
| 1964 — | Kaat | 17-11 | Kaat | 3.22 | Pascual | 213 |
| 1965 — | Grant | *21-7 | Perry | 2.63 | Kaat | 154 |
| 1966 — | Kaat | *25-13 | Perry | 2.54 | Kaat | 205 |
| 1967 — | Chance | 20-14 | Merritt | 2.53 | Chance | 220 |
| 1968 — | Chance | 16-16 | Chance | 2.53 | Chance | 234 |
| 1969 — | Boswell and Perry | 20-12 and 20-6 | Perry | 2.82 | Boswell | 190 |
| 1970 — | Perry | ^24-12 | Perry | 3.03 | Hall | 184 |
| 1971 — | Perry | 17-17 | Blyleven | 2.82 | Blyleven | 224 |
| 1972 — | Blyleven | 17-17 | Corbin | 2.61 | Blyleven | 228 |
| 1973 — | Blyleven | 20-17 | Blyleven | 2.52 | Blyleven | 258 |
| 1974 — | Blyleven | 17-17 | Blyleven | 2.66 | Blyleven | 249 |
| 1975 — | Hughes | 16-14 | Blyleven | 3.00 | Blyleven | 233 |
| 1976 — | Campbell | 17-5 | Campbell | 3.00 | Goltz | 133 |
| 1977 — | Goltz | *20-11 | Goltz | 3.36 | Goltz | 186 |
| 1978 — | Goltz | 15-10 | Goltz | 2.50 | Erickson | 121 |
| 1979 — | Koosman | 20-13 | Koosman | 3.38 | Koosman | 157 |
| 1980 — | Koosman | 16-13 | Erickson | 3.25 | Koosman | 149 |
| 1981 — | Redfern | 9-8 | Arroyo | 3.94 | Redfern | 77 |
| 1982 — | Castillo | 13-11 | | 3.66 | Havens | 129 |
| | | | Castillo | | | |
| 1983 — | Schrom | 15-8 | Schrom | 3.71 | Viola | 127 |
| 1984 — | Viola | 18-12 | Viola | 3.21 | Viola | 149 |
| 1985 — | Viola | 18-14 | Viola | 4.09 | Viola | 135 |
| 1986 — | Blyleven | 17-14 | Blyleven | 4.01 | Blyleven | 215 |
| 1987 — | Viola | 17-10 | Viola | 2.90 | Viola | 197 |
| 1988 — | Viola | #24-7 | Anderson | *2.45 | Viola | 193 |
| 1989 — | Anderson | 17-10 | Viola | 3.79 | Viola | 138 |
| 1990 — | Tapani | 12-8 | Anderson | 4.53 | Guthrie and Tapani | 101 |
| 1991 — | Erickson | ^20-8 | Tapani | 2.99 | Morris | 163 |
| 1992 — | Smiley and Tapani | 16-9 and 16-11 | Smiley | 3.21 | Smiley | 163 |
| 1993 — | Tapani | 12-15 | Banks | 4.04 | Tapani | 150 |
| 1994 — | Tapani | 11-7 | Tapani | 4.62 | Erickson | 104 |
| 1995 — | Radke | 11-14 | Tapani | 4.92 | Tapani | 88 |
| 1996 — | Rodriguez | 13-14 | Radke | 4.46 | Radke | 148 |
| 1997 — | Radke | 20-10 | Swindell | 3.58 | Radke | 174 |
| 1998 — | Radke | 12-14 | Trombley | 3.63 | Radke | 146 |
| 1999 — | Radke | 12-14 | Radke | 3.75 | Milton | 163 |
| 2000 — | Milton | 13-10 | Hawkins | 3.39 | Milton | 160 |
| 2001 — | Mays | 17-13 | Mays | 3.16 | Milton | 157 |
| 2002 — | Reed | 15-7 | Reed | 3.78 | J. Santana | 137 |
| 2003 — | Lohse and Radke | 14-11 and 14-10 | J. Santana | 3.07 | J. Santana | 169 |
| 2004 — | J. Santana | 20-6 | J. Santana | *2.61 | J. Santana | *265 |
| 2005 — | J. Santana | 16-7 | J. Santana | 2.87 | J. Santana | #238 |
| 2006 — | J. Santana | ^19-6 | J. Santana | #2.77 | J. Santana | #245 |
| 2007 — | J. Santana | 15-13 | J. Santana | 3.33 | J. Santana | 235 |
| 2008 — | Perkins and Slowey | 12-4 and 12-11 | Baker | 3.45 | Baker | 141 |
| 2009 — | Baker | 15-9 | Blackburn | 4.03 | Baker | 162 |
| 2010 — | Pavano | 17-11 | Liriano | 3.62 | Liriano | 201 |
| 2011 — | Liriano/Pavano/Duensing | | Baker | 3.14 | Baker | 123 |
| 2012 — | Diamond | 12-9 | Diamond | 3.54 | Liriano | 109 |
| 2013 — | Correia | 9-13 | Correia | 4.18 | Correia and Pelfrey | 101 |
| 2014 — | P. Hughes | 16-10 | P. Hughes | 3.52 | P. Hughes | 186 |
| 2015 — | Gibson and P. Hughes | 11-11 and 11-9 | Gibson | 3.84 | Gibson | 145 |
| 2016 — | Duffey | 9-12 | E. Santana | 3.38 | E. Santana | 149 |
| 2010 — | E. Santana | 16-8 | E. Santana | 3.28 | E. Santana | 167 |
| 2017 — | E. Santana Berríos | 10-0 | Gibson | 3.62 | E. Salitalia Berríos | 202 |
| 2018 — 2019 — | Odorizzi | 12-11 | Odorizzi | 3.52 | Berrios | 202 195 |
| | | | | | | |
| 2020 — | Dobnak and Maeda | | Maeda | 2.70 | Maeda | 80 |
| 2021 — | Pineda | 9-8 | Berríos | 3.48 | Berríos | 126 |
| 2022 — | Ryan | 13-8 | # ! ! ! !- | makin A dia faran 1 1 | Ryan | 151 |
| — league | e leadership + — tie fo | r league leadership | # — major league leade | rship ^ — tie for major leag | ue reagership | |

| TWINS | ALL-TIME : | 20-GAME WINNERS | |
|-------|------------|-----------------|--|

| PITCHER | YEAR | RECOR |
|----------------|------|-------|
| Camilo Pascual | 1962 | 20-1 |
| Camilo Pascual | 1963 | 21- |
| Mudcat Grant | 1965 | 21- |
| Jim Kaat | 1966 | 25-1 |
| Dean Chance | 1967 | 20-1 |
| Jim Perry | 1969 | 20- |
| Dave Boswell | 1969 | 20-1 |
| Jim Perry* | 1970 | 24-1 |

| PITCHER | YEAR | RECORD |
|---------------------------|--------|--------|
| Bert Blyleven | 1973 | 20-17 |
| Dave Goltz | 1977 | 20-11 |
| Jerry Koosman | 1979 | 20-13 |
| Frank Viola* | 1988 | 24-7 |
| Scott Erickson | 1991 | 20-8 |
| Brad Radke | 1997 | 20-10 |
| Johan Santana* | 2004 | 20-6 |
| (* - also won Cy Young A | lward) | |

PITCHING DATA - LOW-HIT GAMES

| - T | W | NS | - |
|-----|----|-----|----|
| MO | ur | TTE | 20 |

| | | NU-F | IIIIEKS | | |
|---|-------------------|-------------|---------------|---------|-------|
| # | PITCHER | DATE | OPPONENT | ON BASE | SCORE |
| 1 | Jack Kralick | 8-26-62 | Kansas City | 1 | 1-0 |
| 2 | Dean Chance | 8-25-67 (2) | at Cleveland | 6 | 2-1 |
| 3 | Scott Erickson | 4-27-94 | Milwaukee | 5 | 6-0 |
| 4 | Eric Milton | 9-11-99 | Anaheim | 2 | 7-0 |
| 5 | Francisco Liriano | 5-3-11 | at Chicago-Al | 6 | 1-0 |

^{*}Dean Chance pitched a 5-inning shortened no-hit game on August 6, 1967 vs. Boston that is not considered an official no-hitter.

| IE-I | | |
|------|--|--|

| | ONE-HITTERS | | | | | | | | |
|----|--------------------------------|-------------|----------------|-------------|-------------|-------|-----|-----|-------|
| # | PITCHER | DATE | OPPONENT | HITTER | HIT | FIELD | INN | OUT | SCORE |
| 1 | Gerry Arrigo | 6-26-64 (1) | Chicago-AL | Hershberger | single | CF | 9 | 0 | 2-0 |
| 2 | Mudcat Grant | 9-25-65 (1) | at Washington | Blasingame | double | RF | 3 | 2 | 5-0 |
| 3 | Dave Boswell | 7-30-66 | Baltimore | Snyder | single | RF | 7 | 0 | 7-0 |
| 4 | Dean Chance | 5-11-67 | Kansas City | Cater | single | RF | 4 | 2 | 8-0 |
| 5 | Bert Blyleven | 5-24-73 | Kansas City | Kirkpatrick | bunt single | 3B | 5 | 0 | 2-0 |
| 6 | Jim Kaat | 7-1-73 | at California | Robinson | home run | LF | 2 | 0 | 2-1 |
| 7 | Bert Blyleven | 9-26-73 | at Oakland | Mangual | single | 2B | 5 | 2 | 4-1 |
| 8 | Bert Blyleven | 7-4-74 | Texas | Harrah | home run | RF | 3 | 1 | 3-1 |
| 9 | Dave Goltz | 8-23-77 | Boston | Rice | single | LF | 4 | 0 | 7-0 |
| 10 | Geoff Zahn | 6-6-80 | Toronto | Mayberry | single | LF | 7 | 2 | 5-0 |
| 11 | Ken Schrom | 6-26-85 | Kansas City | Wilson | single | CF | 3 | 1 | 2-1 |
| 12 | Scott Erickson/Mark Guthrie | 9-24-91 | Chicago-AL | Pasqua | home run | LF | 7 | 1 | 9-2 |
| 13 | Scott Erickson | 7-24-92 (1) | at Boston | Brunansky | single | RF | 2 | 0 | 5-0 |
| 14 | Johan Santana/Joe Nathan | 7-17-04 | at Kansas City | Berroa | double | CF | 2 | 0 | 4-1 |
| 15 | Scott Baker | 8-31-07 (2) | Kansas City | Sweeney | single | CF | 9 | 1 | 5-0 |
| 16 | A. Swarzak/M. Capps/A. Burnett | 5-28-11 | Los Angeles-AL | Bourjos | double | LF | 8 | 1 | 1-0 |
| 17 | Ervin Santana | 4-15-17 | Chicago-AL | Narváez | single | RF | 3 | 1 | 6-0 |
| 18 | Berríos/Rogers/Duffey/Colomé | 4-3-21 | at Milwaukee | Narváez | single | RF | 8 | 1 | 2-0 |
| 19 | Happ/Duffey/Rogers | 4-23-21 | Pittsburgh | Stallings | double | LF | 8 | 1 | 2-0 |
| 20 | Ryan/Thielbar/Duffey | 9-8-21 | at Cleveland | A. Rosario | single | LF | 7 | 1 | 2-0 |
| 21 | Archer/Cotton/Jax/Thornburg | 6-25-22 | Colorado | Cron | single | CF | 2 | 0 | 6-0 |

- OPPONENTS -

NO-HITTERS

| # | PITCHER | DATE | OPPONENT | ON BASE | SCORE |
|---|----------------|---------|-------------------|---------|-------|
| 1 | Catfish Hunter | 5-8-68 | at Oakland | 0 | 0-4 |
| 2 | Vida Blue | 9-21-70 | at Oakland | 1 | 0-6 |
| 3 | Nolan Ryan | 9-28-74 | at California | 8 | 0-4 |
| 4 | David Wells | 5-17-98 | at New York-AL | 0 | 0-4 |
| 5 | Jered Weaver | 5-2-12 | at Los Angeles-AL | 1 | 0-9 |

ONE-HITTERS

| Dick Donovan | # | PITCHER(S) | DATE | OPPONENT | HITTER | HIT | FIELD | INN | OUT | SCORE |
|--|----|---------------------------------|-------------|----------------|-----------|-------------|-------|-----|-----|-------|
| Milt Pappas 9-2-64 Baltimore Versalles Single LF 8 2 0-2 | 1 | Dick Donovan | | Washington | | | | | 1 | |
| Bill Monbouquette | 2 | | | Los Angeles-NL | Versalles | single | | | 1 | |
| 5 Barry Moore 4-30-67 (2) at Washington Tovar single RF 6 2 0-3 6 Dave McNally 5-15-69 Baltimore Tovar single CF 9 1 0-5 7 Mike Cuellar 8-10-69 at Baltimore Tovar single LF 9 0 0-2 8 Dick Bosman 8-13-70 at Washington Tovar bunt single 3B 1 0 0-1 9 Rick Wise 6-14-76 Boston Terrell single 2B 3 1 0-5 10 Jim Palmer 8-10-76 at Baltimore Cubbage single RF 2 2 0-2 11 Bruck Morris 8-21-80 (2) Detroit Wilfong single LF 9 1 0-17 12 Jack Morris 8-21-80 (2) Detroit Wilfong single CF 1 0 0-4 13 Jim Cla | 3 | Milt Pappas | | Baltimore | Versalles | single | LF | 8 | 2 | 0-2 |
| 6 Dave McNally 5-15-69 Baltimore Tovar single CF 9 1 0-5 7 Mike Cuellar 8-10-69 at Baltimore Tovar single LF 9 0 0-2 8 Dick Bosman 8-13-70 at Washington Tovar bunt single 18 1 0 0-1 9 Rick Wise 6-14-76 Boston Terrell single 28 3 1 0-5 10 Jim Palmer 8-10-76 at Baltimore Cubbage single CF 2 0-2 11 Bruce Kison 4-23-80 Calffornia Landreaux double LF 9 1 0-15 12 Jack Morris 8-21-80 (2) Detroit Wilfong single LF 1 1 2-4 13 Paul Spittorff/Rich Gale 10-5-80 at Kansas City Castino single LF 1 1 0-0 1 4 1 | 4 | Bill Monbouquette | 9-6-64 | Boston | Versalles | home run | LF | 6 | 2 | |
| 8 Dick Bosman 8-10-09 at BaitImfore lovar Lovar bunt single LF 9 0 0-2 8 Dick Bosman 8-13-70 at Washington Tovar bunt single 28 3 1 0-5 10 Jim Palmer 8-10-76 at Baltimore Cubbage single 28 3 1 0-5 11 Bruce Kison 4-23-80 California Landreaux double LF 9 1 0-17 12 Jack Morris 8-21-80 (2) Detroit Wilfong single LF 1 1 2-4 13 Paul Spiltorff/Rich Gale 10-5-80 at Kansas City Castino single LF 1 1 2-4 14 Jim Palmer 9-4-82 at Baltimore Gaetti single CF 1 0 0-4 15 Jim Clancy 9-28-82 (1) at Tornto Bush single RF 9 0 -3 16 | 5 | Barry Moore | 4-30-67 (2) | at Washington | | single | RF | 6 | 2 | |
| 8 Dick Bosman 8-10-09 at BaitImfore lovar Lovar bunt single LF 9 0 0-2 8 Dick Bosman 8-13-70 at Washington Tovar bunt single 28 3 1 0-5 10 Jim Palmer 8-10-76 at Baltimore Cubbage single 28 3 1 0-5 11 Bruce Kison 4-23-80 California Landreaux double LF 9 1 0-17 12 Jack Morris 8-21-80 (2) Detroit Wilfong single LF 1 1 2-4 13 Paul Spiltorff/Rich Gale 10-5-80 at Kansas City Castino single LF 1 1 2-4 14 Jim Palmer 9-4-82 at Baltimore Gaetti single CF 1 0 0-4 15 Jim Clancy 9-28-82 (1) at Tornto Bush single RF 9 0 -3 16 | 6 | Dave McNally | 5-15-69 | Baltimore | Tovar | single | CF | 9 | 1 | 0-5 |
| Nick Wise 1-14-76 Boston Iterrell Single RF 2 2 0-2 | / | Mike Cuellar | 8-10-69 | at Baltimore | Tovar | single | LF | 9 | 0 | 0-2 |
| Nick Wise 1-14-76 Boston Iterrell Single RF 2 2 0-2 | 8 | Dick Bosman | | at Washington | Tovar | bunt single | 3B | 1 | 0 | 0-1 |
| Bruce Kison | 9 | Rick Wise | | | Terrell | single | | 3 | 1 | |
| 12 Jack Morris 8-21-80 (2) Detroit Wilfong single LF 1 1 2-4 13 Paul Splittorff/Rich Gale 10-5-80 at Kansas City Castino single CF 1 0 0-4 14 Jim Palmer 9-4-82 at Baltimore Gaetti single CF 5 2 0-3 15 Jim Clancy 9-28-82 (1) at Toronto Bush single RF 9 0 0-3 16 Walt Terrell/Willie Hernández 7-14-85 at Detroit Brunansky double CF 7 2 0-8 17 Danny Darwin 8-19-85 at Detroit Brunansky double CF 7 2 0-8 18 Bobby Witt/Dale Mohorcic 6-26-87 at Texas Smalley home run RF 5 0 1-4 18 Bobby Witt/Dale Mohorcic 6-26-87 at Texas Smalley single CF 2 2 0-1 19 Paul Kilgus 5-21-88 at Texas Gaetti double CF 8 0 0-3 20 Randy Johnson 7-16-98 at Seattle Gates single CF 8 1 0-3 21 Mike Mussina 8-1-00 at Baltimore Coomer single RF 7 2 0-7 22 Freddy García 8-23-05 Chicago-AL Jones home run CF 8 0 1-0 23 Gavin Floyd 5-6-08 at Chicago-AL Mauer double CF 9 1 1-7 24 R. Harden/M. Harrison/D. O'Day/N. Feliz 8-23-10 at Texas Mauer single CF 9 1 0-4 25 Kyle Drabek/Shawn Camp/Mark Rzepczynski 4-2-11 at Toronto Span single LF 6 1 1-5 26 Zach Stewart 9-5-11 (2) Chicago-AL Valencia double RF 8 0 0-4 27 Felix Hernández/Steve Delabar 5-5-12 at Seattle Span single CF 9 1 0-6 29 C. Young/F. Morales/K. Herrera/W. Davis/G. Holland 6-9-15 Kansas City Plouffe triple RF 7 1 0-2 30 Taijuan Walker 7-31-15 Seattle Sanó home run LF 4 0 1-6 32 Jorge López/Mily Peralta 9-8-18 Kansas City Grossman single CF 9 0 1-4 34 Dylan Cease/Joe Kelly/José Ruiz 7-17-22 Chicago-AL Kirilloff single LF 5 0-11 | | | | | Cubbage | single | | 2 | 2 | |
| Paul Splittorff/Rich Gale 10-5-80 at Kansas City Castino single CF 1 0 0-4 | 11 | Bruce Kison | 4-23-80 | California | Landreaux | double | LF | 9 | 1 | 0-17 |
| 14 | | | | | Wilfong | single | | 1 | 1 | |
| 15 Jim Clancy 9-28-82 (1) at Toronto Bush single RF 9 0 0-3 | | | | | | | | | | |
| 16 Walt Terrell/Willie Hernández 7-14-85 at Detroit Brunansky double CF 7 2 0-8 | | Jim Palmer | 9-4-82 | at Baltimore | Gaetti | single | | 5 | 2 | |
| 17 Danny Darwin | | | | | Bush | | | 9 | | |
| Bobby Witt/Dale Mohorcic G-26-87 at Texas Smalley single CF 2 2 0-1 | | Walt Terrell/Willie Hernández | | | | double | | | 2 | |
| Paul Kilgus 5-21-88 at Texas Gaetti double CF 8 0 0-3 | 17 | Danny Darwin | | at Milwaukee | Smalley | home run | | | | 1-4 |
| Randy Johnson | | Bobby Witt/Dale Mohorcic | | | | | | | | |
| Mike Mussina | | Paul Kilgus | | | Gaetti | double | | | 0 | |
| Preddy García R-23-05 | | Randy Johnson | | at Seattle | Gates | single | | 8 | 1 | |
| 23 Gavin Floyd 5-6-08 at Chicago-AL Mauer double CF 9 1 1-7 | | Mike Mussina | | | Coomer | single | | | 2 | |
| 24 R. Harden/M. Harrison/D. O'Day/N. Feliz 8-23-10 at Texas Mauer single CF 9 1 0-4 25 Kyle Drabek/Shawn Camp/Mark Rzepczynski 4-2-11 at Toronto Span single LF 6 1 1-5 26 Zach Stewart 5-5-12 at Seattle Span single RF 4 0 0-7 27 Felix Hernández/Steve Delabar 5-5-12 at Seattle Span single RF 4 0 0-7 28 Ariba Sánchez 5-24-13 at Detroit Mauer single CF 9 1 0-6 29 C. Young/F. Morales/K. Herrera/W. Davis/G. Holland 6-9-15 Kansas City Plouffe triple RF 7 1 0-2 30 Taijuan Walker 7-31-15 Seattle Sanó home run LF 4 0 1-6 31 Corey (Ruber 8-14-15 Ceteveland Mauer home run LF 4 | | | | Chicago-AL | | | | | 0 | |
| 25 Kyle Drabek/Shawn Camp/Mark Rzepczynski 4-2-11 at Toronto Span single LF 6 1 1-5 26 Zach Stewart 9-5-11 (2) Chicago-AL Valencia double RF 8 0 0-7 27 Felix Hernández/Steve Delabar 5-5-12 at Seattle Span single RF 4 0 0-7 28 Aníbal Sánchez 5-24-13 at Detroit Mauer single CF 9 1 0-6 29 C. Young/F. Morales/K. Herrera/W. Davis/G. Holland 6-9-15 Kansas City Plouffe triple RF 7 1 0-2 30 Taijuan Walker 8-14-15 Seattle Sanó home run LF 4 0 1-6 31 Corey Kluber 8-14-15 Cleveland Mauer home run RF 4 0 1-6 32 Jorge López/Wily Peralta 9-8-18 Kansas City Grossman single CF 9 | | | | | Mauer | double | | 9 | 1 | 1-7 |
| Z6 Zach Stewart Jen Zach Stewart 9-5-11 (2) Chicago-AL Chicago-AL Chicago-AL Valencia Valencia double RF 8 0 0-4 27 Félix Hernández/Steve Delabar 5-5-12 at Seattle Span single CF 9 1 0-6 28 Anibal Sánchez 5-24-13 at Detroit Mauer single CF 9 1 0-6 29 C. Young/F. Morales/K. Herrera/W. Davis/G. Holland 6-9-15 Kansas City Plouffe triple RF 7 1 0-2 30 Taijuan Walker 7-31-15 Seattle Sanó home run LF 4 0 1-6 31 Corey Kluber 8-14-15 Cleveland Mauer home run RF 4 0 1-6 32 Jorge López/Wily Peralta 9-8-18 Kansas City Grossman single CF 9 0 1-4 33 Clayton Kershaw/Alex Vesia/Justin Bruhl 4-13-22 Los Angeles-NL Sánchez single RF 8 1 0-7 <t< td=""><td></td><td></td><td></td><td></td><td></td><td></td><td></td><td>9</td><td>1</td><td></td></t<> | | | | | | | | 9 | 1 | |
| 27 Félix Hernández/Steve Delabar 5-5-12 at Seattle Span single RF 4 0 0-7 28 Anibal Sánchez 5-24-13 at Detroit Mauer single CF 9 1 0-6 29 C. Young/F. Morales/K. Herrera/W. Davis/G. Holland 6-9-15 Kansas City Plouffe triple RF 7 1 0-2 30 Tajujaun Walker 7-31-15 Seattle Sanó home run LF 4 0 1-6 31 Corey Kluber 8-14-15 Cleveland Mauer home run RF 4 0 1-6 32 Jorge López/Willy Peralta 9-8-18 Kansas City Grossman single CF 9 0 1-4 33 Clayton Kershaw/Mex Vesia/Justin Bruhl 4-13-22 Los Angeles-NL Sánchez single RF 8 1 0-7 34 Dylan Cease/Joe Kelly/José Ruiz 7-17-22 Chicago-AL Kirilloff single LF | | | | at Toronto | Span | single | | | 1 | |
| 28 Aníbal Sánchez 5-24-13 at Detroit Mauer single CF 9 1 0-6 29 C. Young/F. Morales/K. Herrera/W. Davis/G. Holland 6-9-15 Kansas City Plouffe triple RF 7 1 0-2 30 Taijuan Walker 7-31-15 Seattle Sanó home run LF 4 0 1-6 31 Corey Kluber 8-14-15 Cleveland Mauer home run RF 4 0 1-6 32 Jorge López/Willy Peralta 9-8-18 Kansas City Grossman single CF 9 0 1-4 33 Clayton Kershaw/Alex Vesia/Justin Bruhl 4-13-22 Los Angeles-NL Sánchez single RF 8 1 0-7 34 Dylan Cease/Joe Kelly/José Ruiz 7-17-22 Chicago-AL Kirilloff single LF 5 1 0-11 | | | | | | double | | 8 | 0 | |
| 29 C. Young/F. Morales/K. Herrera/W. Davis/G. Holland 6-9-15 Kansas City Plouffe triple RF 7 1 0-2 | | | | | Span | single | | | 0 | |
| 30 Taijuan Walker 7-31-15 Seattle Sanó home run LF 4 0 1-6 31 Corey Kluber 8-14-15 Cleveland Mauer home run RF 4 0 1-6 32 Jorge López/Wily Peralta 9-8-18 Kansas City Grossman single CF 9 0 1-4 33 Clayton Kershaw/Alex Vesia/Justin Bruhl 4-13-22 Los Angeles-NL Sánchez single RF 8 1 0-7 34 Dylan Cease/Joe Kelly/José Ruiz 7-17-22 Chicago-AL Kirilloff single LF 5 1 0-11 | | | | at Detroit | | single | | 9 | 1 | 0-6 |
| Solution | | | | | | triple | | 7 | 1 | |
| 32 Jorge López/Mily Peralta 9-8-18 Kansas City Grossman single CF 9 0 1-4 33 Clayton Kershaw/Alex Vesia/Justin Bruhl 4-13-22 Los Angeles-NL Sánchez single RF 8 1 0-7 34 Dylan Cease/Joe Kelly/José Ruiz 7-17-22 Chicago-AL Kirilloff single LF 5 1 0-11 | | | | | | home run | | | | |
| 33 Clayton Kershaw/Alex Vesia/Justin Bruhl 4-13-22 Los Angeles-NL Sánchez single RF 8 1 0-7 34 Dylan Cease/Joe Kelly/José Ruiz 7-17-22 Chicago-AL Kirilloff single LF 5 1 0-11 | | | | Cleveland | Mauer | | | | | |
| 34 Dylan Cease/Joe Kelly/José Ruiz 7-17-22 Chicago-AL Kirilloff single LF 5 1 0-11 | | | | | | | | | 0 | |
| | | | | | | | | 8 | 1 | |
| _35 | 34 | Dylan Cease/Joe Kelly/José Ruiz | | Chicago-AL | Kirilloff | single | | | 1 | 0-11 |
| | 35 | Dylan Cease | 9-3-22 | at Chicago-AL | Arraez | single | RF | 9 | 2 | 0-13 |

PITCHING DATA - BACK-TO-BACK SHUTOUTS

| PITCHER | DATE | OPPONENT | SCORE | HIT | LOSING PITCHER |
|----------------|---------|----------------|-------|-----|-----------------|
| Camilo Pascual | 5-15-61 | at Chicago-AL | 5-0 | 4 | Cal McLish |
| | 5-20-61 | Kansas City | 2-0 | 5 | Joe Nuxhall |
| Camilo Pascual | 8-23-61 | at Chicago-AL | 4-0 | 2 | Cal McLish |
| | 8-29-61 | New York-AL | 3-0 | 4 | Ralph Terry |
| Camilo Pascual | 9-17-61 | at Cleveland | 5-0 | 8 | Jim Perry |
| | 9-23-61 | Washington | 10-0 | 2 | Pete Burnside |
| Camilo Pascual | 6-26-62 | at New York-AL | 5-0 | 9 | Rollie Sheldon |
| | 7-1-62 | at Washington | 9-0 | 5 | Ray Rippelmeyer |
| Mudcat Grant | 8-6-66 | at Kansas City | 5-0 | 4 | Lew Krausse |
| | 8-10-66 | at California | 2-0 | 8 | Clyde Wright |
| Jim Kaat | 8-23-66 | at Washington | 7-0 | 5 | Pete Richert |
| | 8-27-66 | at Chicago-AL | 1-0 | 3 | Gary Peters |
| Dean Chance | 5-11-67 | Kansas City | 8-0 | 1 | Jim Hunter |
| | 5-16-67 | at Chicago-AL | 1-0 | 5 | John Buzhardt |
| Jim Merritt | 5-26-67 | at Kansas City | 5-0 | 5 | Jim Nash |
| | 5-30-67 | at New York-AL | 3-0 | 2 | Fritz Peterson |
| Jim Perry | 8-10-67 | Washington | 5-0 | 5 | Barry Moore |
| | 8-15-67 | at California | 4-0 | 6 | Curt Simmons |
| Dean Chance | 6-19-68 | Washington | 4-0 | 3 | Joe Coleman |
| | 6-24-68 | at Chicago-AL | 1-0 | 3 | Bob Priddy |
| Bert Blyleven | 4-7-71 | Milwaukee | 4-0 | 4 | Lew Krausse |
| * | 4-12-71 | at Kansas City | 2-0 | 3 | Dick Drago |
| Dick Woodson | 8-1-72 | at Texas | 3-0 | 3 | Pete Broberg |
| | 8-5-72 | Oakland | 4-0 | 5 | Vida Blue |
| Bert Blyleven | 5-24-73 | Kansas City | 2-0 | 1 | Dick Drago |
| • | 5-29-73 | at Milwaukee | 1-0 | 6 | Jim Slaton |
| Bert Blyleven | 6-16-73 | at Detroit | 5-0 | 4 | Joe Coleman |
| * | 6-21-73 | California | 1-0 | 8 | Clyde Wright |
| Joe Decker | 8-24-73 | Milwaukee | 3-0 | 4 | Skip Lockwood |
| | 8-28-73 | at Detroit | 5-0 | 5 | Mickey Lolich |
| Jim Hughes | 5-14-75 | Cleveland | 3-0 | 4 | Gaylord Perry |
| · · | 5-18-75 | Milwaukee | 6-0 | 4 | Ed Sprague |
| Dave Goltz | 8-31-76 | Milwaukee | 4-0 | 2 | Bill Travers |
| | 9-9-76 | at Texas | 6-0 | 3 | Jim Umbarger |
| Frank Viola | 5-1-88 | at Boston | 2-0 | 5 | Jeff Sellers |
| | 5-6-88 | Boston | 5-0 | 7 | Jeff Sellers |
| Scott Erickson | 4-26-91 | Seattle | 6-0 | 5 | Randy Johnson |
| | 5-1-91 | Boston | 1-0 | 2 | Jeff Gray |

| | | 5-1-91 | E | Boston | 1-0 | | 2 | Jeff Gray |
|------|-----------|------------|-------|---------------|------------|-------|--------------|-----------|
| | TWIN | S PITCHERS | TO RE | ACH 200.0 | INNINGS PI | TCHED | BY SEA | SON |
| YEAR | PITCHER | IP . | YEAR | PITCHER | IP . | YEAR | PITCHER | IP |
| 1961 | Ramos | 264.1 | 1977 | Goltz | 303.0 | 1997 | Radke | 239.2 |
| | Pascual | 252.1 | | Thormodsgard | | 1998 | | 213.2 |
| | Kralick | | 1978 | R. Erickson | | 1999 | | 218.2 |
| | Kaat | | | Zahn | | | | 206.1 |
| 1962 | Kaat | | | Goltz | | 2000 | | 226.2 |
| 1002 | Pascual | | 1979 | Koosman | | 2000 | | 200.0 |
| | Kralick | | 20.0 | Goltz | | 2001 | | 233.2 |
| 1963 | Pascual | | 1980 | Koosman | | 2001 | | 226.0 |
| 1300 | Stigman | | 1300 | Zahn | | | | 220.2 |
| 1964 | Pascual | | 1981 | _ | | 2002 | | |
| 1304 | Kaat | | 1982 | B. Castillo | 218.2 | 2002 | Radko | 212.1 |
| 1965 | Grant | | 1302 | Havens | | 2003 | | 201.0 |
| 1303 | Kaat | | 1983 | Viola | | 2004 | | 228.0 |
| 1966 | Kaat | | 1984 | Viola | | 2004 | | 219.2 |
| 1300 | Grant | | 1304 | Smithson | | | | 203.0 |
| 1967 | Chance | | | Butcher | | 2005 | | 231.2 |
| 1307 | Kaat | | 1985 | Smithson | | 2003 | | 200.2 |
| | Merritt | | 1300 | Viola | | 2006 | | 233.2 |
| | Boswell | | | Butcher | | 2000 | | 219.0 |
| 1968 | Chance | | 1986 | Blyleven | | 2007 | | 219.0 |
| 1900 | Merritt | | 1900 | Viola | | 2008 | 311Va | 202.0 |
| | | | 1987 | | | 2008 | Distribution | 005.0 |
| 1969 | Kaat | | 1987 | Blyleven | | 2009 | | 205.2 |
| 1969 | Perry | | 1988 | Viola | | 2010 | | 200.0 |
| | Boswell | | 1988 | Viola | | | | 221.0 |
| 1070 | Kaat | | | Blyleven | | 2011 | | 222.0 |
| 1970 | Perry | | 1000 | Anderson | 202.1 | 2012 | _ | |
| 4074 | Kaat | | 1989 | _ | | 2013 | | |
| 1971 | Blyleven | | 1990 | . | | 2014 | P. Hughes | 209.2 |
| | Perry | | 1991 | Morris | | 2015 | _ | |
| 4000 | Kaat | | | Tapani | | 2016 | | |
| 1972 | Blyleven | | | S. Erickson | | 2017 | E. Santana | 211.1 |
| | Woodson | | 1992 | Smiley | | 2018 | | |
| | Perry | | | Tapani | | 2019 | Berríos | 200.1 |
| 1973 | Blyleven | | | S. Erickson | | 2020 | _ | |
| 1974 | Blyleven | | 1993 | Tapani | | 2021 | _ | |
| l | Decker | | | S. Erickson | 218.2 | 2022 | _ | |
| 1975 | Blyleven | | 1994 | _ | | | | |
| l | J. Hughes | | 1995 | _ | | | | |
| 1 | Goltz | | 1996 | Radke | | | | |
| 1976 | Goltz | 249.1 | | F. Rodriguez | 206.2 | | | |

PITCHING DATA - CONSECUTIVE SHUTOUTS

| | FIIUNING | JUAIA - | | EGGIIAE | ЭПО | 10019 | |
|------------------|------------------------|-----------------------|---------------------------|-------------------|------------------------|----------------------|-------|
| | | | BY TWIN | - | | | |
| DATE | OPPONENT SCO | | OPPONENT | SCORE | DATE | OPPONENT | |
| 8-23-61 | at Chicago4 | | | 1-0 | 7-5-04 | Kansas City | |
| 8-24-61 | at Chicago3 | -0 5-30-73 | at Milwaukee | 4-0 | 7-6-04 | Kansas City | |
| 8-26-62 | Kansas City1 | -0 6-28-73 | at Texas | 4-0 | 7-7-04 | Kansas City | 12-0 |
| 8-28-62 | at Chicago2 | | | 4-0 | 9-2-04 | Texas | 2-0 |
| 6-4-63 | at Kansas City5 | -0 8-9-75 | at Datrait | 1-0 | 9-3-04 | Kansas City | 2-0 |
| 6-5-63 | at Kansas City4 | | | 4-0 | 4-11-08 | at Kansas City | 5.0 |
| | • | | | | 4-11-08 | at Kansas City | |
| 7-24-63 | at Cleveland9 | | | 3-0 | | - | |
| 7-24-63 | at Cleveland5 | -0 9-25-76 | California | 6-0 | 7-21-10 | Cleveland | |
| 5-30-65 | at Washington6 | -0 9-7-81 | Toronto | 4-0 | 7-22-10 | at Baltimore | 5-0 |
| 5-31-65 | at Baltimore6 | -0 9-8-81 | Toronto | 1-0 | 7-31-10 | Seattle | 4-0 |
| 7-5-65 | Boston2 | -0 9-28-83 | Toyas | 3-0 | 8-1-10 | Seattle | 4-0 |
| 7-6-65 | Boston9 | | | 2-0 | 6-2-13 | Seattle | 10-0 |
| | | | | | 6-4-13 | at Kansas City | |
| 6-24-68 | at Chicago1 | | | 1-0 | | - | |
| 6-27-68 | at Baltimore2 | -0 9-16-84 | | 2-0 | 5-6-19 5-7-19 | at Torontoat Toronto | |
| 4-11-71 | at Chicago6 | -0 6-26-88 | at Oakland | 11-0 | 3-7-13 | | |
| 4-12-71 | at Kansas City2 | | at Oakland | 5-0 | 9-7-21 | at Cleveland | |
| 9-13-71 | at California1 | -0 6-21-92 | Spattle | 5-0 | 9-8-21 | at Cleveland | 3-0 |
| 9-15-71 | at Milwaukee1 | | | 2-0 | 8-16-22 | Kansas City | 9-0 |
| | | 1 | | | 8-17-22 | Kansas City | |
| 9-6-72 | at Texas2 | | | 5-0 | | , | |
| 9-7-72 | at Texas4 | -0 5-9-03 | Boston | 5-0 | | | |
| | | | | | | | |
| DATE | ODDONENT COO | DE DATE | OF TWIN | | DATE | OPPONENT | SCORE |
| DATE 5-21-61 | OPPONENT SCO Cleveland | | OPPONENT of Colifornia | SCORE 0-4 | DATE 6-21-96 | at Detroit | 000= |
| 5-21-61 | Cleveland | | | 0-4 | 6-22-96 | at Detroit | |
| 3-21-01 | | | | | 0-22-30 | | |
| 8-10-62 | at Los Angeles | | | 0-2 | 5-10-98 | New York | |
| 8-11-62 | at Los Angeles(|)-3 7-20-78 | New York | 0-4 | 5-11-98 | Baltimore | 0-4 |
| 9-10-62 | Los Angeles |)-5 9-6-78 | Chicago | 0-1 | 9-7-99 | Baltimore | 0.5 |
| 9-11-62 | Los Angeles | | | 0-3 | 9-8-99 | Baltimore | |
| | 9 | 9-9-78 | | 0-3 | | | |
| 4-21-63 | at Chicago |)-8 | | | 9-7-02 | Oakland | |
| 4-23-63 | at Chicago | | | 0-1 | 9-8-02 | Oakland | 0-6 |
| 9-25-64 | at Los Angeles | 9-19-79 | at Chicago | 0-6 | 9-5-11 | Chicago | 0-4 |
| 9-26-64 | at Los Angeles | | at Milwaukee | 0-5 | 9-6-11 | Chicago | |
| | _ | 5-24-80 | | 0-4 | | - | |
| 5-3-68 | at Cleveland | | | | 5-1-12 | at Los Angeles | |
| 5-4-68 | at Cleveland | | | 0-3 | 5-2-12 | at Los Angeles | 0-9 |
| 8-26-68 | at Washington | 4-12-81 | Uakland | 0-1 | 9-13-13 | Tampa Bay | 0-3 |
| 8-27-68 | at Washington | | at Detroit | 0-3 | 9-14-13 | Tampa Bay | |
| | | 8-19-81 | at Detroit | 0-4 | | | |
| 9-11-68 | Cleveland | | D 111 | 0.1 | 4-6-15 | at Detroit | |
| 9-13-68 | at Boston | 9-2-83 9-3-83 | | 0-1 | 4-8-15 | at Detroit | 0-11 |
| 5-15-69 | Baltimore |)-5 | baitiiiiore | | 4-20-21 (1 |) at Oakland | 0-7 |
| 5-17-69 | Detroit | | at Boston | 0-9 | |) at Oakland | |
| 7 4 70 | at Dantas (| 9-8-86 | at Kansas City. | 0-5 | F 21 00 /0 | N -4 D-4'4 | 0.4 |
| 7-4-72 7-5-72 | at Boston |)-2)-2 8-5-90 | at Spattle | 0-4 | 5-31-22 (2 6-1-22 | at Detroitat Detroit | U-4 |
| 1-3-12 | | 8-6-90 | | 0-6 | 0-1-22 | at Detroit | 0-3 |
| 8-27-72 | Detroit |)-1 4-29-93 | | 0-11 | | | |
| 8-28-72 | Baltimore |)-2 4-30-93 | | 0-8 | | | |
| 7-8-73 | New York | 7 | | | | | |
| 7-8-73 | Boston | | | 0-1 | | | |
| 7 3 73 | D03(011 | 8-2-94 | Baitimore | 0-10 | | | |
| | | | | | | | |
| | | | COMPLETE-G | AME SHUTOUTS - | | | |
| PITCHER | # | PITCHER | # | PITCHER | # | PITCHER | # |
| | 29 | Mays | | Butcher | | Hughes, J | |
| | 23 | Merritt Tapani | | Corbin Koosman | | Krueger Morris | |
| | 17 | Smithson | | Lohse | | Reed | |
| | 11 | Woodson | | Pavano | | Silva | |
| Goltz | 11 | Decker | 4 | Ramos | | Slowey | |
| | 10 | Kralick | | Robertson | | Smiley | 2 |
| | 10 | Milton | | Singer | | Stange | |
| | 10 | Santana, E | | Baker | | Tewksbury | |
| | S7 | Santana, J Stigman | | Duensing Hall | | 25 pitchers TOTAL | |
| | | Anderson | | Havens | | 101AL | 203 |

TWINS ALL-TIME ROSTER - 1961-2022

| PLAYER | SEASONS | PLAYER | SEASONS |
|---|-----------------------|---|----------------------|
| A | | BRIGGS, John, of | |
| ARAD Fernando n | 2016 | BRITO, Bernardo, of BROWN, Darrell, of | 1992-93, 95 |
| ABBOTT Paul n | 1990-92 | BROWN, Jarvis, of | 1983-84 |
| ABERNATHY, Brent, 2b ACHTER, A.J., p | 2005 | BROWN, Mark, p *BRUCKBAUER, Fred, p | |
| ΔDΔMS Δustin n | 2019 | *BRUCKBAUER, Fred, p | 1961 |
| ADAMS, Glenn, of. ADAMS, Mike, of ADRIANZA, Ehire, if | 1977-81 | BRUETT, J.T., of BRUMMETT, Greg, p | 1992-93 |
| ADAMS, Mike, of | 1972-73 | BRUNANSKY, Tom, of | 1982-88 |
| | | BRYE, Steve, of | 1970-76 |
| AGUILERA, Rick, p. ALBERS, Andrew, p. *ALBURY, Vic, p. | 1989-95. 96-99 | BUCHANAN, Brian, of *BULLING, Terry "Bud", c BULLOCK, Eric, of | 2000-02 |
| ALBERS, Andrew, p | 2013, 16, '21 | BULLOCK, Eric. of | 1988 |
| *ALBURY, Vic, p ALCALA, Jorge, p | 1973-76 | RIINDY Dylan n | 2022 |
| ALDRED. Scott. n | 1996-97 | BURGMEIÉR, Tom, p BURNETT, Alex, p | 1974-77 |
| ALDRED, Scott, p ALLEN, Bernie, 2b ALLEN, Chad, of | 1962-66 | BURROUGHS, Sean, if | 2010-12 |
| ALLEN, Chad, of* *ALLISON. Bob. of | 1999-01 | BURROWS, Beau, p | |
| *ALTOBELLI, Joe, 1b | 1961 | BURTON, Jared, p | 2012-14 |
| ALYEA. Brant. of | | BURTT, Dennis, p BUSCHER, Brian, 3b | 2007-09 |
| ANDERSON, Allan, p | 1986-91 | BUSENITZ Alan. n. | |
| ANDERSON, Shaun, pARCHER, Chris, p | 2022 | BUSH, Randy, of BUTCHER, John, p | 1982-93 |
| ARCIA, Oswaldo, of | 2013-16 | RIITERA Drew c | 2010-13 |
| ARCIA, Óswaldo, of ARDOIN, Danny, c ARRAEZ, Luis, if | 2000 | BUTERA, Sal, c | 1980-82, 87 |
| ARRAEZ, Luis, it ARRIGO, Gerry, p | 2019-22 1961-6# | BUTERA, Sal, c BUTLER, Bill, p BUXTON, Byron, of | 1974-75, 77 |
| ARROYO, Fernando, p | 1980-82 | BUXIUN, BYRON, OT | 2015— |
| ARROYO, Fernando, p | 2018-21 | r | |
| ATHERTON, Keith, p AUSTIN, Tyler, 1b | 1986-88 | C. C | |
| AVILA, Alex, c | 2010-19 | CABRERA, Orlando, ss CALI, Carmen, p | |
| AYALA, Luis, p | 2009 | *CAMPBELL, Bill, p | 1973-76 |
| _ | | CAMPBELL Kevin n | 1994-95 |
| В | | CAMPISI, Sal, p CANDELARIA, John, p | 1000 |
| BACKMAN, Wally, 2b | 1989 | CANIZARO, Jay, 2b | 2000-02 |
| BACSIK, Mike, p | | CANIZARO, Jay, 2b. CANO, YENNIER, p. CAPPS, Matt, p. | 2022 |
| BAILEY, Homer, p BAKER, Chuck, ss | 2020 | CAPPS, Matt, p CARDENAS, Leo. ss | 2010-12 |
| BAKER, Chuck, ss BAKER, Doug, ss | 1988-90 | CAREW, Rod, 1b | |
| BAKER Scott n | 2005-12 | CARITON, Steve, p. | 1987-88 |
| BALDWIN, James, p | 2001 03-05 | CARRASCO, Héctor, p | 1998-2000, 01 |
| DAINE, EUUIE, D | | CARROLL Jamey if | 2012-13 |
| *BANKS, George, 3b | 1962-64 | CARRITHERS, Don, p. CARROLL, Jamey, if CARSON, Matt, of CASIAN, Larry, p. | 2012 |
| BANKS, Willie, p | 1991-93 | CASIAN, Larry, p | 1990-94 |
| BAPTIST, Travis, p BARBER, Steve, p | 1970-71 | CASILLÁ, Alexí, if*CASTILLO Robby n | 1982-84 |
| RARNES Charlie n | 2021 | *CASTILLO, Bobby, p *CASTILLO, Carmelo, of | 1989-91 |
| BARNES, John, of BARRACLOUGH, Kyle, p | 2000-01 | CASTILLO, Luis, 2b | 2006-07 |
| RARIIFII Iaenn ee | 2004-07 14 | CASTINO, John, 2b CASTRO, Jason, c | 19/9-84 |
| BASS, Brian, p | 2008 | CASTRO, Juan, ss | 2005-06 |
| BASS, Randy, 1b | 19// | CAVE, Jake, of | 2018-22 |
| BATISTA, Tony, 3b *BATTEY, Earl, c | 1961-67 | CELESTINO, Gilberto, of CENTENO, Juan, c | ZUZI — |
| *BAYLOR, Don, of | 1987 | *CHANCE. Dean. p | |
| BEANE, Billy, of BECKER, Rich, of | 1986-8/ | *CHANCE, Dean, p. CHARGOIS, JT, p. CHILES, Rich, of | 2016 |
| BECKHAM, Tim. inf | 2022 | CHILES, RICH, of CHRISTENSEN, John, of | 19//-/8 |
| *BECQUER, Julio, 1b | 1961, 63 | CIMINO. Pete. p | |
| BEDROSIAN, Steve, p | 1991 | CIMINO, Pete, p CIRILLO, Jeff, 3b-1b | 2007 |
| BEIMEL Joe, p. BELISLE, Matt, p. BENNETT, Erik, p. | 2017-18 | CLARK, Howie, if CLARK, Jerald, of | 2008 |
| BENNETT, Erik, p | 1996 | CLADK Don 2h | 1066 60 |
| BENSON, Ide. of | | CLIPPARD, Tyler, p. COLABELLO, Chris, 1b. COLBRUNN, Greg, 1b. | 2020 |
| BERENGUER, Juan, p BERESFORD, James, if | 1987-90 | COLABELLO, Chris, 1b | 2013-14 |
| BERGMAN, Sean, p | | COLE Alex of | 1997_95 |
| BERGMAN, Sean, p | 2013-15 | COLE, Alex, of *COLLUM, Jackie, p | |
| BERRÍOS, José, p *BERTOIA, Reno, 3b | 2016-21 | COLOME Alex n | 2021 |
| BEST, Karl, p | 1988 | COLÓN, Bartolo, p. COMSTOCK, Keith, p. CONDREY, Clay, p. | 2017 198 <i>1</i> |
| BEST, Karl, p BETHEA, Bill, 2b BITHGER, Jeff, p BLACKBURN, Nick, p | | CONDREY, Clay, p | 2010 |
| BITTIGER, JETT, P | 198/ 2007_12 | *CONSOLO, Billy, ss Contreras, Mark, of | |
| | | COOK Mike n | 2022 |
| BLANCO, HERRY, COSEY, SU BLANCO, HERRY, C BLANKENHORN, Travis, if *BLOOMFIELD, Bud, 2b BLYLEVEN, Bert, p. ***POND, Malber, "Malber", of | 2004 | COOK, Mike, p COOMER, Ron, 1b/3b | 1985 |
| BLANKENHUKN, Iravis, it* *BLOOMFIELD Rud 2b | 2020-21 | COOPER Don n | 1981-82 |
| BLYLEVEN, Bert, p | 1970-76. 85-88 | CORBETT, Doug, p | 1980-82 |
| *BOND, Walter "Walt", of BONIKOWSKI, Joe, p | | CORBIN, Ray, p | |
| BONIKOWSKI, Joe, p BONSER, Boof, p | | CORDOVA. Marty. of | 1995-99 |
| *BOOKER, Greg. p | 1989 | CORREIA, Carlos, ss | 2022— |
| BOONF, Bret. 2h | | COTTON, Jharel, p | |
| BOSHERS, Buddy, p BOYER, Blaine, rhp | 2016-17 | COTTS, Neal, p | |
| BORDERS. Pat. c | 2004 | COULOMBE, Danny, p CRAIN, Jesse, p | 2020-22 |
| BORGMANN, Glenn, c | 1972-79 | CREDE, Joe. 3b | 2004-10 |
| BORIS, Paul, p*BOSTOCK, Lyman, of | 1982 | CREDE, Joe, 3b | 2000-02 |
| *BOSTOCK, Lyman, of *BOSWELL, Dave, p | 19/5-// 1964_70 | *CRIDER. Jerry. p | |
| BOURQUE, Pat. 1b | 1974 | CRON, C.J., if | 2019_21 |
| BOWEN, Rob, c | 2003-04 | CUBBAGE, Mike, 3b | 1976-80 |
| BOWERS, Shane, p BOWYER. Travis, p | | CUDDYER, Michael, if-of | 2001-11 |
| BRANDON, Darrell "Bucky", p | 1969 | CUMMINGS, Midre, of* *CUETO, Bert, p | 1999-2000 |
| BRAUN. Steve. of | 1971-76 | CURTISS, John, p | 2017-18 |
| BREDE, Brent, of BRESLOW. Craig. D. | 1996-97 2008-00 17 | • | |
| *BRETT. Ken. p | | | |

TWINS ALL-TIME ROSTER - 1961-2022

| PLAYER | SEASONS |
|--|--------------------------|
| П | |
| DAILEY, Bill, p DARNELL, Logan, p DARWIN, Bob, of | 1963-64 |
| DARWIN, Bob, of | 1972-75 |
| DAVIDSON, Cleatus, 2b | 1999 |
| DARWIN, Bob, of DAVID, Andre, of DAVIDSON, Cleatus, 2b. DAVIDSON, Mark, of DAVIS, Austin, p DAVIS, Chili, dh DAVIS, Ron, p DE UNIC, Chase, p. DE VRIES, Cole, p DERMES, cole, p | 2022 |
| DAVIS, Ron, p | 1982-86 |
| DE VRIES, Cole, p | 2012-13 |
| *DECKER, Joe, p | 1973-76 |
| DE VRIES, Cole, p DEAN Pat, p *DECKER, Ibe, p *DECKER, Ibe, p DELANEY, Rob, p DELANEY, Rob, p DEMNSEY, Rick, c DEPAULA, Julio, p DESAHAES, Jim, p DIAMOND, Scott, p DICKEY, R.A., p DIOKEE, R.A., p DOBABK, Randy, p DONALDSON, Josh, 3b DOMMIT, Syan, c | 2010 |
| Depaula, Julio, p | 2007 1993, 94 |
| DIAMOND, Scott, p | 2011-13 |
| DINKELMAN, Brian, if-of DOBBEK, Dan, of | 2011 |
| DOBNAK, Randy, p | 2019 — 2020-21 |
| DONALDSON, Josh, 36 DOUMIT, Ryan, c *DONOHUE, Jim, p DOTTER, Gary, p DOZIER, Brian, if DRAKE, Oliver, p DRUMMOND, Tim, p DUENSING, Brian, p, DIEFEY, Tider, p | 2012-13 |
| DOTTER, Gary, p | 1961, 63-64 2012-18 |
| DRAKE, Oliver, p DRUMMOND, Tim, p | 2018 1989-90 |
| DUFFEY, Tyler, p | 2009-15 |
| DUKE, Zach, p DUMATRAIT, Phil, p | 2018 |
| DUNN, Steve, 1b | 1994-95 2022 — |
| DUENSING, Brian, p. DUFFEY, Pijer, p. DUKE, Zach, p. DUMATRAIT, Phil p. DUNN, Steve, Ib. DURAN, Moan, p. DURBIN, J.D., p. DURBIN, J.D., p. DURANT, Mike, c. DUVALL, Mike, p. DWYER, Jim, of. DYFER Mike, p. | 2004 |
| DUYALL, Mike, p | 2001 1988-89, 90 |
| DYER, Mike, p DYSON, Sam, p | 1989 |
| F | |
| EADES, Ryan, p | 2019 |
| EDWARDS, Dave, of | 1991-92 |
| EPUES, Nyali, p. EPURN, Tom p. EPURNDS, Dave, of ERSENREICH, Jim, of ERNGL, Dave, c. ERNS, Dietrich, p. | 1982-84 |
| ERICKSON, Roger, p. | 1978-82 |
| ENNS, DEPTICH, D ERICKSON, Roger, D ERICKSON, Scott, D ESCOBAR, Eduardo, if ESPINOZA, Álvaro, ss. | 2012-18 |
| FUFFINIA. FRANK. D. | 1985 |
| EVERETT, Adam, ss EYRE, Willie, p | 2006 |
| F | |
| FAEDO, Lenny, ss | 1980-84 1979-82 |
| FAEUD, LENNY, SS. FELTON, Ferry, p. FERRER, Sergio, ss. FETTERS, Mike, p. FIELD, Johnny, of FIELD, Johnny, of FIEN, Casey, p. | 1974-75 |
| FIELD, Johnny, of | 2018 |
| FIEN, OASEY, ID FIEE, Dan, p. FILSON, Pete, p. FIORE, Tony, p. *FISCHER, Bill, p | 1973-74 |
| FIORE, Tony, p*FISCHER, Bill, p* | 2001-03 |
| FLORES, Randy, p. FLORIMON, Pedro, if FONTENOT, Ray, p. | 2010 2012-14 |
| | |
| FORD, Jean, vi. FORD, Lew, dr. *FORNILES, Mike, p. FORSYIHE, Logan, if. FOSNOW, Jerry, p. | 2003-07 1963 |
| FORSYTHE, Logan, it | 2018 |
| FOX, Mat, p. FRAZIER, George, p. FREDERICK, Kevin, p. | 2010 |
| FRYER, Eric, c | 2013-15 |
| FUENTËS, Brian, p | 2010 |
| FULMER, Michael, p. FULTZ, Aaron, p. FUNDERBURK, Mark, of | 2022 |
| FUNDERDUKK, MARK, 0T | 1981, 85 |
| GABINO, Armando, p | 2000 |
| GABTH, Gary, 3b GAGNE, Greg, ss | 1981-90 |
| GANT, John, p | 2021 |
| GARCES, Rich, p. | 1990, 93 |
| GARCES, Rich, p. GARCIA, Edgar, p. GARCIA, Edgar, p. GARCIA, Edgar, p. GARCIA, Billy, 2b. | 2021 |
| GAKLIGN, NYIE, OT | 2021 — |

| ARZA, Watt, D | 2006-0 |
|--|--|
| GARZA JR., Ralph, p | 202 |
| GASSNER, Dave, p | 200 |
| GATES, Brent, 2b/3b | 1998-9 |
| EARRIN, Cory, p | 202 |
| EBHARD, Bob, p | 19/1-/ |
| iEE, UIIION, P | 201 |
| NDCON K-1- | 202 |
| DIBSUN, Nyle, p | ZU13-1 |
| MEL, FAUI, P | 2017 1 |
| MINENEZ, UTITIS, C | ZU17-1 |
| DEADUEN, Dall, Ul | 202 |
| OUT7 Dava a | 1072 7 |
| OMET Carine of | 2008-0 |
| OMEZ, Garios, G | 200 |
| OMEZ, UIII3, II | 1974-7 |
| GÓMEZ Ruhén n | 196 |
| SONSALVES Stenhen n | 201 |
| ONZÁLEZ Chi Chi n | 202 |
| ONZÁLEZ Germán n | 1988-8 |
| SONZALEZ, German, p | 2019-2 |
| SOODRIIM Niko if | 201 |
| SOODWIN Danny 1h | 1979_8 |
| CORDON Nick if/of | 2021_ |
| CORINSKI Rob of | 197 |
| SORYI John 2h | 1962-6 |
| SOZZO Mauro n | 199 |
| SRAHAM Dan dh | 197 |
| LAYER ANT. D. | 2015-1 |
| RANGER Wayne n | 197 |
| GRANITE, Zack, of | 201 |
| GRANT, Jim "Mudcat", p | 1964-6 |
| RATEROL Brusdar, p. | 201 |
| RATEROL Juan. c | 201 |
| SRAY leff n | 201 |
| RAY. Sonny. n | 2022— |
| GRFFN, Lenny, of | 1961-6 |
| REISINGER Seth n | 200 |
| ROSSMAN, Robbie, of | 2016-1 |
| GRZENDA, Ine. n | 196 |
| GUARDADO, Eddie, p | 93-2003. 0 |
| GUERRIER, Matt. p | 2004-10, 1 |
| GUTH. Buckv. ss | 197 |
| GUTHRIE, Mark, p | 1989-9 |
| GUZMÁN, Cristian, ss | 1999-0 |
| | |
| ı | |
| 1 | |
| IACKER, Eric, p | 201 |
| IALE, Chip, 2b | 39-90, 93-9 |
| | 201 |
| 1ALE, David, p | |
| IALE, David, pIALEY, Justin, p | 201 |
| IALE, Justin, p | 201 |
| IALE, Justin, p. IALE, Jimmie, of IALL, Jimmie, of IALL, Jimm, p. IALL, IAL | 201 1963-6 1968-7 |
| HALE, DAVID, p. HALEY, JUSTID, p. HALL, Jimmie, of. HALL Tom, p. HAMILTON, Billy, of. | 201 1963-6 1968-7 202 |
| MALE OUWO, B MALEY Justin, p MALL Tum, p AMMITON, Billy, of AMMITON, Caeb, c | 201 1963-6 1968-7 202 |
| HALL DUYUG, D. HALLY Justin, p. HALL Jimmie, of HALL Jimm, p. HAMILTON, Billy, of HAMILTON, Caleb, c. HAMILTON, Ian, p. | 201 1963-6 1968-7 202 202 |
| MALE DAVIOLD, BALLEY JUSTIN D. MALL Jimmile, of MALL Tom, p. MAMITON Billy of MAMITON Caseb, c. MAMITON I Jan D. MAMITON I Jan D. | 201 1963-6 1968-7 202 202 202 |
| HALL DUYUG, D. HALLY Justin, p HALL Jimmie, of. HALL Tom, p HAMILTON, Billy, of. HAMILTON, Billy, of. HAMILTON, Loeb, c. HAMILTON, Ian, p. | 201 1963-6 1968-7 202 202 202 202 1970-7 |
| HALE, DUYUG, D. HALEY, JUISTIN, D. HALL Jimmie, of HALL Jimm, D. HAMILTON, Billy, of HAMILTON, Caleb, C. HAMILTON, Caleb, C. HAMILTON, LOREN, C. HAMILTON, LOREN, D. HAMID, P. HAMID, P. HAMID, P. HAMIS, B. HAMIS, J. HAMIS, J. HAMIS, J. HAMIS, J. HAMIS, BII, D. | 201 1963-6 1968-7 202 202 202 1970-7 1973-7 |
| HALL DAVID, D. HALLY Justin, p. HALL Jimmie, of HALL Jimmie, of HALL Jimmie, of HALL Jimmie, of HAMILTON, Billy, of HAMILTON, Caleb, c. HAMILTON, Ian, p. HAMILTON, Caleb, c. HAMILTON, Galeb, c. HAMILTON, SILL, Greg, p. HAMILTON, GALEB, C. HAMILTO | 201 1963-6 1968-7 202 202 202 1970-7 1973-7 |
| HALL JOYUG, D. HALL Jimmie, of HALL Jimme, of HALL Jimm, D. HAMILTON, Billy, of HAMILTON, Caleb, c. HAMILTON, Caleb, c. HAMILTON, Lan, D. HAMILTON, Lan, D. HAMISELL, Greg, D. HANDS, Bill, D. HARDY, Carroll, of HARDY, Carroll, of | 201 |
| HALL (1940), D. HALL Jimmie, of HALL Jimmie, of HALL Jimm, D. HAMILTON, Billy, of HAMILTON, Billy, of HAMILTON, Loselp, c. HAMILTON, Ian, p. HAMILTON, Loselp, c. | 201 1963-6 1968-7 202 202 202 1970-7 199 1973-7 202 196 |
| HALL JOWIO, D. HALLY Justin, p. HALL Jimmie, of HALL Jimm, p. HAMILTON, Billy, of HAMILTON, Billy, of HAMILTON, Lan, p. HAMILTON, Lan, p. HAMILTON, Lan, p. HAMILTON, Lan, p. HAMISELL, Greg, p. HANDS, Bill, p. HARDY, J.A., p. | 201 |
| HALL JUWU, D. HALL Jimmie, of HAMILTON, Geib, c. HAMILTON, Ian, p. HAMILTON, Ian, p. HAMISTEL, Greg, p. HANDS, Bill, p. HAPDY, LATONII, of HARDY, CATONII, of HARDY, of HA | 201 |
| HALL DAVIO, D. HALLY Justin, p. HALL Jimmie, of HALL Jimmie, of HAMILTON, Billy, of HAMILTON, Billy, of HAMILTON, Caleb, c. HAMILTON, Caleb, c. HAMILTON, Caleb, c. HAMILTON, Caleb, c. HAMILTON, Jan, p. HAMILTON, BILL, p. HAMILTON, Jan, p. HAMILTON, p. HAMILTON, JAN, p. HAMILTON, p. HAMILTON, JAN, p. HAMILTON, P. HAMILTON, JAN, p. HAMILTON, JAN, p. HAMILTON, JAN, p. HAMILTON, P. HAMILTON | 201 1963-6 1968-7 202 202 202 1970-7 199 1973-7 202 1966 201 1988-9 201 2008-1 |
| HALL JOWN, D. HALL Jimmle, of HAMILTON, Galeb, c. HAMILTON, Galeb, c. HAMILTON, Ian, p. HAMILTON, Lore, p. HAMISTER, Greg, p. HARDY, Laronil, of HARDY, Caronil, of HARDY, of HARDY, of HARDY, or | 201 1963-6 1968-7 202 202 202 1970-7 199 1973-7 202 201 1988-9 201 2008-1 |
| RHEL DUYUN, D. HALL Jimmle, of HALL Jimmle, of HAMILTON, Billy, of HAMILTON, Billy, of HAMILTON, Caleb, c. HAMILTON, Labe, c. HAMILTON, Labe, c. HAMILTON, Carroll, of HARDY, J.J., SS. HARPER, Ryme, p. HARRIS, Greg, D. HARRIS, Greg, D. HARRIS, Greg, D. HARRIS, Greg, D. HARRIS, MALT, MILL, C. HARRIS, MALT, MILL, C. HARRIS, Greg, D. HARRIS, MALT, MILL, C. HART | 201 1963-6 1968-7 202 202 202 1970-7 199 1973-7 202 201 208-1 199 1973-7 199 1973-7 201 1988-9 201 2008-1 |
| HALL DUYU, D. HALL SIMIN p. HALL SIMIN p. HALL SIMIN p. HAMILTON, BIJLY, of HAMILTON, BIJLY, of HAMILTON, Caleb, c. HAMILTON, Inc. HAMILTON, Loseb, c. HAMILTON, Loseb | 201 1963-6 1968-7 202 202 202 1970-7 199 1973-7 202 201 201 1988-9 201 1988-9 199 197 199 |
| HALL JUWU, D. HALL Jimmie, of HALL Jimmie, of HALL Jimmie, of HAMILTON, Billy, of HAMILTON, Billy, of HAMILTON, Caleb, c. HAMILTON, Labe, c. HAMILTON, Labe, c. HAMILTON, Carroll, of HAMILTON, CARROLL, C. HAMILTON, C. HAMILT | 201 1963-6 1968-7 202 202 202 202 1970-7 199 1973-7 202 201 208-1 1988-9 199 1973-9 1988-9 1988-9 199 197 |
| HALL DUWO, D. HALL SIMIN D. HALL SIMIN D. HALL SIMIN D. HAMILTON, BIJLY, of HAMILTON, BIJLY, of HAMILTON, BIJLY, of HAMILTON, Caleb, c. HAMILTON, Land, D. HAMILTON, Land, L | 201 1963-6 1968-7 202 202 202 1970-7 199 1973-7 202 1988-9 199 1997 1981-8 |
| HALL JUWU, D. HALLY Justin, p. HALLY Justin, p. HALL Jimmie, of HAMILTON, Billy, of HAMILTON, Billy, of HAMILTON, Caleb, c. HAMILTON, Caleb, c. HAMILTON, Caleb, c. HAMILTON, Caleb, c. HAMILTON, Lan, p. HAMISE, Greg, p. HAMONS, Bill, p. HAROY, S. HAROY, J., s. HAROY, | 201 1963-6 1968-7 202 202 207 207 1999 1970-7 202 1970-7 202 201 208-1 1988-9 201 1999 197 1988-1 1999 197 |
| HALL DUWO, D. HALL SIMIN D. HALL SIMIN D. HALL SIMIN D. HAMILTON, BIJLY, of HAMILTON, BIJLY, of HAMILTON, BIJLY, of HAMILTON, Caleb, C. HAMILTON, Land, D. HAMILTON, Land, L | 201 1963-6 1968-7 202 202 202 1970-7 202 1978-9 1908-1 1908-1 1908-1 1981-8 1981-8 |
| HALL JUWU, D. HALLY JUSTIN, D. HALL Jimmie, of HALL Jimmie, of HAMILTON, Billy, of HAMILTON, Billy, of HAMILTON, Billy, of HAMILTON, Caleb, c. HAMILTON, Caleb, c. HAMILTON, Caleb, c. HAMILTON, Caleb, c. HAMILTON, Lang, D. HAMISEL, Greg, D. HAMSEL, Greg, D. HARPY, A. D. HARPY, A. D. HARPY, A. D. HARPY, A. D. HARPY, Bran, c. HARPY, Bran, c. HARPY, Bran, c. HARPER, Ryne, D. HARRIS, Greg, D. HARRIS, Greg, D. HARRIS, Greg, D. HARRIS, Greg, D. HARRIS, HAMILTON, ROME, D. HARTELL, Paul, D. HARTELL, Paul, D. HARTELL, Paul, D. HARTELL, Paul, D. HARVEN, Brad, D. HAWKINS, LaToy, D. HAWKINS, LaToy, D. | 201 1963-6 1968-7 202 202 202 202 1970-7 1999 1973-7 202 1968 201 1989-9 197 1981-8 1981-8 1995-0 |
| HALL DUWO, D. HALL SIMIN D. HALL SIMIN D. HALL SIMIN D. HALL SIMIN D. HAMILTON, BIJLY, of HAMILTON, BIJLY, of HAMILTON, Caleb, C. HAMILTON, Land, D. HAMILTON, Land, La | 201 1963-6 1968-7 202 202 202 1970-7 199 1973-7 202 196 201 1988-9 201 1988-9 197 1981-8 1981-8 1991-7 1981-8 |
| HALL JUWU, D. HALL Jimmie, of HALL Jimmie, of HALL Jimmie, of HAMILTON, Billy, of HAMILTON, Billy, of HAMILTON, Billy, of HAMILTON, Caleb, c. HAMILTON, Caleb, c. HAMILTON, Caleb, c. HAMILTON, Caleb, c. HAMILTON, Lang, p. HAMISEL, Greg, p. HAMISEL, Greg, p. HAMISEL, Greg, p. HARPIS, Jan, p. HARPIS, Hamin, c. HARPIS, Brian, c. HARPIS, Brian, c. HARPIS, Brian, c. HARRIS, Greg, p. HARRIS, Greg, p. HARRIS, Greg, p. HARRIS, Greg, p. HARRIS, HAMIN, D. HARRIS, HAMIN, | 201 1963-6 1968-7 202 202 202 1970-7 199 1973-7 202 196 201 208-1 1988-9 197 198 198 199 197 1981-8 1981-8 1995-0 1970-7 198 |
| HALL DUYON, D. HALL SIMIN p. HALL SIMIN p. HALL SIMIN p. HALL SIMIN SIMIN p. HAMILTON, BIJLY, of HAMILTON, BIJLY, of HAMILTON, Caleb, c. HAMILTON, Land, p. HAMILTON, Land, p. HAMIS BIJLY, D. HAMIS BIJLY, D. HAMIS BIJLY, D. HAMIS BIJLY, D. HARDY, CATOLL, D. HART, B. HART, B | 201 1963-6 1968-7 202 202 202 1970-7 199 1973-7 202 196 201 1988-9 201 1988-9 197 1981-8 1995-0 1970-7 |
| HRLE, DUYUN, D. HALL Jimmie, of. HALL Jimmie, of. HALL Jimmie, of. HAMILTON, Billy, of. HAMILTON, Billy, of. HAMILTON, Billy, of. HAMILTON, Caleb, c. HAMILTON, Caleb, c. HAMILTON, Caleb, c. HAMILTON, Lan, p. HANDS, Bill, p. HANDS, Bill, p. HAPD, LA, p. HARDY, CATOII, of. HARDY, CATOII, of. HARDY, CATOII, of. HARDY, CATOII, of. HARPER, Brian, c. HARPER, Mine, p. HARRIS, Greg, p. HARRIS, Greg, p. HARRIS, Greg, p. HARRIS, Mike, p. HARRIS, HARRIS, GREG, p. HARRIS, HARRIS, HARRIS, GREG, p. HARRIS, HARRIS, GREG, p. HARRIS, HARRIS, HARRIS, P. HARRIS, HARRIS, LARRIS, p. HERDE, HAI, p. HERTON, CARIS, C. HERDEN, Lain, p. | 201 1963-6 1968-7 202 202 202 202 1970-7 199 1973-7 202 201 1988-9 201 1981-8 1981-8 1981-8 1997-7 1981-8 2005-0 2011-1 2006 |
| HALL DUYON, D. HALL SIMIN D. HALL SIMIN D. HALL SIMIN D. HALL SIMIN D. HAMILTON, BIJLY, of HAMILTON, BIJLY, of HAMILTON, BIJLY, of HAMILTON, Caleb, C. HAMILTON, Land, D. HAMILTON, Land, | 201 1963-6 1968-7 202 202 202 1970-7 199 1973-7 202 201 198-9 201 198-9 197 198-1 199 197 1981-8 199-9 197-7 1981-8 199-0 197-7 202 202-1 2005-0 2011-1 200 |
| HALL JUWU, D. HALL Jimmie, of HALL Jimmie, of HALL Jimmie, of HALL Jimmie, of HAMILTON, Billy, of HAMILTON, Billy, of HAMILTON, Billy, of HAMILTON, Caleb, c. HAMILTON, Caleb, c. HAMILTON, Lang, p. HAMISTELL, Greg, p. HANSELB, J. HARDY, CATORII, of HARTLEY, Mike, of HARTLEY, Mike, p. HARTLEY, Mike, p. HARTLEY, Mike, of HARTLEY, MIKE, or HARTLEY | 201 1963-6 1968-7 202 202 202 202 1970-7 199 1973-7 202 202 1988-9 201 208-1 1988-9 197 197 197 197 197 197 197 197 197 19 |
| HALL DUWO, D. HALL SIMIN D. HALL SIMIN D. HALL SIMIN D. HALL SIMIN D. HAMILTON, BIJLY, of HAMILTON, BIJLY, of HAMILTON, BIJLY, of HAMILTON, Caleb, C. HAMILTON, Land, D. HEMILTON, Land, D. HEMAN, Land, D. HEMAN, Land, La | 201 1963-6 1968-7 202 202 202 1970-7 199 1973-7 202 201 208-1 201 208-1 199 197 198-9 197 198-9 197 201 208-1 209 201 208-1 200 202 201 208-1 200 201 208-1 209 201 208-1 209 201 201 201 201 202 202 202 202 202 2061 2061 |
| HALL JUWU, D. HALL Jimmie, of HALL Jimmie, of HALL Jimmie, of HALL Jimmie, of HAMILTON, Billy, of HAMILTON, Billy, of HAMILTON, Billy, of HAMILTON, Caleb, c. HAMILTON, Caleb, c. HAMILTON, Lan, p. HAMISTEL, Greg, p. HANSELB, J. HARDY, CATOIL, of HARTLEY, Mike, p. HERNY, Sean, p. HERNY, Sean, p. HERNY, Sean, p. HERNY, Sean, p. HERNANDEZ, Jackie, ss. | 201 1963-6 1968-7 202 202 202 202 1970-7 202 201 1988-9 201 1988-9 201 1988-9 197 1988-9 197 1988-8 1989-0 201 191 191 2008-1 2008-1 2008-1 2008-1 2008-1 2008-1 2008-1 2008-1 2008-1 2008-1 2005-0 2011-1 2000 2022- 2062- 2067-6 |
| HALL DUWL, D. HALL Jimmie, of HAMILTON, Billy, of HAMILTON, Billy, of HAMILTON, Billy, of HAMILTON, Laeb, c. HAMILTON, L | 201 1963-6 1968-7 1968-7 1968-7 1968-7 202 202 202 1970-7 1973-7 196 201 1988-9 1977 1988-9 1977 1981-8 1981-8 1981-8 2005-0 2011-1 200 2022 1961-6 200 2011 |
| HALL DUYOL D. HALL SIMIN SIMIN D. HAMILTON, BIJLY OF HAMILTON, BIJLY OF HAMILTON, Caleb, C. HAMILTON, Caleb, C. HAMILTON, Lore, D. HAMILTON, Lore, D. HAMISELL, Greg, P. HANDS, BIJL, D. HARDY, CATOIL, OF, HART, | 201 1963-6 1968-7 1968-7 1968-7 202 202 202 202 202 203 1970-7 202 201 1988-9 201 1988-9 197 1988-1 1989-9 197 1981-8 1981-8 1981-8 1981-8 1995-0 2011-1 2000 2022 1961-6 1967-6 |
| HALL DUWO, D. HALL Jimmie, of HAMILTON, Billy, of HAMILTON, Billy, of HAMILTON, Billy, of HAMILTON, Laeb, c. HAMILTON, L | 201 1963-6 1968-7 1968-7 1968-7 202 202 202 1970-7 1973-7 196 201 1988-9 197 1981-8 1981-8 1981-8 2005-0 2011-1 200 2012-1 1961-6 200 2011 1988-8 |
| HALL JUWU, D. HALL JIMIN p. HALL JIMIN p. HALL JIMIN p. HALL JIMIN p. HALL JIMIN B. HALL JIMIN B. HALL JIMIN B. HALL JIMIN B. HAMILTON, Galeb, c. HAMILTON, Galeb, c. HAMILTON, Galeb, c. HAMILTON, Land, p. HAMIS B. HANDS, Bill, p. HARDY, Carroll, of. HARDY, Carroll, | 201 1963-6 1968-7 1968-7 1968-7 202 202 202 202 202 202 203 1970-7 201 1988-9 201 1999 197 1988-9 197 1988-8 1981-8 1981-8 1995-0 2011-1 2008-1 1961-6 1967-6 201 201 1988-8 2015-0 201 201 201 201 201 201 201 201 201 20 |
| HALL DUWL, D. HALL Jimmle, of HAMILTON, Billy, of HAMILTON, Billy, of HAMILTON, Billy, of HAMILTON, Laeb, c. HAMILTON, L | 201 1963-6 1968-7 1968-7 1968-7 1968-7 202 202 202 1970-7 1973-7 201 201 1988-9 1977 1981-8 1981-8 1981-8 2005-0 2011-1 200 201 1986-6 200 201 1987 201-1 200 201 1987 201-1 200 201 202 201 201 201 201 201 201 20 |
| HALL JOWO, D. HALL Jimmle, of HAMILTON, Billy, of HAMILTON, Billy, of HAMILTON, Billy, of HAMILTON, Caleb, c. HAMILTON, Land, p. HAMILTON, Land, p. HAMILTON, Land, p. HAMILTON, Land, p. HARDY, Carroll, of HARDY, Car | 201 1963-6 1968-7 1968-7 1968-7 202 202 202 202 203 204 1970-7 205 201 1981-9 1973-7 1981-8 1981-8 1981-8 1981-8 2005-0 201 201 201 201 201 1961-6 201 1981-8 201 201 201 201 201 201 201 201 201 201 |
| HALL DUWO, D. HALL SIMIN SIMIN D. HAMILTON, BILLY, OF HAMILTON, BILLY, OF HAMILTON, BILLY, OF HAMILTON, LOREN, D. HENDRIKS, LIAIM, D. HENDRIKS, LIAIM, D. HENNANDEZ, LIVÁN, D. HENNANDEZ, LIVÁN, D. HERNANDEZ, JUCHON, D. HERNANDEZ, LIVÁN, D. HERNANDEZ, | 201 1963-6 1968-7 1968-7 1968-7 1968-7 202 202 202 1970-7 1973-7 201 201 1988-9 197 1981-8 1981-8 1981-8 2005-0 2011-1 200 2011-1 201 2012-1 201-1 201-1 201-1 201-1 201-1 201-1 201-1 201-1 201-1 201-1 201-1 201-1 201-1 201-1 201-1 201-1 201-1 201-1 201-1 |
| HALL JOWO, D. HALL Jimmle, of HAMILTON, Billy, of HAMILTON, Billy, of HAMILTON, Billy, of HAMILTON, Caleb, c. HAMILTON, Lane, p. HAMILTON, Lane, p. HAMILTON, Lane, p. HAMILTON, Lane, p. HARDY, Carroll, of HARDY, Car | 201 1963-6 1968-7 1968-7 1968-7 202 202 202 202 203 209 201 1970-7 202 201 1988-9 201 1999 197 1988-8 1981-8 1981-8 1995-0 201 201-1 1988-2 201 201 201 191 191 191 191 191 191 191 191 191 1 |
| HALL DUWO, D. HALL SIMIN D. HAMILTON, BIJLY, of HAMILTON, BIJLY, of HAMILTON, BIJLY, of HAMILTON, Labeb, C. HEMILTON, Road, D. HERNAHOLE, Jackie, S. HERNAHOLE, Labeb, C. HILL HERMAHOLE, Jackie, S. HERNAHOLE, Labeb, C. HILL HERMAHOLE, Jackie, S. HERNAHOLE, Ja | 201 1963-6 1968-7 1968-7 1968-7 202 202 202 1970-7 1973-7 196 201 1988-9 201 1988-9 197 1981-8 1981-8 1981-8 1981-8 2005-0 2011-1 200 2011-1 2101-1 201 201- |
| HALL JOWO, D. HALL Jimmle, of HAMILTON, Billy, of HAMILTON, Billy, of HAMILTON, Billy, of HAMILTON, Caleb, c. HAMILTON, Land, p. HAMILTON, Land, p. HAMILTON, Land, p. HAMILTON, Land, p. HARDY, Carroll, of HARDY, Car | 201 1963-6 1968-7 1968-7 1968-7 202 202 202 202 202 203 205 1970-7 202 201 1983-9 1973-7 1988-8 1981-8 1981-8 1981-8 1985-0 1970-7 1981-8 2005-0 2011-1 1991 1961-7 2012-1 1991 2017-1 1998 2011-1 1998 2011-1 1998-0 2011-1 1998-0 2011-1 1999-0 2011-1 1999-0 2011-1 1999-0 2011-1 1999-0 2011-1 1999-0 2011-1 1999-0 2011-1 1999-0 2011-1 1999-0 2011-1 2017-7 2011-1 |
| HALL DUWO, D. HALL Jimmie, of HAMILTON, Billy, of HAMILTON, Billy, of HAMILTON, Jan, p. HAMILTON, Jan, p. HAMILTON, Jan, p. HAMINS, Bill, p. HARDY, Caroll, of HARDY, Jan, p. HARDY, Laroll, of HARDY, Laroll, | 201 1963-6 1968-7 1968-7 1968-7 202 202 202 1970-7 1973-7 1968-9 201 1988-9 197 1981-8 1981-8 1981-8 1981-8 2005-0 2011-1 200 2011-1 2107-1 201- |
| HALL JOWN, D. HALL Jimmle, of HAMILTON, Billy, of HAMILTON, Billy, of HAMILTON, Billy, of HAMILTON, Loebe, c. HAMILTON, LO | 201 1963-6 1968-7 1968-7 1968-7 202 202 202 202 202 202 203 205 201 1970-7 202 201 1988-9 201 199 197 1988-8 1981-8 1981-8 1985-0 1970-7 1988-8 2005-0 2012-1 200 2013-1 2017-1 199 2017-1 1988-2 1961-6 197-7 200 2019-1 1988-2 1995-0 2019-1 1988-2 1995-0 2019-1 1988-2 1995-0 2019-1 1988-2 1995-0 2019-1 1988-2 1995-0 2019-1 1988-2 1995-0 2019-1 1988-2 1995-0 2019-1 1988-2 1995-0 2019-1 1988-2 1995-0 2019-1 1988-2 2019-1 1989-0 2019-1 2 |
| HALL DUWO, D. HALL Jimmie, of HAMILTON, Billy, of HAMILTON, Billy, of HAMILTON, Jan, p. HAMILTON, Jan, p. HAMILTON, Jan, p. HAMINS, Bill, p. HARDY, Caroll, of HARDY, Jan, p. HARDY, Laroll, of HARDY, Laroll, | 201 1963-6 1968-7 1968-7 1968-7 202 202 202 1970-7 1973-7 1968-9 201 1988-9 1977 1981-8 1981-8 1981-8 1981-8 2005-0 2011-1 200 2011 1986-9 201-1 211-1 201 201-1 211-1 201 201-1 211-1 201 201-1 211-1 201 201-1 2 |
| HALL JOWN, D. HALL Jimmle, of HAMILTON, Billy, of HAMILTON, Billy, of HAMILTON, Galeb, c. HAMILTON, Galeb, c. HAMILTON, Lan, p. HAMILTON, Lan, p. HAMILTON, Lan, p. HARDY, Carroll, of HARPER, Brian, c. HARPER, Ryne, p. HARPER, Brian, c. HARPER, Ryne, p. HARTEY, Mike, of HARRIS, Greg, p. HART, Lan, p. HARTLEY, Mike, p. HARTLEY, Mike, p. HARTLEY, Mike, p. HARTLEY, Lan, p. HARTLEY, Lan, p. HARTLEY, Lan, p. HARTLEY, Mike, p. HARTLEY, P | 201 1963-6 1968-7 1968-7 1968-7 202 202 202 202 202 202 203 205 201 1970-7 202 201 1988-9 201 199 197 1988-8 1981-8 1981-8 1985-0 1970-7 1988-8 2005-0 2012-1 201 2013-1 2017-1 199 201 2013-1 2017-1 199 201 2019-1 1988-1 2017-1 1988-1 2017-1 1988-1 2017-1 1988-1 2017-1 1988-1 2017-1 1988-1 2017-1 1988-1 2017-1 1988-1 2017-1 1988-1 2017-1 1988-1 2017-1 1998-1 2017-1 1998-1 2017-1 1999-1 2017-1 1999-1 2017-1 |
| HALL DUWO, D. HALL Jimmie, of HAMILTON, Billy, of HAMILTON, Billy, of HAMILTON, Jan, p. HAMILTON, Jan, p. HAMILTON, Jan, p. HAMIND, Bill, p. HARDY, Caroll, of HARDY, Jan, p. HARDY, Laroll, of HARDY, Laroll, | 201 1963-6 1968-7 1968-7 1968-7 202 202 202 1970-7 1973-7 1968-9 201 201 201 1988-9 197 1981-8 1981-8 1981-8 1981-8 2005-0 2011-1 200 201 1988-9 1977-7 1981-8 201-1 201 |
| HALL JOWN, D. HALL Jimmle, of HAMILTON, Billy, of HAMILTON, Billy, of HAMILTON, Galeb, c. HAMILTON, Loseb, c. HAMILTON, MILL, C. HAMILTON, MILL, C. HAMILTON, MILL, C. HAMILTON, LOSEB, LOSEB, C. HAMILTON, LOSEB, LOSEB, C. HAMILTON, LOSEB, LOS | 201 1963-6 1968-7 1968-7 1968-7 202 202 202 202 202 202 202 202 203 201 1970-7 202 1968-7 1988-9 197 1988-8 1981-8 1981-8 1981-8 1981-8 1981-8 1981-8 1981-8 1995-0 1970-7 1981-8 2005-0 2012-1 2012-1 1991 2012-1 1991 2017-7 202 2019-1 1991 2017-1 1991 1991 1991 |
| SUTHINE Mark, p. SUZIMAN, Cristian, ss. | 201 1963-6 1968-7 1968-7 1968-7 202 202 202 202 1970-7 1973-7 1968-9 201 1988-9 1999 1997 1973-7 1981-8 1981-8 1981-8 2005-0 2011-1 200 2011-1 2011-1 201-1 2011-1 201-1 |
| HALL JOWN, D. HALL Jimmle, of HAMILTON, Billy, of HAMILTON, Billy, of HAMILTON, Gaeb, c. HAMILTON, Loeb, LOEB, C. HAMILTON, LOEB, LOEB, C. HAMILTON, LOEB, LOEB, C. HAMILTON, LOEB, | 201 1963-6 1968-7 1968-7 1968-7 202 202 202 202 202 202 203 205 205 206 201 1970-7 1988-9 201 1999 197 1988-8 1981-8 1981-8 1981-8 1981-8 2005-0 2011-1 2002-1 1961.6 197-7 201 1919 1919 1919 1919 1919 1919 1919 |
| HALL JOWN, D. HALLY JUSTIN, D. HALL Jimmle, of HARLY Jimmle, of HARLY Jimmle, of HARNIS, Bill, D. HARNIS, Bill, D. HARDY, Larroll, of HARPY, Arroll, of HARPY, Carroll, of HARPY, Greg, D. HARPY, Bill, D. HARRIS, Brendan, if HARRIS, Greg, D. HART, Bill, | 201 1963-6 1968-7 1968-7 202 202 202 202 1970-7 199 1973-7 1968-9 197 1981-8 1981-8 2005-0 2011 2008-1 1970-7 1971-7 2011-1 200 2011 2011-1 2017-1 20 |

TWINS ALL-TIME ROSTER - 1961-2022

| PLAYER | SEASONS | JOIEN - 1901-202 Player | SEASONS |
|--|---|--|--|
| HUBER, Justin, 1b | | LEWIS, Royce, if | |
| HUDSON, Orlando, 2b HUGHES, Dusty, p | 2010 | LIN, Tzu-Wei, if LIGHT, Pat, p. | 2021 |
| HUGHES, Dusty, p | 2011 | LIGHT, Pat, p | |
| HUGHES, Jim, p | 1974-77 | LINCOLN, Mike, p LIRIANO, Francisco, p | 2005_06_08_12 |
| HUGHES, Luke, if HUGHES, Phil, p. HUMBER, Philip, p. | 2010-12 | LIRIANO Nelson 2h | 1990 |
| HUMBER, Philip, p | 2008-09 | *LIS, Joe, 1b | 1973-74 |
| HUNDLEY, Randy, c HUNTER, Torii, of | 1974 | | |
| HUSKEY, Butch, of | | LITTLE, Jeff, p. LOHSE, Kyle, p. LOMBARDOZZI, Steve, 2b. | 2001-06 |
| ,, | | LOMBARDOZZI, Steve, 2b | 1985-88 |
| | | LOOK Bruce c | 1968 |
| *INGRAM, Riccardo, of | 1995 | LÓPEZ, Jorge, p*! | 2022— 1988 |
| *IZQUIERDO, Hank, c | | *LOWRY, Dwight, c LUEBBER, Steve, p | 1971-72, 76 |
| | | LUNDSTEDT, Tom, c | 1975 |
| 1 | | LYNN, Lance, p LYSANDER, Rick, p | 2018 |
| JACKSON, Darrell, p | 1978-82 | EI SHNDER, RICK, P | 1363-63 |
| IACKSON, Darrin, of | | M | |
| JACKSON, Michael, p | 2002 | | 1005 |
| JACKSON, Ron, 1b JACKSON, Roy Lee, p | 1979-81 | MAAS, Kevin, 1b MACHADO, Alejandro, if | 2007 |
| *JACOBS, Lamar "Jake", of | | MACK, Shane, of | 1990-94 |
| JAMES, Chuck, p | | MACKANIN Pete if | 1980-81 |
| JARVIS, Kevin, p | | MACRI, Matt, if MAEDA, Kenta, p | 2008 |
| JAX, Griffin, p JEFFERS, Ryan, c | 2021— 2020— | MAGGI, Drew, if | 2020— |
| IENSEN Marcus c | 2000 | MAGILL Matt. p | 2018-19 |
| JEPSEN, Kevin, p JIMÉNEZ, Houston, ss | 2015-16 | MAHAY, Ron, p | 2009-10 |
| JIMENEZ, Houston, ss JOHNSON, Adam, p | | MAHLE, Tyler, p MAHOMES, Pat, p | 1002 00 |
| IOHNSON, Dave, p | 1977-78 | MAKSUDIAN, Mike, c/1b | |
| JOHNSON, Kris, p JOHNSON, Randy, of | 2014 | MALONEY Matt n | 2012 |
| JOHNSON, Randy, of | 1982 | *MANNING, Jim, p MANRIQUE, Fred, 2b | |
| JOHNSON, Tom, p. JOHNSTON, Tom, p. JOHNSTON, Greg, of. JONES, Garrett, 1b/of. JONES, Joque, of JONES, Todd, p. | 19/4-/8 1980-81 | MANRIQUE, Fred, 2b MANSHIP, Jeff, p | 1990 2000-19 |
| JONES, Garrett, 1b/of | 2007 | MANUEL Charlie of | 1969-72 |
| JONES, Jacque, of | 1999-05 | *MARANDA, Georges, p | 1962 |
| JORES, Todd, p JORGE, Félix, p | | MARQUIS, Jason, p *MARSHALL, Mike, p | 2012 |
| IORGENSEN Ryan c | 2017 | *MARTIN Rilly 2h | 1961 |
| JORGENSEN, Ryan, c | 1989, 92-93 | *MARTIN, Billy, 2b *MARTINEZ, Orlando "Marty", ss | |
| | | MARTINE 7 Tinny n | 1988 |
| K | | MARTIS, Shairon, p. MASON, Mike, p. MASTELLER, Dan, 1b/of | 2013 |
| KAAT, lim. n | 1961-73 | MASTELLER, Dan. 1b/of | 1995 |
| KELLER, Ron, p *KELLY, Pat, of | | MASTROIANNI, Darin, ot | 2012-14. 16 |
| *KELLY, Pat, of KELLY, Roberto, of | | MAUER, Joe, c/1b MAXWELL, Jason, 2b | 2004-18 |
| KELLY, KODERTO, OTKELLY, KODERTO, OT | 1996-97 | MAXWELL, JASON, ZD | 2014-20 |
| KELLY, Tom, 1b | 2015— | MAY, Trevor, p MAYS, Joe, p | 1999-2003, 05 |
| KEPPEL, Bobby, p | | McCABE, Joe, c McCARTY, Dave, 1b/of McCRACKEN, Quinton, of | 1964 |
| KIELTY, Bobby, of* *KILLEBREW, Harmon, 1b | 2001-03 | McCARIY, Dave, 1b/of | 1993-95 |
| *KINDALL Jerny 2h | 1964-65 | ^MCDEVIII. Danny. n | 1961 |
| KINLEY, Tyler, p KINNEY, Matt, p KINNUNEN, Mike, p KINTZLER, Brandon, p | 2018 | McDONALD, Darnell, of | 2007 |
| KINNEY, Matt, p | 2000, 02 | McKAY, Dave, 3b | 1975-76 |
| KINTZI ER Brandon n | | MEARÉS, Pat, ss MEGILL, Trevor, p | 1993-98 2022 |
| NIPPER, BOD. D | | MFIFR Dave of | 1984-85 |
| KIRILLOFF, Alex, of/1b | 2020— | MEJÍA, Adalberto, p MELVILLE, Tim, p | 2016-19 |
| KLAWITTER, Tom, p | | MELVILLE, Tim, p | 2017 |
| *KLINE, Ron, p KLINGENBECK, Scott, p | 1995_96 | MENDOZA, Minnie, 3b MERCADO, Orlando, c | 1989 |
| KLINK, Joe, p. *KLIPPSTEIN, Johnny, p. KNOBLAUCH, Chuck, 2b. | | MERCED. Orlando. 1b/of | 1998 |
| *KLIPPSTEIN, Johnny, p | 1964-66 | MERRIMAN, Brett, p | 1993-94 |
| KNOBLAUCH, Chuck, 2b KOMATSU, Erik, of | 1991-97 | MERRITT, Jím, p MERULLO, Matt, c | 1965-68 |
| KOOSMAN Jerry n | 1979-81 | MEYER, Alex, p | 2015-16 |
| KORECKY, Bobby, p | 2008 | MEYER, Alex, p MIENTKIEWICZ, Doug, 1b | 1998-04 |
| KOSCO. Andv. of | 1965-67 | MHARES, José, p. | 2008-11 |
| KOSKIE, Corey, 3bKOSTRO Frank of | 1998-04 1964-65 67-69 | MILBOURNE, Larry, 2b MILCHIN, Mike, p | |
| KOSTRO, Frank, of *KRALICK, Jack, p | 1961-63 | *MILLER, Bob, p | 1968-69 |
| KRUFGFR. Bill. n | 1992 | MILLER, Corky, c | 2005 |
| KUBEL, Jason, of | 2004, 06-11, 14 | MILLER, Damian, c MILLER, Ian, of | |
| KUNTZ, Rusty, of *KUSICK, Craig, 1b | 1973-79 | MILLER, IAN, OTMILLER, JASON. D | 2019 |
| | 10,0,7 | MILLER, Travis, p | 1996-02 |
| | | MILONE, Tommy, p. | 2014-16 |
| I | | | 1448-03 |
| LaMARRE Ryan of | 2012_10 | MILIUN, Eric, p | 2021 22 |
| LaMARRE, Ryan, of | | MILTON, Eric, p MINAYA, Juan, p *MINCHER, Don, 1b | 1961-66 |
| LAMB, David, if | 2002 | *MINCHER, Don, 1b MIRANDA. Jose. if. | |
| LAMB, David, if LAMB, Mike, 3b LANDREAUX, Ken. of | | *MINCHER, Don, 1b MIRANDA. Jose. if. | |
| LAMB, David, if | 2002 2008 1979-80 1987-93 | *MINCHER, Don, 1b. MIRANDA, Jose, if. MITCHELL, Bobby, of. MITTERWALD, George, c. | |
| LAMB, David, if. LAMB, Mike, 3b. LANDREAUX, Ken, of. LARKIN, Gene, 1b/of. LARNACH, Trevor, of. LAROCHE. Dave D. | 2002 2008 1979-80 1987-93 2021— 1972 | *MINCHER, Don, 1b. MIRANDA, Jose, if MICHELL, Bobby, of MITTERWALD, George, c MOELLER, Chad, c MOHR, Dustan, of. | 1961-66 2022— 1982-83 1966, 68-73 2000 2001-03 |
| LAMB, David, if. LAMB, Mike, 3b. LANDREAUX, Ken, of. LARKIN, Gene, 1b/of. LARNACH, Tevor, of. LARNOCH, Fred, D. | 2002 2008 1979-80 1987-93 2021— 1972 1963 | *MINCHER, Don, 1b. MIRANDA, Jose, if. MITCHELL, Bobby, of MITTERWALD, George, c. MOELLER, Chad, c. MOHR, Dustan, of MOITING Paul dh/lb. | 1961-66 2022— 1982-83 1966, 68-73 2000 2001-03 |
| LAMB, David, if. LAMB, Mike, 3b. LARNDRAUX, Ken, of. LARNIN, Gene, Lb/of. LARNACH, Tevor, of. LAROCHE, Dave, p. "LASHER, Fred, p. LATHAM, Bill, p. | 2002 2008 1979-80 1987-93 2021— 1972 1963 1986 | *MINCHER, Don, 1b. MIRANDA, Jose, if. MITCHELL, Bobby, of MITTERWALD, George, c. MOELLER, Chad, c. MOHR, Dustan, of MOITING Paul dh/lb. | 1961-66 2022— 1982-83 1966, 68-73 2000 2001-03 |
| LAMB David, if LAMB Mike 3b. LANDREAUX, Ken, of LARKIN, Gene, I b/of LARKIN, Trevor, of LAROCHE, Dave, p. "LASHER, Fred, p. LATHAM, Bill, p. LATHAM, Bril, p. | 2002 2008 1979-80 1979-93 2021— 1972 1963 1986 1997-99 | *MINCHER, Don, 1b. MIRANDA, Jose, if. MITCHELL, Bobby, of. MITCHEWALD, George, c. MOELLER, Chad, c. MORL, Dustan, of. MOUTOR, Paul, dh/1b. MONROC, Craig, of *MONZON, Dan, 2b. *MONRER Ray n | 1961-66 2022— 1982-83 1986, 88-73 2000 2001-03 1996-98 2008 1917-73 |
| LAMB David, if LAMB Mike 3b. LANDREAUX, Ken, of LARKIN, Gene, I b/of LARKON, Trevor, of LAROCHE, Dave, p "LASHER, Fred, p. LATHAN, Bill, p. LATHAN, Bill, p. LATHAN, Chris, of LAUDRER, Tim, c. LAW Derek, p. | 2002 2008 1979-80 1987-93 2021— 1972 1963 1986 1997-99 1981-89 2021 | *MINCHER, Don, 1b. MIRANDA, Jose, if. MITCHELL, Bobby, of. MITCHEWALD, George, c. MOELLER, Chad, c. MORL, Dustan, of. MOUTOR, Paul, dh/1b. MONROC, Craig, of *MONZON, Dan, 2b. *MONRER Ray n | 1961-66 2022— 1982-83 1986, 88-73 2000 2001-03 1996-98 2008 1917-73 |
| LAMB, David, if. LAMB, Mike, 3b. LANDREAUX, Ken, of. LARNIN, Gene, I.b/of. LARNIN, Gene, I.b/of. LARNIN, Gene, I.b/of. LARNIN, Cene, I.b/of. LARNIN, Gene, I.b/of. LATHAM, Chris, of. LAUNDRE, Tim, c. LAWION, Matt, of. | 2002 2008 1979-80 1987-93 2021— 1972 1963 1986 1997-99 1981-89 2021 | *MINCHER, Don, 1b. MIRANDA, Jose, if. MITCHELL, Bobby, of. MITTERWALD, George, c. MOELLER, Chad, c. MOHR, Dustan, of. MOLITOR, Paul, dh/1b. MONROC, Craig, of. *MONZON, Dan, 2b. *MONER, Ray, p. MORALES, Jose M., c. MORALES, Jose M., c. | 1961-66 2022 1982-83 1966-68-73 2000 2001-03 1996-98 2008 1912-73 1961-63 1978-80 2007.09-10 |
| LAMB David, if LAMB Mike, 3b. LANDREAUX, Ken, of LARNIN Gene, 1b/of LARNACH, Trevor, of. LARNACH, ORDER, TIM, C. LARNACH, ORDER, D. LARNACH | 2002 2008 1979-80 1987-93 2021 1979-80 1987-93 1986 1986 1997-99 1981-89 2021 1995-01 1988 | *MINCHER, Don, 1b. MIRANDA, Jose, if. MITCHELL, Bobby, of. MITCHEVALD, George, c. MOELLER, Chad, c. MOHR, Dustan, of. MOHROE, Craig, of. *MONROE, Craig, of. *MONROE, Craig, of. *MONROE, Bay, p. MORALES, Jose M., c. MORALES, See G., c. MORALES, Kendrys, dh/lb. | 1961-66 2022 1982-83 1966-68 73 74 75 75 75 75 75 75 75 |
| LAMB, David, if LAMB, Mike 3b. LANDREAUX, Ken, of LARNIN Gene, Ibfo' LARNACH, Trevor, of. LARNACH, OF | 2002 2008 1979-80 1987-93 2021 1979-80 1988-93 2021 1986 1999-99 2021 1995-01 1988 1990-91 2000-05, 07 | *MINCHER, Don, 1b. MIRANDA, Jose, if. MITCHELL, Bobby, of. MITCHELL, Bobby, of. MITTERWALD, George, c. MOELLER, Chad, c. MOHR, Dustan, of. MOLITOR, Paul, dh/1b. MONROC, Craig, of. *MONZON, Dan, 2b. *MONER, Ray, p. MORALES, Jose M., c. MORALES, José M., c. MORALES, Losé G., c. MORALES, Kendrys, dh/1b. MORAN, Jovani, p. | 1961-66 2022 1982-83 1966,68-73 2000 2001-03 1996-98 2008 1972-73 1961-63 2010 2010 2014 2021 |
| LAMB, David, if LAMB, Mike, 3b. LANDREAUX, Ken, of LARNIN, Gene, I b/of LANDRE, Tim, c. LAW, Derek, p. LAWYON, Matt, of "LEA, Charlie, p. LEACH, Terry, p. LECACH, Terry, p. LECACH, Gene, G. | 2002 2008 1979-80 1987-93 2021- 1972 1973 1986 1986 1997-99 1981-89 2021 1995-01 1988 1990-91 2000-05, 07 | *MINCHER, Don, 1b. MIRANDA, Jose, if. MITCHELL, Bobby, of. MITCHELL, Bobby, of. MITTERWALD, George, c. MOELLER, Chad, c. MOHR, Dustan, of. MOLITOR, Paul, dh/1b. MONROE, Craig, of. *MONZON, Dan, 2b. *MONER, Ray, p. MORALES, Jose M., c. MORALES, José G., c. MORALES, Kendrys, dh/1b. MORAN, Jovani, p. MORGAN, Mike, p. MORGAN, Mike, p. | 1961-66 2022 1982-83 1966-68-73 1982-83 1966-68-73 2000 2001-03 1995-98 1972-73 1961-63 1978-80 2007,091-10 2001,091-10 1998 2002 2007,091-10 1998 2009 |
| LAMB, David, if LAMB, Mike 3b. LANDREAIJX, Ken, of LARNIN, Gene, Libror LARNIN, Cene, Libror LARNIN, Chris, of LAUDNER, Tim, c. LAW Derek, p. LAWTOR, Matt, of. "LEA, Charlie, p. LEACH, Ferry, p. LECKOY, Matt, of.) LECKOY, Matt, of. LEE, Derek, of. | 2002 2008 1979-80 1987-93 2021 1998-93 1998-93 1998-99 1998-91 1998-91 1998-91 1999-91 2000-05, 07 | *MINCHER, Don, 1b. MIRANDA, Jose, if. MITCHELL, Bobby, of. MITCHEVALD, George, c. MOELLER, Chad, c. MORLER, Chad, c. MORLER, Chad, c. MORROE, Craig, of. *MONTON, Dan, 2b. *MOONE, Ray, p. MORNE, Jose M., c. MORALES, Jose G., c. MORALES, Jose M., c. MORALES, Jose M., C. MORALES, Jose M., C. MORALES, Jose M., D. MORAN, Jovani, p. MORAN, Jovani, p. MORGEN, Mike, p. MORILLO, Juan, p. MORILLO, Juan, p. | 1961-66 2022 1982-83 1966-68 73 2000 2001-03 1996-98 2008 1972-73 1961-63 1978-80 2007, 09-10 2021 2021 1998 2009 2019 |
| LAMB David, if. LAMB Mike, 3b. LANDRAUX, Ken, of. LARNING, Gene, Libór LARNACH, Trevor, of. LARCHE, Fred, p. LATHAM, Bill, p. LATHAM, Chris, of. LAWD Rorek, p. LAWD Matt, of. "LEA, Charlie, p. LECACH, Tervy, p. LECACH, Tervy, p. LECACH, Tervy, p. LECACH, Tervy, p. LEE, Don, p. LEE, Don, p. LEE, Don, p. LEE, Uson, p. | 2002 2008 1979-80 1987-93 2021 1987-93 1986 1997-99 1981-89 2021 1995-01 1988 1990-91 2000-05, 07 1993 1996-62 | *MINCHER, Don, 1 b. MIRANDA, Jose, if. MITCHELL, Bobby, of. MITTERWALD, George, c. MOELLER, Chad, c. MORL, Dustan, of. MOLITOR, Paul, dh/1b. MORROC, Craig, of. *MONZON, Dan, 2b. *MONZON, Ban, 2b. *MORRE, Ray, p. MORALES, Jose M., c. MORALES, Lose G., c. MORALES, Kendrys, dh/1b. MORAN, Dvani, p. MORGAN, Mike, p. MORIN, Mike, p. | 1961-66 2022 1982-83 1966-68 7022 1982-83 1966-68-73 2000 2001-03 1995-98 2008 1972-73 1978-80 2007-99-10 |
| LAMB, David, if. LAMB, Mike, 3b. LANDREAUX, Ken, of. LARKIN, Gene, 1b/of LARKON, Gene, 1b/of LARROCHE, Dave, p. "LASHER, Fred, p. LATHAM, Bill, p. LATHAM, Chris, of. LAUDNER, Tim, c. LAUDNER, Tim, c. LAW, Derek, p. LAWTON, Matt, of. "LEA, Charlie, p. LEACH, Terry, p. LECROY, Matt, c/1b. LEE, Derek, of. LEE, Don, p. LEIUS, Scott, 3b. "LEMON, Jim, of "LEINS, Scott, 3b. "LEMON, Jim, of LEON, Sandy, c. | 2002 2008 1979-80 1979-93 2021— 1972 1973 1983 1986 1997-99 1981-89 2021 1995-01 1988 1990-91 2000-05, 07 1993 1991-62 1990-95 1991-63 2022 | *MINCHER, Don, 1b. MIRANDA, Jose, if. MITCHELL, Bobby, of. MITTERWALD, George, c. MOELLER, Chad, c. MORL, Dustan, of. MOLITOR, Paul, dh/1b. MORNOC, Craig, of. *MONZON, Dan, 2b. *MONER Ray, p. MORALES, Jose M., c. MORALES, José G., c. MORALES, Kendrys, dh/1b. MORRA, Mike, p. MORGAN, Mike, p. MORIN, Mike, p. MORIN, Mike, p. MORRIS, Danny, p. MORRIS, Danny, p. MORRIS, Jack, p. | 1961-66 2022 1982-83 1966-68 7022 1982-83 1966-68 7000 7001-03 1996-98 7007-98 700 |
| LAMB, David, if LAMB, Mike, 3b LANDREAUX, Ken, of LARKIN, Gene, Ib/of LARKACH, Trevor, of LARCHE, Dave, p. "LASHER, Fred, p. LASHER, Fred, p. LAHLAM, Bill, p. LAHLAM, Bill, p. LAHLAM, Bill, p. LAHLAM, Bill, p. LAHLAM, LAMB, Chris, of LAUDWER, Tim, c. LAUDWER, Tim, c. LAW, Derek, p. LAWTON, Matt, of. "LEA, Charlie, p. LEACH, Terry, p. LECROY, Matt, o/1b LEE, Derek, of LEE, Don, p. LEIUS, Scott, 3b. "LEMON, Jim, of | 2002 2008 1979-80 1987-93 2021— 1972 1993 1983 1986 1997-99 1981-89 2021 1995-01 1995-01 1995-01 1995-01 1995-01 2000-05, 07 1993 1961-62 1990-95 | *MINCHER, Don, 1b. MIRANDA, Jose, if. MITCHELL, Bobby, of. MITCHEVALD, George, c. MOELLER, Chad, c. MORLER, Chad, c. MORLER, Chad, c. MORROE, Craig, of. *MONTON, Dan, 2b. *MOONE, Ray, p. MORNE, Jose M., c. MORALES, Jose G., c. MORALES, Jose M., c. MORALES, Jose M., C. MORALES, Jose M., C. MORALES, Jose M., D. MORAN, Jovani, p. MORAN, Jovani, p. MORGEN, Mike, p. MORILLO, Juan, p. MORILLO, Juan, p. | 1961-66 2022 1982-83 1966-68 7022 1982-83 1966-68 7000 7001-03 1996-98 7007-98 700 |

TWINS ALL-TIME ROSTER - 1961-2022

| IWINGALL | I IIWIE III | 701EII 1001 2022 | |
|---|--------------------|--|--------------------|
| PLAYER | SEASONS | PLAYER | SEASONS |
| MORRISON, Logan, 1b/dh MOSES, John, of | 1988_90 | *POWER, Vic, 1b PRESLEY, Alex, of PRESSLY, Ryan, p | 2013 |
| MOTA, Danny, p MOTER, Taylor, if/of | 2000 | PRESSLY, Ryan, p | 2013-18 |
| MOTTER, Taylor, if/of | 2018 | PRIDE Jason of | 2008-09 |
| MOYA, Gabriel, p. MULHOLLAND, Terry, p. MULYEY, Kevin, p. | 2004.05 | PRIETO, Álex, if PRINCE, Tom, c | 2003-04 |
| MULVEY, Kevin, n. | 2009 | *PUCKETT, Kirby, of | 1984-95 |
| | | PULIDO, Carlos, p | 1994, 03-04 |
| MUÑOZ, Pedro, of | 1990-95 | PUNTO. Nick. if | 2004-10 |
| MUNOZ, Pedro, of MURPHY, John Ryan, c. MYERS, Greg, c. | 2016 1996-97 | PÜTNAM, Pat, 1b | 1984 |
| WIENO, dieg, C | 1330-37 | п | |
| N | | Q | 4005 07 70 |
| N NAKAMURA, Micheal, p | 2002 | *QUILICI, Frank, 2bQUINLAN, Tom, 3b | 1965, 67-70 |
| *NARAGON, Hal, c | 1961-62 | QUINONES, Luis, if | |
| NASH, Cotton, 1b | 1969-70 | 40110120, 2010, 1 | |
| NATHAN, Joe, p | 2004-09, 11 | R | |
| NAULTY, Dan, p NEAGLE, Denny, p | 1996-98 | RAABE, Brian, 2b | 1005.06 |
| NEAGLE, Dellily, p | 1965 67 | RABE, Josh, of | 2006-07 |
| NELSON, Mel, p NESHEK, Pat, p | 2006-08, 10 | RADKF, Brad. n. | 1995-06 |
| NETTLES, Graig, of | 1967-69 | RADLOSKY, Rob, p | |
| NETTLES, Jim, of NEVIN, Phil, dh | 1970-72 | RAMIREZ, Neil, p | 2016 |
| NEWMAN, AI, if | 1987-91 | RAMOS. Pedro. n. | |
| *NIEKRO. Joe. p | 1987-88 | RAMIREZ, Wilkin, of. RAMOS, Pedro, p. RAMOS, Wilson, c. RANDALL, Bob, 2b. | 2010 |
| NIEMANN, Randy, p | 1987 | RANDALL, Bob, 2b | 1976-80 |
| NIESON, Čhuck, p | 1087_88 | RATH, Gary, p RATLIFF, Paul, c | 1963 70-71 |
| NISHIOKA, Tsuyoshi, if | 2011-12 | RAUCH, Jon, p | 2009-10 |
| NIXON, Otis, of | 1998 | RAWLEY, Shane, n. | 1989 |
| *NIXON, Russ, c | 1966-67 | REARDON, Jeff, p REBOULET, Jeff, if | 1987-89 |
| NOLASCO, Ricky, p | 2014-1b 1972 | REDFERN, Pete, p | 1992-96 1976-99 |
| NORTON, Tom, p NORWOOD, Willie, of | 1977-80 | REDMAN, Mark, p | 1999-01 |
| NOSSEK, Joe, of | 1964-66 | REDMOND. Mike. c | 2005-09 |
| NÚÑEZ, Eduardo, if | 2014-16 | REED, Addison, p REED, Darren, of | 2018 |
| • | | REED, Jeff, c | 1984-86 |
| | | REED, Rick, p | 2001-03 |
| OBER, Bailey, p | 2021— | RFFSF, Rich, 1b | 1964-73 |
| OCHOA, Alex, of O'CONNOR, Jack, p | 1998 | REFSNYDER, Rob, of RENICK, Rick, 3b. | 1069 72 |
| O'ROURKE Ryan n | 2015-16 | REPKO, Jason, of | 2010-11 |
| O'ROURKE, Ryan, p ODORIZZI, Jake, p | 2018-20 | RESTOVICH, Michael, of | 2002-04 |
| OELKERS, Bryan, p | 1983 | REVERE, Ben, of | 2010-12 |
| OFFERMAN, Jose, if | 2004 | REYES, Dennys, p | 2005-08 |
| OLIVA Tony of | 1962-76 | RIDDLÉ, JT, if RINCÓN, Juan, p | 2001-08 |
| OLIVERAS, Francisco, p OLIVEROS, Lester, p | 1989 | RITCHIE, Todd, p | 1997-98 |
| OLIVEROS, Lester, p | 2011-12, 14 | RIVAS, Luis, 2b | 2000-05 |
| OLLOM, Jim, p OLSON, Greg, c | 1966-67 | RIVERA, Bombo, of RIVERA, René, c. | 19/8-80 |
| OLSON, Gregg, p | 1997 | ROA, Joe, p | 2004 |
| OROSCO, Jesse, p | 2003 | ROBERTSON Rich n | 1995-97 |
| ORTIZ, David, 1b/dh | 1997-02 | ROBERTSON, Tyler, p | 2012-13 |
| ORTIZ, Junior, c ORTIZ, Ramón, p | 2007 | ROBIES Hansel n | 2013 |
| OKTIZ, Ramon, p | | ROBLES, Hansel, p RODNEY, Fernando, p | 2018 |
| Р | | RODRÍGUEZ, Dereck, p | 2022 |
| PACELLA, John, p | 1000 | RODRÍGUEZ, Dereck, p RODRÍGUEZ, Frankie, p RODRÍGUEZ, José, p | 1995-98 |
| PADDACK, Chris, p | 2022— | RODRIGUEZ, JUSE, PRODRIGUEZ, JUSE, P | 2005-07 |
| PAGÁN, Emilio, p PAGLIARULO, Mike, 3b | 2022— | RODRÍGUEZ, Luis, if RODRIGUEZ, Vic, 3b | 1989 |
| PAGLIARULO, Mike, 3b | 1991-93 | ROENICKE Josh n | 2013 |
| PALACIOS, Jermaine, if | 2022 | ROGERS, Kenny, p | 2003 |
| PARK. Byung Ho. 1b/dh | 2016 | ROGGENBURK, Garry, p | 1963, 65-66 |
| *PALMQUIST, Ed. p. PARK, Byung Ho, 1b/dh PARKER, Blake, p. | 2019 | *ROLAND. lim. n. | |
| PARKS, Derek, c | 1992-94 | ROLLINS, Rich, 3b | 1961-68 |
| PARMELEE, Chris, 1b/of PARRA, José, p | 1995-96 | ROMERO, Fernando, p | 2010-20 |
| PASCUAL, Camilo, p | 1961-66 | ROMERO, Jhon, p ROMO, Sergio, p | 2022 |
| PASHNICK, Larry, p | 1984 | RUMO, Sergio, p | 2019-20 |
| *PASTORE, Frank, p PAVANO, Carl, p | 198b 2009-12 | ROOF, Phil, c ROOKER, Brent, of | 1971-76 2020-21 |
| PAZIK. Mike. p | 19/5-// | RORTVFDT. Ben. c. | |
| PELFREY, Mike, p | 2013-15 | ROSARIO, Eddie, of | 2015-20 |
| PERDOMO, Luis, p PERÉZ, Martín, p | 2012 | ROSARIO, Randy, p *ROSEBORO, John, c | 2017 |
| PERKINS Dan n | 1999 | RUCINSKI, Drew, p. | 2017 |
| PERKIŃS, Dan, p PERKINS, Glen, p | 2006-17 | RUIZ, Randy, 1b | 2008 |
| PERLOZZO, Sam. 2b | 1977 | RYAN, Jason, p | 1999-00 |
| *PERRANOSKI, Ron, p PERRY, Jim, p | 1968-/1 1962-79 | RYAN, Joe, pRYAN, Mike of | 2021— |
| PERZANOWSKI, Stan, p | 1978 | KITHE, MING, UI | 2002-03 |
| PETTIBONE, lav. n. | 1983 | С | |
| PETIT, Gregorio, if PIERZYNSKI, A.J., c | 2018 | *SADOWSKI, Ted, p | 1001 00 |
| PIERZYNSKI, A.J., c PINEDA, Michael, p | 2019 | *SALAS, Mark, c | 1961-62 1985-87 |
| PINO. Yohan, n. | 2014 | SAMPSON Beni n | 1998-99 |
| PINTO, Josmil, c | 2013-14 | SANCHEZ, Aaron, p SANCHEZ, Alejandro "Alex", of | 2022 |
| PITTARO, Chris, 2b PLEIS, Bill, p | 1986-87 | SANCHEZ, Alejandro "Alex", of SÁNCHEZ, Gary, c | |
| PLOUEFF Trevor if | 2010-16 | SANCHEZ, Gary, c | 1973 |
| POEPPING, Mike, of. POLANCO, Jorge, if. | 1975 | n olog 20MA2 | 2022 |
| POLANCO, Jorge, if | 2014— | SANFORD, Mo, p. SANÓ, Miguel, if SANTANA, Danny, if/of | 1995 |
| PONSON, Sidney, p POPPEN, Sean, p | 2007 2019-20 | SANU, MIGUEI, IT | 2015-22 2014-17 |
| PORTUGAL, Mark, p | 1985-88 | SANTANA, Dainly, 1701 SANTANA, Ervin, p | 2015-18 |
| *POST, Wally, of | 1963 | SANTANA, Johan, p | 2000-07 |
| POWELL, Hosken, of POWELL, Paul, of | 1978-81 | SANTIAGO, Héctor, p | 2016-17 |
| FOWELL, Faul, 01 | 19/1 | SAVAGE, Jack, p SCARCE, Mac, p SCHAFER, Jordan, of | 1990 |
| T00 | | SCHAFER, Jordan, of | 2014-15 |
| 300 🕅 | | | |

TWINS ALL-TIME ROSTER - 1961-2022

| EVALUE SCHAFER, Logan, of. SCHAFUEDER, Dan, p. SCHOOP, Jonathan, if. "SCHROUL, 41, p. SCHROUL, 46, p. SCHROUL, 46, p. SCHULLETR, 60, p. SCHULLETR, 60, p. SCHULLETR, 50dd, 1b. | SEASOI 20 |
|--|--|
| SCHOOP lonathan if | 1987- |
| | 20 |
| *SCHROLL, AI, p | 19 |
| SCHROM, Ken, p | 1983- |
| SCHUELER, Ron, p | 19 |
| SCHULLSTROM, Erik, p | 1994- |
| SEARS, Todd, 1b | 2002- |
| SEARIS, 1000, 1 D. SERAFINI, Dan, p. SERUM, Gary, p. SEVUK, John, c. SHAVE, Jon, 3 b. | 1996- |
| SERUM, Gary, p | 1977- |
| SEVCIK, John, c | |
| SHAVE, Jon, 3b | |
| SHELLÉNBÁCK, Jim, p | |
| SHELLEMBACK, Jim, p. SHIELDS, Steve, p. SHIELDS, Steve, p. SHIELDS, Steve, p. SHIELDS, Grand "Duck", p. SHEMAR, Matt, p. SHEMAR, Wight, p. SHEMAR, Ruben, of SHEMAR, Ruben, of SHUAC Carlos, p. SIMMONS, Andrelton, if | |
| ^SHIFFLETT, Garland "Duck", p | 19 |
| SHUEMAKEK, Matt, p | 20 |
| ^SIEBLEK, DWIght, p | 1963- |
| SIEKKA, KUDEN, OT | ZU |
| SILVA, Carlos, p | 2004- |
| SIMMUNS, ANDREITON, IT | |
| SINGER, BIII, D | 19 |
| SLAMA, ARTRORY, P | ZUIU- |
| DLEGERO, HAIGH, P | 2017- |
| SLUWET, REVIII, P | 1076 02 05 |
| SMALLET, KOY, SS | 19/6-82, 83- |
| SWELIZER, DEVIN, P | -2019 |
| SIMMONS, Andrelton, if SIMGER, Bill, p. SLAMA, Anthony, p. SLGEGRS, Aaron, p. SLOWEY, Kevin, p. SLOWEY, Kevin, p. SMALLEY, Roy, S. SMELTER, Devin, p. SMITH, Joep, p. SMITH, Joep, p. SMITH, Mike, p. | 2U |
| SMITH Pay c | 2U |
| SMITH, Ray, c SMITH, Ray, p SMITHSON, Mike, p | -1981 |
| OMITTI, NOY, P | -198b |
| SMILEY John o | -48t11384- |
| *SNYDER lim 2h | 1061_62 |
| SODERHOLM Fric 3h | 1071 |
| SOFIFI D. Rick of | |
| MINITSOUN, MINE, D. SNYDER, Jim, D. SNYDER, Jim, 2b. SOFIELD, Rick, 3b. SOFIELD, Rick, of SORRENTO, Paul, 1b. | 1020_ |
| SOTO, Elliot, if SPAN, Denard, of SPEIER, Chris, ss | 2027 |
| SPAN, Denard, of | 2008- |
| SPEIFR Chris ss | 19 |
| ST CLAIRE Randy n | 19 |
| ST. CLAIRE, MIN, SA. STAHOVIAK, Scott, 1b. STAMFIED, Kevin, p. "STANGE Lee, p. "STANGE Lee, p. | 1993 95- |
| STANFIFI D. Kevin. n. | 19 |
| STANGE Lee n | 1961- |
| STASHAK, Cody, p | 2019- |
| STAUFFFR. Tim. p | 20 |
| STEINBACH, Terry, c STENHOUSE, Mike, of | 1997- |
| STENHOUSE Mike of | 19 |
| | |
| STEPHEN, DUZZ, P. STEVENS, Dave, p. STEVART, Kohl, p. STEWART, Shannon, of STIGMAN, Dick, p. | 1994- |
| STEWART, Kohl, n | 2018- |
| STEWART, Shannon, of | 2003- |
| STIGMAN, Dick, p | 1962- |
| *STOBBS, Chuck, p | 19 |
| STRAKER, Les, p | 1987- |
| STRICKLAND, Jim, p | 1971- |
| STIGMAN, DICK, p. *STOBBS, Chuck, p. STRAKER, Les, p. STRICKIAND, Jim, p. *SULIVAN, Frank, p. | 1962- |
| SUCTUNI, Train, p SUTUNI, Murt, c SUZUKI, Kurt, c SWINDELL, Greg, p. | 19 |
| SUZUKI, Kurt, c | 2014- |
| SWARZAK, Anthony, p | 2009, 11- |
| SWINDELL, Greg, p | 199/- |
| т | |
| | |
| FADANI Kovin n | 1000 |
| I TAPANI, Kevin, p | 1989- |
| TAPANI, Kevin, p | 1989- |
| I TAPANI, Kevin, p | |
| I JAPANI, Kevin, p | |
| I APANI, Kevin, p. FELIS, Tomás, c. FEPESCH, Nick, p. FERRELL, Jerry, SS FEUFEL, Tim, 2b. FEWKSRIJRY Rob n | |
| I APANI, Kevin, p. FELIS, Tomás, c. FEPSCH, Nick, p. FERRELI, Jerry, ss. FEUFEL Tim, 2b. FEWKSBURY, Bob, p. HAVFF, Gren, p. | |
| I AAANI, Kevin, p. FELIS, Tomás, c. EPPESON, Nick, p. ERRELL, Jerry, ss EUFEL, lim, 2b. EWKSBURY, Bob, p. HAYER, Greg, p. | 1989- 20 20 1973- 1983- 1997- 19 2012-15 20. |
| ÄPANI, Kevin, p. FELIS, Tomás, c. FPFSCH, Nick, p. FERRELL, Jerry, ss. FERRELL, Jerry, ss. FEUFEL, Imr, 2b. FEWKSBURY, Bob, p. HHAYER, Greg, p. HHELBÅR, Caleb, p. | 1989- 20 20 1973- 1983- 1997- 19 2013-15, 20 |
| ÄPANI, Kevin, p. FELIS, Tomás, c. FPFSCH, Nick, p. FERRELL, Jerry, ss. FERRELL, Jerry, ss. FEUFEL, Imr, 2b. FEWKSBURY, Bob, p. HHAYER, Greg, p. HHELBÅR, Caleb, p. | 1989- 20 20 1973- 1983- 1997- 19 2013-15, 20 2001, 03- 2010, 03- |
| ÄPANI, Kevin, p. FELIS, Tomás, c. FPFSCH, Nick, p. FERRELL, Jerry, ss. FERRELL, Jerry, ss. FEUFEL, Imr, 2b. FEWKSBURY, Bob, p. HHAYER, Greg, p. HHELBÅR, Caleb, p. | |
| ÄPANI, Kevin, p. FELIS, Tomás, c. FPFSCH, Nick, p. FERRELL, Jerry, ss. FERRELL, Jerry, ss. FEUFEL, Imr, 2b. FEWKSBURY, Bob, p. HHAYER, Greg, p. HHELBÅR, Caleb, p. | 1989- 20 20 1973- 1983- 1997- 19 2013-15, 20 2010, 03- 2012- 19 |
| 'ÁPAMI, Kevin, p. EILS, Tomás c. EPESCH, Nick, p. ERRELL, Jerry, ss. EUFEL, lim, 2b. EWKSBURY, Bob, p. HAYER, Greg, p. HIELBAR, Caleb, p. HOMAS, Brad, p. HOMAS, George, of. HOME, Jim, if. | 2010- |
| 'ÁPAMI, Kevin, p. EILS, Tomás c. EPESCH, Nick, p. ERRELL, Jerry, ss. EUFEL, lim, 2b. EWKSBURY, Bob, p. HAYER, Greg, p. HIELBAR, Caleb, p. HOMAS, Brad, p. HOMAS, George, of. HOME, Jim, if. | 2010- |
| 'ÁPAMI, Kevin, p. EILS, Tomás c. EPESCH, Nick, p. ERRELL, Jerry, ss. EUFEL, lim, 2b. EWKSBURY, Bob, p. HAYER, Greg, p. HIELBAR, Caleb, p. HOMAS, Brad, p. HOMAS, George, of. HOME, Jim, if. | 2010- |
| 'ÁPAMI, Kevin, p. EILS, Tomás c. EPESCH, Nick, p. ERRELL, Jerry, ss. EUFEL, lim, 2b. EWKSBURY, Bob, p. HAYER, Greg, p. HIELBAR, Caleb, p. HOMAS, Brad, p. HOMAS, George, of. HOME, Jim, if. | 2010- |
| ÄPAMI, Kevin, p. EILS Tomás, c. EPESCH, Nick, p. ERRELL, Jerry, ss. EUFEL, lim, 2b. EWKSBURY, Bob, p. HAYER, Greg, p. HIELBAR, Caleb, p. HHOMAS, Brad, p. HOMAS, Clete, of. HOMAS, Dray, p. HOMAS, Olete, of. HOME, Jim, i. HOMPSON, Aaron, p. "HOMPSON, Aaron, p. HOMPSON, Danny, ss. HORMBOSGARD, Paul, p. HORNBURG, Iyler, p. | 19 2010- 2014- 1970- 1977- 20 |
| ÄPAMI, Kevin, p. EILS Tomás, c. EPESCH, Nick, p. ERRELL, Jerry, ss. EUFEL, lim, 2b. EWKSBURY, Bob, p. HAYER, Greg, p. HIELBAR, Caleb, p. HHOMAS, Brad, p. HOMAS, Clete, of. HOMAS, Dray, p. HOMAS, Olete, of. HOME, Jim, i. HOMPSON, Aaron, p. "HOMPSON, Aaron, p. HOMPSON, Danny, ss. HORMBOSGARD, Paul, p. HORNBURG, Iyler, p. | 19 2010- 2014- 1970- 1977- 20 |
| ÄPAMI, Kevin, p. EILS Tomás, c. EPESCH, Nick, p. ERRELL, Jerry, ss. EUFEL, lim, 2b. EWKSBURY, Bob, p. HAYER, Greg, p. HIELBAR, Caleb, p. HHOMAS, Brad, p. HOMAS, Clete, of. HOMAS, Dray, p. HOMAS, Olete, of. HOME, Jim, i. HOMPSON, Aaron, p. "HOMPSON, Aaron, p. HOMPSON, Danny, ss. HORMBOSGARD, Paul, p. HORNBURG, Iyler, p. | 19 2010- 2014- 1970- 1977- 20 |
| ÄPAMI, Kevin, p. EILS Tomás, c. EPESCH, Nick, p. ERRELL, Jerry, ss. EUFEL, lim, 2b. EWKSBURY, Bob, p. HAYER, Greg, p. HIELBAR, Caleb, p. HHOMAS, Brad, p. HOMAS, Clete, of. HOMAS, Dray, p. HOMAS, Olete, of. HOME, Jim, i. HOMPSON, Aaron, p. "HOMPSON, Aaron, p. HOMPSON, Danny, ss. HORMBOSGARD, Paul, p. HORNBURG, Iyler, p. | 19 2010- 2014- 1970- 1977- 20 |
| ÄPAMI, Kevin, p. EILS Tomás, c. EPESCH, Nick, p. ERRELL, Jerry, ss. EUFEL, lim, 2b. EWKSBURY, Bob, p. HAYER, Greg, p. HIELBAR, Caleb, p. HHOMAS, Brad, p. HOMAS, Clete, of. HOMAS, Dray, p. HOMAS, Olete, of. HOME, Jim, i. HOMPSON, Aaron, p. "HOMPSON, Aaron, p. HOMPSON, Danny, ss. HORMBOSGARD, Paul, p. HORNBURG, Iyler, p. | 19 2010- 2014- 1970- 1977- 20 |
| IAPANI, Kevin, p. IELIS, Tomás, c. IEPESCH, Nick, p. IEPESCH, Nick, p. IEBRELL, Isrny, ss. IEUFEL, Tim, ?b. IEWKSBURY, Bob, p. IHAYER, Greg, p. IHAYER, Greg, p. IHOMAS, Clebe, of. IHOMAS, George of. IHOMAS, George of. IHOMAS, George of. IHOMAS, Danny, ss. IHORMONDSGARD, Paul, p. IHORME, Im, if. IHORNEURG, Tim, p. IHORNEURG, IER, p. IHORNEURG, IER, p. IHORNEURG, IER, p. IIFEE, Lewis, p. IIFEE, IERRY, 30. IIFEE, IERRY, 30. IIFEE, IERRY, 30. IIFEE, IERRY, 10m, c. TOUBERT, Matt, if | 19 2010- 2014- 1970- 1977- 20 2019- 19 2004- 1969- 2008- 1989- |
| IAPANI, Kevin, p. IELIS, Tomás, c. IEPESCH, Nick, p. IEPESCH, Nick, p. IEBRELL, Isrny, ss. IEUFEL, Tim, ?b. IEWKSBURY, Bob, p. IHAYER, Greg, p. IHAYER, Greg, p. IHOMAS, Clebe, of. IHOMAS, George of. IHOMAS, George of. IHOMAS, George of. IHOMAS, Danny, ss. IHORMONDSGARD, Paul, p. IHORME, Im, if. IHORNEURG, Tim, p. IHORNEURG, IER, p. IHORNEURG, IER, p. IHORNEURG, IER, p. IIFEE, Lewis, p. IIFEE, IERRY, 30. IIFEE, IERRY, 30. IIFEE, IERRY, 30. IIFEE, IERRY, 10m, c. TOUBERT, Matt, if | 19 2010- 2014- 1970- 1977- 20 2019- 19 2004- 1969- 2008- 1989- |
| 'APANI, Kevin, p. FELIS, Tomás, c. FEPSCH, Nick, p. FERRELL, Jerry, ss. EUFEL, Tim, 2b. EUFEL, Tim, 2b. FEWKSBURY, Bob, p. HAYER, Greg, p. HHUBBAR, Caleb, p. HOMAS, Gerge, of. HOMAS, Gerge, of. HOMAS, Gerge, of. HOMAS, Gerge, of. HOME, Im, if. HOME, Im, if. HOME, John, Joh | 19 2010- 2014- 1970- 1977- 20 2019- 19 2004- 1969- 2008- 1989- |
| jāpani, kevin, p IEUS, Tomás, c IEPPSCH, Nick, p IEPRELL, Isrny, ss IEUFEL, Tim, ?b IEWKSBURY, Bob, p IHAYER, Greg, p IHAYER, Greg, p IHOMAS, Brad, p IHOMAS, Brad, p IHOMAS, Clete, of IHOMAS, Brad, p IHOMAS, Olete, of IHOMAS, Olete, of IHOMAS, Dran, p IHOMAS, Olete, of IHOMESON, Danny, ss IHOMPSON, Danny, ss IHOMPSON, Danny, ss IHOMROBOSARO, Paul, p IHORMODISGARO, Paul, p IHORROBOSARO, Paul, p IHORROBOSKARO, Formani, ss IIFEE, Ierry, 3b IISCHINSKI, Tom, c IOULYER, Fred, p IOULYER, Fred, p IONKIN, Michael, p IORREY'S, Carlos, p | 199 2010- 2014- 1970- 1977- 20 2019- 19 2004- 1969- 2008- 1988- 2013- 20 2013- 20 2013- 20 20 20 20 20 20 20 20 20 20 20 20 20 2 |
| IAPANI, Kevin, p IELIS, Tomás, c IEPESCH, Nick, p IEPESCH, Nick, p IEBRELL, Isrry, ss IEUFEL, Tim, b IEWKSBURY, Sob, p IHAYER, Greg, p IHAYER, Greg, p IHAYER, Greg, p IHOMAS, George of IHOMAS, George of IHOMAS, George of IHOMAS, George of IHOMAS, HORNON, BORNON, B | 19 2010- 2014- 1970- 1977- 20 2019- 199 2004- 1969- 2008- 1988- 2013- 20 20 |
| IAPANI, Kevin, p IELIS, Tomás, c IEPESCH, Nick, p IEPESCH, Nick, p IEBRELL, Isrry, ss IEUFEL, Tim, b IEWKSBURY, Sob, p IHAYER, Greg, p IHAYER, Greg, p IHAYER, Greg, p IHOMAS, George of IHOMAS, George of IHOMAS, George of IHOMAS, George of IHOMAS, HORNON, BORNON, B | 19 2010- 2014- 1970- 1977- 20 2019- 199 2004- 1969- 2008- 1988- 2013- 20 20 |
| IAPANI, Kevin, p IELIS, Tomás, c IEPESCH, Nick, p IEPESCH, Nick, p IEBRELL, Isrry, ss IEUFEL, Tim, b IEWKSBURY, Sob, p IHAYER, Greg, p IHAYER, Greg, p IHAYER, Greg, p IHOMAS, George of IHOMAS, George of IHOMAS, George of IHOMAS, George of IHOMAS, HORNON, BORNON, B | 19 2010- 2014- 1970- 1977- 20 2019- 199 2004- 1969- 2008- 1988- 2013- 20 20 |
| TAPANI, Kevin, p. TELIS, Tomás, c. TEPESCH, Nick, p. TERRELL, Jerry, SS TEUFEL, Jim, 2b. TEUREL, Jim, 2b. TEWKSBURY, Sob, p. THAYER, Greg, p. THAYER, Greg, p. THOMAS, Gete, of. THOMAS, Gete, of. THOMAS, Gete, of. THOMAS, Oerge, of. THOME, Jim, if. THORNE, Jim, jim, jim, jim, jim, jim, jim, jim, j | 19 2010- 2014- 1970- 1977- 20 2019- 199 2004- 1969- 2008- 1988- 2013- 20 20 |
| IAPANI, Kevin, p IELIS, Tomás, c IEPESCH, Nick, p IEPESCH, Nick, p IEBRELL, Isrny, ss IEUFEL, Tim, b IEWKSBURY, Sob, p IHAYER, Greg, p IHAYER, Greg, p IHAYER, Greg, p IHOMAS, George of IHOMAS, George of IHOMAS, George of IHOMAS, George, of IHOMAS, How p IHOMAS, George, of IHOMAS, INC. Sob, Sob, Sob, Sob, Sob, Sob, Sob, Sob, | 19 2010-2014-1970-2014-1970-2014-1970-2014-1970-2004-1990-2008-2019-2004-1990-2008-2019-2004-2019-2019-2019-2019-2019-2019-2019-2019 |
| IAPANI, Kevin, p IELIS, Tomás, c IEPESCH, Nick, p IEPESCH, Nick, p IEBRELL, Isrny, ss IEUFEL, Tim, b IEWKSBURY, Sob, p IHAYER, Greg, p IHAYER, Greg, p IHAYER, Greg, p IHOMAS, George of IHOMAS, George of IHOMAS, George of IHOMAS, George, of IHOMAS, How p IHOMAS, George, of IHOMAS, INC. Sob, Sob, Sob, Sob, Sob, Sob, Sob, Sob, | 19 2010-2014-1970-2014-1970-2014-1970-2014-1970-2004-1990-2008-2019-2004-1990-2008-2019-2004-2019-2019-2019-2019-2019-2019-2019-2019 |
| IAPANI, Kevin, p IELIS, Tomás, c IEPESCH, Nick, p IEPESCH, Nick, p IEBRELL, Isrny, ss IEUFEL, Tim, b IEWKSBURY, Sob, p IHAYER, Greg, p IHAYER, Greg, p IHAYER, Greg, p IHOMAS, George of IHOMAS, George of IHOMAS, George of IHOMAS, George, of IHOMAS, How p IHOMAS, George, of IHOMAS, INC. Sob, Sob, Sob, Sob, Sob, Sob, Sob, Sob, | 19 2010-2014-1970-2014-1970-2014-1970-2014-1970-2004-1990-2008-2019-2004-1990-2008-2019-2004-2019-2019-2019-2019-2019-2019-2019-2019 |
| iAPANI, Kevin, p. IEAS T. III. Stands, c. IEPESCH, Nick, p. IEPESCH, Nick, p. IEBRELL, Ism, 2b. IEBRELL, Stands, p. IHAVER, Greg, p. IHAVER, Greg, p. IHAVER, Greg, p. IHAVER, Greg, p. IHOMAS, Brad, p. IHOMAS, Brode, p. IHOMAS, Grove, of. IHOMAS, Grove, of. IHOMAS, Grove, of. IHOMESON, Aaron, p. IHOMESON, Aaron, p. IHOMESON, John, p. IHOMESON, John, p. IHORENDOSAGAP, Paul, P. IHORENDOSAGA | 19 2010- 2014- 1970- 2014- 1970- 1977- 2019- 2019- 2004- 1989- 2008- 2018- 2019- 2019- 1989- 2019- 1989- 201 |
| 'ĀPANI, Kevin, p | 19 2010- 2014- 1970- 2014- 1970- 1977- 2019- 2019- 2004- 1989- 2008- 2018- 2019- 2019- 1989- 2019- 1989- 201 |
| 'ĀPANI, Kevin, p | 19 2010- 2014- 1970- 2014- 1970- 1977- 2019- 2019- 2004- 1989- 2008- 2018- 2019- 2019- 1989- 2019- 1989- 201 |
| 'APANI, Kevin, p 'EILS, Tomás, c FEPSCH, Nick, p. FERRELL, Jerry, ss EUFEL, Tim, 2b EUFEL, Tim, 2b EUFEL, Tim, 2b EUFEL, Tim, 2b HAYER, Greg, p HHAYER, Greg, p HHOMAS, Glete, of HOMAS, George, of HOMAS, George, of HOMAS, George, of HOMAS, HOME, Init, | 19 2010- 2014- 1970- 2014- 1970- 1977- 2019- 2019- 2004- 1989- 2008- 2018- 2019- 2019- 1989- 2019- 1989- 201 |
| 'APANI, Kevin, p. 'APANI, Kevin, p. TEHS, Tomás, c. TEPSCH, Nick, p. TERRELL, Jerry, ss. EUFEL, Tim, 2b. EWKSBURY, Sob, p. HAYER, Greg, p. HHAYER, Greg, p. HHOMAS, Clete, of. HOMAS, George, of. HOMAS, George, of. HOMAS, George, of. HOME, Im, "I". HOMPSON, Aaron, p. "THOMPSON, Barn, p. "THOMPSON, P. "T | 1919 1919 1919 1965- |
| APAMI, Kevin, p. IAPAMI, Kevin, p. IEUS, Tomás, c. IEPESCH, Mick, p. IEBRELI, Jerry, ss. IEUFEL, Tim, 2b. IEWKSBURY, Sob, p. HAYER, Greg, p. HHAYER, Greg, p. HHOMAS, Clete, of. HOMAS, George, of. HOMAS, George, of. HOMAS, George, of. HOMAS, HOME, Johnson, p. "HOME Jim, if. HOME Jim, if. HOMESON, Aaron, p. "HOMPSON, Aaron, p. "HOMPSON, Danny, ss. HORNON, Greg, p. HORNEURG, JUR, p. HORNEURG, JUR, p. HORNEURG, JUR, p. HORSEL, GREG, J. OUBERT, Matt, if. OUBERT, Matt, if. OUIVER, Fred, p. ONKIN, Michael, p. OORKEY, Sonald, if. OORKEY, Sonald, if. OORKEY, Grand, j. OORKEY, Ronald, if. OORYE, Kelvin, Ib. OOSON, Rene, of. TOMANN, Grear, of. | 1919 1919 1919 1965- |

| PLAYER V | SEASONS |
|---|----------------------------------|
| *VALDESPINO, Sandy, ofVALDIVIELSO, José, ss | 1965-67 |
| VALENCIA, Danny, if VALENTIN, Javier, c* VALO, Elmer, of | 2010-12 1997-99, 02 1961 |
| VALDESPINO, Sandy, of VALDIVIELSO, José, ss. VALENCIA, Danny, if. VALENTIN, Javier, c. "VALO, Climer, of. VARGAS, Kennys, dh/1b. VARGAS, Idemaro, if. VARGAND, Louie, p. VARGAND, Louie, p. VARGAND, Andrew n. | 2014-17 2020 2022 — |
| VÁSQUEZ, Esmerling, p | 2012 |
| VERHÖFYEN, John, p. *VERSALLES, Zolio, ss. *VESELIC, Bobb, p. VINCENT, Nick, p. VIOLA, Frank, p. | 1001 67 |
| | 1982-89 |
| WADDELL, Brandon, p | 2021 |
| WALBECK, Matt, c | 1994-96 |
| WALLER, Matt, of | 2022— 1969 |
| WADDELL, Brandon, p. WADE JR, LaMonte, of WALBECK, Matt, c. WALDROP, Kyle, p. WALKER, Todd, 3b. WALLNER, Matt, of WALTERS, Charley, p. WALTERS, Mike, p. WALTERS, Mike, p. WALTERS, Mike, p. WALTON, Danny, of. WARD, Gary, of. | 2012-13 1973, 75 |
| *WARD, Jaý, 3b. WARDLE, Curt, p. WASHINGTON Ron es | 1963-64 |
| WATKINS, SCOTT, PWATKINS. Tommy, if | 1995 |
| WAYNE, Gary, p WEBSTER, Lenny, c WELLS, Bob, p WELLS, Greg "Boomer". 1b | 1989-93 1999-02 1982 |
| WELLS, Bob, p. WELLS, Greg "Boomer", 1b. "WERTZ, Vic, 1b. "WEST, David, p. WHEST, David, p. WHEST, WERTZ, UP, The WEST, David, p. WHEST, WEST, David, p. "WHISENANT, Pete, of | 1963 1989-92 2017 |
| *WHISENÁNT, Peté, of. *WHITBY, Bill, p WHITE, Rodell, of. WHITE, FIDE, Aaron, of. | |
| WHITEFIELD, Aaron, of WHITEHOUSE, Len, p. WILEY, Mark, p. WILFONG, Rob, 2b. | 1983-85 |
| WILLIAMS Albert p | 2017 |
| WILLIAMS, Don, p. WILLIAMS, Glenn, 3b. WILLIAMS, Stan, p. WILLIAMS, Stan, p. WILLIAMS, Glenn, 3b. | |
| WILLING-HAM, JOSN, OT WILLIS, Carl, D. WILSON, Bobby, C. WILSON, Tack, of. WIMMERS, Alex, p. WINDER, Josh, p. WINFELD, Dave, of | 2012-14 |
| WILSON, Iack, or. WIMMERS, Alex, p. WINDER, Josh, p | 2016-17 |
| WINN, Jim, p. WISLER, Matt, p. | |
| WOODS, AI, of WOODS RICHARDSON, Simeon, p | 1986 2022— |
| WINFIELD, Dave, of WINN, Jim, p. WISLER, Matt, p. WOJEF, Larry, if WOODS, Al, of WOODS RICHARDSON, Simeon, p. WOODSON, Dick, p. WORLEY, Vance, p. WORTHINGTON, Al, p. WYNEGAR, Butch, c. | 2013 1964-69 1976-82 |
| Y YETT, Richard, p | |
| YOUNG, Delmon, of | 2008-11 |
| ZAHN, Geoff, p ZEPP, Bill, p *ZIMMERMAN, Jerry, c | 1977-80 1969-70 1962-68 |
| (* — deceased.) 906 players (473 pitchers, 433 posit | ion players) |
| | |

0

Junior Ortiz, 1990-91 Billy Hamilton, 2022

Reno Bertoia, 1961 Billy Martin, 1961 Bernie Allen, 1963-64 Billy Martin, 1965-68 (Coach) Billy Martin, 1969 (Manager) Eric Soderholm, 1971-73 Rich Reese, 1973 Sergio Ferrer, 1974-75 Jerry Terrell, 1975-77 Larry Wolfe, 1978 Jesús Vega, 1980 Tim Corcoran, 1981 Ray Smith, 1982 Houston Jiménez, 1983 Álvaro Espinoza, 1984-86 John Moses, 1988-90 Jarvis Brown, 1991-92 Alex Cole, 1994-95 Otis Nixon, 1998 Jay Canizaro, 2000, '02 Jason Kubel, 2004 Luis Castillo, 2006-07 Orlando Hudson, 2010 Tsuvoshi Nishioka, 2011-12 Alex Presley, 2013 Sam Fuld, 2014 Jordan Schafer, 2014-15

Calio Versalles, 1961-67
Frank Kostro, 1968-69
Graig Nettles, 1969
Frank Crosetti, 1970-71 (Coach)
Bobby Darwin, 1972-75
John Briggs, 1975
Craig Kusick, 1975
Steve Braun, 1976
Randy Bass, 1977
John Castino, 1979-84
Chris Pittaro, 1986-87
Wally Backman, 1989
Nelson Liriano, 1990
Donnie Hill, 1992
Pat Meares, 1993-98
Luis Rivas, 2000-05
Denard Span, 2008-12
Brian Dozier, 2013-18

Nick Gordon, 2021-22

Harmon Killebrew, 1961-74 *Number retired in honor of Killebrew in 1975*

Luis Arraez, 2019-22

Bob Allison, 1961-70 Steve Braun, 1971-75 Gene Mauch, 1976-80 (Manager) Mark Funderburk, 1981 Jim Eisenreich, 1982-84 Chris Speier, 1984 Steve Lombardozzi, 1985-88 Orlando Mercado, 1989 Chip Hale, 1990-95 Paul Molitor, 1996-98 Paul Molitor, 2000-01, '03 (Coach) Augie Ojeda, 2004 Paul Molitor, 2014-18 (Coach/Manager) Ildemaro Vargas, 2020 Carlos Correa, 2022

José Valdivielso, 1961 Don Mincher, 1962-66 Russ Nixon, 1967 Bob Oldis, 1968 (Coach) Leo Cardenas, 1969-70 Danny Thompson, 1970-76 Roy Smalley, 1976-82, "85-87 Ray Smith, 1983 Houston Jiménez, 1984 Jim Dwyer, 1988-90 Pedro Muñoz, 1990-95 Pat Mahomes, 1996 Roberto Kelly, 1996-97 Brent Gates, 1998-99 Michael Cuddyer, 2001-11 Eduardo Esobar, 2012-18 Rocco Baldelli, 2019-22 (Manager)

Billy Consolo, 1961
Ted Lepcio, 1961
Jim Snyder, 1962
Vic Wertz, 1963
Tony Oliva, 1964-75
Tony Oliva, 1976 (Player-Coach)
Tony Oliva, 1977-78, 85-91 (Coach)
*Number retired in honor of
Oliva in 1991*

Lenny Green, 1961-64
Jimmie Hall, 1964-66
Frank Quilici, 1967-70
Paul Ray Powell, 1971
Jim Nettles, 1971-72
Jerry Terrell, 1973-74
Danny Walton, 1975
Dave McKay, 1975-76
Rob Wilfong, 1977-82
Larry Milbourne, 1982
Boomer Wells, 1982
Scott Ullger, 1983
Dave Meier, 1984-85
Greg Gagne, 1987-92
Denny Hocking, 1993-2003
Joe Mauer, 2004-18
*Number retired in honor of
Mauer in 2019*

Hall Naragon, 1961 Johnny Goryl, 1963-64 Bernie Allen, 1965 Andy Kosco, 1965-66 Ron Clark, 1967-69 Paul Ratliff, 1970-71 Phil Roof, 1971-76 Gary Gaetti, 1982-90 David McCarck, 1993-95 Ron Coomer, 1996-2000 Quinton McCracken, 2001 Javier Valentin, 2002 Chris Gomez, 2003 Nick Punto, 2004-10 Jamey Carroll, 2012-13 Kurt Suzuki, 2014-16 Zack Granite, 2017 Derek Shelton, 2019 (Coach) Mitch Garver, 2020-21 Jake Caver, 2022-21

Billy Gardner, 1961
Rich Rollins, 1961–68
Charlie Manuel, 1969–72
Larry Hisle, 1973–77
Bombo Rivera, 1978–80
Mickey Hatcher, 1981–86
Gene Larkin, 1987–93
Matt Walbeck, 1995–96
Orlando Merced, 1998
AJ. Pierzynski, 1998–99
Jason Maxwell, 2000–01
Steve Liddle, 2002–12 (Coach)
Ryan Doumit, 2013
Eduardo Nuñez, 2014–16
Matt Belisle, 2017
Marwin Gonzalez, 2019–20
Andrelton Simmons, 2021
Tim Beckham, 2022

10

Earl Battey, 1961-67 John Roseboro, 1968 Rick Renick, 1968-72 Joe Lis, 1973-74 Pat Bourque, 1974 Lyman Bostock, 1975-77 Hosken Powell, 1978-81 Bobby Mitchell, 1982-83 Jeff Reed, 1984-86 Tom Kelly, 1987-2001 (Manager) *Number retired **

Ron Heny, 1961
George Banks, 1962-64
Frank Kostro, 1964-65
Frank Quilici, 1965
Bernie Allen, 1966
Ted Uhlaender, 1967-69
Brant Alyea, 1970-71
Steve Brye, 1972-76
Terry "Bud" Bulling, 1977
Sal Butera, 1980-82
Rusty Kuntz, 1983
Tim Teurlet, 1983-85
Al Woods, 1986
Tom Nieto, 1987-86
Greg Olson, 1989
Chuck Knoblauch, 1991-97
Jacque Jones, 1999-2005
Josh Rabe, 2006-07
Jason Pridie, 2008-09
Ben Revere, 2011-12
Clete Thomas, 2013
Jason Barlett, 2014

Bernie Allen, 1962-63 Ron Henry, 1964 Joe McCabe, 1964 César Tovar, 1965-72 Danny Walton, 1973 Eric Soderholm, 1974-75 Rich Chiles, 1977-78 Rick Sofield, 1979-81 Lenny Faedo, 1982-84 Tack Wilson, 1983 Mark Salas, 1985-87 Brian Harper, 1988-93 Matt Merullo, 1995 Chip Hale, 1996 Todd Walker, 1997-2000 Danny Ardoin, 2000 Tom Prince, 2001-03 Michael Ryan, 2004-05 Jason Tyner, 2006-07 Adam Éverett, 2008 Alexi Casilla, 2010-12 Chris Herrmann, 2013-15 John Ryan Murphy, 2016 Jake Odorizzi, 2018-20 Emilio Pagán, 2022

Bill Tuttle, 1961-62 Rich Reese, 1964-65 John Roseboro, 1968-69 Dick Woodson, 1972-74 Tom Lundstedt, 1975 Mike Pagliarulo, 1991-93 Todd Walker, 1996 Jerry White, 1999-2012 (Coach) Jason Kubel, 2014 Gene Glynn, 2015-18 (Coach) Ehire Adrianza, 2019-20 Travis Blankenborn, 2021 Trevor Larnach, 2022

14

Pedro Ramos, 1961 Sam Mele, 1961-67 (Manager) Danny Monzon, 1972-73 Glenn Borgmann, 1974-79 Pete Mackanin, 1980-81 Kent Hrbek, 1982-94 *Number retired in honor of Hrbek in 1995*

15

Jack Kralick, 1961-63 Bill Dailey, 1963-64 Al Worthington, 1964-68 George Mitterwald, 1969-73 Randy Hundley, 1974 Dan Ford, 1975-78 Ron Jackson, 1979-81 Tim Laudner, 1981-89 Lenny Webster, 1991-93 Ron Coomer, 1995 Dave Hollins, 1996 Darrin Jackson, 1997 Jon Shave, 1998 Cristian Guzmán, 1999-2004 Brent Abernathy, 2005 Phil Nevin, 2006 Glen Perkins, 2008-17 Jason Castro, 2018-19 Homer Bailey, 2020 JT Riddle, 2021 Gio Urshela, 2022

16

Bert Cueto, 1961 Johnny Goryl, 1962 Joe Nossek, 1964 Jerry Kindall, 1964-65 Ted Uhlaender, 1966 Frank Kostro, 1967 Ron Perranoski, 1968-71 Bob Gebhard, 1971-72 Dan Fife, 1973-74 Tom Kelly, 1975 Eddie Bane, 1975 Butch Wynegar, 1976-82 Frank Viola, 1982-89 Bob Kipper, 1992 Derek Parks, 1992-94 Dan Masteller, 1995 Dan Serafini, 1996-98 Midre Cummings, 1999-2000 Doug Mientkiewicz, 2001-04 Glenn Williams, 2005 Jason Kubel, 2006-11 Josh Willingham, 2012-14 Doug Mientkiewicz, 2016 (Coach) Ehire Adrianza, 2017-18 Jonathan Schoop, 2019 Alex Avila, 2020 Bailey Ober, 2022

17

Camilo Pascual, 1961-66 Jim Merritt, 1967 Joe Grzenda, 1969 Leo Cardenas, 1970-71 Dave LaRoche, 1972 Bill Hands, 1973 Bill Butler, 1974-75 Pete Redfern, 1976-82 Bryan Oelkers, 1983 Eddie Hodge, 1984 Dennis Burtt, 1985-86 Les Straker, 1987-88 Rick Aguilera, 1989 Fred Manrique, 1990 Larry Casian, 1991 Jeff Reboulet, 1992-96 Greg Swindell, 1997-98 Dustan Mohr, 2001-03 Alex Prieto, 2004 Juan Castro, 2005-06

Pat Neshek, 2006-10 Lester Oliveros, 2011-12 Kendrys Morales, 2014 Doug Bernier, 2013-15 José Berríos, 2016-21 Chris Archer, 2022

18

Paul Giel, 1961 Danny McDevitt, 1961 Dick Stigman, 1962-65 Rich Reese, 1966 Jim Ollom, 1967 Tom Hall, 1968 Dick Woodson, 1969 Bill Rigney, 1970-72 (Manager) Eddie Bane, 1973, '76 Mike Pazik, 1975 Mark Wiley, 1975 Don Carrithers, 1977 Greg Thayer, 1978 Paul Hartzell, 1979 Greg Johnston, 1980 Ray Smith, 1981 Terry Felton, 1982 Ken Schrom, 1983-85 Alejandro Sánchez, 1986 Don Baylor, 1987 Tom Herr, 1988 Kelvin Torve, 1988 Shane Rawley, 1989 Paul Sorrento, 1991 Darren Reed, 1992 Eddie Guardado, 1993-2003, '08 Jason Bartlett, 2004-07 Matt Macri, 2008 Luis Ayala, 2009 Orlando Cabrera, 2009 Jason Repko, 2010-11 Ryan Doumit, 2012 Bobby Cuellar, 2013-14 (Coach) Eddie Guardado, 2015-18 (Coach) Mitch Garver, 2019 Kenta Maeda, 2020-22

19

Jim Donohue, 1962 Bill "Shorty" Pleis, 1962-66 Jim Roland, 1967-68 Al Worthington, 1969 Herman Hill, 1970 Sal Campisi, 1971 Jim Strickland, 1971-73 Tom Burgmeier, 1974-77 Roger Erickson, 1978-82 John Pacella, 1982 Rick Lysander, 1983-85 Larry Pashnick, 1984 Roy Smith, 1986 Randy Niemann, 1987 Mark Portugal, 1988 Larry Casian, 1990 Scott Erickson, 1991-95 Greg Hansell, 1996 Bob Tewksbury, 1997 Mike Lincoln, 1999-2000 Grant Balfour, 2001, '03-04 Mike Trombley, 2002 Mike Smith, 2006 Sidney Ponson, 2007 Howie Clark, 2008 Justin Huber, 2009 Danny Valencia, 2010-11 Darin Mastrojanni, 2012-14 Kennys Vargas, 2014-17 Ryne Harper, 2019 Alex Kirilloff, 2022

20

Don Lee, 1961-62 Frank Sullivan, 1962-63 Lee Stange, 1963-64 Bill Bethea, 1964 John Sevcik, 1965 Russ Nixon, 1966-67 Rich Reese, 1967-72 Ken Sanders, 1973
Vic Albury, 1973-76
Gary Serum, 1977-79
Bob Veselic, 1980
Dave Engle, 1981-85
Billy Beane, 1986-87
Mike Mason, 1988
John Christensen, 1988
Vic Rodriguez, 1989
Jack Savage, 1990
Pat Mahomes, 1992-96
Travis Miller, 1997-2002
José Rodriguez, 2002
Lew Ford, 2003-07
Matt Tolbert, 2008-11
Brian Dozier, 2012
Josh Roenicke, 2013
Chris Colabello, 2014
Eddie Rosario, 2015-20
Josh Donaldson, 2021
Chris Paddack, 2022

21

Ray Moore, 1961-63 Garland "Duck" Shifflett, 1964 Bill Fischer, 1964 Gary Dotter, 1964 Bernie Allen, 1966 Walter Bond, 1967 Hank Izquierdo, 1967 Bob Miller, 1968 Tom Hall, 1969-71 Wayne Granger, 1972 Joe Decker, 1973-76 Tom Johnson, 1976-78 Jeff Holly, 1979 Terry Felton, 1979 Lenny Faedo, 1980-81 Greg Johnston, 1981 Jesús Vega, 1982 Jim Lewis, 1983 Keith Comstock, 1984 Andre David, 1984, '86 George Frazier, 1987 Doug Baker, 1988-90 Doug Baker, 1988-90 Mike Trombley, 1992-99 Eric Milton, 2000-03 Henry Blanco, 2004 Bret Boone, 2005 Jason Tyner, 2005 Ruben Sierra, 2006 Matt Garza, 2006-07 Delmon Young, 2008-11 Jason Marquis, 2012 Samuel Deduno, 2012-14 Shane Robinson, 2015 Darin Mastroianni, 2016 Jason Castro, 2017 Tyler Duffey, 2018-22 Austin Davis, 2022

22

Dan Dobbek, 1961 Jerry Zimmerman, 1962-68 Jerry Zimmerman, 1967 (Player-Coach) Tom Tischinski, 1969-71 Tom Norton, 1972 Craig Kusick, 1974-79 John Briggs, 1975 John Verhoeven, 1980-81 Randy Johnson, 1982 Len Whitehouse, 1983-85 Keith Atherton, 1986-88 Carmelo Castillo, 1989-91 Bill Krueger, 1992 George Tsamis, 1993 Carlos Pulido, 1994 Brad Radke, 1996-2006 Carlos Gómez, 2008-09 Danny Valencia, 2012 Matt Carson, 2012 Wilkin Ramirez, 2013 Tim Stauffer, 2015 Miguel Sanó, 2015-22

23

Jim Lemon, 1961-63
Dave Boswell, 1965-70
Ray Corbin, 1971-75
Steve Luebber, 1976
Paul Thormodsgard, 1977-79
Doug Corbett, 1980-82
Pete Filson, 1982-86
Roy Lee Jackson, 1986
Roy Smith, 1987-90
Willie Banks, 1991-93
Matt Walbeck, 1994
Greg Harris, 1995
Tom Quinlan, 1996
Todd Ritchie, 1997
Benj Sampson, 1999
Bobby Kielty, 2001-03
Shannon Stewart, 2003-06
Matthew LeCroy, 2007
Brendan Harris, 2008-10
Rene Tosoni, 2011
Chris Hermann, 2012
Tom Brunansky, 2013-16 (Coach)
Nick Tepesch, 2017
Niko Goodrum, 2017
Mitch Garver, 2018
Nelson Cruz, 2020-21
Royce Lewis, 2022

24

Pete Whisenant, 1961 Ed Palmquist, 1961 Paul Ratliff, 1963 Joe Nossek, 1965-66 Ron Clark, 1966 Andy Kosco, 1967 Jackie Hernández, 1967-68 Darrell Brandon, 1969 Steve Barber, 1970-71 Pete Hamm, 1971 George Thomas, 1971 Glenn Borgmann, 1972 Bill Campbell, 1973-76 Willie Norwood, 1977-80 Chuck Baker, 1981 Tom Brunansky, 1982-88 Shane Mack, 1990-94 Kevin Maas, 1995 Riccardo Ingram, 1995 Greg Myers, 1996-97 Travis Baptist, 1998 Matthew LeCroy, 2000-05 Rondell White, 2006-07 Mike Lamb, 2008 Joe Crede, 2009 Trevor Plouffe, 2010-16 Jaime García, 2017 Ryan LaMarre, 2018 Logan Forsythe, 2018 C.J. Cron. 2019 Josh Donaldson, 2020 Trevor Larnach, 2021 Gary Sánchez, 2022

25

Lamar Jacobs, 1961
Jim Roland, 1964
Jim Roland, 1965
Dwight Siebler, 1965-67
Dwight Siebler, 1965-68
Bruce Look, 1968
Bill Zepp, 1969-70
Rick Dempsey, 1971-72
Mike Adams, 1972-73
Luis Gómez, 1974-77
Damy Goodwin, 1979-81
Randy Bush, 1982-93
Rich Becker, 1993-97
Alex Ochoa, 1998
Doug Mientkiewicz, 1999-2000
Joe Mays, 2001-03, '05
Alexi Casilla, 2006-09
Jim Thome, 2010-11
Erik Komatsu, 2012
Pedro Florimón, 2012-14
Byron Buxton, 2015-22

26Jay Ward, 1963

Jay Wait, 1903. Bud Bloomfield, 1964 Jerry Fosnow, 1964-65 Jim Merritt, 1965-68 Mel Nelson, 1967 Jim Holt, 1970-74 Mike Poepping, 1975 Mike Pazik, 1976 Mike Cubage, 1976-80 Kent Hrbek, 1981 Darrell Brown, 1983-84 Frank Eufemia, 1985 Al Newman, 1987-91 J. T. Bruett, 1992-93 Brian Raabe, 1995-96 Kevin Jarvis, 1997 Javier Valentin, 1997-99 A. J. Pierzynski, 2000-03 Pat Borders, 2004 Boof Bonser, 2006-09 José G. Morales, 2010 Brian Dinkelman, 2011 Eric Fryer, 2014-15 Max Kepler, 2016-22

27

Chuck Stobbs, 1961 Gary Dotter, 1963 Rubén Gómez, 1962 Mike Fornieles, 1963 Johnny Klippstein, 1965-66 Ron Kline, 1967 Danny Morris, 1968-69 Charley Walters, 1969 Jerry Crider, 1969 Minnie Mendoza, 1970 Bucky Guth, 1972 Glenn Borgmann, 1973 Dave Johnson, 1977-78 Mike Bacsik, 1979-80 Al Williams, 1980 Brad Havens, 1981-83 Mark Brown, 1985 Mark Davidson, 1986-88 Lee Tunnell, 1989 Terry Jorgensen, 1992-93 Mike Durant, 1996 David Ortiz, 1997-2002 Justin Morneau, 2003-05 Willie Eyre, 2006 Jeff Cirillo, 2007 Matt Macri, 2008 J.J. Hardy, 2010 Steve Holm, 2011 Chris Parmelee, 2012-14 Brandon Kintzler, 2016-17 John Curtiss, 2017-18 Rvan LaMarre, 2019 Mike Bell. 2020 (Coach) Ryan Jeffers, 2022

28

Don Mincher, 1961
Pedro Ramos, 1961
Pedro Ramos, 1961
Vic Power, 1962-64
Sandy Valdespino, 1965-67
Graig Nettles, 1968
Bert Blyleven, 1970-76, '85-88
Jim Shellenback, 1977
Mac Scarce, 1978
Mike Marshall, 1978-80
Al Williams, 1980-84
Chris Latham, 1998-99
Marcus Jensen, 2000
Jack Cressend, 2001-02
Jesse Crain, 2004-10
*Number retired in honor of
Blyleven in 2011*

29

Julio Becquer, 1961 Fred Lasher, 1963 Wally Post, 1963 Chuck Nieson, 1964 Mel Nelson, 1965 George Mitterwald, 1966 Rod Carew, 1967-78 *Number retired in honor of Carew in 1987*

30

Jimmie Hall, 1963-64 Jay Ward, 1964 Garry Roggenburk, 1965-66 Jim Óllom, 1966 Carroll Hardy, 1967 Hal Haydel, 1970-71 Dave Goltz, 1972-79 Fernando Árroyo, 1980-82 Paul Boris, 1982 Mike Walters, 1983-84 Steve Howe, 1985 Juan Agosto, 1986 Jeff Bittiger, 1987 Francisco Oliveras, 1989 Terry Leach, 1990-91 Gregg Olson, 1997 Mike Morgan, 1998 Brian Buchanan, 2000-02 James Baldwin, 2003 Jose Offerman, 2004 Scott Baker, 2005-12 Kevin Correia, 2013-14 James Beresford, 2016 Jeff Pickler, 2018 (Coach) LaMonte Wade, Jr., 2019-20 Kyle Garlick 2022

3

Bill Dailey, 1963 Jim Perry, 1963-72 Jim Hughes, 1974-77 Darrell Jackson, 1978-82 Ken Brett, 1979 Mike Hart, 1984 Greg Gagne, 1984-86 Dan Schatzeder, 1987 Fred Toliver, 1988-89 Scott Leius, 1990-95 Dan Naulty, 1996-98 Chad Allen, 1999-2001 Rick Reed, 2001-03 J. D. Durbin. 2004 Darnell McDonald, 2007 Juan Morillo, 2009 Alex Burnett, 2010-12 Oswaldo Arcia, 2013-16 Jeff Pickler, 2017 (Coach) Lance Lynn, 2018 Tyler Austin, 2018-19 Austin Adams, 2019 Devin Smeltzer, 2019-22

32 Elmer Valo, 1961

Garry Roggenburk, 1963 Jim Roland, 1966 Dean Chance, 1967-69 Dick Woodson, 1970 Steve Luebber, 1971-72 Tom Johnson, 1975 Bobby Randall, 1976-80 Gary Ward, 1980-83 John Butcher, 1984-86 Neal Heaton, 1986 Dan Gladden, 1987-91 Dave Winfield, 1993-94 LaTroy Hawkins, 1995-2003 Terry Tiffee, 2004-06 Brian Buscher, 2007-09 Ron Mahay, 2010 René Rivera, 2011-15

Logan Schafer, 2016 Drew Rucinski, 2017 Zach Duke, 2018 Oliver Drake, 2018 Matt Shoemaker, 2021 Ralph Garza Jr., 2021 Dereck Rodríguez, 2022

33

Joe Bonikowski, 1962 Jackie Collum, 1962 Rubén Gómez, 1962 Fred Lasher, 1963 Jim "Mudcat" Grant, 1964-67 Luis Tiant, 1970 Pete Hamm, 1971 Mike Pazik, 1977 Mike Marshall, 1978 Dave Edwards, 1978-80 Jack O'Connor, 1981-84 Mike Stenhouse, 1985 Frank Pastore, 1986 Sal Butera, 1987 Tom Herr, 1988 Mike Cook, 1989 Bernardo Brito, 1992-93, '95 Frankie Rodriguez, 1995-98 J. C. Romero, 1999-2005 Justin Morneau, 2006-13 Tommy Milone, 2015-16 James Rowson, 2017-18 (Coach) Martín Pérez, 2019 J.A. Happ, 2021 John Gant, 2021 Jayce Tingler, 2022 (Coach)

34

Jim Roland, 1963
Dwight Siebler, 1964
Ron Clark, 1966
Ted Uhlaender, 1966
Ted Uhlaender, 1966
Pete Hamm, 1970
Jim Nettles, 1970
Ron Schueler, 1977
Jose M. Morales, 1978-80
Don Cooper, 1981-82
Kirby Puckett, 1984-95
*Number retired in honor of Puckett
in 1997*

35

Ted Sadowski, 1961
Joe Altobelli, 1961
Gerry Arrigo, 1963-64
Pete Cimino, 1966
Ron Keller, 1966
Graig Nettles, 1967
Stan Williams, 1970-71
Bob Gorinski, 1977
Gary Ward, 1979
Mike Kinnuen, 1980
Bob Veselic, 1981
Jay Pettibone, 1983
Pat Putnam, 1984
Tom Klawitter, 1985
John Candelaria, 1990
Ron Gardenhire, 1991-2014 (Coach/Mgr.)
Dillon Gee, 2017
Michael Pineda, 2019-21
Hank Conger, 2022 (Coach)

36

Jim Kaat, 1961-73 Jieff Holly, 1977-78 Jerry Koosman, 1979-81 Jeff Little, 1982 Curt Wardle, 1984-85 Mark Portugal, 1985-87 Joe Niekro, 1987-88 Steve Shields, 1989 Kevin Tapani, 1989-95 Terry Steinbach, 1997-99 Rick Reed, 2001 Warren Morris, 2002 Joe Nathan, 2004-11 Clete Thomas, 2012 Terry Steinbach, 2013-14 (Coach) Blaine Boyer, 2015 Robbie Grossman, 2016-18 Tyler Clippard, 2020 *Number retired in honor of Kaat in 2022*

37

Tony Oliva, 1962-63 Steve Brye, 1970-71 Bill Butler, 1977 Roric Harrison, 1978 Dan Graham, 1979 Jesús Vega, 1979 Terry Felton, 1980-81 Bobby Castillo, 1982-84 Rich Yett, 1985 Ray Fontenot, 1986 Dan Schatzeder, 1988 Paul Abbott, 1990-92 Scott Stahoviak, 1993, '95-98 Adam Johnson, 2001 Kenny Rogers, 2003 Dennys Reyes, 2006-08 Ron Mahay, 2009 Ben Revere, 2010 Jim Hoey, 2011 Sean Burroughs, 2012 Mike Pelfrey, 2013-15 Juan Centeno, 2016 Jeff Smith, 2017-18 (Coach) Matt Wisler, 2020 Tzu Wei-Lin, 2021 Dylan Bundy, 2022

38

Fred Bruckbauer, 1961
Marty Martinez, 1962
Tony Oliva, 1964
Ron Keller, 1969
Rick Dempsey, 1970
Geoff Zahn, 1977-80
Ron Washington, 1981-86
Steve Carlton, 1987-88
Karl Best, 1988
Randy St. Claire, 1989
Rick Aguilera, 1990-99
Sean Bergman, 2000
Casey Blake, 2000-02
Adam Johnson, 2003
Aaron Fultz, 2004
Luis Rodríguez, 2005-07
Philip Humber, 2008-09
Luke Hughes, 2010-12
Cole De Vries, 2012-13
Logan Darnell, 2014-15
Chris Gimenez, 2017
Matt Beliske, 2018
Blake Parker, 2019
Cory Gearrin, 2020
Rob Refsnyder, 2021
Joe Smith, 2022
Matt Wallher, 2022

39

Lee Stange, 1961-63 Jim Nettles, 1970 Stan Perzanowski, 1978 Brad Havens, 1981 Gary Gaetti, 1981 Ron Davis, 1982-86 George Frazier, 1986 Dwight Lowry, 1988 Mike Dyer, 1989 David West, 1991-92 Steve Dunn, 1994-95 Damian Miller, 1997 Bob Tewksbury, 1998 Chad Moeller, 2000 Juan Rincón, 2001-08 R.A. Dickey, 2009 Anthony Stama, 2010-11 P.J. Walters, 2012-13 Danny Santana, 2014-17 Adam Wilk, 2017 Trevor Hildenberger, 2017-19 Ryan Jeffers, 2020 Sandy León, 2022

40

Ed Palmquist, 1961
Bill "Shorty" Pleis, 1961
Cotton Nash, 1970
Joe Nossek, 1976 (Goach)
Sam Perlozzo, 1977
John Sutton, 1978
Kevin Stanfield, 1979
Jack Hobbs, 1981
Juan Berenguer, 1987-90
Steve Bedroisain, 1991
Marty Cordova, 1995-99
John Barnes, 2000-01
Rick Anderson, 2002-14 (Coach)
Butch Davis, 2015-16 (Coach)
Bartolo Colón, 2017 (Goach)
Bartolo Colón, 2017
Gregorio Petit, 2018

4

Gary Dotter, 1961 John Sevcik, 1965 Mike Pazik, 1975 Eddie Lyons, 1976 (Coach) Karl Kuehl, 1977-82 (Coach) Tom Kelly, 1983-86 (Coach) Tom Kelly, 1983-86 (Coach) Tom Kelly, 1986 (Manager) Jeff Reardon, 1987-89 Richard Garces, 1990, '93 Rich Yett, 1990 Dave Stevens, 1994-97 Eric Milton, 1998-99 Michael Restovich, 2002-04 Chris Heintz, 2005-07 Bobby Korecky, 2008 Drew Butera, 2010-13 Scott Ullger, 2014 (Coach) Neil Allen, 2015-17 (Coach) Garvin Alston, 2018 (Coach) lan Miller, 2019 Shaun Anderson, 2021 Beau Burrows, 2021 Joe Ryan, 2022

42

Gerry Arrigo, 1961
Jim Manning, 1962
Buzz Stephen, 1968
Ralph Rowe, 1972-75 (Coach)
Don McMahon, 1976-77 (Coach)
Camilo Pascual, 1978-80 (Coach)
Billy Gardner, 1981-85 (Coach/Mgr.)
Dick Such, 1985-97 (Coach)
Butch Huskey, 2000
Mike Jackson, 2002
*Number retired throughout baseball in

43

Al Schroll, 1961
Don Williams, 1963
Cal Ermer, 1967-68 (Manager)
Art Fowler, 1969 (Coach)
Frank Quilici, 1971-75 (Coach/Mgr.)
Jerry Zimmerman, 1976-80 (Coach)
Rick Stelmaszek, 1981-2012 (Coach)
Josmil Pinto, 2013-14
Mitch Garver, 2017
Addison Reed, 2018
Lewis Thorpe, 2019-21
Aaron Sanchez, 2022

Jim Roland, 1962, '64 Vern Morgan, 1969-75 (Coach) Ken Landreaux, 1979-80 Mickey Hatcher, 1981 Jim Lémon, 1981-84 (Coach) Ray Miller, 1985-86 (Manager) Rick Renick, 1987-90 (Coach) Chili Davis, 1991-92 Jim Deshaies, 1993-94 Jerald Clark, 1995 Dick Such. 1997-2001 (Coach) David Lamb, 2002 Rob Bowen, 2003-04 Ramón Ortiz, 2007 Ryan Jorgenson, 2008 Bobby Keppel, 2009 Randy Flores, 2010 Chuck James, 2011 Matt Maloney, 2012 Kyle Gibson, 2013-19 Rich Hill, 2020 lan Hamilton, 2022

45 Ted Sadowski, 1962 Jim Holt, 1968

Johnny Goryl, 1969, '79-80 (Coach) Bob Rodgers, 1970-74 (Coach) Lee Stange, 1975 (Coach) Johnny Goryl, 1979-81 (Coach/

Jim Shellenback, 1983 (Coach) Wayne Terwilliger, 1986-94 Terry Mulholland, 2004-05 Scott Ullger, 1995-2004, '06-13 C(Coach)
Phil Hughes, 2014-18
Taylor Motter, 2018
Jeremy Hefner, 2019 (Coach)
Kyle Barraclough, 2021
Jharel Cotton, 2022

46

Gerry Arrigo, 1962 George Case, 1968 (Coach) Charlie Silvera, 1969 (Coach) Mary Grissom, 1970-71 (Coach) Al Worthington, 1972-73 (Coach) Johnny Podres, 1981-85 (Coach) Joe Klink, 1987 Germán González, 1988-89 Scott Erickson, 1990 Terry Crowley, 1991-98 (Coach) Bob Wells, 1999-2002 Alex Prieto, 2003 Terry Mulholland, 2004 Scott Ullger, 2004-05 (Coach) Joe Vavra, 2006-17 (Coach) Bobby Wilson, 2018 Chris Gimenez, 2018 Tony Diaz, 2019-22 (Coach)

Georges Maranda, 1962 Sandy Valdespino, 1965 Early Wynn, 1967-69 (Coach) Sherry Robertson, 1970 (Coach) Gary Wayne, 1989-90, '92 Jack Morris, 1991 Bret Merriman, 1993-94 Rich Robertson, 1995-97 Corey Koskie, 1998-2004 Francisco Liriano, 2005-12 Ricky Nolasco, 2014-16 Craig Breslow, 2017 Dietrich Enns, 2017 Wes Johnson, 2019-22 (Coach)

Joe McCabe, 1964 Johnny Goryl, 1968 (Coach) Eric Soderholm, 1971 Bill Singer, 1976 Mike Smithson, 1984-87 Jim Winn, 1988 Jerry White, 1989, 95 (Coach) Gary Wayne, 1991 Larry Casian, 1992-94 Carl Pavano, 2009-12 Lester Oliveros, 2014 Torii Hunter, 1997-07, '15 Alex Colomé, 2021 Tyler Thornburg, 2022 Jorge López, 2022

Bud Bloomfield, 1964 Bob Miller, 1968-69 Bill Hands, 1974 Allan Anderson, 1986-91 Luis Quinones, 1992 Mike Hartley, 1993 Dan Perkins, 1999 Kyle Lohse, 2001-06 Jason Miller, 2007 Craig Breslow, 2008-09 Jeff Manship, 2009-12 Vance Worley, 2013 Tommy Milone, 2014 Kevin Jepsen, 2015-16 Adalberto Mejía, 2016-19 Sam Dyson, 2019 Juan Minaya, 2021-22 Louie Varland, 2022

50

David West, 1989-90 Matt Lawton, 1995-2001 Kevin Frederick, 2002 Jesse Orosco, 2003 Joe Beimel, 2004 Garrett Jones, 2007 José Mijares, 2008-11 Casey Fien, 2012-16 Neil Ramirez, 2016 Jason Wheeler, 2017 Chris Heston, 2017 Aaron Slegers, 2017-18 Brent Rooker, 2020-21 Jhon Romero, 2022

Cookie Lavagetto, 1961 (Manager) George Strickland, 1962 (Coach) Hal Naragon, 1963-66 (Coach) Dave Engle, 1981 Greg Booker, 1989 Carl Willis, 1991-95 Scott Watkins, 1995 Mike Milchin, 1996 Brent Brede, 1996-97 Doug Mientkiewicz, 1998 Rob Radlosky, 1999 Matt Kinney, 2000, '02 Carlos Pulido, 2003-04 Corky Miller, 2005 Julio DePaula, 2007 Brian Fuentes, 2010 Anthony Swarzak, 2009, '11-14 Alex Meyer, 2015-16 Alex Wimmers, 2016-17 Johnny Field, 2018 Mike Morin, 2019 Carlos Torres, 2019 Brusdar Graterol, 2019 Luke Farrell, 2021 Chi Chi González, 2022 Tyler Mahle, 2022

Ed Lopat, 1961 (Coach) Ed Fitz Gerald, 1962-64 (Coach) Jim Lemon, 1965-67 (Coach) Lenny Webster, 1989-90 Mauro Gozzo, 1992 Derek Lee, 1993 Kevin Campbell, 1994-95 Scott Klingenbeck, 1995-96 Shane Bowers, 1997 Danny Mota, 2000 Tony Fiore, 2001-03 Carlos Silva, 2004-07 Brian Duensing, 2009-15 Byung Ho Park, 2016 Zack Littell, 2018-20 Michael Fulmer, 2022

Floyd Baker, 1961-64 (Coach) Johnny Sain, 1965-66 (Coach) Charlie Lea, 1989 Mark Guthrie, 1989-95 Benj Sampson, 1998 Joe Mays, 1999-2000 Mike Duvall, 2001-02 Nick Blackburn, 2007-12 Gene Glynn, 2013 (Coach) Kris Johnson, 2014 Pat Light, 2016 Hector Santiago, 2017 David Hale, 2018 Kohl Stewart, 2018-19 Danny Coulombe, 2020-22

Sam Mele, 1961 (Coach) Gordon Maltzberger, 1962-64 (Coach) Tim Drummond, 1989-90 Keith Garagozzo, 1994 Mo Sanford, 1995 Jason Ryan, 1999-2000 Mike Ryan, 2002-03 Phil Dumatrait, 2011 Eric Fryer, 2013 Matt Guerrier, 2004-10, '14 Ervin Santana, 2015-18 Sergio Romo, 2019-20 Derek Law, 2021 Sonny Gray, 2022

55 Clyde McCullough, 1961 (Coach) Danny Thompson, 1970 Paul Sorrento, 1989-90 Oscar Muñoz, 1995 Mark Redman, 1999-2001 Mike Fetters, 2003 Mike Redmond, 2005-09 Clay Condrey, 2010 Matt Capps, 2010-12 Chris Colabello, 2013 Neal Cotts, 2015 Taylor Rogers, 2016-21 Mark Contreras, 2022

56

Terry Jorgensen, 1989 José Parra, 1995-96 Cleatus Davidson, 1999 Brad Thomas, 2001, '03-04 Travis Bowyer, 2005 Carmen Cali, 2007 Randy Ruiz, 2008 Rob Delaney, 2010 Dusty Hughes, 2011 Caleb Thielbar, 2013-15, '21-22 Tyler Duffey, 2015-17 Fernando Rodney, 2018

Tippy Martinez, 1988 John Smiley, 1992 Greg Brummett, 1993 Vince Horsman, 1995 Scott Aldred, 1996-97 Gary Rath, 1999 Johan Santana, 2000-07 Kyle Waldrop, 2011-12 Ryan Pressly, 2013-18 Hansel Robles, 2021 Edgar García, 2021

58

Bill Whitby, 1964 Chip Hale, 1989 Denny Neagle, 1991 Erik Schullstrom, 1994-95 Héctor Carrasco, 1998-2001 Todd Sears, 2002-03 Seth Greisinger, 2004 José G. Morales, 2007, '09 Clay Condrey, 2010 Scott Diamond, 2011-13 A.J. Achter, 2014-15 Fernando Abad, 2016 Andrew Albers, 2016 Justin Haley, 2017 Tim Melville, 2017 Gabriel Moya, 2017-18 Aaron Whitefield, 2020 Brandon Waddell, 2021 Nick Vincent, 2021 Trevor Megill, 2022

59

Tom Edens, 1991-92 Mike Maksudian, 1993 Brad Radke, 1995 Erik Bennett, 1996 Travis Miller, 1996 Chris Latham, 1997 Jack Cressend, 2000-01 Todd Jones, 2001 Micheal Nakamura. 2003 Dave Gassner, 2005 Kevin Slowey, 2007-11 Esmerling Vásquez, 2012 Michael Tonkin, 2013-17 Stephen Gonsalves, 2018 Jhoan Duran, 2022

60

Glen Perkins, 2006-07 Brian Bass, 2008 Sean Henn, 2009 Jon Rauch, 2009-10 Jeff Gray, 2012 Pedro Hernández, 2013 J.T. Chargois, 2016 Jake Cave, 2018-21 José Godoy, 2022

6

Tommy Watkins, 2007 Liván Hernández, 2008 Kevin Mulvey, 2009 Matt Fox, 2010 Eric Hacker, 2011 Jared Burton, 2012-14 Ryan O'Rourke, 2015-16 Tyler Kinley, 2018 Chase De Jong, 2018-19 Cody Stashak, 2019-22

62 Al Newman, 2002-05 (Coach) Joel Lepel, 2006 (Coach) Liam Hendriks, 2011-13 J.R. Graham, 2015-16 Buddy Boshers, 2016-17 Andrew Vasquez, 2018-19

Armando Gabino, 2009 Joe Benson, 2011 Andrew Albers, 2013 Yohan Pino, 2014 Rudy Hernandez, 2015-22 (Coach)

Bill Springman, 2000 (Coach) Eric Rasmussen, 2009 (Coach) Chris Parmelee, 2011 Tyler Robertson, 2013 Shairon Martis, 2013 Aaron Thompson, 2014-15 Pat Dean, 2016 Randy Rosario, 2017 Willians Astudillo, 2018-21 Jose Miranda, 2022

65

Trevor May, 2014-20 lan Gibaut, 2021 Griffin Jax, 2022

66

Hector Santiago, 2016 Nik Turley, 2017 Juan Graterol, 2018 Jorge Alcala, 2019-22

67

Luis Perdomo, 2012 Max Kepler, 2015 Alan Busenitz, 2017-18 Bill Evers, 2019, '21 (Coach) Gilberto Celestino, 2022

68

Phil Roof, 2000, 11 (Coach) Matt Magill, 2018-19 Randy Dobnak, 2019-21

Ben Rortvedt, 2021 Ronny Henriquez, 2022

Joe Roa, 2004 Sean Poppen, 2019-20 Jovani Moran, 2021-22

Pat Neshek, 2006 Caleb Thielbar, 2020

Ronald Torreyes, 2019 Travis Blankenhorn, 2020 Joe Ryan, 2021 Josh Winder, 2022

Nate Dammann, 2020-22 (Coach)

Felíx Jorge, 2017 Alex Kirilloff, 2020 Tomás Telis, 2021

Tony Batista, 2006 Fernando Romero, 2018-19 Andrew Albers, 2021 Cole Sands, 2022

Simeon Woods Richardson, 2022

79 Gilberto Celestino, 2021 David Popkins, 2022 (Coach)

Rvan Eades, 2019

James Rowson, 2019 (Coach) Bailey Ober, 2021

Griffin Jax, 2021

Edgar Varela, 2020-21 (Coach) Colby Suggs, 2022 (Coach)

Charlie Barnes, 2021

86

Edwar Colina, 2020

Jermaine Palacios, 2022

Pete Maki, 2020-22 (Coach)

Drew Maggi, 2021

Caleb Hamilton, 2022

Luis Ramirez, 2022 (Coach)

99 Logan Morrison, 2018 Yennier Cano. 2022





TUNE IN AFTER EVERY GAME

DOWNLOAD THE AUDACY APP TO LISTEN WORLDWIDE





| No. Out | | | IWI | M9 I NANE9 I | 301-40 | 4 J | |
|--|---|---------------------------|--------------------|--|---------------|-------------------|-------------------|
| Fig. 1 | | | | | | TRADED | POS. 3b |
| 2 | 1 | 6-1-61 | Kansas City | Bill Tuttle | of | | |
| 3 | | | | The state of the s | nr | Paul Giel | p SS |
| 1.30-6.2 Cleveland Jerry Zimmerman C. Dan Dobbek | | b-1-b1 | Willwaukee | Billy Martin | ZD | BIIIV Cordoor | ss 2b |
| 1 | | D-14-D1 | New York-AL | Danny WcDevitt | p | Dan Dabbak | Of |
| S | | 1-30-02 | Cleveland | Vic Power | | Padro Ramos | p |
| 6 5 25-26.52 Cleveland Number (offee) p Don Lee Collism 8 5 2.5 Cleveland Jim Perry p Dack Entitle (offer) 10 6-15-64 Cleveland Jim Perry p Centrol (offer) Clevel (offer) 11 10-15-64 Cleveland Jim Grant De Nicola (offer) Centrol (offer) Centrol (offer) 11 10-15-64 Cleveland Centrol (offer) | 3 | 4 2 02 | Olevelalla | Dick Stigman | | i curo italiios | |
| S-20-62 Clewland Ruben Comez Dacke Cellum Corge Mararda S-2-52 Clewland Min Grant Decorge Banks Min Grant Min | 6 | 5-29-62 | Los Angeles-AL | Jim Donohue | P D | Don Lee | p p |
| Secretary Control Co | | 8-20-62 | Cleveland | Rubén Gómez | P D | lackie Collum | D |
| Section Sect | | | | | | Georges Maranda | , p |
| Section Sect | 8 | 5-2-63 | | Jim Perry | p | Jack Kralick | p p of |
| 10 5-15-64 Celerland | 9 | 6-11-64 | Los Angeles-AL | Frank Kostro | óf | Lenny Green | of |
| 10-15-44 Washington Rep Refer Carlo McGabe Chuck Schilling 26 Deck McGabe Chuck Schilling 26 Deck Riginan 26 | | | | | | Vic Power | 1b 3b |
| 11 19-15-44 Cincimital Cesar lovar | 10 | 6-15-64 | Cleveland | Jim Grant | р | George Banks | 3b |
| 12 12-4-6-6 Boston | 99 | | | | | Lee Stange | p C |
| 12-2-66 | 11 | 10-13-04 | Washington | Céast Tours | | Joe Wiccabe | <u>c</u> |
| 12-2-66 | 12 | 12-4-04 | Rocton | Puce Nivon | | loce Calero | p 1b |
| Section | 10 | 4 0 00 | Doston | Chuck Schilling | | Dick Stigman | 10 n |
| Section | 14 | 12-2-66 | California | Dean Chance | | Pete Cimino | p p of |
| 12-3-66 | | | | Jackie Hernandez | | Jimmie Hall | of |
| 12-3-66 | | | | | | Don Mincher | 1b 2b |
| 11-28-67 | 15 | 12-3-66 | Washington | Ron Kline | р | | 2b |
| Ron Peranoski December Dece | N-28 | | | | | Camilo Pascual | p p |
| 1 | 16 | 11-28-67 | Los Angeles-NL | Bob Miller | | Jim Grant | p |
| 12-2-67 | | | | Kon Perranoski | | Zoilo Versalles | SS |
| 18 | 17 | | Bittakiiker | John Koseboro | | Dan Vilna | |
| 19 | 17 | | Cincinnati | DOD OHVEL | | KOII KIIIIE | Ď |
| 27 | 10 | 11-71-00 | Chicago AT | Cotton Nach | | Jilli Wellitt | Š |
| 12-12-69 Cleveland | | 7-8-69 | Seattle | Darrell Brandon | | Ron Clark | p P p 3b |
| Stan Williams | 2ĭ | 12-17-69 | Cleveland | Luis Tiant | | Dean Chance | p |
| 22 3-21-70 Washington Brain Alyea of Graig Matters fed Unleander | | 12 12 00 | Olovolanu | Stan Williams | | Bob Miller | n h |
| Technique Tech | | | | otan minanio | ۲ | Graig Nettles | р 3b |
| 22 3-21-70 Washington Brant Alpea of Doc greenda Charley Walters | | | | | | Ted Ühlaender | of |
| 23 10-20-70 St. Louis Sal Campist p Herman Hill | 22 | 3-21-70 | Washington | Brant Alyea | of | Joe Grzenda | p |
| Detroit Mike Adams Of Bill Zepp | | | | | | Charley Walters | p of |
| 24 3-29-71 Detroit Mike Adams of Bill Zepp | 23 | 10-20-70 | St. Louis | Sal Campisi | | Herman Hill | |
| Art Clifford | 20.2 | | | Jim Kennedy | SŞ | Bob Wissler | of |
| 25 | 24 | 3-29-71 | Detroit | Mike Adams | of | Bill Zepp | p |
| 25 | າະ | | Melinonikoo | Art Clittora | <u>p</u> | Davi Datlitt | C |
| Fred Rico Of Paul Powell | 25 | | Milimankee | Pilli K001 | | Paul Kalliii | <u>C</u> |
| 27 10-22-71 Los Angeles-NL Bob Darwin of Paul Powell | 20 | 3-1-/1 | St. Louis | Fred Rice | | Stall Williams | þ |
| 12-3-11 | 27 | Tn-22-71 | Los Angeles-NI | Roh Darwin | h | Paul Powell | of |
| 12-3-11 | 28 | ····· † ĭ - 3ō - 7 † ···· | California | Dave LaRoche | | Leo Cardenas | SS |
| 11-31-72 | 29 | 12-3-71 | | Wayne Granger | | Tom Hall | P |
| 10-31-72 | 30 | 4-7-72 | Cincinnatí | Greg Garrett | | Pete Hamm | |
| 11-29-72 St. Louis | 31 | 10-31-72 | New York-AL | Dan Walton | óf | Rick Dempsey | p C |
| 11-30-72 | 32 | 11-29-72 | St. Louis | John Cumberland | | Wayne Granger | p |
| Ken Reynolds | *************************************** | | | Larry Hisle | of | | |
| Temperature Commons | 33 | 11-30-72 | Philadelphia | Joe Lis | | Cesar Iovar | of |
| 1-30-72 | | | | Ken Sandars | p | | |
| Bill Hands | 3/1 | פלבחברוד | Chicago M | loo Docker | | Nave LaPoche | n |
| Bob Maneely | J-T | 11 30 72 | Ollicago NE | Rill Hands | | Dave Landene | Р |
| 35 3-27-73 Detroit Danny Fife Danny Fire Danny Fife Dann | | | | Boh Maneely | n n | | |
| 36 3-28-73 Milwaukee Mike Ferraro 3b Ken Reynolds 37 10-27-73 Kansas City Tom Burgmeier p Ken Giff 38 10-27-73 Los Angeles-NL Jim Fairey of Chiarlie Manuel 39 12-6-73 Los Angeles-NL Jim Fairey of Chiarlie Manuel 39 12-6-73 Chicago-NL Randy Hundley c George Mitterwald 40 5-4-74 New York-AL Mike Pazik p Dick Woodson 41 8-19-74 Dakland Pat Bourque 1b Jim Holt 42 10-23-74 Dakland Dan Ford of Pat Bourque Dennis Myers p Dan Ford Dennis Myers p Danny Walfton Mike Cubbage 3b Bert Blyleven Dan Ford Dan For | 35 | 3-27-73 | Detroit | Danny Fife | D | Jim Perry | D |
| 12-6-73 | 36 | 3-28-73 | Mîlwaukee | Mike Ferraro | 3b | Ken Reynolds | p |
| 12-6-7-3 | 37 | 10-27-73 | Kansas City | Tom Burgmeier | p | Ken Giff | p of |
| 12-6-73 | 38 | 10-27-73 | Los Angeles-NL | Jim Fairey | | Charlie Manuel | of |
| 1 | 39 | 12-6-73 | Chicago-NL | Randy Hundley | Ç | George Mitterwald | C P 1b |
| 10-23-74 | | 5-4-/4 | New York-AL | MIKE PAZIK | <u>.</u> | DICK WOODSON | , <u>p</u> |
| Dennis Myers | | 0-13-74 | Uakland Nakland | rai poulyte Dan Ford | | | 1 <u>0</u> 1b |
| 43 6-14-75 Milwaukee | 44 | 10-23-74 | Vaniallu | | | r at bourdde | 10 |
| 10-24-75 | 43 | 6-14-75 | Milwaukee | Inhn Rriggs | h | Roh Darwin | of |
| Mike Cubbage | 44 | 10-24-75 | Philadelphia | Larry Cox | | Sergio Ferrer | SS |
| Mike Cubbage | | 12-23-75 | Los Angeles-NI | Bob Randall | | | of |
| Jim Gideon | 46 | 6-Ĭ-76 | Texas | Mike Cubbage | 3 <u>წ</u> | Bert Blyleven | p |
| Bill Singer Property Roy Smalley Roy | | - | | Jim Gideon | | Danny Thompson | ss |
| Roy Smalley Ss | | | | | | - • | |
| Ron Jackson 1b | *************************************** | | | Roy Smalley | SS | | |
| 12-8-78 | 4/ | 12-4-78 | California | Danny Goodwin | | Dan Ford | of |
| Paul Hartzell | 7g | מרימיתן | Now Vort Ni | KON JACKSON | | Cear Field | |
| Paul Hartzell p Brad Harvens p | 48 | 12-8-78 | New YORK-NL | Jerry Roosman | р | Greg Field | p |
| Paul Hartzell p Brad Harvens p | 7g | מל_ל_ל | California | Dave Engle | | Rod Carew | р 1b |
| Brad Havens | +3 | 2-3-13 | vaiiiviiiid | Paul Hartzell | | NOU GAIGW | 10 |
| Fig. 2 | | | | Brad Havens | U h | | |
| 50 2-12-79 Boston Dave Coleman Of Larry Wolfe | | | | | of | | |
| 54 12-8-80 San Diego Chuck Baker S. Dave Edwards 55 12-12-80 Seattle Byron McLaughlin p. Willie Norwood 56 3-30-81 Los Angeles-NL Mickey Hatcher of Ken Landreaux Matt Reves p Kelly Snider 1b 57 8-22-81 Detroit Tim Corcoran 1b Ron Jackson 58 8-30-81 Chicago-AL Randy Johnson of Jerry Koosman | 50 | 2-12-79 | | Dave Coleman | öf | Larry Wolfe | 3b |
| 54 12-8-80 San Diego Chuck Baker S. Dave Edwards 55 12-12-80 Seattle Byron McLaughlin p. Willie Norwood 56 3-30-81 Los Angeles-NL Mickey Hatcher of Ken Landreaux Matt Reves p Kelly Snider 1b 57 8-22-81 Detroit Tim Corcoran 1b Ron Jackson 58 8-30-81 Chicago-AL Randy Johnson of Jerry Koosman | 51 | 4-2-79 | Chicago-AL | John Verhoeven | | John Sutton | P |
| 54 12-8-80 San Diego Chuck Baker S. Dave Edwards 55 12-12-80 Seattle Byron McLaughlin p. Willie Norwood 56 3-30-81 Los Angeles-NL Mickey Hatcher of Ken Landreaux Matt Reves p Kelly Snider 1b 57 8-22-81 Detroit Tim Corcoran 1b Ron Jackson 58 8-30-81 Chicago-AL Randy Johnson of Jerry Koosman | 52 | 12-6-79 | Philadelphia | Pete Mackanin | 2b | Paul Thormodsgard | p 3b |
| 54 12-8-80 San Diego Chuck Baker S. Dave Edwards 55 12-12-80 Seattle Byron McLaughlin p. Willie Norwood 56 3-30-81 Los Angeles-NL Mickey Hatcher of Ken Landreaux Matt Reves p Kelly Snider 1b 57 8-22-81 Detroit Tim Corcoran 1b Ron Jackson 58 8-30-81 Chicago-AL Randy Johnson of Jerry Koosman | 53 | 12-6-79 | Baltimore | Tom Chism | 1b | Dan Graham | 3b |
| 56 3-30-81 Los Angeles-NL Mickey Hatcher Matt Reves of Matt Reves Ken Landreaux 57 8-22-81 Detroit Tim Corcoran 1b Ron Jackson 58 8-30-81 Chicago-AL Randy Johnson of Jerry Koosman | | 12-8-80 | San Diego | Chuck Baker | SS | Dave Edwards | of |
| Matt Reeves p | | 12-12-80 | Seattle | Byron McLaughlin | | Willie Norwood | of |
| Kelly Snider 1b 57 8-22-81 Detroit Tim Corcoran 1b Ron Jackson 58 8-30-81 Chicago-AL Randy Johnson of Jerry Koosman | 56 | 3-30-81 | Los Angeles-NL | Mickey Hatcher | | Ken Landreaux | of |
| 57 8-22-81 Detroit Tim Corcoran 1b Ron Jackson 58 8-30-81 Chicago-AL Randy Johnson of Jerry Koosman | | | | Watt Keeves | 1 P | | |
| 58 8-30-81 Chicago-AL Randy Johnson of Jerry Koosman | £7 | דם מרים | Dotroit | nelly Silluer | LD 16 | Dan Jackson | |
| | 52 | 0-77-91 | | Randy Johnson | | Intri Konsman | 1b |
| Ivan Mesa ss | Jo | 0-00-01 | GIIICAGU-AL | Ivan Masa | | Jerry Noosillall | р |

| NO. | DATE | CLUB | NO I KAUES | POS. | TRADED | POS |
|----------------------------|--|--------------------------|---|----------|--|---------------|
| ٠ <u>٠</u> | 12.28.81 | Toronto | Kevin Flannery | p 1b | Hosken Powell | of |
| 59 60 | 12-28-81 1-7-82 | Los Angeles-NL | Greg Wells Bobby Castillo | | Scotti Madison | C |
| A | | | Bobby Mitchell Paul Boris | p of | Paul Voigt | p |
| 61 | 4-10-82 | New York-AL | Paul Boris Ron Davis | p p | Paul Voigt Gary Serum Roy Smalley | p ss |
| | | | Greg Gagne Tom Brunansky | ss of | | |
| 62 | 5-11-82 | California | Tom Brunansky | | Doug Corbett Rob Wilfong Roger Erickson | p 2b |
| 63 | 5-12-82 | New York-AL | Mike Walters Pete Filson | p | Roger Erickson | |
| 00 | 0 12 02 | 11011 10111 112 | Larry Milbourne John Pacella | p 2b | Butch Wynegar | C |
| ζ | | Cleveland | John Pacella | p of | Larry Milhourna | 2b |
| 64 65 | 7-2-82 11-1-82 | Texas | Larry Littleton Len Whitehouse | UI | Larry Milbourne John Pacella | ZU P |
| 66 67 | 12-10-82 1-7-83 3-25-83 | Toronto | Dave Raker | р 3b | Don Cooper Bob Veselic Sal Butera Ivan Mesa | p |
| 6/ 68 | 1-/-83 | Houston Detroit | Rick Lysander Stine Poole Tack Wilson | p | Bob Veselic | p |
| 69 | 3-28-83 6-21-83 12-5-83 12-7-83 | Los Angeles-NL | Tack Wilson | c of | Ivan Mesa | |
| 68 69 70 71 72 | 6-21-83 | Chicago-AL | Rusty Kuntz | of | Mike Sodders | 3b |
| / I プラー・・・・・ | 12-5-83 | Detroit Texas | Larry Pashnick John Butcher | р р | Rusty Kuntz Gary Ward | of of |
| 12 | 12-7-03 | ICAGS | Mike Smithson Sam Sorce | p p | ualy walu | UI |
| | | | Sam Sorce | Ċ | | |
| 73 74 | 8-19-84 8-29-84 | St. Louis Seattle | Chris Speier Pat Putnam | ss 1b | Jay Pettibone Carson Carroll | p 2b |
| /4 75 | 12-7-84 | San Diego | Floyd Chiffer | n | Ray Smith | 20 C |
| 75 76 77 | 1-9-85 2-19-85 | Montreal | Floyd Chiffer Mike Stenhouse | p of | Jack O'Connor | р 1b |
| // | 2-19-85 | Chicago-AL | Roy Smalley | SS | Ray Smith Jack O'Connor Randy Johnson Ron Scheer | |
| 78 | 3-27-85 | Baltimore | Mark Brown | pp. | Ron Scheer Brad Havens | of n |
| 78 79 | 3-27-85 8-1-85 | Cleveland | Bert Blyleven | р р | lav Bell | p SS |
| | | | | • | Curt Wardle Jim Weaver | p of |
| | | | | | Jim Weaver Richard Yett | 01 |
| 80 81 | 12-12-85 1-7-86 | Boston | Charlie Mitchell | p | Mike Stenhouse | p of |
| 81 | 1-7-86 | Cleveland | Ramon Romero | p | Bryan Oelkers | p |
| 82 | 1-16-86 | Detroit | Roy Smith Chris Pittaro | p2b | Ken Schrom Dave Engle | p C |
| | 1-10-00 | Detioit | Alex Sanchez | of | Dave Lingle | |
| 83 | 1-16-86 | New York-NL | Alex Sanchez Billy Beane Joe Klink | of of | Pat Crosby | of |
| | | | Joe Klink Bill Latham | p | Tim Teufel | 2b |
| 84 | 4-30-86 | Chicago-AL | Juan Agosto | pp | Pete Filson | p |
| | | _ | Juan Agosto Kurt Walker Keith Atherton Neal Heaton | р | | |
| 85 86 | 5-20-86 6-20-86 | Oakland Cleveland | Keith Atherton | p | Eric Broersma John Butcher | Ď |
| 00 | 0-20-60 | Gievelaliu | Kevin Trudeau | р Р | John Butcher | p |
| 87 | 8-13-86 | Chicago-NL | Ray Fontenot | р | Dewayne Coleman | p |
| | | | George Frazier | p | Ron Ďavis | p |
| 88 | 2-3-87 | Montreal | Julius McDougal Tom Nieto | SS C | Al Cardwood | p |
| 00 | 200, | monti ou | Jeff Reardon | p | Neal Heaton | p |
| | | | | | Yorkis Perez | p |
| 89 | 2-20-87 | Montreal | Al Newman | 2b | Yorkis Perez Jeff Reed Mike Shade | C P |
| 89 90 | 2-20-87 3-31-87 | San Francisco | David Blakley | p of | Jose Dominguez | p |
| | | | Dan Gladden | of | Bryan Hickerson | p |
| 91 | 6-6-87 | New York-AL | Joe Niekro | p | Bryan Hickerson Ray Velasquez Mark Salas Danny Clay Tom Schwarz Jeff Perry Ennque Rios | p C |
| 91 92 | 6-6-87 6-23-87 | Philadelphia | Dan Schatzeder | p | Danny Clay | p |
| nn | 9.83.89 | | | | Tom Schwarz | р 3b |
| 93 94 | 7-31-87 8-31-87 | Cleveland Boston | Steve Carlton Don Baylor | p of | Jett Perry Enrique Rios | p |
| 95 | 2-5-88 2-24-88 | Philadelphia | Fred Toliver | P | | p C |
| 95 96 97 | 2-24-88 | Detroit | Doug Baker | SS | Julius McDougal | ss of |
| 97 98 | 3-24-88 4-22-88 | Detroit St. Louis | Balvino Galvez Tom Herr | p 2b | Billy Beane Tom Brunansky | ot of |
| 99 100 | 4-22-88 8-28-88 | Baltimore | Jim Dwyer Shane Rawley | 0f | Doug Kline | |
| 100 | 10-24-88 | Philadelphia | Shane Rawley | p | Doug Kline Eric Bullock Tom Herr | p of |
| | | | | | Tom Herr Tom Nieto | 2b |
| 101 | 11-3-88 | California | Mike Cook | p | Bert Blyleven | |
| | | | Paul Sorrento | 1b | Kevin Trudeau | p |
| ากว | | Houston | Paul Sorrento Rob Wassenaar Todd McClure | <u>p</u> | Mark Portugal | |
| 102 103 | 12-4-88 12-7-88 | New York-NL | Wally Backman | p 2b | Mark Portugal Jeff Bumgarner | <u>р</u> р |
| 200 | 12 / 00 | 11011 10111 112 | Mike Santiago | p | Steve Gasser | p |
| 4 N X | 7. 78. 88 | | | | Toby Nivens Balvino Galvez | <u>p</u> |
| 104 105 | 3-20-89 3-21-89 | New York-AL Houston | Steve Shields Ramon Cedeno | p of | Steve Lombardozzi | p 2b |
| | | | Mica Lawis | 2b | | 20 |
| 106 107 | 3-26-89 | Cleveland | Carmelo Castillo | of | Keith Atherton | Ď |
| 107 108 | 3-26-89 6-29-89 7-31-89 | San Diego New York-NL | Carmelo Castillo Greg Booker Rick Aguilera | pp | Fred Toliver Loy McBride | p of |
| 200 | , 01 00 | HOW TOLK ITE | Tim Drummond Jack Savage | p p | Frank Viola | p |
| | | | Jack Savage | p | | |
| | | | Kevin Tapani David West | p n | | |
| 109 | 8-28-89 1-12-90 | Montreal | David West Alonzo Powell | p of | Jim Dwyer | of |
| 109 110 | 1-12-90 | Montreal | Jim Dwyer Orlando Lind | of | Jim Davins | p |
| 111 | 4-4-90 | Pittsburgh | Orlando Lind Junior Ortiz | p | Mike Pomeranz | p |
| | | Texas | Fred Manrique | c 2b | Jeff Satzinger | p |
| 112 | 4-12-90 | | | | | |

| | | 1 44 1 | NO INADEO I | | | |
|---------------------------------|---|------------------------------|---|----------------|--|--------------|
| <u>NO.</u> | DATE | CLUB | RECEIVED | POS. | TRADED | POS. |
| 113 114 | 5-30-90 7-27-90 | San Francisco Toronto | Ed Gustafson Nelson Liriano | p 2b | Francisco Oliveras John Candelaria | <u>p</u> |
| 114 | 7-27-30 | 10101110 | Pedro Muñoz | of | Julii Galidelalia | p |
| 115 | 12-5-90 | San Francisco | Pedro Muñoz Steve Bedrosian | p | Johnny Ard | p |
| ******** | | | | | Jimmy Williams Midre Cummings | p of |
| 116 | 3-17-92 | Pittsburgh | John Smiley | р | Midre Cummings | |
| 117 | 3-28-92 | Cleveland | Curt Leskanic | p | Denny Neagle Paul Sorrento | p |
| | | | Oscar Muñoz Darren Reed | p | | |
| 118 | 8-31-92 11-18-92 12-5-92 | Montreal New York-NL | Darren Reed | of | Bill Krueger | P |
| 119 | 11-18-92 | new york-NL Philadelphia | Pat Howell Mike Hartley | of | Darren Reed | of |
| 118 119 120 121 | 3-26-93 | Colorado | Brett Merriman | p | David West Rob Wassenaar | р р |
| | | | | г | Gary Wayne Mike Pagliarulo | |
| 122 123 | 8-15-93 8-28-93 | Baltímore | Erik Schullstrom Greg Brummett | p | Mike Pagliarulo | , p 3b |
| 123 | 8-28-93 | San Francisco | Andres Duncan | p if | Jim Deshaies | p |
| | | | Andres Duncan Aaron Fultz Dave Stevens Matt Walbeck | D | | |
| 124 | 11-24-93 | Chicago-NL | Dave Stevens | p | Willie Banks | p |
| Y8F | | | Matt Walbeck | C | | |
| 125 126 | 3-14-94 8-31-94 | Montreal Cleveland | Cash Cash | | Lenny Webster Dave Winfield | C dh |
| 127 | 6-8-95 7-6-95 | Cincinnati | John Courtright | D | Dave McCarty | lb |
| 128 | 7-6-95 | Boston | | óf | Rick Aguilera | p |
| 129 | 7-7-95 | | J.J. Jonnson Frank Rodriguez Kimera Bartee Scott Klingenbeck Ron Coomer Greg Hansell Chris Latham José Parra Braai Jonney | p | Scott Erickson | |
| 129 | 7-7-95 | Baltimore | Nilliera Bartee | of n | SCOTT ETICKSOII | p |
| 130 | 7-31-95 | Los Angeles-NL | Ron Coomer | 3b | Mark Guthrie | p |
| | | 0 | Greg Hansell | p | Kevin Tapani | p |
| | | | Chris Latham | of | | |
| 131 | 8-26-96 | Boston | Brian Looney | p | Pat Mahomes | n |
| 132 133 | 8-29-96 | Seattle | David Ortiz | 1 ₆ | Dave Hollins | 3Б |
| 133 | 4-8-97 | Cincinnati | Cash | | Scott Klingenbeck Greg Colbrunn | p |
| 134 135 | 8-14-97 8-21-97 | Atlanta | Mark Lewis | ot | Greg Colbrunn | 1 <u>p</u> |
| 133 | 8-21-97 | Seattle | Joe Mays Jeromy Palki | p | Roberto Kelly | of |
| 136 | 8-30-97 | Milwaukee | Jeromy Palki Michael Fieldbinder | D | Darrin Jackson | of |
| 136 137 | 9-5-97 | Atlanta | Steve Hacker Alex Ochoa Brian Buchanan | 1b | Greg Myers Rich Becker | c of |
| 138 139 | 12-12-97 2-6-98 | New York-NL | Alex Ochoa | <u>0</u> † | Rich Becker Chuck Knoblauch | ot 2b |
| 159 | 2-0-90 | New York-AL | Cristian Guzmán | ot ss | GHUCK KHODIAUCH | 20 |
| | | | Fric Milton | p | | |
| | | | Danny Mota John Barnes Matt Kinney | р | | |
| 140 | 7-31-98 | Boston | John Barnes | of _ | Greg Swindell | p of |
| | | | Joe Thomas | p | Orlando Merced | 01 |
| 141 | 8-25-98 11-16-98 | Chicago-NL | Scott Downs | D | Mike Morgan | p |
| 142 | 11-16-98 | Chicago-NL New York-AL | Allen Butler | 3b | Dan Naultv | p |
| 143 144 | 12-14-98 3-31-99 5-21-99 | Milwaukee | Darrell Nicholas Cash | 0† | Alex Ochoa Dan Serafini | of |
| 145 | 5-31-99 | Chicago-NL Chicago-NL | Kyle Lohse | n | Rick Aguilera | р р |
| 140 | | | Jason Ryan | D | Scott Downs | p |
| 146 | 8-3-99 12-7-99 | Houston | Josh Dimmick Scott Randall | Ċ | George Williams Chris Latham Jared Camp | p C of |
| 147 148 | 12-7-99 12-13-99 | Colorado Florida | Scott Randall Johan Santana | <u>p</u> | Chris Latham | 01 |
| 140 | 12-13-99 | rivilua | Cash | þ | Jaieu Gailip | р |
| 149 | 7-16-00 | Colorado | Todd Sears | 1ь | Butch Huskey | of |
| ******** | | | Cash | | Todd Walker | 2b |
| 150 151 152 153 154 | 8-31-00 9-10-00 | Boston Boston | Hector De Los Santos Lew Ford | ss of | Midre Cummings | of |
| 152 | 3-28-01 7-28-01 7-30-01 | Arizona | Hanley Frias | if | Héctor Carrasco Chad Moeller Mark Redman | p C |
| 153 | 7-28-01 | Detroit | Todd Jones | p | Mark Redman | p of |
| 154 | 7-30-01 | New York-NL | Rick Reed Jason Bartlett | p | Matt Lawton | of |
| 155 156 | 7-12-02 11-15-02 | San Diego Milwaukee | Jason Bartlett Matt Yeatman | SS D | Brian Buchanan Matt Kinney | of p |
| 130 | 11-13-02 | WIIIWaukcc | Gerard Oakes | D | Javier Valentin | C h |
| 157 | 7-16-03 | Toronto | Shannon Stewart | of | Bobby Kielty | ór |
| 150 | 8-31-03 | Now York NI | Dave Gassner | lhp | luan Dadilla | |
| 120 | 9-9-03 | New York-AL San Diego | Jesse Orosco Alex Garcia | lhp if | Juan Padilla Todd Sears A.J. Pierzynski | rhp 1b |
| 159 160 | 11-14-03 | San Francisco | Joe Nathan | rhp | A.I. Pierzynski | t. |
| | | | Boof Bonser | rhp | Cash | |
| 9.269 | | | Francisco Liriano Carlos Silva | lhp | | |
| 161 | 12-3-03 | Philadelphia | Nick Punto | rhp if | Eric Milton | lhp |
| | | | Bobby Korecky | rhp | | |
| 162 | 12-15-03 | San Francisco | IT Thomas | llhn | Dustan Mohr | of |
| 163 | 4-21-04 | Boston | Cash | | Brad Thomas | lhp |
| 164 165 | 12-15-03 4-21-04 7-31-04 7-11-05 | Chicago-NL Seattle | Justin Jones Bret Boone | lhp 2b | Brad Thomas Doug Mientkiewicz PTBNL | 1 <u>D</u> |
| | / 11-UJ | Juliu | Cash | Δυ | IDAL | |
| 166 | 12-2-05 | Florida | Luis Castillo | 2b | Travis Bowyer | rhp |
| 727 | | | Alexi Cooll- | : | Scott Tyler | rhp |
| 167 168 | 12-9-05 6-15-06 7-31-06 | Los Angeles-AL Cincinnati | Alexi Casilla Brandon Roberts | of | J.C. Romero Juan Castro | QIII |
| 169 | 7-31-06 | Cincinnati | Zach Ward | rhn | Kvie Lohse | rhp |
| 170 | 8-31-06 | Chicago-NL New York-NL | Phil Nevin | 1b/dh | Auaiii nai beli | rhp |
| 171 ···· | 7-30-07 | New York-NL | Drew Butera | Ų. | Luis Castillo | 2b |
| 177 | 8-15-07 | Colorado | Dustin Martin Matt Macri | of 3b | Ramón Ortiz | rhn |
| 173 | 11-21-07 11-28-07 | Chicago-NL | Graig Wollide | UI | Doug Deeds Matt Garza | 0† |
| 174 | 11-28-07 | Tampa Bay | Delmon Young | of | Matt Garza | rhp |
| | | | | | | ÷ 311 |

| NO. | DATE | CLUB | RECEIVED | POS. | TRADED | POS. |
|------------|-------------------------------|---|---|------------|--|--------------|
| | | | Brendan Harris | if | Jason Bartlett | if |
| 175 | 2-2-08 | New York-NL | Jason Pridie Carlos Gómez | of of | Eduardo Morlan Johan Santana | rhp Ihp |
| | | | Philip Humber | rhp | | |
| | | | Kevin Mulvey Deolis Guerra | rhp rhp | | |
| 176 177 | 8-25-08 7-31-09 | Texas Oakland | Eddie Guardado Orlando Cabrera | lhp ss | Mark Hamburger Tyler Ladendorf | rhp if |
| 178 | 8-7-09 | Cleveland | Carl Pavano | rhp | PTBNL (Yohan Pino) | rhp |
| 179 | 8-28-09 | Arizona | Jon Rauch | rhp | Kevin Mulvey Cash | rhp |
| 180 | 11-9-09 | Milwaukee | J.J. Hardy | SS | Carlos Gómez | of |
| 181 182 | 12-10-09 7-29-10 | Boston Washington | PTBNL (Chris Province) Matt Capps | rhp rhp | Boof Bonser Wilson Ramos | rhp C |
| 183 184 | 7-29-10 8-27-10 12-9-10 | Los Angeles-AL | Brian Fuentes | lhp | PTBNL (Loek Van Mil) J.J. Hardy | rhp |
| 184 | 12-9-10 | Baltimore | Jim Hoey Brett Jacobson | rhp rhp | J.J. Hardy Brendan Harris | ss if |
| 185 | 12-16-10 | Colorado | | Ihp | Cash Jose Morales | c |
| 186 | 3-28-11 | Colorado Atlanta | Paul Bargas Scott Diamond | lhp | Billy Bullock | rhp |
| 187 | 8-15-11 | Detroit | Cole Nelson PTBNL (Lester Oliveros) | lhp rhp | Delmon Young | of |
| 188 | 8-25-11 | Cleveland | Cash | !!!! | Jim Thome | dh |
| 189 190 | 12-6-11 7-28-12 | Colorado Chicago-AL | PTBNL (Daniel Turpen) Eduardo Escobar | rhp if | Kevin Slowey Francisco Liriano | rhp Ihp |
| | | _ | Pedro Hernandez | lhp | | |
| 191 192 | 8-5-12 11-29-12 | Boston Washington | Jeremias Pineda Alex Meyer | ot rhp | Danny Valencia Denard Span | if of |
| 193 | 12-6-12 | Philadelphia | Vance Worley | rhp | Ben Revere | of |
| 194 | 7-31-13 | Los Angeles-NL | Trevor May PTBNL (Miguel Sulbaran) | rhp Ihp | Drew Butera | c if |
| 195 196 | 8-11-13 8-31-13 | Kansas City | Cash or PTBNL | of | Jamey Carroll Justin Morneau | if if |
| | | Pittsburgh* | Alex Presley PTBNL (Duke Welker) | rhp | | |
| 197 198 | 11-19-13 12-18-13 | Pittsburgh Atlanta | Kris Johnson Sean Gilmartin | lhp lhp | Duke Welker Ryan Doumit | rhp C |
| 199 | 3-25-14 4-7-14 | Pittsburgh | Cash | | Vance Worley | rhp |
| 200 201 | 4-7-14 7-24-14 | New York-AL Seattle | Eduardo Nuñez Stenhen Prvor | it rhp | Miguel Sulbaran Kendrys Morales | lhp 1b/dh |
| 202 | 7-31-14 | Oakland | Stephen Pryor Tommy Milone | lhp | Sam Fuld Kevin Correia | of |
| 203 204 | 8-9-14 8-11-14 | Los Angeles-NL Kansas City | PTBNL or Cash Jason Adam | rhp | Kevin Correia Josh Willingham | rhp of |
| 205 | 7-31-15 | Tampa Bay | Kevin Jepsen | rhp | Alexis Tapia | rhp |
| 206 | 8-22-15 | Milwaukee | Neal Cotts | lhp | Chih Wei-Hu PTBNL or Cash | rhp |
| 207 208 | 11-10-15 | Arizona New York-AL | Daniel Palka | of/1b | Chris Herrmann | c/of |
| 209 | 11-11-15 5-14-16 | New York-AL | John Ryan Murphy Cash | C | Aaron Hicks J.R. Graham | of rhp |
| 210 211 | 6-24-16 | Tampa Bay San Francisco | Cash Adalberto Mejía | lhp | Oswaldo Arcia Eduardo Nuñez | óf if |
| 212 | 7-28-16 8-1-16 8-1-16 | Boston | Pat Light | rhp | Fernando Abad | lhp |
| 213 | 8-1-16 | Los Angeles-AL | Héctor Santiago Alan Busenitz | lhp rhp | Ricky Nolasco Alex Meyer | rhp rhp |
| 214 215 | 12-6-17 12-7-17 | Seattle | David Banuelos | С | International Bonus Pool Mo | ney |
| 216 | 12-8-16 | Los Angeles-AL San Diego Pittsburgh | Jacob Pearson Justin Haley (& PTBNL or cash) | of rhp | International Bonus Pool Mo Miguel Diaz | rhp |
| 217 218 | 2-9-17 5-8-17 | Pittsburgh Atlanta | Cash Kevin Chapman | rhn | Pat Light | rhp if/of |
| 219 | 7-23-17 | Toronto | Casn | !!!! | Danny Santana Nick Tepesch | rhp |
| 220 | 7-24-17 | Atlanta | Jaime García Anthony Recker | lhp c | Huascar Ynoa | rhp |
| กลา | 7-27-17 | | Cash | | Taraca Marata Makata Isa | |
| 221 | 7-27-17 | Arizona New York-AL | Gabriel Moya Dietrich Enns | lhp lhp | John Ryan Murphy Jaime García | C. Ihp |
| | | | Zack Littell Cash | rhp | | |
| 223 | 7-31-17 | Washington | Tyler Watson | lhp | Brandon Kintzler | rhp if |
| 224 225 | 2-18-18 3-16-18 | Tampa Bay New York-AL | Jake Odorizzi Jake Cave | rhp of | Jermaine Palacios Luis Gil | if rhp |
| 226 | 5-27-18 | San Diego | Janigson Villalobos | С | Phil Hughes | rhp |
| 227 | 7-27-18 | Arizona | Jhoan Duran Gabriel Maciel | rhp of | Eduardo Escobar | IT |
| กกส | э. мэ. тө | | Ernie De la Trinidad | of | Barring and the second and the secon | |
| 228 | 7-27-18 | Houston | Jorge Alcala Gilberto Celestino | rhp of | Ryan Pressly | rhp |
| 229 | 7-30-18 | Seattle | Chase De Jong Ryan Costello | rhp if | Zach Duke | lhp |
| 230 | 7-30-18 | New York-AL | Tyler Austin Luis Rijo | 1b/dh | Lance Lynn | rhp |
| 231 | 7-31-18 | Los Angeles-NL | Luis Rijo Logan Forsythe | rhp 2b | Brian Dozier | 2b |
| 201 | 7 01 10 | LOG MILGOICO ME | Luke Raley | of | Brian Bozier | 20 |
| 232 | 8-9-18 | Oakland | Devin Smeltzer Dakota Chalmers | lhp rhp | Fernando Rodney | rhp |
| 233 | 1-15-19 | Los Angeles-AL | Daniel Ozoria | if | John Curtiss | rhp |
| 234 | 3-3-19 | Texas | Xavier Moore Cash | rhp | Zack Granite | of |
| 235 | 3-3-19 | Baltimore | International Bonus Pool Money | | Xavier Moore | rhp |
| 236 | 3-23-19 | San Francisco | John Andreoli Cash | UI | Michael Reed | of |
| 237 238 | 4-8-19 7-20-19 | San Francisco Philadelphia | Malique Ziegler Cash | of | Tyler Austin Mike Morin | 1b/dh rhp |
| 239 240 | 7-21-19 | Seattle | Cash | | Matt Magill | rhp 1b |
| 240 | 7-27-19 | Miamí | Sergio Romo | rhp | Lewin Diaz | 16 |

| 241 7-31 242 8-10 243 9-8 244 1-29 245 2-10 246 8-11 247 2-4 248 7-22 249 7-30 | -19 Seattle -19 Atfanta -20 Washington -20 Los Angeles -20 Arizona -21 San Francisc -21 Tampa Bay | Ian Miller Ryan LaMarre Hunter McMahon NL Kenta Maeda Jair Camargo cash Ildemaro Vargas Shaun Anderson Drew Strotman | rhp of of of hp hp c f | Jaylin Davis Prelander Berroa Kai-Wei Teng Cash Cash Kyne Harper Brusdar Graterol Luke Raley Comp. Bal. B Pick in 2020 MLB Dr cash Lamonte Wade, Jr. | of rhp rhp rhp rhp of raft |
|--|---|--|--|--|--|
| 242 8-10 243 9-8 244 1-29 245 2-10 246 8-11 247 2-4 248 7-22 | -19 Seattle -19 Atfanta -20 Washington -20 Los Angeles -20 Arizona -21 San Francisc -21 Tampa Bay | Ian Miller Ryan LaMarre Hunter McMahon NL Kenta Maeda Jair Camargo cash Ildemaro Vargas Diew Stortman Drew Strotman | of of rhp rhp C C if | Prélander Berroa Kai-Wei Teng Cash Cash Ryne Harper Brusdar Graterol Luke Raley Comp. Baf. B Pick in 2020 MLB Dr | rhp rhp |
| 243 9-8 244 1-29 245 2-10 246 8-11 247 2-4 248 7-22 | -19 Atlanta -20 Washington -20 Los Angeles -20 Arizona -21 San Franciso -21 Tampa Bay | Ryan LaMarre Hunter McMahon NL Kenta Maeda Jair Camargo cash Ildemaro Vargas Shaun Anderson Drew Strotman | rhp rhp c if rhp | Kai-Wei Teng Cash Cash Ryne Harper Brusdar Graterol Luke Raley Comp. Bal. B Pick in 2020 MLB Dr | rhp |
| 243 9-8 244 1-29 245 2-10 246 8-11 247 2-4 248 7-22 | -19 Atlanta -20 Washington -20 Los Angeles -20 Arizona -21 San Franciso -21 Tampa Bay | Ryan LaMarre Hunter McMahon NL Kenta Maeda Jair Camargo cash Ildemaro Vargas Shaun Anderson Drew Strotman | rhp rhp c if rhp | Cash Cash Rynie Harper Brusdar Graterol Luke Raley Comp. Bal. B Pick in 2020 MLB Dr | rhn |
| 243 9-8 244 1-29 245 2-10 246 8-11 247 2-4 248 7-22 | -19 Atlanta -20 Washington -20 Los Angeles -20 Arizona -21 San Franciso -21 Tampa Bay | Ryan LaMarre Hunter McMahon NL Kenta Maeda Jair Camargo cash Ildemaro Vargas Shaun Anderson Drew Strotman | rhp rhp c if rhp | Cash Ryne Harper Brusdar Graterol Luke Raley Comp. Bal. B Pick in 2020 MLB Dr | rhp rhp of aft |
| 244 1-29 245 2-10 246 8-11 247 2-4 248 7-22 | -20 Washington -20 Los Angeles -20 Arizona -21 San Francisc -21 Tampa Bay | Hunter McMahon NL Kenta Maeda Jair Camargo cash Ildemaro Vargas co Shaun Anderson Drew Strotman | rhp rhp c if rhp | Ryne Harper Brusdar Graterol Luke Raley Comp. Bal. B Pick in 2020 MLB Dr | rhp rhp of aft |
| 246 8-11 247 2-4 248 7-22 | -20 Arizona -21 San Franciso -21 Tampa Bay | NL Kenta Maeda Jair Camargo cash Ildemaro Vargas Shaun Anderson Drew Strotman | rhp C If rhp | Brusdar Graterol Luke Raley Comp. Bal. B Pick in 2020 MLB Dr | rhp of aft |
| 246 8-11 247 2-4 248 7-22 | -20 Arizona -21 San Franciso -21 Tampa Bay | Jair Camargo cash Ildemaro Vargas co Shaun Anderson Drew Strotman | c if rhp | Luke Raley Comp. Bal. B Pick in 2020 MLB Dr cash | of raft |
| | | cash Ildemaro Vargas so Shaun Anderson Drew Strotman | if rhp | Comp. Bal. B Pick in 2020 MLB Di cash | raft |
| | | co Shaun Anderson Drew Strotman | if rhp | cash | |
| | | co Shaun Anderson Drew Strotman | <u>rhp</u> | | |
| | | Drew Strotman | | Lawonte Wade, Jr. | of dh |
| 249 7-30 | -21 Toronto | | rhp | Nelson Cruz | |
| | -21 10101110 | Joe Ryan Austin Martin | rhp it/of | Calvin Faucher José Berríos | rhp rhp |
| L-10 / 00 | | Simeon Woods Richardson | rhp | Juse Dellius | шр |
| 250 7-30 | -21 St. Louis | John Gant | rhp | J.A. Happ | |
| | | Evan Sisk | lhb | 3 11 0 pp | |
| 251 7-31 252 3-12 | -21 Boston | Alex Scherff | rhp if | Hansel Robles | rhp |
| 252 3-12 | -22 Texas | Tsiah Kiner-Falefa | if | Mitch Garver | C |
| ************************************** | . 34.34 | Ronny Henriquez Sonny Gray | rhp | | |
| 253 3-13 | -22 Cincinnati | Sonny Gray | rhp | Chase Petty | rhp |
| 254 3-13 | -22 New York-AL | Francis Peguero Gary Sánchez | rhp | Josh Donaldson | 3ъ |
| 234 3-13 | -ZZ INGW IUIN-AL | Gio Urshela | Ç if | Isiah Kiner Falefa | inf |
| ••••• | | dio orsiicia | !! | Ben Rortvedt | |
| 255 4-7 | -22 San Diego | Chris Paddack | rhp | Taylor Rogers | C Ihp |
| | | Émilio Pagán | rhp | Taylor Rogers Brent Rooker | oʻ1 |
| | | - | | PTBNL | |
| 256 8-2 | -22 Baltimore | Jorge López | rhp | Yennier Cano | rhp |
| 230 0-2 | -ZZ Daitiiioic | Joige Lopez | ШР | Juan Nunez | rhp |
| | | | | Juan Roias | lhp |
| | | | | Cade Povich | lhp |
| 257 8-2 | | Sandy León | C rhp | lan Hamilton | rhp |
| 258 8-2 | -22 Cincinnati | Tyler Mahle | rhp | Christian Encarnacion-Strand | inf |
| ***************** | · www | | | Steve Hajjar | lhp rhp inf |
| 259 8-2 260 11-18 | -22 Detroit | Michael Fulmer | rhp | Sawyer Gipson-Long Gio Urshela | rhp |
| 261 11-18 | -22 Los Angeles- -22 Cincinnati | AL Alejandro Hidalgo Kyle Farmer | rhp inf | Casey Legumina | rhp |
| 267 1-10 | -23 Washington | A.J. Alexy | rhp | Christian Jimenez | rhp |
| 262 1-10 263 1-20 | -23 Miami | Pablo López | rho | Luis Arraez | inf |
| ### | | Jose Salás | inf | | |
| | | Byron Chourio | of of | | |
| 264 1-23 | -23 Kansas City | Michael A. Taylor | of | Steven Cruz | rhp lhp |
| NOTE: TWO CONTROL | ugh February of 2023 | | | Evan Sisk | lhp |

| LAST TRADE WITH | | | | |
|--------------------------------|----------------------------|---------------------|---|---|
| | | | AMERICAN LEAGUE | |
| TRADES | TEAM | LAST TRADE | OBTAINED | TRADED |
| 7 | Baltimore | 8/2/22 | Jorge López | Yennier Cano, Juan Nunez, Cade Povich, Juan Rojas |
| 14 | Boston | 7/30/21 | Alex Scherff | Hansel Robles |
| 7 | Chicago Cleveland | 7/28/12 8/2/22 | Eduardo Escobar, Pedro Hernandez Sandy León | Francisco Liriano Ian Hamilton |
| 15 10 5 5 13 16 | Detroit | 8/2/22 | Michael Fulmer | Sawyer Gipson-Long |
| 5 | Houston | 7/27/18 | Jorge Alcala, Gilberto Celestino | Ryan Pressly |
| 5 | Kansas City | 1/23/23 11/18/22 | Michael A. Taylor | Steven Cruz, Evan Sisk Gio Urshela |
| 16 | Los Angeles New York | 3/13/22 | Alejandro Hiďalgo Gary Sánchez, Gio Urshela | Josh Donaldson, Isiah Kiner-Falefa. |
| | | | dary danonoz, die erenera | Ben Rortvedt |
| 7 | Oakland | 8/9/18 | Dakota Chalmers | Fernando Rodney |
| 11 | Seattle Tampa Bay | 8/10/19 7/22/21 | lan Miller Drew Strotman, Joe Ryan | Cash Nelson Cruz |
| 5 9 6 | Texas | 3/12/22 | Isiah Kiner-Falefa, Ronny Henriquez | Mitch Garver |
| 6 | Toronto | 7/30/21 | Austin Martin, Simeon Woods Richardson | José Berríos |
| | | | NATIONAL LEAGUE | |
| TRADES | TEAM | LAST TRADE | OBTAINED | TRADED |
| 6 6 | Arizona Atlanta | 8/11/20 9/8/19 | Ildemaro Vargas Rvan LaMarre | Cash Cash |
| | Chicago | 8/30/18 | Chris Gimenez | Bobby Wilson |
| 11 9 6 4 | Cincinnati | 11/18/22 | Kyle Farmer | Casey Legumina |
| 6 | Colorado | 12/6/11 | PTBNL (Daniel Turpen) | Kevin Slowey |
| 12 | Miami Los Angeles | 1/20/23 2/10/20 | Pablo López, Jose Salas, Byron Chourio Kenta Maeda, Jair Camargo, cash | Luis Arraez Brusdar Graterol, Luke Raley, |
| | LUS MII GUICS | 2/10/20 | nenta macaa, jan oamargo, casn | Competitive Balance B Pick '20 Draft PTBNL |
| 9 9 | Milwaukee | 8/21/15 | Neal Cotts | PTBNL |
| 9 | New York | 2/2/08 | Carlos Gómez, Philip Humber, Kevin Mulvev. Deolis Guerra | Johan Santana |
| 10 | Philadelphia | 7/20/19 | Cash | Mike Morin |
| 7 | Pittsburgh | 2/9/17 | Cash | Pat Light |
| 6 7 | St. Louis | 7/30/21 | John Gant, Evan Sisk | J.A. Happ |
| 12 | San Diego San Francisco | 4/7/22 2/4/21 | Chris Paddack, Emilio Pagán Shaun Anderson | Taylor Rogers, Brent Rooker, PTBNL LaMonte Wade, Jr. |
| 12 | Washington | 1/10/23 | A.J. Alexy | Christian Jimenez |

TWINS ANNUAL AWARDS

CALVIN R. GRIFFITH AWARD — MOST VALUABLE TWIN

(First Twins Owner)

| (i not inino ornor) | | | | | |
|--|-----------------------|---------------------------------|--|--|--|
| 1961 Harmon Killebrew | 1982Gary Ward | 2003Shannon Stewart | | | |
| 1962Vic Power | 1983John Castino | 2004Johan Santana | | | |
| 1963 Earl Battey | 1984Kent Hrbek | 2005 Johan Santana | | | |
| 1964Tony Oliva | 1985Kirby Puckett | 2006*Justin Morneau | | | |
| 1965*Zoilo Versalles | 1986Kirby Puckett | 2007Torii Hunter | | | |
| 1966 Harmon Killebrew | 1987Jeff Reardon | 2008Justin Morneau | | | |
| 1967 Harmon Killebrew | 1988Kirby Puckett | 2009*Joe Mauer | | | |
| 1968 César Tovar | 1989Kirby Puckett | 2010Joe Mauer | | | |
| 1969*Harmon Killebrew | 1990Brian Harper | 2011Michael Cuddyer | | | |
| 1970 Harmon Killebrew | 1991Jack Morris | 2012Josh Willingham | | | |
| 1971 Leo Cardenas | 1992Kirby Puckett | 2013Joe Mauer | | | |
| 1972Rod Carew | 1993Brian Harper | 2014Phil Hughes | | | |
| 1973Rod Carew | 1994Kirby Puckett | 2015Miguel Sanó | | | |
| 1974Rod Carew | 1995 Chuck Knoblauch | 2016Brian Dozier | | | |
| 1975Rod Carew | 1996Chuck Knoblauch | 2017Brian Dozier | | | |
| 1976Rod Carew | 1997 Brad Radke | 2018 Eddie Rosario | | | |
| 1977*Rod Carew | 1998 Matt Lawton | 2019Nelson Cruz | | | |
| 1978Roy Smalley | 1999 Brad Radke | 2020Nelson Cruz | | | |
| 1979Roy Smalley | 2000 Matt Lawton | 2021Jorge Polanco | | | |
| 1980John Castino | 2001Doug Mientkiewicz | 2022Carlos Correa | | | |
| 1981 Doug Corbett | 2002Torii Hunter | (* — also American League MVP) | | | |
| Award voted on by the Twin Cities Chapter of the BBWAA | | | | | |

JOSEPH W. HAYNES AWARD — TWINS PITCHER OF THE YEAR (Former Twins Executive Vice President)

| | (Former IWINS Executive vice |
|--|------------------------------|
| 1962Camilo Pascual | 1983 |
| 1963Bill Dailey | 1984 |
| 1964Al Worthington | 1985 |
| 1965Jim Grant | 1986I |
| 1966Jim Kaat | 1987 |
| 1967 Dean Chance | 1988 |
| 1968 Dean Chance | 1989All |
| 1969Jim Perry | 1990 F |
| 1970*Jim Perry | 1991 |
| 1971Bert Blyleven | 1992 |
| 1972Jim Kaat | 1993 F |
| 1973Bert Blyleven | 1994 |
| 1974Bill Campbell | 1995 |
| 1975Jim Hughes | 1996Fra |
| 1976Bill Campbell | 1997 |
| 1977Dave Goltz | 1998M |
| 1978 Mike Marshall | 1999 |
| 1979Jerry Koosman | 2000 |
| 1980Doug Corbett | 2001 |
| 1981Doug Corbett | 2002 Edo |
| 1982Bobby Castillo | 2003Jol |
| Award voted on by the Twin Cities Chapter of the BBW | /AA |
| | |

| (| = |
|------|-----------------|
| | Ken Schrom |
| | Frank Viola |
| 1985 | Ron Davis |
| 1986 | Bert Blyleven |
| 1987 | Frank Viola |
| 1988 | *Frank Viola |
| 1989 | Allan Anderson |
| 1990 | Rick Aguilera |
| | Jack Morris |
| 1992 | John Smiley |
| 1993 | Rick Aguilera |
| 1994 | Kevin Tapani |
| 1995 | Brad Radke |
| 1996 | Frank Rodriguez |
| 1997 | Brad Radke |
| | Mike Trombley |
| | Brad Radke |
| | Eric Milton |
| 2001 | Joe Mays |
| 2002 | Eddie Guardado |
| 2003 | Johan Santana |
| | |

| 2004 | *Johan Santana |
|------|----------------|
| 2005 | Johan Santana |
| 2006 | *Johan Santana |
| 2007 | Johan Santana |
| 2008 | Joe Nathan |
| 2009 | Joe Nathan |
| 2010 | Carl Pavano |
| 2011 | Glen Perkins |
| 2012 | Scott Diamond |
| 2013 | Glen Perkins |
| 2014 | Phil Hughes |
| 2015 | Kyle Gibson |
| 2016 | Ervin Santana |
| 2017 | Ervin Santana |
| | José Berríos |
| 2019 | Taylor Rogers |
| 2020 | Kenta Maeda |
| 2021 | José Berríos |
| 2022 | Jhoan Duran |
| | 0 V \ |

(* --- also American League Cy Young)

BILL BONI AWARD — TWINS OUTSTANDING ROOKIE

(Former St. Paul Dispatch-Pioneer Press Executive Sports Editor)

Darrell Brown

| 1962 | Bernie Allen | ı |
|---------------------------------------|-----------------|---|
| 1963 | Jimmie Hall | l |
| 1964 | *Tony Oliva | l |
| 1965San | dy Valdespino | l |
| 1966 | César Tovar | l |
| 1967 | *Rod Carew | l |
| 1968 | Ron Clark | l |
| 1969Geor | ge Mitterwald | l |
| 1970 | Bert Blyleven | l |
| 1971 | Steve Braun | l |
| 1972 | Bob Darwin | l |
| 1973 | Jerry Terrell | l |
| 1974 | Craig Kusick | l |
| 1975 | Dan Ford | l |
| 1976B | utch Wynegar | l |
| 1977Paul 1 | Thormodsgard (| l |
| 1978R | loger Erickson | l |
| 1979 | *John Castino | l |
| 1980 | Doug Corbett | l |
| 1981 | Dave Engle | l |
| 1982 | | ı |
| Award voted on by the Twin Cities Cha | ntar of the RRW | Δ |

| 1303 | Darich Diown |
|------|-------------------|
| 1984 | Kirby Puckett |
| 1985 | Mark Salas |
| 1986 | Steve Lombardozzi |
| 1987 | Les Straker |
| 1988 | None Awarded |
| 1989 | Gary Wayne |
| 1990 | |
| 1991 | *Chuck Knoblauch |
| 1992 | Mike Trombley |
| 1993 | Pat Meares |
| 1994 | Matt Walbeck |
| 1995 | *Marty Cordova |
| 1996 | Ron Coomer |
| 1997 | None Awarded |
| 1998 | Eric Milton |
| 1999 | Cristian Guzmán |
| 2000 | Mark Redman |
| 2001 | Luis Rivas |
| 2002 | Bobby Kielty |
| 2003 | Lew Ford |
| | |

| I | its Euitor) | |
|---|--------------------------|------------------------|
| | 2004 | Joe Maue |
| | 2005 | Jesse Crain |
| | 2006 | Francisco Liriano |
| | 2007 | Matt Garza |
| | 2008 | Denard Span |
| | | Jose Mijares |
| | 2010 | Danny Valencia |
| | 2011 | Ben Revere |
| | 2012 | Scott Diamond |
| | | Caleb Thielbar |
| | 2014 | Danny Santana |
| | 2015 | Miguel Sand |
| | | Max Kepler |
| | 2017 | Trevor Hildenberger |
| | | Jake Cave |
| | | Luis Arraez |
| | | Randy Dobnak |
| | | Bailey Ober |
| | | Jhoan Duran |
| | (* — also American Leag | ue Rookie of the Year) |

Award voted on by the Twin Cities Chapter of the BBWAA

JIM KAAT AWARD — DEFENSIVE PLAYER OF THE YEAR (Former Twins Pitcher)

| 2012 | Ben Revere | 1 |
|------|----------------|---|
| 2013 | Pedro Florimon | |
| 2014 | Brian Dozier | |
| 2015 | Eddie Rosario | • |

| 2016Byron Buxton | 1 |
|------------------|---|
| 2017Byron Buxton | 1 |
| 2018 Max Kepler | í |

| 2019 | Byron Buxton |
|------|-------------------|
| 2020 | Byron Buxton |
| 2021 | Andrelton Simmons |
| 2022 | Carlos Correa |

Award voted on by the Twin Cities Chapter of the BBWAA

TWINS ANNUAL AWARDS

CHARLES O. JOHNSON AWARD — MOST IMPROVED TWIN

(Former Minneapolis Star and Tribune Sports Editor)

| 1963Lee Stange | 1983Mickey Hatcher | 2003 |
|--------------------|----------------------------------|----------------------|
| 1964Jim Kaat | | 2004Juan Rincón |
| 1965 | 1984Frank Viola 1985Ron Davis | 2005 |
| 1966Jim Kaat | 1986 | 2006Michael Cuddyer |
| 1967Ted Uhlaender | 1987 | 2007Carlos Silva |
| | | |
| 1968Ted Uhlaender | 1988Allan Anderson | 2008Alexi Casilla |
| 1969Rod Carew | 1989Brian Harper | 2009Michael Cuddyer |
| 1970 César Tovar | 1990 Mark Guthrie | 2010 Delmon Young |
| 1971César Tovar | 1991Shane Mack | 2011Glen Perkins |
| 1972Danny Thompson | 1992 Mark Guthrie | 2012 Ben Revere |
| 1973Jim Holt | 1993Larry Casian | 2013Brian Dozier |
| 1974Glenn Borgmann | 1994 Chuck Knoblauch | 2014 Eduardo Escobar |
| 1975Phil Roof | 1995Pedro Muñoz | 2015 Aaron Hicks |
| 1976 Lyman Bostock | 1996Rich Becker | 2016Brian Dozier |
| 1977Rod Carew | 1997 Brad Radke | 2017 Byron Buxton |
| 1978Roy Smalley | 1998Todd Walker | 2018Kyle Gibson |
| 1979Rob Wilfong | 1999Eric Milton | 2019Mitch Garver |
| 1980John Castino | 2000 Cristian Guzmán | 2020Matt Wisler |
| 1981Sal Butera | 2001Joe Mays | 2021Jorge Polanco |
| 1982Gary Ward | 2002LaTroy Hawkins | 2022Nick Gordon |
| | | |

Award voted on by the Twin Cities Chapter of the BBWAA

SHERRY ROBERTSON AWARD — TWINS OUTSTANDING FARM SYSTEM POSITION PLAYER*

(Former Twins Farm Director)

| 1970 | Mark Wilev |
|------|---------------|
| 1971 | Steve Brye |
| 1972 | |
| 1973 | Craig Kusick |
| 1974 | Butch Wynegar |
| 1975 | Steve Luebber |
| 1976 | |
| 1977 | Greg Field |
| 1978 | Steve Douglas |
| 1979 | |
| 1980 | |
| 1981 | |
| 1982 | |
| 1983 | Tim Teufel |
| 1984 | Curt Wardle |
| 1985 | Mark Davidson |
| 1986 | Gene Larkin |
| 1987 | Mike Dver |

| 1988 | Pete Delkus |
|------|-------------------|
| 1989 | Paul Sorrento |
| 1990 | Denny Neagle |
| 1991 | Pat Mahomes |
| 1992 | Marty Cordova |
| 1993 | LaTroy Hawkins |
| 1994 | LaTroy Hawkins |
| 1995 | Javier Valentín |
| 1996 | Todd Walker |
| 1997 | David Ortiz |
| 1998 | Doug Mientkiewicz |
| 1999 | Michael Restovich |
| 2000 | John Barnes |
| 2001 | Michael Cuddyer |
| 2002 | Lew Ford |
| 2003 | Joe Mauer |
| 2004 | Jason Kubel |

| 2006 | Alexi Casilla |
|------|----------------|
| 2007 | Brian Buscher |
| 2008 | Ben Revere |
| 2009 | Ben Revere |
| 2010 | Joe Benson |
| 2011 | Brian Dozier |
| 2012 | Oswaldo Arcia |
| 2013 | Byron Buxton |
| 2014 | Kennys Vargas |
| 2015 | Max Kepler |
| 2016 | Zack Granite |
| 2017 | Mitch Garver |
| 2018 | Alex Kirilloff |
| 2019 | Trevor Larnach |
| 2021 | Jose Miranda |
| 2022 | Matt Wallner |
| | |

Award voted on by the Twin Cities Chapter of the BBWAA

......David Winfree JIM RANTZ AWARD — TWINS OUTSTANDING FARM SYSTEM PITCHER*

(Former Twins Director of Minor Leagues)

^{*} the Twins presented two awards beginning in 2002 to distinguish between position players (Sherry Robertson Award) and pitchers.

DICK SIEBERT AWARD — UPPER MIDWEST PLAYER OF THE YEAR

(Former University of Minnesota Baseball Coach)

| 1962Dick Stigman, MIN | 1983 Mike Boddicker, BAL | 2004 |
|--|---------------------------|------|
| 1963John Blanchard, NYY | 1984Kent Hrbek, MIN | 2005 |
| 1964 | 1985 Dave Winfield, NYY | 2006 |
| 1965Jerry Kindall, MIN | 1986Jack Morris, DET | 2007 |
| 1966Rick Reichardt, CAL | 1987Paul Molitor, MIL | 2008 |
| 1967Lee Stange, BOS | 1988 Dave Winfield, NYY | 2009 |
| 1968 Jerry Koosman, NYM | 1989 Terry Steinbach, OAK | 2010 |
| 1969 Jerry Koosman, NYM | 1990Mike Boddicker, BOS | 2011 |
| 1970Jerry Koosman, NYM | 1991Jack Morris, MIN | 2012 |
| 1971Dick Green, OAK | 1992 Dave Winfield, MIN | 2013 |
| 1972 Denis Menke, CIN | 1993Paul Molitor, TOR | 2014 |
| 1973John Hiller, DET | 1994Paul Molitor, TOR | 2015 |
| 1974 Dave Winfield, SD | 1995 Dan Wilson, SEA | 2016 |
| 1975 Dave Goltz, MIN | 1996Paul Molitor, MIN | 2017 |
| 1976Tom Poquette, KC | 1997 Denny Neagle, ATL | 2018 |
| 1977Tom Johnson, MIN | 1998Rick Helling, TEX | 2019 |
| 1978Paul Molitor, MIL | 1999Rick Helling, TEX | 2020 |
| 1979 Dave Winfield, SD | 2000Darin Erstad, ANA | 2021 |
| 1980Paul Molitor, MIL & Jack Morris, DET | 2001Aaron Sele, SEA | 2022 |
| 1981Jack Morris, DET | 2002Jarrod Washburn, ANA | |
| 1982Paul Molitor, MIL | 2003Jim Brower, SF | |
| | | |

| 2004 | Keith Foulke, BOS |
|------|------------------------|
| 2005 | Travis Hafner, CLE |
| 2006 | Joe Mauer, MIN |
| 2007 | Pat Neshek, MIN |
| 2008 | Joe Mauer, MIN |
| 2009 | Joe Mauer, MIN |
| | Joe Mauer, MIN |
| 2011 | Jeremy Hellickson, TB |
| | Joe Mauer, MIN |
| | Jordan Zimmermann, WAS |
| | Pat Neshek, STL |
| | Tony Watson, PIT |
| | Brad Hand, SD |
| | Joe Mauer, MIN |
| | Joe Mauer, MIN |
| | Nick Anderson, MIA/TB |
| | Brad Hand, CLE |
| | Jared Walsh, LAA |
| | |
| 2022 | Daulton Varsho, ARI |

TWINS ANNUAL AWARDS

CARL R. POHLAD AWARD — OUTSTANDING COMMUNITY SERVICE

(Late Twins Owner)

Established in 1993, the Carl R. Pohlad Award is named after the late Twins owner who always felt the need to return something to his community. Voted on by the Twins Community Fund Board of Directors, the award recognizes a Twins player whose work and dedication on behalf of the ball club benefit communities throughout the Upper Midwest.

| 1993 | Brian Harper |
|------|-----------------|
| 1994 | Kent Hrbek |
| 1995 | Kirby Puckett |
| 1996 | Paul Molitor |
| 1997 | Rick Aguilera |
| 1998 | Terry Steinbach |
| 1999 | Ron Coomer |
| 2000 | Denny Hocking |
| 2001 | Corey Koskie |
| 2002 | Brad Radke |

| 2003 | Doug Mientkiewicz | |
|------|-------------------|--|
| 2004 | Torii Hunter | |
| 2005 | Ron Gardenhire | |
| 2006 | Michael Cuddyer | |
| 2007 | Johan Santana | |
| 2008 | Joe Mauer | |
| 2009 | | |
| 2010 | Jesse Crain | |
| 2011 | Carl Pavano | |
| 2012 | Denard Span | |
| | | |

| Glen Perkins | 2013 |
|-----------------|------|
| Brian Duensing | 2014 |
| Brian Dozier | 2015 |
| Eduardo Escobar | 2016 |
| Kyle Gibson | 2017 |
| José Berríos | 2018 |
| Nelson Cruz | |
| Byron Buxton | 2020 |
| Taylor Rogers | 2021 |
| Carlos Correa | 2022 |

MIKE AUGUSTIN AWARD "MEDIA GOOD GUY" AWARD

| 2006. Torii Hunter 2007. Torii Hunter 2008. Joe Nathan 2009. Denard Span 2010. Michael Cuddyer 2011. Michael Cuddyer 2012. Glen Perkins 2013. Brian Dozier 2014. Ron Gardenhire 2015. Torii Hunter 2016. Terry Ryan 2017. Chris Gimenez 2018. Kyle Gibson 2020. Taylor Rogers 2021. Josh Donaldson 2022. Carlos Correa | (Former Pioneer Press Sports Writer) | | |
|--|--------------------------------------|-----------------|--|
| 2008 Joe Nathan 2009 Denard Span 2010 Michael Cuddyer 2011 Michael Cuddyer 2012 Glen Perkins 2013 Brian Dozier 2014 Ron Gardenhire 2015 Torii Hunter 2016 Terry Ryan 2017 Chris Gimenez 2018 Kyle Gibson 2019 Kyle Gibson 2020 Taylor Rogers 2021 Josh Donaldson | 2006 | Torii Hunter | |
| 2009. Denard Span 2010. Michael Cuddyer 2011. Michael Cuddyer 2012. Glen Perkins 2013. Brian Dozier 2014. Ro Gardenhire 2015. Torii Hunter 2016. Terry Ryan 2017. Chris Gimenez 2018. Kyle Gibson 2019. Kyle Gibson 2020. Taylor Rogers 2021. Josh Donaldson | 2007 | Torii Hunter | |
| 2010 Michael Cuddyer 2011 Michael Cuddyer 2012 Glen Perkins 2013 Brian Dozier 2014 Ron Gardenhire 2015 Torii Hunter 2016 Terry Ryan 2017 Chris Gimenez 2018 Kyle Gibson 2019 Kyle Gibson 2020 Taylor Rogers 2021 Josh Donaldson | 2008 | Joe Nathan | |
| 2011 Michael Cuddyer 2012 Glen Perkins 2013 Brian Dozier 2014 Ron Gardenhire 2015 Torii Hunter 2016 Terry Ryan 2017 Chris Gimenez 2018 Kyle Gibson 2019 Kyle Gibson 2020 Taylor Rogers 2021 Josh Donaldson | 2009 | Denard Span | |
| 2012 Glen Perkins 2013 Brian Dozier 2014 Ro Gardenhire 2015 Torii Hunter 2016 Terry Ryan 2017 Chris Gimenez 2018 Kyle Gibson 2019 Kyle Gibson 2020 Taylor Rogers 2021 Josh Donaldson | 2010 | Michael Cuddyer | |
| 2013 | 2011 | Michael Cuddyer | |
| 2014 Ron Gardenhire 2015 Torii Hunter 2016 Terry Ryan 2017 Chris Gimenez 2018 Kyle Gibson 2019 Kyle Gibson 2020 Taylor Rogers 2021 Josh Donaldson | 2012 | Glen Perkins | |
| 2015. Torii Hunter 2016. Terry Ryan 2017. Chris Gimenez 2018. Kyle Gibson 2019. Kyle Gibson 2020. Taylor Rogers 2021. Josh Donaldson | 2013 | Brian Dozier | |
| 2016 Terry Ryan 2017. Chris Gimenez 2018 Kyle Gibson 2019 Kyle Gibson 2020 Taylor Rogers 2021 Josh Donaldson | | | |
| 2017. Chris Gimenez 2018. Kyle Gibson 2019. Kyle Gibson 2020. Taylor Rogers 2021. Josh Donaldson | | | |
| 2018. Kyle Gibson 2019. Kyle Gibson 2020. Taylor Rogers 2021. Josh Donaldson | | | |
| 2019 Kyle Gibson 2020 Taylor Rogers 2021 Josh Donaldson | 2017 | Chris Gimenez | |
| 2020Taylor Rogers 2021Josh Donaldson | 2018 | Kyle Gibson | |
| 2021Josh Donaldson | 2019 | Kyle Gibson | |
| | 2020 | Taylor Rogers | |
| 2022Carlos Correa | | | |
| | 2022 | Carlos Correa | |

Award voted on by the Twin Cities Chapter of the BBWAA

HERB CARNEAL AWARD LIFETIME ACHIEVEMENT AWARD

| (LOLLING) | IMIII2 | Di Vaucastei / | |
|-----------|--------|----------------|--|
| | | | |

| (I dillici imilis bi daddastci) | |
|--|------|
| 2006Herb Carneal | 2006 |
| 2007Tom Mee | 2007 |
| 2008Carl Pohlad | 2008 |
| 2009 Jerry Bell | |
| 2010Bert Blyleven | 2010 |
| 2011John Gordon | 2011 |
| 2012Jim Rantz | 2012 |
| 2013Tony Oliva | 2013 |
| 2014None Awarded | 2014 |
| 2015Tom Kelly | 2015 |
| 2016Rod Carew | 2016 |
| 2017Rick Stelmaszek | 2017 |
| 2018Jack Morris | |
| 2019John Anderson | 2019 |
| 2020None Awarded | 2020 |
| 2021Mike Radcliff | 2021 |
| 2022Patrick Reusse | 2022 |
| Award voted on by the Diamond Awards Committee | |

BOB ALLISON AWARD LEADERSHIP AWARD

(Former Twins Outfielder)

| (| |
|------|-----------------|
| | Mike Redmond |
| 2006 | Brad Radke |
| 2007 | Mike Redmond |
| 2008 | Justin Morneau |
| | Michael Cuddyer |
| 2010 | Michael Cuddyer |
| 2011 | Michael Cuddyer |
| | Justin Morneau |
| | Justin Morneau |
| 2014 | Kurt Suzuki |
| 2015 | Torii Hunter |
| 2016 | Brian Dozier |
| 2017 | Brian Dozier |
| 2018 | Joe Mauer |
| 2019 | Nelson Cruz |
| 2020 | Nelson Cruz |
| 2021 | Nelson Cruz |
| | Carlos Correa |
| | |

Award voted on by the Twin Cities Chapter of the BBWAA

KIRBY PUCKETT AWARD ALUMNI COMMUNITY SERVICE

(Former Twins Outfielder)

| (Former Twins outliefder) | |
|---------------------------|------------------|
| 2006 | Harmon Killebrew |
| 2007 | |
| 2008 | Kent Hrbek |
| 2009 | Rod Carew |
| 2010 | Bert Blyleven |
| 2011 | Terry Steinbach |
| 2012 | Roy Smalley |
| 2013 | Frank Quilici |
| 2014 | |
| 2015 | |
| 2016 | |
| 2017 | |
| 2018 | Corey Koskie |
| 2019 | |
| 2020 | |
| 2021 | |
| 2022 | Al Newman |
| | |

Award voted on by the Twins Community Fund Board of Directors

TERRY RYAN AWARD — PLAY BALL! MINNESOTA

(Former Twins Executive VP/General Manager)

| 2006 | John Wilkens | 2015Craig Anderson |
|------|-----------------|-------------------------------|
| 2007 | Bill Peterson | 2015 |
| 2008 | Tink Larson | 2017Jim Pettersen |
| 2009 | Jim Peck | 2018Paul Karst |
| 2010 | Ed Lippert | 2019Joe Kreger |
| 2011 | Dale Welter | 2020 Charles "Corky" Reynolds |
| 2012 | Jim Berbee | 2021Todd Smrekar |
| 2013 | Steve Winfield | 2022Laura Day |
| 2014 | Larry Gallagher | |

Award voted on by the Twins Community Fund Board of Directors

TWINS ANNUAL AWARDS AND HONORS

MVP/PLAYER OF THE YEAR

| 1965 AL MVP | Zoilo Versalles | |
|--|------------------|--|
| 1965 TSN AL Player of the Year | Tony Oliva | |
| 1969 AL MVP | Harmon Killebrew | |
| 1969 TSN AL Player of the Year | Harmon Killebrew | |
| 1970 TSN AL Player of the Year | Harmon Killebrew | |
| 1971 TSN AL Player of the Year | Tony Oliva | |
| 1975 Joe Cronin Award/AL Player of the Year | Rod Carew | |
| 1977 AL MVP | Rod Carew | |
| 1977 TSN MLB Player of the Year | Rod Carew | |
| 2006 AL MVP | Justin Morneau | |
| 2006 Baseball America MLB Player of the Year | Johan Santana | |
| 2009 AL MVP | Joe Mauer | |
| OV VOUND AWARD (DITOUED OF THE YEAR | | |

CY YOUNG AWARD/PITCHER OF THE YEAR

| 1965 TSN AL Pitcher of the Year | Jim Grant |
|---------------------------------|---------------|
| 1966 TSN AL Pitcher of the Year | Jim Kaat |
| 1970 AL Cy Young Award | Jim Perry |
| 1988 AL Cy Young Award | Frank Viola |
| 1988 TSN AL Pitcher of the Year | Frank Viola |
| 2004 AL Cy Young Award | Johan Santana |
| 2004 TSN AL Pitcher of the Year | Johan Santana |
| 2006 AL Cy Young Award | Johan Santana |
| | |

ROOKIE OF THE YEAR

| 1964 | AL Rookie of the Year | Tony Oliva |
|------|---------------------------------------|----------------------|
| 1964 | TSN AL Rookie Player of the Year | Tony Oliva |
| 1967 | AL Rookie of the Year | Rod Carew |
| 1967 | TSN AL Rookie Player of the Year | Rod Carew |
| 1970 | TSN AL Rookie Pitcher of the Year | Bert Blyleven |
| 1976 | TSN AL Rookie Player of the Year | Butch Wynegar |
| 1979 | AL Co-Rookie of the Year John Castino | with Alfredo Griffin |
| 1991 | AL Rookie of the Year | Chuck Knoblauch |
| 1991 | TSN AL Rookie Player of the Year | Chuck Knoblauch |
| 1995 | AL Rookie of the Year | Marty Cordova |

ROBERTO CLEMENTE AWARD

1977 Rod Carew 1994 Dave Winfield 1996 Kirby Puckett 2021 Nelson Cruz

BRANCH RICKEY AWARD - COMMUNITY SERVICE

1993 Kirby Puckett 1998 Paul Molitor

ROBERT O. FISHEL PUBLIC RELATIONS AWARD

1988 Tom Mee Dustin Morse

DONALD DAVIDSON TRAVELING SECRETARY OF THE YEAR AWARD

2000 Remzi Kiratli

ORGANIZATION OF THE YEAR AWARD

2000 Topps 2002 Baseball America 2002 USA Today 2004 Baseball America

TOPPS LONG & MERITORIOUS SERVICE AWARD

1984 George Brophy 1997 Jim Rantz

CHIEF BENDER AWARD - SCOUT OF THE YEAR

2008 Jim Rantz 2011 Mike Radcliff 2021 Mike Bell

BASEBALL AMERICA MINOR LEAGUE PLAYER OF THE YEAR

2003 Joe Mauer 2013 Byron Buxton

MANAGER OF THE YEAR

| 1965 TSN Major League Manager of the YearSam Me | |
|---|------|
| 1965 AP AL Manager of the YearSam Me | ele |
| 1965 UPI AL Manager of the YearSam Me | ele |
| 1987 UPI AL Manager of the YearTom Ke | |
| 1991 TSN AL Manager of the Year Tom Ke | lly |
| 1991 UPI AL Manager of the YearTom Ke | |
| 1991 AL Manager of the Year Tom Ke | lly |
| 2004 TSN AL Manager of the YearRon Gardenhire with Buck Showalt | er |
| 2008 Baseball America AL Manager of the YearRon Gardenhi | re |
| 2010 TSN AL Manager of the YearRon Gardenhi | re |
| 2010 AL Manager of the YearRon Gardenhi | re |
| 2015 TSN AL Manager of the YearPaul Molit | or |
| 2017 AL Manager of the YearPaul Molit | or |
| 2019 AL Manager of the YearRocco Balde | illi |

EXECUTIVE OF THE YEAR

| 1965 TSN Executive of the Year | |
|---|--|
| 1991 TSN Executive of the Year | |
| 2004 Baseball America's MLB Executive of the Year | |
| 2006 TSN Executive of the Year | |

ROLAIDS RELIEF MAN AWARD/ FIREMAN OF THE YEAR

| 1969 TSN AL Fireman of the Year | Ron Perranoski Bill Campbell Bill Campbell Bill Campbell Bill Campbell Bill Campbell Bill Campbell Bill Campbetti |
|------------------------------------|---|
| 2009 Rolaids Relief Man AwardJoe I | Nathan (tied with Mariano Rivera) |
| | |

COMEBACK PLAYER OF THE YEAR

| 1967 AP American League | Dean Chance |
|-------------------------------------|-------------------|
| | Jerry Koosman |
| 1991 TSN American League | Jack Morris |
| 2010 Al Comeback Player of the Year | Francisco Liriano |

USA TODAY MINOR LEAGUE PLAYER OF THE YEAR

2005 Francisco Liriano 2006 Matt Garza

EDGAR MARTÍNEZ AWARD - OUTSTANDING DH

1991 Chili Davis 1996 Paul Molitor 2019 Nelson Cruz

JOE CRONIN AWARD - AL ACHIEVEMENT

1975 Rod Carew 1993 Dave Winfield

MARVIN MILLER "MAN OF THE YEAR"

1998 Paul Molitor Torii Hunter

WILSON DEFENSIVE PLAYER OF THE YEAR

2017 Byron Buxton

ALL-MLB TEAMS

Nelson Cruz, DH (first team) 2019 Nelson Cruz, DH (second team) Kenta Maeda, SP (second team)

MUHAMMAD ALI SPORTS HUMANITARIAN AWARD

2020 Nelson Cruz

2019

STAR TRIBUNE SPORTS PERSON OF THE YEAR AWARD

2001 Joe Mauer 2002 Harry Crump 2006 Twins Organization 2010 Farl Santee Nelson Cruz

TWINS ANNUAL AWARDS AND HONORS AMERICAN LEAGUE PLAYER OF THE MONTH AMERICAN LEAGUE PITCHER OF THE MONTH

| 1974 May Rod Carew (.425, 37 H, 6 2B, 10 RBI 1975 May Jim Hughes (6-0, 0.69 ERA, 5 CG, 7.0 IP SHO relief 1977 June Rod Carew (.482, 54 H, 7 2B, 8 3B, 3 HR, 30 RBI 1977 September Rod Carew (.489, 37 H, 5 2B, 1 3B, 2 Hr, 464 0BP | |
|--|---|
| 1977 June |) |
| 1977 JuneRod Čarew (.482, 54 H, 7 2B, 8 3B, 3 HR, 30 RBI 1977 SeptemberRod Carew (.439, 37 H, 5 2B, 1 3B, 2 Hr, .464 0BP |) |
| 1977 SeptemberRod Carew (.439, 37 H, 5 2B, 1 3B, 2 Hr, .464 0BP | |
| | |
| 1984 July | |
| 1986 April | |
| 1986 JuneKent Hrbek (.400, .726 SLG, 8 HR, 27 RBI | |
| 1989 AugustKent Hrbek (.370, 7 HR, 23 RBI, 69 TB, 6 GW-RBI, 21 R | |
| 1992 MayKirby Puckett (.374, 23 R, 40 H, 7 HR, 25 RBI |) |
| 1992 JuneKirby Puckett (.336, 24 R, 40 H, 5 HR, 24 RBI |) |
| 2002 April |) |
| 2006 JuneJoe Mauer (.452, 42 H, 14 RBI, 187 R, .528 OBP |) |
| 2007 MayJustin Morneau (.314, 33 H, 10 HR, 29 RBI, .667 SLG |) |
| 2009 MayJoe Mauer (.414, 41 H, 11 SLG, 32 RBI, .500 OBP, .838 SLG |) |
| 2010 July Delmon Young (.434, 12 2B, 6 HR, 30 RBI, .736 SLG |) |
| 2021 April Byron Buxton (.426, 8 2B, 8 HR, 14 RBI, .466 OBP, .897 SLG | |

THE SPORTING NEWS/LOUISVILLE SILVER SLUGGER AWARD

| Kirby | Puckett | 19 | 86, '87, '88, '89, ' | 92 and '94 |
|--------|----------------|------|----------------------|------------|
| Chuc | k Knoblauch | | 19 | 95 and '97 |
| Paul | Molitor | | | 1996 |
| | auer | | | |
| | n Morneau | | | |
| | Willingham | | | |
| | n Cruz | | | |
| | | | | |
| Mitch | ı Garver | | | 2019 |
| Luis I | Arraez | | | 2022 |
| | | | RAWLINGS | GOLD G |
| 1961 | Earl Battey, c | 1967 | Jim Kaat, p | |
| 1962 | Earl Battey, c | 1968 | Jim Kaat, p | |
| | lim Kaat n | 1969 | lim Kaat n | |

| 1987 | JulyFrank Viola (5-0, 2 CG, 1.88 ERA, 1 SHO, 48 IP. |
|------|--|
| 1988 | MayFrank Viola (6-0, 1.53 ERA, 2 CG, 2 SHO, 47 IP, 39 K |
| 1991 | MayScott Erickson (5-0, 1.36 ERA, 46.1 IP, 1 SHO) |
| 1991 | JuneJack Morris (6-0, 2 CG, 1 SHO) |
| 1991 | August Kevin Tapani (5-0, 48 IP, 1 CG, 8-game win-streak) |
| 1992 | April Bill Krueger (4-0, 0.84 ERA, 32 IP, 18 H, 3 ER, 16 K, 1 SHO |
| 1992 | JuneJohn Smiley (4-0, 1.34 ERA, 47 IP, 34 H, 8 BB, 35 K |
| 1993 | June Rick Aguilera (10 saves, 0.00 ERA, 13 IP, 39/42 batters retired |
| 1997 | July (co-with Finley) Brad Radke (6-0, 1.57 ERA, 46 IP, 10 BB, 30 K |
| 2001 | AprilBrad Radke (5-0, 2.23 ERA, 48.1 IP, 4 BB, 25 K |
| 2003 | AugustJohan Santana (5-0, 1.07 ERA, 42.0 IP, 10 BB, 44 K |
| 2004 | JulyJohan Santana (3-2, 1.17 ERA, 46.0 IP, 14 H, 61 K |
| 2004 | AugustJohan Santana (6-0, 2.08 ERA, 43.1 IP, 7 BB, 52 K |
| 2004 | SeptemberJohan Santana (5-0, 0.45 ERA, 40.0 IP, 7 BB, 52 K |
| 2006 | JuneJohan Santana (5-0, 1.05 ERA, 43.0 IP, 24 H, 44 K |
| 2006 | September Johan Santana (3-1, 1.78 ERA, 35.1 IP, 38 K |
| 2010 | AprilFrancisco Liriano (3-0, 0.93 ERA, 29.0 IP, 27 K |
| | |

AMERICAN LEAGUE ROOKIE OF THE MONTH

| 2006 2006 2006 | July | Francisco Liriano (4-1, 2.31, 35.0 IP, 35 K) Francisco Liriano (4-1, 1.51, 41.2 IP, 55 K) Boof Bonser (4-1, 2.63, 37.2 IP, 30 K) |
|------------------------------|----------------|--|
| 2006 2011 2015 2022 | June August | |

GLOVE AWARD WINNERS

| 1961 | Earl Battey, c | 1967 | Jim Kaat, p | 1988 | Gary Gaetti, 3b | 2005 | Torii Hunter, cf |
|------|---------------------|------|--------------------|--------|-----------------------|--------|--------------------------|
| 1962 | Earl Battey, c | 1968 | Jim Kaat, p | | Kirby Puckett, cf | 2006 | Torii Hunter, cf |
| | Jim Kaat, p | 1969 | Jim Kaat, p | 1989 | Gary Gaetti, 3b | 2007 | Torii Hunter, cf |
| | Vic Power, 1b | 1970 | Jim Kaat, p | | Kirby Puckett, cf | | Johan Santana, p |
| 1963 | Jim Kaat, p | 1971 | Jim Kaat, p | 1991 | Kirby Puckett, cf | 2008 | Joe Mauer, c |
| | Vic Power, 1b | 1972 | Jim Kaat, p | 1992 | Kirby Puckett, cf | 2009 | Joe Mauer, c |
| | Zoilo Versalles, ss | 1973 | Jim Kaat, p | 1997 | Chuck Knoblauch, 2b | 2010 | Joe Mauer, c |
| 1964 | Jim Kaat, p | 1986 | Gary Gaetti, 3b | 2001 | Torii Hunter, cf | 2017 | Byron Buxton, cf |
| 1965 | Jim Kaat, p | | Kirby Puckett, cf | | Doug Mientkiewicz, 1b | | Brian Dozier, 2b |
| | Zoilo Versalles, ss | 1987 | Gary Gaetti, 3b | 2002 | Torii Hunter, cf | | |
| 1966 | Jim Kaat, p | | Kirby Puckett, cf | 2003 | Torii Hunter, cf | BOLD d | enotes AL Platinum Glove |
| | Tony Oliva, rf | | | 2004 | Torii Hunter, cf | winner | (since 2011) |
| | | | AMERICAN LEAGUE DI | AVED (| OF THE WEEK | | |

AMERICAN LEAGUE PLA

| July 2 | 197/ | April 30Bill Campbell (20.1 innings of scoreless relief) |
|--|------|--|
| 1975 June 8. | 13/4 | July 2 Tony Oliva (4 HP 12 hits in 2 days) |
| 1976 Sept. 5 | 1075 | |
| 1977 June 27 Rod Carew (607) | 1070 | Cont 5 Pod Corow (ACT 0 P 5 PPI etala hama) |
| 1979 May 6. | | |
| June 1 | 19// | Man C Man Land College (2017) |
| 1981 May 3 | 19/9 | lune 1 Pou Carellou (4CO 2 LID 11 DDI) |
| 1982 | 1001 | |
| Sept. 12. | | |
| 1984 August 19 | 1982 | |
| 1985 August 18. Bert Blyleven (1.50 ERA, 2 CG, 1 SH0, 16 K) 1986 April 27. Kirby Puckett (.462, 4 HR, .962 SLG) June 22. (co-winner with Sutron) Kent Hrbek (.480, 4 HR, .962 SLG) August 3. Kirby Puckett (.519, 14 H, 2 HR, 8 RBI, .963 SLG) 1987 August 31. (co-winner with Lansford) Kirby Puckett (.577, 8 R) 1988 May 1. Kent Hrbek (.478, 4 2R, 1,174 SLG) May 29. (co-winner with Filer) Leff Reardon (5 saves in 5 games) June 25. Greg Gagne (.529, 1.176 SLG, 7 RBI) August 14. Dan Gladden (.566, 4 SR, 7 R) 1989 June 18. Gary Gaetti (.360, 8 R, 4 HR, 10 RBI, .840 SLG) June 25. Dan Gladden (14 H, 10 R, 2 HR, 6 RBI) July 2. Frank Viola (2-0, 2 CG, 0.50 ERA, 11 K, 1 SHO) July 30. Kent Hrbek (.663, 3 HR, 13 RBI, 1.000 SLG) July 30. Kent Hrbek (.663, 3 HR, 13 RBI, 1.000 SLG) 1990 July 15. Kent Hrbek (.563, 3 HR, 4 RBI, 1.188 SLG, .682 OBP) 1992 June 7. Kirby Puckett (.414, 3 HR, 10 RBI) June 28. Brian Harper (.632, 6 R, 2 HR, 7 RBI, 1.053 SLG) 1993 May 16. Dave Winfield (.522, 12 H, 7 R, 3 HR, 6 RBI) June 13. Shane Mack (.400, 3 HR, 10 RBI) Sept. 12. Kevin Tapani (2-0, 0.57 ERA, 15.2 IP, 1 ER, 14 K, 1 SHO) Sept. 12. Kevin Tapani (2-0, 0.57 ERA, 15.2 IP, 1 ER, 14 K, 1 SHO) Sept. 3. Chuck Knoblauch (.545, 6 R, 3 2B, 2 HR, 5 RBI) July 7. Chuck Knoblauch (.545, 6 R, 3 2B, 2 HR, 5 RBI) July 7. Chuck Knoblauch (.545, 6 R, 3 2B, 2 HR, 5 RBI) July 9. Toluck Knoblauch (.545, 6 R, 3 2B, 2 HR, 5 RBI) 1994 Sept. 21. Brad Radke (2-0, 1.02 ERA, 17.2 IP, 2 ER, 2 BB, 13 K) 1995 Sept. 21. Eric Milton (no-hitter, Sept. 11 vs. ANA, 9.0 IP, 2 BB, 13 K) 1995 Sept. 12. Eric Milton (no-hitter, Sept. 11 vs. ANA, 9.0 IP, 2 BB, 13 K) | 1004 | Sept. 12 |
| 1986 April 27. | | |
| June 22 | | |
| August 3. (Kirby Puckett (.519, 14 H, 2 HR, 8 RBI, .963 SLG) 1987 August 31 (co-winner with Lansford) Kirby Puckett (.577, 8 R) 1988 May 1. Kent Hrbek (.478, 4 ZB, 1,174 SLG) May 29. (co-winner with Filer) Jeff Reardon (5 saves in 5 games) June 5. Greg Gagne (.529, 1,176 SLG, 7 RBI) August 14 Dan Gladden (.566, 4 SB, 7 R) 1989 June 18 Gary Gaetti (.360, 8 R, 4 HR, 10 RBI, .840 SLG) June 25 Dan Gladden (.14 H, 10 R, 2 HR, 6 RBI) July 2 Frank Viola (2-0, 2 CG, 0.50 ERA, 11 K, 1 SHO) July 30 Kent Hrbek (.66, 3 HR, 13 RBI, 1.000 SLG) 1990 July 15 Kent Hrbek (.563, 3 HR, 4 RBI, 1.188 SLG, .682 OBP) 1992 June 7 Kirby Puckett (.414, 3 HR, 10 RBI) June 28 Brian Harper (.632, 6 R, 2 HR, 7 RBI, 1.053 SLG) 1993 May 16 Dave Winfeld (.522, 12 H, 7 RR, 3 HR, 6 RBI) June 13 Shane Mack (.400, 3 HR, 10 RBI) Sept. 12 Kevin Tapani (2-0, 0.57 ERA, 15.2 IP, 1 ER, 14 K, 1 SHO) Sept. 12 Marty Cordova (Homered in 5 cons, games, May 16-20) Sept. 3 Chuck Knoblauch (.545, 6 R, 3 2B, 2 HR, 5 RBI) 1994 May 1 Chuck Knoblauch (.545, 6 R, 3 2B, 2 HR, 5 RBI) 1995 May 21 Marty Cordova (Homered in 5 cons, games, May 16-20) Sept. 3 Chuck Knoblauch (.536, 6 R, 3 LR, 9 RB, 5 RB) 1997 Sept. 21 Brad Radke (2-0, 1.02 ERA, 17.2 IP, 2 ER, 2 BB, 13 K) 1998 July 26 John Chuller (.750, 15 H, 8 R, 1.050 SLG, .783 OBP) 1999 Sept. 12 Eric Milton (no-hitter, Sept. 11 vs. ANA, 9.0 IP, 2 BB, 13 K) | 1986 | |
| 1987 August 31 | | |
| 1988 May 1. Kent Hrbek (478, 4 28, 1.174 SLG) May 29. (co-winner with Filer) Jeff Reardon (5 saves in 5 games) June 5. Greg Gagne (529, 1.176 SLG, 7 RBI) August 14. Dan Gladden (556, 4 SB, 7 R) 1989 June 18. Gary Gaetti (360, 8 R, 4 HR, 10 RBI, 840 SLG) June 25. Dan Gladden (14 H, 10 R, 2 HR, 6 RBI) July 2. Frank Viola (2-0, 2 CG, 0.50 ERA, 1 I K, 1 SHO) July 30. Kent Hrbek (6 R, 3 HR, 13 RBI, 1000 SLG) 1990 July 15. Kent Hrbek (563, 3 HR, 4 RBI, 1.188 SLG, 682 0BP) 1992 June 7. Kirby Puckett (414, 3 HR, 10 RBI) June 28. Brian Harper (632, 6 R, 2 HR, 7 RBI, 1.053 SLG) 1993 May 16. Dave Winfield (522, 12 H, 7 R, 3 HR, 6 RBI) June 13. Shane Mack (400, 3 HR, 10 RBI) Sept. 12. Kevin Tapani (2-0, 0.57 ERA, 15.2 IP, 1 ER, 14 K, 1 SHO) 1994 May 1. Scott Erickson (no-hitter April 27 vs. MIL, 9.0 IP, 4 BB, 5 K) 1995 May 21. Marty Cordova (Homered in 5 cons. games, May 16-20) Sept. 3. Chuck Knoblauch (.545, 6 R, 3 2B, 2 HR, 5 RBI) July 7. Chuck Knoblauch (.536, 4 ZB, 238, 3 HR, 9 RBI, 3 SB) 1997 Sept. 21. Brad Radke (2-0, 1.02 ERA, 17.2 IP, 2 ER, 2 BB, 13 K) 1998 July 26. Told Walker (.750, 12 ERA, 17.2 IP, 2 ER, 2 BB, 13 K) 1999 Sept. 12. Eric Milton (no-hitter, Sept. 11 vs. ANA, 9.0 IP, 2 BB, 13 K) | | |
| May 29(co-winner with Filer) Jeff Reardon (5 saves in 5 games) June 5 | | |
| June 5 | 1988 | |
| August 14 | | |
| 1989 June 18 | | |
| June 25 | | August 14Dan Gladden (.566, 4 SB, 7 R) |
| July 2 | 1989 | |
| July 30 | | |
| 1990 | | |
| 1992 June 7. Kirby Puckett (.414, 3 HR, 10 RBI) June 28 Brian Harper (.632, 6 R, 2 HR, 7 RBI, 1.053 SLG) 1993 May 16 Dave Winfield (.522, 12 H, 7 R, 3 HR, 6 RBI) June 13 Shane Mack (.400, 3 HR, 10 RBI) Sept. 12 Kevin Tapani (.2-0, 0.57 ERA, 15.2 IP, 1 ER, 14 K, 1 SHO) 1994 May 1. Scott Erickson (no-hitter April 27 vs. MIL, 9.0 IP, 4 BB, 5 K) 1995 May 21. Marty Cordova (Homered in 5 cons. games, May 16-20) Sept. 3 Chuck Knoblauch (.545, 6 R, 3 2B, 2 HR, 5 RBI) 1996 April 7. Dave Hollins (.615, 6 R, 2 HR, 5 RBI) July 7 Chuck Knoblauch (.536, 4 2B, 2 3B, 3 HR, 9 RBI, 3 SB) 1997 Sept. 21. Brad Radke (2-0, 1.02 ERA, 17.2 IP, 2 ER, 2 BB, 13 K) 1998 July 26. John Marker (.750, 15 H, 8 R, 1.050 SLG, 783 0BP) 1999 Sept. 12. Eric Milton (no-hitter, Sept. 11 vs. ANA, 9.0 IP, 2 BB, 13 K) | | |
| June 28. Brian Harper (.632, 6 R, 2 HR, 7 RBI, 1.053 SLG) 1993 May 16. Dave Winfeld (.522, 12 H, 7 R, 3 HR, 6 RBI) June 13. Shane Mack (.400, 3 HR, 10 RBI) Sept. 12. Kevin Tapani (2-0, 0.57 ERA, 15.2 IP, 1 ER, 14 K, 1 SH0) 1994 May 1. Scott Erickson (no-hitter April 27 vs. MIL, 9.0 IP, 4 BB, 5 K) 1995 May 21. Marty Cordova (Homered in 5 cons. games, May 16-20) Sept. 3. Chuck Knoblauch (.545, 6 R, 3 2B, 2 HR, 5 RBI) 1996 April 7. Louck Knoblauch (.545, 6 R, 3 2B, 2 HR, 5 RBI) July 7. Chuck Knoblauch (.536, 4 2B, 2 3B, 3 HR, 9 RBI, 3 SB) 1997 Sept. 21. Brad Radke (2-0, 1.02 ERA, 17.2 IP, 2 ER, 2 BB, 13 K) 1998 July 26. Todd Walker (.750, 15 H, 8 R, 1.050 SLG, 783 OBP) 1999 Sept. 12. Eric Milton (no-hitter, Sept. 11 vs. ANA, 9.0 IP, 2 BB, 13 K) | | |
| 1993 May 16 | 1992 | |
| June 13 | | |
| Sept. 12 | 1993 | |
| 1994 May 1Scott Erickson (no-hitter April 27 vs. MIL, 9.0 IP, 4 BB, 5 K) 1995 May 21Marty Cordova (Homered in 5 cons. games, May 16-20) Sept. 3Chuck Knoblauch (.545, 6 R, 3 2B, 2 HR, 5 RBI) 1996 April 7Dave Hollins (.615, 6 R, 2 HR, 5 RBI) 1917 July 7Chuck Knoblauch (.536, 4 2B, 2 3B, 3 HR, 9 RBI, 3 SB) 1997 Sept. 21Brad Radke (2-0, 1.02 ERA, 17.2 IP, 2 ER, 2 BB, 13 K) 1998 July 26Todd Walker (.750, 15 H, 8 R, 1.050 SLG, 783 OBP) 1999 Sept. 12Eric Milton (no-hitter, Sept. 11 vs. ANA, 9.0 IP, 2 BB, 13 K) | | |
| 1995 May 21 | | |
| Sept. 3 | | |
| 1996 April 7 | 1995 | May 21 Marty Cordova (Homered in 5 cons. games, May 16-20) |
| July 7 | | |
| 1997 Sept. 21Brad Radke (2-0, 1.02 ERA, 17.2 IP, 2 ER, 2 BB, 13 K) 1998 July 26Todd Walker (.750, 15 H, 8 R, 1.050 SLG, .783 0BP) 1999 Sept. 12Eric Milton (no-hitter, Sept. 11 vs. ANA, 9.0 IP, 2 BB, 13 K) | 1996 | |
| 1998 July 26Todd Walker (.750, 15 H, 8 R, 1.050 SLG, .783 0BP) 1999 Sept. 12 Eric Milton (no-hitter, Sept. 11 vs. ANA, 9.0 IP, 2 BB, 13 K) | | |
| 1999 Sept. 12 Eric Milton (no-hitter, Sept. 11 vs. ANA, 9.0 IP, 2 BB, 13 K) | | |
| | | |
| | | |
| 2001 July 8 | | July 8 |

| AYER (| DF THE WEEK |
|--------|---|
| | June 9Jacque Jones (.538, 14 hits, 10 RBI, 24 TB, .923 SLG, .571 0BP) May 11 Jacque Jones (.560, 14 hits, 10 R, 24 TB, .960 SLG, .560 0BP) June 22(co-with Wells) Corey Koskie (.429, 10 R, 11 RBI, 25 TB, .893 SLG) |
| 2004 | May 16 (co-with Martinez) Joe Nathan (0.00 ERA, 4 saves, 4.0 IP, 5 K) June 20Johan Santana (2-0, 2.25 ERA, 16.0 IP, 19 K) |
| 2005 | Sept. 19 |
| 2006 | August 22Lew Ford (.364, 7 R, 3 HR, 10 RBI, 21 TB, .636 SLG) June 5Joe Mauer (.625, 5 2B, 4 RBI, 6 BB in 6 G) June 11Torii Hunter (.625, 15-24, 5 2B, 4 RBI, 2 SB) |
| 2007 | July 8Justin Morneau (.438, 4 HR, 13 RBI) August 19Johan Santana (1-0, 1.80 ERA, 15.0 IP, 21 K) |
| | Sept. 14 |
| | July 6 Justin Morneau (.480, 4 HR, 26 TB, 8 RBI) Sept. 21 Michael Cuddyer (.292, 2 2B, 3 HR, 11 RBI) October 5 (co-with Young) Jason Kubel (.423, 3 HR, 12 RBI) October 5 (co-with Kubel) Delmon Young (.448, 3 HR, 12 RBI) |
| 2010 | July 6Jim Thome (.400, 4 HR, 1 2B, 1 3B, 7 R, 1.150 SLG) |
| | May 9Francisco Liriano (no-hitter May 3 at CWS) August 22Jim Thome (600th career HR & 2-HR game, Aug. 15 at DET) |
| | April 9Josh Willingham (.455, 2B, 3 HR, 4 RBI in 6 games) |
| 2014 | April 6 (co-with J. Hamilton) Chris Colabello (.391, 4 2B, HR, 11 RBI, 4 R) August 24 Trevor Plouffe (.367, 5 2B, 2 HR, 10 RBI, 6 R in 7 G) August 24 Danny Santana (.378, 2 2B, 2 3B, HR, 6 RBI, 7 R in 8 G) |
| 2016 | May 31 |
| 2017 | August 27Byron Buxton (.333, 5 HR, 10 RBI in 7 G; 3-HR game Aug. 27 at TOR) |
| | June 10Eduardo Escobar (.462, 12 H, 6 2B, 3B, 2 HR, 8 RBI in 7 G) |
| 2019 | May 6 Jake Odorizzi (2-0, 0.00 ERA, 13.0 IP, 6 H, 15 K's, 136 BAA in 2 GS) May 27 Max Kepler (.571, 12 H, 4 2B, 3 HR, 10 RBI, 10 R, 1.790 OPS in 5 G) July 29 Nelson Cruz (.414, 12 H, 7 HR, 10 R, 1.172 OBP, 1.657 OPS in 7 G) |
| 2020 | July 26 Nelson Cruz (.538, 7 H, 2 2B, 3 HR, 10 RBI, 1.956 OPS in 3 G) |

2022 June 11.... Byron Buxton (.333, 7 H, 1 2B, 5 HR, 7 RBI, 1.512 OPS in 6 G)

TWINS AMERICAN LEAGUE LEADERS

| BATTI | | | TOTAL B 1964 | Tony Oliva | #37 |
|-------------------|---|--------------------------|-----------------|---------------------|-----|
| | CHAMPION | 200 | 1965 | Zoilo Versalles | |
| 964 | Tony Oliva | | 1988 | Kirby Puckett | |
| 965 | Tony Oliva | | 1992 | Kirby Puckett | |
| 969 | Rod Carew | | 1332 | niiby i donott | |
| 971 | Tony Oliva | | PITC | HING | |
| 972 | Rod Carew | | WINS | | |
| 973 | Rod Carew | | 1965 | Jim Grant | 2 |
| 974 | Rod Carew | | 1966 | Jim Kaat | |
| 975 | Rod Carew | #.359 | 1970 | Jim Perry | |
| 977 | Rod Carew | #.388 | 1977 | Dave Goltz | |
| 978 | Rod Carew | | 1988 | | |
| 989 | Kirby Puckett | #.339 | | Frank Viola | |
| 006 | Joe Mauer | | 1991 | Scott Erickson | |
| 800 | Joe Mauer | | 2006 | Johan Santana | #^1 |
| 009 | Joe Mauer | | EARNED | RUN AVERAGE | |
| 022 | Luis Arraez | | 1988 | Allan Anderson | 2.4 |
| | | | 2004 | Johan Santana | |
| OME RU | | - | 2006 | Johan Santana | |
| 962 | Harmon Killebrew | 48 | | | |
| 963 | Harmon Killebrew | #45 | STRIKE | | |
| 964 | Harmon Killebrew | | 1961 | Camilo Pascual | |
| 967 | Harmon Killebrew | #*44 | 1962 | Camilo Pascual | 20 |
| 969 | Harmon Killebrew | | 1963 | Camilo Pascual | 20 |
| | | | 1985 | Bert Blyleven % | |
| 31 — | | | 2004 | Johan Santana | |
| 962 | Harmon Killebrew | | 2005 | Johan Santana | |
| 969 | Harmon Killebrew | | 2006 | Johan Santana | |
| 971 | Harmon Killebrew | | | | πΔ- |
| 977 | Larry Hisle | 119 | SHUTOU | | |
| 994 | Kirby Puckett | 112 | 1961 | Camilo Pascual | |
| | , | | 1962 | Camilo Pascual | #* |
| TS — | = 0.0 | | | Jim Kaat | #* |
| 964 | Tony Oliva | | 1965 | Jim Grant | |
| 965 | Tony Oliva | 185 | 1973 | Bert Blyleven | |
| 966 | Tony Oliva | 191 | 1985 | Bert Blyleven % | |
| 969 | Tony Oliva | 197 | 1996 | Rich Robertson | |
| 970 | Tony Oliva | 204 | 2008 | Kevin Slowey | |
| 971 | César Tovar | 204 | 2010 | Carl Pavano | |
| 973 | Rod Carew | 203 | | | |
| 974 | Rod Carew | #218 | 2017 | Ervin Santana | |
| 977 | Rod Carew | | 2018 | José Berríos | |
| 987 | Kirby Puckett | | COMPLE | ETE GAMES | |
| 988 | Kirby Puckett | | 1962 | Camilo Pascual | 1 |
| 989 | Kirby Puckett | | 1963 | Camilo Pascual | |
| 992 | Kirby Puckett | | 1966 | Jim Kaat | |
| 996 | Paul Molitor | | 1967 | Dean Chance | |
| 330 | raul Wulltul | 223 | 1985 | Bert Blyleven % | |
| JNS - | | | 2010 | Carl Pavano | |
| 963 | Bob Allison | 99 | 2010 | Ervin Santana | |
| 964 | Tony Oliva | 109 | 2017 | José Berríos | |
| 965 | Zoilo Versalles | #126 | 2010 | JUSE DEITIUS | |
| 977 | Rod Carew | | INNINGS | S PITCHED - | |
| | | | 1966 | Jim Kaat | 304 |
| DUBLES | T 01: | | 1967 | Dean Chance | |
| 964 | Tony Oliva | | 1985 | Bert Blyleven % | |
| 965 | Zoilo Versalles | | 1986 | Bert Blyleven | |
| 967 | Tony Oliva | | 2006 | Johan Santana | |
| 969 | Tony Oliva | | | Johan Valitalia | 200 |
| 170 | Tony Oliva | *36 | SAVES | | |
| | César Tovar | | 1968 | Al Worthington | |
| 194 | Chuck Knoblauch | | 1969 | Ron Perranoski | #3 |
| | | | 1970 | Ron Perranoski | |
| IPLES | | | 1979 | Mike Marshall | |
| 963 | Zoilo Versalles | | 2002 | Eddie Guardado | |
| 964 | Zoilo Versalles | *10 | | | |
| | Rich Rollins | | GAMES | | |
| 965 | Zoilo Versalles | *12 | 1976 | Bill Campbell | |
| 970 | César Tovar | | 1979 | Mike Marshall | |
| 973 | Rod Carew | | 1981 | Doug Corbett | |
| 977 | Rod Carew | | 1996 | Eddie Guardado | |
| 981 | John Castino | | 1999 | Bob Wells | |
| 996 | Chuck Knoblauch | | 2008 | Matt Guerrier | |
| | Cristian Guzmán | | 2009 | Matt Guerrier | |
| 000 | | | 2015 | Kevin Jepsen % | |
| 001 | Cristian Guzmán | | | Ryan Pressly % | |
| | Cristian Guzmán | | 2018 | | |
| | Denard Span | | WIN PE | RCENTAGE - | |
| 009 | | #1 F | | Dick Stigman (12-5) | 70 |
| 009 | Eddie Rosario | #15 | 1962 | DICK STIRMAN (12-5) | |
| 003 009 015 | Eddie Rosario | #15 | 1962 1965 | | |
|)09)15 | | | 1965 | Jim Grant (21-7) | |
| 009 015 | Eddie Rosario B lead * — tie for AL lead | % — played for two teams | | | |

W

WASHINGTON AND MINNESOTA FRANCHISE



1901-1960

The Minnesota Twins trace their roots as a major-league franchise to the 1901 Washington Senators, but they go back even farther as a minor-league team. The Western League began in 1894 with aspirations of becoming a major league, a status it achieved seven years later. Most of the Midwestern cities were left behind in the transition. For example, a St. Paul team owned by Charles Comiskey moved to Chicago, where it still exists as the White Sox. Several cities, including Minneapolis, had their teams disband and be replaced by ones in larger, eastern cities. However, the Kansas City team, owned and managed by Jimmy Manning,



went to Washington and retained its minor-league connection. Manning was the first manager of the Senators (officially the Nationals for many years but more often referred to by fans and others as the Senators) and brought with him most of his players from Kansas City.

The major-league Senators established their destiny early, finishing no higher than sixth in an eight-team league in each of its first 11 seasons, four times finishing in the cellar. As early as 1904 came the quip, "Washington: First in War, First in Peace, Last in the American League."

Washington wallowed despite the addition in 1907 of Walter Johnson, considered by many to be the best pitcher in the history of baseball. Johnson struck out more than 3,500 batters in his career. Several pitchers later surpassed his strikeout record, but Johnson achieved his total mainly during the deadball era, a period that preceded the big swingers.

In 1912 Johnson was credited with 33 pitching victories and helped the Senators finish second, the first time the team placed higher than sixth. Leading the team was Clark Griffith, in his first year as Washington manager. Griffith had been an outstanding pitcher in the 1890s and was a leader getting the American League established, helping to convince more than 100 National League players to join the new league.

Griffith also began acquiring an ownership interest in the Senators, selling cattle from his Montana ranch and eventually mortgaging the ranch to raise the funds needed to purchase a controlling interest. He became the team's president in 1920.

Around this time Griffith took custody of two children of his wife's brother, James Robertson, who lived in Montreal and had health and money problems. Calvin and Thelma Robertson moved to Washington and, although never formally adopted, took the Griffith name. Clark Griffith ran the Senators as a family operation. Calvin and Thelma eventually worked for the team along with the siblings who had stayed with James Robertson. As a 12-year-old, Calvin Griffith was a bat boy for the Senators at the high point for the team in Washington.

The Senators were guided by a veteran and a relative youngster in 1924. Walter Johnson (shown below), in his 18th season, led the Ameri-



can League 23 wins. with The second baseman 27-year-old Bucky Harris, was in his first year of man-Washaging ington while acquiring the nickname, "Boy Wonder."

The Senators stopped three-year pennant streak the New bv York Yankees and went to the World Series, against the New York

Giants, who had won their fourth straight National League pennant. Those pulling for the Senators included President Calvin Coolidge, who attended the World Series games in the capital. Many fans were excited that the 36-year-old Johnson finally had made it to the World Series. However, Johnson was the losing pitcher in the 12-inning opener as well as the fifth game, and it looked like he wouldn't get the World Series win that so many were hoping for.

The World Series went to a decisive seventh game, and though Johnson didn't start, he entered the game after the Senators scored two runs on Harris's bad-hop single to tie the score in the last of the eighth. The Big Train, as Johnson was known, again had a shot at a World Series win, one that would give his team the championship. The victory, for Johnson and the Senators, came in the last of the 12th when Earl McNeely doubled home Muddy Ruel.

Another celebration came in 1925, although this time it was for only a league championship. Johnson won two games in the World Series against Pittsburgh. However, in the seventh game, he couldn't hold a four-run lead in the final game and lost to the Pirates.

As Clark Griffith worked his family members into the Senators organization, some worked their way into the family. Shortstop Joe Cronin came to Washington in 1928 and began courting Mildred Robertson, who was Griffith's secretary and his niece. Cronin became player-manager in 1933 as the Senators won 99 games to win the pennant although they lost to the Giants in the World Series. Cronin and Robertson got married near the end of the 1934 season. While they were on their honeymoon, Cronin got the word that he had been traded to the Boston Red Sox. The deal included \$250,000 from the Red Sox, an indication of how Griffith was always in need of money, to the point that he would unload a family member.

Bucky Harris returned as manager, continuing a pattern under Clark Griffith of Washington managers who had played for the team. In the 1940s, Ossie Bluege took the helm for five years. Bluege was an organization lifer, having played for the Senators for 18 years before becoming a coach and then manager. Bluege became farm director – he is credited with discovering Harmon Killebrew – and then the team's comptroller, a role he kept in the 1960s after Washington moved to Minnesota.

During World War II, the Senators were among teams who cut expenses with Griffith relying on an inexpensive and untapped pool

expenses with dimit lelying of talent in Latin America. While the Senators scaled back on scouts, one man, Joe Cambria, stood out as Griffith's Caribbean connection, particularly in Cuba and especially after skin color no longer disqualified a player from organized baseball.



and the usual low finish in the standings was commensurate with the small number of fans who attended games at Griffith Stadium.



Even with an improving farm system and the arrival of young talent, Washington continued to lose more than 90 games a season. As season attendance stayed consistently below 500,000, and as other major-league teams were relocating, Calvin Griffith explored a new home for the Senators and finally, after the 1960 season, got permission to move to Minnesofta.

The players the Senators developed and acquired – besides Allison and Killebrew, there were Camilo Pascual, Jim Kaat, and Earl Battey – became the All-Stars of the 1960s. Unfortunately for Washington, and fortunately for Minnesota, they did so as Twins rather than as Senators.

- Stew Thornley, local baseball historian

INDIVIDUAL FRANCHISE SEASON RECORDS

1901-2022

| | BAITING AND | BASERUNNING | |
|--|---|---|--|
| Average | | Grand Slams | 3, Allison, 1961 |
| | +164, Tovar, 1967 | | Carew, 1976 |
| Plate Appearances | 744, Puckett, 1985 | | Hrbek, 1985 |
| At-Bats | 691, Puckett, 1985 | | Puckett, 1992 |
| Runs | 140, Knoblauch, 1996 | | Hunter, 2007 |
| Hits | 239, Carew, 1977 | RBI | |
| Extra-Base Hits | | Walks | |
| | | Hit-by-Pitch | |
| | | Strikeouts | |
| | 182, Rice, 1925 | Fewest Strikeouts | |
| | 51, Vernon, 1946 | Ground Into Double Play | |
| | 20, Goslin, 1925 | Fewest Ground Into Double Plays | 28, Plouffe, 2015 |
| | Guzmán. 2000 | Sacrifice Hits | |
| Home Runs Right-Handed | | Sacrifice Flies | |
| | | Consecutive Game Hit-Streak | |
| | 33, Hall, 1963 | Stolen Bases | |
| | | Caught Stealing | |
| | | Stolen Base Percentage | |
| | | | |
| | PITC | HING - | |
| ERA | +1.14 (371.2 ip), Johnson, 1913 | HING Hits | |
| ERA | | | 367, Orth, 1902 |
| ERA Win Percentage | +1.14 (371.2 ip), Johnson, 1913 | Hits | 367, Orth, 1902 198, Carrick, 1901 |
| ERA Win Percentage | +1.14 (371.2 ip), Johnson, 1913 \$.857 (6-1), Maeda, 2020 | HitsRuns | 367, Orth, 1902 198, Carrick, 1901 144, DeShong, 1937 |
| ERA | +1.14 (371.2 ip), Johnson, 1913 \$.857 (6-1), Maeda, 2020 837 (36-7), Johnson, 1913 | Hits Runs Earned Runs | |
| ERA | +1.14 (371.2 ip), Johnson, 1913 \$.857 (6-1), Maeda, 2020 837 (36-7), Johnson, 1913 36, Johnson, 1913 | Hits | |
| ERA | +1.14 (371.2 ip), Johnson, 1913 \$.857 (6-1), Maeda, 2020 837 (36-7), Johnson, 1913 36, Johnson, 1913 17, Campbell, 1976 +26, Townsend, 1904 Groom, 1909 | Hits | |
| ERA | +1.14 (371.2 ip), Johnson, 1913 \$.857 (6-1), Maeda, 2020 837 (36-7), Johnson, 1913 36, Johnson, 1913 17, Campbell, 1976 +26, Townsend, 1904 | Hits Runs. Earned Runs. Home Runs Strikeouts. Walks Hit Batsmen. | 367, Orth, 1902 198, Carrick, 1901 144, DeShong, 1937 #50, Blyleven, 1986 313, Johnson, 1910 146, Newsom, 1936 20, Johnson, 1923 |
| ERA | +1.14 (371.2 ip), Johnson, 1913 \$.857 (6-1), Maeda, 2020 837 (36-7), Johnson, 1913 36, Johnson, 1913 17, Campbell, 1976 +26, Townsend, 1904 Groom, 1909 | Hits Runs Earned Runs Home Runs Strikeouts Walks Hit Batsmen Wild Pitches | |
| ERA | +1.14 (371.2 ip), Johnson, 1913 \$857 (6-1), Maeda, 2020 837 (36-7), Johnson, 1913 36, Johnson, 1913 17, Campbell, 1976 +26, Townsend, 1904 Groom, 1909 46, Johnson, 1914 | Hits Runs. Earned Runs. Home Runs Strikeouts. Walks Hit Batsmen. | |
| ERA Win Percentage Wins Relief Wins Losses Decisions. Saves Games | +1.14 (371.2 ip), Johnson, 1913 \$.857 (6-1), Maeda, 2020 8.37 (36-7), Johnson, 191336, Johnson, 191317, Campbell, 1976 +26, Townsend, 1904 Groom, 1909 46, Johnson, 191447, Nathan, 2009 +90, Marshall, 1979 | Hits Runs. Earned Runs Home Runs Strikeouts Walks Hit Batsmen. Wild Pitches Shutouts Shutouts Lost | 367, Orth, 1902 198, Carrick, 1901 144, DeShong, 1937 #50, Blyleven, 1986 313, Johnson, 1910 146, Newsom, 1936 20, Johnson, 1923 21, Johnson, 1910 111, Johnson, 1913 +10, Johnson, 1909 |
| ERA Win Percentage Wins Relief Wins Losses Decisions. Saves Games | +1.14 (371.2 ip), Johnson, 1913 \$.857 (6-1), Maeda, 2020 837 (36-7), Johnson, 1913 36, Johnson, 1913 17, Campbell, 1976 +26, Townsend, 1904 Groom, 1909 46, Johnson, 1914 47, Nathan, 2009 +90, Marshall, 1979 42, Kaat, 1965 | Hits Runs | 367, Orth, 1902 198, Carrick, 1901 144, DeShong, 1937 #50, Blyleven, 1986 313, Johnson, 1910 146, Newsom, 1936 220, Johnson, 1923 21, Johnson, 1910 11, Johnson, 1913 +10, Johnson, 1909 +552, Johnson, 1913 |
| ERA | +1.14 (371.2 ip), Johnson, 1913 \$.857 (6-1), Maeda, 2020 8.37 (36-7), Johnson, 191336, Johnson, 191317, Campbell, 1976 +26, Townsend, 1904 Groom, 1909 46, Johnson, 191447, Nathan, 2009 +90, Marshall, 1979 | Hits Runs. Earned Runs Home Runs Strikeouts Walks Hit Batsmen. Wild Pitches Shutouts Shutouts Lost | 367, Orth, 1902 198, Carrick, 1901 144, DeShong, 1937 #50, Blyleven, 1986 313, Johnson, 1910 146, Newsom, 1936 20, Johnson, 1923 21, Johnson, 1910 11, Johnson, 1913 +10, Johnson, 1909 +55, Z, Johnson, 1913 and 19 |
| ERA Win Percentage Wins Relief Wins Losses Decisions. Saves Games Games Started Complete Games | +1.14 (371.2 ip), Johnson, 1913 \$857 (6-1), Maeda, 2020 837 (36-7), Johnson, 1913 36, Johnson, 1913 17, Campbell, 1976 +26, Townsend, 1904 Groom, 1909 46, Johnson, 1914 | Hits Runs Earned Runs Home Runs Strikeouts Walks Hit Batsmen Wild Pitches Shutouts Shutouts Lost Consecutive Shutout Innings Pitched 1-0 Games Won | 367, Orth, 1902 198, Carrick, 1901 144, DeShong, 1937 #50, Blyleven, 1986 313, Johnson, 1910 146, Newsom, 1936 20, Johnson, 1913 21, Johnson, 1913 +10, Johnson, 1909 +552, Johnson, 1913 4, Johnson, 1913 and '19 4, Johnson, 1903 and '19 |
| ERA. Win Percentage Wins. Relief Wins. Losses. Decisions. Saves. Games Started Complete Games. Relief Appearances. | +1.14 (371.2 ip), Johnson, 1913 \$.857 (6-1), Maeda, 2020 8.37 (36-7), Johnson, 1913 36, Johnson, 1913 17, Campbell, 1976 +26, Townsend, 1904 Groom, 1909 46, Johnson, 1914 47, Nathan, 2009 +90, Marshall, 1979 42, Kaat, 1965 Johnson, 1910 38, Johnson, 1910 | Hits Runs. Earned Runs Home Runs Strikeouts. Walks. Hit Batsmen. Wild Pitches. Shutouts Lost Consecutive Shutout Innings Pitched | 367, Orth, 1902 198, Carrick, 1901 144, DeShong, 1937 #50, Blyleven, 1986 313, Johnson, 1910 146, Newsom, 1936 20, Johnson, 1923 21, Johnson, 1910 111, Johnson, 1910 +10, Johnson, 1909 +552, Johnson, 1913 45, Johnson, 1913 |
| ERA. Win Percentage Wins. Relief Wins. Losses. Decisions. Saves Games. Games Started Complete Games Relief Appearances Games Finished. | +1.14 (371.2 ip), Johnson, 1913 \$.857 (6-1), Maeda, 2020 8.37 (36-7), Johnson, 191336, Johnson, 191317, Campbell, 1976 +26, Townsend, 1904 Groom, 1909 46, Johnson, 191447, Nathan, 2009+90, Marshall, 1979 42, Kaat, 1965 Johnson, 191038, Johnson, 1910 | Hits Runs Home Runs Home Runs Strikeouts Walks Hit Batsmen Wild Pitches Shutouts Lost Consecutive Shutout Innings Pitched 1-0 Games Von 1-0 Games Lost Consecutive Wins Consecutive Unisses | 367, Orth, 1902 198, Carrick, 1901 144, DeShong, 1937 #50, Blyleven, 1986 313, Johnson, 1910 146, Newsom, 1936 20, Johnson, 1923 21, Johnson, 1910 111, Johnson, 1910 +10, Johnson, 1909 +552, Johnson, 1913 45, Johnson, 1913 |

(# — denotes major league record; + — denotes league record; * — denotes tie for league record), \$ — denotes occurrence in COVID-19-shortened 2020 season

| SEI | NATORS ' | TOP INF | IELDE | RS FRO | M 1901 [.] | -60 | | | |
|--|------------------------------|----------------------------|------------------------------------|--------------------------|-----------------------------|-------------------------------|----------------------------|---------------------------|---------------------------------|
| CATCHERS Rick Ferrell (1937-41, '44-47)* Muddy Ruel (1923-30) | AVG .273 .290 | G 659 903 | AB 2080 2875 | 218 336 | H 568 834 | 2B 100 116 | 3B 10 24 | HR 3 2 | RBI 237 371 |
| FIRST BASEMEN Joe Judge (1915-32) Joe Kuhel (1930-46) Mickey Vernon (1939-55) | AVG .299 .288 .288 | 2084 1205 1805 | AB 7663 4638 6930 | R 1154 713 956 | H 2291 1338 1993 | 2B 421 250 391 | 3B 157 77 108 | HR 71 56 121 | RBI 1001 667 1026 |
| SECOND BASEMAN Bucky Harris (1919-28)* Buddy Myer (1925-41) | AVG .275 .303 | G 1253 1643 | AB 4717 6033 | 718 1037 | H 1295 1828 | 2B 223 305 | 3B 64 113 | HR 9 35 | RBI 506 759 |
| THIRD BASEMAN Ossie Bluege (1922-39) Buddy Lewis (1935-49 Ed Yost (1944-58) | AVG .272 .297 .253 | 1867 1349 1690 | AB 6440 5261 6011 | 883 830 971 | H 1751 1563 1521 | 2B 276 249 282 | 3B 67 93 53 | HR 43 71 101 | RBI 848 607 550 |
| SHORTSTOPS Joe Cronin (1928-34)* George McBride (1908-20) Roger Peckinpaugh (1922-26) Cecil Travis (1933-47) | .304 .221 .267 .314 | 940 1458 639 1328 | AB 3582 4833 2180 4914 | 577 461 293 665 | 1090 1068 583 1544 | 2B 242 127 72 265 | 3B 72 43 18 78 | HR 51 5 11 27 | RBI 673 393 261 657 |
| * - Denotes MLB Hall of Famer | | | | | - List comp | oiled by bas | seball hist | orian Stev | Thornley |

| YEAR | REGULAR SEASON RECORD | POSTSEASON RESULTS |
|------|-----------------------|---|
| 1924 | 92-62 | Won World Series four games to three over the New York Giants |
| 1925 | 96-55 | Lost World Series four games to three to the Pittsburgh Pirates |
| 1933 | 99-53 | Lost World Series four games to one to the New York Giants |

FRANCHISE SEASON RECORDS

1901-2022

| | MISCELI | LANEOUS | |
|--|----------------------------------|---------------------------------|--------------------------|
| Highest Win Percentage (99-53) | | Most Home Games | |
| Lowest Win Percentage (38-113) | | Most Road Games | 83 in 1967 |
| Most Consecutive Wins | 17 in 1912 | Most Night Games | 118 in 1990 |
| Most Consecutive Losses | 18 in 1948 and '59 | Most Night Games Won | 69 in 1991, 2002 and '06 |
| Most Games | +164 in 1967 | Most Players Used | |
| Fewest Games | | Fewest Players Used | |
| | BATTING AND | BASERUNNING - | |
| Highest Batting Average | | Fewest Triples | |
| Lowest Batting Average | | Most Home Runs | 307 in 2019 |
| Most At-Bats | 5677 in 1969 | Fewest Home Runs | 4 in 1917 |
| Fewest At-Bats | 4472 in 1918 | Most Grand Slams | 8 in 1961 |
| Most Runs | 939 in 2019 | Fewest Grand Slams | 0 in 1968 |
| Fewest Runs | +380 in 1909 | Most Walks | 690 in 1956 |
| Most Hits | 1633 in 1996 | Fewest Walks | 257 in 1903 |
| Fewest Hits | 1112 in 1909 | Most Strikeouts | |
| Most Extra-Base Hits | 648 in 2019 | Fewest Strikeouts | 296 in 1902 |
| Fewest Extra-Base Hits | | Most Ground Into Double Plays | 172 in 1996 |
| Most Total Bases | | Fewest Ground Into Double Plays | |
| Highest Slugging Percentage | | Most Sacrifice Hits | |
| Lowest Slugging Percentage | | Most Sacrifice Flies | |
| Most Singles | | Most Left on Base | |
| Fewest Singles | | Fewest Left on Base | |
| Most Doubles | | Most Stolen Bases | |
| Fewest Doubles | | Fewest Stolen Bases | |
| Most Triples | | Consecutive Scoreless Inns. | |
| | PITC | | |
| Lowest ERA | | Most Home Runs Allowed | 239 in 2021 |
| Highest ERA | | Fewest Home Runs Allowed | |
| Most Wins | | Most Strikeouts | |
| Fewest Wins | | Fewest Strikeouts | |
| Most Losses | | Most Walks | |
| Fewest Losses | | Fewest Walks | |
| | | Most Complete Games | |
| Most Saves | | | |
| Most Innings Pitched | | Fewest Complete Games | |
| Fewest Innings Pitched | | Most Shutouts Won | |
| Most Runs Allowed | | Most Shutouts Lost | |
| Most Hits Allowed | | Most 1-0 Games Won | |
| Fewest Hits Allowed | | Most 1-0 Games Lost | |
| | FIEL | | |
| Most Errors | | Lowest Fielding Percentage | |
| Fewest Errors | | Most Chances | |
| Most Consecutive Errorless Games | | Fewest Chances | |
| Most Passed Balls | | Most Putouts | |
| Fewest Passed Balls | 3 in 1927, '81, 2015 | Fewest Putouts | 3944 in 1906 |
| Most Double Plays | | Most Assists | |
| Fewest Double Plays | | Fewest Assists | 1306 in 2022 |
| Highest Fielding Percentage98 | 7 in 2002, '09, '10, '13 and '17 | | |
| (# — major league record; * — tie for major leag | | | |

| OUTFIELDERS | AVG | G | AB | R | Н | 2B | 3B | HR | RB |
|--------------------------|------|------|------|------|------|-----|-----|-----|-----|
| George Case (1937-47) | .288 | 1108 | 4532 | 739 | 1306 | 210 | 39 | 20 | 35 |
| Ed Delahanty (1902-03)* | .366 | 165 | 629 | 125 | 230 | 54 | 15 | 11 | 11 |
| Goose Goslin (1921-38)* | .323 | 1361 | 5140 | 854 | 1659 | 289 | 125 | 127 | 93 |
| Heinie Manush (1930-35)* | .328 | 792 | 3290 | 576 | 1078 | 215 | 70 | 47 | 49 |
| Jim Lemon (1954-60) | .268 | 767 | 2769 | 369 | 741 | 91 | 33 | 144 | 45 |
| Clyde Milan (1907-22) | .285 | 1981 | 7359 | 1004 | 2100 | 240 | 105 | 17 | 61 |
| Sam Rice (1915-33)* | .323 | 2307 | 8934 | 1467 | 2887 | 478 | 183 | 33 | 104 |
| Roy Sievers (1954-59) | .267 | 856 | 3080 | 480 | 823 | 133 | 22 | 180 | 57 |
| Stan Spence (1942-47) | .296 | 750 | 2875 | 394 | 852 | 153 | 49 | 66 | 35 |

BATTING

1901-2022

SINGLE SEASON

| | SINGLE SEASON | |
|----------------|----------------------------------|--------------|
| .388* | Rod Carew | 1077 |
| .379* | Goose Goslin | |
| .376 | Ed Delahanty | |
| 365+ | Joe Mauer | |
| .365+ .364* | Rod Carew | |
| 359 | Cecil Travis | |
| .359 | Rod Carew | |
| .356 | Kirby Puckett | 1988 |
| .354 | Goose Goslin | |
| .353* | Mickey Vernon | |
| .000 | , | |
| 164* | Cécar Toyor | 1067 |
| 163 | César TovarHarmon Killebrew | |
| 163+ | Justin Morneau | |
| 162 | Harmon Killebrew | |
| 162 | Harmon Killebrew | |
| 162** | | |
| 162** | Roy Smalley | |
| 161 | Tony Oliva | |
| | César Tovar | |
| 161 | Kirby Puckett | |
| 161 161 | Kirby Puckett | |
| | | |
| 161 | Paul Molitor | 1990 |
| | AT-BATS | |
| 691* | Kirby Puckett | 1985 |
| 680 | Kirby Puckett | 1986 |
| 672* | Tony Oliva | 1964 |
| 668 | Buddy Lewis | 1937 |
| 666* | Zoilo Versalles | |
| 660 | Doc Cramer | |
| 660 | Paul Molitor | |
| 659 | Zoilo Versalles | |
| 658 | Heinie Manush | |
| 657* | Kirby Puckett* and César Tovar19 | |
| | | |
| 140 | Chuck Knoblauch | 1996 |
| 128* | Rod Carew | |
| 127 | Joe Cronin | |
| 126* | Zoilo Versalles | |
| 122 | Buddy Lewis | |
| 121 | Sam Rice | |
| 121 | Heinie Manush | |
| 120 | Buddy Myer | |
| 120 | César Tovar | |
| 119 | Kirby Puckett and Sam Rice | |
| | • | 00 4114 1020 |
| 220* | Pod Coroni | 1077 |
| 239* | Rod Carew | |
| 234* | Kirby Puckett | |
| 227 | Sam Rice | |
| 225* | Paul Molitor | |
| 223 | Kirby Puckett | |
| 221* | Heinie Manush | |
| 218* | Cecil Travis | |
| 218* | Rod Carew | |
| 217* | Tony Oliva | |
| 216* | Sam Rice | 24 and 1926 |
| | TOTAL BASES — | |
| 374* | Tony Oliva | |
| 365 | Kirby Puckett | 1986 |
| 358* | Kirby Puckett | 1988 |
| 351 | Rod Carew | |
| 336 | Brian Dozier | |
| 333 | Kirby Puckett | |
| 331 | Roy Sievers | |
| 331 | Justin Morneau | |
| 329 | Goose Goslin | |
| 328 | Harmon Killebrew | 1961 |
| | | |

| NU | CAREER | |
|--------------|------------------------------|-------------------|
| .334 | Rod CarewBATTING AVERAGE — | 1967_78 |
| .328 | Heinie Manush | |
| .323 | Sam Rice | |
| .323 | Goose Goslin | 1921-30, '33, '38 |
| .318 | Kirby Puckett | |
| .317 | John Stone | |
| .314 | Cecil Travis | |
| .309 | Shane Mack | |
| .306 .306 | Joe Mauer Brian Harper | |
| .300 | внан пагрег | 1300-33 |
| 2329 | Harmon Killebrew | 195/1_7/ |
| 2307 | Sam Rice | |
| 2084 | Joe Judge | |
| 1982 | Clyde Milan | |
| 1867 | Ossie Bluege | |
| 1858 | Joe Mauer | |
| 1805 | Mickey Vernon | 1939-48, '50-55 |
| 1783 | Kirby Puckett | 1984-95 |
| 1747 | Kent Hrbek | |
| 1690 | Eddie Yost | 1944-58 |
| | | |
| 8934 | Sam RiceAT-BATS | 1915-33 |
| 7835 | Harmon Killebrew | |
| 7663 | Joe Judge | 1915-32 |
| 7359 | Clyde Milan | 1907-22 |
| 7244 | Kirby Puckett | 1984-95 |
| 6930 | Joe Mauer | |
| 6930 | Mickey Vernon | |
| 6440 | Ossie Bluege | |
| 6301 | Tony Oliva | |
| 6235 | Rod Carew | 1967-78 |
| 1407 | RUNS — | 1015 22 |
| 1467 1258 | Sam Rice Harmon Killebrew | |
| 1154 | Joe Judge | |
| 1071 | Kirby Puckett | |
| 1071 | Buddy Myer | |
| 1018 | Joe Mauer | |
| 1004 | Clyde Milan | |
| 971 | Eddie Yost | |
| 956 | Mickey Vernon | |
| 950 | Rod Carew | |
| | HITS - | |
| 2887 | Sam Rice | 1915-33 |
| 2304 | Kirby Puckett | 1984-95 |
| 2291 | Joe Judge | 1915-32 |
| 2123 | Joe Mauer | |
| 2100 | Clyde Milan | |
| 2085 | Rod Carew | |
| 2024 | Harmon Killebrew | |
| 1993 1917 | Mickey Vernon | |
| 1917 | Tony Oliva Buddy Myer | 1962-76 |
| 1020 | | 1020 27, 20 41 |
| 4026 | Harmon Killebrew | 1954-74 |
| 3830 | Sam Rice | |
| 3453 | Kirby Puckett | |
| 3239 | Joe Judge | |
| 3040 | Joe Mauer | |
| 3002 | Tony Oliva | |
| 2976 | Kent Hrbek | 1981-94 |
| 2963 | Mickey Vernon | |
| 2792 | Rod Carew | |
| 2601 | Clyde Milan | 1907-22 |

1901-2022 SINGLE SEASON CAREER

| | — DOUBLES — | | | | DOUBLES - |
|------|------------------|------|------|----------------|-------------------|
| 51* | Mickey Vernon | 1946 | 478 | | 1915-33 |
| 50 | Stan Spence | | 428 | | 2004-18 |
| 47 | Justin Morneau | 2008 | 421 | loe ludge | 1915-32 |
| 46 | Marty Cordova | | 414 | | 1984-95 |
| 46 | Delmon Young | | 391 | | 1939-48, '50-55 |
| 45 | Joe Cronin | | 329 | | 1962-76 |
| 45** | Zoilo Versalles | | 312 | | 1981-94 |
| 45* | Kirby Puckett | | 305 | | 1925-27, '29-41 |
| 45* | Chuck Knoblauch | | 305 | | 1967-78 |
| 45 | Torii Hunter | | 289 | | 1921-30, '33, '38 |
| 44 | Joe Cronin | | 289 | | 2003-13 |
| 44 | Matt Lawton | | 203 | Justin Monicau | 2003-13 |
| 44 | | | | | |
| | TRIPLES - | | | | TRIPLES |
| 20* | Goose Goslin | 1925 | 183 | | 1915-33 |
| 20* | Cristian Guzmán | 2000 | 157 | Joe Judge | 1915-32 |
| 19 | Joe Cassidy | 1904 | 125 | Goose Goslin | |
| 19 | Cecil Travis | 1941 | 113 | Buddy Myer | 1925-27, '29-41 |
| 18 | Howie Shanks | 1921 | 108 | Mickey Vernon | 1939-48, '50-55 |
| 18** | Goose Goslin | 1923 | 105 | Clyde Milan | 1907-22 |
| 18** | Sam Rice | 1923 | 93 | Buddy Lewis | 1935-49 |
| 18* | Joe Cronin | 1932 | 90 | Rod Carew | |
| 18 | John Stone | | 87 | | |
| 17 | Goose Goslin | | 78 | | |
| 17* | Heinie Manush | | ,,, | | |
| | HOME RUNS - | | | | HOME RUNS — |
| 49* | Harmon Killebrew | | 559 | | 1954-74 |
| 49* | Harmon Killebrew | | 293 | | |
| 48* | Harmon Killebrew | 1962 | 256 | Bob Allison | 1958-70 |
| 46 | Harmon Killebrew | | 221 | | 2003-13 |
| 45* | Harmon Killebrew | | 220 | | |
| 44** | Harmon Killebrew | | 214 | | 1997-2007, '15 |
| 42* | Roy Sievers | | 207 | | 1984-95 |
| 42** | Harmon Killebrew | | 201 | | 1981-90 |
| 42 | Brian Dozier | | 180 | | 1954-59 |
| 41 | Harmon Killebrew | | 167 | | 2012-18 |
| 41 | Nelson Cruz | | 107 | DITAIL DUZIEL | 2012-10 |
| 71 | | 2010 | | | |
| | RUNS BATTED IN | | | | UNS BATTED IN - |
| 140* | Harmon Killebrew | | 1540 | | 1954-74 |
| 130 | Justin Morneau | | 1086 | | 1981-94 |
| 129* | Goose Goslin | | 1085 | | 1984-95 |
| 129 | Justin Morneau | | 1045 | | 1915-33 |
| 126* | Harmon Killebrew | 1962 | 1026 | Mickey Vernon | 1939-48, '50-55 |
| 126 | Joe Cronin | 1930 | 1001 | Joe Judge | 1915-32 |
| 126 | Joe Cronin | 1931 | 947 | Tony Oliva | 1962-76 |
| 122 | Harmon Killebrew | 1961 | 931 | Goose Goslin | |
| 121 | Kirby Puckett | 1988 | 923 | Joe Mauer | 2004-18 |
| 120 | Goose Goslin | 1927 | 860 | Justin Morneau | 2003-13 |
| | | | | | |
| | WALKS — | | 4505 | | WALKS — |
| 151 | Eddie Yost | | 1505 | | 1954-74 |
| 145* | Harmon Killebrew | | 1274 | | 1944-58 |
| 141* | Eddie Yost | | 943 | | 1915-32 |
| 131 | Eddie Yost | | 939 | | 2004-18 |
| 131* | Harmon Killebrew | | 864 | | 1925-27, '29-41 |
| 129* | Eddie Yost | | 838 | | 1981-94 |
| 128 | Harmon Killebrew | | 795 | | 1958-70 |
| 126 | Eddie Yost | | 735 | Mickey Vernon | 1939-48, '50-55 |
| 123 | Eddie Yost | 1953 | 723 | Ossie Bluege | 1922-39 |
| 114* | Harmon Killebrew | 1971 | 685 | | 1907-22 |
| | | | | | |



| PLAYER | YEAR(S) |
|--------------------|------------|
| Alvin Crowder, RHP | 1933 |
| Joe Cronin, IF | 1933 & '34 |
| Heinie Manush, OF | 1934 |
| Jack Russell, RHP | 1934 |
| Buddy Myer, IF | 1935 |
| Ossie Bluege, IF | 1935 |
| Ben Chapman, OF | |
| Wes Ferrell, RHP | 1937 |
| Buddy Lewis, IF | |

| PLAYER | YEAR(S) |
|----------------------|---------------------|
| Cecil Travis, IF | |
| Dutch Leonard, RHP | |
| Rick Ferrell, C | |
| George Case, OF | |
| Sid Hudson, RHP | |
| Stan Spence, OF | |
| Jake Early, C | |
| Bob Johnson, OF | |
| Mickey Vernon, 1B 19 | 946, '48, '53 & '54 |

SENATORS ALL-STARS - 1901-60

1901-2022

| | STRI | KENITS | | STRIKENITS | |
|------|------------------|-------------|------|-------------------------|----------------|
| 183 | Miguel Sanó | 2021 | 1629 | Harmon Killebrew | 1954-74 |
| 178 | Miguel Sanó | 2016 | 1042 | Miguel Sanó | 2015-21 |
| 173 | Miguel Sanó | 2017 | 1034 | Joe Mauer | 2004-18 |
| 159 | Miguel Sanó | 2019 | 1033 | Bob Allison | 1958-70 |
| 150 | Byron Buxton | 2017 | 975 | Torii Hunter | 1997-2007, '15 |
| 148 | Brian Dozier | 2015 | 965 | Kirby Puckett | 1984-95 |
| 145+ | Bobby Darwin | 1972 | 877 | Gary Gaetti | 1981-90 |
| 142+ | Harmon Killebrew | 1962 | 839 | Justin Morneau | 2003-13 |
| 142 | Carlos Gómez | 2008 | 830 | Brian Dozier | 2012-18 |
| 141 | Josh Willingham | 2012 | 805 | Michael Cuddyer | 2001-11 |
| 141 | Brian Dozier | 2017 | | | |
| | | | | | |
| 88* | Clyde Milan | N BASES1912 | 495 | Clyde MilanSTOLEN BASES | 1907_22 |
| 75* | | 1913 | 346 | Sam Rice | |
| 63* | | 1920 | 321 | George Case | |
| 62 | | 1913 | 276 | Chuck Knoblauch | |
| 62 | | 1997 | 271 | Rod Carew | |
| 61* | | 1943 | 210 | Joe Judge | |
| 58 | | 1911 | 186 | César Tovar | |
| 51* | | 1939 | 177 | Howie Shanks | |
| 49 | | 1939 | 166 | Eddie Foster | |
| | | | 100 | Luulo I UStol | |
| 49 | | 1976 | 166 | Bucky Harris | 1919-28 |

PITCHING

SINGLE SEASON

| | WINS - | |
|-------|----------------------|------|
| 36* | Walter Johnson | |
| 33 | Walter Johnson | 1912 |
| 28* | Walter Johnson | 1914 |
| 27* | Walter Johnson | 1915 |
| 26* | Alvin Crowder | 1932 |
| 25 | Walter Johnson | 1910 |
| 25 | Walter Johnson | 1911 |
| 25* | Walter Johnson | 1916 |
| 25* | Jim Kaat | 1966 |
| 24 | 4x, last Frank Viola | 1988 |
| | LOSSES - | |
| 26* | Happy Townsend | |
| 26* | Bob Groom | |
| 25 | Walter Johnson | 1909 |
| 23 | Case Patten | 1904 |
| 23 | Beany Jacobson | |
| 22 | Bill Carrick | |
| 22 | Case Patten | |
| 22 | Al Orth | 1903 |
| 22 | Case Patten | |
| 21 | Harry Harper | 1919 |
| | EARNED RUN AVERAGE | |
| 1 14* | Walter Johnson | 1913 |
| 1.27* | Walter Johnson | |
| 1.35 | Walter Johnson | |
| 1.39* | Walter Johnson | |
| 1.49* | Walter Johnson | |
| 1.55 | Walter Johnson | |
| 1.64 | Walter Johnson | |
| 1.69 | Bill Burns | |
| 1.72 | Walter Johnson | |
| 1 89 | Walter Johnson | |

| | CAREER | |
|-------|-----------------|-----------------|
| 417 | Walter Johnson | 1907-27 |
| 190 | Jim Kaat | |
| 149 | Bert Blyleven | |
| 148 | Brad Radke | |
| 145 | Camilo Pascual | |
| 128 | Jim Perry | |
| 118 | Dutch Leonard | |
| 117 | Firpo Marberry | |
| 112 | Frank Viola | |
| 105 | Case Patten | |
| | LOSSES | |
| 279 | Walter Johnson | |
| 159 | Jim Kaat | |
| 141 | Camilo Pascual | |
| 139 | Brad Radke | |
| 138 | Bert Blyleven | |
| 130 | Sid Hudson | |
| 127 | Case Patten | |
| 125 | Tom Hughes | |
| 112 | Pedro Ramos | |
| 103 | Tom Zachary | 1919-25, '27-28 |
| | FARNED DIIN AVI | ERAGE |
| 2.16 | Walter Johnson | 1907-27 |
| 2.64 | Doc Ayers | 1913-19 |
| 2.67 | Dean Chance | 1967-69 |
| 2.69 | Cy Falkenberg | 1905-08 |
| 2.75 | Harry Harper | 1913-19 |
| 2.76 | Charlie Smith | 1906-09 |
| 2.83 | Bert Gallia | 1912-17 |
| 2.86 | Joe Boehling | 1912-16 |
| 3.02 | Tom Hughes | 1904-13 |
| 2 0 4 | lim Morritt | 1005.00 |



SENATORS ALL-STARS - 1901-60 (CONTINUED...)

| PLAYER | YEAR(S) |
|----------------------|------------|
| Early Wynn, RHP | 1947 |
| Walt Masterson, RHP | 1947 & '48 |
| Eddie Robinson, IF | 1949 |
| Cass Michaels, IF | 1950 |
| Connie Marrero, RHP | 1951 |
| Eddie Yost, IF | 1952 |
| Jackie Jensen, OF | 1952 |
| Bob Porterfield, RHP | 1954 |
| Dean Stone, LHP | 1954 |

| PLAYER | YEAR(S) |
|----------------------|------------|
| Roy Sievers, 1B | |
| Rocky Bridges, IF | |
| Bob Allison, OF | |
| Harmon Killebrew, IF | 1959 |
| Pedro Ramos, RHP | 1959 |
| Camilo Pascual, RHP | 1959 & '60 |
| Jim Lemon, OF | 1960 |
| | |

1901-2022

Brad Radke......1995-06

Jim Perry......1963-72

SINGLE SEASON CAREER - GAMES -GAMES -90* 802 .. 1907-27 Walter Johnson 83** 648 81 J.C. Romero......2002 490 79 484 79 Matt Guerrier2009 470 78* Bill Campbell......1976 460 77 432 77 420 76 409 76 Matt Guerrier2008 386 Juan Rincon......2001-08 GAMES STARTED — GAMES STARTED 42* Walter Johnson 1910 666 42* 433 Brad Radke......1995-2006 41* Jim Kaat......1966 377 Bert Blyleven1970-76, '85-88 40 345 40* 331 40* Jim Perry......1970 259 40 251 20** 2/19 39 239 39 Jim Perry......1971 237 38* 531 37 Case Patten 1904 206 Bert Blyleven1970-76, '85-88 36 Al Orth1902 141 36* Walter Johnson......1911 139 369 133 Jim Kaat1959-73 35* Walter Johnson......1915 130 34 Bill Carrick......1901 119 34 112 33 Case Patten 1902 104 334 Walter Johnson......1914 96 - SHUTOUTS -11* 110 9* 31 9* Bert Blyleven1970-76, 85-88 29 9* 23 8** Camilo Pascual1961 23 Jim Kaat1959-73 8 Walter Johnson 1910 19 8 Walter Johnson......1917 Case Patten......1901-08 8 Walter Johnson......1918 17 7 17 17 47 260 45* 254 120 44 Joe Nathan......2004 43 Joe Nathan......2005 116 42 108 42 Rick Aguilera1991 104 41 96 Δ1 88 39 Joe Nathan......2008 76 Mike Marshall 1978-80 38 Rick Aguilera1998 5/ INNINGS PITCHED -INNINGS PITCHED -370.0* Walter Johnson 1910 Walter Johnson 1907-27 5923.0 371.2 Walter Johnson 1914 3014.1 371 0* Walter Johnson......1916 2566.2

2465.0

2451.0

2059.1

1899 1

1883.1

1819.1

1776.0

368.0

357.2

346.0*

336.2*

328.0

327.0*

325.0

325.0

Walter Johnson......1913

Walter Johnson......1915

Walter Johnson......1918

1901-2022

FRANCHISE ALL-TIME TOP TEN

CARFER CAREER

| | SINGLE SEASON | | | CAREER | |
|-------|--------------------------------|------------------|------|-----------------------------|---------------------|
| | WALKS | 4000 | 4055 | WALKS — | 4007.07 |
| 146 | Bobo Newsom | | 1355 | Walter Johnson | |
| 143 | Ken Chase | | 909 | Camilo Pascual | |
| 137 | Jim Shaw | | 729 | Jim Kaat | |
| 128 | Eric Erickson | | 720 | Sid Hudson | |
| 127 | Jim Hughes | | 694 | Walt Masterson | |
| 124 | Jimmie Deshong | | 688 | Jim Shaw | |
| 123 | Jim Shaw | | 674 | Bert Blyleven | |
| 122 | Walt Masterson | | 572 | Bump Hadley | |
| 119 | Joe Boehling | | 568 | Firpo Marberry | |
| 116* | Rich Robertson | 1996 | 567 | Tom Hughes | 1904-13 |
| | STRIKEOUTS - | | | STRIKEOUTS | |
| 313* | Walter Johnson | 1910 | 3508 | Walter Johnson | 1907-27 |
| 303* | Walter Johnson | 1912 | 2035 | Bert Blyleven | 1970-76, '85-88 |
| 265* | Johan Santana | 2004 | 1885 | Camilo Pascual | |
| 258 | Bert Blyleven | | 1851 | Jim Kaat | |
| 249 | Bert Blyleven | | 1467 | Brad Radke | 1995-06 |
| 243* | Walter Johnson | | 1381 | Johan Santana | |
| 245 | Johan Santana | 2006 | 1214 | Frank Viola | 1982-89 |
| 238* | Johan Santana | 2005 | 1025 | Jim Perry | 1963-72 |
| 235 | Johan Santana | 2007 | 887 | Dave Goltz | 1972-79 |
| 234 | Dean Chance | 1968 | 884 | Tom Hughes | |
| | | | | _ | |
| | HOME RUNS ALLOWED | | | HOME RUNS ALLOV | WED |
| 50* | Bert Blyleven | | 326 | Brad Radke | |
| 46 | Bert Blyleven | | 279 | Jim Kaat | |
| 43 | Pedro Ramos | | 243 | Bert Blyleven | |
| 40** | Brad Radke | | 214 | Camilo Pascual | |
| 39* | Pedro Ramos | | 213 | Frank Viola | |
| 39* | Jim Perry | | 209 | Pedro Ramos | |
| 38 | Pedro Ramos | | 166 | Jim Perry | |
| 38* | Carlos Silva | | 149 | Eric Milton | |
| 37 | Frank Viola | | 144 | Johan Santana | |
| 35 | Mike Smithson* and Eric Milton | 1984 and 2000/01 | 128 | Chuck Stobbs and Kyle Lohse | 1953-61 and 2001-06 |
| | WIN PERCENTAGE - | | | WIN PERCENTAGE | F |
| .837* | Walter Johnson (36-7) | | .717 | Juan Berenguer (33-13) | 1987-90 |
| .800* | Stanley Coveleski (20-5) | 1925 | .698 | Dutch Reuther (30-13) | 1925-26 |
| .800 | Firpo Marberry (16-4) | 1931 | .679 | Stan Coveleski (36-17) | |
| .800* | Johan Santana (12-3) | 2003 | .679 | Johan Santana (93-44) | 2000-07 |
| .800* | Francisco Liriano (12-3) | 2006 | .622 | Firpo Marberry (117-71) | 1923-36 |
| .774* | Frank Viola (24-7) | 1988 | .611 | Jesse Crain (33-21) | 2004-10 |
| .773* | Bill Campbell (17-5) | 1976 | .604 | Bill Campbell (32-21) | 1973-76 |
| .769 | Jim Perry (20-6) | 1969 | .602 | Sam Jones (50-33) | 1928-31 |
| .769 | Johan Santana (20-6) | 2004 | .599 | Walter Johnson (417-279) | 1907-27 |
| .767* | Walter Johnson (23-7) | 1924 | .598 | Earl Whitehill (64-43) | 1933-36 |
| .760 | Johan Santana (19-6) | 2006 | .588 | Mudcat Grant (50-35) | 1964-67 |
| | | | | | |

* led league; ** tied for league lead; + led major leagues **bold** indicates still active with Twins: Career batting based on 2000 at-bats; Season pitching records based on 120 innings pitched; Career pitching records based on 500 innings pitched; Career win percentage determined by at least 25 wins

| 07107500 | | | | | | | _ | | | |
|--------------------------------------|---------|----|------|-----|--------|------|------|------|------|-----|
| STARTERS | W-L | SV | ERA | G | IP | . Н | R | ER | BB | S |
| Stan Coveleski (1925-58)* | 36-17 | 1 | 2.98 | 73 | 500.2 | 515 | 205 | 166 | 162 | 11 |
| Alvin Crowder (1926-34) | 98-69 | 12 | 3.98 | 236 | 1331.0 | 1372 | 667 | 589 | 439 | 45 |
| Walter Johnson (1907-27)* | 417-279 | 34 | 2.16 | 802 | 5923.0 | 4921 | 1902 | 1424 | 1355 | 350 |
| Dutch Leonard (1938-46) | 118-101 | 2 | 3.27 | 262 | 1899.1 | 1951 | 852 | 690 | 403 | 65 |
| Connie Marrero (1950-54) | 39-40 | 3 | 3.67 | 118 | 735.1 | 736 | 332 | 300 | 249 | 29 |
| Bobo Newsom (1935-37, '42, '43, '46) | 61-66 | 7 | 4.28 | 166 | 1079.2 | 1144 | 588 | 513 | 497 | 51 |
| Bob Porterfield (1951-55) | 67-64 | Ó | 3.38 | 146 | 1041.2 | 1020 | 437 | 391 | 343 | 36 |
| Early Wynn (1939-48)* | 72-87 | 2 | 3.94 | 191 | 1266.2 | 1359 | 655 | 554 | 460 | 38 |
| 2011) 11)111 (2000 10) | , , , | _ | 0.01 | 101 | 1200.2 | 1000 | 000 | | .00 | 00 |
| RELIEVERS | W-L | SV | ERA | G | IP | Н | R | ER | BB | S |
| Dick Hyde (1955-60) | 16-12 | 25 | 3.41 | 154 | 277.1 | 255 | 119 | 105 | 124 | 12 |
| Firpo Marberry (1923-36) | 117-71 | 96 | 3.59 | 470 | 1654.0 | 1620 | 769 | 659 | 568 | 66 |

LISTEN TO THE ON 102.9 FM



PLAYING EVERYTHING COUNTRY



MORNINGS ON THE WOLF



TWINS YEARLY STANDINGS

| | | | | | • IAIII | | · | |
|--------------|------------------|------------|------------------|----------------|-------------------|-----------------------|--------------------------|------------------------|
| YEAR 1961 | WON 25 | LOST 41 | TIED O | PCT 379 | POS . 9 | GA/GB -17.5 | MANAGER Lavagetto | ATTENDANCE |
| 1001 | 45 | 49 | 1 | .479 | | 17.0 | Mele | |
| 1000 | 70 | 90 | 1 | .438 | 7 | -38.0 | Combined | 1,256,723 |
| 1962 1963 | | 71 70 | 1 | .562 .565 | 2 | -5.0 -13.0 | Mele Mele | 1,433,116 1,406,652 |
| 1964 | | 83 | 1 | .488 | T-6 | -20.0 | Mele | 1,207,514 |
| 1965 | | 60 | Ō | .630 | 1 | +7.0 | Mele | 1,463,268 |
| 1966 | | 73 | 0 | .549 | 2 | -9.0 | Mele | 1,259,374 |
| 1967 | | 25 | 0 | .500 | 6 | -6.0 | Mele | |
| | 66 91 | 46 71 | 2 | .589 .562 | T-2 | -1.0 | Ermer Combined | 1,483,547 |
| 1968 | | 83 | 0 | .488 | 7 | -24.0 | Ermer | 1,143,257 |
| 1969 | | 65 | Ŏ | .599 | i | +9.0 | Martin | 1,349,327 |
| 1970 | | 64 | 0 | .605 | 1 | +9.0 | Rigney | 1,261,887 |
| 1971 | | 86 | 0 | .463 | 5 | -26.5 | Rigney | 940,858 |
| 1972 | 36 41 | 34 43 | 0 | .514 .488 | 3 | -9.5 | Rigney Quilici | |
| | 77 | 77 | 0 | .500 | 3 | -15.5 | Combined | 797,901 |
| 1973 | | 81 | Ŏ | .500 | 3 | -13.0 | Quilici | 907,499 |
| 1974 | | 80 | 1 | .506 | 3 | -8.0 | Quilici | 662,401 |
| 1975 | | 83 | 0 | .478 | 4 | -20.5 | Quilici | 737,156 |
| 1976 1977 | | 77 77 | 0 | .525 .522 | 3 4 | -5.0 -17.5 | Mauch Mauch | 715,394 1,162,727 |
| 1978 | | 89 | 0 | .451 | 4 | -17.5 | Mauch | 787,878 |
| 1979 | | 80 | 0 | .506 | 4 | -6.0 | Mauch | 1,070,521 |
| 1980 | | 71 | 0 | .432 | 4 | -26.5 | Mauch | |
| | 23 | 13 | 0 | .639 | | | Goryl | |
| 1981 (1) | 77 | 84 25 | 0 1 | .478 | 3 6 | -19.5 | Combined | 769,206 |
| 1901 (1) | 6 | 25 14 | 0 | .306 .300 | 0 | -11.5 | Goryl Gardner | |
| | 17 | 39 | 1 | .304 | 7 | -18.0 | Combined | |
| 1981 (2) | 24 | 29 | 0 | .453 | 4 | -6.0 | Gardner | 469,206 |
| 1982 | | 102 | 0 | .370 | 7 | -33.0 | Gardner | 921,186 |
| 1983 | | 92 | 0 | .432 | T-5 | -29.0 | Gardner | 858,939 |
| 1984 1985 | | 81 35 | 0 | .500 .436 | T-2 6 | -3.0 -7.5 | Gardner Gardner | 1,598,692 |
| 1303 | 50 | 50 | 0 | .500 | U | -7.5 | Miller | |
| | 77 | 85 | 0 | .475 | T-4 | -14.0 | Combined | 1,651,814 |
| 1986 | | 80 | 0 | .425 | 7 | -21.5 | Miller | |
| | 12 71 | 11 | 0 | .522 | C | 01.0 | Kelly | 1 055 450 |
| 1987 | | 91 77 | 0 | .438 .525 | 6 1 | -21.0 +2.0 | Combined Kelly | 1,255,453 2,081,976 |
| 1988 | | 71 | 0 | .562 | 2 | -13.0 | Kelly | 3,030,672 |
| 1989 | | 82 | 0 | .494 | 5 | -19.0 | Kelly | 2,277,438 |
| 1990 | | 88 | 0 | .457 | 7 | -29.0 | Kelly | 1,751,584 |
| 1991 | | 67 72 | 0 | .586 | 1 2 | +8.0 | Kelly | 2,293,842 |
| 1992 1993 | | 91 | 0 | .555 .438 | Z T-5 | -6.0 -23.0 | Kelly Kelly | 2,482,428 2,048,673 |
| 1994 | | 60 | 0 | .469 | 4 | -14.0 | Kelly | 1,398,565 |
| 1995 | 56 | 88 | 0 | .389 | 5 | -44.0 | Kelly | 1,057,667 |
| 1996 | | 84 | 0 | .481 | 4 | -21.5 | Kelly | 1,437,352 |
| 1997 | | 94 | 0 | .420 | 4 | -18.5 | Kelly | 1,411,064 |
| 1998 | | 92 97 | 0 1 | .432 .394 | 4 5 | -19.0 -33.0 | Kelly Kelly | 1,165,980 1,202,829 |
| 2000 | | 93 | 0 | .426 | 5 | -26.0 | Kelly | 1,059,715 |
| 2001 | 85 | 77 | Ō | .525 | 2 | -6.0 | Kelly | 1,782,926 |
| 2002 | | 67 | 0 | .584 | 1 | +13.5 | Gardenhire | 1,924,473 |
| 2003 | | 72 | 0 | .556 | 1 | +4.0 | Gardenhire | 1,946,011 |
| 2004 | | 70 79 | 0 | .568 .512 | 1 3 | +9.0 -16.0 | Gardenhire Gardenhire | 1,911,418 |
| 2006 | | 66 | 0 | .512 | 1 | +1.0 | Gardenhire | 2,304,243 2,285,018 |
| | 79 | 83 | Ö | .488 | 3 | -17.0 | Gardenhire | 2,296,383 |
| 2008 | | 75 | 0 | .540 | 2 | -1.0 | Gardenhire | 2,302,431 |
| 2009 | | 76 | 0 | .534 | 1 | +1.0 | Gardenhire | 2,416,237 |
| 2010 2011 | | 68 99 | 0 | .580 | 1 5 | +6.0 | Gardenhire | 3,223,640 |
| 2012 | | 99 | 0 | .389 .407 | 5 5 | -32.0 -22.0 | Gardenhire Gardenhire | 3,168,107 2,776,354 |
| 2013 | | 96 | 0 | .407 | 4 | -27.0 | Gardenhire | 2,477,644 |
| 2014 | 70 | 92 | 0 | .432 | 5 | -20.0 | Gardenhire | 2,250,606 |
| 2015 | 83 | 79 | 0 | .512 | 2 | -12.0 | Molitor | 2,220,054 |
| 2016 | | 103 | 0 | .364 | 5 | -35.5 | Molitor | 1,963,912 |
| 2017 | | 77 84 | 0 | .525 .481 | 2 (WC) 2 | -17.0 -13.0 | Molitor Molitor | 2,051,279 1,959,197 |
| 2019 | | 61 | 0 | .623 | 1 | -13.0 +8.0 | Baldelli | 2,262,524 |
| 2020 | | 24 | Õ | .600 | 1 | +1.0 | Baldelli | |
| 2021 | | 89 | 0 | .451 | 5 | -20.0 | Baldelli | 1,310,199 |
| 2022 | | 84 | 0 | .481 | 3 | -14.0 | Baldelli | 1,801,128 |
| TOTALS | 4,867 | 4,936 | 8 | .496 | | | | 99,905,065 |

TWINS SEASON OPENER INFORMATION SEASON OPENER RECORD: 27-35

| DATE | OPPONENT | W/L | SCORE | WINNING PITCHER | LOSING PITCHER | ATTENDANCE |
|---------------------------------------|---------------------------------------|--|---|----------------------|----------------------------|---|
| 4-11-61 4-10-62 | at New York | W | 6-0 2-4 4-5 7-6 | Ramos | Ford | 14,607 |
| 4-10-62 | at Kansas City | Ĺ | 2-4 | Rakow | Kralick | 21,012 |
| 4-9-63 | Cleveland | L | 4-5 | Grant | Pascual | 22,091 |
| 4-14-64 | at Cleveland | W | /-6 | Perry | Walker | 25,617 |
| 4-12-65 4-12-66 | New York | W | 5-4 | Fosnow | Ramos | 14,607 21,012 22,091 25,617 15,388 21,658 39,812 32,063 17,688 11,473 |
| 4-12-66 | Kansas City | | 2-1 3-6 2-0 3-4 | Grant | Hunter Kaat | 21,058 |
| 4-11-07 | at Baltimore | h | 3-0 | Drabowsky Chance | Pascual | 33,012 |
| 4-10-00 | at Washington at Kansas City | ······································ | 3-1 | Drabowsky | Grzenda | 17 688 |
| 1-7-70 | at Chicago | พ้ | 12-0 | Perry | John | 11 473 |
| 4-6-71 4-15-72 4-6-73 4-5-74 | Milwaukee | | 2-7 | Pattin | Perry | 18 823 |
| 4-15-72 | Milwaukee at Oakland | ······ | 2-7 3-4 | Locker | LaRoche | 18,823 9,912 38,207 31,781 28,787 28,947 12,562 45,235 10,387 24,415 42,658 52,279 30,961 34,381 34,381 |
| 4-6-73 | at Oakland | W | 8-3 6-4 | Blyleven Campbell | Hunter | 38.207 |
| 4-5-74 | at Kansas City | W | 6-4 | Campbell | McDaniel | 31,781 |
| 4-8-75 4-9-76 4-9-77 | at Texas | W | 11-4 | Blyleven | Jenkins | 28,787 |
| 4-9-76 | at Texas | Ĺ | 1-2 4-7 2-3 | Perry | Campbell | 28,947 |
| 4-9-77 | at Oakland | <u>L</u> | 4-7 | Torrez Abbott | Schueler | 12,562 |
| 4-5-78 4-6-79 | at Seattle | L | 2-3 | Abbott | Goltz | 45,235 |
| 4-6-79 4-10-80 | at Oakland | W | 5-3 9-7 1-5 | Goltz | Langford | 10,387 |
| 4-10-80 | at Oakland | w | 9-/ | Corbett | McCatty | 24,415 |
| 4-9-81 4-6-82 4-5-83 4-3-84 | Oakland | <u></u> | 1-5 | Norris | Koosman | 42,658 |
| 4-0-02 | Seattle Detroit | | 3-11 | Bannister Morris | Redfern Havens | 32,2/9 |
| 4-0-00 | Detroit | ···· | 3-11 | Morris | Williams | 30,301 |
| /I_U_X5 | at California | ······/w̄······ | 1-8 6-2 | Viola | Witt | 34,301 |
| 1-8-86 | at Oakland | ······································ | | Viola | Codiroli | 11 726 |
| 4-8-86 4-7-87 4-5-88 | Oakland | ······································ | 3-2 5-4 0-8 | Frazier | Krueger | 44,726 43,548 55,802 52,394 48,219 |
| 4-5-88 | at New York | | ŏ-ā | Rhoden | Viola | 55 802 |
| 4-4-89 4-9-90 | New York | ······i | 2-4 | lohn | Viola | 52,394 |
| 4-9-90 | at Oakland | ·····Ē······ | 3-8 | Stewart | Anderson | 48.219 |
| / 0 01 | at Oakland | Γ | 2-7 | Stewart Willis | Morris | 44,373 |
| 4-6-92 4-6-93 4-5-94 | at Milwaukee Chicago California | W | 2-4 3-8 2-7 4-2 | Willis | Nunez | 52,470 |
| 4-6-93 | Chicago | L | 5-10 2-8 0-9 | McDowell | Tapani | 51,617 |
| 4-5-94 | California | L | 2-8 | Langston | Tapani | 41,012 |
| 4-26-95 | at Boston | L | 0-9 | Sele | Erickson | 32,980 |
| 4-1-96 4-1-97 | Detroit | W | 8-6 7-5 2-3 6-1 | Radke | Lira | 30,185 |
| 4-1-97 4-1-98 | Detroit | | /-5 | Naulty | Miceli | 45,216 |
| 4-1-98 4-6-99 | at Toronto Toronto | r | | Clemens Radke | Tewksbury Hentgen | 41,387 |
| 4-3-00 | Tampa Bay | | 0- <u>1</u> | Trachsel | Radke | 43,001 |
| 4-3-00 | at Detroit | ·····/\\\\\\\\\\\\\\\\\\\\\\\\\\\\\\\\ | 3-2 | Radke | Weaver | 40,000 |
| 4-1-02 | at Kansas City | ······································ | 8-6 | Romero | Bailey | 40,104 |
| 3-31-03 | at Detroit | ······································ | 0-7 3-2 8-6 3-1 | Radke | Maroth | 40,427 |
| 3-31-03 4-5-04 | Cleveland | W | 7-4 | Rincon | Durbin | 49.584 |
| 4-4-05 | at Seattle | Γ | 1-5 | Rincon Moyer | Radke | 46,249 |
| 4-4-06 | at Toronto | L | 3-6 7-4 | Halladay | Santana | 50,449 |
| 4-2-07 3-31-08 | Baltimore | W | | Santana | Bedard | 48,711 |
| 3-31-08 | Los Angeles - AL | W | 3-2 | Hernandez | Weaver | 49,596 |
| 4-6-09 4-5-10 | Seattle | <u> </u> | 1-6 | Hernandez | Liriano | 48,514 |
| 4-5-10 | seattle at Los Angeles - AL | <u>L</u> | 3-6 | Weaver | Baker | 43,504 |
| 4-1-11 | at ioronto | L | 3-13 | Romero | Pavano | 47,984 |
| 4-6-12 4-1-13 | at Baltimore | | 2-4 | Arrieta | Pavano | 46,7/3 |
| 3-31-14 | Detroit | | Z-4 | Verlander Sale | Worley | 38,282 |
| 3-31-14 4-6-15 | at Chicago-AL at Detroit | | 3-13 2-4 2-4 2-4 3-5 0-4 | Sale Price | Nolasco Hughes | 44 373 52 470 51 617 41012 52 980 30.185 43 216 44 318 45 611 44 383 61 617 49 518 45 611 47 984 46 773 38.282 37.422 45,330 |
| 4-0-13 | at Baltimore | ···· | 0-4 9 3 | Britton | Innen | 45,030 45,76E |
| 4-4-16 4-3-17 | vs. Kansas City | | 2-3 7-1 2-3 2-0 | Cantana Cantana | Jepsen Strahm Rodney | 45,785 39,615 45,469 39,519 |
| 3-29-18 | at Baltimore | | | Santana Bleier | Rodney | 45 460 |
| 3-29-18 3-28-19 | vs. Cleveland | ······································ | 5-ñ | Berrios | Kluber | 39 519 |
| 7-24-20 | at Chicago-AL | ······································ | 10-5 | May | Giolito | |
| 4-1-21 | at Milwaukee | ·····i | 5-6 | Hader | Dobnak | 11,740 |
| 4-1-21 4-8-22 | vs. Seattle | ······································ | 5-6 1-2 | Ray | Ryan | 11,740 35,462 |
| × | | | | :::7 | | 00,702 |

SINGLE-DATE ATTENDANCE RECORDS IN MINNESOTA BY EACH CLUB

| CLUB | TOP ATTENDANCE | DAY/NIGHT | DATE |
|---|--|---|--|
| Arizona | 31,497 | Night | Sunday, June 22, 2008 |
| Atlanta | 31,437 40,001 52,284 44,091 51,617 42,304 | Night Night Night Night | Friday, June 11, 2010 |
| Baltimore Boston | 52,284 | Night | Friday, July 22, 1988 Tuesday, July 5, 1988 |
| Boston | 44,091 | Night | Tuesday, July 5, 1988 |
| Chicago-AL | 51,617 | Night | Tuesday, April 6, 1993 |
| Chicago-NL | 42,304 | Night Night | Saturday, June 24, 2006 |
| Cincinnati Cleveland | 35,034 49,653 40,814 54,088 | Night | Friday, July 6, 2001 Saturday, April 29, 1989 |
| Cleveland | 49,653 | Night | Saturday, April 29, 1989 |
| Colorado | 40,814 | Night | Wednesday, June 16, 2010 |
| Detroit | 54,088 | Day Day | Tuesday, October 6, 2009 |
| Houston | 54,088 39,659 53,106 52,625 39,775 29,448 | Day | Sunday, June 21, 2009 |
| Cansas City | 53,106 | Day | Sunday, Sept. 27, 1987 |
| os Angeles-AL | 52,625 | Night | Saturday, Oct. 1, 1988 |
| os Angeles-AL os Angeles-NL | 39,775 | Night Day Night Night | Tuesday, June 28, 2011 |
| Miami Milwaukee | 29,448 | Day | Sunday, June 9, 2002 |
| Milwaukee | 52,293 | Night | Saturdáy, July 9, 1988 |
| New York-AL | 52,394 | Night | Tuesday, April 4, 1989 |
| New York-NL | 35,124 | Day Night Night | Wednesday, July 17, 2019 |
| Dakland Dakland | 52,008 | Night | Saturday, June 4, 1988 |
| Philadelphia | 32,622 | Night | Tuesday, June 12, 2012 |
| Pittsburgh | 37,273 | I)av | Wednesday, July 29, 2015 |
| San Diego San Francisco St. Louis | 52,293 52,394 35,124 52,008 32,622 37,273 28,852 25,613 35,002 52,279 | Night Night Night Night Night | Tuesday, September 12, 2017 |
| San Francisco | 25,613 | Night | Wednesday, June 15, 2005 |
| | 35,002 | Night | Saturday, June 27, 1998 |
| Seattle | 52,279 | Night | Tuesday, April 6, 1982 |
| Tampa Bay | 43,830 53,031 | Night | Monday, April 3, 2000 |
| lexas | 53,031 | Night | Friday, April 10, 1992 |
| Toronto | 53,067 24,813 | | |
| Washington | 24,813 | Night | Friday, April 8, 1988 Tuesday, September 10, 2019 |

OPENING DAY LINEUPS 1961-1984

| | | UPENING | IVAT | FINERA 1201-1 | JUT | | |
|---------------------|----------|------------------------|------------|------------------------|------------|-----------------------------------|------------|
| 1961 at New York | Pos. | 1962 at Kansas City | Dee | 1963 vs. Cleveland | Dee | <mark>1964</mark> at Cleveland | Dee |
| Versalles | SS | Green | Pos. CF | Vs. cleverand Green | Pos. CF | Rollins | Pos. 3B |
| Green | CF | Power | 1B | Power | 1B | Oliva | RF |
| Killebrew | 1B | Killebrew | LF | Killebrew | LF | Allison | 1B |
| Lemon | LF | Allison | RF | Allison | RF | Hall | CF |
| Allison | RF | Battey | С | Allen | 2B | Killebrew | LF |
| Battey | С | Allen | 2B | Battey | C | Battey | С |
| Bertoia | 3B | Versalles | SS | Banks | 3B | Versalles | SS |
| Gardner | 2B | Rollins | 3B | Versalles | SS | Allen | 2B |
| Ramos | P | Kralick | P | Pascual | P | Pascual | P |
| Lavagetto | Mgr. | Mele | Mgr. | Mele | Mgr. | Mele | Mgr. |
| 1965 | | 1966 | | 1967 | | 1968 | |
| vs. New York | Pos. | vs. Kansas City | Pos. | at Baltimore | Pos. | at Washington | Pos. |
| Versalles | SS | Versalles | SS | Tovar | CF | Tovar | 3B |
| Kindall | 2B | Valdespino | LF | Rollins | 3B | Carew | 2B |
| Rollins | 3B RF | Oliva | RF | Oliva | RF | Oliva | RF |
| Oliva | | Killebrew | 3B | Killebrew | 1B | Killebrew | 1B |
| Killebrew Hall | 1B CF | Mincher Hall | 1B CF | Allison Carew | LF 2B | Allison Roseboro | LF C |
| Allison | LF | Battey | C | Battey | C | Hernandez | SS |
| Zimmerman | C | Allen | 2B | Versalles | SS | Uhlaender | CF |
| Kaat | P | Grant | P | Kaat | P | Chance | P |
| Mele | Mgr. | Mele | Mgr. | Mele | Mgr. | Ermer | Mgr. |
| 1969 | | 1970 | | 1971 | | 1972 | |
| at Kansas City | Pos. | at Chicago | Pos. | vs. Milwaukee | Pos. | at Oakland | Pos. |
| Tovar | CF | Toyar | CF. | Tovar | CF | Tovar | RF |
| Carew | 2B | Carew | 2B | Carew | 2B | Thompson | SS |
| Oliva | RF | Killebrew | 3B | Oliva | RF | Carew | 2B |
| Killebrew | 3B | Oliva | RF | Killebrew | 3B | Killebrew | 1B |
| Nettles | LF | Alyea | LF | Reese | 1B | Darwin | CF |
| Reese | 1B | Reese | 1B | Alyea | LF | Brye | LF |
| Cardenas | SS | Mitterwald | C | Cardenas | SS | Soderholm | 3B |
| Roseboro | C | Cardenas | SS | Mitterwald | C | Roof | C |
| Hall | . P | Perry | . P | Perry | . P | Blyleven | . Р |
| Martin | Mgr. | Rigney | Mgr. | Rigney | Mgr. | Rigney | Mgr. |
| 1973 | | 1974 | _ | 1975 | | 1976 | |
| at Oakland | Pos. | at Kansas City | Pos. | at Texas | Pos. | at Texas | Pos. |
| Hisle | CF | Ferrer | SS | Carew | 2B | Carew | 1B |
| Carew Darwin | 2B RF | Carew Hisle | 2B CF | Bostock Hisle | CF LF | Ford Braun | RF DH |
| Oliva | DH | Lis | 1B | Darwin | RF | Hisle | LF |
| Braun | 3B | Darwin | RF | Oliva | DH | Bostock | CF |
| Lis | 1B | Killebrew | DH | Soderholm | 3B | Wynegar | C |
| Thompson | SS | Braun | LF | Braun | 1B | McKay | 3B |
| Mitterwald | C | Hundley | C | Thompson | SS | Terrell | 2B |
| Holt | LF | Terrell | 3B | Borgmann | C | Thompson | SS |
| Blyleven | P | Blyleven | P | Blyleven | P | Blyleven | P |
| Quilici | Mgr. | Quilici | Mgr. | Quilici | Mgr. | Mauch | Mgr. |
| 1977 | | 1978 | | 1979 | | 1980 | |
| at Oakland | Pos. | at Seattle | Pos. | at Oakland | Pos. | at Oakland | Pos. |
| Wynegar | С | Powell | RF | Cubbage | 3B | Cubbage | 1B |
| Smalley | SS | Smalley | SS | Smalley | SS | Wilfong | 2B |
| Carew | 1B | Carew | 1B | Landreaux | LF | Smalley | SS |
| Bostock | CF LF | Adams | DH | Jackson | 1B | Landreaux Goodwin | LF |
| Hisle Ford | RF | Wynegar | C CF | Adams | DH C | Goodwin Sofield | DH CF |
| Fora Kusick | DH | Ford | 3B | Wynegar Sofield | RF | | C |
| Cubbage | 3B | Cubbage Norwood | LF | Norwood | CF | Wynegar Powell | RF |
| Randall | 2B | Wilfong | 2B | Wilfong | 2B | Castino | 3B |
| Goltz | P | Goltz | P | Goltz | P | Koosman | P |
| Mauch | Mgr. | Mauch | Mgr. | Mauch | Mgr. | Mauch | Mgr. |
| 1981 | | 1982 | | 1983 | | 1984 | |
| vs. Oakland | Pos. | vs. Seattle | Pos. | vs. Detroit | Pos. | vs. Detroit | Pos. |
| Powell | RF | Eisenreich | CF | Eisenreich | CF | Eisenreich | CF |
| Wilfong | 2B | Ward | DH | Castino | 2B | Teufel | 2B |
| Castino | 3B | Engle | RF | Ward | LF | Hrbek | 1B |
| Smalley | SS | Smalley | SS | Hrbek | 1B | Brunansky | RF |
| Adams | DH | Hrbek | 1B | Brunansky | RF | Bush | DH |
| Ward | LF | Gaetti | 3B | Gaetti | 3B | Gaetti | 3B |
| Hatcher | 1B | Wynegar | С | Bush | DH | Hatcher | LF |
| Johnston | CF | Wilfong | 2B | Laudner | C | Laudner | С |
| Smith | C | Hatcher | LF | Faedo | SS | Faedo | SS |
| Koosman | P | Redfern | P | Havens | P | Williams | P |
| Goryl | Mgr. | Gardner | Mgr. | Gardner | Mgr. | Gardner | Mgr. |

OPENING DAY LINEUPS 1985-2008

| 1985 | | 1986 | | 1987 | | 1988 | |
|--|--|--|--|--|--|---|---|
| at California | Pos. | at Oakland | Pos. | vs. Oakland | Pos. | at New York | Pos. |
| Puckett | CF | Puckett | CF | Gladden | DH | Gladden | LF |
| Hatcher | LF | Hatcher | LF | Lombardozzi | 2B | Gagne | SS |
| Hrbek | 1B | Hrbek | 1B | Puckett | CF | Puckett | CF |
| Smalley | SS | Brunansky | RF | Gaetti | 3B | Hrbek | 1B |
| Brunansky | RF | Salas | C | Hrbek | 1B | Gaetti | 3B |
| Stenhouse | DH | Gaetti | 3B | Brunansky | RF | Bush | DH |
| Gaetti | 3B | Smalley | DH | Davidson | LF | Brunansky | RF |
| Teufel | 2B | Gagne | SS | Gagne | SS | Nieto | C |
| Laudner | C | Lombardozzi | 2B | Nieto | C | Lombardozzi | 2B |
| Viola | P | Viola | P | Blyleven | P | Viola | P |
| Gardner | Mgr. | Miller | Mgr. | Kelly | Mgr. | Kelly | Mgr. |
| | mgi. | | mgi. | * | mgi. | | mgi. |
| 1989 | | 1990 | | 1991 | | 1992 | |
| vs. New York | Pos. | at Oakland | Pos. | at Oakland | Pos. | at Milwaukee | Pos. |
| Gladden | LF | Gladden | LF | Gladden | LF | Mack | LF |
| Backman | 2B | Bush | RF | Knoblauch | 2B | Knoblauch | 2B |
| Puckett | CF | Puckett | CF | Puckett | RF | Puckett | CF |
| Gaetti | 3B | Hrbek | 1B | Hrbek | 1B | Davis | DH |
| Hrbek | 1B | Gaetti | 3B | Davis | DH | Harper | C |
| Laudner | С | Harper | С | Harper | С | Larkin | 1B |
| Castillo | RF | Larkin | DH | Pagliarulo | 3B | Munoz | RF |
| Larkin | DH | Gagne | SS | Mack | CF | Leius | 3B |
| Gagne | SS | Newman | 2B | Gagne | SS | Gagne | SS |
| Viola | P P | Anderson | P P | Morris | P P | Erickson | P |
| | | | | | | | |
| Kelly | Mgr. | Kelly | Mgr. | Kelly | Mgr. | Kelly | Mgr. |
| 1993 | | 1994 | | 1995 | | 1996 | |
| vs. Chicago-AL | Pos. | vs. California | Pos. | at Boston | Pos. | vs. Detroit | Pos. |
| Knoblauch | 2B | Becker | CF | Knoblauch | 2B | Knoblauch | 2B |
| Mack | LF | Knoblauch | 2B | Cole | CF | Becker | CF |
| Puckett | CF | Puckett | RF | Puckett | RF | Molitor | DH |
| Hrbek | 1B | Winfield | DH | Munoz | DH | Cordova | LF |
| Winfield | DH | Munoz | LF | Maas | 1B | Myers | C |
| Munoz | RF | Hrbek | 1B | Cordova | LF | Hollins | 3B |
| Harper | C | Walbeck | C | Leius | 3B | Stahoviak | 1B |
| | 3B | Leius | 3B | Meares | SS | Meares | SS |
| Pagliarulo | | | | | | | |
| Leius | SS | Meares | SS | Walbeck | C | Lawton | RF |
| Tapani | . P | Tapani | . P | Erickson | . P | Radke | . P |
| Kelly | Mgr. | Kelly | Mgr. | Kelly | Mgr. | Kelly | Mgr. |
| 1997 | | 1998 | | 1999 | | 2000 | |
| vs. Detroit | Pos. | at Toronto | Pos. | vs. Toronto | Pos. | vs. Tampa Bay | Pos. |
| Knoblauch | 2B | Nixon | CF | Hunter | CF | Walker | 2B |
| Becker | CF | Gates | 2B | Allen | LF | Guzman | SS |
| Molitor | DH | Molitor | DH | Walker | 2B | Lawton | RF |
| Cordova | LF | Merced | 1B | Coomer | 3B | Huskey | DH |
| Lawton | RF | Cordova | LF | Lawton | RF | Koskie | 3B |
| Steinbach | C | | RF | | DH | | |
| | | | | | | | 1 D |
| | | Lawton | | Cordova | | Coomer | 1B |
| | 1B | Lawton Coomer | 3B | Mientkiewicz | 1B | Jones | LF |
| Meares | 1B SS | Lawton Coomer Steinbach | 3B C | Mientkiewicz Steinbach | 1B C | Jones LeCroy | LF C |
| Meares Walker | 1B SS 3B | Lawton Coomer Steinbach Meares | 3B C SS | Mientkiewicz Steinbach Guzman | 1B C SS | Jones LeCroy Hunter | LF C CF |
| Meares Walker Radke | 1B SS 3B P | Lawton Coomer Steinbach Meares Tewksbury | 3B C SS P | Mientkiewicz Steinbach Guzman Radke | 1B C SS P | Jones LeCroy Hunter Radke | LF C CF P |
| Meares Walker Radke | 1B SS 3B | Lawton Coomer Steinbach Meares | 3B C SS | Mientkiewicz Steinbach Guzman | 1B C SS | Jones LeCroy Hunter | LF C CF |
| Meares Walker Radke Kelly | 1B SS 3B P | Lawton Coomer Steinbach Meares Tewksbury Kelly | 3B C SS P | Mientkiewicz Steinbach Guzman Radke Kelly | 1B C SS P | Jones LeCroy Hunter Radke Kelly | LF C CF P |
| Meares Walker Radke Kelly 2001 | 1B SS 3B P Mgr. | Lawton Coomer Steinbach Meares Tewksbury Kelly 2002 | 3B C SS P Mgr. | Mientkiewicz Steinbach Guzman Radke Kelly 2003 | 1B C SS P Mgr. | Jones LeCroy Hunter Radke Kelly 2004 | LF C CF P Mgr. |
| Meares Walker Radke Kelly 2001 at Detroit | 1B SS 3B P Mgr. | Lawton Coomer Steinbach Meares Tewksbury Kelly 2002 at Mansas City | 3B C SS P Mgr. | Mientkiewicz Steinbach Guzman Radke Kelly 2003 at Detroit | 1B C SS P Mgr. | Jones LeCroy Hunter Radke Kelly 2004 vs. Cleveland | LF C CF P Mgr. |
| Stahoviak Meares Walker Radke Kelly 2001 at Detroit Guzman | 1B SS 3B P Mgr. | Lawton Coomer Steinbach Meares Tewksbury Kelly 2002 at Kansas City Jones | 3B C SS P Mgr. | Mientkiewicz Steinbach Guzman Radke Kelly 2003 at Detroit Jones | 1B C SS P Mgr. | Jones LeCroy Hunter Radke Kelly 2004 vs. Cleveland Stewart | LF C CF P Mgr. |
| Meares Walker Radke Kelly 2001 at Detroit Guzman Rivas | 1B SS 3B P Mgr. | Lawton Coomer Steinbach Meares Tewksbury Kelly 2002 at Mansas City Jones Guzman | 3B C SS P Mgr. | Mientkiewicz Steinbach Guzman Radke Kelly 2003 at Detroit Jones Guzman | 1B C SS P Mgr. | Jones LeCroy Hunter Radke Kelly 2004 vs. Cleveland Stewart Rivas | LF C CF P Mgr. |
| Meares Walker Radke Kelly 2001 at Detroit Guzman Rivas Lawton | 1B SS 3B P Mgr. | Lawton Coomer Steinbach Meares Tewksbury Kelly 2002 at Kansas City Jones Guzman Mientkiewicz | 3B C SS P Mgr. | Mientkiewicz Steinbach Guzman Radke Kelly 2003 at Detroit Jones Guzman Hunter | 1B C SS P Mgr. | Jones LeCroy Hunter Radke Kelly 2004 vs. Cleveland Stewart Rivas Mientkiewicz | LF C CF P Mgr. |
| Meares Walker Radke Kelly 2001 at Detroit Guzman Rivas Lawton Koskie | 1B SS 3B P Mgr. Pos. SS 2B RF 3B | Lawton Coomer Steinbach Meares Tewksbury Kelly 2002 at Kansas City Jones Guzman Mientkiewicz Ortiz | 3B C SS P Mgr. | Mientkiewicz Steinbach Guzman Radke Kelly 2003 at Detroit Jones Guzman Hunter LeCroy | 1B C SS P Mgr. | Jones LeCroy Hunter Radke Kelly 2004 vs. Cleveland Stewart Rivas Mientkiewicz Koskie | LF C CF P Mgr. |
| Meares Walker Radke Kelly 2001 at Detroit Guzman Rivas Lawton Koskie Ortiz | 1B SS 3B P Mgr. Pos. SS 2B RF 3B DH | Lawton Coomer Steinbach Meares Tewksbury Kelly 2002 at Kansas City Jones Guzman Mientkiewicz Ortiz Hunter | 3B C SS P Mgr. | Mientkiewicz Steinbach Guzman Radke Kelly 2003 at Detroit Jones Guzman Hunter LeCroy Cuddyer | 1B C SS P Mgr. | Jones LeCroy Hunter Radke Kelly 2004 vs. Cleveland Stewart Rivas Mientkiewicz Koskie Hunter | LF C CF P Mgr. Pos. LF 2B 1B 3B CF |
| Meares Walker Radke Kelly 2001 at Detroit Guzman Rivas Lawton Koskie Ortiz Hunter | 1B SS 3B P Mgr. Pos. SS 2B RF 3B DH CF | Lawton Coomer Steinbach Meares Tewksbury Kelly 2002 at Kansas City Jones Guzman Mientkiewicz Ortiz Hunter Koskie | 3B C SS P Mgr. LF SS 1B DH CF 3B | Mientkiewicz Steinbach Guzman Radke Kelly 2003 at Detroit Jones Guzman Hunter LeCroy Cuddyer Mientkiewicz | 1B C SS P Mgr. LF SS CF DH 3B 1B | Jones LeCroy Hunter Radke Kelly 2004 vs. Cleveland Stewart Rivas Mientkiewicz Koskie Hunter Jones | LF C CF P Mgr. Pos. LF 2B 1B 3B CF RF |
| Meares Walker Radke Kelly 2001 at Detroit Guzman Rivas Lawton Koskie Ortiz Hunter | 1B SS 3B P Mgr. Pas. SS 2B BF 3B DH CF LF | Lawton Coomer Steinbach Meares Tewksbury Kelly 2002 at Kansas City Jones Guzman Mientkiewicz Ortiz Hunter | 3B C SS P Mgr. Pos. LF SS 1B DH CF 3B RF | Mientkiewicz Steinbach Guzman Radke Kelly 2003 at Detroit Jones Guzman Hunter LeCroy Cuddyer Mientkiewicz Mohr | 1B C SS P Mgr. Pos. LF SS CF DH 3B 1B RF | Jones LeCroy Hunter Radke Kelly 2004 vs. Cleveland Stewart Rivas Mientkiewicz Koskie Hunter Jones LeCroy | LF C CF P Mgr. Pos. LF 2B 1B 3B CF RF |
| Meares Walker Radke Kelly 2001 at Detroit Guzman Rivas Lawton Koskie Ortiz Hunter | 1B SS 3B P Mgr. Pos. SS 2B RF 3B DH CF | Lawton Coomer Steinbach Meares Tewksbury Kelly 2002 at Kansas City Jones Guzman Mientkiewicz Ortiz Hunter Koskie | 3B C SS P Mgr. Pos. LF SS 1B DH CF 3B RF | Mientkiewicz Steinbach Guzman Radke Kelly 2003 at Detroit Jones Guzman Hunter LeCroy Cuddyer Mientkiewicz | 1B C SS P Mgr. Pos. LF SS CF DH 3B 1B RF | Jones LeCroy Hunter Radke Kelly 2004 vs. Cleveland Stewart Rivas Mientkiewicz Koskie Hunter Jones | LF C CF P Mgr. Pos. LF 2B 1B 3B CF RF DH C |
| Meares Walker Radke Kelly 2001 at Detroit Guzman Rivas Lawton Koskie Ortiz Hunter Jones Mientkiewicz | 1B SS 3B P Mgr. Pas. SS 2B BF 3B DH CF LF | Lawton Coomer Steinbach Meares Tewksbury Kelly 2002 at Mansas City Jones Guzman Mientkiewicz Ortiz Hunter Koskie Buchanan | 3B C SS P Mgr. Pos. LF SS 1B DH CF 3B RF | Mientkiewicz Steinbach Guzman Radke Kelly 2003 at Detroit Jones Guzman Hunter LeCroy Cuddyer Mientkiewicz Mohr | 1B C SS P Mgr. Pos. LF SS CF DH 3B 1B RF | Jones LeCroy Hunter Radke Kelly 2004 vs. Cleveland Stewart Rivas Mientkiewicz Koskie Hunter Jones LeCroy | LF C CF P Mgr. Pos. LF 2B 1B 3B CF RF |
| Meares Walker Radke Kelly 2001 at Detroit Guzman Rivas Lawton Koskie Ortiz Hunter Jones Mientkiewicz Pierzynski | 1B SS 3B P Mgr. Pos. SS 2B RF 3B DH CF LF | Lawton Coomer Steinbach Meares Tewksbury Kelly 2002 at Kansas City Jones Guzman Mientkiewicz Ortiz Hunter Koskie Buchanan Pierzynski | 3B C SS P Mgr. Pos. LF SS 1B DH CF 3B RF | Mientkiewicz Steinbach Guzman Radke Kelly 2003 at Detroit Jones Guzman Hunter LeCroy Cuddyer Mientkiewicz Mohr Pierzynski | 1B C SS P Mgr. Pos. LF SS CF DH 3B 1B RF | Jones LeCroy Hunter Radke Kelly 2004 vs. Cleveland Stewart Rivas Mientkiewicz Koskie Hunter Jones LeCroy Mauer | LF C CF P Mgr. Pos. LF 2B 1B 3B CF RF DH C |
| Meares Walker Radke Kelly 2001 at Detroit Guzman Rivas Lawton Koskie Ortiz Hutz Hutz Jenes Mientkiewicz Pierzynski Radke | 1B SS 3B P Mgr. Pos. SS 2B RF 3B DH CF LF 1B C | Lawton Coomer Steinbach Meares Tewksbury Kelly 2002 at Mansas City Jones Guzman Mientkiewicz Ortiz Hunter Koskie Buchanan Pierzynski Rivas Radke | 3B C SS P Mgr. Pos. LF SS 1B DH CF 3B RF C 2B | Mientkiewicz Steinbach Guzman Radke Kelly 2003 at Detroit Jones Guzman Hunter LeCroy Cuddyer Mientkiewicz Mohr Pierzynski Rivas Radke | 1B C SS P Mgr. Pos. LF SS CF DH 3B 1B RF C 2B | Jones LeCroy Hunter Radke Kelly 2004 vs. Cleveland Stewart Rivas Mientkiewicz Koskie Hunter Jones LeCroy Mauer Guzman Radke | LF C CF P Mgr. Pos. LF 2B 1B 3B CF RF DH C SS P |
| Meares Walker Radke Kelly 2001 at Detroit Guzman Rivas Lawton Koskie Ortiz Hunter Jones Mientkiewicz Pierzynski Radke Kelly | 1B SS 3B P Mgr. Pos. SS 2B RF 3B DH CF LF 1B | Lawton Coomer Steinbach Meares Tewksbury Kelly 2002 at Kansas City Jones Guzman Mientkiewicz Ortiz Hunter Koskie Buchanan Pierzynski Rivas Radke Gardenhire | 3B C SS P Mgr. Pos. LF SS 1B DH CF 3B RF C 2B | Mientkiewicz Steinbach Guzman Radke Kelly 2003 at Detroit Jones Guzman Hunter LeCroy Cuddyer Mientkiewicz Mohr Pierzynski Rivas Radke Gardenhire | 1B C SS P Mgr. Pos. LF SS CF DH 3B 1B RF C | Jones LeCroy Hunter Radke Kelly 2004 vs. Cleveland Stewart Rivas Mientkiewicz Koskie Hunter Jones LeCroy Mauer Guzman Radke Gardenhire | LF C CF P Mgr. Pos. LF 2B 1B 3B CF RF DH C |
| Meares Walker Radke Kelly 2001 at Detroit Guzman Rivas Lawton Koskie Ortiz Hunter Jones Mientkiewicz Pierzynski Radke Kelly 2005 | 1B SS 3B P Mgr. Pos. SS 2B RF 3B DH CF LF LF LF C P Mgr. | Lawton Coomer Steinbach Meares Tewksbury Kelly 2002 at Kansas City Jones Guzman Mientkiewicz Ortiz Hunter Koskie Buchanan Pierzynski Rivas Radke Gardenhire 2006 | 3B C SS P Mgr. Pos. LF SS 1B DH CF 3B RF C 2B Mgr. | Mientkiewicz Steinbach Guzman Radke Kelly 2003 at Detroit Jones Guzman Hunter LeCroy Cuddyer Mientkiewicz Mohr Pierzynski Rivas Radke Gardenhire 2007 | 1B C SS P Mgr. Pos. LF SS CF DH 3B 1B RF C 2B P Mgr. | Jones LeCroy Hunter Radke Kelly 2004 vs. Cleveland Stewart Rivas Mientkiewicz Koskie Hunter Jones LeCroy Mauer Guzman Radke Gardenhire 2008 | LF C CF P Mgr. LF 2B 1B 3B CF RF DH C SS P Mgr. |
| Meares Walker Radke Kelly 2001 at Detroit Guzman Rivas Lawton Kooskie Ortiz Hunter Jones Mientkiewicz Pierzynski Radke Kelly 2005 at Seattle | 1B SS 3B P Mgr. Pos. SS 2B RF 3B DH CF LF 1B C P Mgr. | Lawton Coomer Steinbach Meares Tewksbury Kelly 2002 at Kansas City Jones Guzman Mientkiewicz Ortiz Hunter Koskie Buchanan Pierzynski Rivas Radke Gardenhire 2006 at Toronto | 3B C SS P Mgr. LF SS 1B DH CF 3B RF C 2B P Mgr. | Mientkiewicz Steinbach Guzman Radke Kelly 2003 at Detroit Jones Guzman Hunter LeCroy Cuddyer Mientkiewicz Mohr Pierzynski Rivas Radke Gardenhire 2007 vs. Baltimore | 1B C SS P Mgr. Pos. LF SS CF DH 3B 1B RF C 2B P Mgr. | Jones LeCroy Hunter Radke Kelly 2004 vs. Cleveland Stewart Rivas Mientkiewicz Koskie Hunter Jones LeCroy Mauer Guzman Radke Gardenhire 2008 vs. Los Angeles-Al | LF C CF P Mgr. LF 2B 1B 3B CF RF DH C SS P Mgr. |
| Meares Walker Radke Kelly 2001 at Detroit Guzman Rivas Lawton Koskie Ortiz Hunter Jones Mientkiewicz Pierzynski Radke Kelly 2005 at Seattle Stewart | 1B SS 3B P Mgr. Pos. SS 2B RF 3B DH CF LF 1B C P Mgr. | Lawton Coomer Steinbach Meares Tewksbury Kelly 2002 at Kansas City Jones Guzman Mientkiewicz Ortiz Hunter Koskie Buchanan Pierzynski Rivas Radke Gardenhire 2006 at Toronto Stewart | 3B C SS P Mgr. Pos. LF SS 1B DH CF 3B RF C 2B P Mgr. | Mientkiewicz Steinbach Guzman Radke Kelly 2003 at Detroit Jones Guzman Hunter LeCroy Cuddyer Mientkiewicz Mohr Pierzynski Rivas Radke Gardenhire 2007 vs. Baltimore Castillo | 1B C SS P Mgr. Pos. LF SS CF DH 3B 1B RF C 2B P Mgr. | Jones LeCroy Hunter Radke Kelly 2004 vs. Cleveland Stewart Rivas Mientkiewicz Koskie Hunter Jones LeCroy Mauer Guzman Radke Gardenhire 2008 vs. Los Angeles-Al Gomez | LF CC CF P Mgr. Pos. LF 2B 1B 3B CF RF DH C C SS P P Mgr. L Pos. CF |
| Meares Walker Radke Kelly 2001 at Detroit Guzman Rivas Lawton Koskie Ortiz Hunter Jones Mientkiewicz Pierzynski Radke Kelly 2005 at Seattle Stewart Bartlett | 1B SS 3B P Mgr. Pos. SS 2B RF 3B DH CF LF 1B C P Mgr. | Lawton Coomer Steinbach Meares Tewksbury Kelly 2002 at Kansas City Jones Guzman Mientkiewicz Ortiz Hunter Koskie Buchanan Pierzynski Rivas Radke Gardenhire 2006 at Toronto Stewart Castillo | 3B C SS P Mgr. Pos. LF SS 1B DH CF 3B RF C C 2B P Mgr. | Mientkiewicz Steinbach Guzman Radke Kelly 2003 at Detroit Jones Guzman Hunter LeCroy Cuddyer Mientkiewicz Mohr Pierzynski Rivas Radke Gardenhire 2007 vs. Baltimore Castillo | 1B C SS P Mgr. Pos. LF SS CF DH 3B 1B RF C 2B P Mgr. | Jones LeCroy Hunter Radke Kelly 2004 vs. Cleveland Stewart Rivas Mientkiewicz Koskie Hunter Jones LeCroy Mauer Guzman Radke Gardenhire 2008 vs. Los Angeles-Al Gomez Mauer | LF C C CF P Mgr. Pos. LF 2B 1B 3B CF RF DH C C SS P Mgr. L Pos. CF C C |
| Meares Walker Radke Kelly 2001 at Detroit Guzman Rivas Lawton Koskie Ortiz Hunter Jones Mientkiewicz Pierzynski Radke Kelly 2005 at Seattle Stewart Bartlett | 1B SS 3B P Mgr. Pos. SS 2B RF 3B DH CF LF 1B C C P Mgr. | Lawton Coomer Steinbach Meares Tewksbury Kelly 2002 at Kansas City Jones Guzman Mientkiewicz Ortiz Hunter Koskie Buchanan Pierzynski Rivas Radke Gardenhire 2006 at Toronto Stewart | 3B C SS P Mgr. Pos. LF SS 1B DH CF 3B RF C 2B P Mgr. | Mientkiewicz Steinbach Guzman Radke Kelly 2003 at Detroit Jones Guzman Hunter LeCroy Cuddyer Mientkiewicz Mohr Pierzynski Rivas Radke Gardenhire 2007 vs. Baltimore Castillo | 1B C SS P Mgr. Pos. LF SS CF DH 3B 1B RF C 2B P Mgr. | Jones LeCroy Hunter Radke Kelly 2004 vs. Cleveland Stewart Rivas Mientkiewicz Koskie Hunter Jones LeCroy Mauer Guzman Radke Gardenhire 2008 vs. Los Angeles-Al Gomez | LF CC CF P Mgr. Pos. LF 2B 1B 3B CF RF DH C C SS P P Mgr. L Pos. CF |
| Meares Walker Radke Kelly 2001 at Detroit Guzman Rivas Lawton Koskie Ortiz Hunter Jones Mientkiewicz Pierzynski Radke Kelly 2005 at Seattle Stewart Baser Mauer | 1B SS 3B P Mgr. Pos. SS 2B RF 3B DH CF LF 1B C P Mgr. | Lawton Coomer Steinbach Meares Tewksbury Kelly 2002 at Kansas City Jones Guzman Mientkiewicz Ortiz Hunter Koskie Buchanan Pierzynski Rivas Radke Gardenhire 2006 at Toronto Stewart Castillo | 3B C SS P Mgr. Pos. LF SS 1B DH CF 3B RF C C 2B P Mgr. | Mientkiewicz Steinbach Guzman Radke Kelly 2003 at Detroit Jones Guzman Hunter LeCroy Cuddyer Mientkiewicz Mohr Pierzynski Rivas Radke Gardenhire 2007 vs. Baltimore Castillo | 1B C SS P Mgr. Pos. LF SS CF DH 3B 1B RF C 2B P Mgr. | Jones LeCroy Hunter Radke Kelly 2004 vs. Cleveland Stewart Rivas Mientkiewicz Koskie Hunter Jones LeCroy Mauer Guzman Radke Gardenhire 2008 vs. Los Angeles-Al Gomez Mauer | LF C C CF P Mgr. Pos. LF 2B 1B 3B CF RF DH C C SS P Mgr. L Pos. CF C C |
| Meares Walker Radke Kelly 2001 at Detroit Guzman Rivas Lawton Koskie Ortiz Hunter Jones Mientkiewicz Pierzynski Radke Kelly 2005 at Seattle Stewart Bartlett Mauer Morneau | 1B SS 3B P Mgr. Pos. SS 2B RF 3B DH CF LF 1B C C P Mgr. | Lawton Coomer Steinbach Meares Tewksbury Kelly 2002 at Kansas City Jones Guzman Mientkiewicz Ortiz Hunter Koskie Buchanan Pierzynski Rivas Radke Gardenhire 2006 at Toronto Stewart Castillo Mauer White | 3B C SS P Mgr. Pos. LF SS 1B DH CF 3B RF C 2B P Mgr. | Mientkiewicz Steinbach Guzman Radke Kelly 2003 at Detroit Jones Guzman Hunter LeCroy Cuddyer Mientkiewicz Mohr Pierzynski Rivas Radke Gardenhire 2007 vs. Baltimore Castillo Punto Mauer | 1B C SS P Mgr. Pos. LF SS CF DH 3B 1B RF C 2B P Mgr. | Jones LeCroy Hunter Radke Kelly 2004 vs. Cleveland Stewart Rivas Mientkiewicz Koskie Hunter Jones LeCroy Mauer Guzman Radke Gardenhire 2008 vs. Los Angeles-Al Gomez Mauer Cuddyer Morneau | LF C C F P Mgr. Pos. LF 2B 1B 3B CF RF GF DH C C SS P Mgr. L Pos. CF C C RF |
| Meares Walker Radke Kelly 2001 at Detroit Guzman Rivas Lawton Koskie Ortiz Hunter Jones Mientkiewicz Pierzynski Radke Kelly 2005 at Seattle Stewart Bartlett Mauer Morneau Hunter | 1B SS 3B P Mgr. Pos. SS 2B RF 3B DH CF LF 1B C P Mgr. Pos. LF SS C P | Lawton Coomer Steinbach Meares Tewksbury Kelly 2002 at Kansas City Jones Guzman Mientkiewicz Ortiz Hunter Koskie Buchanan Pierzynski Rivas Radke Gardenhire 2006 at Toronto Stewart Castillo Mauer White Hunter | 3B C SS P Mgr. Pos. LF SS 1B DH CF 3B RF C C 2B P Mgr. | Mientkiewicz Steinbach Guzman Radke Kelly 2003 at Detroit Jones Guzman Hunter LeCroy Cuddyer Mientkiewicz Mohr Pierzynski Rivas Radke Gardenhire 2007 vs. Baltimore Castillo Punto Mauer Cuddyer Morneau | 1B C SS P Mgr. Pos. LF SS CF DH 3B 1B RF C 2B P Mgr. Pos. 2B C RF C RF DH SS C C RF DH SS C C C C C C C C C C C C C C C C C C | Jones LeCroy Hunter Radke Kelly 2004 vs. Cleveland Stewart Rivas Mientkiewicz Koskie Hunter Jones LeCroy Mauer Guzman Radke Gardenhire 2008 vs. Los Angeles-Al Gomez Mauer Cuddyer Morneau Young | LF C C CF P Mgr. LF 2B 1B 1B 3B CF RF DH C C SS P Mgr. L Pos. CF C C RF 1B LF |
| Meares Walker Radke Kelly 2001 at Detroit Guzman Rivas Lawton Koskie Ortiz Hunter Jones Mientkiewicz Pierzynski Radke Kelly 2005 at Seattle Stewart Bartlett Moureau Hunter Jones | 1B SS 3B P Mgr. Pos. SS 2B RF 3B DH CF LF 1B C P Mgr. Pos. LF SS C B FF SS C P FF FF FF FF FF FF FF FF FF FF FF FF FF | Lawton Coomer Steinbach Meares Tewksbury Kelly 2002 at Kansas City Jones Guzman Mientkiewicz Ortiz Hunter Koskie Buchanan Pierzynski Rivas Radke Gardenhire 2006 at Toronto Stewart Castillo Mauer White Hunter | 3B C SS P Mgr. LF SS 1B DH CF 3B RF C 2B P Mgr. LF 2B C DH CF | Mientkiewicz Steinbach Guzman Radke Kelly 2003 at Detroit Jones Guzman Hunter LeCroy Cuddyer Mientkiewicz Mohr Pierzynski Rivas Radke Gardenhire 2007 vs. Baltimore Castillo Punto Mauer Cuddyer Morneau Hunter | 1B C SS P Mgr. | Jones LeCroy Hunter Radke Kelly 2004 vs. Cleveland Stewart Rivas Mientkiewicz Koskie Hunter Jones LeCroy Mauer Guzman Radke Gardenhire 2008 vs. Los Angeles-Al Gomez Mauer Cuddyer Morneau Young Monroe | LF C C F P Mgr. LF 2B 1B 1B 3B CF RF DH C C SS P C C C RF 1B LF DH LF DH |
| Meares Walker Radke Kelly 2001 at Detroit Guzman Rivas Lawton Koskie Ortiz Hunter Jones Mientkiewicz Pierzynski Radke Kelly 2005 at Seattle Stewart Bartlett Mauer Morneau Hunter Jones Ford | 1B SS 3B P Mgr. Pos. SS 2B RF 3B DH CF LF 1B C P Mgr. Pos. LF SS C LF 1B C P Mgr. | Lawton Coomer Steinbach Meares Tewksbury Kelly 2002 at Kansas City Jones Guzman Mientkiewicz Ortiz Hunter Koskie Buchanan Pierzynski Rivas Radke Gardenhire 2006 at Toronto Stewart Castillo Mauer White Hunter Morneau Batista | 3B C SS P Mgr. Pos. LF SS 1B DH CF 2B P Mgr. Pos. LF 2B C DH CF 1B 1B 1B 1B 1B 1B 1B 1B 1B 1B 1B 1B 1B | Mientkiewicz Steinbach Guzman Radke Kelly 2003 at Detroit Jones Guzman Hunter LeCroy Cuddyer Mientkiewicz Mohr Pierzynski Rivas Radke Gardenhire 2007 vs. Baltimore Castillo Punto Mauer Cuddyer Morneau Hunter | 1B C SS P Mgr. Pos. LF SS CF DH 3B 1B RF C C 2B P Mgr. Pos. 2B P Mgr. 2B T C C C T C C C C C C C C C C C C C C | Jones LeCroy Hunter Radke Kelly 2004 vs. Cleveland Stewart Rivas Mientkiewicz Koskie Hunter Jones LeCroy Mauer Guzman Radke Gardenhire 2008 vs. Los Angeles-Al Gomez Mauer Cuddyer Morneau Young Monroe Lamb | LF C C CF P Mgr. LF P Mgr. LF 2B 1B 3B CF RF DH C C SS CF CF C F C CF C CF C SF 1B LF DH B B B CF SF B CF C C RF 1B LF DH B B B B B B B B B B B B B B B B B B |
| Meares Walker Walker Radke Kelly 2001 at Detroit Guzman Rivas Lawton Koskie Ortiz Hunter Jones Mientkiewicz Pierzynski Radke Kelly 2005 at Seattle Stewart Bartlett Mauer Morneau Hunter Jones Cuddyer | 1B SS 3B P Mgr. Pos. SS 2B RF 3B DH CF LF 1B C C P Mgr. Pos. LF SS C 1B CF RF DH 3B | Lawton Coomer Steinbach Meares Tewksbury Kelly 2002 at Kansas City Jones Guzman Mientkiewicz Ortiz Hunter Koskie Buchanan Pierzynski Rivas Radke Gardenhire 2006 at Toronto Stewart Castillo Mauer White Hunter Morneau Batista Kubel | 3B C SS P Mgr. Pos. LF SS 1B DH CF 3B RF C C 2B P Mgr. LF 2B C DH Mgr. | Mientkiewicz Steinbach Guzman Radke Kelly 2003 at Detroit Jones Guzman Hunter LeCroy Cuddyer Mientkiewicz Mohr Pierzynski Rivas Radke Gardenhire 2007 vs. Baltimore Castillo Punto Mauer Cuddyer Morneau Hunter | 1B C SS P Mgr. Pos. LF SS CF DH 3B 1B RF C 2B P Mgr. Pos. 2B C RF 1B C C RF 1B CF LF DH | Jones LeCroy Hunter Radke Kelly 2004 vs. Cleveland Stewart Rivas Mientkiewicz Koskie Hunter Jones LeCroy Mauer Guzman Radke Gardenhire 2008 vs. Los Angeles-Al Gomez Mauer Cuddyer Morneau Young Monroe Lamb Harris | LF C C CF RF P Mgr. LPS SS CF C C C RF RF LB LF DH LF DH LF DH LF DH LF DH LF DH 3B 2B 2B |
| Meares Walker Radke Kelly 2001 at Detroit Guzman Rivas Lawton Koskie Ortiz Lawton Koskie Ortiz Pierzynski Radke Kelly 2005 at Seattle Stewart Bartlett Mauer Morneau Hunter Jones Ford Cuddyer Rivas | 1B SS 3B P Mgr. Pos. SS 2B RF 3B CF LF 1B C P Mgr. Pos. LF 1B C C P Mgr. Pos. LF SS C 1B CF F RF DH 3B 2B | Lawton Coomer Steinbach Meares Tewksbury Kelly 2002 at Kansas City Jones Guzman Mientkiewicz Ortiz Hunter Koskie Buchanan Pierzynski Rivas Radke Gardenhire 2006 at Toronto Stewart Castillo Mauer White Hunter Morneau Batista Kubel Castro | 3B C SS P Mgr. LF SS 1B DH CF 3B RF C 2B P Mgr. LF 2B C DH CF 3B RF C C 2B P Mgr. | Mientkiewicz Steinbach Guzman Radke Kelly 2003 at Detroit Jones Guzman Hunter LeCroy Cuddyer Mientkiewicz Mohr Pierzynski Rivas Radke Gardenhire 2007 vs. Baltimore Castillo Punto Mauer Cuddyer Morneau Hunter White Cirillo Bartlett | 1B C SS P Mgr. Pos. LF SS CF DH 3B 1B RF C 2B P Mgr. Pos. 2B 2B 3B C RF 1B CF LF DH SS SS SS SS P Mgr. | Jones LeCroy Hunter Radke Kelly 2004 vs. Cleveland Stewart Rivas Mientkiewicz Koskie Hunter Jones LeCroy Mauer Guzman Radke Gardenhire 2008 vs. Los Angeles-Al Gomez Mauer Cuddyer Morneau Young Monroe Lamb Harris Everett | LF C C F P Mgr. Pos. LF 2B 1B 3B CF RF DH C C SS P P Mgr. LPos. CF C C RF 1B LF DH 3B SS SS |
| Meares Walker Radke Kelly 2001 at Detroit Guzman Rivas Lawton Koskie Ortiz Hunter Jones Mientkiewicz Pierzynski Radke Kelly 2005 at Seattle Stewart Bartlett Mauer Morneau Hunter Jones Ford Cuddyer Rivas Radke | 1B SS 3B P Mgr. Pos. SS 2B RF 3B DH CF LF 1B C P P Mgr. Pos. 1B C C P Mgr. | Lawton Coomer Steinbach Meares Tewksbury Kelly 2002 at Kansas City Jones Guzman Mientkiewicz Ortiz Hunter Koskie Buchanan Pierzynski Rivas Radke Gardenhire 2006 at Toronto Stewart Castillo Mauer White Hunter Morneau Batista Kubel Castro Santana | 3B C SS P Mgr. Pos. LF SS 1B DH CF 3B RF C C 2B P Mgr. Pos. LF 2B P Mgr. | Mientkiewicz Steinbach Guzman Radke Kelly 2003 at Detroit Jones Guzman Hunter LeCroy Cuddyer Mientkiewicz Mohr Pierzynski Rivas Radke Gardenhire 2007 vs. Baltimore Castillo Punto Mauer Cuddyer Morneau Hunter White Cirillo Bartlett Santana | 1B C SS P Mgr. Pos. LF SS CF DH 3B 1B RF C 2B P Mgr. Pos. 2B T DH SS C C F DH SB F C C C C C C C C C C C C C C C C C C | Jones LeCroy Hunter Radke Kelly 2004 vs. Cleveland Stewart Rivas Mientkiewicz Koskie Hunter Jones LeCroy Mauer Guzman Radke Gardenhire 2008 vs. Los Angeles-Al Gomez Mauer Cuddyer Morneau Young Monroe Lamb Harris Everett Hernandez | LF C C F P Mgr. Pos. LF 2B 1B 3B CF RF DH C C SS P Mgr. L Pos. CF C RF 1B LF DH 3B 2B SS P P |
| Meares Walker Radke Kelly 2001 at Detroit Guzman Rivas Lawton Koskie Ortiz Hunter Jones Mientkiewicz Pierzynski Radke Kelly 2005 at Seattle Stewart Bartlett Mauer Morneau Hunter Jones Ford Cuddyer Rivas | 1B SS 3B P Mgr. Pos. SS 2B RF 3B CF LF 1B C P Mgr. Pos. LF 1B C C P Mgr. Pos. LF SS C 1B CF F RF DH 3B 2B | Lawton Coomer Steinbach Meares Tewksbury Kelly 2002 at Kansas City Jones Guzman Mientkiewicz Ortiz Hunter Koskie Buchanan Pierzynski Rivas Radke Gardenhire 2006 at Toronto Stewart Castillo Mauer White Hunter Morneau Batista Kubel Castro | 3B C SS P Mgr. LF SS 1B DH CF 3B RF C 2B P Mgr. LF 2B C DH CF 3B RF C C 2B P Mgr. | Mientkiewicz Steinbach Guzman Radke Kelly 2003 at Detroit Jones Guzman Hunter LeCroy Cuddyer Mientkiewicz Mohr Pierzynski Rivas Radke Gardenhire 2007 vs. Baltimore Castillo Punto Mauer Cuddyer Morneau Hunter White Cirillo Bartlett | 1B C SS P Mgr. Pos. LF SS CF DH 3B 1B RF C 2B P Mgr. Pos. 2B 2B 3B C RF 1B CF LF DH SS SS SS SS P Mgr. | Jones LeCroy Hunter Radke Kelly 2004 vs. Cleveland Stewart Rivas Mientkiewicz Koskie Hunter Jones LeCroy Mauer Guzman Radke Gardenhire 2008 vs. Los Angeles-Al Gomez Mauer Cuddyer Morneau Young Monroe Lamb Harris Everett | LF C C F P Mgr. Pos. LF 2B 1B 3B CF RF DH C C SS P P Mgr. LPos. CF C C RF 1B LF DH 3B SS SS |

OPENING DAY LINEUPS 2009-2022

| 2009 | | 2010 | | 2011 | | 2012 | | 2013 | |
|---------------|------|-------------------|------|--------------|---------------------------------------|--------------|------|--------------|------|
| Seattle | Pos. | at Los Angeles-AL | Pos. | at Toronto | Pos. | at Baltimore | Pos. | Detroit | Pos. |
| Span | LF | Span | CF | Span | CF | Span | CF | Hicks | CF |
| Casilla | 2B | Hudson | 2B | Nishioka | 2B | Carroll | SS | Mauer | C |
| Cuddyer | RF | Mauer | C | Mauer | C | Mauer | С | Willingham | LF |
| Morneau | 1B | Morneau | 1B | Morneau | 1B | Morneau | DH | Morneau | 1B |
| Kubel | DH | Cuddyer | RF | Young | LF | Willingham | LF | Doumit | DH |
| Crede | 3B | Kubel | DH | Cuddyer | RF | Doumit | RF | Plouffe | 3B |
| Gomez | CF | Young | LF | Kubel | DH | Valencia | 3B | Parmelee | RF |
| Redmond | C | Hardy | SS | Valencia | 3B | Parmelee | 1B | Dozier | 2B |
| Punto | SS | Punto | 3B | Casilla | SS | Casilla | 2B | Florimon | SS |
| Liriano | Р | Baker | P | Pavano | P | Pavano | P | Worley | P |
| Gardenhire | Mgr. | Gardenhire | Mgr. | Gardenhire | Mgr. | Gardenhire | Mgr. | Gardenhire | Mgr. |
| 2014 | | 2015 | | 2016 | | 2017 | | 2018 | |
| at Chicago-AL | Pos. | at Detroit | Pos. | at Baltimore | Pos. | Kansas City | Pos. | at Baltimore | Pos. |
| Dozier | 2B | D. Santana | SS | Dozier | 2B | Dozier | 2B | Dozier | 2B |
| Suzuki | C | Dozier | 2B | Mauer | 1B | Grossman | DH | Mauer | 1B |
| Mauer | 1B | Mauer | 1B | Sanó | RF | Buxton | CF | Sanó | 3B |
| Willingham | LF | Hunter | RF | Plouffe | 3B | Mauer | 1B | Rosario | LF |
| Colabello | DH | Vargas | DH | Rosario | LF | Sanó | 3B | Morrison | DH |
| Plouffe | 3B | Plouffe | 3B | Park | DH | Castro | C | Escobar | SS |
| Arcia | RF | Arcia | LF | Escobar | SS | Polanco | SS | Kepler | RF |
| Hicks | CF | Suzuki | С | Suzuki | С | Kepler | RF | Buxton | CF |
| Florimon | SS | Schafer | CF | Buxton | CF | Rosario | LF | Castro | С |
| Nolasco | Р | Hughes | Р | E. Santana | Р | E. Santana | Р | Odorizzi | Р |
| Gardenhire | Mgr. | Molitor | Mgr. | Molitor | Mgr. | Molitor | Mgr. | Molitor | Mgr. |
| 2019 | | 2020 | | 2021 | | 2022 | | | |
| vs. Cleveland | Pos. | at Chicago-AL | Pos. | at Milwaukee | Pos. | vs. Seattle | Pos. | | |
| Kepler | RF | Kepler | RF | Arraez | LF | Buxton | CF | | |
| Polanco | SS | Donaldson | 3B | Donaldson | 3B | Correa | SS | | |
| Cruz | DH | Polanco | SS | Polanco | 2B | Polanco | 2B | | |
| Rosario | LF | Cruz | DH | Sanó | 1B | Urshela | 3B | | |
| Cron | 1B | Rosario | LF | Kepler | RF | Sanó | 1B | | |
| Gonzalez | 3B | Garver | С | Buxton | CF | Kirilloff | LF | | |
| Schoop | 2B | Cave | CF | Garver | С | Sánchez | DH | | |
| Castro | C | Sanó | 1B | Simmons | SS | Jeffers | C | | |
| Buxton | CF | Arraez | 2B | Maeda | P | Kepler | RF | | |
| Berríos | P | Berríos | P | Baldelli | Mgr. | Ryan | P | | |
| Baldelli | Mgr. | Baldelli | Mgr. | | , , , , , , , , , , , , , , , , , , , | Baldelli | Mgr. | | |

TWINS ALI-TIME OPENING DAY STARTING PITCHERS

| Year | Opp. | Pitcher (Line) |
|--------------|------------------|---|
| 1961 | at NYY | Pedro Ramos (W, 9.0 IP, 3 H, 0 R, 0 ER, 1 BB, 5 K) |
| 1962 | at KC | Jack Kralick (L, 6.0 IP, 5 H, 4 R, 4 ER, 0 BB, 3 K) |
| 1963 | CLE | Camilo Pascual (L, 7.0 IP, 6 H, 5 R, 5 ER, 2 BB, 3 K) |
| 1964 | at CLE | Camilo Pascual (ND, 3.0 IP, 7 H, 5 R, 5 ER, 2 BB, K) |
| 1965 | NYY | Jim Kaat (ND, 9.0 IP, 5 H, 4 R, 4 ER, 1 BB, 2 K) |
| 1966 | KC | Mudcat Grant (W, 9.0 IP, 6 H, 1 R, 1 ER, 2 BB, 1 K) |
| 1967 | at BAL | Jim Kaat (L, 4.0 IP, 4 H, 4 R, 4 ER, 1 BB, 3 K) |
| 1968 | at WAS | Dean Chance (W, 9.0 IP, 4 H, 0 R, 0 ER, 0 BB, 8 K) |
| 1969 | at KC | Tom Hall (ND, 5.2 IP, 9 H, 3 R, 1 ER, 0 BB, 2 K) |
| 1970 | at CWS | Jim Perry (W, 9.0 IP, 6 H, 0 R, 0 ER, 4 BB, 6 K) |
| 1971 | MIL | Jim Perry (L, 4.2 IP, 7 H, 3 R, 3 ER, 3 BB, 1 K) |
| 1972 | at OAK | Bert Blyleven (ND, 6.0 IP, 5 H, 2 R, 2 ER, 1 BB, 1 K) |
| 1973 | at OAK | Bert Blyleven (W, 9.0 IP, 10 H, 3 R, 2 ER, 2 BB, 7 K) |
| 1974 | at KC | Bert Blyleven (ND, 9.0 IP, 9 H, 4 R, 3 ER, 3 BB, 6 K) |
| 1975 | at TEX | Bert Blyleven (W, 6.1 IP, 6 H, 4 R, 4 ER, 4 BB, 8 K) |
| 1976 | at TEX | Bert Blyleven (ND, 9.0 IP, 6 H, 1 R, 1 ER, 0 BB, 8 K) |
| 1977 | at OAK | Dave Goltz (ND, 4.1 IP, 5 H, 4 R, 3 ER, 4 BB, 3 K) |
| 1978 | at SEA | Dave Goltz (W, 8.0 IP, 9 H, 3 R, 3 ER, 2 BB, 6 K) |
| 1979 | at OAK | Dave Goltz (W, 8.1 IP, 8 H, 3 R, 3 ER, 1 BB, 3 K) |
| 1980 | at OAK | Jerry Koosman (ND, 6.2 IP, 7 H, 4 R, 4 ER, 1 BB, 4 K) |
| 1981 | OAK | Jerry Koosman (L, 7.1 IP, 8 H, 4 R, 4 ER, 4 BB, 3 K) |
| 1982 | SEA | Pete Redfern (L, 5.0 IP, 6 H, 5 R, 5 ER, 1 BB, 2 K) |
| 1983 | DET | Brad Havens (L, 1.1 IP, 7 H, 8 R, 8 ER, 3 BB, 2 K) |
| 1984 1985 | DET | Al Williams (ND, 6.1 IP, 8 H, 6 R, 6 ER, 2 BB, 2 K) Frank Viola (W, 7.2 IP, 4 H, 2 R, 2 ER, 3 BB, 2 K) |
| 1986 | at CAL at OAK | Frank Viola (W, 7.2 IP, 4 H, 2 K, 2 EK, 3 BB, 2 K) Frank Viola (W, 7.0 IP, 7 H, 2 R, 2 ER, 3 BB, 2 K) |
| 1987 | OAK | Bert Blyleven (ND. 8.0 IP. 4 H. 4 R. 4 ER. 3 BB. 6 K) |
| 1988 | at NYY | Frank Viola (L, 5.0 IP, 8 H, 6 R ,6 ER, 1 BB, 6 K) |
| 1989 | NYY | Frank Viola (L, J.O II, O II, O IX, O LIX, I DD, O IX) |
| 1990 | at OAK | Frank Viola (L, 6.0 IP, 8 H, 3 R, 3 ER, 4 BB, 1 K) Allan Anderson (L, 4.0 IP, 7 H, 5 R, 4 ER, 3 BB, 1 K) |
| 1991 | at OAK | Jack Morris (L, 4.2 IP, 8 H, 7 R, 3 ER, 5 BB, 4 K) |
| 1992 | at MIL | Scott Erickson (ND, 6.0 IP, 5 H, 2 R, 2 ER, 2 BB, 1 K) |
| 1993 | CWS | Kevin Tapani (L, 3.1 IP, 8 H, 9 R, 8 ER, 1 BB, 2 K) |
| 1994 | CAL | Kevin Tapani (L, 3.2 IP, 10 H, 7 R, 7 ER, 3 BB, 1 K) |
| 1995 | at BOS | Scott Erickson (L, 4.2 IP, 7 H, 2 R, 1 ER, 2 BB, 3 K) |
| 1996 | DET | Brad Radke (W, 6.0 IP, 5 H, 1 R, 1 ER, 2 BB, 8 K) |
| 1997 | DET | Brad Radke (ND, 5.0 IP, 7 H, 5 R, 5 ER, 2 BB, 4 K) |
| 1998 | at TOR | Bob Tewksbury (L, 6.0 IP, 5 H, 3 R, 3 ER, 2 BB, 2 K) |
| 1999 | TOR | Brad Radke (W, 7.0 IP, 8 H, 1 R, 1 ER, 1 BB, 5 K) |

| Year 2000 2001 2002 2003 2004 2005 2006 2007 2008 2009 2010 2011 2012 2013 2014 2015 2016 2017 2018 2019 2019 2019 | Opp. TB at DET at KC at DET CLE at SEA at TOR BAL LAA SEA at LAA at TOA EABAL DET at CWS at DET at BAL KC at BAL CLE CWS | Pitcher (Line) Brad Radke (L, 5.0 IP, 9 H, 6 R, 6 ER, 0 BB, 4 K) Brad Radke (W, 8.0 IP, 9 H, 1 R, 1 ER, 1 BB, 2 K) Brad Radke (W, 8.0 IP, 6 H, 1 R, 1 ER, 1 BB, 2 K) Brad Radke (W, 6.2 IP, 3 H, 1 R, 1 ER, 1 BB, 2 K) Brad Radke (W, 6.2 IP, 3 H, 1 R, 1 ER, 1 BB, 3 K) Brad Radke (W, 6.0 IP, 1 II, 4 R, 2 ER, 0 BB, 5 K) Brad Radke (W, 5.0 IP, 1 II, 4 R, 2 ER, 0 BB, 5 K) Brad Radke (L, 7.0 IP, 5 H, 5 R, 4 ER, 0 BB, 5 K) Brad Radke (W, 5.0 IP, 1 H, 4 R, 4 ER, 1 BB, 3 I) Johan Santana (W, 5.0 IP, 7 H, 4 R, 4 ER, 2 BB, 6 K) Livan Hernandez (W, 7.0 IP, 7 H, 4 R, 4 ER, 2 BB, 6 K) Livan Hernandez (W, 7.0 IP, 7 H, 4 R, 4 ER, 2 BB, 3 K) Carl Pavano (L, 7.0 IP, 5 H, 4 R, 4 ER, 2 BB, 3 K) Carl Pavano (L, 7.0 IP, 5 H, 4 R, 4 ER, 2 BB, 1 K) Vance Worley (L, 6.0 IP, 8 H, 3 R, 3 ER, 1 BB, 3 K) Ricky Nolasco (L, 6.0 IP, 10 H, 5 R, 5 ER, 2 BB, 4 K) Phil Hughes (L, 6.0 IP, 8 H, 4 R, 4 ER, 1 BB, 6 K) Ervin Santana (W, 7.0 IP, 2 H, 1 ER, 2 BB, 3 K) Jake Odorizzi (ND, 6.0 IP, 2 H, 0 ER, 2 BB, 7 K) José Berríos (W, 7.2, 2 H, 0 ER, 1 BB, 10 K) José Berríos (M, 7.2, 2 H, 0 ER, 1 BB, 10 K) |
|--|--|---|
| 2019 | CLE | José Berríos (W, 7.2, 2 H, 0 ER, 1 BB, 10 K) |
| 2020 2021 2022 | at MIL SEA | Kenta Maeda (ND, 4.1, 6 H, 1 ER, 2 BB, 5 K) Joe Ryan (L, 4.0, 2 H, 2 ER, 4 BB, 4 K) |
| | | 3 |

TWINS MOST OPENING DAY STARTS

| Player | Starts |
|--------------------|--------|
| Mauer Killebrew | |
| Carew | |
| Hrbek | |
| PuckettOliva | |
| Pitcher | Starts |
| Radke | 9 |
| Blyleven | |
| Viola | |
| Goltz | |

YEAR-BY-YEAR TEAM STATISTICS

| | | | 19 | 61 T | WIN | S SI | ATL | STICS | 5 | | | | | | |
|---|--------------------|--------------------------------------|--------------------|---------------------|----------------|------------------|-----------------|------------------|-------------|------------------|--------------|-----------------------------|--------------|-------------|-----------|
| atting: (9th in A.L.) | | | | | | | | | | | | | | | |
| AYER | | AVG | G | AB | R | Н | TB | 2B | 3B | | RBI | BB | SO | SB | (|
| lison tobelli | | .245 | 159 | 556 | 83 10 | 136 21 | 250 | 21 | 3 | 29 | 105 | 103 | 100 | 2 | |
| rigo | | .500 | 41 | 95 | 10 | 41 | 34 | 6 | | | 14 | 13 | 14 0 | | |
| ittey | | .302 | 133 | 460 | 70 | 139 | 216 | 24 | ·····j····· | 17 | 55 | 53 | 65 | 3 | |
| cquer | | .238 | 57 | 84 | 13 | 20 | 40 | <u>.</u> | 2 | 5 | 18 | 2 | 12 | 0 | |
| ertoia | | .212 | 35 | 104 | 17 | 22 | 27 | 2 | 0 | 1 | 8 | 20 | 12 | Ó | |
| insolo | | .000 | 11 | 6 | 0 | 0 | 0 | 0 | 0 | 0 | 0 | 0 | 1 | 0 | |
| ieto | | .000 | 4 | 5 125 | | 0 | 0 | 0 | 0 | 0 | 0 | 1 | 1 | 0 | |
| bbek | | .168 | 72 | 125 | 12 | 21 | 38 | 3 | 1 | 4 | . 14 | 13 | 18 | | |
| otter | | .000 | 1 | I | 0 | 0 | 0 | 9 | 0 | 0 | 0 | 0 | 0 14 | 0 | |
| ardner el | | .500 | 45 5 | 153 2 | 13 0 | 36 | 48 | 9 | ö | | 11 | 11 | 14 | 0 | |
| een | | .285 | 156 | 600 | 92 | 171 | 240 | 28 | | 9 | 50 | 81 | 50 | 17 | |
| enry | | .143 | 20 | 28 | 1 | 4 | 4 | 6 | | <u>ö</u> | 3 | 2 | 90 | | |
| cobs | | .250 | Λ | 8 | | | | ·····ŏ | ö | ŏ | ŏ | | | | |
| at | | .238 | 33 | 63 | 10 | 15 | 20 | 3 | 1 | 0 | 1 | 4 | 13 | ó | |
| lebrew | | .288 | 150 | 541 | 94 | 156 | 328 | 20 | 7 | 46 | 122 | 107 | 109 | 1 | |
| alick | | .151 | 33 15 | 86 | 8 | 13 | 16 | 0 | 0 | 1 | 6 | 2 | 14 | 0 | |
| е | | .069 | 15 | 29 | 2 | 2 | 2 | 0 | 0 | 0 | 2 | 0 | 12 | 0 | |
| mon | | .258 | 129 | 423 | 57 | 109 | 179 | 26 | 1 | 14 | 52 | 44 | 98 | 1 | |
| pcio | | .170 | 47 | 112 | 11 | 19 | 45 | 3 | 1 | 7 | 19 | 8 | 31 | | |
| irtin | | .246 | 108 | 374 | 44 | 92 | 135 | 15 | 5 | 6 | 36 | 13 | 42 | 3 | |
| Devitt | | .000 | 4 35 | 101 | 18 | 0 19 | 0 | 0 | 0 | 5 | 0 11 | 0 22 | 4 12 | 0 | |
| ncher oore | | .188 | 55 | 101 4 | 18 | 19 | 41 0 | 5 | | 5 | 0 | 42 | 12 | | |
| ragon | | .302 | 57 | 139 | 10 | 42 | 52 | | 1 | | 11 | <u>2</u> | 8 | | |
| Inguist | | .000 | | 133 | . 1 | | | 6 | ·····ô | 2 | | | | | • • • • |
| scual | | .165 | 33 | 85 | 4 | 14 | 17 | <u>š</u> | | ö | 4 | ·····š··· | 15 | ŏ | • • • • |
| eis | | .111 | 9 | 9 | 0 | 1 | 1 | ŏ | ö | ö | 7 | ö | 5 | ŏ | |
| mos | | .172 | 37 | 93 | 8 | 16 | 26 | i i | ö | 3 | 11 | 2 | 42 | ō | • • • • • |
| llins | | .294 | 13 | 17 | 3 | 5 | 6 | 1 | Ö | Ö | 3 | 2 | 2 | 0 | |
| dowski | | .000 | 4 | 6 | 0 | 0 | 0 | 0 | 0 | 0 | 0 | 0 | 2 | 0 | |
| hroll | | .278 | 6 | 18 | 3 | 5 | 9 | 1 | 0 | 1 | 3 | 2 | 4 | 0 | |
| yder | | .000 | 3 | 5 | 0 | 0 | 0 | 0 | 0 | 0 | 0 | 0 | 1 | 0 | |
| ange | | .000 | | | 0 2 | 0 | 0 | 0 | 0 | 0 | 0 | 0 | | 0 | |
| bbs | | .375 | 6 | 8 | | 3 | 4 | | 0 | 0 | 1 | 1 | 2 | 0 | |
| tle | | .246 | 137 | 370 | 38 | 91 | 124 | 12 | 3 | 5 | 38 | 43 | 41 | | |
| ldivielso | | .195 | 76 33 | 149 | 15 | 29 | 37 | 5 | 0 |] | 9 | 8 | 18 | | |
| lo rsalles | | .156 | 129 | 32 510 | 0 65 | 5 143 | 199 | 25 | <u>0</u> | 0 | 53 | 3 25 | 61 | 16 | |
| nisenant | | .000 | 10 | 6 | 03 | 143 | 133 | 25 | | ···/ | 0 | 23 | 2 | 10 | |
| ITALS | | .250 | 161 | 5417 | 707 | 1353 | 2149 | 215 | | | 665 | 597 | 840 | 47 | |
| AYER rigo ccquer | W 0 0 | 1 0 | 10.24 27.00 | 7 1 | 2 0 | 0 0 | SHO 0 | SV | 9.2 1.0 | H 9 | 12 3 | 11 3 | HR 0 0 | 10 1 | |
| uckbauer | 0 | 0 | INF | 1 | 0 | 0 | 0 | . | 0.0 | 3 27 | 3 | 3 17 | 0 | <u>1</u> | |
| ieto | 1 | 3 | 8.18 | / | 5 0 | 0 | 0 | | 21.1 | | 24 | 1/ | / | | |
| itter el | | 0 | 9.00 9.78 | 12 | 0 | 0 | 0 | | 6.0 19.1 | 6 24 | 6 27 | 6 21 | | 4 17 | |
| ei at | ·····ģ···· | 0 17 | 3.90 | 36 | 29 | 8 | | | 200.2 | 187 | 105 | <u>21</u> | 6 | | • • • • |
| alick | 13 | 11 | 3.61 | 33 | 33 | | | | | 257 | 101 | 97 | 21 | 64 | • • • • |
| е | 3 | 6 | 3.52 | 37 | 10 | 4 | <u>.</u> | | 115.0 | 93 | 49 | | 12 | 35 | |
| cDevitt | i i | Ö | 2.36 | 16 | ·····i | 0 | ŏ | | 26.2 | 20 | 11 | 45 7 | ·····i | 19 | |
| oore | 4 | 4 | 3.67 | 46 | 0 | 0 | 0 | - | 56.1 | 49 | 23 | 23 | 8 | 38 | |
| Imquist | 1 | 1 | 9.70 | 9 | 2 | 0 | 0 | | 21.1 | 33 | 23 | 22 | 7 | 13 | |
| scual | 15 | 16 | 3.46 | 35 | 33 | 15 | 8 | | 252.1 | 205 | 114 | 97 | 26 | 100 | |
| eis | 4 | 2 | 4.95 | 37 | 0 | 0 | 0 | | 56.1 | 59 | 35 | 31 | 4 | 34 | |
| mos | 11 | 20 | 3.95 | 42 | 34 | 9 | 3 | | 264.1 | 265 | 134 | 116 | 39 | 79 | |
| dowski | 0 | 2 | 6.82 | 15 | 1 | 0 | 0 | | 33.0 | 49 | 29 36 | 25 | 6 | 11 | |
| hroll | 4 | 4 | 5.22 | 11 | 8 | 2 | 0 | | 50.0 | 53 | | 29 | 5 | 27 | |
| ange obbs | | 0 | 2.92 7.46 | 724 | 0 | 0 | 0 | | 12.1 | 15 56 | <u>6</u> | 4 | 1 | 10 15 | |
| TALS | 70 | 90 | 4.28 | 161 | 3 | 49 | 14 | - 1 | | | 778 | 681 | 163 | 570 | _ |
| IALS | 70 | 90 | 4.20 | 101 | | 49 | 14 | - 1 | 43Z.I I | +13 | 110 | 001 | 103 | 3/0 | |
| | | | 190 | 62 I | WIN | S S1 | CATL | STICS | 5 | | | | | | |
| tting: (3rd in A.L.) | | | | | | | | | | | | | | | |
| AYER | | AVG | G | AB | R | Н | TB | 2B | 3B | | RBI | BB | SO | SB | |
| en | | .269 | 159 | 573 | 79 102 | 154 | 231 | 27 | 7 | 12 | 64 | 62 | 82 | 0 | |
| ison | | .266 | 149 | 519 | | 138 | 265 | 24 | 8 | | 102 | 84 | 115 | <u>§</u> | |
| igo | | .252 | 1 | 102 | 22 | 0 | 0 42 | 0 | 0 2 | 0 4 | 0 | 0 | 0 | 0 | |
| nks ttey | | .252 | 63 148 | 103 522 | 22 58 | 26 146 | 205 | 0 20 | <u>2</u> | 11 | 15 57 | 21 57 | 27 48 | 0 | |
| nikowski | | .148 | 29 | 27 | 3 | 440 | 203 | . | | ·* † | <u>'</u> | | 15 | | • • • • |
| lum | | .000 | 43 | £/ | | | | n | ŏ | 0 | _i | ····· | ! | | |
| nohue | | .000 | 6 | 2 | | | | | ŏ | | <u>î</u> | ŏ | ····· | ŏ | • • • • |
| mo7 | | .000 | 6 | 5 | | Ö | | | ŏ | ŏ | ö | ·····ñ | î | | |
| IIIE/ | | .192 | 37 | 26 | 6 | 5 | 13 | | <u>ĭ</u> | 2 | 2 | | 6 | | |
| | | .271 | 158 | 619 | 97 | 168 | 249 | 33 | 3 | 14 | 63 | 88 | 36 | | |
| ryl | | .180 | 48 | 100 | 9 | 18 | 26 | 3 | 1 | 1 | 10 | 8 | 40 | | |
| ryl een at | | .243 | 155 | 552 | | 134 | 301 | 21 | 1 | | 126 | 106 | 142 | 1 | |
| ryl een at lebrew | | LTJ | | 89 | 7 | 18 | 25 | 1 | 0 | 2 | 4 | 4 | 27 | 0 | |
| ryl een at lebrew slick | | .202 | 39 | 69 | | | | | | | | | | | |
| ryl een at lebrew slick | | .202 .211 | 9 | 19 | 2 | 4 | 4 | 0 | 0 | 0 | 1 | 1 | 7 | 0 | |
| mez ryl een at lebrew alick e e mon | | .202 .211 .176 | 9 12 | 19 17 | 85 7 2 | 4 3 | 4 | 0 | 0 | 0 | 5 | 3 | 4 | 0 | |
| ryl een at liebrew alick e mon anning | | .202 .211 .176 .000 | 9 12 5 | 19 17 1 | 0 | 4 3 0 | 4 6 0 | 0 0 0 | 0 0 0 | 0 1 0 | 5 | 1 3 0 | 4 0 | 0 | |
| nyl een at llebrew elick e e mon anning aranda | | .202 .211 .176 .000 .250 | 9 12 5 32 | 19 17 1 16 | 0 | 4 3 0 4 | 4 6 0 | 0 0 0 2 | 0 | 0 1 0 0 | 5 0 1 | 1 3 0 1 | 4 0 6 | 0 0 0 | |
| ryl een at lebrew slick e. mon nning | | .202 .211 .176 .000 | 9 12 5 | 19 17 1 | 0 | 4 3 0 | 4 6 0 | 0 0 0 | 0 0 0 | 0 1 0 | 5 | 1 3 0 1 3 34 | 4 0 | 0 | |

| | | 19 | 62 I | WID. | IS S | TATI | STI | CS | | | | | | |
|---|--|---|---|----------------------------------|-----------------------------------|------------------------------------|--|--|-----------------------------|----------------------------------|--|---|----------|-------------|
| Batting: (3rd in A.L.) | | - '- | | | | | | | | | | | | |
| LAYER | AVG | G | AB | R | н | ТВ | 2B | 3B | HR | RBI | BB | SO | SB | G |
| aragon | .229 | 24 | 35 | 1 | 8 | 9 | 1 | 0 | 0 | 3 | 3 | 1 | 0 | |
| liva | .444 | 9 34 | 997 | 3 | 4 | 5 | 1 | 0 | 0 | 3 | 3 | 2 | 0 | |
| ascual | .268 | | | 9 | 26 | 36 | 4 | 0 | | 19 | 6 | 8 | 0 | |
| leis | .286 | 21 | 14 | 1 | 4 | 4 | 0 | 0 | 0 | 1 | 1 | 5 | 0 | |
| ower | .290 | 144 | 611 | 80 | 177 | 257 | 28 | 2 | 16 | 63 | 22 | 35 | | |
| oland | .298 | 1 159 | 624 | 0 | 0 | 0 267 | 0 | | 0 | 0 | . 0 | 0 | | |
| ollins adowski | | 159 | b24 4 | 96 | 186 2 | 267 | 23 | 5 | 16 0 | 96 0 | 75 0 | 62 | | |
| auuwski nyder | .100 | 19 | 10 | ···· | | | | | | | | | | |
| tange | .059 | 44 | 17 | ·····-†·· | ····· | ·····i | | | | ····· | ······································ | | ······ | |
| tigman | .044 | 40 | 45 | | | | | | | | | 22 | | |
| ullivan | .000 | 21 | 4 | ·····ī | | ō | | ŏ | ŏ | ·····ō | ······ī | 0 | ŏ | |
| uttle | .211 | 110 | 123 | 21 | 26 | 35 | 4 | i | ·····i | 13 | 19 | 14 | 1 | |
| ersalles | .241 | 160 | 568 | 69 | 137 | 212 | 18 | 3 | 17 | 67 7 | 37 | 71 | 5 0 | |
| immerman | .274 | 34 | 62 | 8 | 17 | 21 | 4 | | 0 | | 3 | 5 | | |
| OTALS | .260 | 163 | 5561 | 798 | 1445 | 2293 | 215 | 39 | 185 | 758 | 649 | 825 | 33 | 1 |
| itching: (6th in A.L.) | | | | | | | | | | | | | | |
| LAYER | W L | ERA | G | GS | CG | SHO | SV | IP | Н | R | ER | HR | BB | |
| rrigo | 0 0 | 18.00 | 1 | 0 | 0 | 0 | 0 | 1.0 | 3 | 3 | 2 | 0 | 1 | |
| onikowski | 5 7 | 3.88 | 30 | 13 | 3 | 0 | 1 | 99.2 | 95 | 47 | 43 | 6 | 38 | |
| ollum | 0 2 | 11.15 | 8 | 3 | 0 | 0 | 0 | 15.1 | 29 | 22 | 19 | 1 | 11 |] |
| onohue | 0 | 6.97 | 6 | 1 | <u>0</u> | 0 | 1 | 10.1 | 12 | 8 | 8 | 2 | 6 | |
| omez | l | 4.66 | 6 | 2 | 1 | 0 | 0 | 19.1 | 17 | 11 | 10 | | 11 | |
| aat alick | | 3.14 | 39 | 35 37 | 1b | 5 | 0 0 | 269.0 242.2 | 243 | 106 121 | 94 104 | 23 30 | 75 61 | |
| alick Be | 3 3 | 4.50 | 9 | 3/ | | | | 52.0 | 239 51 | 27 | 26 | 30 | 24 | |
| e anning | | 5.14 | | | | <u>u</u> | 0 | 7.0 | 14 | 10 | 4 | 0 | 4 | |
| aranda | 1 3 | 4.46 | 5 | 4 | | | | 72.2 | 69 | 43 | 36 | 11 | 35 | |
| pore | 8 3 | 4.73 | 49 | | | | 6 | 64.2 | 55 | 35 | 34 | 8 | 30 | |
| iscual | 20 11 | 3.32 | 34 | 33 | 18 | 5 | | 257.2 | 236 | 100 | 95 | 25 | 59 | |
| eis | 2 5 | 4.40 | 21 | | 0 | Ö | Ō | 45.0 | 46 | 27 | 22 | 7 | 14 | |
| oland | 0 0 | 0.00 | 1 | 4 0 | 0 | 0 | 0 | 2.0 | 1 | 0 | 0 | 0 | 0 | |
| ndowski | 1 1 | 5.03 | 19 | 0 | 0 | 0 | 0 | 33.0 | 37 | 19 | 19 | 6 | 11 | |
| tange | 4 3 | 4.45 | 44 | 6 | 1 | 0 | 3 | 95.0 | 98 | 57 | 47 | 14 | 39 | |
| tigman | 12 5 | 3.66 | 40 | 15 | 6 | 0 | 3 | 142.2 | 122 | 60 | 58 | 19 | 64 |] |
| ullivan | 4 1 | 3.21 | 21 | 0 | 0 | 0 | 2 | 33.1 | 33 | 17 | 12 | 3 | 13 | |
| OTALS | 91 71 | 3.90 | 163 | | 53 | 11 | 15 | 1462.1 | 1400 | 713 | 633 | 166 | 493 | 9 |
| | | 19 | 63 T | MIN. | IS S | TATI | STI | CS. | | | | | | |
| Batting: (1st in A.L.) | | - '- | | | | | | | | | | | | |
| LAYER | AVG | G | AB | R | Н | TB | 2B | 3B | HR | RBI | BB | SO | SB | G |
| llen | .240 | 139 | 421 | 52 | 101 | 150 | 20 | 1 | 9 | 43 | 38 | 52 | 0 | |
| lison | .271 | 148 | 527 | 99 | 143 | 281 | 25 | 4 | 35 | 91 | 90 | 109 | 6 | |
| rigo | .000 | 5 25 | 4 71 | 0 | 0 | 0 | 0 | 0 | 0 | 0 | 0 | 1 | 0 | |
| anks | .155 | 25 | /1 | 5 | 11 | 24 | 4 | 0 | 3 | 8 | 9 | 21 75 | 0 | |
| attey ecquer | .285 | 147 1 | 508 0 | 64 1 | 145 | 242 0 | 1/ | | 26 0 | 84 0 | 61 0 | /5 | 0 | |
| ecquer ailey | .238 | 66 | 21 | | 5 | 8 | | | | 4 | 2 | 10 | | |
| nter | .000 | 2 | | 0 | | ° | | | | 4 | | 10 | | |
| rnieles | .167 | ····· <u>ı</u> f | 6 | | | | | j | | ······ĭ | 0 | 3 | ŏ | |
| nryl | .287 | 64 | 150 | 29 | 43 | 81 | 5 | 3 | 9 | 24 | 15 | 29 | 0 | |
| reen | .239 | 145 | 280 | 41 | 67 | 91 | 10 | î | 4 | 27 | 31 | 21 101 | 11 | |
| all | .239 .260 | 156 | 497 | 88 | 129 | 259 | 21 | 5 | 33 | 80 | 63 | 101 | 3 | |
| at | .131 | 36 | 61 | 2 | 8 | 12 | 1 | 0 | 1 | 8 | 2 | 19 | 0 | |
| lebrew | .258 .167 | 142 | 515 | 88 | 133 | 286 | 18 | 0 | 45 | 96 | 72 | 105 | 0 | |
| alick | | 6 | 6 | 1 | 1 | 3 | 0 | | 0 | 0 | 2 | 3 | 0 | |
| sher | .000 | 11 | 1 | 0 | 0 | 0 | 0 | 0 | 0 | 0 | 0 | 1 | 0 | |
| mon | .118 .258 | 7 | 17 | 0 | 2. | 2 | <u>0</u> | ö | 0 | 1 | | 5 | 0 | |
| ncher oore | .258 | 82 31 | 225 | 41 | 58 | 117 | <u>ķ</u> | | 17 0 | 42 0 | 30 0 | 51 0 | 0 | |
| | | 51 | 3 | | | i | <u>0</u> | <u>.</u> | | | | | 0 | |
| va scual | .429 .250 | 33 | 7 92 | 0 | 3. | 3 | <u>.</u> | | 0 0 | <u>1</u> | 0 | 2 15 | 0 | |
| Juuai | .208 | 33 40 | 51 | 5 | 23 | 30 13 | | | | 4 | | 12 | | |
| rrv | .125 | 36 | 16 | 2 | | 2 | | | | | 3 | | 0 | |
| rry | | 36 21 | 47 | 6 | 2. | 17 | | ······································ | 0 2 | 6 | ····· | 11 17 | | |
| rry eis | .123 | | | | | | | | 10 | | 22 | | 3 | • • • • • • |
| rry eis st | .191 | 138 | 541 | 65 | 146 | 7(1X | 7X | | | 52 | | 24 | | |
| rry eis st wer | .191 .270 | 138 | 541 21 | 65 | 146 4 | 208 | 28 | <u>f</u> | | 52 3 | | 24 | | |
| rry eis st wer xtliff | .191 | 138 10 | 541 21 7 | 65 2 0 | 146 4 1 | 208 8 1 | 28 1 | 0 0 | 1 | 52 3 0 | 2 2 1 | 7 | 0 | |
| rry eis st wer stliff ggenburk | .191 .270 .190 .143 | 138 10 36 | 21 7 | 2 | | 8 1 0 | 28 1 0 | 0 0 0 | 1 0 | 3 | | 24 | Ō | |
| rry eis st wer stliff gegenburk land | .191 .270 .190 .143 | 138 10 36 10 | 21 7 15 | 2 | 4 1 0 | 8 1 0 | 28 1 0 0 23 | 0 0 0 | 1 0 0 | 3 0 0 | 2 1 0 | | 0 0 | |
| rry sis si si wer stliff ggenburk lland | 191 270 190 143 000 307 133 | 138 10 36 | 21 7 15 531 15 | 2 | 4 1 | 8 1 | 28 1 0 0 23 0 | 0 0 0 1 | 1 0 0 16 0 | 3 0 | | 7 | 0 0 | |
| rry sis st wer tiliff ggenburk laland lilins biler | 191 270 190 143 .000 307 133 .096 | 138 10 36 10 | 21 7 15 531 | 2 | 4 1 0 | 8 1 0 | 28 1 0 0 23 0 | 0 0 0 1 0 | 1 0 0 16 | 3 0 0 61 | 2 1 0 | 7 2 6 59 5 14 | 0 0 | |
| rry sis st wer tilff ggenburk land lilins ebler ange | 191 270 190 143 .000 307 133 .096 | 138 10 36 10 136 7 32 33 | 21 7 15 531 15 52 84 | 2 | 4 1 0 | 8 1 0 236 2 | 28 1 0 0 23 0 1 | 0 0 0 1 0 0 | 1 0 0 16 0 | 3 0 0 61 | 2 1 0 | 7 2 6 59 5 14 48 | 0 0 | |
| rry eis ss ss ss twer triff filian land llins ebbie enge enge enge enge enge enge enge en | 191 270 190 143 000 307 133 096 | 138 10 36 10 136 7 32 33 10 | 21 7 15 531 15 52 84 0 | 2 0 1 75 1 3 4 | 4 1 0 163 2 5 9 | 8 1 0 236 2 6 10 | 28 1 0 0 23 0 1 1 | 0 0 0 1 0 0 0 | 1 0 0 16 0 0 | 3 0 0 61 2 1 4 | 2 1 0 | 7 2 6 59 5 14 48 0 | 0 0 | |
| ery eis sst sst swer dittiff spggenburk oldins eibier ange ligman uitle uttle srsralles | 191 270 190 143 .000 307 133 .096 | 138 10 36 10 136 7 32 33 | 21 7 15 531 15 52 84 | 2 | 4 1 0 | 8 1 0 236 2 6 | 28 1 0 0 23 0 1 1 1 0 | 0 0 0 1 0 0 0 | 1 0 0 16 0 0 | 3 0 0 61 | 2 1 0 | 7 2 6 59 5 14 48 | 0 0 | |

OPENING DAY INFORMATION

1408

Earliest: March 29, 2018 at BAL Latest: July 24, 2020 at CWS Largest crowd: 55,802, April 5, 1988 at NYY Smallest crowd: 9,912, April 15, 1972 at OAK Coldest Temperature: 33 degrees, April 14, 1962 vs. LAA

Twins Opening Day Opponents Through the Years: Oakland/KC-12, Detroit-8, Baltimore-5, Seattle-5 Toronto-4, Cleveland-4, New York-AL-4, Los Angeles-AL-4, Chicago-AL-4, Kansas City-4, Milwaukee-3, Texas/ WAS-3, Boston-1, Tampa Bay-1

Versalles Ward Wertz

TOTALS

| | | | 196 | 3 T | WIN: | 5 S' | TATI | STI | CS | | | | | | |
|-------------------------|----|----|-------|-----|------|------|------|-----|--------|------|-----|-----|-----|-----|-----|
| Pitching: (3rd in A.L.) | | | | | | | | | | | | | | | |
| PLAYER | W | L | ERA | G | GS | CG | SHO | SV | IP | Н | R | ER | HR | BB | SO |
| Arrigo | 1 | 2 | 2.81 | 5 | 1 | 0 | 0 | 0 | 15.2 | 12 | 5 | 5 | 2 | 4 | 13 |
| Dailey Dotter | 6 | 3 | 1.98 | 66 | 0 | 0 | 0 | 13 | 108.2 | 80 | 26 | 24 | 9 | 19 | 72 |
| Dotter | 0 | 0 | 0.00 | 2 | 0 | 0 | 0 | 0 | 2.0 | 0 | 0 | 0 | 0 | 0 | 2 |
| Fornieles | 1 | 1 | 4.76 | 11 | 0 | 0 | 0 | 0 | 22.2 | 24 | 14 | 12 | 0 | 13 | 7 |
| Kaat | 10 | 10 | 4.20 | 31 | 27 | 7 | 1 | 0 | 178.1 | 195 | 96 | 83 | 24 | 38 | 105 |
| Kralick | 1 | 4 | 3.81 | 5 | 5 | 1 | 1 | 0 | 25.2 | 28 | 16 | 11 | 2 | 8 | 13 |
| Lasher | 0 | 0 | 4.91 | 11 | 0 | 0 | 0 | 0 | 11.1 | 12 | 10 | 6 | 1 | 11 | 10 |
| Moore | 1 | 3 | 6.92 | 31 | 1 | 0 | 0 | 0 | 38.2 | 50 | 34 | 30 | 8 | 17 | 38 |
| Pascual | 21 | 9 | 2.46 | 31 | 31 | 18 | 3 | 0 | 248.1 | 205 | 76 | 68 | 21 | 81 | 202 |
| Perry | 9 | 9 | 3.74 | 35 | 25 | 5 | 1 | 0 | 168.1 | 167 | 77 | 70 | 17 | 57 | 65 |
| Pleis | 6 | 2 | 4.37 | 36 | 4 | 1 | 0 | 0 | 68.0 | 67 | 37 | 33 | 10 | 16 | 37 |
| Roggenburk | 2 | 4 | 2.16 | 36 | 2 | 0 | 0 | 4 | 50.0 | 47 | 26 | 12 | 3 | 22 | 24 |
| Roland | 4 | 1 | 2.57 | 10 | 7 | 2 | 1 | 0 | 49.0 | 32 | 17 | 14 | 4 | 27 | 34 |
| Siebler | 2 | 1 | 2.77 | 7 | 5 | 2 | 0 | 0 | 38.2 | 25 | 13 | 12 | 6 | 12 | 22 |
| Stange | 12 | 5 | 2.62 | 32 | 20 | 7 | 2 | 0 | 164.2 | 145 | 53 | 48 | 21 | 43 | 100 |
| Stigman | 15 | 15 | 3.25 | 33 | 33 | 15 | 3 | 0 | 241.0 | 210 | 90 | 87 | 32 | 81 | 193 |
| Sullivan | 0 | 1 | 5.73 | 10 | 0 | 0 | 0 | 1 | 11.0 | 15 | 7 | 7 | | 4 | 2 |
| Williams | 0 | 0 | 11.25 | 3 | 0 | 0 | 0 | 0 | 4.1 | 8 | 5 | 5 | 1 | 6 | 2 |
| TOTALS | 91 | 70 | 3.28 | 161 | | 58 | 13 | 18 | 1446.1 | 1322 | 602 | 527 | 162 | 459 | 941 |

| | | | 19 | 54 | WI | 12 2 | TATI | 511 | 55 | | | | | | |
|---|-------------|--------------|----------------------|----------------|----------------|----------------------|------------------------|--------------|--------------|----------------------|--|--|-----------------|-----------------------------------|---|
| atting: (4th in A.L.) | | | | | _ | | | | | | | | | | |
| LAYER | | AVG | G 74 | 243 | R | H | TB | 2B | 3B | HR | RBI | BB | SO 30 | SB | (|
| llen | | .214 | 149 | 243 492 | 28 | 52 141 | 80 | 8 27 | 1 | 6 | 20 86 | 33 | | 10 | |
| llison | | .287 .172 | 41 | 492 29 | 90 3 | 141 | 272 6 | | 4 | 32 0 | 8b | 92 | 99 | | |
| rrigo anks | | .000 | | | | 5 0 | | | | | | | | | |
| attey | | .272 | 131 | 405 | 33 | 110 | 165 | | | 12 | 52 | 51 | 49 | | |
| atteyethea | | 272 | 10 | 30 | 33 4 | 110. | 6 | | | 12 | 22 | 51 | 49 | | |
| etnea loomfield | | .143 | 7 | | | | | | | | ····· ' | | | ······ | |
| oswell | | .222 | / | | - | | - | | | | | | | | |
| osweii | | :444 | 4 | | | | ····· / ··· | | | | | | | ······ | |
| ailey | | | 14 | | | | | | | | | | | | |
| otter | | | | | <u>V</u> | | <u>V</u> | | | | | | | | |
| scher | | | <u>Ų</u> | 0 | <u>Ņ</u> | 0. | | <u>V</u> | <u>N</u> | 0 | 0 | 0. | 0 | ÿ. | |
| snow | | | | 0 | <u>V</u> | 0 | 0 | | | 0 | 0 | 0 | 0 | | |
| oryl | | .140 | 58 | 114 | 9 | 16 | 20 | 0 | 2 | 0 | <u>l</u> | 10 | 25 | <u>ļ</u> . | |
| rant | | .167 | 39 26 | 60 | 8 | 10 | 12 0 245 | 2 | 0 | 0 | 3 | 2 | 18 | 0 | |
| reen | | .000 | 26 | 15 | | 0 | 0 | 0 | 0 | 0 | 0 | 4 | 6 | 0 | |
| all | | .282 | 149 | 510 | 61 | 144 | 245 | 20 | 3 | 25 | 75 | 44 | 112 | 5 | |
| enry | | .122 | 22 46 | 41 83 | 4 | 5 | 14 | 1 | 1 | 23 | 5 | 2 | 17 31 | 0 | |
| at | | .169 | 46 | 83 | 11 | 14 | 24 | 1 | 0 | 3 | 11 | 11 | 31 | 0 | |
| llebrew | | .270 | 158 | 577 | 95 | 156 | 14 24 316 | 11 | 1 | 49 | 111 | 93 | 135 | 0 | |
| ndall | | .148 | 62 | 128 | 8 | 19 | 24 0 | 2 | 0 | 1 | 6 0 | 7 | 44 | 0 | |
| ippstein | | .000 | 33 | 2 103 | 0 | 0 | 0 | 0 | 0 | 1 0 3 | 0 | 1 | 1 | 0 | |
| istro | | .272 | 59 | 103 | 10 | 28 | 42 | 5 | 0 | 3 | 12 | 4 | 21 | 0 | |
| cCabe | | .158 | 14 | 19 | 1 | 3 68 | 42 3 157 | 0 | 0 | 0 23 | 2 56 | 0 27 | 8 | 0 | |
| incher | | .237 | 120 | 19 287 | 45 | 68 | 157 | 12 | 4 | 23 | 56 | 27 | 51 | Ŏ | |
| eson | | | | 0 | 0 | 0 | 0 | 0 | 0 | 0 | 0 | 0 | 0 | 0 | |
| ossek | | .000 | 2 | 1 | 1 | 0 217 | 0 374 | 0 | 0 | 0 | 0 | 0 | 0 | 0 | |
| iva | | .323 | 161 | 672 | 109 | 217 | 374 | 0 43 | 9 | 32 | 94 | 0 34 | 68 | 12 | |
| iscual | | .181 | 36 | 94 | 3 | 17 | 24 | 7 | | 0 | 8 | 8 | 9 | 0 | |
| erry | | .154 | 41 | 94 13 | 0 | 2 | 2 | | | 0 | | 0 | 4 | 0 | |
| eis | | .250 | 47 | | | ···· | | | | | 1 0 | | | ····· | |
| wer | | .222 | 19 | 4 45 | 6 | 1 10 | 1 12 | | ······ | | ······································ | ····· | 23 | | |
| ese | | .000 | 10 | | 0 | 0 | 0 | | | | 0 | | | | |
| oland | | .148 | 30 | 7 27 596 | | | | | | | Ö | 0 0 53 | | | |
| ollins | | .270 | 148 | | | 4 161 | 242 | | 10 | 12 | 68 | | 80 | ······ | |
| UIIIIS | | 2/U | 146 | | | 101 | | 25 | 10 | | 00 | | | | |
| hifflett | | .000 | 10 | 4 | 0 | 0 | 0 | <u>V</u> | <u>N</u> | 0 | 0 | 0 0 | 20 | | |
| ebler | | .155 | 9 | 71 | 3 | | 0 16 | | | | 0 | | | | |
| nyder | | 155 | 26 | | 5 | 11 | 1b | 2 | 0 | | 9 | 4 | 11 | 0 | |
| tange | | .040 | 14 32 | 25 69 | <u>l</u> | <u>.</u> . | | 0 | 0 | 0 | 2 | 5 2 | 14 | 0 | |
| tigman | | .101 | 32 | 69 | 2 | | | 2 | 0 | 0 | 0 | | 34 | 0 | |
| ersalles | | .259 | 160 | 659 | 94 | 171 | 284 | 33 | 10 | 20 | 64 | 42 | 88 | 14 | |
| ard | | .226 | 12 | 31 | 4 | 7 0 | 9 | 2 | 0 | 0 | 20 | 6. 0 | 13 | 0 | |
| hitby | | .000 | 41 | 1 | 0 | 0 | 0 | 0 | 0 | Ò | | 0 | 1 | 0 | |
| orthington | | .063 | 41 | 16 | 2 | 1 | 1 | 0 | 0 | 0 | 0 | 0 | 2 | 0 | |
| immerman | | .200 | 63 | 120 | 6 | 24 | 27 | 3 | 0 | 0 | 12 | 10 | 15 | 0 | |
| DTALS | | .252 | 163 | 5610 | 737 | 1413 | 2395 | 227 | 46 | 221 | 707 | 553 | 1019 | 46 | |
| tching: (5th in A.L.) | | | | | | | | | | | | | | | |
| AYER | W | L | ERA | G | GS | CG | SHO | SV | IP | Н | R | ER | HR | BB | |
| rigo | 7 | 4 | 3.86 | 41 | 12 | 2 | 1 | 1 | 105.1 | 97 | 48 | 45 11 | 11 | 45 12 | |
| swell | 2 | 0 | 4.30 | 4 | 4 | 0 | 0 | 0 | 23.1 | 21 | 11 | | 4 | 12 | |
| iley | 1 | 2 | 8.40 2.25 7.71 | 14 | 0 | 0 | 0 | 0 | 15.1 | 23 | 16 | 14 | 3 | 18 | |
| tter | 0 | 0 | 2.25 | 3 | 0 | 0 | 0 | 0 | 4.1 | 3 | 2 6 | 1 | 1 | 3 | |
| cher | 0 | 1 | 7.71 | 9 | 0 | 0 | 0 | 0 | 7.1 | 16 | 6 | 6 | 2 | 4 | |
| SNOW | 0 | 1 | 10.64 | 7 | 0 | 0 | 0 | 0 | 10.2 | 13 162 | 13 73 | 13 52 | 3 | 8 | |
| ant | 11 | 9 | 2.82 | 26 | 23 | 10 | 1 | 1 | 166.0 | 162 | 73 | 52 | 21 | 36 | |
| at | 17 | 11 | 3.22 | 36 | 34 | 13 | 0 | | 243.0 | 231 | 100 | 87 | 23 | 60 | |
| ppstein | 0 | 4 | 1.96 | 33 | 0 | 0 | 0 | 2 | 46.1 | 44 | 12 | 10 | 4 | 20 | |
| eson | Ö | 0 | 4.50 | 2 | | Ö | 0 | <u>-</u> | 2.0 | ·····i | ······ | ······································ | ······i | i | |
| scual | 15 | 12 | 3.30 | 36 | 36 | 14 | ·······j | | 267.1 | 245 | 121 | 98 | 30 | 98 | |
| rry | 6 | 3 | 3.46 | 42 | | 0 | | ÿ | 65.1 | 61 | 26 | 25 | 7 | | |
| ily eis | | | 3.88 | 47 | | | | j | 50.2 | 43 | 23 | 23 | 6 | 23 31 | |
| | 4 | 6 | 4.12 | 30 | 13 | | | 5 | 94.1 | 45 76 | 48 | 43 | 12 | 55 | |
| | | <u>p</u> | | | 13 | ····· [*] · | U | 4 | | /b | 46 | 45 | 12 | | |
| | 0 | <u>Z</u> | 4.50 4.91 | 10 | 0 | 0 0 | 0 | | 17.2 | 22 | 9 | 9 | | | |
| ifflett | ^ | | 441 | 9 | 0 | 0 | U | 0 | 11.0 | 10 78 | 6 | 6 | | 6 | |
| ifflett ebler | 0 | | | | | | | | | | | | | | |
| ifflett ebler ange | 3 | 6 | 4.73 | 14 | 11 | 2 | 0 | 0 | 79.2 | 78 | 45 | 42 | 13 | 19 | |
| ifflett ebler ange | | 6 15 | 4.73 4.03 | 32 | 29 | 5 | 1 | 0 | 190.0 | 160 | 94 | 85 | 31 | 19 70 | |
| ifflett ebler ange gman itby | 3 6 0 | 6 15 0 | 4.73 4.03 | 32 4 | 29 0 | Ö | 1 0 | 0 | 190.0 | 160 | 94 6 | 85 6 | 31 3 | 70 | |
| oland ifflett ebler ange igman hitby orthington | | 6 15 | 4.73 | 32 | 29 | | 1 | 0 | | 78 160 8 47 | 94 | 85 | 31 | 19 70 1 28 545 | |

| atting: (1st in A.L.) | | | | | | | | | | | | |
|--|---|--|---|--|---|--|--|--|---|---|---|-----------|
| | | 190 | 3 IW | IIV9 5 | HAID | STICS | | | | | | |
| AYER | AVG | G | AB | R H | ТВ | 2B 3 | B HR | RBI | ВВ | SO | SB | |
| en | .231 | 19 | 39 | 2 9 | | | 0 0 | 6 | 6 | 8 | 0 | |
| lison | .233 | 135 | 438 | 71 102 | 195 | | 5 23 | 78 | 73 | 114 | 10 | |
| ttey | .297 | 131 | 394 | 36 117 | 161 | 22 | 2 6 | 60 | 50 | 23 | | |
| swell | .316 | 36 | 38 | 7 12 | 14 | 0 | 1 0 | ·····i | 1 | 6 | Ó | • • • • • |
| mino | | 1 | 0 | 0 0 | 0 | 0 | 0 0 | 0 | 0 | 0 | 0 | |
| SNOW | .000 | 29 50 | 5 | 0 0 | 0 | | 0 0 | 0 | 0 | 4 | Ó | |
| ant | .155 | 50 | 97 | 13 15 | 22 | 3 | 2 0 | 8 | 7 | 27 | 0 | |
| all | .285 | 148 | 522 | 81 149 | 242 | 25 | 4 20 | 86 | 51 | 79 | 14 | |
| iat | .247 | 56 | 93 | 6 23 | 30 | 4 | 0 1 | 9 | 72 | 29 | 2 | |
| llebrew | .269 | 113 | 401 | 78 108 | 201 | 16 | 1 25 | 75 | 72 | 69 | 0 | |
| ndall | .196 | 125 | 342 | 41 67 | 99 | 12 | 1 6 | 36 | 36 | 97 | 2 | |
| ippstein | .000 | 56 23 | 8 | 0 0 | 0 | 0 | 0 0 | 0 | 1 | 3 | 0 | |
| SCO | .236 | 23 | 55 | 3 13 | 20 | 4 | 0 1 | 6 | 1 | 15 | 0 | |
| stro | .105 | 20 | 31 | 2 5 | 7 | 2 | 0 0 | 1 | 4 | 5 | 0 | |
| erritt | .136 | 20 16 | 22 | 1 3 | 3 176 | 2 0 | 0 0 | 3 | 2 | 5 14 | 0 | |
| ncher | .251 | 128 | 346 | 43 87 | 176 | 17 | 3 22 | 65 | 49 | 73 | 1 | |
| elson | .111 | 28 87 | 9 | 0 1 | 1 | | 0 0 | 0 | 0 | 5 | 0 | |
| issek | .218 | 87 | 170 | 19 37 | 52 | 9 | 0 2 | 16 | 7 | 22 | 2 | |
| iva | .321 | 149 | 576 1 | 107 185 | 283 | 40 | 5 16 | 98 | 55 | 64 | 19 | |
| scual | .200 | 27 36 41 | 60 | 7 12 | 19 | 1 | 0 2 | 8 | 2 | 8 | 0 | |
| rry | .170 | 36 | 53 | 3 9 | 12 | 1 | 1 0 | 3 | 1 | 16 | 0 | |
| eis | .000 | 41 | 7 | 0 0 | 0 | ö | Ö Ö | ō | 0 | 3 | | |
| illici | .208 | 56 | 149 | 16 31 | 38 | 5 | 1 0 | 7 | 15 | 33 | 1 | |
| ese | .286 | 14 | | 0 2 | 3 | ········i | ÔÖ. | ······· | | 2 | ·····. | |
| iggenburk | .000 | 12 | | 1 0 | | ·····ō | Ö Ö | | ······· | ······ | ······› | |
| llins | .249 | 140 | 469 | 59 117 | 156 | 22 | 1 5 | 32 | 37 | 54 | ······· | • • • • |
| vcik | .063 | 12 | 16 | 1 1 | 156 2 | 1 | ģ | 32 | | 5 | ·····- ' | • • • • |
| ebler | .000 | ····· ! 2 | 1 | 0 0 | | | 0 0 | | | ······································ | ······ | • • • • |
| | .133 | 33 | 15 | 0 2 | 3 | | 0 0 | | | | ······ | |
| gman | .133 | | 25 | | | | 0 0 | | <u>U</u> | / | ÿ | |
| Var | | 18 13 | 25 | 3 5 | 6 | | | | | <u>.</u> | 4 | |
| laender | .182 | 100 | | .14 | 4 | | | I | | Z | | |
| Idespino | .261 | 108 | 245 | 38 64 | 79 | 8 | 2 1 | 22 | 20 | 28 122 | | |
| rsalles | .273 | 160 | | 126 182 | 308 | | 2 19 | 77 | 41 | | 27 | |
| orthington | .111 | 62 | 10 | | 1 | | 0 0 | . 0 | 2 | 4 | 0 | |
| nmerman | .214 | 83 | 154 | 8 33 | 39 | 1 | 1 1 | 11 | 12 | 23 | 0 | |
| TALS | .254 | 162 | 5488 7 | 774 1396 | 2187 | 257 4 | 2 150 | 711 | 554 | 969 | 92 | |
| tching: (3rd in A.L.) | | | | | | | | | | | | |
| AYER | W L | ERA | G | GS CG | SHO | SV I | Р Н | R | ER | HR | ВВ | |
| | | | | | | | | | ER | | | |
| swell | 65 0 0 | 3.40 | 27 | .12 | 0 | 0 106 | | 43 | 40 0 | 20 | 46 | |
| mino | | 0.00 | 1 | 0 | | 0 1 | .0 | 0 29 | | 0 7 | 0 | |
| snow | 3 3 | 4.40 | | 0 0 | | 1 46 | | Z9 | 23 | | 25 | |
| ant | | 3.30 | 41 | 39 14 | 6 | 0 270 | | 107 | 99 | 34 | 61 | |
| at | 1811 | 2.83 | 45 | 42 7 | Z | 2 264 | | 121 | 83 | 25 | 63 | |
| ppstein | 9 3 | 2.25 | 56 | 0 0 | | 3 76 | 1 59 | 22 | 19 | 8 | 31 | |
| erritt | 54 | 3.16 | 16 28 | . 9 1 | 0 | | | 29 29 | 27 | 11 | 20 | |
| elson | 0 4 | 4.09 | 28 | 3 0 | 0 | 3 54 | | Z9 | 25 | | 23 | |
| ascual | 9 3 | 3.35 | 27 | 27 5 | | 0 156 | | 67 | 58 | 12 | 63 | |
| rry | 12 7 | 2.63 | 36 | 19 4 | 22 | 0 167 | | 57 20 | 49 | 18 | 47 | |
| eis | 4 4 | 3.00 | 41 | | 0 | | .1 49 | 20 | 17 | | 27 | |
| oggenburk | 1 0 | 3.43 | 12 | . 0 0 | 0 | 0 21 | | 10 | 8 | 1 | 12 | |
| ebler | 0 0 | 4.20 | 7 33 | . 1 0 | 0 | 0 15 | | | | | | |
| | | | | | | | .0 11 | | 7 | 2 | 11 | |
| igman | 4 2 | 4.37 | 33 | . 8 0 | Ö | 4 70 | .0 59 | 34 | 7 | 14 | 33 | |
| orthington | 10 7 | 4.37 2.14 | 62 | 0 0 | Ö | 4 70 14 80 | .0 59 .1 57 | 34 25 | 19 | 14 4 | 33 41 | |
| rthington | 4 2 10 7 102 60 | 4.37 | 62 162 | | Ö | 4 70 | .0 59 .1 57 | 34 | 7 34 19 508 | 14 | 33 | |
| rthington | 10 7 | 4.37 2.14 3.14 | 62 162 | 0 0 32 | 0 0 12 | 4 70 14 80 31 1457 | .0 59 .1 57 | 34 25 | 19 | 14 4 | 33 41 | |
| orthington TALS | 10 7 | 4.37 2.14 3.14 | 62 162 | 0 0 32 | Ö | 4 70 14 80 31 1457 | .0 59 .1 57 | 34 25 | 19 | 14 4 | 33 41 | |
| atting: (3rd in A.L.) | 10 7 102 60 | 4.37 2.14 3.14 | 62 162 6 TW | 0 0 32 'INS S | 0 12 STATI | 4 70 14 80 31 1457 STICS | .0 59 1 57 .1 1278 | 34 25 600 | 19 508 | 14 4 166 | 33 41 503 | |
| rthington TALS atting: (3rd in A.L.) AYER | 10 7 102 60 | 4.37 2.14 3.14 196 | 62 162 6 TW | 0 0 32 'INS S | 0 12 STATI | 4 70 14 80 31 1457 STICS | 0 59 1 57 1 1278 | 34 25 600 RBI | 19 508 BB | 14 4 166 | 33 41 | |
| atting: (3rd in A.L.) AYER en | 10 7 102 60 AVG .238 | 4.37 2.14 3.14 196 | 62 162 6 TW AB 319 | 0 0 32 7 INS S R H 34 76 | 0 0 12 STATI : | 4 70 14 80 31 1457 STICS 2B 3 18 | 0 59 1 57 1 1278 B HR 1 5 | 34 25 600 RBI 30 | 19 508 BB 26 | 14 4 166 S0 40 | 33 41 503 | |
| atting: (3rd in A.L.) AYER en | 10 7 102 60 AVG .238 .220 | 4.37 2.14 3.14 196 | 62 162 6 TW AB 319 168 | 0 0 32 VINS S R H 34 76 34 37 | 0 0 12 STATI 111 111 69 | 4 70 14 80 31 1457 STICS | 0 59 1 57 1 1278 B HR 1 5 1 8 | 34 25 600 RBI 30 19 | 19 508 BB 26 30 | 14 4 166 \$0 40 34 | 33 41 503 SB 2 6 | |
| atting: (3rd in A.L.) AYER en ison | 10 7 102 60 AVG 238 220 255 | 4.37 2.14 3.14 196 6 101 70 115 | 62 162 6 TW 319 168 364 | 0 0 32 INS S R H 34 76 34 37 30 93 | 0 0 12 STATI : TB 111 69 119 | 4 70 14 80 31 1457. STICS 2B 3 18 6 | 0 59 1 57 1 1278 B HR 1 5 1 8 1 4 | 34 25 600 RBI 30 19 34 | 19 508 BB 26 30 43 | 14 4 166 \$0 40 34 30 | 33. 41 503 SB 2. 6. 4 | |
| atting: (3rd in A.L.) AVER en issen itter wwell | 10 7 102 60 AVG 238 220 255 143 | 4.37 2.14 3.14 196 | 62 162 6 TW 319 168 364 63 | 0 0 32 7 1NS S R H 34 76 34 37 30 93 4 9 | 0 0 12 TATIS TB 111 69 119 10 | 4 70 14 80 31 1457 STICS 2B 3 18 6 | 0 59 1 57 1 1278 B HR 1 5 1 8 1 4 0 0 | 34 25 600 RBI 30 19 34 3 | 19 508 BB 26 30 | 14 4 166 80 40 34 30 18 | 33 41 503 SB 2 6 | |
| atting: (3rd in A.L.) AYER en sson tittey swell mino | 10 7 102 60 AVG 238 220 255 143 0000 | 4.37 2.14 3.14 196 6 101 70 115 32 35 | 62 162 6 TW 319 168 364 | 0 0 32 INS S R H 34 76 34 37 30 93 | 0 0 12 TATIS TB 111 69 119 10 | 4 70 14 80 31 1457 STICS 2B 3 18 6 12 1 | 0 59 1 57 1 1278 B HR 1 5 1 8 1 8 1 4 0 0 | 34 25 600 RBI 30 19 34 | 19 508 8B 26 30 43 0 | \$0 40 34 30 18 | 33. 41 503 SB 2. 6. 4 | |
| atting: (3rd in A.L.) AYER en ison ison wwel | 10 7 102 60 AVG 238 220 255 143 000 1.000 | 4.37 2.14 3.14 196 6 101 70 115 32 35 | 62 162 6 TW AB 319 168 364 63 6 | 0 0 32 VINS S R H 34 76 34 37 30 93 4 9 0 0 0 1 | 0 0 12 STATI : TB 111 69 119 10 | 4 70 14 80 31 1457 STICS 2B 3 18 6 12 12 1 | 0 59 1 57 1 1278 B HR 1 5 1 8 1 4 0 0 0 0 0 0 | 34 25 600 RBI 30 19 34 3 3 0 | 19 508 BB 26 30 43 | \$0 40 40 34 30 18 4 0 | 33. 41 503 SB 2. 6. 4 | |
| atting: (3rd in A.L.) AYER en. 1990 ttty swell minio ark | 10 7 102 60 AVG 238 220 255 143 0000 1,000 | 4.37 2.14 3.14 196 6 101 70 115 32 35 5 5 | 62 162 6 TW AB 319 168 364 63 6 1 | 0 0 32 71NS S R H 34 76 34 37 30 93 4 9 0 0 0 | TB 111 69 10 0 0 0 0 0 0 0 0 0 0 0 0 0 0 0 0 0 0 | 4 70 14 80 31 1457 STICS 2B 3 18 6 12 1 | 0 59 1 57 1 1278 B HR 1 5 1 8 1 4 0 0 0 0 0 0 | RBI 30. 19 34. 3 30. 19 34. 3 0. 0 | 19 508 8B 26 30 43 1 0 3 | \$0 40 34 34 30 10 40 23 | 33. 41 503 SB 2. 6. 4 | |
| atting: (3rd in A.L.) AYER en en ison ttey, swell ink ark | 10 7 102 60 AVG 238 220 255 143 000 1000 192 239 | 4.37 2.14 3.14 196 6 101 70 115 32 35 5 5 120 | 62 162 6 TW AB 319 168 364 63 6 1 78 356 | 0 0 32 VINS S R H 34 76 34 37 30 93 4 99 0 0 0 1 1 1 5 15 5 2 85 | 0 0 12 TATIS TB 111 69 119 10 0 1 20 | 4 70 14 80 31 1457 STICS 2B 3 18 6 12 12 1 | 0 59 1 57 1 1278 B HR 1 5 1 8 1 4 0 0 0 0 0 0 0 0 0 0 4 20 | 34 25 600 RBI 30 19 34 3 3 0 | 19 508 8B 26 30 43 0 | \$0 40 34 34 18 4 4 23 66 | 33. 41 503 SB 2. 6. 4 | |
| atting: (3rd in A.L.) ATER en | 10 7 102 60 AVG 238 220 225 245 143 000 1,000 1,000 192 239 195 | 4.37 2.14 3.14 196 6 101 70 115 32 35 5 5 120 | 62 162 6 TW AB 319 168 364 63 6 1 | 0 0 32 INS S R H 34 76 34 37 30 93 4 9 0 0 0 1 1 1 5 15 52 85 12 23 | 0 0 12 5TATI 111 69 119 10 0 1 10 20 160 33 | 4 70 14 80 31 1457 STICS 2B 3 18 6 12 1 0 0 5 7 7 | B HR 1 57 1 1278 B HR 1 5 1 8 1 4 0 0 0 0 0 0 0 0 0 0 0 0 0 0 0 0 0 0 | 34 25 600 881 30 19 34 3 3 0 1 1 1 1 47 13 | 19 508 BB 26 30 43 0 1 0 3 3 3 3 5 | \$0 40 34 4 0 0 233 666 41 | 33. 41 503 SB 2. 6. 4 | |
| rthington ATER ATER en sison tiev well mino rick ant ii | 10 7 102 60 AVG 238 220 255 143 000 1000 192 239 | 4.37 2.14 3.14 196 6 101 70 70 115 32 35 5 5 120 47 | 62 162 6 TW AB 319 168 364 63 6 1 78 356 | 0 0 32 INS S R H 34 76 34 36 37 30 93 4 9 0 0 0 1 1 1 5 15 52 85 12 23 0 0 0 | TB 111 69 119 10 160 160 33 0 | 4 70 14 80 31 1457 STICS 2B 3 18 6 12 12 1 | B HR 1 5 1 8 1 4 4 0 0 0 0 0 0 0 4 20 0 0 0 0 0 0 0 0 | 34 25 600 881 830 19 34 3 3 1 10 47 13 6 | 19 508 88 26 30 43 0 1 0 3 33 33 5 0 | \$0 40 34 30 18 4 4 0 23 66 41 0 | 33. 41 503 SB 2. 6. 4 | |
| atting: (3rd in A.L.) AYER en ison ttey swell minino srx. att | 10 7 102 60 AVG 238 220 225 245 143 000 1,000 1,000 192 239 195 | 4.37 2.14 3.14 196 6 101 70 70 115 32 35 5 5 120 47 | 62 162 6 TW 319 168 364 63 6 1 78 356 118 118 | 0 0 32 INS S R H 34 76 34 36 37 30 93 4 9 0 0 0 1 1 1 5 15 52 85 12 23 0 0 0 | TB 111 69 119 10 160 160 33 0 | 4 70 14 80 31 1457 STICS 2B 3 18 6 12 1 0 0 5 7 7 | B HR 1 5 1 8 1 4 4 0 0 0 0 0 0 0 4 20 0 0 0 0 0 0 0 0 | 34 25 600 881 830 19 34 3 3 1 10 47 13 6 | 19 508 88 26 30 43 0 1 0 3 33 33 5 0 | \$0 40 34 30 18 4 4 0 23 66 41 0 | 33. 41 503 SB 2. 6. 4 | |
| atting: (3rd in A.L.) AVER en sson titey titey titey tite tite tite tite t | 10 7 102 60 AVG 238 220 255 143 000 1,000 1,000 1,000 1,000 1,000 239 195 000 229 239 239 239 239 239 239 240 250 250 250 250 250 250 250 250 250 25 | 4.37 2.14 3.14 196 6 101 70 115 32 35 5 5 120 47 3 3 162 | 62 162 6 TW 319 168 3364 63 64 6 1 1 78 356 118 118 1569 | 0 0 32 INS S R H 34 76 34 37 30 93 4 97 0 0 0 1 1 1 5 5 5 5 2 85 12 23 0 0 0 89 160 | 0 0 12 STATI : 18 111 119 10 0 0 1 160 160 33 0 308 | 4 70 14 80 31 1457. STICS 2B 3 18 6 6 12 12 1 1 0 0 0 5 5 7 7 7 2 2 0 0 27 | B HR 1 8 1 8 1 4 0 0 0 0 0 0 0 0 4 2 0 0 0 1 2 2 0 0 0 1 3 39 0 1 3 39 0 1 3 39 | 34 25 600 881 30 19 34 3 3 0 1 10 47 13 0 0 110 | 19 508 BB 26 30 43 0 0 3 3 33 5 0 103 | \$0 40 34 30 18 4 4 0 23 66 41 0 98 | 33. 41 503 SB 2. 6. 4 | |
| atting: (3rd in A.L.) AYER en sson titey swell mino ark ant il et titel lier lebrew popstein | 10 7 102 60 AVG 238 220 255 143 000 1000 192 239 195 000 000 281 000 | 4,37 2,14 3,14 196 6 101 70 115 32 35 5 5 5 120 47 47 3 162 26 | 62 162 6 TW 319 168 3364 63 63 6 1 78 356 1118 1569 | 0 0 32 INS S R H 34 76 34 37 330 93 30 93 31 55 15 55 15 52 85 12 23 0 0 0 89 160 0 0 0 0 | 0 0 12 12 18 111 111 10 69 119 10 10 10 10 10 10 10 10 10 10 10 10 10 | 4 70 14 80 31 1457 STICS 28 3 18 6 12 1 0 0 0 5 7 7 2 0 | 0 59 1 57 1 1278 B HR 1 5 1 8 1 4 0 0 0 0 0 0 0 0 4 20 1 20 1 20 1 39 | RBI 30. 19 34 10 10 10 10 10 10 10 10 10 10 10 10 10 | 19 508 88 26 30 43 0 1 0 3 33 33 5 0 | \$0 40 40 34 4 4 4 00 66 41 0 66 41 0 98 3 3 | 33. 41 503 SB 2. 6. 4 | |
| thington TALS VECR PI Son Lity WER PI Son Lity Well Lity Well Lity Lity Lity Lity Lity Lity Lity Lity | 10 7 102 60 AVG 238 220 255 143 000 1,000 1,000 1,000 1,000 1,000 1,000 239 1,000 239 239 239 239 239 239 239 239 239 239 | 4,37 2,14 3,14 196 6 101 70 115 32 35 5 5 35 120 47 3 162 26 5 5 | 62 162 6 TW 319 319 168 364 63 6 1 78 356 1118 1 569 3 3 3 3 | 0 0 32 INS S R H 34 76 34 37 30 93 4 99 0 0 0 1 1 1 1 5 15 52 85 12 23 0 0 89 160 89 160 0 0 11 35 | 0 0 12 12 18 111 69 119 10 0 0 0 0 33 30 0 0 | 4 70 14 80 31 1457 STICS 28 3 18 6 12 1 0 0 7 7 2 2 0 27 0 5 | B HR 1 57 1 1278 B HR 1 57 1 8 1 4 0 0 0 0 0 0 0 0 0 0 1 20 1 20 1 20 0 0 0 0 0 0 0 0 0 0 0 0 0 0 0 0 0 0 | 34 25 600 881 30 19 34 3 3 0 1 10 47 13 0 0 110 | 19 508 88 26 30 43 0 0 3 3 5 0 0 10 10 10 10 10 10 10 10 | 14 4 166 34 30 18 4 0 23 66 66 41 0 98 33 33 | 33. 41 503 SB 2. 6. 4 | |
| thington TALS VER en | 10 7 102 60 AVG 238 220 225 255 143 000 192 239 195 000 281 000 281 000 222 222 | 4,37 2,14 3,14 196 6 101 70 115 32 35 5 5 35 120 47 3 162 26 57 | 62 162 6 TW AB 319 1168 364 63 63 6 1 1 1 1 1 1 1 1 1 1 1 1 1 1 1 1 | 0 0 32 INS S R H 34 76 34 37 30 93 4 9 0 0 0 1 1 1 5 5 15 5 2 85 12 23 0 0 0 0 0 0 1 1 3 35 2 34 | 0 0 112 3 TATI 18 111 69 119 0 1 10 0 1 10 10 10 10 10 10 10 10 10 1 | 4 70 14 88 31 1457 STICS 2B 3 18 6 6 12 1 1 1 1 1 1 1 1 1 1 1 1 1 1 1 1 | B HR 1 5- 1 8- 1 8- 1 4- 0 0 0 0 0 0 0 0 0 0 0 1 22 0 0 0 0 0 0 0 0 0 0 0 0 0 0 0 0 0 0 | RBI 30 19 34 3 3 3 0 0 110 47 13 1 10 0 0 110 110 110 110 110 1110 1 | 19 508 88 26 30 43 0 1 0 3 3 3 3 0 1 0 1 0 1 0 1 0 1 0 1 0 1 0 1 0 1 0 1 0 0 0 0 0 0 0 0 0 0 0 0 0 | \$0 40 34 4 18 4 4 4 66 41 10 98 33 30 30 30 30 30 31 30 31 31 31 31 31 31 31 31 31 31 31 31 31 | 33. 41 503 SB 2. 6. 4 | |
| thington TALS VECR PI Son Itely Well Itel Itel Itel Itel Itel Itel Itel I | 10 7 102 60 AVE 238 220 255 143 000 1,000 1,000 239 195 000 281 000 222 103 222 | 4,37 2,14 3,14 196 6 101 70 115 32 35 5 5 35 120 47 3 162 26 5 5 | 62 162 6 TW AB 319 168 364 63 63 63 78 356 11 11 569 3 3 158 39 4 431 | 0 0 32 INS S R H 34 76 34 37 30 93 4 99 0 0 0 1 1 1 1 5 15 52 85 12 23 0 0 89 160 89 160 0 0 11 35 | 0 0 112 3 TATI 18 111 69 119 0 1 10 0 1 10 10 10 10 10 10 10 10 10 1 | 4 70 14 80 31 1457 STICS 28 3 18 6 6 12 1 0 0 0 5 7 7 2 2 0 2 7 0 27 0 5 1 | B HR 1 5 1 8 1 4 8 1 4 20 1 2 0 0 0 0 4 20 1 3 39 0 0 0 0 0 0 0 0 0 0 0 0 0 0 0 0 0 | RBI 30. 19 34 10 10 10 10 10 10 10 10 10 10 10 10 10 | 19 508 88 26 30 43 0 0 3 3 5 0 0 10 10 10 10 10 10 10 10 | \$0 40 34 30 40 31 31 31 4 4 0 98 98 33 31 31 66 66 66 66 68 | 33. 41 503 SB 2. 6. 4 | |
| thington TALS VYER en | 10 7 102 60 AVG 238 220 255 143 000 192 239 195 000 281 000 281 000 282 103 000 282 103 000 292 202 202 202 202 203 000 203 203 203 20 | 4,37 2,14 3,14 196 6 101 70 70 115 32 35 5 5 35 120 47 3 162 265 57 31 139 3 | 62 162 6 TW AB 319 168 364 63 6 6 1 7 8 356 118 18 158 39 39 431 5 | 0 0 32 INS S R H 34 76 34 37 30 93 4 96 0 0 0 1 1 1 5 15 5 2 85 12 23 0 0 0 0 0 1 1 35 12 23 1 35 1 25 1 25 1 25 1 25 1 25 1 25 1 35 1 35 1 35 1 35 1 1 1 | 0 0 0 12 3TATI: 18 111 69 119 10 0 0 160 160 306 0 46 5 5 | 4 70 14 80 31 1457 STICS 28 3 18 6 12 7 0 0 0 0 0 0 0 0 0 0 0 0 0 0 0 0 0 0 0 | B HR 1 55 1 88 1 40 0 0 0 0 0 0 0 0 1 22 0 0 0 1 39 0 0 0 0 0 0 1 39 0 0 0 0 1 39 0 0 0 0 0 0 1 39 0 0 0 0 0 0 0 0 0 0 0 0 0 0 0 0 0 0 0 | RBI 30 19 34 3 3 3 0 0 110 47 13 1 10 0 0 110 110 110 110 110 1110 1 | 19 508 88 26 30 43 0 1 0 3 3 3 3 0 1 0 1 0 1 0 1 0 1 0 1 0 1 0 1 0 1 0 1 0 0 0 0 0 0 0 0 0 0 0 0 0 | \$0 40 40 30 30 30 30 30 41 41 0 98 33 31 16 66 | \$\frac{\$33}{41}\$ \$\frac{\$503}{\$}\$ \$\$ \$\frac{\$58}{\$}\$ \$\frac{2}{6}\$ \$\frac{6}{4}\$ \$\frac{4}{0}\$ \$\text{0}\$ \$\te | |
| thington ALS tting: (3rd in A.L.) VER on son ttey well inino rk int i. | 10 7 102 60 AV6 228 220 225 143 000 192 239 195 000 222 103 222 103 200 222 200 225 281 281 292 293 293 294 281 295 295 295 296 297 297 297 298 298 298 298 298 298 298 298 298 298 | 4,37 2,14 3,14 196 6 101 70 70 115 32 32 35 5 5 5 120 47 3 162 26 57 31 139 3 3 139 3 149 4 7 15 15 15 16 17 16 17 16 17 18 18 18 18 18 18 18 18 18 18 18 18 18 | 62 162 6 TW 319 168 364 63 63 6 118 356 118 356 118 356 356 356 356 356 356 356 356 356 356 | 0 0 32 INS S R H 34 76 334 36 34 36 30 93 4 99 0 0 0 0 1 1 1 1 5 15 5 12 2 23 0 0 0 89 11 35 12 23 11 35 12 23 11 35 11 15 15 55 | TB 111 119 119 110 0 1 160 160 0 0 0 0 0 0 0 0 180 180 118 119 119 119 119 119 119 119 119 119 | 4 70 14 80 31 1457 STICS 28 3 18 6 6 12 1 0 0 0 5 7 7 2 2 0 0 5 5 1 1 1 30 0 0 0 0 0 0 0 0 0 0 0 0 | B HR 1 57 1 1278 B HR 1 57 1 9 0 0 0 0 0 0 0 0 0 0 0 0 0 0 0 0 0 0 | RBI 30 19 34 47 110 0 0 13 1 1 62 0 7 7 | 19 508 BB 26 30 1 0 0 3 3 5 0 1 0 4 4 5 6 7 | \$0 \$0 \$0 \$0 \$0 \$0 \$0 \$0 \$0 \$0 \$0 \$0 \$0 \$ | \$\frac{\$33}{41}\$ \$\frac{\$503}{503}\$ \$\frac{\$58}{2}\$ \$\frac{6}{6}\$ \$\frac{4}{4}\$ \$\frac{0}{0}\$ \$\fra | |
| thington TALS VER en | 10 7 102 60 AV6 228 220 225 143 000 192 239 195 000 222 103 222 103 200 222 200 225 281 281 292 293 293 294 281 295 295 295 296 297 297 297 298 298 298 298 298 298 298 298 298 298 | 4.37 2.14 3.14 196 6 101 70 70 115 32 35 5 5 35 162 26 6 77 47 3 162 26 5 77 3 162 26 3 3 4 4 3 4 4 4 4 4 4 5 5 7 7 8 7 8 7 8 7 8 7 8 7 8 7 8 7 8 7 | 62 162 6 TW AB 319 168 394 63 6 1 78 356 118 118 158 399 391 391 391 395 395 395 395 395 395 395 395 | 0 0 32 INS S R H 34 76 34 37 30 93 4 96 0 0 0 1 1 1 5 15 52 886 12 23 0 0 0 1 1 1 1 1 5 12 52 33 0 0 0 1 1 1 5 15 52 35 12 23 0 0 0 1 1 1 1 1 5 2 52 12 23 0 | 0 0 0 12 3TATI: 18 111 69 119 10 0 0 20 160 160 33 33 33 0 46 45 45 45 180 180 180 180 180 180 180 180 180 180 | 4 70 14 80 31 1457 STICS 28 3 18 6 17 1 1 0 0 0 0 0 0 0 0 0 0 0 0 0 0 0 0 0 | 0 59 1 1 57 1 1278 B HR 1 5 1 8 1 8 1 4 0 0 0 0 0 0 0 0 0 0 0 0 0 0 0 0 0 0 | 34 25 600 RBI 30 19 34 34 10 10 10 110 110 13 13 15 62 0 7 | 19 508 BB 26 30 43 0 1 0 3 3 3 3 5 0 1 0 7 4 5 0 0 7 1 0 0 1 0 0 0 0 0 0 0 0 0 0 0 0 0 | \$\begin{array}{cccccccccccccccccccccccccccccccccccc | \$\frac{\$33}{41}\$ \$\frac{\$503}{\$503}\$ \$\frac{\$58}{\$6}\$ \$\frac{\$6}{44}\$ \$\frac{\$4}{0}\$ \$\frac{\$0}{0}\$ \$\frac{\$0} | |
| thington TALS Itting: (3rd in A.L.) NYER en son ttey wwell inino irk ant il et eter eterev postein coo rritt cor terwald on ssek | 10 7 102 60 AVE 238 220 255 143 000 1,000 1,000 229 239 000 2281 000 2281 000 2222 103 2251 200 2660 | 4,37 2,14 3,14 196 6 101,70 115,32 35,35 5,35 120,47 47,47 1,139 3,31 1,139 3,31 1,139 3,31 1,139 3,41 4,41 1,51 | 62 162 6 TW AB 319 168 394 63 63 6 1 78 356 1118 118 118 158 39 431 559 96 0 0 | 0 0 32 INS S R H 34 76 34 37 330 93 4 99 0 0 0 1 1 1 1 1 5 52 85 12 23 0 0 0 0 0 11 35 12 24 53 108 5 10 1 1 5 5 5 2 85 0 0 0 0 0 0 0 0 0 0 11 5 5 5 2 85 0 0 0 0 0 0 11 5 5 5 2 85 0 0 0 0 0 0 11 5 5 5 2 85 0 0 0 0 0 0 11 5 5 5 2 85 0 0 0 0 0 0 11 5 5 5 5 5 85 0 | 0 0 12 3 TATI: 111 111 110 69 119 10 0 0 1 1 20 306 306 46 5 5 5 180 180 180 180 180 180 180 180 180 180 | 4 70 14 80 31 1457 STICS 28 3 18 6 12 1 0 0 5 7 7 27 0 0 27 30 0 0 2 0 30 30 | 0 59 1 1 57 1 1278 B HR 1 57 1 8 1 4 0 0 0 0 0 0 0 0 0 0 0 0 0 0 0 0 0 0 | RBI 300 199 30 0 199 34 34 10 10 10 10 10 10 10 10 10 10 10 10 10 | 19 508 88 26 30 43 0 1 0 3 3 3 3 3 0 1 0 1 0 1 0 0 0 0 0 0 0 0 0 0 0 0 0 | \$0 40 34 30 31 30 31 30 40 00 98 31 31 16 66 68 68 00 00 72 | \$\frac{33}{41}\$ \$503\$ \$\frac{58}{2}\$ \$6. \$0. | |
| thington TALS VER en son ttey well wind rk titing il at tel er eberew posterin coco roritt coco rorit | 10 7 102 60 AVG 238 220 225 245 143 000 1.000 1.000 232 239 105 200 222 239 200 2260 260 307 | 4,37, 2,14 3,14 196 6 101 70 71 115 32 35 5 120 47 3 3 162 266 57 31 139 3 51 4 4 159 3 5 1 | 62 162 6 TW AB 319 168 39 63 63 61 11 78 33 356 118 118 158 39 39 431 431 569 662 766 766 776 776 776 776 776 | 0 0 32 INS S R H 34 76 34 34 76 30 93 4 93 1 1 1 5 15 52 85 12 23 0 0 0 0 89 160 0 0 11 1 35 12 52 85 12 23 10 99 99 191 | 0 0 12 3 T A T I: 111. 69. 119. 100. 20. 20. 33. 306. 446. 55. 180. 180. 180. 180. 29. 0. 312. | 4 70 14 80 31 1457 STICS 28 3 18 6 12 1 1 0 0 0 5 5 7 7 7 7 1 0 0 0 27 0 0 30 0 0 32 | .0 59 1 1 57 1 1278 B HR 1 5 1 8 1 8 1 4 0 0 0 0 0 0 0 0 0 0 0 0 0 0 0 0 0 0 | 34 25 600 RBI 30 19 34 34 10 10 10 110 110 13 13 15 62 0 7 | 19 508 8B 266 30 43 0 0 3 3 3 3 5 0 103 0 0 103 0 0 103 0 0 0 0 0 0 0 0 0 0 0 0 0 | \$0 40 40 34 30 18 18 41 0 0 0 98 33 31 16 66 68 0 72 1 | \$\frac{33}{503}\$ \$\frac{41}{503}\$ \$\frac{5}{503}\$ \$\frac{5}{503}\$ \$\frac{2}{503}\$ \$\frac{6}{50}\$ \$\frac{4}{50}\$ \$\frac{0}{50}\$ | |
| thington ALS tting: (3rd in A.L.) VER on son ttey well inin or, in ttin ttin tri tri tri tri tr | 10 7 102 60 AVG 238 220 255 143 000 1 000 291 292 293 295 200 200 201 200 201 200 201 200 201 200 201 200 201 200 201 200 200 | 4,37, 2,14 3,14 196 6 101 70 71 115 32 35 5 120 47 3 3 162 266 57 31 139 3 51 4 4 159 3 5 1 | 62 162 6 TW AB 319 168 3364 63 6 1 78 3566 118 158 3 3 3 3 4 3 158 9 6 0 0 0 0 0 0 0 0 0 0 0 0 0 0 0 | 0 0 32 INS E R H 34 76 34 37 34 39 4 9 0 0 0 1 1 1 1 5 52 85 12 23 0 0 0 0 11 35 15 52 85 16 0 0 0 11 35 2 4 4 53 108 89 160 0 0 0 0 11 55 5 52 85 6 0 0 0 0 11 35 6 0 0 0 11 35 6 0 0 0 11 35 7 0 0 0 0 11 | 0 0 12 3 T A T I: 111. 69. 119. 100. 20. 20. 33. 306. 446. 55. 180. 180. 180. 180. 29. 0. 312. | 4 70 14 80 31 1457 STICS 2B 3 18 6 12 1 0 0 0 5 7 7 2 0 0 27 0 0 5 1 1 30 0 0 2 0 1 32 0 1 | B HR 1 55 1 8 1 0 0 0 0 0 0 0 0 0 0 0 0 0 0 0 0 0 | RBI 300 199 30 0 199 34 34 10 10 10 10 10 10 10 10 10 10 10 10 10 | 19 508 88 26 30 43 0 1 0 3 3 3 3 3 0 1 0 1 0 1 0 0 0 0 0 0 0 0 0 0 0 0 0 | \$0 40 40 34 34 30 30 0 0 18 4 0 0 30 66 66 41 16 8 8 8 9 9 9 9 9 9 9 9 9 9 9 9 9 9 9 9 | \$88 2 6 6 4 9 0 0 0 0 0 0 0 0 0 0 0 0 0 0 0 0 0 0 | |
| thington ALS VER P. Son Itting: (3rd in A.L.) VER P. Son Ittity Ittity | 10 7 102 60 AVG 238 220 225 245 143 000 1.000 1.000 232 239 105 200 222 239 200 2260 260 307 | 4,37,214 3.14 196 6 101 70 115 32 35 55 35 120 47 47 31 162 26 57 31 139 31 51 44 33 33 33 | 62 162 6 TW AB 319 158 364 63 63 64 78 78 356 11 158 158 158 158 158 158 158 | 0 0 32 INS S R H 34 76 34 37 34 37 30 93 0 0 0 1 1 1 5 5 15 5 25 85 12 23 0 0 0 0 11 25 12 53 0 | 0 0 0 12 3 TATI: 18 111 119 10 0 10 10 10 10 10 10 10 10 10 10 10 1 | 4 70 14 80 31 1457 STICS 28 3 18 6 12 1 1 0 0 0 5 5 7 7 7 0 0 0 1 1 30 0 2 0 0 0 1 4 | 0 59 1 57 1 1278 8 HR 1 5, 1 8, 1 8, 1 0 0, 0 0, 0 0, 0 0, 0 0, 0 0, 0 0, 0 | RBI 30 19 34 3 3 0 10 10 10 10 10 10 10 10 10 10 10 10 1 | 19 508 BB 26 30 43 0 0 3 3 3 3 5 0 0 7 4 4 4 0 0 4 4 0 0 0 1 1 0 0 0 0 0 0 0 0 0 0 0 0 0 | \$0 0 40 40 40 40 40 40 40 40 40 40 40 40 | \$\frac{\sqrt{8}}{\sqrt{9}}\$\$ \$\frac{\sqrt{8}}{\sqrt{9}}\$\$ \$\frac{2}{\sqrt{9}}\$\$ \$\frac{2}{\sqrt{9}}\$\$ \$\frac{2}{\sqrt{9}}\$\$ \$\frac{4}{\sqrt{9}}\$\$ \$\frac{0}{\sqrt{9}}\$\$ \$0 | |
| thington TALS VYER en | 10 7 102 60 AVG 238 220 255 143 000 1000 1000 201 202 203 200 200 200 201 200 200 201 200 200 201 200 200 | 4.37 2.14 3.14 196 6 101 701 115 32 35 5 5 35 120 47 31 126 57 31 139 31 139 31 139 31 139 31 31 31 32 35 35 35 35 35 35 35 35 35 35 35 35 35 | 62 162 6 TW AB 319 168 3364 63 6 1 78 356 111 569 3 3 3 3 3 3 4 3 5 6 6 1 7 8 6 9 9 9 9 9 9 9 9 9 9 9 9 9 | 0 0 32 INS E R H 34 76 34 37 34 39 30 93 4 9 0 0 0 1 1 1 1 5 525 85 12 23 16 0 89 160 11 35 22 4 4 53 108 15 55 25 25 26 0 0 0 0 11 35 27 10 0 0 0 11 35 28 10 0 0 0 11 35 38 89 60 0 0 11 35 38 80 60 0 0 11 35 38 80 60 0 0 11 35 38 80 60 0 0 11 35 38 80 60 0 0 11 35 38 80 60 0 | 0 0 0 12 3TATI: 111 111 119 119 10 0 1 1 20 0 330 46 46 180 180 180 180 180 180 180 180 180 180 | 4 70 14 80 31 1457 STICS 2B 3 18 6 6 12 1 0 0 0 5 7 7 2 0 0 0 5 1 1 0 30 0 2 0 1 1 4 0 0 | B HR 1 55 1 8 1 0 0 0 0 0 0 0 0 0 0 0 0 0 0 0 0 0 | RBI 300 19 34 4 55 600 10 10 10 10 10 10 10 10 10 10 10 10 1 | 19 508 8B 266 30 43 0 0 3 3 3 3 5 0 103 0 0 103 0 0 103 0 0 0 0 0 0 0 0 0 0 0 0 0 | \$\frac{14}{4}\$ \$\frac{4}{166}\$ \$\frac{50}{60}\$ \$40 \$40 \$34 \$44 \$40 \$98 \$33 \$166 \$68 \$68 \$30 \$00 \$77 \$77 \$78 \$88 \$00 | \$\frac{33}{41}\$ \$\frac{1}{503}\$ \$\frac{50}{503}\$ \$\frac{5}{6}\$ \$\frac{6}{6}\$ \$\frac{6}{0}\$ \$\frac{0}{0}\$ \$ | |
| atting: (3rd in A.L.) AVER en en sison tiey swell ining it | 10 7 102 60 AVG 238 220 255 143 000 1 000 291 292 293 295 200 200 201 200 201 200 201 200 201 200 201 200 201 200 201 200 200 | 4,37, 2,14 3,14 196 6 101 70 115 32 35 5 5 5 5 5 5 5 5 120 26 6 7 115 3 162 26 6 159 3 3 162 3 3 3 3 3 8 8 8 3 | 62 162 6 TW AB 319 168 364 63 6 6 78 356 118 11 138 369 331 158 394 431 158 395 60 60 60 60 60 60 60 60 60 60 | 0 0 32 INS S R H 34 76 34 76 34 97 00 0 0 15 15 55 52 85 12 23 0 0 0 0 11 1 35 52 85 12 23 0 0 0 0 0 0 0 0 0 0 0 0 0 11 5 15 55 52 85 12 23 85 15 25 95 0 | 0 0 0 12 18 111 111 20 69 119 10 0 1 1 1 20 20 33 30 46 46 5 5 5 9 9 9 9 9 9 9 9 9 9 9 9 9 9 9 9 | 4 70 14 80 31 1457 STICS 28 3 18 6 6 12 1 0 0 0 5 5 7 7 27 0 5 5 1 1 30 0 0 27 0 0 5 5 1 1 1 4 0 0 0 0 0 0 0 0 0 0 0 0 0 0 0 0 0 0 0 | B HR 1 278 B HR 1 8 1 8 1 4 0 0 0 0 0 0 0 0 0 0 0 0 0 0 0 0 0 0 | 34 25 600 R81 30 19 19 34 37 3 3 3 10 10 10 10 10 10 10 10 10 10 10 10 10 | 19 508 BB 26 30 43 0 0 3 3 3 3 5 0 0 7 4 4 4 0 0 4 4 0 0 0 1 1 0 0 0 0 0 0 0 0 0 0 0 0 0 | \$0 40 40 40 40 40 40 40 40 40 40 40 40 40 | \$\frac{\sqrt{8}}{\sqrt{9}}\$\$ \$\frac{\sqrt{8}}{\sqrt{9}}\$\$ \$\frac{2}{\sqrt{9}}\$\$ \$\frac{2}{\sqrt{9}}\$\$ \$\frac{2}{\sqrt{9}}\$\$ \$\frac{4}{\sqrt{9}}\$\$ \$\frac{0}{\sqrt{9}}\$\$ \$0 | |
| thington TALS VYER en | 10 7 102 60 AVG 238 220 255 143 000 1,000 1,000 1,000 239 239 195 000 222 103 2251 200 2260 207 000 216 220 000 216 220 000 220 000 221 000 000 221 000 000 | 4,37, 2,14 3,14 196 6 101 70 115 5 5 5 120 47 3 162 26 57 31 159 3 5 159 3 3 1159 3 3 3 3 12 | 62 162 162 6 TW AB 319 168 339 63 6 1 78 356 118 356 118 569 39 431 56 96 0 622 2 2 3 5 6 6 6 7 8 8 8 9 9 9 9 9 9 9 9 9 9 9 9 9 | 0 0 32 INS S R H 34 76 334 37 334 37 334 37 35 10 1 1 1 1 1 1 1 5 12 2 30 1 0 0 0 1 1 35 2 4 4 5 3 1 0 0 0 9 9 191 0 0 0 0 0 0 0 0 0 0 0 0 | 0 0 12 3TATI: 111 | 4 70 14 80 31 1457 STICS 2B 3 18. 6 12. 7 0 0 0 5 7 7 2 0 0 5 5 1 1 30 0 2 7 2 7 0 0 5 5 1 1 30 0 0 32 0 1 4 4 0 0 0 | 8 HR 1 57 1 97 1 1278 8 HR 1 57 1 98 1 99 1 99 1 99 1 99 1 99 1 99 1 99 | Rei 30 | 19 508 88 26 30 31 32 32 33 33 33 30 34 34 34 34 | \$\frac{14}{4}\$ \$\frac{4}{166}\$ \$\frac{50}{6}\$ \$\frac{40}{34}\$ \$\frac{3}{4}\$ \$\frac{3}{4}\$ \$\frac{3}{4}\$ \$\frac{3}{4}\$ \$\frac{1}{4}\$ \$\frac{3}{4}\$ \$\frac{3}{13}\$ \$\frac{3}{13}\$ \$\frac{3}{15}\$ \$\frac{1}{15}\$ \$\frac{1}{ | \$88 2 2 5 6 6 6 4 4 6 7 7 7 7 7 7 7 7 7 7 7 7 7 7 | |
| thington TALS VYER en | 10 7 102 60 AVG 238 220 255 143 000 1,000 1,92 239 1,95 000 226 220 260 260 307 000 216 220 200 200 200 200 200 200 200 200 20 | 4,37, 2,14 3,14 196 6 101 70 115 32 35 5 5 5 5 5 5 5 5 120 26 6 7 115 139 3 162 26 6 159 3 3 11 159 | 62 162 6 TW AB 319 168 364 63 6 6 78 356 918 118 11 1369 33 39 43 118 158 39 43 43 43 43 43 43 43 43 43 43 | 0 0 32 INS S R H 34 76 34 36 97 30 97 30 97 30 0 0 0 0 0 0 3 10 11 1 15 52 85 12 23 0 0 0 0 0 0 0 0 0 11 1 35 15 2 55 12 23 0 0 0 0 0 0 0 0 0 0 0 0 0 0 0 0 0 0 0 | 0 0 0 12 18 111 119 110 0 0 10 0 0 20 20 33 33 30 5 5 5 5 119 10 20 33 34 5 5 5 5 5 7 8 8 8 8 8 8 8 8 8 8 8 8 8 8 | 4 70 14 80 31 1457 STICS 28 3 18 6 6 12 1 0 0 0 5 5 7 7 27 0 5 1 1 30 0 0 0 2 7 1 1 30 0 0 0 0 0 0 0 | B HR 1 278 B HR 1 8 1 8 1 8 1 8 1 8 1 8 1 8 1 8 1 8 1 | 34 25 600 R81 30 19 19 34 37 3 3 3 10 10 10 10 10 10 10 10 10 10 10 10 10 | 19 508 BB 26 30 43 0 0 3 3 3 3 5 0 0 7 4 4 4 0 0 4 4 0 0 0 1 1 0 0 0 0 0 0 0 0 0 0 0 0 0 | \$0 40, 40 | \$\frac{\sqrt{3}}{\sqrt{4}}\$\$ \$\frac{\sqrt{5}}{\sqrt{6}}\$\$ \$\frac{2}{\sqrt{6}}\$\$ \$\frac{6}{\sqrt{4}}\$\$ \$\frac{4}{\sqrt{0}}\$\$ \$\frac{0}{\sqrt{0}}\$\$ \$0 | |
| thington TALS Itting: (3rd in A.L.) IVER PI Son Itey Well Inino Ite Ite Ite Ite Ite Ite Ite It | 10 7 102 60 AVG 238 220 255 143 000 192 239 195 000 221 103 222 200 260 200 200 200 226 220 200 200 | 4,37, 2,14 3,14 196 6 101 70 115 32 35 5 5 5 5 5 5 5 5 120 26 6 7 115 139 3 162 26 6 159 3 3 11 159 | 62 162 162 6 TW AB 319 168 394 63 6 1 1 78 356 1 1 569 39 431 569 96 0 6 2 2 2 3 9 9 9 9 9 9 9 9 9 9 9 9 9 | 0 0 32 INS S R H 34 76 334 37 334 37 34 9 0 0 0 1 1 1 1 5 5 5 5 85 12 23 30 0 0 0 1 11 35 12 23 30 10 | 0 0 12 3TATI: 111. 69 119 10. 0 0 10. 33 0 306. 0 46. 55. 180. 0 9 9 9 9 9 9 9 9 9 9 9 9 9 9 9 9 9 9 | 4 70 14 80 31 1457 STICS 28 3 18 6 6 12 1 0 0 0 5 5 7 7 27 0 5 1 1 30 0 0 0 2 7 1 1 30 0 0 0 0 0 0 0 | 59 | Rei 25 | 19 508 88 26 30 3 3 3 3 5 5 5 6 7 7 4 4 4 2 6 6 6 6 6 6 6 6 6 | \$\frac{10}{4}\$ \$\frac{4}{4}\$ \$\frac{4}{166}\$ \$\frac{50}{40}\$ \$\frac{40}{30}\$ \$\frac{9}{40}\$ \$\frac{1}{3}\$ \$\frac{34}{40}\$ \$\frac{4}{90}\$ \$\frac{9}{3}\$ \$\frac{3}{3}\$ \$\frac{1}{3}\$ \$\fra | \$\frac{33}{41}\$ \$\frac{1}{503}\$ \$\$\$ \$\$\$ \$\$\$ \$\$\$ \$\$\$ \$\$\$ \$\$\$ \$\$\$ \$\$\$ | |
| thington IALS INTER En Stop Inter Inter | 10 7 102 60 AVG 238, 220, 255, 143, 000 1,000 1,000 1,000 239 195 000 2281 000 2281 000 2260 220 000 216 220 000 000 216 220 000 000 000 000 000 000 000 000 00 | 4.37, 2.14 3.14 196 6 101 70 115 32 35 5 5 35 162 26 5 7 119 3 3 162 26 5 5 31 19 3 3 3 12 1 9 90 | 62 162 162 6 TW AB 319 168 339 63 6 1 78 356 118 356 118 569 39 431 56 96 0 622 2 2 3 5 6 6 6 7 8 8 8 9 9 9 9 9 9 9 9 9 9 9 9 9 | 0 0 32 INS S R H 34 76 34 76 34 99 10 0 0 0 11 1 15 12 52 85 12 85 12 23 0 0 0 0 11 1 35 11 5 25 12 23 10 0 0 0 11 3 3 3 3 3 3 3 3 3 3 3 3 3 3 3 3 3 3 | 0 0 0 12 3TATI: 18 111 111 10 0 0 10 0 0 33 33 30 46 46 5 5 5 9 0 0 0 0 0 0 0 0 0 0 0 0 0 0 0 0 | 4 70 14 80 31 1457 STICS 28 3 .8 .6 .12 .1 .0 .0 .0 .5 .7 .7 .2 .0 .2 .7 .0 .2 .7 .0 .2 .7 .0 .0 .2 .0 .0 .0 .0 .0 .0 .0 .0 .0 .0 .0 .0 .0 | B HR 1 278 B HR 1 8 1 8 1 8 1 9 9 9 9 9 9 9 9 9 9 9 9 9 | RBI S | 19 508 88 26 50 50 50 50 50 50 50 5 | \$0 40 40 40 40 40 40 40 40 40 40 40 40 40 | \$\frac{33}{41}\$ \$\frac{503}{503}\$ \$\frac{508}{503}\$ \$\frac{2}{5}\$ \$\frac{2}{6}\$ \$\frac{4}{4}\$ \$\frac{4}{0}\$ \$\frac{0}{0}\$ \$\frac | |
| thington TALS Itting: (3rd in A.L.) IVER In IN IVER In IN IVER IN IVER IV | 10 7 102 60 AVG 238, 220, 255, 143, 000 1,000 1,000 1,000 239 195 000 2281 000 2281 000 2260 220 000 216 220 000 000 216 220 000 000 000 000 000 000 000 000 00 | 4.37, 2.14 3.14 196 6 101 70 115 32 35 5 5 35 162 26 5 7 119 3 3 162 26 5 5 31 19 3 3 3 12 1 9 90 | 62 TW AB 319 1168 364 53 66 6 78 356 118 118 158 39 39 39 39 39 39 39 39 39 39 39 39 39 | 0 0 32 INS S R H 34 76 34 76 34 99 10 0 0 0 11 1 15 12 52 85 12 85 12 23 0 0 0 0 11 1 35 11 5 25 12 23 10 0 0 0 11 3 3 3 3 3 3 3 3 3 3 3 3 3 3 3 3 3 3 | 0 0 0 12 3TATI: 18 111 111 10 0 0 10 0 0 33 33 30 46 46 5 5 5 9 0 0 0 0 0 0 0 0 0 0 0 0 0 0 0 0 | 4 70 14 80 31 1457 STICS 28 3 .8 .6 .12 .1 .0 .0 .0 .5 .7 .7 .2 .0 .2 .7 .0 .2 .7 .0 .2 .7 .0 .0 .2 .0 .0 .0 .0 .0 .0 .0 .0 .0 .0 .0 .0 .0 | B HR 1 278 B HR 1 8 1 8 1 8 1 9 9 9 9 9 9 9 9 9 9 9 9 9 | RBI S | 19 508 88 26 30 3 3 3 3 5 5 5 6 7 7 4 4 4 2 6 6 6 6 6 6 6 6 6 | \$0 40 40 40 40 40 40 40 40 40 40 40 40 40 | \$\frac{33}{41}\$ \$\frac{503}{503}\$ \$\frac{508}{503}\$ \$\frac{2}{5}\$ \$\frac{2}{6}\$ \$\frac{4}{4}\$ \$\frac{4}{0}\$ \$\frac{0}{0}\$ \$\frac | |
| thington TALS VER en | 10 7 102 60 AVG 238 228 220 255 143 000 192 239 195 000 226 260 200 200 200 200 200 200 200 | 4,37,214 3.14 196 6 101 70 115 32 35 5 35 120 47 3 162 26 57 31 139 3 3 51 159 3 3 8 8 3 12 1 90 23 | 62 162 162 AB 319. 158 319. 168 384 63 63 6 1 1 78 356 11 559 6 10 6 22 2 37 59 6 0 6 622 2 2 37 59 6 0 0 622 2 2 37 59 6 0 0 622 2 2 37 69 6 0 0 622 2 4465 | 0 0 32 INS S R H 34 76 334 37 330 93 34 4 9 0 0 0 1 1 1 5 55 5 85 12 23 0 | 0 0 12 3TATI: 111. 69 119 10. 0 0 0 333 0 46. 5 180 19. 20. 0 312. 20. 0 0 0 0 0 0 0 0 0 0 0 0 0 0 0 0 0 | 4 70 14 80 31 1457 STICS 28 3 18. 19. 10. 10. 11. 10. 11. 10. 11. 10. 10. 11. 10. 10 | B HR 1 57 1 278 1 278 1 278 1 278 1 278 1 278 1 278 1 278 1 278 1 2 2 2 2 2 2 2 2 2 2 2 2 2 2 2 2 2 2 | RBI 25 600 9 1 1 1 1 1 1 1 1 1 1 1 1 1 1 1 1 1 1 | 19 508 88 88 26 50 50 50 50 50 50 50 5 | \$0 40 40 40 40 40 40 40 40 40 40 40 40 40 | \$88 | |
| thington Itting: (3rd in A.L.) IVER PI Son Itey Well Inin Ite Inin Ite Inin Ite Ite Ite Ite Ite Ite Ite It | 10 7 102 60 AVG 238 220 255 143 000 1,000 1,000 1,000 239 239 195 000 2281 000 2222 103 251 200 260 270 000 216 220 000 245 0000 245 0000 2660 0000 2660 | 4.33.14 196 6 101 70 32 35 5 5 5 5 5 120 47 3 162 26 27 31 189 3 3 199 11 900 23 23 134 | 62 TW AB 319 1198 1688 364 63 63 63 16 178 356 18 118 158 39 39 431 55 96 0 0 622 2 37 37 59 0 0 269 111 465 | NS S NS NS NS NS NS NS | 0 0 0 12 3 TATI: 111 111 110 69 119 10 0 0 1 1 10 0 0 333 306 9 9 9 9 9 9 9 9 9 9 9 9 9 9 9 9 9 9 9 | 4 70 14 80 31 1457 STICS 28 3 18 6 12 1 0 0 5 7 7 2 0 27 0 27 0 27 0 0 27 0 0 1 1 4 0 0 0 0 1 7 7 7 0 0 0 0 1 1 1 1 1 1 1 1 | B HR 1 278 B HR 1 8 1 8 1 8 1 9 9 9 9 9 9 9 9 9 9 9 9 9 | RBI | 19 508 88 26 6 7 7 7 7 7 7 7 7 | 114 166 166 166 166 166 176 187 187 187 187 187 187 187 187 | \$88 | |
| atting: (3rd in A.L.) AYER en en sison site sison site site site site site site site site | 10 7 102 60 AVG 238, 220, 225, 143, 000 1,000 1,000 239, 195, 000 281, 000 221, 220 220 220 220 220 220 220 220 220 22 | 4,37, 2,14 3,14 196 6 101, 70 115 125 35 35 120 47 3 3 162 6 57 31 139 3 3 51 14 4 159 3 3 151 17 18 18 18 18 19 19 19 19 19 19 19 19 19 19 19 19 19 | 62 TW AB 319 119 168 356 6 6 7 8 356 118 118 158 39 39 39 39 39 39 39 39 39 39 39 39 39 | 0 0 32 INS S R H 34 76 34 76 35 99 30 99 34 99 10 0 0 11 15 11 55 25 85 12 23 0 0 0 11 35 2 4 53 108 11 108 53 108 0 | 0 0 12 3 TATI: 111. 69 119. 100. 0 0 0 33. 33. 06. 46. 5. 180. 19. 20. 0. 0. 0. 0. 0. 0. 0. 0. 0. 0. 0. 0. 0 | 4 70 14 80 31 1457 STICS 28 3 18. 19. 10. 10. 11. 10. 11. 10. 11. 10. 10. 11. 10. 10 | Section Sect | RBI | 19 508 BB BB 266 6 7 7 7 7 7 7 7 7 | 114 4 166 50 40 34 40 30 30 31 41 41 66 68 88 98 98 115 166 175 175 175 175 175 175 175 175 | \$\frac{\sqrt{3}}{\sqrt{4}}\$\$ \$\frac{\sqrt{5}}{\sqrt{6}}\$\$ \$\frac{\sqrt{5}}{\sqrt{6}}\$\$ \$\frac{\sqrt{6}}{\sqrt{6}}\$\$ \$\sqrt{6}\$\$ \$\sq | |
| thington TALS Itting: (3rd in A.L.) IVER PI Son Itey | 10 7 102 60 AVE 238, 220, 255, 143, 000, 1,000, 192, 239, 195, 000, 221, 000, 221, 000, 221, 000, 221, 000, 221, 000, 221, 000, 221, 000, 221, 000, 221, 000, 221, 000, 221, 000, 221, 000, 000 | 4.33 2.14 3.14 196 6 101 70 32 35 5 5 35 120 47 31 139 31 149 159 33 159 31 31 31 31 31 32 22 26 35 35 35 35 35 35 35 35 35 35 35 35 35 | 62 TW AB 319 119 168 356 6 6 7 8 356 118 118 158 39 39 39 39 39 39 39 39 39 39 39 39 39 | 0 0 32 INS S R H 34 76 34 76 35 99 30 99 34 99 10 0 0 11 15 11 55 25 85 12 23 0 0 0 11 35 2 4 53 108 11 108 53 108 0 | 0 0 0 12 3TATI: 111 111 100 0 1 1 20 20 306 306 46 5 5 5 5 7 9 20 20 20 306 306 306 306 306 306 306 306 306 30 | 4 70 14 80 31 1457 STICS 28 3 18 6 12 1 0 0 0 5 7 7 20 0 27 0 0 27 0 0 27 0 0 11 1 0 0 0 0 0 0 0 0 0 0 0 0 0 0 0 | B HR 1 55 1 8 1 0 0 0 0 0 0 0 0 0 0 0 0 0 0 0 0 0 | R81 | 19 508 88 26 6 7 7 7 7 7 7 7 7 | 114 4 166 166 166 166 166 166 166 166 16 | 33 41 503 503 508 508 508 609 609 609 609 609 609 609 609 609 609 | |
| atting: (3rd in A.L.) AYER en sison ttey sixel mino ark did did did did did did did did did di | 10 7 102 60 AVG 238, 220, 225, 143, 000 1,000 1,000 239, 195, 000 281, 000 221, 220 220 220 220 220 220 220 220 220 22 | 4,37, 2,14 3,14 196 6 101, 70 115 125 35 35 120 47 3 3 162 6 57 31 139 3 3 51 14 4 159 3 3 151 17 18 18 18 18 19 19 19 19 19 19 19 19 19 19 19 19 19 | 62 TW AB 319 119 168 356 6 6 7 8 356 118 118 158 39 39 39 39 39 39 39 39 39 39 39 39 39 | 0 0 32 INS S R H 34 76 334 37 330 334 37 34 9 0 0 0 1 1 1 5 55 52 85 12 23 30 0 0 0 0 0 0 0 0 0 0 0 0 0 0 0 0 0 0 | 0 0 12 3 TATI: 111. 69 119. 100. 0 0 0 33. 33. 06. 46. 5. 180. 19. 20. 0. 0. 0. 0. 0. 0. 0. 0. 0. 0. 0. 0. 0 | 4 70 14 80 31 1457 STICS 28 3 18 6 17 7 10 0 0 0 0 0 0 0 0 0 0 0 0 0 0 0 0 0 0 | Section Sect | RBI | 19 508 BB BB 266 6 7 7 7 7 7 7 7 7 | 114 4 166 50 40 34 40 30 30 31 41 41 66 68 88 98 98 115 166 175 175 175 175 175 175 175 175 | \$\frac{\sqrt{3}}{\sqrt{4}}\$\$ \$\frac{\sqrt{5}}{\sqrt{6}}\$\$ \$\frac{\sqrt{5}}{\sqrt{6}}\$\$ \$\frac{\sqrt{6}}{\sqrt{6}}\$\$ \$\sqrt{6}\$\$ \$\sq | |

| | | 104 | C TI | WINE | CTATI | CTICC | | | | | | |
|--|---|--|---|--|--|----------------------------|---|--|---|--|--------------------------------------|-----|
| Pitching: (2nd in A.L.) | | 190 | 56 I (| WINS | STATI | 51165 | | | | | | |
| PILCHING: (ZHU III A.L.) PLAYER | W L | EDA | | 00 (| 0 0110 | SV | IP H | R | rn. | HR | nn. | |
| | | ERA | G | | G SHO | | | | ER | | BB | SI |
| Boswell | 12 5 | 3.14 | 28 | 21 | 8 1 | | 69.1 120 | 66 | 59 | 19 | 65 | 17 |
| Cimino | 2 5 13 13 | 2.91 3.25 | 35 | 0 | 0 0 | 3 | 64.2 53 | 27 | 21 | 23 | 30 | 5 |
| Grant | | 3.25 | 35 | | 10 3 | | 49.0 248 | | 90 | 23 | 49 | 110 |
| (aat | 25 13 | 2.74 | 41 | | 19 3 | | 04.2 271 | 114 | 93 | 29 | 55 | 20 |
| Keller | 0 0 | 5.40 | 2 | 0 | 0 0 | 0 | 5.1 7 | 4 | 3 | | | 2 |
| (lippstein | | 3.38 | 26 | 0 | 0 0 | | 40.0 35 | 15 | 15 | 2 | 20 | |
| Merritt | 7 14 | 3.38 | 31 | 18 | 5 1 | | 44.0 112 | 57 | 54 | 17 | 33 | 12 |
| Ollum | 0 0 | 3.60 | 3 21 | 1 | 0 0 | 0 | 10.0 6 | 4 | 4 | | | 1 |
| Pascual | 8 6 | 4.89 | 21 | 19 | 2 0 | | 03.0 113 | 63 | 56 | 9 | 30 | 51 |
| Perry | 117. | 2.54 | 33 | 25 | 8 1 | | 84.0 149 | | 52 | 17 | 53 | 12 |
| Pleis | 2 | 2.00 | 8 | 0 | 0 0 | 0 | 9.1 5 | | 2 | | 4 | |
| Roggenburk | 1 2 | 6.00 | 12 | 0 | 0 0 | 1 | 12.1 14 | 8 | 8 | 4 | 10 | |
| Roland | 0 0 | 0.00 | 1 | 0 | 0 0 | 0 | 2.0 0 | | 0 | 0 | 0 | |
| Siebler | 2 2 | 3.42 | 23 | 2 | 0 0 | | 49.2 47 | 26 | 19 | 6 | 14 | 2 |
| Worthington | 6 3 | 2.47 | 65 | 0 | 0 0 | 11 | 91.1 66 | 26 | 25 | 6 | 27 | 9: |
| TOTALS | 89 73 | 3.13 | 162 | | 52 11 | 22 14 | 38.2 1246 | 581 | 501 | 139 | 392 | 101 |
| | | | | MINIC | | | | | | | | |
| | | 190 | 57 T | WINS | STATI | STICS | | | | | | |
| Batting: (4th in A.L.) | | | | | | | | | | | | |
| PLAYER | AVG | G | AB | R | H TB | 2B | 3B HR | | BB | S0 | SB | GDI |
| Allison | .258 | 153 | 496 | | 28 233 | 21 | 6 24 | | 74 | 114 | 6 | ! |
| Battey | .165 | 48 | 109 | | 18 23 | 3 | 1 0 | 8 | 13 | 24 | 0 | |
| Bond | .313 | 10 | 16 | 4 | 5 9 | 1 | 0 1 | 5 | 3 | 1 | 0 | (|
| Boswell | .219 | 44 | 73 | 12 | 16 23 | 2 | 1 1 | 3 | 1 | 26 | 0 | |
| Carew | .292 | 137 | 514 | | 50 210 | 22 | 7 8 | 51 | 37 | 91 | 5 | 1 |
| Chance | .033 | 41 | 92 | 2 | 3 3 | 0 | 0 Ö | Ö | 7 | 58 | 0 | |
| Clark | .167 | 20 | 60 | 7 | 10 21 | 3 | 1 2 | 11 | 4 | 9 | 0 | |
| Grant | .179 | 27 | 28 | 6 | 5 5 | 0 | o n | 2 | 1 | 2 | 0 | |
| lardy | .375 | ······ii | 8 | ······i | 3 6 | ŏ | ō | ····· | ······· | ······· | ŏ | |
| lernandez | .143 | 29 | 28 | ······i | 4 4 | 0 | ö | | ········ñ | 6 | | |
| zquierdo | .269 | 16 | 26 | 4 | 7 9 | | 0 0 | | <u>ĭ</u> | | | |
| zquieruo. Kaat | .172 | 45 | <u>4</u> 9 | 7 | /9 17 25 | | | | | 26 | | |
| laat (elly | .000 | 43 | 33 | ······ | 0 0 | | | 0 | | | | |
| Gillebrew | .269 | | | 105 | | 24 | 1 44 | | | | | |
| Milebrew Mine | .269 | 163 54 | 547 5 | 105 14 | 17 305 0 0 | 4 4 | <u>44</u> | 113 | 131 | | ······ ^½ ···· | 1 |
| | | | | | | | | | | | <u>v</u> | |
| (osco | .143 | 9 | 28 | 4 | 4 5 | | . 0 . 0 | 4 | | 4 | <u>u</u> | |
| (astro | .323 | 32 | 31 | 4 | 10 10 | | 00 | | 3 | 2 | <u>0</u> | |
| Merritt | .135 | 37 | 74 | | 10 13 | 3 | | 22 | | 33 | 0 | |
| Velson | | 11 | 0 | 0 | 0 0 | 0 | 0 0 | 0 | 0 | 0 | 0 | ! |
| Vettles | .333 | 3 | 3 | 0 | 12 | 1 | 0 0 | 0 | 0 | 0 | 0 | |
| Vixon | .235 | 74 | 170 | | 10 51 | 6 | | 22 | 18 | 29 | 0 | |
| Oliva | .289 | 146 | 557 | | 51 258 | 34 | 6 17 | 83 | 44 | 61 | 11 | |
| Ollum | .200 | 21 | 5 42 | 0 | 1 1 | 0 | 0 0 | 0 | 0 | 1 | 0 | |
| Perry | .190 | 39 | 42 | 2 | 8 12 | 1 | 0 1 | 7 | 0 | 6 | 0 | |
| Quilici | .105 | 23 | 19 | 2 | 2 3 | 1 | 0 0 | 0 | 3 | 4 | 0 | |
| Reese | .248 | 95 25 | 101 | 13 | 25 42 | 5 | 0 4 | 20 | 8 | 17 | 0 | |
| Roland | .000 | 25 | 3 | 0 | 0 0 | 0 | 0 0 | 0 | 0 | 1 | 0 | |
| Rollins | .245 | 109 | 339 | | 33 116 | 11 | 2 6 | 39 | 27 | 58 | | 10 |
| Siebler | | 2 | 0 | 0 | 0 0 | 0 | | 0 | 0 | 0 | 0 | |
| Tovar | | 164 | 649 | 98 1 | 73 237 | 32 | | 47 | 46 | 51 | 19 | 1 |
| Jhlaender | .258 | 133 | 415 | | 7 158 | 19 | | 49 | 13 | 45 | 4 | |
| /aldespino | .165 | 99 | 97 | | 16 21 | 2 | i | 3 | 5 | 22 | | |
| Versalles | .200 | 160 | 581 | | 16 164 | 16 | 7 | 50 50 | 33 | 113 | | |
| Northington | .000 | 59 | | 0 | 0 0 | 0 | | | 33 | 5 | | † |
| Zimmerman | .167 | 104 | 234 | | 39 45 | 3 | 0 1 | 12 | 22 | 49 | 0 | |
| TOTALS | .240 | 164 | 5458 | 671 13 | | 216 | 48 131 | 619 | 512 | 976 | 55 | 114 |
| | | | | | | | | | | | | |
| Pitching: (2nd in A.L.) | | | | | | | | | | | | |
| PLAYER | W L | ERA | G | GS (| G SHO | SV | IP H | R | ER | HR | BB | SI |
| Boswell | 14 12 | 3.27 | 37 | | 11 3 | 0 2 | 22.2 162 | 84 | 81 | 14 | 107 | 204 |
| Chance | 20 14 | 2.73 | 41 | 39 | 18 5 | 12 | 83.2 244 | 109 | 86 | 17 | 68 | 221 |
| irant | | 4.74 | 27 | 14 | 2 0 | 0 | 95.1 121 | 56 110 | 50 | 10 | 17 | 50 |
| (aat | 16 13 | 3.05 | 42 | 38 | 13 2 | 0 2 | 63.1 269 | 110 | 89 | 21 | 42 | 21 |
| (line | 7 1 | 3.75 | 54 | 0 | 0 0 | | 71.2 71 | 33 | 30 | 10 | 15 | 31 |
| Merritt | 13 7 | 2.53 | 37 | | 11 4 | 0 2 | 27.2 196 | 72 | 64 | 21 | 30 | 16 |
| Velson | 0 0 | 54.00 | 1 | 0 | 0 0 | 0 | 0.1 3 | 2 | 2 | 1 | 0 | |
| Ollom | 0 1 | 5.40 | 21 | 2 | 0 0 | | 35.0 33 | | 21 | 4 | 11 | 1 |
| епу | 8 7 | 3.02 | 37 | 11 | 3 2 | 0 1 | 30.2 123 | 51 | 44 | 8 | 50 | 94 |
| Roland | 0 1 | 3.00 | 25 | 0 | 0 0 | 2 | 35.2 33 | 12 | 12 | 3 | 17 | 10 |
| Siebler | 0 0 | 3.00 | 2 | 0 | 0 0 | 0 | 3.0 4 | 1 | 1 | 0 | 1 | |
| Vorthington | 8 9 | 2.84 | 59 | ö | 0 0 | | 92.0 77 | 36 | 29 | 6 | 38 | 8 |
| TOTALS | 91 71 | 3.14 | 164 | | 58 18 | | 61.0 1336 | 590 | 509 | 115 | 396 | 108 |
| | /1 | | | | | | | | | | | |
| | | 190 | 58 T | WINS | STATI | STICS | | | | | | |
| <u> </u> | | | | | | | | | | | | |
| Batting: (2nd in A.L.) | | G | AB | R | H TB | 2B | 3B HR | RBI | BB | SO | SB | GDI |
| PLAYER | AVG | | 469 | 63 1 | 16 214 | 16 | | 52 | 52 | 98 | 9 | 1 |
| PLAYER Illison | .247 | 145 | | | 14 22 | 3 | | 4 | 2 | 24 | 0 | |
| PLAYER Illison Joswell | .247 | 37 | 60 | | 26 160 | 27 | | 42 | 26 | 71 | 12 | 1 |
| PLAYER Ulison Joswell Garew | .247 .233 .273 | 37 127 | 461 | 46 13 | E | | | | | | | |
| PLAYER ullison coswell carew chance | .247 .233 .273 .054 | 37 127 43 | 461 93 | 0 | 5 5 | <u>0</u> | . 0 . 0 | | 3 | 63 | 0 | |
| PLAYER Ullison oswell carew hance | .247 .233 .273 .054 .185 | 37 127 43 104 | 461 93 227 | 0 14 | 5 5 12 52 | 5 | 1 1 | 13 | 16 | 44 | 3 | |
| Satting: (2nd in A.L.) LAVER Ullison lossvell ararew hance | 247 .233 .273 .054 .185 | 37 127 43 104 11 | 461 93 227 9 | 0 14 2 | 5 5 12 52 0 0 | 5 0 | 1 1 0 0 | 13 0 | 16 0 | 44 0 | 3 0 | |
| PLAYER Ullison oswell arew hance lark lail ermandez | 247 233 273 054 185 000 176 | 37 127 43 104 11 83 | 461 93 227 9 199 | 0 14 2 13 | 5 5 42 52 0 0 35 44 | 5 | 1 1 0 0 0 2 | 13 0 17 | 16 0 | 44 0 52 | 3 0 5 | |
| LAYER Illison soswell Jarew hance Jark tall tall ternandez oiot | .247 .233 .273 .054 .185 .000 .176 .208 | 37 127 43 104 11 83 70 | 461 93 227 9 199 106 | 0 14 2 13 9 | 5 5 42 52 0 0 35 44 22 26 | 5 0 3 2 | 1 1 0 0 0 2 1 0 | 13 0 17 8 | 16 0 9 4 | 44 0 52 20 | 3 0 5 0 | |
| LAYER Jilson soswell arew hance lark al emandez ott aat aat aat | .247 .233 .273 .054 .185 .000 .176 .208 | 37 127 43 104 11 83 70 36 | 461 93 227 9 199 106 77 | 0 14 2 13 9 | 5 5 12 52 0 0 35 44 22 26 12 15 | 5 0 3 2 3 | 1 1 0 0 0 2 1 0 0 0 | 13 0 17 8 | 16 0 9 4 | 44 0 52 | 3 0 5 0 | |
| LAVER lilison oswell arew harice lark all ermandez olt aat ell eller | 247 233 273 054 185 000 176 208 156 000 | 37 127 43 104 11 83 70 36 | 461 93 227 9 199 106 77 | 0 14 2 13 9 7 | 5 5 12 52 0 0 35 44 22 26 12 15 | 5 0 3 2 2 3 | 1 1 0 0 0 0 0 0 1 0 0 0 0 0 0 0 0 0 0 0 | 13 0 17 8 5 | 16 0 9 4 2 | 44 0 52 20 18 1 | 3 0 5 0 0 | |
| LAVER lilison oswell arew harice lark all ermandez olt aat ell eller | .247 .233 .273 .054 .185 .000 .176 .208 | 37 127 43 104 11 83 70 | 461 93 227 9 199 106 77 1 | 0 14 2 13 9 | 5 5 12 52 0 0 35 44 22 26 2 15 0 0 4 9 | 5 0 3 2 3 | 1 1 0 0 0 0 0 1 0 0 0 0 0 0 0 0 0 1 | 13 0 17 8 5 | 16 0 9 4 | 44 0 52 20 18 1 | 3 0 5 0 | |
| LAVER Jilison oswell arew hance Jark all ernandez old add | .247 .233 .273 .054 .185 .000 .176 .208 .156 .000 .114 | 37 127 43 104 11 83 70 36 8 | 461 93 227 9 199 106 77 1 | 0 14 2 13 9 7 0 | 5 5 12 52 0 0 35 44 22 26 2 15 0 0 4 9 | 5 0 3 2 2 3 | 1 1 0 0 0 0 0 1 0 0 0 0 0 0 0 0 0 1 | 13 0 17 8 5 0 | 16 0 9 4 2 0 3 | 44 0 52 20 18 1 | 3 0 5 0 0 0 | |
| LAYER Jisson Joseph Jisson Ji | 247 233 273 054 185 000 176 208 156 000 114 210 | 37 127 43 104 11 83 70 36 8 12 | 461 93 227 9 199 106 77 1 35 295 | 0 14 2 13 9 7 0 2 | 5 5 12 52 0 0 15 44 22 26 12 15 0 0 4 9 | 5 0 3 2 2 3 | 1 1 0 0 0 0 0 1 0 0 0 0 0 0 0 0 1 2 17 | 13 0 17 8 5 0 2 40 | 16 0 9 4 2 0 3 70 | 44 0 52 20 18 1 10 70 | 3 0 5 0 0 0 | 1 |
| LAVER Jilison Joswell Jare Jarew Jark Jark Jark Jark Jarl Jark Jall Jernandez Jold Jeller Jeller Jeller Jelly Jeller Jelly Jeller Jelly | 247 233 273 054 185 000 176 208 156 000 114 210 | 37 127 43 104 11 83 70 36 8 8 12 100 63 | 461 93 227 9 199 106 77 1 35 295 | 0 14 2 13 9 7 0 2 40 9 | 5 5 5 12 52 0 0 0 0 0 0 0 0 0 0 0 0 0 0 0 0 0 0 | 5 0 3 2 2 3 | 1 1 0 0 0 0 0 2 1 0 0 0 0 0 0 0 0 0 0 1 2 17 1 0 0 | 13 0 17 8 5 0 2 40 | 16 0 9 4 2 0 3 70 6 | 44 0 52 20 18 1 10 70 20 | 3 0 5 0 0 0 0 | 1 |
| LAVER Uilson ossveil arew hance lark lait ial iernandez oot til idit iaat ial iidit idit idit idit idit idit idit id | 247 233 273 054 185 000 176 208 156 000 114 210 241 | 37 127 43 104 11 83 70 36 8 12 100 63 59 | 461 93 227 9 199 106 77 1 35 295 108 | 0 14 2 13 9 7 7 0 2 40 9 | 5 5 5 12 52 52 52 52 64 12 2 15 15 10 10 10 14 19 12 124 126 32 124 129 33 | 5 0 3 2 2 3 | 1 1 0 0 0 0 0 1 0 0 0 0 0 0 0 0 0 0 0 1 0 | 13 0 17 8 5 0 2 40 9 | 16 0 9 4 2 0 3 70 6 | 44 0 52 20 18 1 10 70 20 24 | 3 0 5 0 0 0 0 0 | 1 |
| LAVER Jilison osswell arew hance Jark Jark Jall lernandez Jolt eller elly Jilison Josephan Jo | 247 233 273 054 185 000 116 208 156 000 114 210 241 | 37 127 43 104 11 83 70 36 8 12 100 63 59 | 461 93 227 9 199 106 77 1 35 295 108 118 71 | 0 14 2 13 9 7 0 2 40 9 7 | 5 5 5 2 52 0 0 0 0 0 0 55 44 42 2 26 15 0 0 0 4 9 2 124 66 32 29 33 30 12 | 5 0 3 2 2 3 | 1 1 0 0 0 0 0 0 0 0 0 0 1 1 0 0 0 0 0 0 | 13 0 17 8 5 0 2 40 9 | 16 0 9 4 2 0 3 70 6 | 44 0 52 20 18 1 10 70 20 24 22 | 3 0 5 0 0 0 0 0 | 1 |
| LAVER Uilson ossveil arew hance lark lait ial iernandez oot til idit iaat ial iidit idit idit idit idit idit idit id | 247 233 273 054 185 000 176 208 156 000 114 210 241 | 37 127 43 104 11 83 70 36 8 12 100 63 59 | 461 93 227 9 199 106 77 1 35 295 108 | 0 14 2 13 9 7 7 0 2 40 9 | 5 5 5 12 52 52 52 52 64 12 2 15 15 10 10 10 14 19 12 124 126 32 124 129 33 | 5 0 3 2 2 3 | 1 1 0 0 0 0 0 1 0 0 0 0 0 0 0 0 0 0 0 1 0 | 13 0 17 8 5 0 2 2 40 9 9 | 16 0 9 4 2 0 3 70 6 | 44 0 52 20 18 1 10 70 20 24 | 3 0 5 0 0 0 0 0 | 1 |

| | | 19 | 68 <u>T</u> | WIN | 15 5 | TATI | <u>STIC</u> | :5 | | | | | _ | |
|---------------------------------|--------------|-----------|------------------|--|-------------|----------|--|-------------|---------|---------|--|------------|--------------------------|-----|
| Batting: (2nd in A.L.) | | | | | | | | | | | | | | |
| LAYER | AVG | | AB | R | Н | TB | 2B | 3B | HR | RBI | BB | SO | SB | G |
| orris | .000 | 3 | 3 | 1 | 0 | 0 | 0 | 0 | 0 | 0 | 0 | 1 | 0 | |
| ettles | .224 | 22 128 | 76 | 13 | 17 | 36 | 2 | 1 | 5 | 8 | 7 | 20 | 0 | |
| iva | .289 | 128 | 470 | 54 | 136 | | 24 | 5 | 18 | 68 | 45 | 61 | 10 | |
| erranoski | .000 | | 7 | 0 | 0 | 0 | 0 | 0 | | 0 | 0 | 3 | 0 | |
| erry uilici | .143 .245 | 32 97 | 42 229 | 4 | 6 | | | 0 4 | 2 | 5 22 | 21 | 12 45 | 0 | |
| eese | .259 | | 332 | 42 40 | 56 86 | | 11 15 | | 4 | 28 | 18 | 36 | | |
| eese enick | .216 | 120 | 97 | 16 | 21 | 39 | 5 | | | 13 | 9 | 42 | 3 | |
| oland | .000 | 42 29 | | 10 | 0 | 0 | | 2 | | | | 44 | | |
| ollins | .241 | 93 | 203 | 14 | 49 | 72 | 5 | | 6 | 30 | 10 | 34 | 3 | |
| oseboro | .216 | | 380 | 31 | 82 | | 12 | | 8 | 39 | 46 | 57 | 2 | |
| tephen | .000 | 2 | 3 | | 02 | | | ö | | | 70 | 1 | ····· | |
| ovar | .272 | 157 | 613 | 89 | 167 | 228 | 31 | 6 | 6 | 47 | 34 | 41 | 35 | |
| hlaender | .283 | | 488 | 52 | 138 | | 21 | 5 | | 52 | 28 | 46 | 16 | |
| orthington | .000 | 54 | 7 | 0 | 0 | | 0 | | Ö | 0 | 0 | 5 | 0 | |
| mmerman | .111 | 24 | 45 | 3 | 5 | 6 | î | 0 | Ó | 2 | 3 | 10 | o | |
| OTALS | .237 | | 5373 | 562 | 1274 | | 207 | 41 | | 522 | 445 | 966 | 98 | |
| | | | | | | | | | | | | | | |
| itching: (6th in A.L.) | | | | | | | | | | | | | | |
| LAYER | W L | ERA | G | GS | CG | SHO | SV | IP | Н | R | ER | HR | BB | |
| oswell | 10 13 | | 34 | 28 | 7 | 2 | 0 | 190.0 | 148 | 79 | 70 | 19 | 87 | |
| hance | 16 16 | | 43 | 39 | 15 | 6 | 0 | 292.0 | 224 | 96 | 82 | 15 | 63 | |
| all | 2 1 | 2.40 | 8 | 4 | 0 | | 0 | 29.2 | 27 | 15 | 8 | 1 | 12 | |
| aat | 14 12 | 2.94 | 30 | 29 | 9 | | 0 | 208.0 | 192 | | 68 | 16 2 | 40 | |
| eller | 0 1 | 2.81 | 7 | 1 | 0 | 0 | Ó | 16.0 | 18 | . 6 | 5 | | 4 | |
| erritt | 12 16 | | 38 | 34 | 11 | 1 | 1 | 238.1 | 207 | 102 | 86 | 21 | 52 | |
| iller | 0 3 0 1 | 2.75 | 45 3 | 0 | 0 | 0 | 2 | 72.1 | 65 | 26 | 22 | 1 | 24 | |
| orris | | 1.64 | | 2 | 0 | 0 | 0 | 10.2 | 11 | 5 | 2 | 0 | 4 | |
| erranoski | 8 7 | 3.10 | 66 | 0 | 0 | 0 | 5 | 87.0 | | 36 | 30 | 5 | 38 | |
| erry | 8 6 | 2.27 | 32 | 18 | 3 | 2 | 1 | 139.0 | | 37 | 35 24 | 8 | 26 | |
| oland | 4 1 | 3.48 | 28 | 4 | <u>Î</u> | 0 | 0 | 61.2 | 55 | 33 | | 3 | 24 | |
| tephen | 1 | 4.91 | 2 | 2 | 0 | 0 | 0 | 11.1 | 11 | 7 | 6 | 0 | 7 | |
| ovar | 0 0 | 0.00 | 1 54 | 1 | 0 | 0 | <u>0</u> | 1.0 76.1 | 0 67 | 0 26 | 0 | 0 | 1 | |
| orthington | 4 5 | 2.72 | 54 | 0 | 0 | 0 | 17 | 76.1 | 67 | | 23 | 0 | | |
| DTALS | 79 83 | 2.89 | 162 | | 46 | 14 | 26 | 1433.1 | 1224 | 546 | 461 | 92 | 414 | - 1 |
| | | - 40 | | | 10.0 | | | | | | | | | |
| atting: (1st in A.L.) | | כו | 69 T | .MIP | 13 2 | TATI | 3110 | , 3 | | | | | | |
| LAYER | AVG | G | AB | R | Н | TB | 2B | 3B | HR | RBI | BB | SO | SB | G |
| llison | .228 | | 189 | 18 | 43 | 79 | 8 | 2 | | 27 | 29 | 39 | 2 | _ |
| oswell | .170 | 40 | 94 | 10 | 16 | | <u>ў</u> | ···· | | 9 | <u>23</u> | 29 | ······ ' ō··· | |
| randon | .000 | | ·············i·· | | 0 | | | | ·····ō | | ········ | 0 | | |
| ardenas | .280 | 160 | 578 | 67 | 162 | 224 | 24 | 4 | 10 | 70 | 66 | 96 | 5 | |
| arew | .332 | 123 | 458 | 79 | 152 | 214 | 30 | 4 | | 56 | 37 | 72 | 19 | |
| hance | .042 | 20 | 24 | 1 | | ·····i | | | | ······· | 2 | 19 | | |
| lark | .125 | 5 | 8 | | ·····- | ·····i | 0 | | | 0 | | 0 | | |
| rider | .444 | 21 | | | 4 | 6 | | | | Ö | | | | |
| empsey | .500 | | 6 | ······································ | 3 | 4 | ·······ī·· | | | 0 | ······································ | | 0 | |
| rzenda | .000 | | 5 | ······································ | | 0 | 0 | | | 0 | 2 | 3 | 0 | |
| all | .186 | 32 | 43 | 5 | 8 | 9 | ······································ | | | Ö | 4 | 14 | ŏ | |
| ill | .000 | 16 | 2 | 4 | | <u>.</u> | 0 | | | 0 | 0 | 1 | ······i | |
| olt | .357 | 12 | 14 | 3 | 5 | 8 | 0 | | ·····i | 2 | 0 | 4 | 0 | |
| aat | .207 | 43 | 87 | 8 | 18 | 32 | 8 | Ö | | 10 | 4 | 20 | ŏ | |
| illebrew | .276 | 162 | 555 | 106 | 153 | | 20 | 2 | 49 | 140 | 145 | 84 | 8 | |
| ostro | .000 | 2 | 2 | 0 | 0 | | 0 | 0 | | 0 | 0 | 1 | 0 | |
| anuel | .207 | 83 | 164 | 14 | 34 | 46 | 6 | Ö | 2 | 24 | 28 | 33 | 1 | |
| iller | .000 | 48 | 31 | 0 | 0 | 0 | 0 | 0 | 0 | 0 | 1 | 17 | 0 | |
| litterwald | .257 | 69 | 187 | 18 | 48 | | 8 | 0 | 5 | 13 | 17 | 47 | 0 | |
| orris | | | 0 | 0 | 0 | | 0 | Ö | Ò | 0 | 0 | 0 | 0 | |
| ash | .222 | 3 6 | 9 | 0 | 2 | 2 | 0 | | 0 | 0 | ·····i | 2 | | |
| ettles | .222 | 96 | 225 | 27 | 50 | | 9 | 2 | 7 | 26 | 32 | 47 | 1 | |
| liva | .309 | 153 | 637 | 97 | 197 | 316 | 39 | 4 | 24 | 101 | 45 | 66 | 10 | |
| erranoski | .083 | 75 | 24 | 1 | 2 | 2 | 0 | 0 | | 1 | 2 | 14 | 0 | |
| erry | .172 | 47 | 93 | 8 | 16 | 21 | 3 | 1 | 0 | 7 | 3 | 24 | 0 | |
| uilici | .174 | | 144 | 19 | 25 | 36 | 3 | 1 | 2 | 12 | 12 | 22 | 2 | |
| eese | .322 | | 419 | 52 | 135 | | 24 | 4 | 16 | 69 | 23 | 57 | 1 | |
| enick | .245 | | 139 | 21 | 34 | 52 | 3 | 0 | 5 | 17 | 12 | 32 | 0 | |
| oseboro | .263 | 115 | 361 | 33 | 95 | 116 | 12 | 0 | 3 | 32 2 | 39 | 44 | 5 | |
| schinski | .191 | 37 | 47 | 2 | 9 | | 0 | 0 | 0 | 2 | 8 | 8 | 0 | |
| war | .288 | | 535 | 99 | 154 | 222 | 25 | 5 | 11 | 52 | 37 | 37 | 45 | |
| hlaender | .273 | 152 | 554 | 93 | 151 | 197 | 18 | 2 | 8 | 62 | 44 | 52 | 15 | |
| alters | | 6 | 0 | 0 | 0 | 0 | 0 | 0 | 0 | 0 | 0 | 0 | 0 | |
| oodson | .074 | 44 | 27 | 3 | 2 | 2 | 0 | 0 | | 0 | 2 | 16 | 0 | |
| orthington | .000 | | 5 | 0 | 0 | <u>0</u> | 0 | 0 | 0 | 0 | 0 | 4 | 0 | |
| ерр | .000 | | 1 | 0 | 0 | | 0 | 0 | | 0 | 0 | 0 | 0 | |
| ITALS | .268 | 162 | 5677 | 790 | 1520 | 2319 | 246 | 32 | 163 | 733 | 599 | 906 | 115 | |
| itching: (3rd in A.L.) LAYER | W L | ERA | G | GS | CG | SHO | SV | IP | | R | ER | HR | ВВ | |
| swell | 20 12 | 3.23 | 39 | 38 | 10 | 0 | 0 | 256.1 | | 105 | 92 | 18 | 99 | |
| andon | 0 0 | 3.00 | 3 | 0 | 0 | 0 | ŏ | 3.1 | 5 | 3 | 1 | î | 3 | |
| iance | 5 4 | | 20 | 15 | î | 0 | 0 | 88.1 | 76 | 39 | 29 | 6 | 35 | |
| ider | 1 0 | | 21 | 1 | 0 | 0 | j | 28.2 | 31 | 15 | 15 | 3 | 15 | |
| zenda | 4 1 | 3.86 | 21 38 | ō | 0 | 0 | 3 | 48.2 | 52 | 23 | 21 | 4 | 15 17 | |
| all | 8 7 | 3.32 | 31 | 0 18 | 5 | 2 | Ö | 140.2 | 129 | 63 | 21 52 | 12 | 50 | |
| iat | 14 13 | | 40 | 32 | 10 | 0 | j | 242.1 | 252 | 114 | 94 | 23 | 75 | |
| ller | 5 5 | 3.03 | 48 | ĭi. | i | | 3 | 119.1 | 118 | 42 | 40 | 9 | 32 | |
| orris | 0 1 | 5.40 | 3 | ······i | ô | | | 5.1 | | 4 | 3 | ·······Ť·· | 4 | |
| rranoski | 9 10 | | 75 | 0 | 0 | | 31 | 119.2 | 85 | 32 | 28 | 4 | 52 | |
| rry | 9 10 20 6 | | 46 | 36 | 12 | | | 261.2 | 244 | 87 | 82 | 18 | 66 | |
| alters | 0 0 | | 46 6 | 0 | 0 | 0 | 0 | 6.2 | 6 | 4 | 4 | 1 | 3 | |
| oodson | 7 5 | | 44 | 10 | 2 | 0 | j | 110.1 | 99 | 49 | 45 | 11 | 49 | |
| | | 4.57 | 46 | 0 | ō | 0 | 3 | 61.0 | | 31 | 31 | | 20 | |
| | 4 1 | 4.37 | | | | | | | | | | | | |
| Northington Zepp | 41 0 0 | | 4 | 0 | 0 | 0 | 0 | 5.1 | 6 | 7 | 4 | | 4 | 1 |

| | | כו | <u> </u> | WIINS : | STATI | 2111 | US | | | | | | |
|--|---|---|---|---|--|--|---|--|---|---|--|---|---|
| Batting: (1st in A.L.) | | | | | | | | | | | | | |
| PLAYER | AVG | G | AB | R F | | 2B | 3B | HR | RBI | BB | SO | SB | G |
| llison | .208 | 47 | 72 | 15 15 | | 5 | 0 | 1 | 7 | 14 | 20 | 1 | |
| lyea | .291 | 94 | 258 | 34 75 | | 12 | 1 | 16 | 61 | 28 | 51 | 3 | |
| Barber | .000 | 19 | 2 | 0 (| 0 | 0 | 0 | 0 | , O | . 0 | 0 | 0 | |
| Blyleven | .140 | 27 | 50 | ! | ¦ | | | 0 | | <u>†</u> | 25 | 0 | |
| Boswell Brye | .160 | 20 9 | 25 11 | 04 | ļ | <u></u> | | 0 | 0 2 | 0 | 11 | | |
| Cardenas | .247 | 160 | 588 | 67 145 | | 34 | <u>0</u> | ığ | 65 | 42 | 101 | | |
| Sarew | .366 | 51 | 191 | 27 70 | | 12 | 3 | 4 | 28 | 11 | 28 | Δ | |
|)empsey | .000. | 5 | 7 | i (| | 0 | ŏ | | 0 | ·····• | <u>.</u> | | |
| lall | .182 | 53 | 44 | 4 8 | 8 | | 0 | Ö | ·····i | 0 | 9 | 0 | |
| lamm | .000 | 10 | 1 | 0 0 |) 0 | 0 | 0 | 0 | 0 | 0 | 0 | 0 | |
| laydel | .667 | 4 | 3 | 2 2 | 2 6 | 1 | 0 | 1 | 1 | 0 | 1 | Ó | |
| lill | .091 | 27 | 22 | 8 2 | | 0 | 0 | 0 | 0 | 0 | 6 | 0 | |
| lolt | .266 | 142 | 319 | 37 85 | 109 | 9 | 3 | 3 | 40 | 17 | 32 | 3 | |
| aat | .197 | 56 | 76 | 17 15 | 19 | 1 | 0 | | 8 | 6 | 20 | <u>0</u> | |
| illebrew | .271 | 157 | 527 | 96 143 | | 20 | | 41 | 113 | 128 | 84 | 0 | |
| lanuel | .188 | 59 | 64 | 4 12 | 15 | 0 | 0 | | | 6 0 | 17 | 0 | |
| lendoza | .188 | 16 | 16 | 2 3 | 3 | 0 | 0 | 0 | 2 | | 1 | 0 | |
| litterwald | .222 | 117 | 369 | 36 82 | | 12 | 2 | 15 | 46 | 34 | 84 | 3 | |
| lash | .250 .250 | 4 13 | 4 20 | 1 1 | ļ <u>ļ</u> | 0 | 0 | 0 | 2 0 | | | 0 | |
| lettles Iliva | .325 | 157 | 628 | 3 5 96 204 | 5 | 0 | 0 | 23 | 107 | 1 | <u>5</u> | <u>0</u> | |
| niva Jerranoski | .042 | | 24 | | | 30 | | 23 0 | | | 15 | 5 0 | |
| erranoski | .042 | 67 41 | 24 97 | 0 1 9 24 | | 4 | | | 0 6 | 0 1 | 15 | 0 | |
| uilici | .227 | 111 | 141 | 19 32 | | | | 2 | 12 | 15 | 16 | | |
| atliff | .268 | 69 | 149 | 19 40 | | | | | 22 | 15 | 51 | | |
| eese | .261 | 153 | 501 | 63 131 | 186 | 15 | | 5 10 | 56 | 48 | 70 | ········ | |
| enick | .229 | 81 | 179 | 20 41 | | 8 | ŏ | 7 | 25 | 22 | 29 | ŏ | |
| hompson | .219 | 96 | 302 | 25 66 | | 9 | 0 | 0 | 22 | 7 | 39 | 0 | |
| iant | .406 | 18 | 32 | 7 13 | 3 17 | 4 | ö | ŏ | 4 | 1 | 6 | ĭ | |
| ischinski | .196 | 24 | 46 | 6 9 | 12 | 0 | 0 | 1 | 2 | 9 | 6 | Ö | |
| ovar | .300 | 161 | 650 | 120 195 | 287 | 36 | 13 | 10 | 54 | 52 | 47 | 30 | |
| lilliams | .000 | 68 | 19 | 0 (| 0 | 0 | 0 | 0 | 0 | 0 | 13 | 0 | |
| Voodson | .000 | 21 | 2 | 0 (| 0 | 0 | 0 | 0 | 0 | 0 | 0 | 0 | |
| ерр | .136 | 43 | 44 | | 6 | 0 | 0 | 0 | 0 | 1 | 31 | 0 | |
| OTALS | .262 | 162 | 5483 | 744 1438 | 3 2209 | 230 | 41 | 153 | 694 | 501 | 905 | 57 | |
| Pitching: (2nd in A.L.) PLAYER Barber | W L 0 0 10 9 | ERA 4.67 | G 18 | GS CG 0 (| 0 | SV 2 | IP 27.1 | <u>н</u> 26 | R 14 | ER 14 | HR 1 | BB | |
| lyleven | 10 9 | 3.18 | 27 | 25 5 | | 0 | 164.0 | 143 | 66 | 58 | 17 | 47 | |
| oswell | 3 7 | 6.39 | 18 | 15 (| | 0 | 68.2 | 80 | 55 | 49 | 12 | 44 | |
| all | | 2.55 | 52 | 11 | ļ0 | 4 | 155.1 | 94 | 46 | 44 | 11 | 66 | |
| lamm | 0 2 2 0 | 5.63 | 10 | 0 0 | ļ | 0 | 16.1 | 17 | 10 | 10 | 3 | | |
| laydel | | 3.00 | 4 | | ' | 0 | 9.0 | 244 | 3 | 3 | Z | 4 | |
| laat Perranoski | 14 10 7 8 | 3.56 2.43 | 45 67 | 344 0 0 | | 0 | 230.1 111.0 | 108 | 110 38 | 91 | 26 | 58 42 | |
| erry | 24 12 | 3.03 | 40 | 40 13 | | 34 | 278.2 | 258 | 112 | 94 | 20 | 57 | |
| iant | | 3.39 | 18 | 17 2 | | 0 | 92.2 | 84 | 36 | 35 | 12 | 41 | |
| Villiams | 7 3 10 1 | 1.99 | 68 | 0 | | 15 | 113.1 | 85 | 34 | 25 | 8 | 32 | |
| Voodson | 1 2 | 3.77 | 21 | 0 0 | | 1 | 30.2 | 29 | 18 | 13 | 2 | 19 | |
| 'epp | 9 4 | 3.22 | 43 | 20 1 | | 2 | 151.0 | 154 | 63 | 54 | 9 | 51 | |
| OTALS | 98 64 | 3.23 | 162 | 26 | 3 12 | 58 | 1448.1 | 1329 | 605 | 520 | 130 | 486 | - |
| | | | | | | | | | | | | | |
| Batting: (2nd in A.L.) | | 19 | 71 T\ | WINS S | TATI | STI | CS | | | | | | |
| PLAYER | | | | | | | | | | | | | |
| account . | AVC | e | ΔR | R L | Į TP | 2P | 3R | μр | PRI | RR | cu. | SB. | |
| lupa | AVG 177 | G | AB 158 | R H | | 2B | 3B | HR 2 | RBI | 8B 2A | SO | SB 1 | ı |
| lyea arher | .177 | 79 | 158 | 13 28 | 38 | 4 | 0 | 2 | 15 | 24 | 38 | 1 | |
| arber | .177 .000 | | | 13 28 0 0 | 38 | | | 2 0 | | | | \$B 1 0 | |
| arber lyleven | .177 .000 .132 | 79 6 38 | 158 5 91 | 13 28 0 0 3 12 | 38 0 0 2 13 | 4 | 0 | 2 | 15 0 2 | 24 0 1 | 38 2 37 | 1 0 | |
| larber Hyleven Iraun | .177 .000 .132 .254 | 79 6 38 128 | 158 5 91 343 | 13 28 0 0 3 12 51 87 | 38 0 0 2 13 7 118 | 4 | 0 | 2 0 0 | 15 0 2 35 | 24 0 1 48 | 38 2 37 50 | 1 0 0 | |
| arber lyleven raun rye | .177 .000 .132 .254 .224 | 79 6 38 128 28 6 | 158 5 91 343 107 0 | 13 28 0 0 3 12 51 87 10 24 | 3 38 0 0 2 13 7 118 1 34 0 0 | 4 | 0 0 0 2 | 2 0 0 | 15 0 2 35 11 | 24 0 1 | 38 2 37 | 1 0 0 | |
| arber lyleven raun rye ampisi | .177 .000 .132 .254 .224 | 79 6 38 128 28 6 | 158 5 91 343 107 0 554 | 13 28 0 0 3 12 51 87 10 24 0 0 59 146 | 3 38 0 0 2 13 7 118 4 34 0 0 5 233 | 4 | 0 0 0 2 0 0 4 | 2 0 0 5 3 | 15 0 2 35 11 0 75 | 24 0 1 48 7 | 38 2 37 50 15 0 | 1 0 0 | |
| arber Iyleven raun rye ampisi ardenas | 177 000 132 254 224 224 | 79 6 38 128 28 6 153 147 | 158 5 91 343 107 0 554 577 | 13 28 0 0 0 3 12 51 87 10 24 0 0 59 146 88 177 | 3 38 0 0 2 13 7 118 4 34 0 0 5 233 | 4 0 1 12 1 0 | 0 0 0 2 0 0 4 10 | 2 0 0 5 3 0 18 2 | 15 0 2 35 11 0 75 48 | 24 0 1 48 7 0 51 45 | 38 2 37 50 15 0 69 81 | 1 0 0 | |
| arber Iyleven rraun rye ampisi ardenas arew orbin | | 79 6 38 128 28 6 153 147 52 | 158 5 91 343 107 0 554 577 34 | 13 28 0 0 0 3 12 51 87 10 24 0 0 0 59 146 88 177 3 7 | 3 38 0 0 2 13 7 118 4 34 0 0 5 233 7 219 | 4 0 1 12 1 0 25 | 0 0 0 2 0 0 4 | 2 0 0 5 3 0 18 2 | 15 0 2 35 11 0 75 48 | 24 0 1 48 7 0 51 | 38 2 37 50 15 0 | 1 0 0 8 3 0 3 6 | |
| arber Iyleven raun rye ampisi ardenas arew orbin empsey | 177 000 132 254 224 224 | 79 6 38 128 28 6 153 147 | 158 5 91 343 107 0 554 577 34 | 13 28 0 0 0 3 12 51 87 10 24 0 0 0 59 146 88 177 3 77 | 3 38 0 0 2 13 7 118 4 34 0 0 6 233 7 219 7 7 | 4 0 1 12 1 0 25 | 0 0 0 2 0 0 4 10 | 2 0 0 5 3 0 18 2 | 15 0 2 35 11 0 75 48 2 | 24 0 1 48 7 0 51 45 2 | 38 2 37 50 15 0 69 81 17 | 1 0 0 8 3 0 3 6 | |
| arber Nyleven raun rye ampisi aradenas arew orbin empsey ebhard | 177 000 132 254 224 264 307 206 308 | 79 6 38 128 28 6 153 147 52 6 | 158. 5 91. 343. 107. 0 554. 577. 34. 13. 0 | 13 28 0 0 0 3 12 51 87 10 24 0 0 0 59 146 88 177 3 4 0 0 | 38 38 0 0 0 2 13 7 118 4 34 0 0 5 233 7 219 7 7 4 5 0 0 | 4 0 1 12 1 0 25 | 0 0 0 2 0 0 4 10 0 | 2 0 0 5 3 0 18 2 0 | 15 0 2 35 11 0 75 48 2 0 | 24 0 1 48 7 0 51 45 2 1 | 38 2 37 50 15 0 69 81 17 1 | 1 0 0 8 3 0 3 6 0 | |
| arber yljeven raun vje. ampisi ardenas arew orbin empsey ebhard all | | 79 6 38 128 28 6 153 147 52 6 17 | 158. 5 91. 343. 107. 0 554. 577. 34. 13. 0 | 13 28 0 0 0 3 12 51 87 10 24 0 0 0 59 146 88 177 3 5 2 4 0 0 0 | 38 38 38 0 0 0 0 2 13 3 118 34 34 34 0 0 0 5 233 7 219 7 7 1 5 0 0 0 0 10 10 | 4 0 1 12 1 0 25 | 0 0 0 2 0 0 4 10 0 0 | 2 0 0 5 3 0 18 2 0 0 | 15 0 2 35 11 0 75 48 2 0 | 24 0 1 48 7 0 51 45 2 1 | 38 2 37 50 15 0 69 81 17 1 | 1 0 0 8 8 3 0 3 6 0 0 | |
| arber lyleven raun rye amplis ardenas araew orbin empsey ebhard all amm | 1177 000 132 254 224 224 264 308 226 226 227 273 275 275 275 277 277 277 277 277 277 277 | 79 6 38 128 28 6 153 147 52 6 17 49 | 158 5 91 343 107 0 554 577 34 13 0 34 11 | 13 28 0 (3 12 51 80 10 24 0 (59 146 88 177 3 7 2 4 0 (55 1 | 38 38 38 0 0 0 2 13 3 118 1 34 0 0 0 0 0 5 233 7 219 7 7 4 5 0 0 0 0 0 0 0 0 0 0 0 0 0 0 0 0 0 0 | 4 0 1 12 1 0 25 16 0 1 0 1 1 1 1 1 1 1 1 1 1 1 1 1 1 1 | 0 0 0 2 0 0 4 10 0 0 0 0 | 2 0 0 5 3 0 18 2 0 0 0 | 15 0 2 35 11 0 75 48 2 0 0 | 24 0 1 48 7 0 51 45 2 1 0 | 38 2 37 50 15 0 69 81 17 | 1 0 0 8 8 3 0 0 0 0 0 0 0 | |
| arber lyleven raun rye amplisi ardenas arew orbin empsey ebhard all amm | 1177 000 000 1132 224 224 224 224 226 266 200 308 206 273 333 333 | 79 6 38 128 28 6 153 147 52 6 17 17 18 18 18 18 18 18 18 18 18 18 18 18 18 | 158 5 91 343 107 0 554 577 34 13 0 34 11 11 | 13 28 0 12 3 12 51 87 10 24 0 0 0 59 14 88 177 3 7 2 4 0 0 5 5 5 5 5 1 1 2 2 1 0 0 0 | 38 38 38 0 0 0 0 0 0 0 0 0 0 0 0 0 0 0 0 | 4 0 1 12 1 0 25 16 0 1 1 0 1 | 0 0 0 2 0 0 4 10 0 0 0 0 | 2 0 0 5 3 0 18 2 0 0 0 0 | 15 0 2 35 11 0 75 48 2 0 0 0 | 24 0 1 48 7 0 51 45 2 1 0 0 | 38. 2 37. 50 15. 0 69. 81. 17. 1 0 5. 5. 1 | 1 0 0 8 8 3 0 0 0 0 0 0 0 0 | |
| arber ylyleven reun re | 1177 000 132 254 254 264 307 206 308 265 273 333 259 | 79 6 38 128 28 6 153 147 52 6 17 49 13 31 | 158 5 91 343 107 0 554 577 34 13 0 34 11 1 3 | 13 28 0 0 0 3 12 51 87 10 24 0 0 2 88 177 3 5 2 4 0 5 5 14 88 177 3 5 2 6 5 5 1 3 0 0 0 3 12 8 10 8 17 9 14 8 17 9 14 9 15 9 14 9 15 9 14 9 15 9 1 | 3 38 38 0 0 0 0 2 138 1 18 1 34 0 5 233 219 7 7 1 5 0 0 0 0 1 0 3 4 1 1 3 1 1 8 1 1 8 1 1 8 | 4 0 1 12 12 25 16 0 0 1 1 1 0 1 | 0 0 0 2 0 0 4 10 0 0 0 | 2 0 0 5 3 0 18 2 0 0 0 0 0 | 15. 0 2 35. 11. 0 75. 48. 2 0 0 0 0 1 1 0 0 | 24 0 1 48 7 0 51 45 2 1 0 0 0 0 | 38. 2 37. 50. 15. 0 69. 81. 17. 1 0. 5. 5. 1 | 1 0 0 8 8 3 0 0 0 0 0 0 0 | |
| arber Iyiveven Iraun Iyiveven ampisi ardenas | 1177 000 000 1132 224 224 224 224 226 266 200 308 206 273 333 333 | 79 6 38 128 28 6 153 147 52 6 7 49 13 31 126 54 | 158 5 91 343 107 0 554 577 34 13 0 34 11 3 340 93 | 13 28 0 12 3 12 51 87 10 24 0 0 0 59 14 88 177 3 7 2 4 0 0 5 5 5 5 5 1 1 2 2 1 0 0 0 | 3 38 38 0 0 0 0 2 138 1 18 1 34 0 5 233 219 7 7 1 5 0 0 0 0 1 0 3 4 1 1 3 1 1 8 1 1 8 1 1 8 | 4 0 1 12 1 0 25 16 0 1 1 0 1 | 0 0 0 2 0 0 4 10 0 0 0 0 | 2 0 0 5 3 0 18 2 0 0 0 0 | 15 0 2 35 11 0 0 75 48 2 0 0 0 0 0 | 24 0 1 48 7 0 51 45 2 1 0 0 | 38. 2 37. 50 15. 0 69. 81. 17. 1 0 5. 5. 1 | 1 0 0 8 8 3 0 0 0 0 0 0 0 0 | |
| arber lyteven raun rye ampisi ardenass ararew orbin empsey ebhard all mm and mm ordin ell ell ell ell ell ell ell ell ell el | 1177 000 132 254 264 307 266 308 265 273 333 259 161 254 | 79 6 38 128 28 6 153 147 52 6 17 49 13 31 126 54 | 158 5 91 343 107 0 554 577 34 13 0 34 11 3 3 3 5 93 5 50 | 13 28 0 0 0 3 12 51 83 10 24 0 0 4 59 146 88 177 2 4 0 0 5 5 5 1 3 7 2 4 0 0 0 5 5 8 5 1 7 3 7 2 4 6 0 0 6 5 6 1 3 6 1 127 6 1 27 6 1 | 3 38 38 0 0 0 0 0 0 0 0 0 0 0 0 0 0 0 0 | 4 0 1 12 12 25 16 0 0 1 1 1 0 1 | 0 0 0 2 0 0 4 10 0 0 0 0 | 2 0 0 5 3 0 0 18 2 0 0 0 0 0 0 | 15. 0 25. 35. 11. 0 75. 48. 2. 0 1. 0 0 0 29. 5 119 | 24 0 1 48 7 0 51 45 2 1 0 1 0 0 16 2 | 38 2 37 50 0 15 69 81 17 0 5 5 5 1 2 8 1 16 9 9 | 1 0 0 8 3 3 0 0 0 0 0 0 0 0 0 0 0 0 | |
| arber ylyeven saun ylyeven ampisi arren ar | 1177 | 79 6 38 128 28 6 153 147 52 49 13 31 126 54 147 | 158 5 91 343 107 0 554 577 34 13 0 34 11 11 340 93 500 19 | 13 28 0 0 0 3 12 51 83 10 24 0 0 4 59 146 88 177 2 4 0 0 5 5 5 1 3 7 2 4 0 0 0 5 5 8 5 1 7 3 7 2 4 6 0 0 6 5 6 1 3 6 1 127 6 1 27 6 1 | 3 38 38 0 0 0 0 0 0 0 0 0 0 0 0 0 0 0 0 | 4 0 1 12 12 25 16 0 0 1 1 1 0 1 | 0 0 0 2 0 0 4 10 0 0 0 0 | 2 0 0 5 3 3 0 18 2 0 0 0 0 0 0 0 0 1 0 | 15 0 2 35 11 0 0 75 48 2 0 0 0 0 0 | 24 0 1 48 7 0 51 45 2 1 0 0 0 0 | 38 2 37 50 15 0 69 81 17 1 1 0 5 5 1 1 28 16 | 1 0 0 8 8 3 3 0 0 0 0 0 0 0 0 0 5 2 2 3 3 0 0 0 0 0 0 0 0 0 0 0 0 0 0 0 0 | |
| arber (ylykeven (raun (rempis) (| 1177 000 000 132 254 224 264 264 307 206 308 265 273 333 259 161 264 663 125 | 79 6 38 128 28 6 153 147 52 6 17 49 13 31 126 147 147 147 147 | 158 5 91 107 0 0 554 577 34 13 0 34 11 3 3 93 500 19 | 13 28 0 0 0 3 12 51 83 10 24 0 0 0 59 144 88 177 3 7 2 4 0 0 5 5 9 5 6 11 61 127 0 1 2 | 3 38 38 0 0 1 133 38 1 18 18 18 18 18 18 18 18 18 18 18 18 | 4 0 1 12 2 25 16 0 1 1 1 1 1 1 1 3 3 9 0 1 1 1 1 1 1 1 1 1 1 1 1 1 1 1 1 1 1 | 0 0 0 2 0 0 4 10 0 0 0 0 | 2 0 0 5 3 3 0 18 2 0 0 0 0 0 0 0 1 1 2 0 0 0 0 0 0 0 0 0 | 15. 0 2. 35. 11. 0 75. 48. 48. 0 0 0 0 0 0 0 0 0 5. 5. 119. 5 119. 119. 119. 119. 119. 1 | 24 0 1 18 48 7 0 51 45 2 1 0 0 0 16 2 2 114 0 0 | 38 2 37 50 15 0 69 81 17 1 1 0 5 5 5 1 28 16 96 96 87 | 1 0 0 8 8 3 3 6 0 0 0 0 0 0 0 5 5 2 3 3 0 0 0 0 0 0 0 0 0 0 0 0 0 0 0 0 0 | |
| arber ylyteven saun ylyteven ampisi arren | 1177 000 112 254 264 307 206 308 265 227 333 333 259 1161 254 053 125 250 250 250 250 250 250 250 250 250 2 | 79 6 38 128 28 6 153 147 52 6 17 49 13 31 125 | 158 5 91 343 107 0 554 577 34 13 0 34 11 3 3 3 500 19 19 | 13 22 0 0 0 3 12 51 83 10 2 0 59 144 88 177 3 7 2 4 0 5 5 5 1 2 0 1 1 3 0 1 1 2 0 1 1 2 0 1 1 3 0 1 1 3 0 2 0 4 0 1 0 1 0 2 0 4 0 5 0 1 0 1 0 1 0 1 0 1 0 1 0 1 0 1 | 3 38 38 38 3 38 3 38 30 0 0 0 0 0 0 0 0 | 4 0 1 12 2 1 0 25 16 0 1 0 1 1 0 0 1 1 0 0 1 1 1 0 0 0 1 | 0 0 0 2 0 0 4 10 0 0 0 0 | 2 0 0 5 3 0 18 2 0 0 0 0 0 0 0 1 0 2 8 2 0 0 0 0 0 0 0 0 0 0 0 0 0 0 0 0 | 15 0 2 35 11 0 75 48 2 0 0 0 0 0 0 29 5 119 0 | 24 0 1 7 0 51 45 2 1 0 0 16 2 114 0 | 38 2 37 50 15 0 69 81 17 1 1 5 5 5 16 96 7 7 | 1 0 0 8 8 3 0 0 0 0 0 0 0 0 5 2 2 2 3 3 3 3 3 0 0 0 0 0 0 0 0 0 0 0 0 | |
| arber yiyeven raun yiye mipial ardenass araew orbin empsey ebhard all amm amm ayidel olt all illebrew uebber lanuel litterwald | 1177 000 000 132 254 264 307 206 308 308 265 273 333 259 1161 254 603 125 250 250 250 250 250 250 250 250 250 2 | 79 6 6 38 28 28 153 147 52 6 17 49 13 31 126 54 149 126 129 149 154 149 154 154 164 17 17 18 18 18 18 | 158 5 91 343 107 0 554 577 34 13 0 0 34 11 3 3 500 19 19 16 3 38 16 16 16 16 16 16 16 16 16 16 16 16 16 | 13 26 0 0 0 51 3 12 51 80 10 24 59 146 88 177 3 3 7 2 0 0 5 6 15 61 127 61 127 | 3 38 38 38 38 38 38 38 38 38 38 38 38 38 | 4 0 1 12 25 16 0 0 1 0 1 1 1 0 0 0 1 1 0 0 0 0 0 1 0 | 0 0 0 2 0 0 4 10 0 0 0 0 | 2 0 0 0 5 3 3 0 18 2 0 0 0 0 0 0 0 0 0 0 0 0 0 0 0 0 0 0 | 15 0 2 35 11 0 75 48 2 0 0 0 0 0 29 1 19 0 2 4 1 19 0 2 4 19 19 19 19 19 19 19 19 19 19 19 19 19 | 24 0 1 48 7 0 51 45 2 1 0 0 0 16 16 12 2 114 0 13 19 19 | 38 2 37 50 15 0 69 81 17 1 1 0 5 5 5 16 96 7 8 104 | 1 0 0 8 8 3 3 0 0 0 0 0 0 0 0 5 2 2 3 3 0 0 0 0 0 0 0 0 0 0 0 0 0 0 0 0 | |
| arber y yelven y | 1177 000 1132 254 264 307 206 308 265 273 333 259 1161 254 605 255 250 333 333 325 333 333 333 333 333 333 333 | 79 6 38 128 28 6 153 147 52 6 17 49 13 13 125 49 147 19 19 19 19 19 19 19 19 19 19 19 19 19 | 158 5 91 343 107 0 554 577 34 13 34 11 3 34 11 3 340 19 33 500 19 19 16 388 168 388 168 | 13 22 3 1 1 1 1 2 1 1 1 2 1 1 1 2 1 1 2 1 1 1 2 1 1 1 2 1 1 1 2 1 1 1 2 1 | 3 38 38 38 3 38 3 38 30 0 0 0 0 0 0 0 0 | 4 0 1 1 2 2 5 6 0 0 1 1 1 0 0 1 1 1 1 1 0 0 0 1 1 0 | 0 0 0 2 0 0 0 0 0 0 0 0 0 0 0 0 0 0 0 0 | 2 0 0 5 3 0 18 2 2 0 0 0 0 0 0 0 1 0 0 0 0 0 0 0 0 0 0 | 15 0 2 35 11 0 75 48 2 0 0 0 0 0 29 5 119 0 1 1 444 444 81 | 24 0 1 48 48 7 0 51 45 2 2 1 0 0 0 16 2 114 0 13 19 19 25 | 38 2 37 50 15 69 81 17 1 0 5 5 5 1 28 16 97 7 8 10 44 | 1 0 0 8 8 3 3 6 0 0 0 0 0 0 5 5 2 2 3 0 0 0 0 0 0 0 0 0 0 0 0 0 0 0 0 0 | |
| arber ylyeven raun yve mmjrai ardenass araew orbin empsey ebhard all amm amm aydel olt leiberew uebber fannel litterwald ettiles liva | 1177 000 000 132 254 224 224 264 307 266 308 265 273 333 259 1.61 254 250 250 337 000 | 79 6 6 38 128 28 153 147 52 6 6 7 13 31 126 54 149 126 54 149 126 54 149 126 54 149 126 54 149 158 168 168 168 168 168 168 168 168 168 16 | 158 5 91 343 107 0 554 577 34 13 34 11 3 34 11 3 340 19 33 500 19 19 16 388 168 388 168 | 133 22 3 1 1 2 1 2 1 2 1 2 1 2 1 2 1 2 1 | 3 38 38 38 38 38 38 38 38 38 38 38 38 38 | 4 0 12 12 10 0 0 16 0 0 1 1 1 1 1 3 3 19 0 13 13 13 13 13 13 13 13 13 13 14 14 15 15 16 16 16 16 16 16 16 16 16 16 16 16 16 | 0 0 0 2 0 0 4 10 0 0 0 0 0 0 0 0 0 0 0 0 0 0 0 | 2 0 0 5 3 0 0 0 0 0 0 0 0 0 0 0 0 0 0 0 0 | 15 0 2 35 11 0 75 48 2 0 0 1 0 0 0 29 5 119 0 149 244 241 | 24 0 1 48 48 7 0 51 45 2 2 1 0 0 0 16 2 114 0 13 19 19 25 | 38 2 37 50 15 10 69 81 17 1 0 5 5 16 28 16 96 7 7 8 10 4 4 10 4 4 4 4 4 4 4 4 4 4 4 4 4 4 4 | 1 0 8 8 8 3 0 0 0 0 0 0 0 0 0 0 0 0 0 0 0 | |
| arber yivev roun ye ampisi ardenas arew orbin empsey ebhard al amm aydel ol tillebrew uebber lanuel litterwald ettites viva errangski erry | 1177 0000 132 254 264 307 266 308 265 273 333 259 166 254 254 259 250 337 000 188 | 79 6 6 38 128 28 6 153 147 52 6 17 17 49 13 31 126 147 19 19 19 19 19 19 19 19 19 19 19 19 19 | 158 5 91 343 107 0 554 577 34 13 0 0 34 11 1 3 3 340 93 19 16 388 487 3 9 2 | 13. 22 0 0 1 3 1 1 51 87 51 87 51 0 2 0 0 0 2 3 1 0 1 2 4 0 0 0 5 5 2 4 0 0 1 1 1 2 0 1 1 1 2 0 1 0 1 0 1 0 1 0 1 0 1 0 1 0 1 | 3 38 38 38 30 30 31 31 32 31 32 32 32 32 32 32 32 32 32 32 32 32 32 | 4 0 12 1 1 0 25 15 16 0 0 1 1 1 1 1 1 3 3 19 0 0 1 1 1 1 1 1 1 1 1 1 1 1 1 1 1 1 | 0 0 0 0 0 0 0 0 0 0 0 0 0 0 0 0 0 0 0 | 2 0 0 5 3 3 18 2 0 0 0 0 0 0 0 1 1 2 8 0 0 0 0 0 0 0 0 0 0 0 0 0 0 0 0 0 0 | 15 0 2 35 11 0 75 48 2 0 0 1 0 0 0 29 5 119 0 149 244 241 | 24 0 1 48 48 7 0 51 45 2 2 1 0 0 0 16 2 114 0 13 19 19 25 | 38 2 37 50 15 69 81 17 0 5 5 1 28 16 96 7 7 8 8 10 4 4 4 4 4 4 1 1 1 | 1 0 0 8 8 3 0 0 0 0 0 0 0 0 0 0 5 2 2 3 3 0 0 0 0 0 0 0 0 0 0 0 0 0 0 0 0 | |
| arber yliveren Gaun raun ree ampisa ardenass arew urbin eempsey ebhard all amm ayyde olt all all ellebrew uebber lanuel litterwal uetter litterwal uiva erranossi erry wowel | 1177 000 000 000 000 122 224 224 224 307 206 308 265 273 333 259 166 254 254 337 259 337 125 337 125 337 125 126 126 126 127 128 128 128 128 128 128 128 128 128 128 | 79 66 838 128 28 66 153 147 52 6 17 19 49 49 49 13 31 126 54 147 17 17 19 18 18 19 19 19 19 19 19 19 19 19 19 19 19 19 | 158 5 91 343 107 0 554 577 34 11 3 0 3 34 11 93 500 16 8 8 8 8 8 8 8 8 9 16 8 9 16 8 9 16 8 9 16 8 9 16 9 16 | 13. 22 0 0 1 3 1 1 51 87 51 87 51 0 2 0 0 0 2 3 1 0 1 2 4 0 0 0 5 5 2 4 0 0 1 1 1 2 0 1 1 1 2 0 1 0 1 0 1 0 1 0 1 0 1 0 1 0 1 | 3 38 38 38 30 30 31 31 32 31 32 32 32 32 32 32 32 32 32 32 32 32 32 | 4 0 12 12 10 0 0 16 0 0 1 1 1 1 1 3 3 19 0 13 13 13 13 13 13 13 13 13 13 14 14 15 15 16 16 16 16 16 16 16 16 16 16 16 16 16 | 0 0 0 2 0 0 4 4 10 0 0 0 0 0 0 0 0 0 0 0 0 0 0 | 2 0 5 3 0 18 2 0 0 0 0 0 0 0 1 2 8 8 0 0 0 0 0 0 0 0 0 0 0 0 0 0 0 0 0 | 15 0 2 35 11 10 75 48 0 0 0 0 0 0 29 29 119 0 0 1 119 0 0 44 44 24 24 24 26 10 10 10 10 10 10 10 10 10 10 10 10 10 | 24 0 1 48 7 0 51 45 2 1 0 0 0 0 16 12 114 0 0 114 0 0 0 2 114 0 0 0 0 0 0 0 0 0 0 0 0 0 0 0 0 0 0 | 38 2 37 50 15 69 81 17 1 0 0 5 5 18 18 19 6 96 96 96 98 104 24 24 44 11 | 1 0 8 8 3 0 0 0 0 0 0 0 5 2 2 3 3 3 0 0 0 0 0 0 0 0 0 0 0 0 0 0 0 | |
| arber lyteven raun yve ampisi ardenass arene orbin empsey ebhard all anum onum orbin empsey ebhard all anum illelbrew uebber anauel litterwald ettles uva | 1177 0000 132 254 264 307 266 308 265 273 303 259 161 254 259 250 250 307 000 188 | 79 6 6 38 128 28 6 153 147 52 6 6 6 6 6 6 153 131 125 125 126 126 126 126 126 126 126 126 126 127 127 128 128 128 128 128 128 128 128 128 128 | 158 5 91 3443 107 0 0 554 5577 34 113 0 33 3 340 119 160 388 168 487 3 3 2 3 3 3 3 3 3 3 4 3 1 | 13. 22 0 0 1 3 1 1 10 2 5 51 89 10 0 0 8 8 17 2 4 0 0 0 5 5 0 1 1 2 4 0 0 0 5 5 6 1 1 2 2 4 0 0 0 0 7 3 3 1 3 | 3 38 38 38 38 38 38 38 38 38 38 38 38 38 | 4 0 12 12 16 0 25 16 0 1 1 1 1 1 1 1 1 3 3 3 0 0 0 1 1 1 1 1 | 0 0 0 0 0 0 0 0 0 0 0 0 0 0 0 0 0 0 0 | 2 0 0 5 3 3 0 18 2 0 0 0 0 0 0 0 0 0 1 0 0 0 0 0 0 0 0 0 | 15. 0 2. 35. 11. 75. 48. 0 0. 1. 0 0. 29. 5. 119. 0 44. 24. 81. 0 0. 5. 29. 5. 6. 6. 6. 6. 6. 6. 6. 6. 6. 6. 6. 6. 6. | 24 0 1 48 7 0 51 45 2 1 0 0 16 0 16 16 17 18 19 19 25 19 19 19 19 19 19 19 19 19 19 19 19 19 | 38 2 37. 50 15 69 81 17 1 1 0 0 5 5 5 1 16 28 16 9 9 17 17 1 1 28 16 16 17 17 18 18 19 19 19 19 19 19 19 19 19 19 19 19 19 | 1 0 0 8 8 8 3 0 0 0 0 0 0 0 0 0 0 0 0 0 0 | |
| arber Irauli Ira | 1177 | 79 6 6 128 28 28 6 153 147 52 6 17 49 13 31 126 54 147 19 126 54 127 126 54 147 126 54 147 126 54 127 126 127 127 128 128 128 128 128 128 128 128 | 158 5 5 9 343 343 107 0 554 577 34 13 0 0 334 11 3340 93 340 93 168 168 168 487 3 3 487 3 3 487 3 487 3 487 3 487 3 487 3 487 3 487 3 487 3 487 3 487 3 487 3 487 3 487 3 487 487 487 487 487 487 487 487 | 13. 22 0 0 1 10 2 1 10 2 1 10 2 1 10 2 2 2 2 2 2 2 2 2 2 2 2 2 2 2 2 2 2 2 | 3 38 38 38 38 38 38 38 38 38 38 38 38 38 | 4 0 12 1 1 0 25 15 16 0 0 1 1 1 1 1 1 3 3 19 0 0 1 1 1 1 1 1 1 1 1 1 1 1 1 1 1 1 | 0 0 0 0 0 0 0 10 0 0 0 0 0 0 0 0 0 0 0 | 2 0 0 5 3 3 0 0 0 0 0 0 0 0 0 0 0 0 0 0 0 | 15 0 2 35 11 0 75 48 2 0 0 0 0 0 1 1 1 2 9 5 1 1 1 0 0 0 0 0 1 1 1 1 1 1 1 1 1 1 1 | 24 0 1 1 48 7 0 0 51 45 2 1 0 0 0 16 16 2 114 0 19 19 19 25 19 19 19 19 19 19 19 19 19 19 19 19 19 | 38 2 37 50 15 69 81 17 17 1 0 5 5 5 16 96 97 8 16 96 94 14 14 14 18 12 12 17 18 18 18 18 18 18 18 18 18 18 18 18 18 | 1 1 0 0 0 0 8 8 8 8 8 8 8 8 8 8 8 8 8 8 | |
| arber ylyeven raun yve mmjsi ardenass araew orbin empsey ebhard all amm avydel ott tot tot tot tot tot tot tot tot to | 1177 0000 122 254 264 307 266 308 265 273 333 259 161 264 055 250 250 308 185 161 159 219 | 79 6 6 6 6 6 6 6 6 6 6 6 6 6 6 6 6 6 6 6 | 158 5 91 343 107 0 554 557 34 13 0 34 11 13 340 93 500 16 388 487 388 487 39 344 443 329 | 13. 22 0 0 1 3 12 10 25 51 69 55 9 144 88 177 2 4 0 0 C 5 6 6 11 6 1 12 6 1 12 7 3 16 6 1 17 7 44 7 3 16 6 10 7 4 7 3 16 7 4 7 4 7 5 16 7 7 4 7 7 16 7 7 4 7 7 16 7 7 4 7 7 16 7 7 7 4 7 7 16 7 7 7 7 16 7 7 7 7 7 7 7 7 7 7 7 7 7 7 7 7 7 7 7 | 3 38 38 38 38 38 38 38 39 39 39 39 39 39 39 39 39 39 39 39 39 | 4 0 12 12 16 0 25 16 0 1 1 1 1 1 1 1 1 3 3 3 0 0 0 1 1 1 1 1 | 0 0 0 0 0 0 0 10 0 0 0 0 0 0 0 0 0 0 0 | 2 0 0 0 0 0 0 0 0 0 0 0 0 0 0 0 0 0 0 0 | 15 0 2 35 11 75 48 2 0 0 0 0 0 29 1 19 0 0 44 24 24 24 25 36 36 36 36 36 36 36 36 36 36 36 36 36 | 24 48 48 48 7 7 7 0 0 5 1 1 1 1 1 1 1 1 1 1 1 1 1 1 1 1 1 | 38 2 37 50 15 6 81 17 1 1 0 5 5 5 1 1 28 16 9 6 9 10 17 17 1 1 1 17 1 1 1 1 1 1 1 1 1 1 1 | 1 0 0 0 0 0 0 0 0 0 0 0 0 0 0 0 0 0 0 0 | |
| arber lylveven Gaun raun re e morpis arber | 1177 0000 122 254 307 264 3307 266 308 308 265 273 333 299 161 254 263 125 250 250 186 186 189 219 222 | 79 | 158 5 5 91 343 107 0 0 554 577 34 13 0 0 34 11 11 13 3 500 93 500 19 16 388 168 487 3 3 3 3 4 3 4 4 5 5 3 4 5 5 3 4 5 5 6 7 7 8 7 8 8 8 8 8 8 8 8 8 8 8 8 8 8 8 | 13. 2e 0 0 1 3 12. 51 85 150 2. 51 87 150 2. 6 10 2 59 144 2. 6 10 2 5 2 2 4 7 2 1 1 1 1 1 1 1 1 1 1 1 1 1 1 1 1 1 1 | 3 38 38 38 38 38 38 38 39 39 39 39 39 39 39 39 39 39 39 39 39 | 4 0 12 12 16 0 25 16 0 1 1 1 1 1 1 1 1 3 3 3 0 0 0 1 1 1 1 1 | 0 0 0 0 0 0 0 0 0 0 0 0 0 0 0 0 0 0 0 | 2 0 0 5 3 3 0 0 0 0 0 0 0 0 0 0 0 0 0 0 0 | 15 0 2 35 11 0 75 48 2 0 0 0 0 0 1 1 1 2 9 5 1 1 1 0 0 0 0 0 1 1 1 1 1 1 1 1 1 1 1 | 24 0 1 1 7 7 7 0 0 5 5 1 1 0 0 0 1 1 1 0 0 0 1 1 1 0 0 0 0 | 38 38 37 50 69 81 17 1 1 0 5 5 16 96 96 97 8 10 10 10 10 10 10 10 10 10 10 | 1 1 0 0 0 0 8 8 8 8 8 8 8 8 8 8 8 8 8 8 | |
| arber y yeven yeve | 1177 0000 1122 254 264 307 266 308 265 273 333 2259 161 254 055 125 250 250 185 111 1159 219 222 241 | 79 6 6 8 8 128 128 6 6 153 147 147 17 17 17 18 126 126 126 40 20 20 20 21 | 158 5 91 343 107 0 554 557 34 13 0 34 11 13 340 93 500 16 388 487 388 487 39 344 443 329 | 13. 22 0 0 1 3 12 10 25 51 69 55 9 144 88 177 2 4 0 0 C 5 6 6 11 61 122 61 122 63 17 64 17 73 164 66 21 74 4 16 66 21 79 16 66 21 79 16 70 16 70 17 70 18 70 18 | 3 38 38 38 39 38 39 39 39 39 39 39 39 39 39 39 39 39 39 | 4 0 12 12 16 0 25 16 0 1 1 1 1 1 1 1 1 3 3 3 0 0 0 1 1 1 1 1 | 0 0 0 0 0 0 0 0 0 0 0 0 0 0 0 0 0 0 0 | 2 0 0 0 0 0 0 0 0 0 0 0 0 0 0 0 0 0 0 0 | 15 0 2 2 2 35 11 10 0 0 0 0 0 0 0 0 0 0 1 1 1 2 2 2 0 0 0 0 | 24 48 48 48 7 7 7 0 0 5 1 1 1 1 1 1 1 1 1 1 1 1 1 1 1 1 1 | 38 2 2 37 50 65 65 65 17 1 0 0 5 5 5 1 17 7 7 8 8 10 16 9 17 18 19 19 19 19 19 19 19 19 19 19 19 19 19 | 1 1 0 0 0 0 0 0 0 0 0 0 0 0 0 0 0 0 0 0 | |
| arber Iraun | 1177 0000 1122 254 264 307 206 308 265 223 333 2599 1161 254 255 250 250 308 255 259 259 259 259 259 259 259 259 259 | 79 79 79 78 78 78 78 78 78 78 78 78 78 78 78 78 | 158 5 91 343 107 554 574 13 0 34 11 3 3 340 19 19 10 19 10 10 10 10 10 10 10 10 10 10 | 13. 22 0 0 1 3 12 10 25 51 67 59 144 88 177 2 4 0 0 C 5 6 6 11 6 1 12 6 1 12 7 2 1 8 8 9 9 1 10 0 C 5 0 C 5 0 C 5 0 C 5 0 C 6 0 C 7 0 C 8 8 177 3 0 C 5 0 C 6 0 C 7 0 C 8 8 177 1 0 C 8 0 C | 3 38 38 38 38 38 38 38 38 38 38 38 38 38 | 4 0 12 12 16 0 25 16 0 1 1 1 1 1 1 1 1 3 3 3 0 0 0 1 1 1 1 1 | 0 0 0 2 0 0 4 10 0 0 0 0 0 0 0 0 0 1 1 1 0 0 0 0 | 2 0 0 0 0 0 0 0 0 0 0 0 0 0 0 0 0 0 0 0 | 15 0 0 2 2 35 5 11 1 1 0 0 0 0 0 0 0 0 0 0 0 0 0 0 0 | 24 0 1 1 2 3 4 4 5 5 1 1 0 0 0 0 0 1 1 1 0 0 0 0 0 0 0 0 | 38 38 37 50 69 81 17 1 1 0 5 5 16 96 96 97 8 10 10 10 10 10 10 10 10 10 10 | 1 1 0 0 0 0 0 0 0 0 0 0 0 0 0 0 0 0 0 0 | |
| arber (ylykeven (yre (min) | 1177 000 122 254 264 307 206 308 225 259 216 217 227 237 259 250 250 250 250 250 250 250 250 250 250 | 79 58 128 128 6 153 147 57 67 17 49 19 126 126 127 120 120 120 120 120 120 120 120 120 120 | 158 5 91 343 107 0 0 554 577 34 113 0 0 34 111 11 1 16 330 500 16 38 168 487 3 3 3 487 3 3 487 3 3 4 487 3 3 4 487 3 4 4 4 5 5 5 6 8 8 8 8 8 8 8 8 8 8 8 8 8 8 8 8 | 13. 22 0 0 1 3 1 1 51 85 10 25 59 144 88 177 2 4 0 0 0 5 5 2 5 6 1 1 2 0 0 1 7 7 4 1 7 3 4 0 0 1 7 4 4 0 0 4 0 0 6 0 1 1 1 2 1 1 2 2 0 0 6 0 1 1 1 2 1 1 3 1 3 | 3 38 38 38 38 38 38 38 38 38 38 38 39 39 39 39 39 39 39 39 39 39 39 39 39 | 4 0 12 12 16 0 25 16 0 1 1 1 1 1 1 1 1 1 3 3 3 0 0 1 1 1 1 1 | 0 0 0 2 2 0 0 4 10 0 0 0 0 0 0 0 0 0 0 0 0 0 0 0 | 2 0 0 5 5 3 3 0 0 0 0 0 0 0 0 0 0 0 0 0 0 | 15 0 0 0 2 2 3 35 1 1 1 1 1 1 1 1 1 1 1 1 1 1 1 1 1 | 24 0 1 1 48 48 8 0 0 5 51 1 1 0 0 0 0 0 0 1 1 1 1 45 2 2 2 1 1 1 1 0 1 0 1 0 1 0 1 0 1 0 1 0 1 0 1 | 38 8 2 37 550 50 50 50 50 50 50 50 50 50 50 50 50 | 1 1 0 0 0 0 0 0 0 0 0 0 0 0 0 0 0 0 0 0 | |
| arber yiyeven raun raun rye ampisi ardenas ail ail amm aynde olt aat at a | 1177 0000 1122 254 264 307 266 308 265 273 333 2259 161 254 055 155 250 250 250 161 1159 219 222 241 166 0000 | 79 79 78 78 78 78 78 78 78 78 78 78 78 78 78 | 158 5 91 343 107 554 574 13 0 34 11 3 3 3 3 3 4 93 3 93 500 19 16 388 487 3 487 3 487 3 487 3 487 487 487 487 487 487 487 487 | 13. 22 0 0 1 3 12 10 22 0 0 0 0 0 1 20 0 0 0 0 0 0 0 0 0 0 0 0 0 0 0 0 0 | 3 38 38 38 38 38 38 38 38 38 38 38 39 39 39 39 39 39 39 39 39 39 39 39 39 | 4 0 12 12 16 0 25 16 0 1 1 1 1 1 1 1 1 1 3 3 3 0 0 1 1 1 1 1 | 0 0 0 0 0 0 0 4 10 0 0 0 0 0 0 0 0 0 0 0 | 2 0 0 0 0 0 0 0 0 0 0 0 0 0 0 0 0 0 0 0 | 15 0 0 2 2 35 5 11 1 1 0 0 0 0 0 0 0 0 0 0 0 0 0 0 0 | 24 0 1 1 48 48 8 0 0 5 51 1 1 0 0 0 0 0 0 1 1 1 1 45 2 2 2 1 1 1 1 0 1 0 1 0 1 0 1 0 1 0 1 0 1 0 1 | 38 2 2 3 5 5 5 5 5 5 5 5 5 5 5 5 5 5 5 5 5 | 1 1 0 0 0 0 0 0 0 0 0 0 0 0 0 0 0 0 0 0 | |
| arber (yiyieven (raun (raun (yiyeven (yiyev | 1177 000 1132 254 307 264 307 266 308 265 273 303 3259 161 254 255 250 308 1252 250 250 250 250 250 250 250 250 250 | 79 6 36 128 128 128 6 6 153 147 52 6 6 17 49 13 121 126 126 126 36 40 20 20 20 20 20 20 20 20 20 20 20 20 20 | 158 5 91 343 107 0 0 554 577 34 113 0 0 34 111 3 3 500 16 388 168 487 3 3 92 3 3 10 16 3 38 168 487 3 3 487 3 3 3 3 10 10 10 10 10 10 10 10 10 10 10 10 10 | 13. 22 0 0 1 3 1 1 51 87 51 87 51 87 52 9 44 88 177 2 4 0 0 0 0 5 5 5 6 11 1 1 2 0 0 1 1 1 3 3 3 6 12 0 0 1 1 1 2 1 1 2 1 1 2 1 1 3 1 1 2 1 1 3 1 | 3 38 38 38 38 38 38 38 38 38 39 39 39 39 39 39 39 39 39 39 39 39 39 | 4 4 4 4 4 4 4 2 2 2 9 9 2 9 9 | 0 0 0 0 0 0 0 0 0 0 0 0 0 0 0 0 0 0 0 | 2 0 0 5 3 3 3 2 0 0 0 0 0 0 0 0 0 0 0 0 0 0 0 0 | 15 0 0 0 2 2 35 5 11 0 0 0 0 0 0 0 0 0 0 0 0 0 0 0 0 0 | 24 0 0 1 1 48 48 48 50 0 0 0 0 1 1 1 1 1 1 1 1 1 1 1 1 1 1 1 | 38 8 1 15 0 0 8 1 17 1 28 8 1 16 1 17 1 28 1 18 1 17 1 1 1 1 1 1 1 1 1 1 1 1 1 1 | 1 1 0 0 0 0 0 0 0 0 0 0 0 0 0 0 0 0 0 0 | |
| Jyea a larber a larbe | 1177 0000 1132 254 224 264 307 266 308 265 273 333 259 161 264 063 1.25 250 250 251 252 252 252 252 253 337 0000 1855 253 259 250 250 250 250 250 250 250 250 250 250 | 79 79 78 78 78 78 78 78 78 78 78 78 78 78 78 | 158 5 91 343 107 554 574 13 0 34 11 3 3 3 3 3 4 93 3 93 500 19 16 388 487 3 487 3 487 3 487 3 487 487 487 487 487 487 487 487 | 13. 22 0 0 1 3 12 10 2 10 2 10 2 59 144 88 177 2 2 4 0 1 2 0 1 3 0 1 3 0 1 3 0 1 4 1 1 5 0 1 2 0 1 1 3 0 0 0 0 1 3 0 0 0 0 0 0 0 0 0 0 0 0 0 0 0 0 0 0 0 | 3 38 38 38 38 38 38 38 38 38 38 38 38 38 | 4 4 4 4 4 4 4 4 2 2 2 2 2 2 2 2 2 2 2 2 | 0 0 0 0 2 0 0 0 0 0 0 0 0 0 0 0 0 0 0 0 | 2 0 0 5 5 3 3 0 0 0 0 0 0 0 0 0 0 0 0 0 0 | 15 0 0 0 2 2 35 5 5 11 0 0 0 0 0 0 0 0 0 0 0 0 0 0 0 0 | 24 0 1 1 48 48 48 45 2 1 1 0 0 0 1 1 1 0 0 0 1 1 1 0 1 0 1 0 1 | 338 | 1 1 0 0 0 0 0 0 0 0 0 0 0 0 0 0 0 0 0 0 | |

| Pitching: (11th in A.L.) | | | | | | | | | | | | | | | |
|--------------------------|----|----|------|------|-----|------|------|-----|--------|------|-----|-----|-----|-----|----|
| PLAYER | W | L. | ERA | G | GS | CG | SHO | SV | IP | н | R | ER | HR | ВВ | SI |
| Barber | 1 | 0 | 6.00 | 4 | 2 | 0 | 0 | 0 | 11.2 | 8 | 9 | 8 | 2 | 13 | - |
| Blyleven | 16 | 15 | 2.82 | 38 | 38 | 17 | 5 | 0 | 278.1 | 267 | 95 | 87 | 21 | 59 | 22 |
| Campisi | 0 | 0 | 4.50 | 6 | 0 | 0 | 0 | 0 | 4.1 | 5 | 2 | 2 | 1 | 4 | |
| Corbin | 8 | 11 | 4.11 | 52 | 11 | 2 | 0 | 3 | 140.1 | 141 | 74 | 64 | 19 | 70 | 8 |
| Gebhard | 1 | 2 | 3.00 | 17 | 0 | 0 | 0 | 0 | 18.0 | 17 | 6 | 6 | 0 | 11 | 13 |
| Hall | 4 | 7 | 3.32 | 48 | 11 | 0 | 0 | 9 | 129.2 | 104 | 54 | 48 | 13 | 58 | 13 |
| Hamm | 2 | 4 | 6.75 | 13 | 8 | 1 | 0 | 0 | 44.0 | 55 | 33 | 33 | 7 | 18 | 10 |
| Haydel | 4 | 2 | 4.28 | 31 | 0 | 0 | 0 | 1 | 40.0 | 33 | 19 | 19 | 3 | 20 | 25 |
| Kaat | 13 | 14 | 3.32 | 39 | 38 | 15 | 4 | 0 | 260.1 | 275 | 104 | 96 | 16 | 47 | 13 |
| Luebber | 2 | 5 | 5.03 | 18 | 12 | 0 | 0 | 1 | 68.0 | 73 | 42 | 38 | 7 | 37 | 3 |
| Perranoski | 1 | 4 | 6.70 | 36 | 0 | 0 | 0 | 5 | 42.2 | 60 | 39 | 32 | 2 | 28 | 2 |
| Perry | 17 | 17 | 4.23 | 40 | 39 | 8 | 0 | 1 | 270.0 | 263 | 135 | 127 | 39 | 102 | 12 |
| Strickland | 1 | 0 | 1.45 | 24 | 0 | 0 | 0 | 1 | 31.1 | 20 | 14 | 5 | 2 | 18 | 2 |
| Williams | 4 | 5 | 4.15 | 46 | 1 | 0 | 0 | 4 | 78.0 | 63 | 44 | 36 | 7 | 44 | 4 |
| TOTALS | 74 | 86 | 3.81 | 160 | | 43 | 9 | 25 | 1416.2 | 1384 | 670 | 600 | 139 | 529 | 89 |
| | | | 107 | 72 T | WIN | e e: | ΓΑΤΙ | CTL | CE | | | | | | |

| LAYER | AVG | G | AB | R | Н | TB | 2B | 3B | HR | RBI | BB | SO | SB | G |
|-----------|------|-----------|-----------|--------------|---------------|-----------|---------|---------|---------|---------|---------|-----|--------|-------------|
| lams | .333 | 3 | 6 | 0 | 2 | 2 | 0 | 0 | 0 | 0 | 0 | 1 | 0 | |
| yleven | .160 | 39 | 94 | 9 | 15 | 17 | 2 | 0 | 0 | 6 | 2 | 36 | 0 | |
| orgmann | .234 | 56 | 175 | 11 | 41 | 54 | 4 | 0 | 3 | 14 | 25 | 25 | 0 | |
| raun | .289 | 121 | 402 | 40 | 116 | 143 | 21 | 0 | 2 | 50 | 45 | 38 | 4 | |
| rye | .241 | 100 | 253 | 18 | 61 | 76 | 9 | 3 | 0 | 12 | 17 | 38 | 3 | |
| arew | .318 | 142 | 535 | 61 | 170 | 203 | 21 | 6 | 0 | 51 | 43 | 60 | 12 | |
| orbin | .082 | 34 | 49 | 1 | 4 | 5 | 1 | 0 | 0 | 2 80 | 2 | 19 | 0 | |
| arwin | .267 | 145 | 513 | 48 | 137 | 227 | 20 | 2 | 22 | 80 | 38 | 145 | 2 | |
| empsey | .200 | 25 | 40 | 0 | 8 | 9 | 1 | 0 | 0 | 0 | 6 | 8 | 0 | |
| ebhard | | 13 | 0 | 0 | 0 | 0 | 0 | 0 | 0 | 0 | 1 | 0 | 0 | |
| oltz | .103 | 15 | 29 | 0 | 3 | 3 | 0 | 0 | 0 | 1 | 2 | 17 | 0 | |
| ranger | .200 | 63 | 10 | 0 | 2 | 3 | 1 | 0 | 0 | 0 | 0 | 5 | 0 | |
| ıth | .000 | 3 | 3 | 1 | 0 | 0 | 0 | 0 | Ò | 0 | 0 | 0 | 0 | |
| ilt | .444 | 10 | 27 | 6 | 12 | 16 | 1 | 0 | 1 | 6 | 0 | 1 | 0 | |
| ıat | .289 | 24 | 45 | 3 | 13 | 22 | 3 | 0 | 2 | 4 | 1 | 16 | 0 | |
| llebrew | .231 | 24 139 | 433 | 53 | 13 100 | 22 195 | 13 | 2 | 26 | 74 | 94 | 91 | Ö | |
| Roche | .091 | 62 | 11 | 3 53 2 | 1 | | 0 | 0 | 26 0 | 0 | 94 3 | 6 | 0 | |
| iebber | | | 0 | 0 | 0 | 0 | 0 | 0 | 0 | 0 | 0 | 0 | 0 | |
| anuel | .205 | 63 | 122 | 0 | 0 25 30 | 33 | 5 | 0 | ······i | | 4 | 16 | | |
| itterwald | .184 | 64 | 163 | 12 | 30 | 33 39 | 4 | ······i | ······i | 8 | 9 | 37 | 0 | |
| onzon | .273 | 55 | | 13 | 15 | 16 | 1 | 0 | 0 | | 8 | 12 | ·····i | |
| ettles | .204 | 102 | 55 235 | 13 28 | 15 48 | 69 10 | ·····5 | 2 | 4 | 5 15 | 32 | 52 | 4 | |
| iva | .321 | 10 | 28 | ·····-ī | 9 | 10 | ······· | 0 | Ó | | 2 | 5 | 0 | |
| erry | .155 | 35 | 71 | 3 | 11 | 12 | ······i | | 0 | ······i | 3 | 14 | | |
| ese | .218 | 132 | 197 | 23 | 43 | 65 | | 2 | 5 | 26 | 25 | 27 | ······ | |
| enick | .172 | 55 | 93 | 10 | 16 | 30 | 2 | | Δ | 8 | 15 | 25 | | |
| nof | .205 | 61 | 146 | | 30 | 52 | 11 | | | 12 | 6 | 27 | ······ | |
| derholm | .188 | 93 | 287 | 16 28 | 54 | 103 | 10 | | 13 | 35 | 19 | 48 | | |
| rickland | .333 | 25 | | 0 | | 100 | | | 13 0 | 2 | ·····•† | 70 | | |
| iompson | .276 | 144 | 573 | 54 | 158 | 204 | 22 | 6 | 4 | 48 | 34 | 57 | 3 | • • • • • • |
| war | .265 | 141 | 548 | 86 | 145 | 183 | 20 | 6 | 2 | 31 | 39 | 37 | 21 | |
| oodson | .080 | 36 | 88 | 4 | | 103 | 50 | | | 21 | 23 | 33 | 51 | |
| DTALS | .244 | 154 | 5234 | 537 | 1277 | 1800 | 182 | 31 | 93 | 506 | 478 | 905 | 53 | 1 |

| Pitching: (3rd in A.L.) | | | | | | | | | | | | | | | |
|-------------------------|----|----|------|-----|----|----|-----|----|--------|------|-----|-----|-----|-----|-----|
| PLAYER | W | L | ERA | G | GS | CG | SHO | SV | IP | Н | R | ER | HR | BB | SO |
| Blyleven | 17 | 17 | 2.73 | 39 | 38 | 11 | 3 | 0 | 287.1 | 247 | 93 | 87 | 22 | 69 | 228 |
| Corbin | 8 | 9 | 2.61 | 31 | 19 | 5 | 3 | 0 | 161.2 | 135 | 56 | 47 | 12 | 53 | 83 |
| Gebhard | 0 | 1 | 8.57 | 13 | 0 | 0 | 0 | 1 | 21.0 | 36 | 29 | 20 | 3 | 13 | 13 |
| Goltz | 3 | 3 | 2.67 | 15 | 11 | 2 | 0 | 1 | 91.0 | 75 | 30 | 27 | 5 | 26 | 38 |
| Granger | 4 | 6 | 3.00 | 63 | 0 | 0 | 0 | 19 | 89.2 | 83 | 42 | 30 | 7 | 28 | 45 |
| Kaat | 10 | 2 | 2.07 | 15 | 15 | 5 | 0 | 0 | 113.1 | 94 | 36 | 26 | 6 | 20 | 64 |
| LaRoche | 5 | 7 | 2.84 | 62 | 0 | 0 | 0 | 10 | 95.1 | 72 | 33 | 30 | 9 | 39 | 79 |
| Luebber | 0 | 0 | 0.00 | 2 | 0 | 0 | 0 | 0 | 2.1 | 3 | 0 | 0 | 0 | 2 | 1 |
| Norton | 0 | 1 | 2.81 | 21 | 0 | 0 | 0 | 0 | 32.1 | 31 | 14 | 10 | 1 | 14 | 22 |
| Perry | 13 | 16 | 3.34 | 35 | 35 | 5 | 2 | 0 | 217.2 | 191 | 93 | 81 | 14 | 60 | 85 |
| Strickland | 3 | 1 | 2.50 | 25 | 0 | 0 | 0 | 3 | 36.0 | 28 | 16 | 10 | 7 | 19 | 30 |
| Woodson | 14 | 14 | 2.71 | 36 | 36 | 9 | 3 | 0 | 251.2 | 193 | 93 | 76 | 19 | 101 | 150 |
| TOTALS | 77 | 77 | 2.84 | 154 | | 37 | 17 | 34 | 1399.1 | 1188 | 535 | 441 | 105 | 444 | 838 |

| TWINS AND SENA | TORS FRANCHISE | RECORDS BY DEC | ADE |
|-------------------------------------|----------------|----------------|-----------|
| TEAM(S) | YEARS | RECORD | WINNING % |
| Washington Senators | 1901-1909 | 480-833 | .366 |
| Washington Senators | 1910-1919 | 755-737 | .506 |
| Washington Senators | 1920-1929 | 792-735 | .519 |
| Washington Senators | 1930-1939 | 806-722 | .527 |
| Washington Senators | 1940-1949 | 677-858 | .441 |
| Washington Senators | 1950-1959 | 640-898 | .416 |
| Washington Senators/Minnesota Twins | 1960-1969 | 862-747 | .536 |
| Minnesota Twins | 1970-1979 | 812-794 | .506 |
| Minnesota Twins | 1980-1989 | 733-833 | .468 |
| Minnesota Twins | 1990-1999 | 718-833 | .463 |
| Minnesota Twins | 2000-2009 | 863-758 | .532 |
| Minnesota Twins | 2010-2019 | 765-855 | .472 |
| Minnesota Twins | 2020-2022 | 187-197 | .487 . |
| TOTALS | 1901-2022 | 9090-9088 | .481 |

| AVER AVG G AB R H TB 2B 3B HR RBI BB SO SB ams .212 .55 .66 .21 .14 .25 .2 .0 .3 .6 .17 .18 .2 gmann .265 .12 .34 .7 .9 .11 .2 .0 .0 .6 .10 .0 .0 um .283 .115 .36 .45 .102 .138 .28 .5 .6 .42 .74 .48 .4 se .263 .92 .278 .39 .73 .11 .9 .5 .6 .33 .35 .43 .3 .3 .2 .2 .44 . | | | 19 | <i>(</i> 3 | WIL | 99 | IAII | STIC | 5_ | | | | | | |
|--|---|---|---|--|--|---|---|---|---|--|--|---|---|---|-----------|
| men | atting: (1st in Majors) | | | | | | | | | | | | | | |
| ### 252 92 728 93 77 111 9 9 6 6 33 55 43 3 1 7 7 7 111 9 9 6 6 33 65 5 43 3 1 7 7 7 1 1 1 9 9 6 6 33 65 6 3 1 1 5 6 1 1 1 1 1 1 1 1 1 1 1 1 1 1 1 1 | AYER | AVG | | | | | | | | | | | | SB | G |
| ### 252 92 728 93 77 111 9 9 6 6 33 55 43 3 1 7 7 7 111 9 9 6 6 33 65 5 43 3 1 7 7 7 1 1 1 9 9 6 6 33 65 6 3 1 1 5 6 1 1 1 1 1 1 1 1 1 1 1 1 1 1 1 1 | ams | | 55 | 66 | 7 | 14 | | 2 | 0 | 3 | 6 | 17 | | 2 | |
| ### 252 92 728 93 77 111 9 9 6 6 33 55 43 3 1 7 7 7 111 9 9 6 6 33 65 5 43 3 1 7 7 7 1 1 1 9 9 6 6 33 65 6 3 1 1 5 6 1 1 1 1 1 1 1 1 1 1 1 1 1 1 1 1 | rgillallii | 203 | 115 | 361 | / | 102 | | <u>4</u> | | | 9 | <u>D</u> | 10 | | |
| From Sept. \$50, 149 \$88, 288, 202 \$72 \$0 1 6 \$62 \$62 \$55 4 | ie | .263 | 92 | 278 | 39 | 73 | 110 | 9 | 5 | 6 | | | 43 | | |
| In | rew | .350 | | | 98 | 203 | 273 | 30 | 11 | | | | 55 | 41 | |
| In | rwin | .252 | | 560 | 69 | 141 | 219 | 20 | 2 | 18 | 90 | | 137 | 5 | |
| Company Comp | le | .272 | 143 | | 88 | | | 25 | 6 | | 64 | 64 | 128 | 11 | |
| petrom | lt | .297 | 132 | 441 | 52 | 131 | 195 | 25 | 3 | | 58 | 29 | | 0 | |
| Section Sect | at | | 2 | 0 | 1 | | 0 | | 0 | 0 | | 0 | | 0 | |
| Intermedial 259 125 432 50 112 175 15 0 16 64 39 111 3 122 32 39 125 125 125 125 12 12 1 0 4 1 9 1 12 12 1 12 12 1 | ebrew | .242 | 69 | | 29 | 60 | 86 | 9 | 1 | 5 | | 41 | | 0 | |
| Internation 259 125 432 50 112 175 15 0 16 64 39 111 3 102 124 39 76 10 17 20 1 0 0 4 1 9 1 124 125 | | .250 | 15 | 48 | 4 | 12 | 14 | 2 | 0 | 0 | | | | <u>Q</u> | |
| Part | | | | | 37 | | | 11 | | 9 | | | | 0 | |
| 14 | terwald | .259 | 125 | 432 | 50 | | 1/5 | 15 | 0 | | 64 | | | 3 | |
| 11 | nzon | 224 | 39 | /b | 10 | 1/ | ZU | 1 | | | 4 | | | | |
| | d en | | 22 | 3/1 | 03 | | | 20 | | 10 | | 45 | | ·····- / ···· | |
| | isc if | 1/4 | 47 | 117 | 10 | | | ······ | ····· | ·····-†··· | 15 | | 27 | | |
| | !!lerholm | 297 | 35 | | 22 | | | ······ 7 | | ··········†···· | 1 | 21 | 16 | ······i | |
| Property 1 | rell | 265 | 124 | 438 | <u>43</u> | | | 15 | | ······i | | 21 | 56 | 13 | |
| ALS | | .225 | 99 | 347 | 29 | 78 | 98 | 13 | 2 | ·····i | 36 | 16 | 41 | ·····Āj | |
| ALS 270 162 5625 738 1521 2209 240 44 120 688 588 594 87 Toching: (6th in A.L.) WER W L ERA 6 GS C6 SH0 SV IP H R ER HR B8 UY 1 0 2.74 14 0 0 0 0 0 23.1 1.3 7 7 1 1.9 10 0 5 4.55 23 6 0 0 2 50.1 52 40 33 5 30 leven 2 1 2.52 40 40 2.3 9 0 37.5 0.29 109 91 16 67 leven 3 3 5.1 1 28 7 0 0 7 51.5 42 20 109 91 16 67 bine 1 1 1 2.52 40 40 2.3 9 0 37.5 0.29 109 91 16 67 bin 3 5 5.4 5.5 1 2.5 1 0 1 1 10.1 10.1 138 68 6.5 1 1 1 2 2 2 2 2 2 2 2 2 2 2 2 2 2 2 2 | lton | .177 | 37 | 96 | 13 | 17 | 32 | 1 | 1 | 4 | 8 | 17 | 28 | 0 | |
| Ching: (6th in A.L.) VER | ALS | .270 | 162 | 5625 | | 1521 | 2209 | 240 | 44 | 120 | 688 | 598 | 954 | 87 | |
| YER | | | | | | | | | | | | | | | |
| ury 1 0 0 2.74 | | | | | | | | | | | | | | | |
| ee 0 5 4.95 23 6 0 0 2 60.1 62 40 33 5 3 0 even 20 17 25 44 40 25 9 0 325 029 109 91 16 67 npbell 3 3 3 11 28 2 0 0 7 512 44 20 18 5 20 nm 8 5 30.4 51 7 1 0 14 148.1 22 42 58 50 7 60 meter 10 10 10 419 29 24 6 3 0 170 16 8 7 7 12 88 2 2 6 7 7 10 16 7 8 7 7 12 88 2 2 7 7 10 10 10 16 7 8 7 7 1 12 88 2 7 12 88 2 7 12 88 2 7 12 88 2 7 12 88 2 7 12 88 2 7 12 88 2 7 12 88 2 7 12 88 2 7 12 88 2 7 12 8 12 8 | YER | | ERA | | | | | | IP | | R | | | | |
| e | ıry | | 2.74 | 14 | 0 | 0 | | 0 | 23.1 | 13 | 7 | 7 | 1 | 19 | |
| District S | e | 5 | 4.95 | 23 | 6 | | | 2 | 60.1 | 62 | 40 | 33 | 5 | | |
| District S | even | | 2.52 | | 40 | | | <u>0</u> | 325.0 | 296 | 109 | 91 | | 67 | |
| Net | npbell | | | | 2 | | | | | | 20 | | 5 | | |
| 2 | | | | | / | ······ | <u>v</u> | | | 124 | 58 | 50 | / | | |
| | ker | | 4.19 | 29 | 24 | b | న | <u>V</u> | .1/0.1 | Ib/ | 8/ | /9 | 12 | 88 | |
| ds. 7 10 349 39 15 3 1 2 1420 138 69 55 14 41 1 12 440 29 28 7 2 0 1812 206 101 89 26 39 16 5 3 1 1 1.2 4 40 29 28 7 2 0 1812 206 101 89 26 39 16 5 3 1 1 1 2 1420 138 69 55 14 41 1 1 1 2 40 7 0 0 0 0 8 44.1 53 31 30 4 21 124 12 12 12 12 12 12 12 12 12 12 12 12 12 | | | | | | | <u>V</u> | | 106.1 | 120 | 20 | 25 | 4 | 29 | |
| ders | | | 2.40 | 34 | 10 | | 1 | | 142.0 | 120 | 00 | 02 | | 32 | • • • • • |
| ders 2 | | | 3.43 // // // / | 33 | | | | ····· ' | | 306 | 101 | 90 | | 41 | |
| 10 | dare | | | 27 | | ······ | ····· ' | ÿ | | | | 30 | | | |
| Section Sect | ckland | | 12.60 | | | | | | | 11 | 31 | 7 | | 61 | • • • • • |
| Section Sect | ndson | 10 8 | 12.00 | | | | | | | | | | | | |
| titing: (2nd in A.L.) VER AVG G AB R H TB 2B 3B HR RBI BB SO SB gmann 255 128 345 33 87 106 8 1 3 45 39 44 2 unn 280 129 23 64 5 14 19 2 0 1 8 7 11 0 unn 280 129 453 55 127 165 12 1 8 40 56 51 4 9 e 283 135 488 55 138 178 3 2 24 12 29 9 1 4 9 9 0 <td< td=""><td></td><td></td><td>3.9h</td><td>23</td><td>23</td><td>4</td><td>2</td><td>0</td><td>141.1</td><td>137</td><td>68</td><td>62</td><td>12</td><td>68</td><td></td></td<> | | | 3.9h | 23 | 23 | 4 | 2 | 0 | 141.1 | 137 | 68 | 62 | 12 | 68 | |
| e | | 81 81 | 3.77 | | | | 2 18 | | 1451.2 | | | | | 519 | 8 |
| e | tting: (2nd in A.L.) | 81 81 AVG | 3.77 19 7 | 74 T | WIN | S S | 2 18 TATI | STIC | 1451.2 S | 1443 | 692 | 608 | 115 | 519 | |
| Emeler | tting: (2nd in A.L.) YYER gmann | 81 81 AVG | 3.77 197 | 74 T AB 345 | WIN R 33 | S S' | 2 18 TATI: | STIC | 1451.2 S | 1443 HR | 692 RBI 45 | 608 BB | \$0 44 | 519 SB | |
| gmeler | tting: (2nd in A.L.) IYER gmann Irroue | 81 81 AVG 252 219 | 3.77 197 | 74 T AB 345 64 | WIN R 33 | S S' | 2 18 TATI TB 106 19 | STIC | 1451.2 S | 1443 HR | RBI 458 | 608 BB 39 7 | \$0 44 11 | 519 SB | |
| ew. 364 153 599 86 218 267 30 5 3 55 74 49 38 win 264 152 575 67 152 254 13 7 25 94 37 127 1 er. 264 152 575 67 152 254 13 7 25 94 37 127 1 er. 264 152 575 67 152 254 13 7 25 94 37 127 1 er. 265 37 12 16 20 0 2 0 0 3 8 6 3 8 6 3 8 2 1 6 1 4 1 1 1 1 1 1 1 1 1 1 1 1 1 1 1 1 | tting: (2nd in A.L.) IYER gmann Irque un | 81 81 AVG .252 .219 .280 | 3.77 197 6 128 23 129 | 74 T AB 345 64 453 | WIN R 33 5 53 | 87 14 127 | 2 18 TATI 106 19 165 | 2B 8 2 12 | 1451.2 S | 1443 HR | RBI 45 8 40 | 8B 39 7 56 | \$0 44 11 51 | 519 SB | |
| win | tting: (2nd in A.L.) VER gmann rque un e | 81 81 AVG .252 .219 .280 | 3.77 197 6 128 23 129 | AB 345 64 453 488 | R 33 5 5 53 52 | 87 14 127 138 | 2 18 TATI 106 19 165 178 | 2B 8 | 1451.2 S | 1443 HR | RBI | 8B 39 7 56 22 | \$0 | 519 SB | |
| rer | tting: (2nd in A.L.) YER gmann rgue un | AVE 252 219 280 283 | 3.77 197 6 128 23 129 135 | 74 T AB 345 64 453 488 0 | R 33 5 5 52 0 | # 87 14 127 138 | 2 18 TATI 106 19 165 178 0 | 2B 8 2 12 32 0 | 1451.2 S | 1443 HR | RBI 45 8 40 41 0 | 8B 39 7 56 22 0 | \$0 44 11 51 59 0 | \$B 2 0 4 1 0 0 | |
| nez | ttting: (2nd in A.L.) YYER gmann rque un e gmeier gwew | AVE 252 219 280 283 364 | 3.77 197 6 128 23 129 135 1 153 | AB 345 64 453 488 0 599 | R 33 5 53 52 0 86 | 87 14 127 138 0 218 | 2 18 TATI 106 19 165 178 0 | 2B 8 2 12 32 0 30 | 1451.2 S | 1443 HR | RBI 45 8 40 41 0 55 | 8B 39 7 56 22 0 | \$0 44 11 51 59 0 49 | \$B 2 0 4 1 0 0 | |
| | tting: (2nd in A.L.) VER gmann. que e e e e gmeier ew win | AVG 552 219 280 283 364 264 | 3.77 197 6 128 23 129 135 1 153 152 | AB 345 64 453 488 0 599 575 | R 33 5 53 52 0 86 67 | 87 14 127 138 0 218 152 | 2 18 TATI: TB 106: 19 165: 178: 0 267: 254 | 2B 8 2 12 32 0 30 13 | 1451.2 S | 1443 HR 3 1 8 2 0 3 25 | RBI 45 8 40 41 0 55 94 | 8B 39 7 56 22 0 74 37 | \$0 44 11 51 59 0 49 127 | \$B 2 0 4 1 0 0 | |
| 1 | tting: (2nd in A.L.) yer gmann rque un. e. gmeier eww | AVG .252 .219 .280 .283 .364 .264 .264 .262 | 3.77 197 6 128 23 129 135 1 153 153 152 24 | AB 345 64 453 488 0 599 575 57 | R 333 5 53 52 0 86 67 12 | 87 14 127 138 0 218 152 16 | 2 18 TATI 18 106 19 165 178 0 267 254 20 | 2B 8 2 12 32 0 30 13 | 1451.2 S | HR 3 1 1 8 8 2 0 0 3 3 2 5 0 0 | RBI 45 8 40 41 0 55 94 0 | 608 BB 39 7 56 22 0 74 37 8 | \$0 44 11 51 59 0 49 127 6 | \$B 2 0 4 1 0 0 | |
| nelley | tting: (2nd in A.L.) VER gmann rrque un e e gmeier ww win | AVG 252 219 280 283 364 264 281 208 | 3.77 197 6 128 23 129 135 1 153 152 24 82 | AB 345 64 453 488 0 599 575 57 168 | R 333 5 53 52 0 86 67 12 18 | H 87 14 127 138 0 218 152 16 35 | 2 18 TATI TB 106 19 165 178 0 267 257 20 36 | 2B 8 2 12 32 0 30 30 13 0 1 | 1451.2 S | HR 3 1 1 8 8 2 0 0 3 3 25 0 0 0 | RBI 45 8 40 41 0 0 55 94 0 0 3 | 88 88 39 7 56 22 0 74 37 8 12 | \$0 44 11 51 59 0 49 127 6 16 | \$B 2 0 4 1 0 0 | |
| behrew | tting: (2nd in A.L.) VER gmann rrque un e e gmeier ww win | 81 81 AVG 252 219 280 283 364 264 264 264 208 208 228 228 228 228 228 228 | 3.77 197 6 128 23 129 135 1 153 152 24 82 143 | AB 345 64 453 488 0 599 575 57 168 510 | R 33 5 53 52 0 86 67 12 18 68 | H 87 14 127 138 0 218 152 16 35 146 | 2 18 TATI TB 106 19 165 178 0 267 254 20 26 36 36 36 32 37 | 2B 8 2 12 32 0 30 30 13 0 1 | 1451.2 S | HR 3 1 1 8 2 2 0 0 3 3 25 0 0 19 | RBI 45 8 40 41 0 55 94 0 3 79 | 88 39 7 56 22 0 74 37 8 12 48 | \$0 44 11 51 59 0 49 127 6 16 112 | \$B 2 0 4 1 0 0 | |
| ick | tting: (2nd in A.L.) VER gmann ryue un gmeier ew win er er er | AVG 252 219 280 283 364 264 281 208 208 208 266 2554 | 3.77 197 6 128 23 129 135 1 152 24 82 143 79 | 74 T AB 345 64 453 488 599 575 57 168 510 197 | R 33 5 53 52 0 86 67 12 18 68 24 | H 87 14 127 138 0 218 152 16 35 146 50 | 2 18 TATI TB 106 19 165 178 0 267 254 20 36 237 61 | 2B 8 | 1451.2 S | HR 3 3 1 1 8 8 2 2 5 0 0 0 0 1 9 0 0 | RBI 45 8 40 41 0 55 94 0 79 16 | 8BB 399 7 566 222 0 744 37 8 8 12 48 14 | \$0 44 11 51 59 49 127 6 16 112 | \$B 2 0 4 1 0 0 | |
| 195 24 41 5 8 8 0 0 0 3 5 12 0 | ttting: (2nd in A.L.) VER gmann rque un gmeier ev ev er er del del del del del del | 81 81 AVG 252 219 280 283 364 264 281 208 268 268 268 279 290 290 290 290 290 290 290 29 | 3.77 197 6 128 23 129 135 1 153 152 24 82 143 79 32 | AB 345 64 453 488 0 599 575 57 168 510 197 88 | R 33 5 53 52 0 86 67 12 18 68 24 2 | H 87 14 127 138 0 218 152 16 35 146 50 17 | 2 18 TATI TB 106 19 165 178 0 267 254 20 36 237 61 19 | 2B 8 12 32 0 30 13 0 1 1 20 11 | 1451.2 S | HR 3 3 1 8 2 2 0 0 0 0 0 19 0 0 0 0 0 0 0 0 0 0 0 0 0 | RBI 45 8 40 0 55 94 0 3 79 16 3 3 | 8BB 399 7 566 22 2 37 4 37 8 12 48 14 4 4 | \$0 44 11 51 59 0 49 127 6 16 112 | \$B 2 0 4 1 0 0 | |
| a | ttting: (2nd in A.L.) VER gmann rque un gmeier ev ev er er del del del del del del | 81 81 AVG | 3.77 197 6 128 129 135 1 153 152 24 82 24 82 24 82 24 82 27 27 28 29 29 20 20 20 20 20 20 20 20 20 20 | AB 345 64 453 488 0 599 575 57 57 57 88 510 197 88 333 201 | R 33 5 53 52 0 86 67 12 18 68 24 2 | H 87. 14 127. 138. 0 0 218. 152. 166. 50. 17. 74. 48. | 2 18 TATI TB 106 19 165 178 0 267 254 20 36 23 61 19 | 2B 8 2 12 32 30 30 13 0 1 11 20 11 27 7 | 1451.2 S | HR 3 3 1 1 1 2 2 0 0 0 0 0 0 0 0 1 3 8 | RBI 45 8 40 0 55 94 0 3 79 16 3 3 54 26 | 608 BB 39 7 56 22 0 74 37 8 12 48 14 45 35 35 | \$0 44 11 51 59 0 127 6 16 112 112 16 12 6 13 | \$B 2 0 4 1 0 0 | |
| erholm | tting: (2nd in A.L.) VER gmann rque un b. c. gmeier ev wvin er er el idley bebrew ick | 81 81 AVE 252 219 280 283 364 264 281 208 286 224 234 232 232 239 195 | 3.77 197 6 128 23 129 135 15 153 152 24 82 143 79 32 122 76 24 | AB 345 64 453 488 0 599 575 57 168 510 197 88 333 201 41 | R 33 5 53 52 0 86 67 12 18 88 24 2 28 38 36 5 | H 87. 14 127. 138. 0 0 218. 152. 166. 50. 17. 74. 48. | 2 18 TATI TB 106 19 165 178 0 267 254 20 36 237 61 19 120 81 8 | 2B 8 2 12 32 30 30 13 0 1 11 20 11 27 7 | 1451.2 S | HR 3 3 1 1 1 2 2 0 0 0 0 0 0 0 0 1 3 8 | RBI 45 8 40 0 55 94 0 3 79 16 3 3 54 26 | 608 BB 39 7 56 22 0 74 37 8 12 48 14 45 35 35 | \$0 44 11 51 59 0 49 127 6 16 112 16 12 61 | \$B 2 0 4 1 0 0 | |
| etholm | tting: (2nd in A.L.) YER gmann rque un s gmeier ww win er er diey diey a | 81 81 AVG | 3.77 197 6 128 23 129 135 15 153 152 24 82 143 79 32 122 76 24 | AB 345. 64 453. 488. 0 599. 575. 57. 168. 510. 197. 88. 333. 201. 419. 459. | R 33 5 53 52 0 86 67 12 18 88 24 2 28 38 36 5 | H 87 14 127 138 0 218 152 16 35 146 50 17 74 48 8 131 | 2 18 TATI 18 106 19 165 178 0 257 257 254 20 36 236 61 19 19 100 81 81 81 | 2B 8 2 12 32 0 0 300 113 0 11 2 2 7 7 0 0 | 1451.2 S | #R 3 1 8 8 0 0 0 0 19 0 13 3 0 0 0 0 0 0 0 0 0 0 0 0 0 0 0 0 | RBI 45. 8 40. 41. 0 0. 33. 54. 26. 3 | 8B 39 7, 56 22 0 74 37, 48 14 44 45 35 5 5 27 | \$0 44 11 51 59 0 49 127 6 16 112 16 12 61 | \$B 2 0 4 1 0 0 | |
| ALS 272 163 5632 673 1530 2127 190 37 111 632 520 791 74 Ching: (6th in A.L.) YER W L ERA G GS CG SHO SV IP H R ER HR BB 177 8 9 4.12 32 22 4 1 0 164.0 159 83 75 19 80 14 77 gmeler 17 17 2.66 37 37 19 3 0 281.0 244 99 83 14 77 gmeler 5 3 4.50 50 0 0 0 4 91.2 92 46 46 7 26 18 4 6 4.09 26 12 2 0 1 98.2 99 47 45 9 56 19 10 10 10 10 10 10 10 10 10 10 10 10 10 | tting: (2nd in A.L.) YER gmann rque un 2. 2. 2. 2. 2. 2. 2. 2. 2. 2. 2. 2. 2. | 81 81 AVG 252 259 260 283 364 264 281 208 286 264 133 222 239 195 285 285 | 3.77 197 6 128 23 129 135 153 152 24 82 143 79 32 129 129 24 82 143 179 176 24 24 24 24 24 24 24 24 25 26 27 27 27 27 27 27 27 27 27 27 | AB 345 64 453 488 0 579 575 57 168 510 197 88 333 201 41 45 45 45 45 46 46 46 46 46 46 46 46 46 46 | R 33 5 53 52 0 67 12 18 68 24 24 28 36 55 36 55 36 56 37 10 10 10 10 10 10 10 10 10 10 10 10 10 | 87 87 14 127 138 0 218 152 16 355 146 50 177 174 48 8 8 131 19 | 2 18 TATI 106 105 178 0 267 254 20 36 237 61 11 19 120 8 190 26 | 2B 8 2 12 32 0 0 300 113 0 11 2 2 7 7 0 0 | 1451.2 S | HR 3 3 1 1 8 8 0 0 0 0 0 0 0 0 0 0 0 0 0 0 0 0 | RBI 45. 8 40. 41. 0 0. 16. 3 79. 16. 3 . 3 . 3 . 3 . 3 . 3 . 3 . 3 . 3 . 3 | 8BB 39 7 566 22 0 0 74 8 12 48 14 4 5 35 5 27 6 6 | \$0 44 11 51 59 0 49 127 6 16 112 16 12 16 112 31 31 32 | \$B 2 0 4 1 0 0 | |
| ALS | tting: (2nd in A.L.) YER gmann gmann gmeier ew win er er er el e. l. ddley brow cck | 81 81 AVE | 3.77 197 6 128 23 129 135 153 152 24 82 143 79 32 122 76 24 127 44 141 | AB 345 64 453 488 599 575 57 168 510 197 88 333 201 41 459 97 464 | R 33 55 53 52 0 86 67 12 18 18 28 28 28 36 55 43 10 63 | H 87 127 138 0 218 152 16 35 17 77 748 8 131 19 19 128 | 2 18 TATI 18 106 19 165 178 20 267 20 36 237 237 61 19 120 81 81 81 190 262 | 2B 8 | 1451.2 S | 1443 HR 3 1 1 2 0 0 3 25 0 19 0 13 8 8 13 2 2 10 | RBI 45 8 40 41 1 55 94 1 6 3 3 57 1 1 3 1 5 1 | 608 88 39 7 56 22 0 0 74 37 8 8 12 48 44 45 55 57 66 68 77 88 88 19 10 10 10 10 10 10 10 10 10 10 | \$0 44 11 51 59 0 49 127 61 16 112 61 12 61 12 62 12 63 12 63 12 63 63 64 64 65 65 65 65 65 65 65 65 65 65 | \$B 2 0 4 1 0 0 | |
| Ching: (6th in A.L.) VER W L ERA G G GS CG SH0 SV IP H R ER HR BB UTY B 9 4,12 32 22 4 1 0 164.0 159 83 75 19 80 77 19 80 83 75 19 80 81 47 77 266 87 87 87 88 94 4,12 32 22 4 1 0 0 4 4 91 83 14 77 26 87 88 94 4,12 96 83 14 77 26 88 89 94 16 17 17 26 18 18 18 18 18 18 18 18 18 18 18 18 18 | tting: (2nd in A.L.) YER gmann rque un B. | 81 81 AVE | 3.77 197 6 128 23 129 135 153 152 24 82 143 79 32 122 76 24 127 44 141 | AB 345 64 453 488 0 599 575 57 168 510 197 88 333 201 419 459 97 464 429 | R 33 55 53 52 0 86 67 12 18 18 28 28 28 36 55 43 10 63 | H 87 127 138 0 218 152 16 35 17 77 748 8 131 19 19 128 | 2 18 TATI 18 106 19 165 178 20 267 20 36 237 237 61 19 120 81 81 81 190 262 | 2B 8 2 2 12 12 13 13 13 13 14 15 17 17 17 17 17 17 17 17 17 17 17 17 17 | 3B 10 10 11 11 11 11 11 11 11 11 11 11 11 | 1443 HR 3 1 1 2 0 0 3 25 0 19 0 13 8 8 13 2 2 10 | RBI 45 8 40 41 1 55 94 1 6 3 3 57 1 1 3 1 5 1 | 608 88 39 7 56 22 0 0 74 37 8 8 12 48 44 45 55 57 66 68 77 88 88 19 10 10 10 10 10 10 10 10 10 10 | \$0 44 11 51 59 0 49 127 61 16 112 61 12 61 12 62 12 63 12 63 12 63 63 64 64 65 65 65 65 65 65 65 65 65 65 | \$B 2 0 4 1 0 0 | |
| VYER W L ERA G CS CG SHO SV IP N R ER HR B8 ury 8 9 4.12 32 22 4 1 0 1640 159 83 75 19 80 even 17 17 2.66 37 37 19 3 0 281.0 244 99 83 14 77 gmeier 5 3 4.50 50 0 0 0 4 91.2 92 46 46 7 26 ler 4 6 4.09 26 12 2 0 1 98.2 91 47 45 9 56 ler 4 6 4.09 29 15 1 0 0 12,1 109 37 35 4 5.5 lon 7 6 5.30 29 1 | ttting: (2nd in A.L.) YER gmann rgrue un e. e. e. e. e. e. d. d. d. d. dele e. t. dele e. t. dele dele dele dele dele dele dele del | 81 81 AVG .252 .219 .280 .283 .364 .264 .264 .264 .264 .264 .264 .264 .2 | 3.77 197 128 23 129 135 153 152 24 82 123 129 124 82 124 82 127 76 24 127 44 141 | AB 345 64 453 488 0 599 575 168 510 197 88 333 201 41 459 97 464 229 | R 33 35 55 52 0 86 86 12 18 24 22 36 55 43 10 63 43 25 | 87 14 127 138 152 166 35 146 35 146 35 146 48 48 48 131 19 128 566 666 | 2 18 TATI. TB 106 19 165 178 0 0 267 220 36 20 36 19 120 81 81 8 8 199 120 81 120 81 82 72 81 82 81 82 81 81 81 81 81 81 81 81 81 81 81 81 81 | 2B 8 2 2 32 32 30 13 1 200 11 11 2 7 7 7 7 0 16 1 18 4 6 | 38 38 1 1 1 1 1 1 1 1 1 1 1 1 1 1 1 1 1 | #R 3 1 8 2 0 0 19 19 0 13 13 22 10 0 4 | RBI 45 8 40 55 59 16 3 3 57 57 13 19 25 | 8BB 399 7 74 377 8 8 12 48 44 4 4 4 4 4 4 4 4 4 4 4 4 4 4 4 4 | \$0 44 111 51 59 0 49 127 66 112 16 112 61 12 61 12 61 12 62 63 64 72 72 74 74 74 74 74 74 74 74 74 74 74 74 74 | \$\frac{SB}{4}\$ \$\frac{2}{4}\$ \$\frac{1}{4}\$ \$ | |
| ury 8 9 4.12 32 22 4 1 0 164.0 159 83 75 19 80 even 17 17 2.66 37 37 19 3 0 281.0 244 99 83 14 77 gmeler 5 3 4.50 50 0 0 0 4 91.2 52 46 46 7 2.6 left 4 6 4.99 26 12 2 0 1 382 91 47 45 9 56 10 10 10 10 10 10 10 10 10 10 10 10 10 | tting: (2nd in A.L.) YER gmann rgue un gmeier eve win er er er deley betrew eck eck a f erholm ell mpson | 81 81 AVG .252 .219 .280 .283 .364 .264 .264 .264 .264 .264 .264 .264 .2 | 3.77 197 128 23 129 135 153 152 24 82 123 129 124 82 124 82 127 76 24 127 44 141 | AB 345 64 453 488 0 599 575 168 510 197 88 333 201 41 459 97 464 229 | R 33 35 55 52 0 86 86 12 18 24 22 36 55 43 10 63 43 25 | 87 14 127 138 152 166 35 146 35 146 35 146 48 48 48 131 19 128 566 666 | 2 18 TATI. TB 106 19 165 178 0 0 267 220 36 20 36 19 120 81 81 8 8 199 120 81 120 81 82 72 81 82 81 82 81 81 81 81 81 81 81 81 81 81 81 81 81 | 2B 8 2 2 32 32 30 13 1 200 11 11 2 7 7 7 7 0 16 1 18 4 6 | 38 38 1 1 1 1 1 1 1 1 1 1 1 1 1 1 1 1 1 | #R 3 1 8 2 0 0 19 19 0 13 13 22 10 0 4 | RBI 45 8 40 55 59 16 3 3 57 57 13 19 25 | 8BB 399 7 74 377 8 8 12 48 44 4 4 4 4 4 4 4 4 4 4 4 4 4 4 4 4 | \$0 44 111 51 59 0 49 127 66 16 112 16 112 61 12 61 12 61 12 61 12 62 12 63 64 12 64 12 64 12 64 12 64 12 64 12 64 12 64 12 64 12 64 12 64 12 64 12 64 12 64 12 64 12 64 12 64 12 12 12 12 12 12 12 12 12 12 12 12 12 | \$\frac{SB}{4}\$ \$\frac{2}{4}\$ \$\frac{1}{4}\$ \$ | |
| even 17 2.66 37 37 19 3 0 281.0 244 99 83 14 77 gmeler 5 3 4.50 50 0 0 0 4 91.2 92 46 46 7 2.6 left 4 6 4.09 26 12 2 0 1 98.2 91 47 45 9 56 logical bear 1 6 5 6 6 8 40 0 0 19 120.1 109 37 35 4 55 logical bear 1 6 5 7 2.6 5 8 7 | tting: (2nd in A.L.) YER gmann rrque un gmeier ew win rer er e. l. ddley brew c.ck f f ell mpson ALS ching: (6th in A.L.) | 81 81 AVG | 3.77 197 6 128 23 129 135 153 152 24 143 79 122 76 24 127 44 116 116 97 | AB 345 64 453 488 0 575 575 575 168 510 197 197 488 333 201 41 459 459 469 469 469 469 469 469 469 46 | R 33 3 5 5 5 0 0 6 6 7 1 2 2 4 3 6 6 8 6 6 6 7 2 1 8 8 6 6 8 6 6 7 2 2 8 8 1 0 0 6 6 3 1 0 0 6 6 3 2 6 6 7 3 | H 87 14 127 138 0 0 218 152 16 35 55 17 74 48 8 8 13 12 12 12 13 14 15 15 16 16 16 17 17 18 18 18 18 18 18 18 18 18 18 18 18 18 | 2 18 TATI 106 106 118 108 108 108 108 108 108 108 108 108 | 28 8 22 12 32 0 30 30 13 0 1 11 20 11 11 20 16 16 18 4 4 6 | 38 1 0 0 0 0 0 0 0 0 0 0 0 0 0 0 0 0 0 0 | HR 3 3 1 1 8 8 2 0 0 3 1 0 0 1 1 1 1 1 1 1 1 1 1 1 1 1 1 | RBI 45. 8 40. 44. 40. 55. 94. 41. 3 3. 3 54. 13. 55. 57. 13. 55. 57. 57. 56. 57. 57. 57. 57. 57. 57. 57. 57. 57. 57 | 88 39 7 56 22 2 0 7 74 3 3 1 2 1 2 2 4 8 4 4 4 4 4 5 5 5 6 6 7 7 7 7 7 7 7 7 7 7 7 7 7 7 7 | \$0 444 441 111 111 151 59 59 1227 66 6 66 166 366 112 112 112 12 66 112 12 12 66 68 27 791 | \$\begin{array}{c} \$SB & 2 & 0 & 0 & 0 & 0 & 0 & 0 & 0 & 0 & 0 | |
| gmeier 5 3 4.50 50 0 0 0 4 91.2 92 46 46 7 26 er 4 6 40 9 26 12 2 0 1 98.2 91 47 45 9 56 er 9 147 45 | tting: (2nd in A.L.) YER gmann rque un. 2. 2. 2. 2. 2. 2. 2. 2. 2. 2. 2. 2. 2. | 81 81 AVG .252 .219 .280 .283 .364 .264 .264 .280 .288 .288 .298 .298 .298 .298 .298 .298 | 3.77 197 6 128 23 129 135 135 152 24 24 143 79 32 122 124 127 44 1116 97 163 | AB 345 64 453 488 0 0 575 577 168 510 197 88 333 201 41 41 459 97 464 459 97 464 459 98 98 98 98 98 98 98 98 98 9 | R 333 5 5 5 5 5 5 5 5 5 5 5 5 5 5 5 5 5 | H 87 14 14 127 218 138 152 16 55 174 88 8 131 131 132 152 153 153 153 153 153 153 153 153 153 153 | 2 18 TATI 106 106 118 108 108 108 108 108 108 108 108 108 | 2B 8 22 12 32 32 30 13 30 11 1 20 11 1 1 1 1 1 1 1 1 1 1 1 1 1 1 | 38 1 0 0 0 0 0 0 0 0 0 0 0 0 0 0 0 0 0 0 | HR 3 3 1 1 1 2 2 2 0 0 0 0 0 1 3 8 0 0 1 3 1 3 1 2 2 0 0 0 0 0 0 0 1 1 3 1 2 0 0 0 0 0 0 0 0 0 0 0 0 0 0 0 0 0 0 | RBI 455 8 8 40 0 0 555 94 16 26 6 32 8 6 32 R | 88 88 39 7 7 66 22 20 74 37 48 44 45 35 5 6 6 6 7 7 8 8 14 4 4 4 5 6 6 6 6 6 6 7 7 8 8 8 8 8 8 8 8 8 8 8 8 8 | \$\square\$0\$ 444 111 51 59 90 49 127 6 61 16 61 62 12 12 12 12 27 29 791 | \$88 | |
| gmeier 5 3 4.50 50 0 0 0 4 91.2 92 46 46 7 26 1er 4 6 409 26 12 2 0 1 98.2 91 47 45 9 56 1pplel 8 7 263 63 0 0 0 19 120.1 109 37 35 4 55 1pplel 8 7 2.63 63 0 0 0 19 120.1 109 37 35 4 55 1pplel 8 7 2.63 63 0 0 0 19 120.1 109 37 35 4 55 1pplel 8 7 2.63 63 0 0 0 0 19 120.1 109 37 35 4 55 1pplel 8 7 10 10 10 12.1 133 78 66 8 40 1pplel 8 7 10 10 10 10 10 10 10 10 10 10 10 10 10 | tting: (2nd in A.L.) YER gmann ryue un gmeier ew win er er el diey betrew ick die diey betrew ick ching: (6th in A.L.) YER un | 81 81 AVG .252 .219 .280 .283 .364 .264 .264 .280 .288 .288 .298 .298 .298 .298 .298 .298 | 3.77 197 6 128 23 129 135 153 152 24 82 143 79 122 76 24 141 116 97 163 | AB 345 64 453 488 0 599 575 57 168 510 197 197 264 41 429 27 464 464 5632 | R 33 5 5 5 5 5 673 | H 87 14 14 127 218 138 152 16 55 174 88 8 131 131 132 152 153 153 153 153 153 153 153 153 153 153 | 2 18 TATI 106 106 118 108 108 108 108 108 108 108 108 108 | 2B 8 22 12 32 32 30 13 30 11 1 20 11 1 1 1 1 1 1 1 1 1 1 1 1 1 1 | 38 1 0 0 0 0 0 0 0 0 0 0 0 0 0 0 0 0 0 0 | #R 3 3 1 8 8 2 0 0 0 0 13 8 8 0 13 13 13 14 111 ## 159 | RBI 45. 8. 8. 40. 41. 41. 41. 41. 41. 41. 41. 41. 41. 41 | 88 39 7 7 55 6 22 2 0 7 4 8 8 14 4 4 4 4 5 5 5 5 7 7 7 7 8 8 8 14 14 14 15 15 15 15 15 15 15 15 15 15 | \$\square\$0\$ 444 111 51 59 90 49 127 6 61 16 61 62 12 12 12 12 27 29 791 | \$\section{\setion{\setion{\section{\setion{\section{\setion{\setion{\section{\section{\section{\setio | |
| npbell 8 7 2.63 63 0 0 0 19 120.1 109 37 35 4 55 bin 7 6 530 29 15 1 0 0 112.1 133 78 66 8 40 ker 16 14 3.29 37 37 11 1 0 212.1 133 78 66 8 40 12 12 12 12 12 12 12 12 12 12 12 12 12 | tting: (2nd in A.L.) VER gmann rque un 2 2 2 2 2 3 3 4 6 6 6 6 6 6 6 6 6 7 6 7 6 7 6 7 6 7 7 7 8 8 8 8 | 81 81 AVG | 3.77 197 6 128 23 129 135 152 24 82 143 79 32 122 143 79 163 82 144 141 16 97 163 | AB 345 453 458 64 459 575 57 168 88 8 2001 44 459 99 97 464 459 229 456 5632 6 6 32 37 37 37 | R 333 355 55 5 5 5 5 5 5 5 5 5 5 5 5 5 5 | H 87 14 127 138 0 152 16 152 16 152 16 17 74 48 8 8 13 13 13 13 14 15 17 17 17 17 17 17 17 17 17 17 17 17 17 | 2 18 TATI 106 106 118 108 108 108 108 108 108 108 108 108 | 28 8 8 2 2 12 32 32 30 13 3 13 14 20 15 11 11 12 2 7 7 7 7 7 7 7 7 7 7 16 16 19 10 10 10 10 10 10 10 10 10 10 10 10 10 | 38 38 1 1 0 0 1 1 1 1 1 1 1 1 1 1 1 1 1 1 1 | HR 3 3 1 8 8 9 2 0 0 0 0 1 1 9 0 1 1 1 1 1 1 1 1 1 1 1 1 | RBI 455 8 40 0 0 555 5 5 632 R 8 8 8 9 9 9 9 9 | BB 39 7 7 556 56 56 57 7 7 4 37 7 4 4 4 4 5 5 5 27 6 6 4 8 11 22 2 520 ER 75 8 8 3 8 3 | \$\square\$0\$ 444 111 51 59 90 49 127 6 61 16 61 62 12 12 12 12 27 29 791 | \$\frac{1}{5}\$\$ \$\frac{2}{0}\$\$ \$\frac{2}{0}\$\$ \$\frac{1}{4}\$\$ \$\frac{1}{1}\$\$ \$\frac{1}{0}\$\$ \$\frac{3}{3}\$\$ \$\frac{3}{3}\$\$ \$\frac{3}{3}\$\$ \$\frac{3}{12}\$\$ \$\frac{1}{0}\$\$ \$\frac{0}{0}\$\$ \$\frac{0}{0}\$\$ \$\frac{0}{0}\$ \$\frac{0}{0}\$ \$\frac{0}{7}\$ \$\frac{7}{4}\$ \$ \$\frac{8}{8}\$ \$\frac{8}{7}\$ \$\frac{7}{7}\$ | |
| bin 7 6 530 29 15 1 0 0 112.1 133 78 66 8 40 ker 16 14 3.29 37 37 11 1 0 248.2 234 105 91 24 97 1 1 0 0 0 1.22 1 1 1 1 1 1 1 1 1 1 1 1 1 1 1 1 1 | tting: (2nd in A.L.) YER gmann rysue un 2 gmeeier ew wwin er er ei dil diley bebrew ick ei i fri erholin eil myson ALS ching: (6th in A.L.) YER even gmeeier | 81 81 AVG | 3.77 192 6 6 228 229 229 239 135 153 1592 24 24 24 141 116 116 117 117 118 119 119 119 119 119 119 119 119 119 | AB 345 453 455 455 455 455 455 455 455 455 | R 33 35 52 5 5 5 5 5 5 5 5 5 5 5 5 5 5 5 | H 87 14 127 138 0 152 16 152 16 152 16 17 74 48 8 8 13 13 13 13 14 15 17 17 17 17 17 17 17 17 17 17 17 17 17 | 2 18 TATI 106 106 118 108 108 108 108 108 108 108 108 108 | 28 8 8 2 2 12 32 32 30 13 3 13 14 20 15 11 11 12 2 7 7 7 7 7 7 7 7 7 7 16 16 19 10 10 10 10 10 10 10 10 10 10 10 10 10 | 38 38 1 1 0 0 1 1 1 1 1 1 1 1 1 1 1 1 1 1 1 | HR 3 3 1 8 8 9 2 0 0 0 0 1 1 9 0 1 1 1 1 1 1 1 1 1 1 1 1 | RBI 45. 8. 8. 40. 41. 41. 41. 41. 41. 41. 41. 41. 41. 41 | BB 39 39 7 7 5 56 6 8 8 14 4 4 5 5 5 5 27 22 22 520 ER 7 5 8 8 3 4 4 6 4 4 5 4 4 5 5 5 5 6 6 6 4 8 6 6 6 6 6 6 6 6 6 6 6 6 6 6 6 | \$\square\$0\$ 444 111 51 59 90 49 127 6 61 16 61 62 12 12 12 12 27 29 791 | \$\frac{\sqrt{SB}}{2}\$ \$\frac{2}{0}\$ \$\frac{3}{4}\$ \$\frac{4}{1}\$ \$\frac{1}{0}\$ \$\frac{3}{0}\$ \$\frac{3}{0}\$ \$\frac{3}{0}\$ \$\frac{1}{0}\$ \$1 | |
| Mer 16 14 3.29 37 37 11 1 0 248.2 234 105 91 24 97 L 0 0 0 62 24 5 1 1 174.1 192 81 63 14 45 LS 0 0 3 15.1 130 57 57 9 25 Ms 4 5 4.46 35 10 0 0 3 115.1 130 57 57 9 25 Prise 0 2 5.40 2 2 0 0 10 18 8 6 2 4 | tting: (2nd in A.L.) VER gmann rque un 2 2 2 2 2 3 3 4 6 6 6 6 6 6 7 6 7 6 7 6 7 7 7 8 8 8 8 8 | 81 81 AVG | 3.77 192 6 128 23 23 135 159 159 153 153 153 152 24 24 24 143 143 141 141 161 97 163 | AB 3,455 64 453 488 0 0 599 1575 575 575 576 168 88 333 331 44 459 99 99 264 45 5652 26 6 6 6 6 6 6 6 6 6 6 6 6 6 6 6 | R 33 5 5 5 5 5 5 5 5 5 5 5 5 5 5 5 5 5 5 | H 87 87 14 127 138 152 218 155 16 16 335 146 8 8 152 146 153 11 12 12 18 18 18 18 18 18 18 18 18 18 18 18 18 | 2 18 TATI 106 106 118 108 108 108 108 108 108 108 108 108 | 28 8 8 9 12 12 12 12 12 12 12 12 12 12 12 12 12 | 38 38 1 1 0 0 0 1 1 1 1 1 1 1 1 1 1 1 1 1 1 | HR 3 3 3 3 2 2 5 5 6 0 0 0 0 0 0 0 0 0 0 0 0 0 0 0 0 0 | RBI 455 8 440 0 555 94 457 13 557 13 15 15 19 19 19 19 19 19 19 19 19 19 19 19 19 | BB 39 7 7 556 56 56 56 56 56 56 56 56 56 56 56 56 | \$\square\$0\$ 444 111 51 59 90 49 127 6 61 16 61 62 12 12 12 12 27 29 791 | \$\frac{1}{5}\$ \$\frac{1}{5}\$ \$\frac{2}{5}\$ \$\frac{1}{5}\$ \$\ | |
| 1 0 0 16.20 4 0 0 0 4.2 10 11 9 0 4 17. 10 10 3.26 28 24 5 1 1 174.1 192 81 63 14 45 185 4 5 4.46 35 10 0 0 3 115.1 130 57 57 9 25 185 0 2 5.40 2 2 1 0 0 10.1 8 8 6 2 4 | ttting: (2nd in A.L.) VER gmann ryque un e. e. gmeier ev wwin er er er idley bebrew lick // a ff erboin el el mpson ALS ching: (6th in A.L.) VER VER VER VER VER VER VER VE | 81 81 AVG 252 219 280 283 364 264 264 268 268 268 268 268 268 268 276 272 272 289 285 285 285 285 285 277 272 272 272 273 274 275 275 277 277 277 277 277 277 277 277 | 3,77 193 6 128 223 23,195 153 153 153 153 24 24 24 24 24 116 116 116 116 3 ERA 4,12 2,63 4,50 4,09 4,09 | AB 345 345 64 453 488 488 489 599 575 575 576 510 88 201 441 459 299 333 201 464 5632 6 6 32 37 50 6 6 6 6 6 6 6 6 6 | R 33 3 5 5 5 5 5 5 5 5 5 5 5 5 5 5 5 5 5 | H 87 87 14 127 138 152 218 155 16 16 335 146 8 8 152 146 153 11 12 12 18 18 18 18 18 18 18 18 18 18 18 18 18 | 2 18 TATI TB 106. 199 165. 178 267 2254 20 36 237 61 191 120 81 81 81 82 722 725 86 2127 SH0 0 0 | 28 8 8 9 9 9 9 9 9 9 9 9 9 9 9 9 9 9 9 9 | 38 1 1 0 0 0 1 1 1 1 1 1 1 1 1 1 1 1 1 1 | HR 8 8 2 0 0 3 3 25 5 5 1 0 0 0 0 1 1 1 1 1 1 1 1 1 1 1 1 | RBI 45. 8. 8. 40. 0. 0. 0. 0. 0. 0. 0. 0. 0. 0. 0. 0. 0 | BB 339 57 66 66 74 74 45 45 55 520 ERR 75 35 83 35 35 | \$\square\$0\$ 444 111 51 59 90 49 127 6 61 16 61 62 12 12 12 12 27 29 791 | \$\frac{\$\scrt{SB}}{2}\$ \$\frac{2}{0}\$ \$\frac{1}{0}\$ \$ | |
| tz 10 10 3.26 28 24 5 1 1 174.1 192 81 63 14 45 ds 4 5 4.46 35 10 0 0 3 115.1 130 57 57 9 25 thes 0 2 5.40 2 2 1 0 0 10.1 8 8 6 2 4 | tting: (2nd in A.L.) YER gmann rque un 9 9 9 9 www. win er er nez e. e. didley brew eck a 1 1 1 erholm ell mpson ALS ching: (6th in A.L.) YER ryv even gmeler ler npbell bin | 81 81 AVG 252 219 280 283 364 264 264 268 268 268 268 268 268 268 276 272 272 289 285 285 285 285 285 277 272 272 272 273 274 275 275 277 277 277 277 277 277 277 277 | 3,77 192 6 128, 23 23 135 152 153 153 152 24 24 143 32 122 127 144 1116 97 163 | AB 3455 664 453 488 0 0 599 1575 575 575 575 576 888 333 333 458 459 97 565 653 26 655 65 65 65 65 65 65 65 65 65 65 65 6 | R 3 3 5 5 5 5 2 0 8 6 6 7 1 2 2 8 6 8 6 6 7 3 1 8 1 8 1 8 1 8 1 8 1 8 1 8 1 8 1 8 1 | H 87 87 14 127 138 152 218 155 16 16 335 146 8 8 152 146 153 11 12 12 18 18 18 18 18 18 18 18 18 18 18 18 18 | 2 18 TATI TB 106. 199 165. 178 267 2254 20 36 237 61 191 120 81 81 81 82 722 725 86 2127 SH0 0 0 | 28 8 8 9 9 9 9 9 9 9 9 9 9 9 9 9 9 9 9 9 | 38 1 1 0 0 0 0 0 0 0 0 0 0 0 0 0 0 0 0 0 | HR 3 3 3 5 5 5 5 5 5 5 5 5 5 5 5 5 5 5 5 | RBI 455 8 440 0 555 94 45 256 632 R 8 83 99 94 467 37 78 | BB BB 39 | \$\square\$0\$ 444 111 51 59 90 49 127 6 61 16 61 62 12 12 12 12 27 29 791 | \$\begin{array}{c} \$SB \\ 2 \\ 0 \\ 4 \\ 1 \\ 1 \\ 0 \\ 0 \\ 388 \\ 1 \\ 2 \\ 0 \\ 0 \\ 0 \\ 0 \\ 0 \\ 0 | |
| thes 0 2 5.40 2 2 1 0 0 10.1 8 8 6 2 4 | tting: (2nd in A.L.) YER gmann rque un 2. 2. 2. 2. 2. 2. 2. 2. 3. 4. 4. 4. 4. 4. 5. 6. 6. 6. 6. 6. 6. 6. 6. 6. 6. 6. 6. 6. | 81 81 AVG 252 219 280 283 364 284 284 284 285 286 286 286 287 289 289 289 289 289 289 289 289 289 289 | 3,77 193 6 128 223 23,195 141 152 242 242 142 141 116 1163 ERA 4,12 2,63 4,50 4,09 5,30 5,30 5,30 5,30 5,30 5,30 5,30 5,30 | AB 345 345 345 345 345 345 345 345 345 345 | R R 33 3 55 52 0 6 86 86 67 12 18 8 8 8 8 9 12 12 12 12 12 12 12 12 12 12 12 12 12 | ## 87 | 2 18 TATI TB 106. 199 165. 178 267 2254 20 36 61 19 19 19 19 19 19 19 19 19 19 19 19 19 | 28 8 8 9 9 9 9 9 9 9 9 9 9 9 9 9 9 9 9 9 | 38 1 1 0 0 0 0 1 1 1 1 1 1 1 1 1 1 1 1 1 | HR 3 3 1 1 8 8 2 2 9 9 9 9 1 33 3 | RBI 45 8 9 40 10 10 10 10 10 10 10 10 10 10 10 10 10 | BB 339 7 6 6 6 7 4 4 5 5 5 20 ER 7 5 6 6 4 5 5 6 6 6 6 6 6 6 9 9 9 9 9 9 9 9 9 9 9 | \$\square\$ \$\square\$ \$\square\$ \$\square\$ \$\square\$ \$\square\$ \$\frac{44}{51}\$ \$\square\$ | \$\frac{\$\scrt{SB}\$}{\$\scrt{SB}\$}\$ \$\frac{2}{38}\$ \$\frac{1}{3}\$ \$\frac{1} | |
| thes 0 2 5.40 2 2 1 0 0 10.1 8 8 6 2 4 | tting: (2nd in A.L.) VER gmann rque un 2 2 2 2 3 3 4 6 6 6 6 6 7 6 7 6 7 7 7 8 8 8 8 8 8 8 8 | 81 81 AVG | 3,77 192 6 128, 23 23 135 152 153 152 24 24 24 143 179 127 163 163 ERA 4.09 2.53 3.29 | AB 345 453 455 488 88 88 88 88 88 88 88 88 88 88 88 88 | R 3 3 5 5 5 5 5 5 5 5 5 5 5 5 5 5 5 5 5 | ## 87 | 2 18 TATI TB 106. 199 165. 178 267 2254 20 36 61 19 19 19 19 19 19 19 19 19 19 19 19 19 | 28 8 8 9 9 9 9 9 9 9 9 9 9 9 9 9 9 9 9 9 | 38 1 0 0 0 0 0 0 0 0 0 0 0 0 0 0 0 0 0 0 | HR 3 3 1 2 2 2 2 2 2 2 2 2 2 2 2 2 2 2 2 2 | RBI 45. 8 40. 440. 410. 55. 94. 410. 3. 3. 45. 45. 57. 79. 16. 3. 3. 45. 46. 3. 57. 57. 58. 632. 83. 83. 99. 46. 47. 37. 78. 105. 105. | 88 39 7 7 56 56 52 20 7 7 1 1 2 1 2 2 2 2 2 2 2 2 2 2 2 2 2 2 | \$\square\$ \$\square\$ \$\square\$ \$\square\$ \$\square\$ \$\square\$ \$\frac{44}{51}\$ \$\square\$ | \$\frac{\$\scrt{SB}\$}{\$\scrt{SB}\$}\$ \$\frac{2}{38}\$ \$\frac{1}{3}\$ \$\frac{1} | |
| vision 2 0 0.00 4 0 0 0 1 7.0 4 1 0 0 0 0 0 0 0 0 0 0 0 0 0 0 0 0 0 | tting: (2nd in A.L.) VER gmann rque un 2 2 2 2 3 3 4 6 6 6 6 6 7 6 7 6 7 7 7 8 8 8 8 8 8 8 8 | 81 81 AVG | 3,77 197 6 6 128,29 129,135,153 153,153 159,24 143,29 179 170 163 ERA 4.12,24 4.4 141 141 163 5.30 5.30 5.30 5.30 5.30 5.30 5.30 5.3 | AB 3455 464 4553 458 488 488 488 488 599 575 575 576 510 510 457 457 457 457 457 457 457 457 457 457 | R R | ## 87 | 2 18 TATI TB 106. 199 165. 178 267 2254 20 36 61 19 19 19 19 19 19 19 19 19 19 19 19 19 | 28 8 8 9 9 9 9 9 9 9 9 9 9 9 9 9 9 9 9 9 | 38 1 0 0 0 0 0 0 0 0 0 0 0 0 0 0 0 0 0 0 | HR 3 3 1 2 2 2 2 2 2 2 2 2 2 2 2 2 2 2 2 2 | RBI 45. 8 40. 440. 410. 55. 94. 410. 3. 3. 45. 45. 57. 79. 16. 3. 3. 45. 46. 3. 57. 57. 58. 632. 83. 83. 99. 46. 47. 37. 78. 105. 105. | BB 39 39 7 566 56 56 56 56 56 56 56 56 56 56 56 56 | \$\square\$ \$\square\$ \$\square\$ \$\square\$ \$\square\$ \$\square\$ \$\frac{44}{51}\$ \$\square\$ | \$\frac{\$\scrt{SB}}{2}\$ \$\frac{2}{0}\$ \$\frac{2}{0}\$ \$\frac{3}{4}\$ \$\frac{1}{4}\$ \$\frac{1}{1}\$ \$\frac{1}{0}\$ \$\frac{3}{0}\$ \$\frac{3}{0}\$ \$\frac{1}{0}\$ \$\frac{1}{0}\$ \$\frac{0}{0}\$ \$ | |
| vison 1 1 / / / / 5 / / / / / / / / / / / / / | ttting: (2nd in A.L.) VER gmann rrque un e e gmeier ev win rer inez le t didey ebrew ines ching: (6th in A.L.) VER ury Even gmeier ler mpbell bin ker | ## B1 ## B1 ### ### B1 ### B1 ### ### B1 #### #### | 3,77 193 6 128 223 23 135 141 152 24 24 24 24 24 141 116 163 ERA 4,50 4,09 5,30 5,30 5,30 5,30 5,30 5,30 5,30 5,30 | AB 3453 3453 488 488 459 599 575 575 576 510 49 459 599 599 595 595 595 595 595 595 | R R 33.3 5.5 5.5 5.5 5.5 5.2 5.2 5.2 5.2 5.2 5.2 | ## 87 | 2 18 TATI TB 106 106 165 178 0 267 254 254 254 254 254 254 254 254 254 254 | 28 8 8 9 9 9 9 9 9 9 9 9 9 9 9 9 9 9 9 9 | 38 1 0 0 0 0 0 0 0 0 0 0 0 0 0 0 0 0 0 0 | HR 3 3 1 1 2 2 2 5 5 6 0 0 0 19 19 0 0 13 13 2 2 11 11 11 11 15 15 12 2 4 1 2 1 2 1 2 1 2 1 2 1 2 1 2 1 2 | RBI 45. 8 40. 44. 45. 8 40. 44. 45. 8 40. 44. 45. 8 40. 44. 45. 8 40. 44. 45. 8 40. 46. 46. 46. 46. 46. 46. 46. 46. 46. 46 | BB 39 9 7 7 56 56 52 2 9 9 9 9 9 9 9 9 9 9 9 9 9 9 9 9 9 | \$\square\$ \$\square\$ \$\square\$ \$\square\$ \$\square\$ \$\square\$ \$\frac{44}{51}\$ \$\square\$ | \$\frac{\sqrt{SB}}{2}\$ \$\frac{2}{0}\$ \$\frac{1}{0}\$ \$1 | |
| | tting: (2nd in A.L.) YER gmann rque un e. e. e. gmeier eve win er er el didey berbew ick a a f f erholm ell mpson ALS ching: (6th in A.L.) YER ury eve er | 81 81 AVG | 3,77 193 6 128 223 23 135 141 152 24 24 24 24 24 141 116 163 ERA 4,50 4,09 5,30 5,30 5,30 5,30 5,30 5,30 5,30 5,30 | AB 345. 345. 453. 453. 453. 453. 453. 453. | R R 333 33 552 00 12 12 12 12 12 12 12 12 12 12 12 12 12 | # 87 | 2 18 TB 106 199 165 178 178 189 189 189 189 189 189 189 189 189 18 | 28 8 8 9 9 9 9 9 9 9 9 9 9 9 9 9 9 9 9 9 | 38 38 38 38 38 38 38 38 38 38 38 38 38 3 | HR 3 3 1 1 2 2 2 2 2 2 2 2 4 4 1 1 1 1 1 1 1 2 2 2 4 4 2 2 2 2 | RBI 45. 8 40. 44. 45. 8 40. 44. 45. 8 40. 44. 45. 8 40. 44. 45. 8 40. 44. 45. 8 40. 46. 46. 46. 46. 46. 46. 46. 46. 46. 46 | BB 39 39 56 56 57 56 66 53 57 6 | \$0 \$44 \$44 \$111 \$51 \$65 \$65 \$65 \$65 \$65 \$65 \$65 \$65 \$65 \$65 | \$\frac{\sqrt{SB}}{2}\$ \$\frac{2}{0}\$ \$\frac{1}{0}\$ \$1 | 6 |

DID YOU Know?

...the last Twin to hit a home run from the pitcher spot was Chris Gimenez, September 2, 2018 at Texas. Gimenez finished an 18-4 game on the mound homering in the ninth inning. The last Twins "actual pitcher" to hit a home run was Jim Kaat, June 11, 1972 at Cleveland.

| | | 10 | 75 T | WIN | C C | TATI: | E TLC | ٠6 | | | | | | |
|--|--|--|---|--|---|---|--|--|--|--|--|--|--|---|
| Batting: (2nd in A.L.) | | ופו | ЭП | WIN | 3 3 | AII | אוופ | , 5 | | | | | | |
| PLAYER | AVG | c | AB | P | н | TB | 2B | 3B | HR | RBI | BB | SO | SR | GDF |
| lbury | .000 | 1 | 1 | 0 | 0 | 0 | 0 | 0 | 0 | 0 | 0 | 1 | 0 | (|
| Borgmann | .207 .282 | 125 98 | 352 | 34 52 70 | 73 104 | 98 | 15 | 2 | 2 | 33 29 | 47 | 59 | 0 | 10 |
| Bostock | .282 | 98 | 369 | 52 | | 135 | 21 | 5 | 0 | 29 | 28 | 42 | 2 | |
| raun riggs | .302 | 136 | 453 264 | /0 | 137 61 | 194 | 18 9 | 3 | | 45 39 | 66 | 55 41 | Ŏ | 8 |
| Brye | .231 .252 | 87 86 | 246 | 41 | 62 | 95 104 | 13 | | | 34 | 60 21 | 37 | | |
| Burgmeier | | 1 | 0 | 0 | 0 | 0 | | ······ô | ·····ŏ | 0 | 0 | 0 | ō | |
| ampbell | .000 .359 .219 | 1 | 1 | 0 | 0 | 0 | 0 | 0 | 0 | 0 80 | 0 | 1 | 0 | (|
| Carew | .359 | 143 | 535 | 89 | 192 | 266 | 24 | 4 | 14 | 80 | 64 | 40 | 35 | 10 |
| Parwin errer | .219 | 48 | 169 81 | 26 14 | 37 20 | 58 25 | 6 | | 5 | 18 | 18 | 44 11 | 2 | } |
| ord | | 32 130 | 440 | 72 | 123 | 191 | 21 | ····· | 15 | 2 59 | 30 | 79 | | 10 |
| omez | .139 | 89 | 72 | 72 | 10 | 10 | 0 | 0 | 0 | 5 | 4 | 12 | Ö | |
| lisle | .314 .181 | 80 49 57 | 255 127 | 37 11 | 80 23 | 126 31 63 | 9 | 2 | 11 | 51 | 27 | 39 22 | 17 | |
| elly | | 49 | | 11 | 23 | 31 | 5 | 0 | | 11 | 15 | 22 23 | 0 | |
| usick undstedt | .237 .107 | 5/ | 156 | | 37 | 63 | 8 | | b | 27 | 21 4 | 23 | | |
| cKay | .256 | 18 33 131 | 28 125 | 2 | 3 32 | 3 44 | 4 | | | 16 | | 5 14 | | |
| liva | .270 | 131 | 455 | 46 | 123 | 172 | 10 | 0 | 13 | 58 | 41 | 45 | 0 | 10 |
| pepping | .135 | 14 63 | 37 126 | 0 | 5 | 6 | 1 | 0 | 0 | 1 | 5 | 7 | 0 | |
| 00T | .302 | 63 | 126 | 18 | 38 | 61 | 2 | 0 | 7 | 21 | 9 | 28 | 0 | 1 |
| oderholm | .286 | 117 | 419 | 62 | 120 | 174 | 17 | 2 | 11 | 58 | 53 | 66 | 3 | 14 |
| errell hompson | .286 .270 | 108 112 | 385 355 | 48 25 | 110 96 | 133 126 | 16 11 | 2 | | 36 37 | 19 18 | 27 30 | 4 0 | î |
| alton | | 42 | 63 | 4 | 11 | 16 | ····· † | 6 | ·····i | 3/ | 10 4 | 18 | | |
| DTALS | .271 | 159 | 5514 | 724 | 1497 | 2131 | 215 | 28 | 121 | 669 | 563 | 746 | 81 | 12 |
| | | | | | | | | | | | | | | |
| itching: (10th in A.L.) | | | | | | | | | | | | | | |
| LAYER | W L | ERA | G | GS | CG | SHO | SV | IP | Н | R | ER | HR | BB | SC |
| bury | 67 | 4.53 | 32 | 15 | 2 | 0 | 1 | 135.0 | 115 | 82 | 68 | 16 | 97 | 72 14 233 |
| ane | 3 1 15 10 | 2.89 3.00 | 4 35 | 35 | <u>0</u> 20 | 0 | 0 | 28.1 275.2 | 28 219 | 11 104 | 9 92 | 2 24 | 15 84 | 14 |
| yleven ırgmeier | 15 10 5 8 | 3.00 | 46 | 35 | 20 | ქ | | 75.2 | 219 76 | 32 | 92 26 | 24 | 23 | Z3: |
| ii giii oici itler | 50 5 4 | 5 93 | 23 | <u>v</u> | <u>v</u> | Y | 11 | 81.2 | 100 | | 54 | 12 | | 4 5 7 4 |
| itler impbell | 4 6 | 5.93 3.79 | 47 | 7 | 2 | i | 5 | 81.2 121.0 | 119 | 61 58 | 54 51 | 13 | 35 46 | |
| orbin | 5 7 | 5.10 | 18 | 11 | 3 | 0 | 0 | 89.2 | 105 | 59 | 51 | 13 | 38 | 49 |
| ecker | 1 3 14 14 | 8.65 | 10 | 7 | 1 | 0 | 0 | 26.1 | 25 235 | 25 112 | 25 99 | 2 18 | 36 72 | 128 |
| oltz | 14 14 | 3.67 | 32 | 32 | 15 | 1 | 0 | 243.0 | 235 | 112 | 99 | | 72 | 128 |
| ughes | 16 14 | 3.82 4.15 | 37 | 34 | 12 | | 0 | 249.2 38.2 | 241 40 | 119 | 106 | 17 4 | 127 | 130 |
| | | | | | | n | | | | | | | | |
| azik | 0 4 | 8.10 | 5 | 3 | <u>V</u> | 0 | | 19.2 | 28 | 20 | 18 | 5 | 10 | 8 |
| lilev | 1 3 | 8.10 6.00 | 18 5 15 | 0 3 3 | 0 1 | 0 0 0 | 0 2 | 19.2 38.2 | 28 50 | 23 20 30 | 18 18 26 | 5 4 | 21 10 13 | 8 15 |
| ohnson 'azik Viley OTALS | 0 4 1 3 76 83 | 8.10 | 5 15 159 | 3 | 0 1 57 | | 2 22 | 19.2 | 28 | 20 30 736 | 18 26 640 | 5 | 10 13 617 | 17 8 15 846 |
| Vilev | 1 3 | 8.10 6.00 4.05 | 159 | 3 | 0 1 57 | 0 7 | | 19.2 38.2 1423.0 | 28 50 | 30 | 26 | 5 4 | 13 | 15 846 |
| Viley OTALS | 1 3 | 8.10 6.00 4.05 | 159 | 3 | 0 1 57 | | | 19.2 38.2 1423.0 | 28 50 | 30 | 26 | 5 4 | 13 | 15 846 |
| filey OTALS Batting: (1st in A.L.) | 1 3 76 83 | 8.10 6.00 4.05 | 159 76 T | win | 0 1 57 S S 1 | 0 7 | STIC | 19.2 38.2 1423.0 | 28 50 1381 | 30 736 | 26 640 | 5 4 137 | 13 617 | 846 |
| Viley OTALS Batting: (1st in A.L.) PLAYER | 1 3 | 8.10 6.00 4.05 | 159 76 T\ | WIN R | 0 1 57 S S 1 | 0 7 | STIC 2B | 19.2 38.2 1423.0 | 28 50 1381 HR | 30 736 RBI | 26 640 BB | 5 4 137 | 13 617 SB | 846 GDP |
| idley OTALS Satting: (1st in A.L.) LAYER Jane | 1 3 76 83 AVG | 8.10 6.00 4.05 | 159 76 T\ AB 0 | 3 WIN R 0 | 0 1 57 S S1 H | 0 7 FATI: | STIC 2B | 19.2 38.2 1423.0 | 28 50 1381 | 30 736 RBI 0 | 26 640 BB 0 | 5 4 137 | 13 617 | 846 GDP |
| Alting: (1st in A.L.) LAYER ane | 1 3 76 83 AVG | 8.10 6.00 4.05 197 6 | 159 76 T\ AB 0 65 | 3 WIN R0 | 0 1 57 S S1 H 0 | 0 7 FATI: 18 0 22 | 2B 0 3 | 19.2 38.2 1423.0 S 3B 0 | 28 50 1381 HR | 30 736 RBI 0 | 26 640 BB 0 | 5 4 137 80 0 7 | 13 617 SB 0 | 846 GDF |
| Alting: (1st in A.L.) LAUTER LAVER orgmann orgmann | 1 3 76 83 AVG | 8.10 6.00 4.05 197 6 1 24 128 122 | 159 76 TV AB 0 65 474 417 | 8 0 10 75 73 | 0 1 57 S S1 H | 0 7 FATI: | STIC 2B | 19.2 38.2 1423.0 | 28 50 1381 HR | 30 736 RBI 0 6 | 26 640 BB 0 | 5 4 137 | 13 617 SB | 846 GDF |
| otalis catting: (1st in A.L.) LAYER ane organan sostock raun | 1 3 76 83 AVG | 8.10 6.00 4.05 197 6 1 24 128 122 87 | 159 76 T\ AB 0 65 474 417 258 | 8 0 10 75 73 33 | 0 1 57 S S 1 H 0 16 153 120 68 | 0 7 TATI: TB 0 2 204 147 85 | 2B 0 3 21 12 11 | 19.2 38.2 1423.0 S 3B 0 | 28 50 1381 HR | 30 736 RBI 0 6 60 61 23 | 26 640 BB 0 19 33 67 13 | 5 4 137 80 0 7 37 43 31 | 13 617 SB 0 1 12 12 | 846 GDF |
| iley OTALS atting: (1st in A.L.) LAYER ane. orgmann ustock rauin rge. arew | 1 3 76 83 AVG | 8.10 6.00 4.05 197 6 1 24 128 122 87 156 | 76 T\ AB 0 65 474 417 258 605 | 8 0 10 75 73 33 | 0 1 57 S S1 H 0 16 153 120 68 200 | 0 7 7 TATIS TB 0 .22 .204 .147 .85 .280 | 2B 0 3 21 12 11 29 | 19.2 38.2 1423.0 3B 0 0 9 | 28 50 1381 HR | RBI 0 6 60 61 23 90 | 26 640 BB 0 19 33 67 13 67 | 5 4 137 80 0 7 37 43 31 52 | 13 617 SB 0 | 846 GDF |
| iley DTALS LAYER ane organan sostock raun ye arew ubbage | 1 3 76 83 AVG 246 323 288 264 331 260 | 8.10 6.00 4.05 197 6 124 128 122 87 156 104 | 159 76 T AB 0 65 474 417 258 605 342 | R 0 10 75 73 33 97 40 | 0 1 57 S S1 H 0 16 153 120 68 200 | 0 7 TATI: TB 0 22 204 147 85 280 127 | 2B 0 3 21 12 11 29 19 | 19.2 38.2 1423.0 3B 0 0 9 | 28 50 1381 HR 0 1 4 3 2 9 3 | 30 736 RBI 0 6 60 61 23 90 49 | 26 640 BB 0 19 33 67 13 67 42 | 5 4 137 80 0 7 7 37 43 43 31 52 37 | 13 617 SB 0 1 12 12 | GDF (|
| iley DTALS Catting: (1st in A.L.) LAYER ane orgmann ostock croun Tye arew ubbage | 1 3 76 83 AVG 246 226 264 264 267 267 | 8.10 6.00 4.05 197 1 24 128 122 87 156 104 145 | 159 AB 0 65 474 417 258 605 342 514 | R 0 10 75 73 33 97 40 87 | 0 1 57 S S 1 H 0 16 153 120 68 200 89 137 | 0 7 TATI: TB 0 22 204 147 85 280 127 235 | 2B 0 3 21 12 11 29 19 24 | 19.2 38.2 1423.0 3B 0 0 9 | 28 50 1381 HR 0 1 4 4 2 2 9 3 2 20 | 30 736 RBI 0 6 60 61 23 90 49 86 | 26 640 88 0 19 33 67 13 67 42 36 | 5 4 137 80 0 7 7 37 43 31 52 37 118 | 13 617 SB 0 1 12 12 12 12 14 49 1 | GDF (|
| atting: (1st in A.L.) LAYER ane. orgaman ssisock aum yee arew bubbage ord | 1 3 76 83 AVG AVG 246 223 228 288 264 260 267 | 8.10 6.00 4.05 197 6 1 24. 128 122 87 156 104 145 1 138 | 76 TV AB 0 65 474 417 258 605 342 514 0 57 | R 0 10 75 73 33 97 40 87 | 0 1 57 S S1 H 0 16 153 120 68 200 | 0 7 TB 0 0 22 204 147 85 280 127 235 0 | 2B 0 3 21 12 11 29 19 | 19.2 38.2 1423.0 3B 0 0 9 | 28 50 1381 HR 0 1 4 3 2 9 3 | 30 736 RBI 0 6 60 61 23 90 49 | 26 640 BB 0 19 33 67 13 67 42 | 5 4 137 80 0 7 7 37 43 43 31 52 37 | 13 617 SB 0 1 12 12 | GDF (|
| iley TTALS atting: (1st in A.L.) LAYER ane ergmann systock taun type serew biblage rd did itz | 1 3 76 83 AVG AVG 246 223 228 288 264 260 267 | 8.10 6.00 4.05 197 6 1 24. 128 122 87 156 104 145 1 138 | 76 TV AB 0 65 474 417 258 605 342 514 0 | R 0 10 75 73 33 97 40 87 0 5 | 0 1 57 S S1 0 16 153 120 68 200 89 137 0 1 1 158 | 0 7 TATIS TB 0 22 204 147 85 280 127 235 | 2B 0 3 21 12 11 29 19 24 | 19.2 38.2 1423.0 3B 0 0 9 | 28 50 1381 HR 0 1 1 4 3 2 9 9 3 20 0 | 30 736 RBI 0 6 60 61 23 90 49 86 0 3 | 26 640 88 0 19 33 67 13 67 42 36 | \$0 0 0 7 37, 43, 31, 52, 37, 118, 0 | 13 617 SB 0 1 12 12 12 12 14 49 1 | GDF (|
| atting: (1st in A.L.) LAYER and organan sustack raun vpe arew und bage vrd sic | 1 3 76 83 AVG AVG 246 223 228 288 264 260 267 | 8.10 6.00 4.05 197 6 1 24 122 87 156 104 145 1 38 155 | 159 AB 0 65 474 417 258 605 342 514 0 57 581 266 | R 0 10 75 73 33 97 40 87 0 5 81 33 | 0 1 57 S S1 0 16 153 120 68 200 89 137 0 1 1 158 | 0 7 TATI: 0 22 204 147 85 280 127 235 0 122 29 229 | 2B 0 3 21 12 11 29 19 24 0 1 19 19 | 19.2 38.2 1423.0 3B 0 0 9 | 28 50 1381 HR 0 1 1 4 4 3 3 2 9 9 3 20 0 0 | RBI 0 6 60 61 23 90 49 86 0 3 3 96 36 | 26 640 88 0 19 33 67 13 67 42 36 0 0 3 3 5 5 5 5 5 3 5 | \$0 0 0 7 37, 43, 31, 52, 37, 118, 0 | 13 617 SB 0 1 12 12 12 12 14 49 1 | GDF (0.2.2.2.2.2.2.2.2.2.2.2.2.2.2.2.2.2.2.2 |
| iley TTALS atting: (1st in A.L.) LAYER ane. ggmann ggmann ggmann gun yee arew bibbage rid iltz ameg sie e sisck ckay | 1 3 76 83 AVG 246 256 264 266 267 272 259 203 | 8.10 6.00 4.05 197 6 1 24 122 87 156 104 145 1 38 155 | AB 0 0 65 474 417 258 605 342 514 0 0 57 581 266 138 | R 0 10 75 73 33 97 40 87 0 5 81 33 | 0 1 57 S S S S S S S S S S S S S S S S S S S | 0 7 TATI: 18 0 222 204 147 85 280 127 235 0 127 229 112 30 | 2B 0 3 21 12 11 29 19 24 0 1 19 19 | 19.2 38.2 1423.0 3B 0 0 9 | 28 50 1381 HR 0 1 1 4 4 4 3 3 2 2 9 9 3 3 20 0 0 144 | 30 736 RBI 0 60 61 23 90 49 86 0 3 3 96 36 88 | 26 640 88 0 19 33 67 13 67 42 36 0 0 3 3 5 5 5 5 5 3 5 | \$0 0 0 7 7 37 43 31 52 37 118 0 3 3 93 44 27 | 13 617 SB 0 1 12 12 12 12 14 49 1 | GDI |
| atting: (1st in A.L.) LAYER one organian sustock raun rye arew ubbage ord ott sustock raun rye arew ubbage side side side side side side side sid | 1 3 76 83 AVG 246 323 288 264 267 267 277 277 259 203 211 | 8.10 6.00 4.05 197 6 1 24 122 87 156 104 145 145 109 45 67 | 159 AB 0 6 414 417 258 605 342 514 0 57 581 266 138 123 | R 0 10 75 73 33 97 40 87 5 81 33 8 8 3 | 0 1 57 S S1 H 0 166. 153. 120. 68. 200. 89. 137. 0. 11. 11. 158. 69. 26. | 0 7 TATI: TB 0 22 204 147 85 280 0 127 235 0 12 229 115 30 32 | 2B 0 0 3 21 12 11 29 19 24 0 1 19 19 13 3 | 19.2 38.2 1423.0 3B 0 0 9 | 28 50 1381 HR 0 1 1 4 4 4 3 3 2 2 9 9 3 3 20 0 0 144 | 30 736 RBI 0 6.60 61.23 90.49 86.0 96.36.36 | 26 640 BB 0 19 33 67 42 36 0 0 3 3 56 35 2 | \$0 0 7 37 43 37 43 37 118 0 0 3 3 93 44 47 13 | 13 617 SB 0 1 12 12 12 12 14 49 1 | GDF (0.2.2.2.2.2.2.2.2.2.2.2.2.2.2.2.2.2.2.2 |
| atting: (1st in A.L.) LAYER ane. ygmann ygm | 1 3 76 83 AVG 246 323 288 264 267 267 277 277 259 203 211 | 8.10 6.00 4.05 197 6 1 24 122 87 156 104 145 145 109 45 67 | 159 AB 0 65 474 417 258 605 342 514 0 57 581 266 138 123 475 | R 0 10 75 73 33 97 40 87 0 5 81 33 | 0 1 57 S S1 0 16 153 120 68 200 0 137 0 115 158 69 28 28 28 | 0 7 7 TATI: 18 0 222 204 147 85 280 280 127 235 0 0 12 22 22 23 12 23 30 30 31 31 31 31 31 31 31 31 31 31 31 31 31 | 2B 0 0 3 21 12 11 29 19 24 0 1 19 19 13 3 | 19.2 38.2 1423.0 3B 0 0 9 | 28 50 1381 HR 0 1 1 4 4 4 3 3 2 2 9 9 3 3 20 0 0 144 | 30 736 RBI 0 6 60 61 23 90 49 86 0 3 3 96 36 8 | 26 640 88 0 19 33 67 13 67 42 36 0 0 3 3 5 5 5 5 5 3 5 | 5 4 137 80 0 7 37 43 31 52 37 118 0 93 93 44 27 13 | 13 617 SB 0 1 12 12 12 12 14 49 1 | GDF (0.2.2.2.2.2.2.2.2.2.2.2.2.2.2.2.2.2.2.2 |
| atting: (1st in A.L.) LAYER ane organan sustock reuin rey arew ubbage ord ord obltz sunez susck k'Ay wa andall oof | 1 3 76 83 AVG 246 323 288 264 267 267 272 272 273 203 211 267 217 217 | 8.10 6.00 4.05 197 6 1 24 128 122 87 156 104 145 145 155 109 45 67 153 18 | 159 AB 0 0 65 474 417 258 605 342 514 0 0 57 581 266 138 123 475 46 | R 0 10 75 73 33 97 40 5 81 33 8 8 3 55 1 | 0 1 57 S S1 H 0 0 16 153 120 68 200 89 137 0 11 158 69 228 28 26 127 | 0 7 TB 0 2 2 2 204 147 85 280 127 235 0 12 229 115 30 32 156 13 | 2B 0 3 3 21 12 11 29 19 24 0 1 13 2 2 3 3 18 3 3 | 19.2 38.2 1423.0 3B 0 0 9 | 28 50 1381 HR 0 1 1 4 4 4 3 3 2 2 9 9 3 3 20 0 0 144 | 30 736 RBI 0 6 60 61 23 90 49 86 0 0 3 96 8 8 16 3 4 | 26 640 88 0 19 33 67 13 67 42 36 35 56 35 52 22 22 | \$0 0 7 37 43 37 43 37 118 0 0 3 3 93 44 47 13 | 13 617 SB 0 1 12 12 12 12 14 49 1 | GDF (0.2.2.2.2.2.2.2.2.2.2.2.2.2.2.2.2.2.2.2 |
| atting: (1st in A.L.) LAYER ane orgemann ostock raun pre- erem obbage ord ott still | 1 3 76 83 AVG 246 246 256 260 260 267 277 277 277 271 | 8.10 6.00 4.05 197 6 1 24. 128 122 87. 156 104 145. 1 1 38 155. 109 45. 153. 183. 183. 183. 183. 183. 183. 183. 18 | 159 AB 0 65 474 417 258 605 342 514 0 0 57 581 266 138 138 475 46 384 | R 0 10 75 73 33 97 40 87 0 5 81 33 3 8 3 5 40 40 40 40 40 40 40 40 40 40 40 40 40 | 0 1 577 S S1 0 0 16. 153 1200 68. 200 89 137 0 11. 158 69 28 28 29 11. 158 158 158 158 158 158 158 158 158 158 | 0 7 TB 0 0 204 147 85 280 127 229 115 30 30 156 132 | 2B 0 0 3 21 12 11 29 19 24 0 1 19 19 13 3 | 19.2 38.2 1423.0 3B 0 0 9 | 28 50 1381 HR 0 1 1 4 4 4 3 3 2 2 9 9 3 3 20 0 0 144 | RBI 0 6 60 61 23 90 86 0 36 8 8 16 34 4 36 | 26 640 BB 0 19 33 67 42 36 0 0 3 3 56 35 2 | \$0 0 0 7 37 43 31 52 37 118 0 3 3 44 27 138 36 | \$\frac{\sqrt{8}}{\sqrt{617}}\$\$ \$\frac{\sqrt{8}}{\sqrt{617}}\$\$ \$\frac{1}{2}\$ \$\frac{1}{ | GDF () () () () () () () () () (|
| atting: (1st in A.L.) AYER ane gramann sstock awan bee ereev bee ereev bee ereev stock st | 1 3 76 83 AVG 246 246 252 252 252 252 252 252 252 252 252 25 | 8.10 6.00 4.05 197 6 1 1.224 1.22 8.7 1.56 1.04 1.45 1.55 1.09 4.5 1.55 1.09 4.5 1.55 1.09 4.5 1.03 8.9 1.03 8.9 1.03 8.9 8.9 8.9 8.9 8.9 8.9 8.9 8.9 8.9 8.9 | 159 AB 0 65 474 417 258 605 342 514 0 57 581 266 138 123 475 46 384 171 124 | R 0 10 10 75 73 33 97 40 87 0 5 81 33 55 1 46 29 9 | 0 1 57 57 8 ST 0 16. 153 120 120 68. 200 137 0 111 158 69 28 26 127 100 104 42 29 | 0 7 TATIS 0 22 204 147 85 85 280 280 280 230 127 235 0 127 229 229 229 229 215 30 315 315 32 35 36 37 37 37 37 37 37 37 37 37 37 37 37 37 | 2B 0 21 12 12 11 12 19 24 19 19 24 19 13 13 13 18 16 3 3 4 | 19.2 38.2 1423.0 \$\$ 38 0 0 9 9 3 0 12 5 7 0 0 0 0 4 0 0 3 1 1 1 0 | 28 50 1381 HR 0 1.1 4 4 3 2.2 9 0 0 0 1.1 1.1 0 1.1 1.1 0 0 1.1 0 0 0 0 | RBI 0 60 61 23 90 86 34 4 4 4 36 8 8 6 6 | 26 640 8B 0 19 33 67 42 36 0 3 3 5 5 6 7 42 2 2 2 2 2 4 7 9 9 9 9 9 9 9 9 9 9 9 9 9 9 9 9 9 9 | \$0 0 0 37 37 43 31 118 39 39 39 44 27 113 38 66 79 158 | \$\frac{\sqrt{SB}}{0}\$ \$0 \text{0} \text{1} \text{2} \text{3} \text{4} \text{4} \text{4} \text{4} \text{4} | GDF () () () () () () () () () (|
| atting: (1st in A.L.) LAYER ane ane grgmann systock raun yve arew ubbage ord olt. sole sisick cKay iviva andall oord malley merell oorngoon | 1 3 76 83 AVG 246 323 288 264 331 260 267 29 29 29 203 211 267 217 271 271 246 234 264 234 266 267 | 8.10 6.00 4.05 197 6 1 1.24 122 87 122 87 145 104 145 156 109 45 67 153 183 183 183 183 183 183 183 183 183 18 | 159 AB 0 65 474 417 258 605 342 514 0 57 581 128 475 46 384 171 124 534 | R 0 0 10 75 33 33 97 0 0 5 5 81 33 3 8 3 3 5 5 5 5 2 9 9 5 8 | 0 1 57 S S S S S S S S S S S S S S S S S S S | 0 7 TB 0 0 22 204 147 85 280 127 235 0 0 127 235 12 229 15 15 15 15 15 15 14 14 14 14 14 14 14 14 14 14 14 14 14 | 2B 0 0 3 12 12 12 12 12 19 19 19 13 13 18 18 18 3 4 4 11 16 18 18 18 18 18 18 18 18 18 18 18 18 18 | 19.2 38.2 1423.0 S 3B 0 0 0 3 0 12 15 7 7 0 0 0 0 0 0 0 0 0 0 0 0 0 | #R 0 1381 #R 0 0 1 3 8 1 #R 0 0 1 1 1 1 1 1 1 1 1 1 1 1 1 1 1 1 1 | 30 736 0 60 61 23 90 49 86 36 86 36 86 36 34 4 4 36 86 60 60 61 86 86 86 86 86 86 86 86 86 86 86 86 86 | 26 640 88 0 19 33 67 42 33 67 42 33 35 9 9 2 2 2 47 9 3 3 7 9 | \$0 0 7 37 37 31 31 52 37 37 31 118 93 44 27 27 13 13 38 66 63 | 13 617 SB 0 1 12 12 1 49 1 17 0 0 0 0 0 1 1 1 1 1 1 1 1 1 1 1 1 1 | GDPP C C C C C C C C C C C C C C C C C C |
| atting: (1st in A.L.) LAYER ane ane argmann sistick aun ye arew bubbage rd d ilt ussick cKay iva andall oord malley rerell iompson | 1 3 76 83 AVG 246 246 252 252 252 252 252 252 252 252 252 25 | 8.10 6.00 4.05 197 6 1 1.224 1.22 8.7 1.56 1.04 1.45 1.55 1.09 4.5 1.55 1.09 4.5 1.55 1.09 4.5 1.03 8.9 1.03 8.9 1.03 8.9 8.9 8.9 8.9 8.9 8.9 8.9 8.9 8.9 8.9 | 159 AB 0 65 474 417 258 605 342 514 0 57 581 266 138 123 475 46 384 171 124 | R 0 10 10 75 73 33 97 40 87 0 5 81 33 55 1 46 29 9 | 0 1 57 57 8 ST 0 16. 153 120 120 68. 200 137 0 111 158 69 28 26 127 100 104 42 29 | 0 7 TATIS 0 22 204 147 85 85 280 280 280 230 127 235 0 127 229 229 229 229 215 30 315 315 32 35 36 37 37 37 37 37 37 37 37 37 37 37 37 37 | 2B 0 21 12 12 11 12 19 24 19 19 24 19 13 13 13 18 16 3 3 4 | 19.2 38.2 1423.0 \$\$ 38 0 0 9 9 3 0 12 5 7 0 0 0 0 4 0 0 3 1 1 1 0 | 28 50 1381 HR 0 1.1 4 4 3 2.2 9 0 0 0 1.1 1.1 0 1.1 1.1 0 0 1.1 0 0 0 0 | RBI 0 60 61 23 90 86 34 4 4 4 36 8 8 6 6 | 26 640 8B 0 19 33 67 42 36 0 3 3 5 5 6 7 42 2 2 2 2 2 4 7 9 9 9 9 9 9 9 9 9 9 9 9 9 9 9 9 9 9 | \$0 0 0 37 37 43 31 118 39 39 39 44 27 113 38 66 79 158 | \$\frac{\sqrt{SB}}{0}\$ \$0 \text{0} \text{1} \text{2} \text{3} \text{4} \text{4} \text{4} \text{4} \text{4} | GDF () () () () () () () () () (|
| atting: (1st in A.L.) LAYER ane. organan spicot spicot arun yve arew ubbage ord | 1 3 76 83 AVG 246 323 288 264 331 260 267 29 29 29 203 211 267 217 271 271 246 234 264 234 266 267 | 8.10 6.00 4.05 197 6 1 1.24 122 87 122 87 145 104 145 156 109 45 67 153 183 183 183 183 183 183 183 183 183 18 | 159 AB 0 65 474 417 258 605 342 514 0 57 581 128 475 46 384 171 124 534 | R 0 0 10 75 33 33 97 0 0 5 5 81 33 3 8 3 3 5 5 5 5 2 9 9 5 8 | 0 1 57 S S S S S S S S S S S S S S S S S S S | 0 7 TB 0 0 22 204 147 85 280 127 235 0 0 127 235 12 229 15 15 15 15 15 15 14 14 14 14 14 14 14 14 14 14 14 14 14 | 2B 0 0 3 12 12 12 12 12 19 19 19 13 13 18 18 18 3 4 4 11 16 18 18 18 18 18 18 18 18 18 18 18 18 18 | 19.2 38.2 1423.0 S 3B 0 0 0 3 0 12 15 7 7 0 0 0 0 0 0 0 0 0 0 0 0 0 | #R 0 1381 #R 0 0 1 3 8 1 #R 0 0 1 1 1 1 1 1 1 1 1 1 1 1 1 1 1 1 1 | 30 736 0 60 61 23 90 49 86 36 86 36 86 36 34 4 4 36 86 60 60 61 86 86 86 86 86 86 86 86 86 86 86 86 86 | 26 640 88 0 19 33 67 42 33 67 42 33 35 9 9 2 2 2 47 9 3 3 7 9 | \$0 0 7 37 37 31 31 52 37 37 31 118 93 44 27 27 13 13 38 66 63 | 13 617 SB 0 1 12 12 1 49 1 17 0 0 0 0 0 1 1 1 1 1 1 1 1 1 1 1 1 1 | GDF () () () () () () () () () (|
| atting: (1st in A.L.) LAYER ane organism system are system ane ye are w bubbage rd ditt. systek ckay iva andall ord malley rrerell openpage inching: (10th in A.L.) | 1 3 76 83 AVG 246 323 288 268 260 267 293 211 211 246 234 234 234 234 234 234 234 234 274 | 8.10 6.00 4.05 197 6 1 1 24 128 128 128 128 128 128 128 129 129 120 149 145 145 155 67 109 145 153 163 163 163 163 163 163 163 163 163 16 | 159 AB 0 65 65 474 417 258 605 342 514 0 57 581 226 138 123 475 48 171 124 5514 5574 | R 0 10 75 73 33 97 40 5 5 1 46 29 9 58 743 | 0 1 57 S S1 H 0 0 16 153 120 6 88 200 89 137 0 11 11 158 22 20 12 12 12 12 12 12 12 12 12 12 13 13 13 13 13 13 13 13 13 13 13 13 13 | TB 0 204 147 85 280 229 115 30 32 156 13 13 132 47 33 194 2093 | 28 0 0 0 3 3 3 2 1 1 1 1 2 2 9 1 1 1 3 3 1 1 1 1 2 2 1 1 1 1 1 2 2 1 1 1 1 | 192 382 382 382 382 382 382 382 382 382 38 | 28 50 1381 HR 0 1 1 1 1 1 1 1 1 1 1 1 1 1 1 1 1 1 1 | RBI 0 6 6 6 6 6 6 6 6 6 6 6 6 6 6 6 6 6 6 | 26 640 88 0 19 33 33 33 67 42 42 36 66 56 56 56 56 2 2 2 2 8 9 9 9 9 9 9 9 9 9 9 9 9 9 9 9 | \$0 0 0 7 43 31 31 31 31 31 32 37 44 27 79 43 43 33 44 27 71 11 8 6 6 3 7 7 | 13 617 88 0 12 12 12 149 17, 0 1 31 5, 1 0 0 0 11 11 1 0 14 16 | 6DP C 2 18 2 19 12 12 12 12 12 12 12 12 12 12 12 12 12 |
| atting: (1st in A.L.) LATER ane. graman gra | 1 3 76 83 AVG 246 2323 2323 260 260 267 272 272 272 271 267 271 271 246 234 260 274 260 274 | 8.10 6.00 4.05 197 6 1.1 224 224 224 228 87 156 104 145 155 105 105 105 105 105 105 105 105 10 | AB 0 0 65. 474 417. 258 605. 342. 514 0 . 57. 581 128 123 475. 46 384 5574 66 66 66 66 66 66 66 66 66 66 66 66 66 | R 0 10 10 75 33 33 97 40 87 0 5 81 1 46 46 46 743 55 58 743 | 0 1 57 57 8 S T 0 166 166 200 88 200 88 137 0 111 115 158 86 69 20 111 111 111 111 111 111 111 111 111 | 0 7 7 TATI: 0 2224 147 85 85 280 127 229 12 229 12 30 32 229 13 13 13 13 13 13 19 4 20 33 33 33 33 33 33 33 34 34 34 34 34 34 | 28 0 0 3 3 21 11 12 29 19 19 19 19 19 19 19 19 19 19 19 19 19 | 192 38.2 38.2 1423.0 38.2 1423.0 38.2 38.2 38.2 38.2 38.2 38.2 38.2 38.2 38.2 38.2 50.2 | 28 50 1381 HR 0 0 1 1 4 4 3 3 3 2 9 9 2 0 0 0 0 1 1 1 1 1 1 1 1 1 1 1 1 1 1 1 | RBI 0 0 6 6 6 6 0 9 0 3 6 8 8 8 6 6 6 6 9 1 | 26 640 88 0 19 33 33 36 67 67 67 42 36 56 56 35 3 3 3 3 2 2 2 2 2 3 3 3 3 3 3 3 3 3 | \$0 0 0 7 33 33 33 35 52 37 37 118 0 0 3 3 44 44 27 7 7 7 7 7 7 7 7 7 7 7 7 7 7 7 | 13 617 SB 0 1 1 1 1 1 1 1 1 1 1 1 1 1 1 1 1 1 1 | GDF () () () () () () () () () (|
| atting: (1st in A.L.) LAYER ane ane are pregmann systock aun ye arew bibbage rid bitt bitt sick cokay wa and in | 1 3 76 83 AVG 246 323 288 268 260 267 293 211 211 246 234 234 234 234 234 234 234 234 274 | 8.10 6.00 4.05 1197 6 6 1 1 24 128 87 104 145 155 109 109 145 153 183 183 183 183 184 162 | 159 AB 0 65 474 417 258 605 342 514 0 57 58 123 46 138 123 475 46 534 171 124 5574 | R 0 10 10 73 33 33 87 40 87 1 46 29 9 58 743 | 0 1 57 S S1 H 0 0 16 153 120 6 88 200 89 137 0 11 11 158 22 20 12 12 12 12 12 12 12 12 12 12 13 13 13 13 13 13 13 13 13 13 13 13 13 | 0 7 TATIS 0 22 204 147 185 280 122 235 103 32 115 32 115 32 12 229 115 13 13 13 14 2093 | 28 0 0 3 3 21 12 22 11 11 19 29 9 24 0 1 1 19 19 13 3 3 16 6 3 3 3 4 2 21 222 22 5V 0 | 19.2 38 38.2 38.2 38.2 38.2 38.2 38.2 38.2 | 28 50 1381 HR 0 1 4 4 4 4 4 2 2 9 0 0 0 1 1 1 1 1 1 1 1 1 1 1 1 1 | RBI 0 0 6 6 6 6 0 9 0 3 6 8 8 8 6 6 6 6 9 1 | 26 640 8 8 8 0 0 19 19 33 33 67 42 42 42 2 2 2 2 3 5 5 5 5 5 5 5 6 7 9 9 9 9 9 9 9 9 9 9 9 9 9 9 9 9 9 9 | \$0 0 0 7 43 31 31 31 31 31 32 37 44 27 79 43 43 33 44 27 71 11 8 6 6 3 7 7 | 13 617 8 SB 0 1 1 1 12 12 12 1 17 0 0 1 1 1 3 3 3 0 0 0 0 146 8 BB 24 | GDF () () () () () () () () () (|
| atting: (1st in A.L.) AYER ane gregmann sstock awan spece gregory bibliogreg rid strict siste s | 1 3 76 83 AVG 246 2323 2323 260 260 267 272 272 272 271 267 271 271 246 234 260 274 260 274 | 8.10 6.00 4.05 1197 6 6 1 1 24 128 87 104 145 155 109 109 145 153 183 183 183 183 184 162 | AB 0 0 65. 474 417. 258 605. 342. 514 0 . 57. 581 128 123 475. 46 384 5574 66 66 66 66 66 66 66 66 66 66 66 66 66 | R 0 10 10 75 33 33 97 40 87 0 5 81 1 46 46 46 743 55 58 743 | 0 1 57 57 8 S T 0 166 166 200 88 200 88 137 0 111 115 158 86 69 20 111 111 111 111 111 111 111 111 111 | 0 7 7 TATI: 0 2224 147 85 85 280 127 229 12 229 12 30 32 229 13 13 13 13 13 13 19 4 20 33 33 33 33 33 33 33 34 34 34 34 34 34 | 28 0 0 3 3 21 11 12 29 19 19 19 19 19 19 19 19 19 19 19 19 19 | 19:2 38 38 38 38 38 2 1423.0 \$\frac{38}{2}\$ 1423.0 \$\frac{38}{2}\$ 0.0 0.0 0.0 0.0 0.0 0.0 0.0 0.0 0.0 0. | 28 50 1381 HR 0 0 1 1 4 4 3 3 3 2 9 9 2 0 0 0 0 1 1 1 1 1 1 1 1 1 1 1 1 1 1 1 | 30 736 0 0 6 6 6 6 6 2 2 3 8 6 8 6 8 6 3 4 9 3 9 6 9 6 3 8 6 8 8 8 8 8 8 8 8 8 8 8 8 8 8 8 8 | 26 640 88 0 19 33 33 36 67 67 67 42 36 56 56 35 3 3 3 3 2 2 2 2 2 3 3 3 3 3 3 3 3 3 | \$0 0 0 7 33 33 33 52 37 31 118 0 0 3 3 3 44 44 27 7 7 7 7 7 7 7 7 7 7 7 7 7 7 7 | \$\frac{\sqrt{88}}{0}\$ \$\frac{0}{1}\$ \$\frac{1}{2}\$ \$1 | GDF (|
| atting: (1st in A.L.) AYER ane graman spicota | 1 3 76 83 AVG 246 226 228 228 260 260 267 272 272 272 271 267 277 271 246 234 260 274 260 274 | 8.10 4.05 192 192 4.05 192 4.05 1 1 1 24 128 128 128 128 128 128 128 128 | 159 76 T AB 0 0 55 477 477 417 258 342 551 475 57 581 138 138 138 139 171 171 171 258 557 475 558 138 5574 6 6 6 6 6 6 6 6 6 6 6 6 6 6 6 6 6 6 | R 0 0 110 120 120 120 120 120 120 120 120 | 0 1 1 57 S S S S S S S S S S S S S S S S S S | 0 7 TB 0 0 222 204 447 85 205 229 229 229 229 229 229 30 30 30 22 229 3115 32 44 2093 294 2093 284 2093 284 2093 284 2093 294 2000 2000 2000 2000 2000 2000 2000 | 28 0 0 3 3 21 12 12 12 13 14 14 15 15 15 15 15 15 15 15 15 15 15 15 15 | 192 38 38 38 2 1423.0 38 2 142 | 28 50 1381 HR 0 0 1 2 2 2 2 9 9 20 0 0 1 1 1 1 1 1 1 1 1 1 1 1 1 1 1 1 | 30 736 RBI 0 0 6 6 6 6 6 6 6 6 6 6 6 6 6 | 26 640 88 0 0 33 33 67 67 2 35 56 56 56 56 2 2 2 2 2 2 47 9 9 9 9 9 9 9 9 9 9 9 9 9 9 9 9 9 9 | \$0 0 0 7 33 33 33 52 37 31 118 0 0 3 3 3 44 44 27 7 7 7 7 7 7 7 7 7 7 7 7 7 7 7 | 13 617 88 0 0 1 12 12 12 12 12 12 12 12 13 3 3 0 0 0 0 1 1 1 1 1 1 1 1 1 1 1 1 | GDF (|
| atting: (1st in A.L.) LAYER ane. orgmann spicot. are well by a sp | 1 3 76 83 NV6 246 323 388 268 264 331 260 267 291 291 291 291 291 291 291 291 291 291 | 8.10 4.05 197 6 11 128 128 128 128 129 128 129 129 129 129 129 129 129 129 | 159 76 T AB 0 0 55 477 477 417 258 342 551 475 57 581 138 138 138 139 171 171 171 258 557 475 558 138 5574 6 6 6 6 6 6 6 6 6 6 6 6 6 6 6 6 6 6 | R 0 0 110 120 120 120 120 120 120 120 120 | 0 1 1 57 S S S S S S S S S S S S S S S S S S | TRATIS TB 0 0 22 204 144 155 156 156 156 156 156 156 156 156 156 | 28 0 0 3 3 21 12 12 12 11 11 13 3 3 18 8 3 3 3 4 4 222 22 25 25 27 0 0 0 0 0 0 0 0 0 0 0 0 0 0 0 0 0 0 | 192 38 38 38 2 1423.0 38 2 142 | 28 28 50 1381 HR 0 0 1 1 4 4 3 3 2 2 2 2 2 2 2 2 2 2 2 2 2 2 2 2 | 30 736 RBI 0 0 6 6 6 6 6 6 6 6 6 6 6 6 6 | 26 640 88 0 0 33 33 67 67 2 35 56 56 56 56 2 2 2 2 2 2 47 9 9 9 9 9 9 9 9 9 9 9 9 9 9 9 9 9 9 | \$0 0 0 7 33 33 33 52 37 31 118 0 0 3 3 3 44 44 27 7 7 7 7 7 7 7 7 7 7 7 7 7 7 7 | \$\frac{\sqrt{8}}{\sqrt{9}}\$\$ \$\frac{\sqrt{8}}{\sqrt{1}}\$\$ \$\frac{\sqrt{8}}{\sqrt{1}}\$\$ \$\frac{\sqrt{1}}{\sqrt{2}}\$\$ \$\frac{\sqrt{1}} | GDF (|
| atting: (1st in A.L.) AYER ane organan system org | 1 3 3 76 83 | 8.10 4.05 192 192 6 1 1 1 24 128 128 128 128 128 128 128 128 | 159 76 T AB 0 0 55 55 65 55 65 55 65 55 605 342 7 605 55 13 138 138 138 138 138 138 124 124 25 557 4 557 66 63 138 138 138 138 138 138 138 138 138 13 | R 0 0 110 120 120 120 120 120 120 120 120 | 0 1 1 57 S S S S S S S S S S S S S S S S S S | 0 7 7 TATIS 18 0 8 22 20 20 14 7 8 8 5 8 8 7 12 7 12 7 12 7 12 7 12 7 12 7 12 | 28 0 0 3 3 12 2 1 1 1 1 1 1 1 1 1 1 1 1 1 1 1 | 192 38 2 38 2 38 2 38 2 38 2 38 2 38 2 38 | 28 28 50 1381 HR HR 0 | 30 736 RBI 0 6 6 6 6 6 6 6 6 6 6 6 6 6 | 26 640 88 9 9 9 9 9 3 3 3 3 3 3 3 3 4 2 3 5 5 6 7 9 9 9 9 9 9 9 9 9 9 9 9 9 9 9 9 9 9 | \$0 0 7 7 37 3 3 3 3 3 3 3 3 4 4 4 4 4 4 5 6 6 3 7 14 HR 0 0 6 6 6 3 1 1 1 9 9 3 | \$\frac{\sqrt{8}}{\sqrt{0}}\$\$ \$\frac{\sqrt{8}}{\sqrt{0}}\$\$ \$\frac{\sqrt{8}}{\sqrt{0}}\$\$ \$\frac{\sqrt{0}}{\sqrt{0}}\$\$ \$\frac{\sqrt{1}}{\sqrt{1}}\$\$ \$\frac{\sqrt{1}}{\sqrt{2}}\$\$ \$\frac{\sqrt{1}}{\sqrt{1}}\$\$ \$\frac{\sqrt{1}} | GDF (|
| atting: (1st in A.L.) LAYER ane. ggmann ggmann ggmann gstock acun gur gre gre gre gre gre gre gre gre gre gr | 1 3 3 76 83 | 8.10 4.05 192 192 192 11 11 12 12 12 12 12 12 12 1 | 159 76 T AB 0 65 474 417 417 258 342 5514 405 541 551 415 551 581 123 384 171 171 171 551 66 223 141 171 171 171 171 171 171 17 | R 0 10 10 75 73 33 39 77 87 87 80 87 87 80 87 87 80 87 87 80 87 80 87 80 87 80 80 80 80 80 80 80 80 80 80 80 80 80 | 0 1 1 57 S S S S S S S S S S S S S S S S S S | 0 7 TATIS TB 0 0 22 20 14 14 14 14 14 14 14 14 14 14 14 14 14 | 28 0 0 0 0 0 0 0 0 0 0 0 0 0 0 0 0 0 0 0 | 192 38 38 38 38 38 38 38 38 38 38 38 38 38 | 28 28 50 1381 HR 0 0 1 4 4 4 3 3 2 9 3 3 20 0 0 0 14 1 1 1 1 1 1 0 0 2 2 0 10 81 H 551 2 9 10 10 81 145 50 50 50 50 50 50 50 50 50 50 50 50 50 | 30 736 RBI 0 6 6 6 6 6 6 6 6 6 6 6 6 6 | 8BB 0 19 19 333 36 56 56 56 550 550 550 550 56 56 56 56 56 56 56 56 56 56 56 56 56 | \$0 0 0 7 33 33 33 52 37 31 118 0 0 3 3 3 44 44 27 7 7 7 7 7 7 7 7 7 7 7 7 7 7 7 | \$\frac{\sqrt{8}}{\sqrt{9}}\$\$ \$\frac{\sqrt{8}}{\sqrt{9}}\$\$ \$\frac{\sqrt{9}}{\sqrt{1}}\$\$ \$\frac{1}{2}\$\$ \$\frac{1} | 6DP C C 22 155 161 162 162 163 163 163 163 163 163 163 163 163 163 |
| atting: (1st in A.L.) LAYER ane ane organann sustock arain yee arew ubbage ord oitz. onez. siste sist | 1 3 3 76 83 | 8.10 4.05 197 6 1 1 1 2 2 4 1 1 1 1 1 1 1 1 1 1 1 1 1 | 159 76 T AB 0 65 474 417 417 258 342 5514 405 541 551 415 551 581 123 384 171 171 171 551 66 223 141 171 171 171 171 171 171 17 | R 0 0 110 120 120 120 120 120 120 120 120 | 0 1 1 57 S S S S S S S S S S S S S S S S S S | TRATIS TB 0 0 2 2 2 2 2 2 2 3 3 5 1 3 3 3 3 1 3 4 4 3 3 3 1 3 4 4 0 0 0 0 0 0 0 0 0 0 0 0 0 0 0 0 0 | 28 0 0 3 3 12 22 11 12 29 0 1 1 1 1 1 29 0 1 1 1 1 1 2 1 2 1 2 1 2 2 2 2 2 2 2 2 | 192 38 2 38 2 38 2 38 2 38 2 38 2 38 2 38 | 28 50 1381 HR 0 1 1 2 2 2 2 2 2 2 0 0 0 1 1 1 1 1 1 1 | 30 736 RBI 0 6 6 6 6 6 6 6 6 6 6 6 6 6 | 26 640 88 0 19 19 19 33 33 67 67 42 42 36 56 55 9 9 9 9 2 2 2 2 2 4 7 9 9 5 7 9 9 5 9 5 9 5 9 5 9 5 9 5 9 5 | \$0 0 7 7 37 3 3 3 3 3 3 3 3 4 4 4 4 4 4 5 6 6 3 7 14 HR 0 0 6 6 6 3 1 1 1 9 9 3 | \$\frac{\sqrt{8}}{\sqrt{9}}\$\$ \$\frac{\sqrt{8}}{\sqrt{9}}\$\$ \$\frac{\sqrt{9}}{\sqrt{1}}\$\$ \$\frac{1}{2}\$\$ \$\frac{1} | GDF (C) |
| atting: (1st in A.L.) LAYER ane. ggmann ggmann gspann gsp | 1 3 3 76 83 | 8.10 4.05 192 192 192 1 1 24 1 128 1 128 1 128 1 122 87 1 104 1 162 1 165 1 16 | 159 76 T AB 0 .654 474 477 288 342 5514 0 .757 57 581 123 123 384 171 124 1534 557 6 6 23 23 23 125 36 37 86 37 88 37 | R 0 10 10 75 73 33 39 77 87 87 80 87 87 80 87 87 80 87 87 80 87 80 87 80 87 80 80 80 80 80 80 80 80 80 80 80 80 80 | 0 1 1 57 S S S S S S S S S S S S S S S S S S | 0 7 TATIS TB 0 0 22 20 14 14 14 14 14 14 14 14 14 14 14 14 14 | 28 0 0 0 0 0 0 0 0 0 0 0 0 0 0 0 0 0 0 0 | 192 38 2 1423.0 38 2 1423.0 38 2 1423.0 38 2 1423.0 38 2 1423.0 38 2 12 12 15 15 15 15 15 15 15 15 15 15 15 15 15 | 28 28 50 1381 HR 0 0 1 4 4 4 3 3 2 9 9 10 10 11 11 1 1 1 1 1 1 1 1 1 1 1 1 | RBI 0. 6. 6. 6. 6. 6. 6. 6. 6. 6. 6. 6. 6. 6. | 8BB 0 19 19 333 35 56 56 56 56 56 59 9 9 9 9 9 14 | \$0 0 7 7 37 3 3 3 3 3 3 3 3 4 4 4 4 4 4 5 6 6 3 7 14 HR 0 0 6 6 6 3 1 1 1 9 9 3 | \$\frac{\sqrt{8}}{\sqrt{9}}\$\$ \$\frac{\sqrt{8}}{\sqrt{9}}\$\$ \$\frac{\sqrt{8}}{\sqrt{9}}\$\$ \$\frac{\sqrt{9}}{\sqrt{1}}\$\$ \$\frac{\sqrt{1}}{\sqrt{1}}\$\$ \$\frac{\sqrt{1}} | \$48\$ \$60P 0 2 2 155 5 100 122 131 131 141 121 \$50 \$50 \$60 \$60 \$77 75 \$44 \$60 \$75 \$75 \$75 \$75 \$75 \$75 \$75 \$7 |
| All Control Co | 1 3 3 76 83 | 8.10 4.05 197 6 1 1 1 2 2 4 1 1 1 1 1 1 1 1 1 1 1 1 1 | 159 76 T AB 0 0 55 55 55 54 0 57 51 51 51 51 51 51 51 51 51 | R 0 10 75 73 33 39 77 87 87 87 87 87 87 87 87 87 87 87 87 | 0 1 1 57 S S S S S S S S S S S S S S S S S S | TRATIS TB 0 0 22 204 147 158 159 159 159 159 159 159 159 159 159 159 | 28 0 0 0 0 0 0 0 0 0 0 2 2 | 192 38.2 1423.0 38.2 1423.0 SS 38 0 0 0 0 12.2 12.2 12.2 12.2 12.2 12.2 1 | 28 28 28 28 28 28 28 28 28 28 28 28 28 2 | 736 RBI 0 66 66 66 61 61 33 33 34 49 96 35 36 66 69 691 R R 22 52 52 52 53 63 73 113 114 57 | 26 640 88 0 19 19 19 33 33 67 67 42 42 36 56 55 9 9 9 9 2 2 2 2 2 4 7 9 9 5 7 9 9 5 9 5 9 5 9 5 9 5 9 5 9 5 | \$0 0 7 7 37 3 3 3 3 3 3 3 3 4 4 4 4 4 4 5 6 6 3 7 14 HR 0 0 6 6 6 3 1 1 1 9 9 3 | \$\frac{\sqrt{8}}{\sqrt{9}}\$\$ \$\frac{\sqrt{8}}{\sqrt{9}}\$\$ \$\frac{\sqrt{9}}{\sqrt{1}}\$\$ \$\frac{\sqrt{9}}{\sqrt{1}}\$\$ \$\frac{\sqrt{9}}{\sqrt{1}}\$\$ \$\frac{\sqrt{1}}{\sqrt{2}}\$\$ \$\frac{\sqrt{1}}{\sqrt{1}}\$\$ \$\frac{\sqrt{1}} | 6DP 0 0 2 2 155 155 155 155 155 155 155 155 155 |
| All of the second of the secon | 1 3 3 76 83 | 8.10 4.05 192 192 192 1 1 24 1 28 1 28 1 28 1 28 1 22 87 1 38 1 38 1 38 1 49 1 62 1 67 1 67 1 67 1 7 1 7 1 8 1 9 1 9 1 9 1 9 1 9 1 9 1 9 1 9 | 159 76 T AB 0 0 55 55 55 54 0 57 51 51 51 51 51 51 51 51 51 | R 0 10 75 73 33 39 77 87 87 87 87 87 87 87 87 87 87 87 87 | 0 1 1 57 S S S S S S S S S S S S S S S S S S | TRATIS TB 0 0 2 2 2 2 2 2 2 3 3 5 1 3 3 3 3 1 3 4 4 3 3 3 1 3 4 4 0 0 0 0 0 0 0 0 0 0 0 0 0 0 0 0 0 | 28 0 0 3 3 12 22 11 12 29 0 1 1 1 1 1 29 0 1 1 1 1 1 2 1 2 1 2 1 2 2 2 2 2 2 2 2 | 192 38.2 1423.0 38.2 1423.0 SS 38 0 0 0 0 12.2 12.2 12.2 12.2 12.2 12.2 1 | 28 28 50 1381 HR 0 0 1 4 4 4 4 3 3 2 2 1 2 2 1 1 1 1 1 1 1 1 1 1 1 1 1 | RBI 0. 6. 6. 6. 6. 6. 6. 6. 6. 6. 6. 6. 6. 6. | 8BB 0 19 19 333 35 56 56 56 56 56 59 9 9 9 9 9 14 | \$0 0 7 7 37 3 3 3 3 3 3 3 3 4 4 4 4 4 4 5 6 6 3 7 14 HR 0 0 6 6 6 3 1 1 1 9 9 3 | \$\frac{\sqrt{8}}{\sqrt{9}}\$\$ \$\frac{\sqrt{8}}{\sqrt{9}}\$\$ \$\frac{\sqrt{8}}{\sqrt{9}}\$\$ \$\frac{\sqrt{9}}{\sqrt{1}}\$\$ \$\frac{\sqrt{1}}{\sqrt{1}}\$\$ \$\frac{\sqrt{1}} | 6DP 0 0 2 2 155 155 155 155 155 155 155 155 155 |
| filey OTALS Batting: (1st in A.L.) | 1 3 3 76 83 | 8.10 4.05 197 6 1 1 1 2 2 4 1 1 1 1 1 1 1 1 1 1 1 1 1 | 159 76 T AB 0 .654 474 477 288 342 5514 0 .757 57 581 123 123 384 171 124 1534 557 6 6 23 23 23 125 36 37 86 37 88 37 | R 0 10 10 75 73 33 39 77 87 87 80 87 87 80 87 87 80 87 87 80 87 80 87 80 87 80 80 80 80 80 80 80 80 80 80 80 80 80 | 0 1 1 57 S S S S S S S S S S S S S S S S S S | TRATIS TB 0 0 22 204 147 158 159 159 159 159 159 159 159 159 159 159 | 28 0 0 0 0 0 0 0 0 0 0 2 2 | 192 38 2 38 2 38 2 38 2 38 2 38 2 38 2 38 | 28 50 1381 HR 0 1 1 2 2 2 2 2 3 3 3 3 2 2 0 0 0 0 1 1 1 1 1 1 1 1 1 1 1 1 1 1 | 30 736 RBI 0. 6. 6. 6. 6. 6. 6. 6. 6. 6. 6. 6. 6. 6. | 88 0 0 19 333 35 56 56 56 56 93 99 99 14 4 53 7 | \$0 0 7 7 37 3 3 3 3 3 3 3 3 4 4 4 4 4 4 5 6 6 3 7 14 HR 0 0 6 6 6 3 1 1 1 9 9 3 | \$\frac{\sqrt{8}}{\sqrt{0}}\$\$ \$\frac{\sqrt{8}}{\sqrt{0}}\$\$ \$\frac{\sqrt{8}}{\sqrt{0}}\$\$ \$\frac{\sqrt{1}}{\sqrt{1}}\$\$ \$\frac{\sqrt{1}}{\sqrt{2}}\$\$ \$\frac{\sqrt{1}}{\sqrt{1}}\$\$ \$\frac{\sqrt{1}} | \$46\$ \$60P 0 2 2 15 5 7 7 12 0 0 3 3 6 6 6 1 7 7 4 4 14 |

| | | 40 | | 14/151 | | - 4 - 1 | CTIC | 20 | | | | | | |
|--|---|--|---|--|--|--|---|---|--|---|---|--|---|---|
| Batting: (1st in Majors) | | 19 | 77 T | WIN | 5 5 | ΓΑΤΙ | STIC | :5 | | | | | | |
| LAYER | AVG | G | AB | R | н | ТВ | 2B | 3B | HR | RBI | BB | SO | SB | GDI |
| dams | .338 | 95 9 17 | 269 | 32 | 91 | 126 | 17 | 0 | 6 | 49 | 18 | 30 | 0 | ub! |
| ass | .105 .256 | 9 | 19 | 0 | 2 | 2 18 | 0 | 0 | 0 | 0 | 0 | 5 9 | 0 | |
| orgmann | | 17 | 43 | 12 | 11 | | 1 | 0 | 2 | 7 | 11 | 9 | 0 | |
| ostock ulling | .336 .156 | 153 | 593 32 | 104 | 199 | 301 | 36 | 12 0 | 14 0 | 90 5 | 51 5 | 59 | 16 0 | 1 |
| uiiiigarew | .388 | 15 155 | 616 | 128 | 239 | 6 351 | 38 | 16 | 14 | 100 | 69 | 5 55 | 23 | |
| hiles | .264 | 108 | 261 | 31 | 69 | 96 | 16 | 1 | | 36 | 23 | 17 | 0 | |
| ubbage | .264 | 129 | 417 | 60 | 110 | 163 | 16 | 5 | 9 | 55 | 37 | 49 | 1 | 1: |
| ord | .267 | 144 | 453 | 66 | 121 | 193 | 25 | 7 | 11 | 60 | 41 | 79 | 6 | |
| oltz omez | .246 | 2 | 0 65 | 0 6 | 0 16 | 0 24 | 0 | 0 | 0 | 0 | 0 | 0 | 0 | |
| orinski | | 32 54 | 118 | 14 | 23 | 38 | ············ | | | <u>11</u> 22 | | 9 29 | | |
| isle | .302 | 141 | 546 | 95 | 165 | 291 | 36 | 3 | 28 | 119 | 56 | 106 | 21 | 1 |
| usick | .254 .229 | 115 | 268 | 34 | 68 19 | 116 | 12 | 0 | 12 | 45 | 49 | 60 | | 1 |
| orwood | | 39 10 | 83 | 15 | 19 | 31 | 3 | 0 | 3 | 9 | 6 | 17 | 6 | |
| erlozzo andall | .292 .239 | 103 | 24 306 | 6 36 | 73 | 11 90 | 0 13 | 2 | 0 | 0 | 2 | 3 25 | 0 | |
| malley | | 150 | 584 | 93 | 135 | 184 | 21 | | 6 | 22 56 | 74 | 25 89 | | |
| errell | .224 | 93 73 | 214 | 32 | 48 | 57 | 6 | ·····ŏ | ······i | 20 | ····ii | 21 | 10 | 1 |
| ilfong | .246 | 73 | 171 | 22 | 42 | 48 | 1 | 1 | 1 | 13 | 17 | 26 | 10 | |
| olfe | .240 | 8 | 25 | 3 | 6 | 7 | 1 | 0 | 0 | 6 | 1 | 0 | 0 | |
| ynegar | .261 | 144 | 532 | 76 | 139 | 197 | 22 | 3 | 10 | 79 | 68 | 61 | 2 | 11 |
| DTALS | .282 | 161 | 5639 | 867 | 1588 | 2350 | 273 | 60 | 123 | 804 | 563 | 754 | 105 | 11 |
| itching: (12th in A.L.) | | | | | | | | | | | | | | |
| AYER | W L | ERA | G | GS | CG | SHO | SV | IP | н | R | ER | HR | BB | S |
| ırgmeier | 6 4 | 5.10 | 61 | 0 | 0 | 0 | 7 | 97.1 | 113 | 56 | 55 | 15 | 33 | 3 |
| ıtler | 0 1 | 6.86 7.07 | 6 | 4 | 0 | 0 | 0 | 21.0 | 19 | 17 13 | 16 11 | 5 | 15 6 | |
| errithers | 0 1 | 7.07 | / | 0 | 0 | 0 | 0 | 14.1 | 16 | | 11 | 2 | 6 | |
| ltz | 20 11 | 3.36 | 39 | 39 | 19 0 | 2 | 0 | 303.0 | 284 | 129 | 113 | 23 | 91 12 | 18 |
| lly ighes | 23 | 6.94 2.25 | 18 | | | V | | 48.1 4.1 | 57 | 37 | 37 | | 14 | 3 |
| hnson, D | 2 5 | 4.56 | 30 | 6 | | 0 | | 72.2 | 86 | 42 | 37 | 7 | 23 | 3 |
| hnson, T | 16 7 | 3.12 | 71 | 0 | | 0 | 15 | 146.2 | 152 | 57 | 51 | 11 | 47 | 8 |
| ızik | 1 0 | 2.50 | 3 | 3 | 0 | Ò | 0 | 18.0 | 18 | 5 | 5 | 1 | 6 | 8 |
| dfern | 6 9 | 5.19 | 30 | 28 | 1 | 0 | 0 | 137.1 | 164 | 89 | 79 | 13 | 66 | 7 |
| hueler | 87 | 4.40 | 52 | | 0 | 0 | 3 | 134.2 | 131 | 74 11 | 66 11 | 16 | 61 | 7 |
| erum nellenback | 0 0 | 4.30 7.94 | 8 5 | 0 | <u>u</u> | | <u>V</u> | 22.2 5.2 | 22 10 | | | | 5 | |
| normodsgard | 11 15 | 4.62 | 37 | 37 | 8 | i | | 218.0 | 236 | 122 | 112 | 25 | 65 | g |
| ahn | 11 15 12 14 | 4.68 | 37 34 | 32 | 7 | ·····i | ŏ | 198.0 | 236 234 | 116 | 103 | 20 | 66 | 9 |
| DTALS | 84 77 | 4.00 | | | | | | | 4840 | | 698 | 151 | | 73 |
| | 04 11 | 4.36 | 161 | | 35 | 4 | 25 | 1442.0 | 1546 | 776 | 030 | 151 | 507 | 13 |
| | 04 // | | | WIN | | | | | 1546 | 116 | 030 | 131 | 507 | 13. |
| | 84 77 | | 161 78 T | WIN | | 4 TATI | | | 1546 | 776 | 636 | 151 | 507 | 13. |
| atting: (6th in A.L.) | | 197 | 78 T | | S S' | TATI | STIC | CS | | | | | | |
| LAYER | AVG | 197 | 78 T | R | S S | TATI | STIC 2B | 3B | 1546 HR | RBI | ВВ | SO | SB | GDI |
| AYER | AVG | 197 | 78 T | R | S S' | TATI: | STIC 2B 18 | CS | | RBI 35 | BB | SO | SB 0 | GD |
| AYER ams rgmann | AVG 258 211 | 197 6 116 49 | 78 T AB 310 123 | R 27 16 | S S' | TATI | 2B 18 4 | 3B | | RBI 35 15 | BB 17 18 | \$0 32 17 | SB | GD |
| AYER lams orgmann orew | AVG 258 211 333 | 197 G 116 49 152 | 78 T AB 310 123 564 | R 27 16 85 | S S' H 80 26 188 | TATI: 18 121 41 249 | 2B 18 4 26 | 3B 1 1 10 | | RBI 35 15 70 | BB 17 18 78 | \$0 32 17 62 | SB 0 | GD |
| LAYER dams orgmann arew hiles ubbage | AVG .258 .211 .333 .268 .282 | 197 6 116 49 152 87 125 | 78 T AB 310 123 564 198 394 | R 27 16 85 22 40 | 80 26 188 53 111 | TATI TB 121 41 249 68 158 | 2B 18 4 26 12 12 | 3B 1 1 10 0 7 | | RBI 35 15 70 22 57 | BB 17 18 | \$0 32 17 62 25 44 | SB 0 | GD |
| AYER Jams, rogmann rew iiles, ubbage wards | AVG 258 211 333 268 282 250 | 197 6 116 49 152 87 125 | AB 310 123 564 198 394 44 | R 27 16 85 22 40 | 80 26 188 53 111 11 | TATI TB 121 41 249 68 158 | 2B 18 4 26 12 12 3 | 3B 1 1 10 0 7 | | RBI 35 15 70 22 57 3 | 8B 17 18 78 20 40 | \$0 32 17 62 25 44 13 | SB 0 | GD |
| AVER Jams Jams Jams Jams Jams Jams Jams Jams | AVG 258 211 333 268 282 250 | 197 6 116 49 152 87 125 | AB 310 123 564 198 394 44 592 | R 27 16 85 22 40 7 | 80 26 188 53 111 11 162 | TATI TB 121 41 249 68 158 | 2B 18 4 26 12 12 3 36 | 3B 1 1 10 0 7 | | RBI 35 15 70 22 57 3 | BB 17 18 78 20 40 7 | \$0 32 17 62 25 44 13 88 | SB 0 | GD |
| LAYER Jams rgmann rgmann siles whites bubbage twards rd sistic sistic | AVG 258 211 333 268 282 250 274 173 | 197 6 116 49 152 87 125 15 15 151 77 | 78 T AB 310 123 564 198 394 44 592 191 | R 27 16 85 22 40 7 78 23 | 80 26 188 53 111 11 162 33 | TATI 18 121 41 249 68 158 158 251 251 52 | 2B 18 4 26 12 12 12 3 36 3 | 3B 1 1 10 0 7 | | RBI 35 15 70 22 57 3 82 20 | 8B 17 18 78 20 40 40 7 48 37 | \$0 32 17 62 25 44 13 88 38 | SB 0 0 27 1 3 3 1 7 3 3 | GD |
| LAYER Jams grgmann grew hiles hiles wards wards rd drd sick | AVG 258 211 333 268 282 250 274 173 314 | 197 6 116 49 152 87 125 15 15 17 101 | 78 T AB 310 123 564 198 394 44 592 191 242 | R 27 16 85 22 40 7 78 23 | 80 26 188 53 111 11 162 33 76 | TB 121 41 249 68 158 17 251 52 97 | 2B 18 4 26 12 12 3 36 | 3B 1 1 10 0 7 | | RBI 35 15 70 22 57 3 82 20 38 | BB 17 18 78 20 40 7 7 48 37 | \$0 32 17 62 25 44 13 88 38 38 | SB 0 | GD 1 |
| AVER Jams Jams Jams Jams Jams Jams Jams Jams | 258 221 333 268 262 250 250 314 255 247 | 197 6 116 49 152 87 125 15 151 77 101 125 121 | 78 T AB 310 123 564 198 394 44 592 191 242 428 381 | 27 16 85 22 40 7 78 23 22 56 55 | 80 26 188 53 111 11 162 33 76 109 | TATI TB 121 41 249 68 17 251 52 97 161 127 | 2B 18 4 26 12 12 3 36 3 13 22 20 | 3B 1 1 10 0 7 | | RBI 35 70 22 57 3 82 20 38 46 31 | BB 17. 18. 78. 20. 40. 7. 48. 37. 20. 28. | \$0 32 17 62 25 44 13 88 38 38 35 64 | SB 0 0 27 1 3 3 1 7 3 3 | GD |
| AVER Jams Jegmann Jegm | AVE 258 211 213 333 334 335 268 250 254 173 314 247 277 277 | 6 116 49 152 87 125 15 15 151 77 101 125 121 119 | 78 T AB 310 123 564 198 394 44 592 191 242 428 381 330 | R 27 16 85 22 40 7 78 23 22 56 55 | # 80 26 188 153 111 11 162 33 76 109 94 | TATI TB 121 41 249 68 158 17 251 52 97 161 127 106 | 2B 18 4 26 12 3 36 36 3 13 22 20 11 | 3B 1 1 10 0 7 | | RBI 35 15 70 22 57 3 82 20 38 46 31 21 | BB 17 18 78 20 40 40 47 48 37 20 28 45 24 | \$0 32 17 62 25 44 13 88 38 35 64 31 22 | SB 0 0 27 1 3 3 1 7 3 3 | GD 1 1 1 1 1 1 1 1 1 1 1 1 1 1 1 1 1 1 1 |
| AVER ams ams grgman rew liles bbage wards rd ssick vales wards de wards de midall well indall | AVE 258 211 213 333 334 335 268 250 254 173 314 247 277 277 | 197 6 116 49 152 87 125 15 15 177 101 125 121 119 101 | AB 310 123 564 198 394 44 592 428 381 3330 251 | R 27 16 85 22 40 7 78 23 22 56 55 | # 80 26 188 153 111 11 162 33 76 109 94 | TATI TB 121 41 249 68 158 17 251 52 97 161 127 106 | 2B 18 4 26 12 12 12 13 36 3 13 22 20 11 18 | 3B 1 1 10 0 7 | HR 7 7 3 5 5 1 1 1 1 1 1 4 2 8 8 3 3 0 0 3 3 | RBI 35 15 70 22 57 3 82 20 38 46 31 21 | 8B 17. 18. 78. 20. 40. 7. 48. 33. 20. 28. 45. 24. | \$0 32 17 62 25 44 13 88 38 35 64 31 22 47 | SB 0 0 27 1 3 3 1 7 3 3 | GD 1 1 1 1 1 1 1 1 1 1 1 1 1 1 1 1 1 1 1 |
| AVER ams grgman grgman rew liles bbage wards dd sick ryrales grwood wwood weel indall | AVE 258 251 333 368 268 250 274 1773 314 255 247 271 271 272 373 373 374 375 375 375 375 375 375 375 375 375 375 | 197 6 116 49 152 87 125 151 77 101 125 121 119 101 158 | AB 310 123 564 198 394 44 592 191 242 428 381 330 251 586 | R 27 16 85 22 40 7 78 23 22 56 55 36 35 80 | 80 26 188 53 111 11 162 33 76 109 94 89 68 160 | TATI TB 121 41 249 68 158 158 52 97 17 251 161 127 106 89 89 89 | 2B 18. 4 26. 12. 12. 3. 36. 37. 38. 22. 20. 11. 18. 31. | 3B 1 10 0 0 10 10 10 2 1 3 2 3 3 | | RBI 35. 15 70. 22 57 3 82 20 38 46 31 21 23 77 | BB 17. 18. 78. 20. 40. 7 48. 37. 220. 228. 45. 244. 35. 85. | \$0 32 17 62 25 44 13 88 38 38 35 64 31 22 47 70 | \$B 0 0 27 1 3 3 1 7 7 0 0 25 11 5 5 5 2 | GD 1 1 1 1 1 1 1 1 1 1 1 1 1 1 1 1 1 1 1 |
| LAYER Jams ygmann grew willies ubbage wards ord systek urd systek s | NG 258 218 221 233 3258 222 250 274 274 2270 2273 266 | 6 116 49 152 87 125 15 151 161 101 125 121 119 101 158 199 101 | 78 T AB 310 123 564 198 394 44 44 42 428 428 381 330 251 586 199 | R 27. 16 85. 22. 40 7. 78 23. 22. 25. 56. 55. 36. 35. 80. 23 | 80 26 188 53 111 162 33 76 109 94 89 68 160 53 | TB 121 41 41 249 68 158 17 251 251 161 162 89 254 64 | 2B 18. 4 12. 12. 33. 36. 33. 13. 22. 20. 111. 8. 31. 31. 31. 31. 31. 31. 31. 31. 31. 31 | 3B 1 1 10 0 7 | HR 7 3 3 5 5 1 7 7 1 1 1 1 4 2 2 8 8 3 3 3 1 9 1 1 | RBI 35 15 70 22 27 3 82 20 38 46 31 21 23 77 77 | 8B 17 18 20 40 7 20 48 37 20 28 45 24 35 19 | \$0 32 17 62 25 44 13 88 38 35 64 31 22 47 70 27 | SB 0 0 27 1 3 3 1 7 7 3 3 0 0 25 5 11 5 5 2 2 8 | GDD 1 1 1 1 1 1 1 1 1 1 1 1 1 1 1 1 1 1 |
| AVER Jams Jams Jams Jams Jams Jams Jams Jams | AVE 258 251 333 368 268 250 274 1773 314 255 247 271 271 272 373 373 374 375 375 375 375 375 375 375 375 375 375 | 6 116 49 152 87 125 15 151 161 101 125 121 119 101 158 199 101 | 78 T AB 310 123 564 198 394 44 592 191 242 428 381 330 251 586 199 235 | R 27. 16 85. 22. 40 7. 78 23. 22. 25. 56. 55. 36. 35. 80. 23 | 80 26 188 53 111 11 162 33 76 109 94 89 68 160 55 | TATI TB 121 41 249 68 158 177 251 52 97 161 127 106 89 254 64 76 | 2B 18. 4 12. 12. 33. 36. 33. 13. 22. 20. 111. 8. 31. 31. 31. 31. 31. 31. 31. 31. 31. 31 | 3B 1 10 0 0 10 10 10 2 1 3 2 3 3 | HR 7 7 3 5 5 1 1 1 1 1 1 4 2 8 8 3 3 0 0 3 3 | RBI 35 15 70 22 27 3 82 20 38 46 31 21 23 77 77 | 88 17 18 20 40 7, 48 37 20 28 45 24 35 85 19 | \$0 32 17 62 25 44 13 88 38 35 64 31 22 47 70 27 | \$B 0 0 27 1 3 3 1 7 7 0 0 25 11 5 5 5 2 | GDD 1 1 1 1 1 1 1 1 1 1 1 1 1 1 1 1 1 1 |
| | NG 258 218 221 231 258 258 259 259 274 277 277 277 273 266 | 197 6 116 49 152 87 125 151 77 101 125 121 119 101 158 | 78 T AB 310 123 564 198 394 44 44 42 428 428 381 330 251 586 199 | R 27 16 85 22 40 7 78 23 22 56 55 36 35 80 | 80 26 188 53 111 162 33 76 109 94 89 68 160 53 | TB 121 41 41 249 68 158 17 251 251 161 162 89 254 64 | 2B 18. 4 26. 12. 12. 3. 36. 37. 38. 22. 20. 11. 18. 31. | 3B 1 10 0 0 10 10 10 2 1 3 2 3 3 | HR 7 3 3 5 5 1 7 7 1 1 1 1 4 2 2 8 8 3 3 3 1 9 1 1 | RBI 35. 15 70. 22 57 3 82 20 38 46 31 21 23 77 | 8B 17 18 20 40 7 20 48 37 20 28 45 24 35 19 | \$0 32 17 62 25 44 13 88 38 35 64 31 22 47 70 27 | SB 0 0 27 1 3 3 1 7 7 3 3 0 0 25 5 11 5 5 2 2 8 | |
| LAYER Jams Jams Jams Jams Jams Jams Jams Jams | N/G 258 258 271 271 333 268 282 250 275 314 277 271 273 266 234 224 224 274 275 276 277 273 278 278 278 278 278 278 278 278 278 278 | 6 116 49 152 87 125 125 15 151 77 101 122 121 119 101 105 158 158 92 88 81 35 | 78 T AB 310 123 564 198 394 44 592 191 242 428 381 330 251 586 199 235 454 | R 27 16 85 22 40 7 7 78 23 22 25 56 55 55 36 35 23 23 23 25 36 35 | # 80 26 188 188 111 112 133 76 109 94 89 68 160 53 55 55 104 | TR 121 41 249 68 158 52 52 97 161 127 127 126 89 54 764 764 140 | 2B 18 4 26 12 12 12 12 20 11 18 31 8 31 8 10 22 22 22 20 20 20 20 20 20 20 20 20 20 | 3B 1 1 10 0 7 7 10 2 2 3 3 2 3 0 0 10 10 10 10 10 10 10 10 | HR 7, 3 3, 5 5, 1 1, 1 1, 1 1, 1 4, 4 4, 2 2, 3 3, 1 19, 1 1, 3 3, 4 | RBI 35 15 70 22 57 3 82 20 38 46 31 21 21 23 777 111 25 45 | BB 17 18 78 20 40 7 48 37 20 45 24 45 24 5 25 85 19 36 47 | \$0 32 17 62 25 44 43 38 38 35 64 31 22 47 70 27 27 | \$\begin{array}{c} \$\sepsilon \\ \ \ \ \ \ \ \ \ \ \ \ \ \ \ \ \ \ | GD 1 1 1 1 1 1 1 1 1 1 1 1 1 1 1 1 1 1 1 |
| LAYER Jams ygmann grew willies ubbage wards ord system wards ord system uranes | NG 258 258 258 259 267 279 273 267 | 197 6 116 49 152 87 125 151 77 70 101 125 129 101 101 101 101 101 101 101 10 | AB 310 123 564 198 394 444 448 381 331 586 199 251 586 199 235 454 5522 | R 27 16 85 22 40 78 23 22 56 55 36 35 23 22 23 36 66 66 66 | BS S | TB 121 41 249 68 158 17 251 52 97 166 89 254 64 76 40 2071 | 2B 18 4 4 266 12 12 12 12 12 12 12 12 12 12 12 12 12 | 3B 1 10 0 7 0 10 2 1 3 2 2 3 0 1 1 47 | HR 7 3 3 5 5 1 1 1 1 1 1 1 1 2 2 3 3 3 3 1 1 9 1 3 3 4 8 2 | RBI 35. 15 70 22 25. 57 3. 82 20 20 38. 46 31 21 21 23 77 11 25 45 | 8B 17 18 78 20 40 77 48 37 20 28 45 24 35 28 45 24 35 36 47 604 | \$0 32 17 62 25 44 13 38 38 38 36 47 70 27 42 684 | \$\begin{array}{c} \$\mathbb{SB}\$ & \$0\$ & \$0\$ & \$0\$ & \$27\$ & \$1\$ & \$ | 6D 1 1 1 1 1 1 1 1 1 1 1 1 1 1 1 1 1 1 1 |
| AVER ams grgman | AVE 258 258 271 1 271 275 267 274 275 275 275 275 275 275 275 275 275 275 | 197 6 116 49 152 87 125 15 151 17 101 121 191 101 119 101 158 98 88 135 162 | AB 310 123 564 198 394 44 428 381 381 586 586 199 235 454 455 455 455 455 455 455 4 | R 27 16 85 22 40 7 7 78 23 22 25 56 55 55 36 35 23 23 23 25 36 35 | # 80 80 26 188 53 111 162 33 76 109 489 68 53 55 53 55 104 1472 | TR 121 41 249 68 158 52 52 97 161 127 127 126 89 54 764 764 140 | 2B 18 4 26 12 12 12 12 20 11 18 31 8 31 8 10 22 22 22 20 20 20 20 20 20 20 20 20 20 | 3B 1 10 10 7 10 22 3 3 23 3 3 47 | HR 77 3 3 5 5 1 7 7 1 1 1 1 1 2 2 8 3 3 3 1 9 9 1 1 3 3 4 4 82 | RBI 35 15 70 22 57 3 82 20 38 46 31 21 21 23 777 111 25 45 | BB 17 18 78 20 40 7 48 37 20 45 24 45 24 5 25 85 19 36 47 | \$0 32 17 62 25 44 43 38 38 35 64 31 22 47 70 27 27 | SB 0 0 0 27 1 3 3 3 0 0 5 5 5 5 5 2 8 8 0 0 1 99 SB BB | GD |
| AVER ams gmann gmann | NG 258 258 258 259 267 279 273 267 | 197 6 116 49 152 87 125 15 151 171 101 125 125 125 125 125 125 125 125 125 12 | AB 310. 123. 564. 198. 394. 428. 3330. 251. 586. 199. 235. 454. 5522. 6 | R 27, 16 85, 22 40, 77, 78, 23, 22, 56, 55, 36, 80, 23, 36, 6666 | BS S | TB 121 41 249 268 158 177 251 167 167 168 89 254 64 4 4 4 76 140 2071 | 2B 18 4 4 26 12 12 12 12 12 12 13 36 36 13 22 20 20 20 20 20 20 20 20 20 20 20 20 | 3B 1 1 10 0 7 0 10 2 1 1 3 2 3 2 3 2 3 47 | HR 77 3 5 5 1 1 1 1 1 1 1 1 1 1 1 1 1 1 1 1 1 | RBI 35 15 70 22 57 82 20 20 20 31 31 31 21 21 21 23 77 11 11 25 45 | 8B 17 18 78 20 40 7 7 20 48 48 37 28 45 45 19 36 47 604 | \$0 32 17 62 25 44 13 88 38 38 35 64 31 22 27 70 27 27 27 27 | \$\begin{array}{c} \$SB\$ & \$0\$ & \$0\$ & \$0\$ & \$27\$ & \$1\$ & \$3\$ | GD 1 1 1 1 1 1 1 1 1 1 1 1 1 1 1 1 1 1 1 |
| AVER ams gman g | 258 258 268 268 269 279 270 271 273 266 234 229 267 W L 14 13 | 197 6 116 49 152 87 125 15 151 171 101 125 125 125 125 125 125 125 125 125 12 | AB 310. 123. 564. 198. 394. 428. 3330. 251. 586. 199. 235. 454. 5522. 6 | R 277 16 85 222 40 77 78 32 222 55 36 35 223 25 36 666 666 65 37 | H 800 26 26 26 28 26 26 26 26 26 26 26 26 26 26 26 26 26 | TB 121 41 249 268 158 177 251 167 167 168 89 254 64 4 4 4 76 140 2071 | 2B 18 4 4 26 12 12 12 12 12 12 13 36 36 13 22 20 20 20 20 20 20 20 20 20 20 20 20 | 3B 1 1 10 0 7 0 10 2 1 1 3 2 3 2 3 2 3 47 | HR 7 3 3 5 5 1 7 7 1 1 1 1 1 4 2 2 8 8 3 3 1 9 1 1 3 4 4 82 | RBI 355 15 15 70 15 15 15 15 15 15 15 15 15 15 15 15 15 | BB 17 18 20 40 47 28 28 45 24 45 35 36 47 604 ER 117 61 10 | \$0 32 17 62 25 44 13 38 38 38 31 64 31 22 47 70 27 42 684 HR | SB 0 0 0 2 2 3 3 3 3 3 3 5 5 5 5 5 5 5 5 5 5 5 5 | 13 S S 12 11 11 11 11 11 11 11 11 11 11 11 11 |
| AYER ams ams graman rew liles bbage wards rd ssick wards rd ssick wards rd ssick wards rd ssick rales rales rewood well indall were malley iften megar TALS tching (10th in A.L.) AYER ekkon ttz rrrison | 258 221 333 268 222 250 262 271 273 314 225 273 275 275 275 275 275 275 275 275 275 275 | 197 6 116 49 152 57 17 125 151 177 101 125 121 119 100 158 88 135 162 ERA 3.96 2.49 7.50 | AB 310 123 564 198 394 444 442 428 381 381 251 251 428 381 586 586 586 586 586 586 599 235 245 592 | R 277 16 85 22 40 77 78 23 36 55 80 35 36 666 666 65 55 37 29 | 80 26 188 533 111 117 162 193 194 194 194 194 194 194 194 194 194 194 | TB 121 41 249 268 158 177 251 167 167 168 89 254 64 4 4 4 76 140 2071 | 2B 18 4 4 26 12 12 12 12 12 12 13 36 36 13 22 20 20 20 20 20 20 20 20 20 20 20 20 | 38 1 1 1 1 1 1 1 1 1 1 1 1 1 1 1 1 1 1 1 | HR 7 3 3 5 1 1 7 7 1 1 1 1 1 1 1 4 2 2 8 8 3 3 1 1 9 1 1 3 3 4 4 82 | RBI 35 15 15 27 20 20 20 38 82 20 20 38 46 46 21 22 3 25 45 621 R R 129 7 7 2 10 15 15 15 15 15 15 15 15 15 15 15 15 15 | BB 17 18 18 20 40 40 40 40 50 50 50 50 50 50 50 50 50 50 50 50 50 | \$0 32 17 62 25 44 13 88 38 38 36 64 31 22 47 70 27 27 42 684 HR | SB 0 0 0 227 1 1 3 3 1 7 7 7 3 3 0 0 25 5 5 5 5 5 5 5 9 9 9 8 8 8 8 8 7 9 7 1 11 1 18 | GD |
| AVER Jams Jams Jams Jams Jams Jams Jams Jams | 258 251 333 268 282 259 274 474 334 354 255 267 277 273 268 234 223 267 274 314 315 315 315 316 317 317 317 317 317 317 317 317 317 317 | 197 6 116 9 9 9 152 87 125 15 15 15 161 777 101 101 101 119 101 118 88 135 162 ERA 3.96 2.49 2.49 3.60 | AB 310 310 123 310 123 310 123 310 310 310 310 310 310 310 310 310 31 | R 277 16 85 22 40 77 78 23 36 55 80 35 36 666 666 65 55 37 29 | 80 26 188 533 111 117 162 193 194 194 194 194 194 194 194 194 194 194 | TB 121 41 41 41 41 41 41 41 41 41 41 41 41 41 | 2B 18 4 4 26 12 12 12 12 12 12 13 36 36 13 22 20 20 20 20 20 20 20 20 20 20 20 20 | 38 38 1 1 1 10 0 0 0 10 10 10 10 10 10 10 10 | HR 7 3 3 5 5 1 1 1 1 1 1 1 4 4 2 2 8 3 3 3 1 1 9 1 1 2 8 2 8 2 8 2 2 6 8 2 2 6 8 8 9 8 9 8 9 8 9 | RBI 35 15 15 22 22 25 57 20 20 38 82 20 38 34 45 45 45 45 45 129 72 25 53 53 53 53 53 55 53 | BB 17 18 18 20 40 40 40 45 19 19 19 19 19 19 19 19 19 19 19 19 19 | \$0 32 17 62 25 44 13 88 38 38 36 64 31 22 47 70 27 27 42 684 HR | SB 0 0 0 0 7 27 1 1 3 3 3 0 0 5 5 5 5 5 5 5 5 7 1 1 1 99 9 8 8 8 7 9 7 9 1 1 1 1 1 1 1 1 1 1 1 1 1 1 1 1 | GD |
| AVER Jams Jams Jams Jams Jams Jams Jams Jams | 258 221 333 268 222 250 262 271 273 314 225 273 264 274 275 275 275 275 275 275 275 275 275 275 | 197 6 116 49 152 87 125 151 177 101 125 121 119 100 158 88 135 162 ERA 2.49 2.49 7.50 4.50 4.50 | AB 310 310 123 310 123 310 123 310 310 310 310 310 310 310 310 310 31 | R 277 16 85 22 40 77 78 23 36 55 80 35 36 666 666 65 55 37 29 | 80 26 188 533 111 117 162 193 194 194 194 194 194 194 194 194 194 194 | TB 121 41 121 41 121 121 121 121 121 121 1 | 2B 18 4 4 26 12 12 12 12 12 12 13 36 36 13 22 20 20 20 20 20 20 20 20 20 20 20 20 | 38 38 1 1 1 1 1 1 1 1 1 1 1 1 1 1 1 1 1 | HR 7 3 3 5 5 1 1 1 1 1 1 1 4 4 2 2 8 3 3 3 1 1 9 1 1 2 8 2 8 2 8 2 2 6 8 2 2 6 8 8 9 8 9 8 9 8 9 | RBI 35 15 15 22 22 25 57 20 20 38 82 20 38 34 45 45 45 45 45 129 72 25 53 53 53 53 53 55 53 | BB | \$0 32 17 62 25 44 13 88 38 38 36 64 31 22 47 70 27 27 42 684 HR | SB 0 0 0 27 3 i 7 7 3 3 i 7 7 7 5 5 5 5 5 5 5 5 5 5 5 5 5 5 5 5 | GD |
| AVER Jams | ## L 13 15 10 0 2 1 1 4 6 0 0 2 1 1 4 1 5 1 0 0 1 2 1 1 4 1 5 1 0 0 1 2 1 1 4 1 5 1 1 1 1 1 1 1 1 1 1 1 1 1 1 1 | 197 6 116 49 152 152 155 151 177 101 121 119 119 119 119 158 88 81 135 162 ERA 2.49 2.49 2.49 3.60 3.60 3.60 7.50 | AB 310 310 123 2564 1986 1986 444 444 381 381 381 381 381 5586 454 5522 | R 277 16 85 22 40 77 78 23 36 55 80 35 36 666 666 65 55 37 29 | 80 26 188 533 111 117 162 193 194 194 194 194 194 194 194 194 194 194 | TB 121 41 41 41 41 41 41 41 41 41 41 41 41 41 | 2B 18 4 4 26 12 12 12 12 12 12 13 36 36 13 22 20 20 20 20 20 20 20 20 20 20 20 20 | 38 38 1 1 1 1 1 1 1 1 1 1 1 1 1 1 1 1 1 | HR 7, 3, 3, 5, 5, 1, 1, 1, 1, 1, 1, 1, 1, 1, 1, 1, 1, 1, | RBI 35 15 15 15 15 15 15 15 15 15 15 15 15 15 | BB | \$0 32 17 62 25 44 13 88 38 38 36 64 31 22 47 70 27 27 42 684 HR | \$\begin{array}{c} \$\$SB\$ & \$0\$ | GE |
| AVER ams ggman rew lies bbage wards d d sisick rates rewood well indail rere alley fong fong fong fong fong fong fong fong | 258 251 333 268 282 259 274 474 334 354 255 267 277 273 268 234 223 267 274 314 315 315 315 316 317 317 317 317 317 317 317 317 317 317 | 197 6 116 49 152 87 125 151 177 101 125 121 119 100 158 88 135 162 ERA 2.49 2.49 7.50 4.50 4.50 7.50 5.45 | AB 310 310 123 564 198 994 44 199 994 422 422 422 552 242 424 26 6 337 29 9 15 16 18 6 18 | R 277 16 85 22 40 77 78 23 36 55 80 35 36 666 666 65 55 37 29 | 80 26 188 533 111 117 162 193 194 194 194 194 194 194 194 194 194 194 | TB 121 41 121 41 121 121 121 121 121 121 1 | 2B 18 4 4 26 12 12 12 12 12 12 13 36 36 13 22 20 20 20 20 20 20 20 20 20 20 20 20 | 38 38 1 1 1 1 1 1 1 1 1 1 1 1 1 1 1 1 1 | HR 7 7 3 3 5 1 1 1 1 1 1 1 1 1 1 1 1 1 1 1 1 1 | RBI 355 15 170 22 22 22 20 38 82 20 38 46 41 21 22 21 22 45 621 | BB | \$0 32 17 62 25 44 13 88 38 38 36 64 31 22 47 70 27 27 42 684 HR | \$\begin{array}{c} \$\mathbb{SB}\$ & \$\mathbb{O}\$ & \$\mathrm{O}\$ & \$\ | 1: |
| AVER agmain rew lies bbage wards rd d sisck rales rrewood well ndial wera naley florig florig tching tching tchings (10th in A.L.) AVER ckson ltz rrison lty rison pl nison nison pl nison nison pl n | ## L 13 15 10 0 2 1 1 4 6 0 0 2 1 1 4 1 5 1 0 0 1 2 1 1 4 1 5 1 0 0 1 2 1 1 4 1 5 1 1 1 1 1 1 1 1 1 1 1 1 1 1 1 | 197 6 116 49 152 87 125 151 177 101 125 121 119 100 158 88 135 162 ERA 2.49 2.49 7.50 4.50 4.50 7.50 5.45 | AB 310 310 123 2564 1986 1986 444 444 381 381 381 381 381 5586 454 5522 | R 277 16 85 22 40 77 78 23 36 55 80 35 36 666 666 65 55 37 29 | 80 26 188 533 111 117 162 193 194 194 194 194 194 194 194 194 194 194 | TB 121 41 121 41 121 121 121 121 121 121 1 | 2B 18 4 4 26 12 12 12 12 12 12 13 36 36 13 22 20 20 20 20 20 20 20 20 20 20 20 20 | 38 1 1 1 1 1 10 0 7 7 10 10 10 10 10 10 10 10 10 10 10 10 10 | HR 7, 3, 3, 5, 5, 1, 1, 1, 1, 1, 1, 1, 1, 1, 1, 1, 1, 1, | RBI 35 15 15 15 15 15 15 15 15 15 15 15 15 15 | BB | \$0 32 17 62 25 44 13 88 38 38 36 64 31 22 47 70 27 27 42 684 HR | \$\begin{array}{c} \$\$SB\$ & \$0\$ | GGE |
| AVER Jams | ## L 13 15 10 0 2 1 1 4 6 0 0 2 1 1 4 1 5 1 0 0 1 2 1 1 4 1 5 1 0 0 1 2 1 1 4 1 5 1 1 1 1 1 1 1 1 1 1 1 1 1 1 1 | 197 6 116 49 152 87 125 15 15 151 17 77 77 77 77 101 125 125 135 162 ERA 3.96 2.49 2.59 3.96 4.50 7.50 4.50 5.45 5.21 6.30 | AB 310 AB 310 123 310 123 564 198 399 44 592 242 242 381 330 255 586 587 599 199 199 199 199 199 199 199 199 199 | R 277 16 85 22 40 77 78 23 36 55 80 35 36 666 666 65 55 37 29 | 80 26 188 533 111 117 162 193 194 194 194 194 194 194 194 194 194 194 | TB 121 41 121 41 121 121 121 121 121 121 1 | 2B 18 4 4 26 12 12 12 12 12 12 13 36 36 13 22 20 20 20 20 20 20 20 20 20 20 20 20 | 38 38 1 1 1 1 1 1 1 1 1 1 1 1 1 1 1 1 1 | HR 7 3 3 5 5 1 1 1 1 1 1 1 1 1 1 1 1 1 1 1 1 | RBI 35 15 15 22 23 3 8 22 24 25 25 25 25 25 25 25 25 25 25 25 25 25 | BB | \$0 32 17 62 25 44 13 88 38 38 36 64 31 22 47 70 27 27 42 684 HR | \$\begin{array}{cccccccccccccccccccccccccccccccccccc | GC |
| AVER James | ## L 13 15 10 0 2 1 1 4 6 0 0 2 1 1 4 1 5 1 0 0 1 2 1 1 4 1 5 1 0 0 1 2 1 1 4 1 5 1 1 1 1 1 1 1 1 1 1 1 1 1 1 1 | 197 6 116 49 152 87 77 77 77 77 77 77 77 77 77 77 77 77 | AB 310 AB 310 123 310 123 564 198 399 44 592 242 242 381 330 255 586 587 599 199 199 199 199 199 199 199 199 199 | R 27 16 6 85 22 22 40 40 60 86 85 36 666 65 37 7 7 7 8 8 666 66 66 65 23 22 23 22 23 23 23 24 25 25 25 25 25 25 25 25 25 25 25 25 25 | 80 26 188 533 111 117 162 193 194 194 194 194 194 194 194 194 194 194 | TB 121 41 121 41 121 121 121 121 121 121 1 | 2B 18 4 4 26 12 12 12 12 12 12 13 36 36 13 22 20 20 20 20 20 20 20 20 20 20 20 20 | 38 1 1 1 1 1 1 1 1 1 1 1 1 1 1 1 1 1 1 1 | HR 7 3 3 5 5 1 1 1 1 1 1 1 1 1 1 1 1 1 1 1 1 | RBI 355. 15. 15. 22. 25. 25. 26. 26. 26. 26. 27. 27. 27. 27. 27. 27. 27. 27. 27. 27 | BB 17 18 18 18 18 20 40 40 40 45 45 45 45 45 45 45 45 45 45 45 45 45 | \$0 32 17 62 25 44 13 88 38 38 36 64 31 22 47 70 27 27 42 684 HR | SB 0 0 27 1 3 3 1 7 7 3 3 0 0 25 1 1 1 1 1 1 1 1 1 1 1 1 1 1 1 1 1 1 | GC |
| LAYER dams organian arew organian arew organian arew organian arew organian arew organian arew organian organia organi | ## L 13 15 10 0 2 1 1 4 6 0 0 2 1 1 4 1 5 1 0 0 1 2 1 1 4 1 5 1 0 0 1 2 1 1 4 1 5 1 1 1 1 1 1 1 1 1 1 1 1 1 1 1 | 197 6 116 49 152 87 125 151 151 151 171 101 189 188 88 135 162 ERA ERA 5.60 5.65 5.60 5.63 5.63 6.30 6.30 6.30 6.30 6.30 6.30 6.30 6 | AB 310 AB 310 123 340 129 1564 44 559 159 159 159 159 159 159 159 159 159 | R 27. 16 8 85 85 86 86 86 86 86 86 86 86 86 86 86 86 86 | ## 80 | TB 121 249 68 158 17 251 166 89 97 161 127 106 89 254 64 76 64 2071 SH0 0 0 0 0 0 0 0 1 | 2B 18 4 4 26 12 12 12 12 12 12 13 36 36 13 22 20 20 20 20 20 20 20 20 20 20 20 20 | 38 1 1 1 1 1 1 1 1 1 1 1 1 1 1 1 1 1 1 1 | #R 7 3 3 5 1 7 7 1 1 1 1 4 4 2 2 6 6 8 2 2 9 9 1 1 1 3 3 4 4 8 2 2 6 8 8 2 2 9 9 1 1 5 2 6 8 8 9 1 5 5 4 2 6 8 8 9 1 1 5 2 6 8 8 9 1 1 5 2 6 8 8 9 1 1 5 2 6 8 8 9 1 1 5 2 6 8 8 9 1 1 5 2 6 8 8 9 1 1 5 2 6 8 8 9 1 1 5 2 6 8 8 9 1 1 5 2 6 8 8 9 1 1 5 2 6 8 8 9 1 1 5 2 6 8 8 9 1 1 1 1 1 1 1 1 1 1 1 1 1 1 1 1 1 | RBI 355 3 15 15 70 16 17 17 17 17 17 17 17 17 17 17 17 17 17 | BB 17 18 18 18 18 18 18 18 18 18 18 18 18 18 | \$0 32 17 62 25 44 13 88 38 38 36 64 31 22 47 70 27 27 42 684 HR | SB 0 0 27 1 3 3 1 7 7 3 3 0 0 1 1 1 1 1 1 1 1 1 1 1 1 1 1 1 1 | GD |
| LAYER Jamis Ja | N/6 258 258 271 333 326 328 278 | 197 6 116 49 152 87 125 15 15 151 17 77 77 77 77 77 77 77 77 77 77 77 77 | AB 310 310 123 3564 429 429 428 428 428 428 428 4330 5564 5586 6 8 8 13 37 29 9 15 16 8 8 17 34 31 37 34 31 37 34 37 36 38 37 37 38 38 38 38 38 38 38 38 38 38 38 38 38 | R 27 16 6 8 8 5 22 22 4 40 6 8 6 8 6 8 6 8 6 8 6 8 6 8 6 8 6 8 6 | 80 26 188 533 111 117 162 193 194 194 194 194 194 194 194 194 194 194 | TB 121 41 249 68 158 158 158 158 161 251 161 27 106 89 254 47 107 80 2071 SHO 0 0 0 0 0 0 0 0 0 0 0 0 0 0 0 0 0 0 0 | 2B 18 4 4 26 12 12 12 12 12 12 13 36 36 13 22 20 20 20 20 20 20 20 20 20 20 20 20 | 38 1 1 1 1 1 1 1 1 1 1 1 1 1 1 1 1 1 1 1 | #R 7 7 3 3 3 5 5 1 7 7 1 1 1 1 1 1 1 1 1 1 1 1 1 1 1 | RBI 355 3 3 82 2 2 3 3 3 8 4 6 6 2 1 1 1 1 2 2 2 2 3 3 8 2 2 3 3 8 4 6 6 2 1 1 1 2 2 5 5 5 5 5 5 5 5 5 5 5 5 5 5 | 88 17 18 18 18 18 20 44 19 19 19 19 19 19 19 19 19 19 19 19 19 | \$0 32 17 62 25 44 13 88 38 38 36 64 31 22 47 70 27 27 42 684 HR | SB 0 0 27 1 3 3 3 0 0 25 5 5 2 2 8 8 0 1 1 1 1 1 1 1 1 1 1 1 1 1 1 1 1 1 | \$\frac{\text{GD}}{1}\$ \$\frac{1}{1}\$ \$1 |
| AVER James J | ## L 13 15 10 0 2 1 1 4 6 0 0 2 1 1 4 1 5 1 0 0 1 2 1 1 4 1 5 1 0 0 1 2 1 1 4 1 5 1 1 1 1 1 1 1 1 1 1 1 1 1 1 1 | 197 6 116 49 152 87 125 151 151 151 171 101 189 188 88 135 162 ERA ERA 5.60 5.65 5.60 5.63 5.63 6.30 6.30 6.30 6.30 6.30 6.30 6.30 6 | AB 310 AB 310 123 340 129 1564 44 559 159 159 159 159 159 159 159 159 159 | R 27. 16 8 85 85 86 86 86 86 86 86 86 86 86 86 86 86 86 | ## 80 | TB 121 249 68 158 17 251 166 89 97 161 127 106 89 254 64 76 64 2071 SH0 0 0 0 0 0 0 0 1 | 2B 18 4 4 26 12 12 12 12 12 12 13 36 36 13 22 20 20 20 20 20 20 20 20 20 20 20 20 | 38 1 1 1 1 1 1 1 1 1 1 1 1 1 1 1 1 1 1 1 | #R 7 3 3 5 1 7 7 1 1 1 1 4 4 2 2 6 6 8 2 2 9 9 1 1 1 3 3 4 4 8 2 2 6 8 8 2 2 9 9 1 1 5 2 6 8 8 9 1 5 5 4 2 6 8 8 9 1 1 5 2 6 8 8 9 1 1 5 2 6 8 8 9 1 1 5 2 6 8 8 9 1 1 5 2 6 8 8 9 1 1 5 2 6 8 8 9 1 1 5 2 6 8 8 9 1 1 5 2 6 8 8 9 1 1 5 2 6 8 8 9 1 1 5 2 6 8 8 9 1 1 5 2 6 8 8 9 1 1 1 1 1 1 1 1 1 1 1 1 1 1 1 1 1 | RBI 355 3 15 15 70 16 17 17 17 17 17 17 17 17 17 17 17 17 17 | BB 17 18 18 18 18 18 18 18 18 18 18 18 18 18 | \$0 32 17 62 25 44 13 88 38 38 36 64 31 22 47 70 27 27 42 684 HR | SB 0 0 27 1 3 3 1 7 7 3 3 0 0 1 1 1 1 1 1 1 1 1 1 1 1 1 1 1 1 | GD |

| | | 1 | 979 | TWIN | IS S | TATL | STL | :s | | | | | | |
|--|--|--|--|--|---|---|--|---|--|---|---|--|---|--|
| Batting: (5th in A.L.) | | | 717 | | 3 | | 3110 | | | | | | | |
| LAYER | Δ | VG (| G AB | R | н | ТВ | 2B | 3B | HR | RBI | ВВ | SO | SB | GDP |
| dams | .3 | 01 119 | 9 326 | 34 | 98 | 137 | 13 | 1 | 8 | 50 | 25 | 27 | 2 | 3 |
| Borgmann | | 00 3 85 148 | | 49 | 14 112 | 17 156 | 3 | 0 | 0 | | 12 27 | 11 72 | | 3 9 |
| Castino Cubbage | | 76 94 | | 26 | 67 | 85 | 10 | | | 23 | 39 | | j | 2 |
| dwards | .2 | 49 90 | 6 229 | 42 | 57 | 89 | 8 | Ô | 8 | 35 | 24 | 45 | 6 | |
| oodwin | | 89 58 | | 22 | 46 | 79 | 8 | 5 | 5 | 27 | 11 | 23 | 0 | 5 5 0 |
| Graham ackson, D | 0 | 00 | 2 4 1 0 | 0 | 0 | 0 | 0 | 0 | 0 | 0 | 0 | 0 | 0 | 0 |
| ackson, R | | 71 159 | 583 | 85 | 158 | 250 | 40 | 5 | 14 | 68 | 51 | 59 | 3 | 0 14 |
| Kusick | | 41 24 | 4 54 | 8 | 13 | 26 | 4 | 0 | 3 | 6 | 3 | 11 | 0 | 1 |
| andreaux | | 05 15 67 92 | | 81 21 | 172 | 254 | 27 | 5 | 15 | 83 27 | 37 | 57 27 | 10 | 13 10 |
| Morales Norwood | | 48 96 | 2 | 32 | 51 67 | 64 104 | 13 | | 6 | 30 | 14 | 51 | 9 | 8 |
| Powell | .2 | 93 104 | 4 338 | 49 | 99 | 128 | 17 | 3 | 2 | 36 | 33 | 25 17 | 5 | 9 2 |
| Randall | 2 | 46 80 | | 25 0 | 49 0 | 56 0 | 7 | 0 | 0 | 14 | 15 | 17 0 | 2 | 2 |
| Redfern Rivera | | 81 11 | | 37 | 74 | 103 | 13 | 5 | 2 | 31 | 0 17 | 40 | 5 | |
| Smalley | .2 | 71 162 | 2 621 | 94 | 168 | 274 | 28 | 3 | 24 | 95 | 80 | 80 | 2 | 6 9 2 |
| Sofield | .3 | 01 3 | | 8 | 28 | 33 | 5 | 0 | 0 | 12 | 12 | 27 | 2 | 2 |
| Vega Nard | | 00 4 86 10 | 4 | 0 2 | 0 4 | 0 4 | 0 | 0 | 0 | 0 | 0 | 23 | 0 | 0 0 2 13 |
| Wilfong | | 13 140 | | 71 | 131 | 192 | 22 | 6 | | 59 | 29 | 54 | ıĭ | 2 |
| Nynegar | | 70 149 | | 74 | 136 | 177 | 20 | 0 | 7 | 57 | 74 | 36 | 2 | |
| TOTALS | .2 | 78 162 | 2 5544 | 764 | 1544 | 2228 | 256 | 46 | 112 | 714 | 526 | 693 | 66 | 116 |
| Pitching: (7th in A.L.) | | | | | | | | | | | | | | |
| PLAYER | w | L F | RA G | GS | CG | SHO | SV | IP | н | R | ER | HR | ВВ | SO |
| Bacsik | 4 | 2 4. | .36 31 | 0 | 0 | 0 | 0 | 65.2 | 61 | 39 | 32 | 6 | 29 | 33 |
| Brett | 0 | 0 4. | .85 9 | 0 | 0 | 0 | 0 | 12.2 | 16 | 7 | 7 | 1 | 6 | 3 47 |
| Erickson Felton | 3 0 | | .63 24 .00 1 | 21 | 00 | 0 | 0 | 123.0 2.0 | 154 | 86 0 | 77 0 | 17 0 | 48 0 | 47 |
| Goltz | 14 | | .16 36 | 35 | 12 | i | 0 | 250.2 | 0 282 | 124 | 116 | 22 | 69 | 132 |
| Hartzell | | | .36 28 | 26 | 4 | 0 | 0 | 163.0 | 193 | 102 | 97 | 18 | 44 | 44 |
| Holly Jackson, D | 0 4 | | .50 .6 .30 24 | 0 | 0 | 0 | 0 | 6.1 | 10 89 | 7 36 | 5 | <u>0</u> | 3 26 | <u>5</u> 43 |
| Koosman | | | .38 37 | 8 | 10 | 2 | 0 | 263.2 | 268 | 108 | 99 | 19 | 83 | 157 |
| Marshall | 10 | 15 2. | .64 90 | | 0 | 0 | 32 | 142.2 | 132 | 47 | 42 | 8 | 48 | 81 |
| Redfern | | | .50 40 | 6 | 0 | 0 | 1 | 108.1 | 106 | 45 | 42 | 8 | 35 | 85 |
| Serum Stanfield | 0 | | .61 20 .00 3 | 5 | 0 | 0 | 0 | 64.0 3.0 | 93 | 47 | 47 | 10 0 | 20 | 31 0 |
| Thormodsgard | ·····ŏ | | .00 1 | | | ö | | 1.0 | 3 | ·····- <u>f</u> ··· | ···· | j | ŏ | - 1 |
| Zahn | 13 | 7 3 | | | | | | | | | | | | |
| | | | .57 26 | 24 | 4 | 0 | 0 | 169.0 | 181 | 74 | 67 | 13 | 41 | 58 |
| TOTALS | | 80 4. | .57 26 .13 162 980 ' | | 31 | 6 | 33 | 1444.1 | 181 1590 | 74 725 | 67 663 | 13 128 | 41 452 | 721 |
| TOTALS Batting: (9th in A.L.) PLAYER Adams | 82 A .2 | 80 4. 1 VG (86 99 | 980 S | TWIN | 31 IS S' H 75 | 6 TATI TB 108 | 33 | 1444.1 CS 3B 2 | 1590 HR 6 | 725 RBI 38 | 663 BB 15 | 128 SO 26 | 452 SB 2 | 721 GDP 11 |
| Batting: (9th in A.L.) PLAYER Idams Butera | 82 A | 80 4. 1 VG (86 99.71 34 | 980 S AB 9 262 4 85 | TWIN R 32 4 | 31 IS S' H 75 23 | 6 TATI TB 108 24 | 33 STIC 2B | 1444.1 CS 3B | 1590 HR 6 | 725 RBI 38 2 | 663 BB 15 | 128 SO 26 6 | 452 SB | 721 GDP |
| Batting: (9th in A.L.) PLAYER ddams Sutera Jastino | 82 A 2 2 3 | 80 4. 1 VG (86 9: 71 3: 02 15(| 980 G AB 9 262 4 85 0 546 | R 32 4 67 | 31 H 75 23 165 | TATI: TB 108 24 235 | 33 STIC 2B 11 | 1444.1 CS 3B 2 | HR 6 0 | 725 RBI 38 2 64 | 8B 15 3 | 128 SO 26 6 | 452 SB 2 | 721 GDP 11 4 15 |
| Batting: (9th in A.L.) PLAYER ddams Butera Jastino Jubbage | 82 A .2 .2 .2 .3 .3 .2 | VG (86 9971 34 02 15(46 10) | 980 6 AB 9 262 4 85 0 546 3 285 | TWIN R 32 4 | 31 IS S' H 75 23 | 6 TATI TB 108 24 | 33 STIC 2B 11 1 17 | 1444.1 CS 3B 2 | 1590 HR 6 | 725 RBI 38 2 | 663 BB 15 | 128 SO 26 | 452 SB 2 | 721 GDP 11 4 15 4 6 |
| Batting: (9th in A.L.) PLAYER Adams Butera Castino Cubbage Cdwards Crickson | 82 | VG (86 99 71 34 02 150 46 103 50 8 | 980 6 AB 9 262 4 856 0 546 3 285 1 200 1 0 | R 32 4 67 29 26 0 | 31 H 75 23 165 70 50 0 | TATI: TB 108 24 235 103 67 0 | 33 STIC 2B 11 1 17 | 1444.1 CS 3B 2 | HR 6 0 13 8 2 | 725 RBI 38 2 64 42 20 0 | 8B 15 3 29 23 12 | \$0 26 6 67 37 51 | \$B 2 0 7 0 2 | 721 GDP 11 4 15 4 6 |
| Batting: (9th in A.L.) PLAYER Adams Butlera Bastino Cubbage Cubbage Crickson Feedo | 82 | VG (86 99 71 34 02 157 46 103 50 8 | 980 G AB 9 262 4 85 0 546 3 285 1 200 5 8 | R 32 4 67 29 26 0 1 | 31 IS S H 75 23 165 70 50 0 | TATI TB 108 24 235 103 67 0 3 | 33 STIC 2B 11 1 17 | 1444.1 2.5 3.8 2 0 7 0 1 0 0 0 | HR 6 0 13 8 2 | 725 RBI 38 2 64 42 20 0 | 8B 15 3 29 23 12 0 | \$0 26 6 67 37 51 0 | \$B 2 0 7 0 2 0 0 0 0 | 721 GDP 11 4 15 4 6 0 0 |
| Batting: (9th in A.L.) PLAYER Adams Buffera Castinio Cubbage Éridwards Érickson aeado Coodwin | 82 | 1 1 1 1 1 1 1 1 1 1 1 1 1 1 1 1 1 1 1 | 980 6 AB 9 262 4 85 0 546 3 285 1 200 5 8 5 115 | R 32 4 67 29 26 0 1 | 31 H 75 23 165 70 50 0 2 23 | TATI: 18 108 24 235 103 67 0 3 31 | 33 STIC 2B 11 1 17 | 1444.1 CS 3B 2 | HR 6 0 13 8 2 0 0 | 725 RBI 38 2 64 42 20 0 11 | 8B 15 3 29 23 12 0 0 | \$0 26 6 67 37 51 0 0 32 | \$B 2 0 7 0 0 0 0 0 0 0 0 0 0 0 0 0 0 0 0 0 | 721 GDP 11 4 4 15 4 6 0 0 0 4 |
| Batting: (9th in A.L.) PLAYER Adams Buttera Castinio Cubbage Cubbage Cubrage Crickson acto Coodwin Lackson, D Lackson, D Lackson, D | 82 | VG (1886 997) 34 15 15 15 15 15 15 15 15 15 15 15 15 15 | 980 G AB 999 2692 4 85 0 546 3 285 1 200 1 0 0 5 8 5 115 1 0 0 1 396 | R 32 4 67 29 9 26 0 1 1 12 2 0 48 | 31 H 75 23 165 70 50 0 2 23 0 105 | TATI: TB 108 24 235 103 67 0 3 31 0 155 | 2B 11 17 9 0 1 10 17 9 | 3B 2 0 7 0 1 0 0 0 0 0 0 0 0 0 0 0 0 0 0 0 0 | HR 6 0 13 2 2 0 0 0 5 5 | 725 RBI 38 2 64 42 20 0 11 0 42 | 8B 15 3 29 23 12 0 0 17 0 28 | \$0 26 6 67 37 51 0 0 32 0 41 | \$B 2 0 7 0 0 0 0 0 0 0 0 1 | 721 GDP 11 4 15 4 6 0 0 4 0 15 |
| Batting: (9th in A.L.) PLAYER dams Juliera Jastino Jubbage divareds Inckson aedo Dodwin Inckson | 82 | 1 1 1 1 1 1 1 1 1 1 1 1 1 1 1 1 1 1 1 | 980 G AB 9 262 4 84 4 84 3 285 1 200 6 8 6 11 6 1 396 4 27 7 | R 322 4 667 299 266 0 1 1 12 0 0 48 8 3 | 31 H 75 75 23 165 70 0 2 23 23 105 50 0 105 50 50 50 50 50 50 50 50 50 | TATI: TB 108 24 235 103 67 0 3 31 0 155 8 | 2B 11. 17. 9. 0. 1. 0. 29. 3. | 3B 2 0 7 0 0 0 0 | #R 6 0 13 8 2 0 1 1 0 | 725 RBI 38 2 64 42 20 0 0 42 1 | 8BB 153 2923 120 0170 28282 | \$0 26 6 67 51 0 32 0 41 | \$B 2 0 0 0 0 0 0 0 0 0 0 0 0 0 0 0 0 0 0 | 721 GDP 11 15 4 6 0 0 0 15 3 |
| Batting: (9th in A.L.) PLAYER Adams butera | 82 | VG (886 9971 34755 1550 87550 1555 15385 17881 1221 | 980 S ABB 9 262 4 85 0 5464 8 1 200 1 200 1 306 1 0 0 1 306 1 306 1 0 0 1 306 1 37 1 37 1 38 1 27 1 4 37 1 4 37 1 4 37 1 4 38 1 5 38 1 | R 322 4 667 299 266 0 1 1 12 0 0 48 8 3 | 31 H 75 23 165 70 50 2 23 0 105 5 136 | TB 108 24 235 103 67 0 3 3 31 1 1 5 5 8 202 | 2B 11 11 17 9 9 0 1 1 5 0 29 29 | 3B 2 0 7 0 1 0 0 0 0 0 0 0 0 0 0 0 0 0 0 0 0 | HR 6 0 13 2 2 0 0 0 5 5 | 725 RBI 38 2 64 42 20 0 0 11 0 42 1 62 | 8BB 15 3 29 23 12 0 0 17 0 28 28 39 | \$0 26 6 67 37 51 0 0 32 0 4 4 4 42 | \$B 2 0 0 0 0 0 0 0 0 0 0 0 0 0 0 0 0 0 0 | 721 GDP 11 15 4 6 0 0 0 15 3 |
| Batting: (9th in A.L.) PLAYER Adams Julera Sastino Jubbage dwards Fickson each Jondwin Backson, D Backson, R Johnston J | 82 | 1 1 1 1 1 1 1 1 1 1 1 1 1 1 1 1 1 1 1 | 980 S AB 9 2624 85 9 2624 85 3 2858 1 200 1 0 1 0 1 0 1 0 1 0 1 0 1 0 1 0 1 0 1 | R 32. 67. 29. 26. 0. 1. 12. 0. 48. 3. 56. 31. 33. 36. | 31 H 75 75 165 70 50 0 2 23 0 105 5 136 85 73 | TATI TB 108 24 235 103 67 0 3 31 05 155 8 202 202 118 | 2B 11 11 17 9 9 0 1 0 29 3 23 23 18 17 | 3B 2 0 7 0 0 0 0 0 0 0 0 0 | HR 6 0 13 2 2 0 0 0 5 5 | 725 RBI 38 2 64 42 20 0 0 42 11 62 35 36 | BB 15. 3 29. 23 12. 0 0 17. 0 28. 22. 39. 14. 22. | \$0 26 6 37 51 0 0 41 42 42 33 19 | \$B 2 0 0 0 0 0 0 0 0 0 0 0 0 0 0 0 0 0 0 | 721 GDP 11 4 6 6 0 0 4 0 15 3 13 13 13 |
| Batting: (9th in A.L.) PLAYER dams Juliera Jastino Jubbage dwards finckson seto Joodwin Joodwi | 82 2 2 2 3 3 2 2 2 2 2 2 2 2 2 3 3 3 2 2 2 3 3 3 2 2 3 3 3 3 3 3 3 3 3 3 3 3 3 | 1 (886 997) (1 (876) | 980 B ABB 9 2624 4 859 2624 5 853 285 1 00 1 396 1 396 4 27 9 484 8 319 9 484 4 73 | R 32 4 4 67 299 266 0 0 1 1 12 2 0 48 31 31 36 6 6 6 6 | 31 H 75 23 165 70 50 0 2 23 0 105 50 136 85 73 136 85 73 136 136 136 136 136 136 136 13 | TATI TB 108 24 235 103 67 0 0 155 8 202 115 118 118 | 2B 11 17 9 9 0 1 5 0 29 23 18 | 3B 2 0 7 0 0 0 0 0 0 0 0 0 | HR 6 0 0 13 3 8 2 0 0 0 1 0 0 5 5 0 0 7 7 4 8 8 1 1 | 725 RBI 38 2 2 20 0 11 0 42 1 62 35 36 8 | 8BB 15. 29 23 12. 0 0 17 0. 28 2. 39 14. 22 3 | \$0 26 67 37 51 0 0 41 4 42 333 13 | \$B 2 0 0 0 0 0 0 0 0 0 0 0 0 0 0 0 0 0 0 | 721 GDP 11 4 6 6 0 0 4 0 15 3 13 13 13 |
| Batting: (9th in A.L.) PLAYER dams delians de | 82 | VG (886 997) 1 3 3 2 15 14 16 16 16 16 16 16 16 16 16 16 16 16 16 | 980 S AB 9 262 4 85 0 546 1 200 1 2 | R 32 4 4 67 29 26 0 1 1 1 2 0 3 3 5 6 6 6 6 6 8 5 8 | 31 H 75 23 165 70 0 2 2 105 5 105 5 105 136 85 73 127 | TATI TB 108 24 235 103 67 0 3 31 0 155 8 202 115 118 118 177 172 | 2B 11 11 17 9 9 0 1 0 29 3 23 23 18 17 | 3B 2 0 7 0 0 0 0 0 0 0 0 0 | #R 6 0 0 133 8 2 2 0 0 0 0 5 0 0 7 7 7 4 4 8 8 1 1 6 6 | 725 RBI 38 2 64 42 20 0 11 0 42 1 62 35 36 8 35 | BB 15. 3 29. 23 12. 0 0 17. 0 28. 22. 39. 14. 22. | \$0 26 6 67 37 10 0 0 0 41 42 42 33 19 13 46 | \$8 2 0 0 0 0 0 0 0 0 0 0 0 0 0 0 0 0 0 0 | 721 6DP 111 4 4 6 6 0 0 15 3 3 7 111 3 14 |
| Batting: (9th in A.L.) PLAYER dams Sturer Jastino Juhbage divards -irickson -aede Joodwin -ackson, D -ackson, R -obniston -andreaux -dackamin for ales forwed -forwed | 82 | VG (886 997) 1 3 3 7 1 3 3 7 1 1 3 3 7 1 1 3 3 7 1 1 3 3 7 1 1 3 3 7 1 1 3 3 1 1 1 1 | 980 S AB 9 262 8 85 0 546 3 285 1 200 1 0 0 1 0 0 1 396 4 27 7 485 8 319 7 241 4 73 7 485 4 133 | R 32 4 4 5 5 6 6 5 6 6 6 5 8 2 1 3 1 3 1 | 31 H 75 23 165 70 0 2 23 0 105 50 0 2 136 85 71 127 127 3 25 | TATI: TB 108 245 103 67 67 67 67 155 155 118 118 117 172 44 | 28 11 17 9 0 15 0 29 18 17 17 17 | 3B 2 0 7 0 0 0 0 0 0 0 0 0 | #R 6 0 0 13 3 0 0 0 0 0 0 0 0 0 0 0 0 0 0 0 | 725 RBI 38 2 2 20 0 11 0 42 1 62 35 36 8 | 8B 15 3 29 23 12 0 0 0 0 28 28 29 23 14 22 3 3 3 3 3 3 3 3 3 3 3 4 3 4 4 4 4 4 | \$0 26 6 67 37 51 0 0 41 42 33 33 13 46 0 0 | \$B 2 0 0 0 0 0 0 0 0 0 0 0 0 0 0 0 0 0 0 | 721 6DP 111 4 4 6 6 0 0 15 3 3 7 111 3 14 |
| Batting: (9th in A.L.) PLAYER dams Untera Jastino Jubbage dwards Cirkston Jaedo Josephon Jose | 82 2 2 3 3 2 2 2 2 2 3 3 3 3 2 2 2 2 2 2 3 3 3 3 2 2 2 2 3 3 3 3 4 3 4 4 5 5 6 7 8 7 8 8 8 8 8 8 8 8 8 8 8 8 8 | VG (886 997) 1 3-40 2 1 1 3-40 2 1 1 1 3-40 2 1 1 1 1 1 1 1 1 1 1 1 1 1 1 1 1 1 1 | 980 S ABB | R 32 4 7 29 26 12 29 26 33 31 31 35 6 6 8 2 2 13 6 4 8 | 31 H 75 23 165 70 0 0 2 23 105 105 105 127 127 3 127 3 135 | TATI: TB 108 24 24 225 103 103 3 31 0 155 8 17 115 115 117 17 17 17 17 17 17 17 19 19 | 2B 11 17 9 0 0 15 0 29 3 18 17 17 17 17 17 17 17 17 17 17 17 17 17 | 3B 2 0 7 0 0 0 0 0 0 0 0 0 0 0 0 0 0 0 0 0 | HR 6 0 0 1 3 3 1 2 2 2 2 3 4 4 4 8 6 1 6 0 0 3 3 1 1 2 2 2 3 4 4 4 4 5 6 6 6 6 6 6 6 6 6 6 6 6 6 6 6 | 725 RBI 38 2. 64 42 0. 0. 0. 42 1. 1. 62 35 36 38 35 0. 0. 63 | 8BB 1153 3 299 112 0 0 177 28 22 39 114 22 2 39 32 12 4 65 65 | \$0 26 6 67 37, 51 0 0 32 0 41 4 4 4 2 33 33 19 19 13 6 6 6 7 7 7 8 9 9 9 9 9 9 9 9 9 9 9 9 9 9 9 9 | \$B 20 0 | \$\frac{\text{GOP}}{11}\$ \$\frac{4}{4}\$ \$\frac{6}{6}\$ \$\frac{6}{15}\$ \$\frac{1}{5}\$ \$\fra |
| Batting: (9th in A.L.) PLAYER dams Untera Satino Unbegg divards inckson aedo Joodwin Jookson, R Johnston Jonackson, R Jonackson, | 82 | VC (886 9971 3002 15146 1000 550 885 1286 1000 550 885 1286 1000 550 885 1286 1000 550 885 1286 1000 1000 1000 1000 1000 1000 1000 10 | 980 8 ABB ABB ABB ABB ABB ABB ABB ABB ABB AB | R 32 32 67 29 67 29 6 20 6 6 6 6 58 2 2 1 3 6 4 5 5 5 | 31 H 75 23 165 70 50 20 20 105 136 855 136 873 12 12 127 127 137 130 130 130 | TATI: TB 108 24 24 24 35 103 67 0 31 0 155 18 202 115 118 17 172 41 197 | 2B 11 17 17 9 0 1 5 0 1 29 23 23 18 17 17 17 17 17 17 17 17 17 17 17 17 17 | 3B 2 0 7 7 0 0 0 0 0 0 1 1 0 0 0 0 0 0 0 0 0 0 0 0 0 | HR 6. 0. 13. 8. 2. 0. 0. 0. 0. 5. 0. 0. 7. 44. 8. 16. 6. 0. 0. 0. 0. 0. 0. 0. 0. 0. 0. 0. 0. 0. | 725 RBI 38 2 644 42 20 0 11 0 42 1 62 35 36 8 8 7 1 60 60 60 60 60 60 | 88 15 3 12 0 0 0 17 17 0 28 29 14 22 39 14 22 22 39 14 46 56 56 56 56 56 56 56 56 56 5 | \$0 26 6 67 37 51 0 0 41 42 33 33 13 46 0 0 | \$\frac{\sqrt{8}}{2}\$ \$\frac{2}{7}\$ \$\frac{0}{0}\$ \$\frac{0}{1}\$ \$\frac{0}{0}\$ \$\frac{0}{0}\$ \$\frac{0}{1}\$ \$\frac{1}{14}\$ \$\frac{1}{0}\$ \$\frac{1}{0}\$ | \$\frac{\text{GDP}}{\text{4}}\$\$ \$\frac{4}{4}\$\$ \$\frac{6}{4}\$\$ \$\frac{6}{4}\$\$ \$\frac{6}{4}\$\$ \$\frac{7}{4}\$\$ \$\frac{15}{4}\$\$ \$\frac{15}{4}\$\$ \$\frac{1}{4}\$\$ \$\frac{1}{4}\$\$ \$\frac{1}{4}\$\$ \$\frac{1}{4}\$\$ \$\frac{1}{4}\$\$ \$\frac{1}{4}\$\$ \$\frac{1}{4}\$\$ \$\frac{1}{4}\$\$ \$\frac{1}{4}\$\$ \$\frac{1}{3}\$\$ \$\frac{3}{3}\$\$ \$\frac{1}{3}\$\$ \$\f |
| Batting: (9th in A.L.) PLAYER ddams Untera Satino Subbage divards cinckson aede Soodwin Sackson, D Sackson, R Sobinston Sackson Sackson, R Sobinston Sackson | 82 2 2 3 3 2 2 2 2 2 2 2 2 2 2 2 2 2 | VG (886 9986 44 13 14 14 14 14 14 14 14 14 14 14 14 14 14 | 980 S ABB 162 980 ABB 262 4 854 4 854 3 2858 1 200 5 88 1 200 1 396 1 4 73 7 241 4 73 7 241 4 133 4 455 1 133 4 465 5 155 1 13 4 13 4 472 5 15 6 15 7 445 7 455 8 3 19 7 445 7 445 8 3 3 466 | R 32 32 67 29 67 29 6 20 6 6 6 6 58 2 2 1 3 6 4 5 5 5 | 31 H 75 23 165 70 0 0 2 23 105 105 105 127 127 3 127 3 135 | TATI: TB 108 24 225 103 103 3 31 0 155 8 17 115 115 117 17 17 17 17 17 17 19 19 | 2B 11 17 9 0 0 15 0 29 3 18 17 17 17 17 17 17 17 17 17 17 17 17 17 | 3B 2 0 7 0 0 0 0 0 0 0 0 0 0 0 0 0 0 0 0 0 | HR 6 0 0 1 3 3 1 2 2 2 2 3 4 4 4 8 6 1 6 0 0 3 3 1 1 2 2 2 3 4 4 4 4 5 6 6 6 6 6 6 6 6 6 6 6 6 6 6 6 | 725 RBI 38 2. 64 42 0. 0. 0. 42 1. 1. 62 35 36 38 35 0. 0. 63 | 8BB 1153 3 299 112 0 0 177 28 22 39 114 22 2 39 32 12 4 65 65 | \$0 26 6 67 37, 51 0 0 32 0 41 4 4 4 2 33 33 19 19 13 6 6 6 7 7 7 8 9 9 9 9 9 9 9 9 9 9 9 9 9 9 9 9 | \$B 20 0 | COP 11 |
| Batting: (9th in A.L.) PLAYER ddams Unter Jostino Jostino Jostono Jostino Jost | 82 2 2 2 2 2 2 2 2 2 2 2 2 2 | VG (886 99771 3-676 100 100 100 100 100 100 100 100 100 10 | 980 S AB 9 2626 9 2626 9 2626 14 854 15 00 5464 16 10 200 16 10 200 17 200 17 200 17 306 18 31 19 306 19 484 19 487 17 485 15 15 15 17 200 18 31 19 484 19 | R 32 4 67 7 29 26 0 0 1 12 0 0 0 0 0 0 0 0 0 0 0 0 0 0 0 | 31 H 75 75 75 76 70 50 0 0 105 105 135 135 135 135 135 103 | TATI: TB 108 24 235 103 67 0 0 155 8 202 202 118 17 17 197 156 3 3 | 28 28 11 1 1 1 1 1 1 1 1 1 1 1 1 1 1 1 1 | 3B 2 0 7 7 0 0 0 0 0 0 1 1 0 0 0 0 0 0 0 0 0 0 0 0 0 | HR 6 0 0 133 8 8 2 0 0 0 1 0 0 0 0 0 0 0 0 0 0 0 0 0 0 0 | 725 RBI 38 2 20 0 0 42 11 1 1 62 35 63 44 42 20 0 0 64 42 35 65 64 42 35 66 67 67 68 68 68 68 68 68 68 68 68 68 | 8B 15 29 23 12 0 0 17 0 28 29 39 14 22 14 22 14 4 65 24 33 33 34 | \$\begin{array}{c} \$\sum_{26}\$ & \$0\$ & \$26\$ & \$6\$ & \$6\$ & \$6\$ & \$37\$ & \$51\$ & \$0\$ & \$0\$ & \$0\$ & \$42\$ & \$33\$ & \$32\$ & \$44\$ | \$\frac{\sqrt{8}}{2}\$ \$\frac{2}{0}\$ \$\text{0}\$ \$\text{0} | T21 |
| Batting: (9th in A.L.) LAVER dams Juhren Jastino Juhbage dwards | 82 2 2 3 3 2 2 2 2 3 3 1 1 2 2 2 2 2 2 3 3 2 2 2 2 2 2 2 2 2 2 2 2 2 | VG (886 997) 1 3 3 3 9 3 3 9 3 3 9 3 3 9 3 3 4 7 1 3 3 6 7 1 1 3 4 8 1 3 1 6 7 1 1 6 6 7 1 1 1 6 6 7 1 1 6 6 7 1 1 6 6 7 1 1 6 6 7 1 1 6 6 7 1 1 6 6 7 1 1 6 6 7 1 1 6 6 7 1 1 6 6 7 1 1 6 6 7 1 1 6 6 7 1 1 6 6 7 1 1 6 6 7 1 1 6 7 1 | 980 8 ABB 9 2626 99 2626 44 855 15 260 1 0 0 1 0 0 0 0 0 0 0 0 0 0 0 0 0 0 0 | R 32. 4. 67. 29. 29. 29. 12. 20. 48. 31. 36. 6. 6. 6. 6. 6. 6. 6. 6. 6. 6. 6. 6. 6 | 31 H 75 75 23 31 165 70 9 9 9 105 136 136 136 136 136 136 136 136 | TATI TB 108 24 235 103 67 0 3 31 11 155 118 17 172 4 4 4 4 4 4 197 156 5 5 5 5 5 5 5 5 5 5 5 5 | 28 11 1 1 1 1 1 1 1 1 1 1 1 1 1 1 1 1 1 | 38 2 2 0 0 0 0 0 0 0 0 0 0 0 0 0 0 0 0 0 | #R 6 0 0 0 0 0 0 0 0 0 0 0 0 0 0 0 0 0 0 | 725 RBI 338 2 2 64 42 20 0 0 111 0 0 42 1 1 66 62 35 36 8 8 8 5 0 0 0 0 42 1 1 1 1 1 0 6 4 4 2 1 0 6 4 4 2 6 5 6 6 6 7 6 7 6 7 6 7 6 7 6 7 6 7 | BB | \$0 26 6 6 7 37 51 0 0 0 4 4 4 2 4 2 2 6 6 6 7 3 3 3 2 3 2 3 2 6 6 6 6 7 6 7 8 7 8 9 8 9 8 9 8 9 8 9 8 9 8 9 8 9 9 8 9 | \$\frac{88}{2}\$ \$\frac{2}{0}\$ \$\frac{0}{0}\$ \$\frac{0}{0}\$ \$\frac{0}{0}\$ \$\frac{0}{0}\$ \$\frac{0}{0}\$ \$\frac{0}{0}\$ \$\frac{0}{0}\$ \$\frac{0}{0}\$ \$\frac{0}{0}\$ \$\frac{1}{14}\$ \$ | T21 |
| Batting: (9th in A.L.) PLAYER dams Juhra Jastino Juhbage Johards Johnston Jackson, D Jackson, R Johnston Jackson, R Johnston Jackson, B Johnston Jo | 82 2 2 3 3 2 2 2 2 3 3 1 1 2 2 2 2 2 2 3 3 2 2 2 2 2 2 2 2 2 2 2 2 2 | VG (886 99771 3-676 100 100 100 100 100 100 100 100 100 10 | 980 8 ABB 9 2626 99 2626 44 855 15 260 1 0 0 1 0 0 0 0 0 0 0 0 0 0 0 0 0 0 0 | R 32 4 67 7 29 26 0 0 1 12 0 0 0 0 0 0 0 0 0 0 0 0 0 0 0 | 31 H 75 75 75 76 70 50 0 0 105 105 135 135 135 135 135 103 | TATI: TB 108 24 235 103 67 0 0 155 8 202 202 118 17 17 197 156 3 3 | 28 28 11 1 1 1 1 1 1 1 1 1 1 1 1 1 1 1 1 | 3B 2 0 7 7 0 0 0 0 0 0 11 0 0 0 0 0 0 0 0 0 0 0 0 0 | HR 6 0 0 133 8 8 2 0 0 0 1 0 0 0 0 0 0 0 0 0 0 0 0 0 0 0 | 725 RBI 38 2 20 0 0 42 11 1 1 62 35 63 44 42 20 0 0 64 42 35 65 64 42 35 66 67 67 68 68 68 68 68 68 68 68 68 68 | 8B 15 29 23 12 0 0 17 0 28 29 39 14 22 14 22 14 4 65 24 33 33 34 | \$\begin{array}{c} \$\sum_{26}\$ & \$0\$ & \$26\$ & \$6\$ & \$6\$ & \$6\$ & \$37\$ & \$51\$ & \$0\$ & \$0\$ & \$0\$ & \$42\$ & \$33\$ & \$32\$ & \$44\$ | \$\frac{\sqrt{8}}{2}\$ \$\frac{2}{0}\$ \$\text{0}\$ \$\text{0} | T21 |
| Batting: (9th in A.L.) PLAYER Adams Usurer Joastino Loubage Lowards Loubage Lo | 82 2 2 2 2 2 2 2 2 2 2 2 2 2 | 1 | 980 S AB 9 2626 9 2626 9 2626 9 2626 1 200 1 200 1 200 1 200 1 306 1 306 4 27 4 27 9 484 7 37 7 485 5 115 6 10 1 30 1 416 1 5530 | R 32 32 4 4 4 5 5 2 5 2 5 6 1 6 70 6 5 5 5 6 1 6 70 6 5 5 6 6 6 5 6 6 6 6 6 6 6 6 6 6 6 6 | 31 H 75 75 75 23 30 70 0 0 0 0 2 2 2 3 3 105 5 0 0 0 105 5 105 5 105 5 105 10 | TATI TB 108 24 255 235 103 67 67 67 31 00 31 115 115 115 115 116 117 177 177 177 177 197 156 32 163 2109 | 28 11 1 1 1 1 1 1 1 1 1 1 1 1 1 1 1 1 1 | 38 38 38 38 38 38 38 38 38 38 38 38 38 3 | HR 6. 0. 0. 13. 3. 2. 2. 0. 0. 0. 1. 1. 0. 0. 1. 1. 1. 0. 0. 0. 0. 1. 1. 1. 0. 0. 0. 1. 1. 1. 1. 1. 1. 1. 1. 1. 1. 1. 1. 1. | RBI 38 2 2 64 42 20 0 0 0 111 62 55 35 36 8 8 35 5 35 5 35 633 49 44 70 65 65 65 65 65 65 65 65 65 65 65 65 65 | BB | SQ 26 6 6 6 702 U 41 4 4 4 4 4 4 4 4 4 4 4 4 4 4 4 4 4 | \$\frac{\sqrt{8}}{2}\$ \$\frac{2}{0}\$ \$\text{0}\$ \$\text{0} | GDP 11 |
| Batting: (9th in A.L.) PLAYER dams Juliera Jastino Jubbage divereds Jubbage divereds Jubbage devereds Jubbage devereds Jubbage devereds Jubbage devereds Jubbage devereds Jubbage Jubb | 82 A 2. 2. 3. 3. 2. 2. 2. 3. 3. 1. 4. 2. 2. 2. 4. 2. 2. 2. 4. 4. 2. 2. 2. 4. 4. 4. 4. 4. 4. 4. 4. 4. 4. 4. 4. 4. | 1 1 1 1 1 1 1 1 1 1 1 1 1 1 1 1 1 1 1 | 980 S ABB 9 262 4 859 262 4 859 262 4 859 262 1 200 546 3 285 1 200 1 2 | R 32. 4. 4. 4. 4. 4. 4. 4. 4. 4. 4. 4. 4. 4. | ## Page 12 | TATI TB 108 24 235 103 67 0 3 31 11 155 118 17 172 4 41 197 156 5 5 5 5 5 5 5 5 5 5 5 5 | 28 11. 1. 1. 1. 1. 1. 1. 1. 1. 1. 1. 1. 1. | 38 38 38 38 38 38 38 38 38 38 38 38 38 3 | HR 6 0 0 13 13 13 14 15 15 15 15 15 15 15 15 15 15 15 15 15 | 725 RBI 38 2 2 20 0 0 0 11 11 62 35 36 8 8 8 8 9 0 0 0 10 10 10 10 10 10 10 1 | BB BB 15 15 29 29 29 12 22 23 3 32 2 22 22 3 3 34 34 36 436 ER | \$0 26 6 6 6 6 7 7 7 6 6 6 6 6 6 7 7 7 7 6 6 7 | \$\frac{\sqrt{8}}{\sqrt{8}}\$\$ \$\frac{2}{\sqrt{9}}\$ \$ | GDP 11 |
| Batting: (9th in A.L.) PLAYER dams Julier Jastino Jubbage Jubb | 82 A 2. 2. 2. 2. 2. 2. 2. 2. 2. 2. 2. 2. 2. 2 | 1 | 980 S ABB 9 2629 9 2624 4 859 9 2624 4 859 1 2000 1 2000 1 2000 1 2000 1 2000 1 306 4 27 4 73 7 485 5 115 5 15 5 15 5 15 5 15 5 15 5 15 5 | R 322 4 4 4 4 4 4 4 4 4 4 4 4 4 4 4 4 4 4 | # H | TATI TB 108 24 235 103 103 67 67 31 31 00 115 115 115 116 116 116 117 117 117 119 119 119 119 119 119 119 | 28 28 111 1 1 1 1 1 1 1 1 1 1 1 1 1 1 1 | 38 38 38 38 38 38 38 38 38 38 38 38 38 3 | HR 6. 0. 0. 13. 13. 2. 2. 0. 0. 0. 1. 1. 1. 1. 1. 1. 1. 1. 1. 1. 1. 1. 1. | RBI 38 38 2 64 42 20 0 0 11 11 11 11 11 11 11 11 11 11 11 1 | BB | SQ 26 6 6 6 702 U 41 4 4 4 4 4 4 4 4 4 4 4 4 4 4 4 4 4 | \$\frac{\sqrt{8}}{2}\$ \$\frac{2}{0}\$ \$\text{0}\$ \$\text{0} | 6DP 11 4 4 6 6 6 6 6 6 6 6 6 6 6 6 6 6 6 6 |
| Batting: (9th in A.L.) PLAYER Adams. Butera Castino Lubbage Civards Civards Cinckson Cackson, R Coholmston Cackson Cackson Color Color Cackson C | 82 A 2. 2. 3. 3. 2. 2. 2. 3. 3. 1. 4. 2. 2. 2. 4. 2. 2. 2. 4. 4. 2. 2. 2. 4. 4. 6. 0. 8 | 1 | 980 S ABB 9 2624 4 859 0 5464 8 859 1 200 1 200 1 200 1 200 1 200 1 200 1 306 4 27 7 485 5 15 5 15 5 15 6 4 13 8 3 486 8 3 486 8 5 5 15 6 5 5 5 5 5 7 4 5 5 5 5 7 4 5 5 5 5 7 4 5 5 5 5 7 4 5 5 7 4 5 5 7 4 5 5 7 4 5 5 7 4 5 5 7 4 5 5 7 4 5 5 7 4 5 5 7 4 5 5 7 4 5 5 7 4 5 5 7 4 5 5 7 4 5 5 7 4 5 5 7 4 5 5 7 4 5 5 7 4 5 5 7 4 5 5 7 4 5 7 4 5 5 7 4 5 | R 322 4 4 7 9 9 9 9 9 9 9 9 9 9 9 9 9 9 9 9 9 | ## Page 12 | TATI TB 108 24 235 235 26 103 67 67 67 7 7 7 7 7 7 7 7 7 7 7 7 7 7 7 | 28 28 111 1 1 1 1 1 1 1 1 1 1 1 1 1 1 1 | 38 2 2 0 0 7 7 7 7 7 7 7 7 7 7 7 7 7 7 7 7 | HR 6. 0. 0. 133 2. 2. 2. 0. 0. 0. 1. 1. 0. 0. 0. 0. 1. 1. 0. 0. 0. 0. 0. 0. 0. 0. 0. 0. 0. 0. 0. | RBI 38 38 2 2 64 42 20 0 0 0 0 1 1 1 1 1 1 62 2 1 1 1 1 1 1 1 1 1 1 1 | BB BB I5. 3 3 29 29 29 19 20 19 20 19 20 20 20 20 20 20 20 20 20 20 20 20 20 | \$0 26 6 6 6 7 37 5 1 8 2 8 2 8 2 8 2 8 2 8 2 8 2 8 2 8 2 8 | \$\frac{\sqrt{88}}{2}\$ \$\frac{2}{\sqrt{9}}\$ \$\frac{1}{\sqrt{9}}\$ \$1 | GDP 111 4 4 6 6 0 0 0 15 5 3 3 7 7 11 1 1 1 5 5 0 8 9 9 15 1 5 5 0 8 8 9 9 7 7 9 9 9 8 9 9 7 7 9 7 7 7 7 7 |
| Batting: (9th in A.L.) PLAYER dams Juliera Jastino Jubbage divards Jubbage Jub | 82 A 2. 2. 3. 3. 2. 2. 2. 2. 3. 3. 4. 4. 2. 2. 2. 2. 4. 2. 2. 2. 4. 6. 0. 8. 7. | 1 | 980 S ABB 9 2626 9 9 2626 4 359 9 2626 1 3 546 1 200 1 0 0 1 306 | R R R R R R R R R R | # H | TATI TB 108 24 235 103 67 0 3 31 11 0 1155 118 117 172 141 197 156 5 22 115 1163 2109 SH0 0 0 0 | 28 28 1 1 1 1 1 1 1 1 1 1 1 1 1 1 1 1 1 | 1444.1 2S 3B 0.0 0.0 0.0 0.0 0.0 0.0 0.0 0.0 0.0 0. | HR 6. 0. 0. 133 8. 8. 2. 0. 0. 1. 1. 0. 5. 0. 0. 0. 1. 1. 0. 0. 0. 0. 1. 1. 1. 0. 0. 0. 0. 1. 1. 1. 0. 0. 0. 0. 0. 0. 0. 0. 0. 0. 0. 0. 0. | RBI 338 2 2 64 42 20 0 0 111 1 1 5 5 5 5 5 5 5 12 1 8 8 8 8 8 5 5 5 12 1 2 1 1 1 1 1 1 1 1 1 1 1 1 1 | BB BB 15. 29. 29. 21. 22. 2. 2. 2. 2. 2. 2. 2. 2. 2. 2. 2. 2 | \$0 26 67 67 67 68 68 68 68 68 68 68 68 68 68 68 68 68 | \$\frac{\sqrt{8}}{\sqrt{8}}\$ \$\frac{2}{\sqrt{9}}\$ \$\ | GDP 11 |
| Batting: (9th in A.L.) PLAYER dams butera astino subbage davards inckson aede sodwin bohston adkson, R obhiston adkson, R obhiston adkson, R obhiston adkson, R obhiston darkson, R obhiston adkson, R obhiston darkson, R obhiston adreaux Mackanin Morales torword weel andial weel andial weel forled dega Milfong Wynegar OTALS Pittching: (7th in A.L.) PLAYER Varcue accist archiston circkson elfon ackson, D | 82 A | 1 | 980 S ABB 9 262 4 859 0 546 1 200 1 200 1 200 1 200 1 200 1 200 1 306 4 27 2 36 4 73 7 485 5 15 4 113 3 486 6 486 1 5530 RA G G 8 8 6 70 2 2 1 3 30 1 0 0 0 9 7 8 8 8 6 70 9 9 78 8 2 3 30 8 1 4 4 1 5 5 30 | R R 32 4 4 4 5 6 6 6 6 6 6 6 6 6 | ## No. 10 1 1 1 1 1 1 1 1 1 | TB 108 24 235 236 24 235 24 235 24 235 24 24 25 25 25 25 25 25 25 25 25 25 25 25 25 | 28 11 1 1 1 1 1 1 1 1 1 1 1 1 1 1 1 1 1 | 38 2 2 0 0 7 7 7 7 7 7 7 7 7 7 7 7 7 7 7 7 | HR 6. 0. 0. 133 2. 2. 2. 0. 0. 0. 1. 1. 0. 0. 0. 1. 1. 1. 0. 0. 0. 0. 1. 1. 1. 0. 0. 0. 0. 0. 0. 0. 0. 0. 0. 0. 0. 0. | RBI 38, 38, 22, 64, 64, 64, 64, 64, 64, 64, 64, 64, 64 | 88 88 15 3 3 29 22 22 3 3 34 36 63 3 4 36 63 3 3 4 36 65 69 14 7 4 | \$0 26 6 6 6 7 37 5 1 1 28 8 1 1 28 1 2 1 2 1 1 1 1 1 2 1 | \$\begin{array}{cccccccccccccccccccccccccccccccccccc | GDP |
| Batting: (9th in A.L.) PLAYER dams Juliera Jastino Jubbage Jedwards Inckson Jedes Jedwards Je | 82 A 2 3 3 2 2 2 2 2 2 2 4 4 4 5 6 0 8 7 0 0 0 | 1 | 980 S ABB 9 2626 9 2626 9 2626 1 359 1 268 1 200 1 368 1 30 1 30 1 30 1 30 1 30 1 30 1 30 1 30 | R 32 4 4 4 7 5 7 6 7 7 6 7 7 6 7 7 6 7 7 6 7 7 7 6 7 7 7 6 7 | ## Page 12 | TATI TB 108 24 235 103 67 0 3 31 105 155 58 202 202 115 118 172 44 41 197 156 52 210 53 2109 SH0 0 0 | 28 28 1 1 1 1 1 1 1 1 1 1 1 1 1 1 1 1 1 | 1444.1 2S 3B 0.0 0.0 0.0 0.0 0.0 0.0 0.0 0.0 0.0 0. | HR 6. 0. 0. 133 8. 8. 2. 0. 0. 1. 1. 0. 5. 0. 0. 0. 1. 1. 0. 0. 0. 0. 1. 1. 1. 0. 0. 0. 0. 1. 1. 1. 0. 0. 0. 0. 0. 0. 0. 0. 0. 0. 0. 0. 0. | RBI 338 2 2 64 42 20 0 0 111 1 1 5 5 5 5 5 5 5 12 1 8 8 8 8 8 5 5 5 12 1 2 1 1 1 1 1 1 1 1 1 1 1 1 1 | BB BB 15. 29. 29. 21. 22. 2. 2. 2. 2. 2. 2. 2. 2. 2. 2. 2. 2 | \$0 26 67 67 67 68 68 68 68 68 68 68 68 68 68 68 68 68 | \$\frac{\sqrt{8}}{\sqrt{8}}\$ \$\frac{2}{\sqrt{9}}\$ \$\ | GDP 11 |
| Batting: (9th in A.L.) PLAYER dams ultera astrino jubbage dwards circkson eeto ackson, D ackson, N ohnston andreaux Mackanin Morales voveud vov | 82 A 2 2 3 3 2 2 2 2 2 2 2 2 2 | 1 | 980 S ABB 9 2626 9 2626 1 3285 1 200 1 200 1 308 5 115 5 115 6 8 8 5 115 6 1 3 38 6 1 0 0 1 38 6 1 1 0 1 38 6 1 1 3 1 38 6 1 1 3 1 38 6 1 1 3 1 38 6 1 1 3 1 38 6 1 3 3 3 3 3 3 3 3 3 3 3 3 3 3 3 3 3 3 | R 32 4 4 4 4 5 5 5 5 5 6 1 1 1 1 0 0 0 0 0 3 3 4 4 6 6 6 6 5 5 5 5 6 1 6 7 0 0 0 0 0 3 3 4 4 6 0 0 0 0 0 0 0 0 0 0 0 0 0 0 0 0 0 | ## IS S ## | TATI TB 108 24 23 67 67 67 68 88 20 115 115 115 115 115 115 115 | 28 28 1 1 1 1 1 1 1 1 1 1 1 1 1 1 1 1 1 | 38 38 38 38 38 38 38 38 38 38 38 38 38 3 | HR 6. 0 0 133 8 8 2 2 1 1 1 1 1 1 1 1 1 1 1 1 1 1 1 1 | RBI 38. 32. 2 2. 64. 42. 20. 0 0 111 0 2. 23. 35. 35. 35. 35. 35. 35. 35. 35. 35. 3 | BB BB 15. 15. 29. 29. 21. 21. 21. 21. 21. 21. 21. 21. 21. 21 | \$0 26 6 6 6 70 2 26 6 6 70 2 26 7 7 7 7 7 7 7 1 1 1 2 2 2 2 2 | \$\frac{\sqrt{8}}{\sqrt{8}}\$ \$\frac{2}{\sqrt{9}}\$ \$\frac{7}{\sqrt{9}}\$ \$\ | 50P 721 111 4 4 6 6 6 6 6 6 6 6 6 6 6 6 6 6 6 6 6 6 |
| Batting: (9th in A.L.) PLAYER Idams Juffer | 82 A 2 2 3 3 2 2 2 2 2 2 2 2 2 | 1 | 980 S ABB 9 262 4 859 0 546 4 859 1 200 5 46 6 1 10 1 30 1 30 1 4 32 7 24 7 34 7 34 7 34 7 44 113 3 44 113 3 44 113 3 44 113 3 44 113 3 44 113 3 44 113 3 44 113 3 44 113 3 44 113 3 44 113 3 45 4 133 3 45 4 133 3 45 4 133 3 45 6 15 6 15 6 15 6 15 6 15 6 15 6 15 6 1 | R 32 4 4 57 52 54 54 54 54 54 54 54 54 54 54 54 54 54 | ## IS S ## | TATI TB 108 24 235 235 203 31 0 31 105 88 118 17 172 44 41 199 155 55 202 215 118 109 SHO 0 0 0 0 0 0 | 28 28 1 1 1 1 1 1 1 1 1 1 1 1 1 1 1 1 1 | 38 2 2 0 0 7 7 0 0 0 0 0 0 0 0 0 0 0 0 0 0 | HR 6. 0. 0. 13. 13. 13. 14. 15. 15. 15. 15. 15. 15. 15. 15. 15. 15 | RBI 38. 38. 42. 20. 00. 00. 00. 00. 00. 00. 00. 00. 0 | 88 BB B | \$0 26 6 6 6 70 2 2 6 6 6 70 2 7 7 7 7 7 1 3 3 2 2 2 6 6 6 70 2 7 7 7 7 1 2 4 2 2 2 1 1 1 2 4 2 2 1 1 1 | \$\frac{\sqrt{8}}{\sqrt{8}}\$ \$\frac{2}{\sqrt{9}}\$ \$\frac{7}{\sqrt{9}}\$ \$\ | Column |
| Batting: (9th in A.L.) PLAYER dams ultera _astino _ububage _dwards _finkson _sedo _bodwin _ackson, D _ackson, N _ohinston _andreaux dwards _finkson _bodwin _ackson, N _ohinston _andreaux dwards _finkson _f | 82 A 2 2 3 3 2 2 2 2 2 2 2 2 2 | 1 | 980 S AB 9 2626 9 2626 9 2626 14 859 15 288 16 288 17 200 17 300 18 30 30 19 30 488 18 488 1 | R R 2 2 3 4 4 4 5 5 5 5 5 5 5 5 5 5 6 1 6 1 1 1 1 0 0 0 0 0 0 0 0 0 0 0 0 0 | ## IS S ## | TATI TB 108 244 235 103 67 67 0 31 115 115 115 115 115 115 1 | 28 28 28 29 29 29 29 29 29 29 29 29 29 29 29 29 | 1444.1 38 38 0.7 0.7 0.7 0.0 0.0 0.0 0.0 0. | HR 6 0 0 13 3 2 2 2 2 2 2 2 2 | RBI 38. 32. 2 2. 64. 42. 20. 0 0 111. 0 2. 23. 55. 35. 57. 634. 83. 83. 83. 83. 83. 83. 83. 83. 83. 83 | BB BB 15. 15. 29. 29. 21. 21. 21. 21. 21. 21. 21. 21. 21. 21 | \$0 26 6 6 6 70 2 26 6 6 70 2 26 7 7 7 7 7 7 7 1 1 1 2 2 2 2 2 | \$\frac{\sqrt{8}}{2}\$ \$\frac{2}{0}\$ \$\frac{2} | T21 |
| Batting: (9th in A.L.) PLAYER dams butera astrino Jubbage dwards Cirkston aedo Beckson, D Beckson, N Beckson Beckson, N Beckson Be | 82 A 2 2 2 2 2 2 2 2 2 2 2 2 2 2 2 2 2 2 | 1 | 980 S AB 9 2626 9 2626 9 2626 14 856 15 10 5646 16 20 5646 17 200 17 306 18 31 30 30 10 30 30 30 10 30 30 30 10 30 30 30 10 30 30 30 10 30 30 30 30 10 30 30 10 3 | R 32 4 4 4 4 5 5 5 5 5 6 1 1 1 1 1 0 0 0 0 0 0 0 0 0 0 0 0 0 0 | ## I | TATI TB 108 24 235 103 67 67 67 3 3 3 1 0 5 155 8 202 115 115 177 172 172 172 175 156 5 32 109 SH0 1 0 0 0 0 0 0 0 0 0 0 0 0 | 28 28 28 28 29 29 29 29 29 29 29 29 29 29 29 29 29 | 38 8 2 2 0 0 0 0 0 0 0 0 0 0 0 0 0 0 0 0 | HR 6 0 0 13 3 2 2 2 2 2 2 2 2 | RBI 38. 2 2 20. 0 0 11 1 0 42 1 1 62 35 5 35 63 49 4 4 10 63 63 64 65 67 63 4 8 8 11 19 1 23 5 8 5 5 5 5 2 2 3 3 3 3 3 8 3 5 5 5 5 5 5 5 5 5 5 5 5 5 | BB BB I5 | \$0 26 6 6 6 70 2 2 6 6 6 70 2 2 6 7 7 7 7 7 7 7 7 7 7 7 7 7 7 7 7 7 | \$\frac{\sqrt{8}}{\sqrt{8}}\$\$ \$\frac{\sqrt{8}}{\sqrt{2}}\$\$ \$\frac{\sqrt{9}}{\sqrt{2}}\$\$ \$\frac{\sqrt{9}}{\sqrt{2}}\$\$ \$\frac{\sqrt{9}}{\sqrt{2}}\$\$ \$\frac{\sqrt{9}}{\sqrt{2}}\$\$ \$\frac{\sqrt{9}}{\sqrt{2}}\$\$ \$\frac{\sqrt{9}}{\sqrt{2}}\$\$ \$\frac{\sqrt{9}}{\sqrt{2}}\$\$ \$\frac{\sqrt{9}}{\sqrt{9}}\$\$ \$\frac{\sqrt{9}} | SOP 11 |
| Batting: (9th in A.L.) PLAYER dams Surera Jastino Juhbage davards Juhbage Juhpage Juhp | 82 A 2 2 2 3 3 3 2 2 2 2 2 2 2 2 | 80 4 4 4 3 3 3 4 4 4 3 3 3 5 4 4 4 3 3 3 5 6 4 4 4 2 2 3 3 3 5 6 4 4 4 2 2 3 3 7 6 4 4 4 2 2 3 3 7 6 4 4 4 3 3 5 6 6 6 6 6 6 6 6 6 6 6 6 6 6 6 6 6 | 980 S ABB 9 262 4 850 0 5464 1 200 0 5464 1 200 0 5464 1 200 1 20 | R 32 32 4 4 4 4 5 5 5 5 2 5 5 6 1 1 1 1 1 6 7 0 6 6 6 6 6 6 6 6 6 6 6 6 6 6 6 6 6 | ## ## ## ## ## ## ## ## ## ## ## ## ## | TATI TB 108 24 24 25 103 67 67 67 67 115 88 117 172 41 197 156 153 2109 SH0 0 0 0 0 0 0 0 0 | 28 11. 1. 1. 1. 1. 1. 1. 1. 1. 1. 1. 1. 1. | 38 2 2 0 7 7 0 0 1 1 1 1 1 1 1 1 1 1 1 1 1 1 1 | HR 6. 0. 0. 13. 13. 13. 13. 14. 15. 15. 15. 15. 15. 15. 15. 15. 15. 15 | RBI 38. 38. 2 2 2 2 2 2 2 2 2 2 2 2 2 2 2 2 2 2 2 | BB BB II5 | \$0 26 6 6 6 32 29 29 29 29 29 29 29 29 29 29 29 29 20 13 3 2 2 6 6 6 6 6 6 6 6 6 6 6 6 6 6 6 6 | \$\frac{\sqrt{8}}{2}\$ \$\frac{2}{0}\$ \$\frac{7}{7}\$ \$\frac{7}{0}\$ \$\frac{7} | Copp 11 |

| Dattion (19th in 81) | | | 19 | 81 I | WIR | 5 5 | TATIS | HIC | ;5 | | | | | | |
|--|---|---|--|--|---|---|---|--|---|---|--|--|---|---|---|
| Batting: (13th in A.L.) PLAYER | | AVG | G | AB | R | н | ТВ | 2B | 3B | HR | RBI | ВВ | SO | SB | GDP |
| Adams | | .209 | 72 | 220 | 13 | 46 | 62 | 10 | 0 | 2 | 24 | 20 | 26 | 0 | 10 |
| Baker | | 182 | 40 | 66 | 6 | 12 | 18 | 0 | 3 | 0 | 6 | 1 | 8 | | |
| Butera | | 240 | 62 | 167 | 6 13 | 40 | 49 | 7 | î | 0 | 18 | 22 | 14 | Ö | |
| Castino | | .268 | 101 | 381 | 41 | 102 | 151 | 13 | 9 | 6 | 36 | 18 | 52 | 4 | |
| orcoran | | 176 | 22 | 51 | 4 | 9 | 12 | 3 | 0 | 0 | 4 | 6 | 7 | 0 | 3 |
| ngle | | .258 | 82 | 248 | 29 | 64 | 101 | 14 | 4 | 5 0 | 32 | 13 | 37 | 0 | 9 |
| aedo | | .195 .200 | 12 8 | 41 15 | 3 | 8 | 10 4 | | | 0 | 6 2 | | | | 0 |
| underburk Saetti | | .200 | 9 | 15 26 | 4 | 5 | 11 | | | | | | 6 | | i |
| Goodwin | | .225 | 59 | 151 | 18 | 34 | 48 | 6 | | | 17 | 16 | 32 | | |
| latcher | | 255 | 99 | 377 | 36 | 96 | 132 | 23 | | 3 | 37 | 15 | 29 | | 10 |
| łrbek | | .239 | 24 | 67 | 5 | 16 | 24 | 5 | 0 | i | 7 | 5 | 9 | Ö | |
| ackson, R | | 263 | 54 | 175 | 17 | 46 | 67 | 9 | 0 | 4 | 28 | 10 | 15 | 2 | |
| ohnston | | 125 | 7 | 16 | 2 | 2 7 | 2 15 | 0 | 0 | 0 | 0 | 2 | 5 | Q | <u>Ç</u> |
| audner | | 163 | 14 | 43 | 4 | | 15 73 | 2 | 0 | 2 | 5 | 3 7 | 17 | 0 | (|
| Mackanin | | .231 | 77 80 | 225 264 | 30 | 63 | 73 86 | | | 4 | 18 25 | / | 40 31 | | |
| 'owell imalley | | .263 | 56 | 167 | 24 | 44 | 74 | | | | 23 | 31 | 24 | | |
| imith | | .200 | 15 | 40 | 4 | 8 | 12 | ······································ | | ······································ | | 9 | 3 | | |
| ofield | | 176 | 41 | 102 | 9 | 18 | 20 | 2 | 0 | ō | 5 | 8 | 22 | 3 | 10 |
| Vard | | 264 | 85 | 295 | 42 | 78 | 106 | 7 | 6 | 3 | 29 | 28 | 48 | 5 | |
| Vashington | | 226 | 28 | 84 | 8 | 19 | 24 | 3 | 1 | 0 | 5 | 4 | 14 | 4 | 1 |
| Vilfong | | 246 | 93 | 305 | 32 11 | 75 37 | 101 | 11 | 3 | 3 | 19 | 29 17 | 43 | 2 | |
| Vynegar | | .247 | 47 | 150 | | | 42 | 5 | 0 | 0 | 10 | | 9 | 0 | |
| TOTALS | | .240 | 110 | 3676 | 378 | 884 | 1244 | 147 | 36 | 47 | 359 | 275 | 497 | 34 | 95 |
| Pitching: (13th in A.L.) | | | | | | | | | | | | | | | |
| | w | 4 | EDA | | 00 | 00 | chu | cn | ID | | n | ED | μn | DD | co |
| PLAYER Irroyo | W | 10 | 3.94 | 23 | GS 19 | CG | SHO | SV 0 | 128.1 | H 144 | 8 66 | ER 56 | HR 11 | BB | 30 |
| arroyo Cooper | ····· | 5 | 4.27 | 27 | 19 | 2 0 | 0 | 0 | 58.2 | 61 | 33 | 28 | 9 | 34 | 30 33 |
| Corbett | 2 | 6 | 2.56 | 27 54 | 0 | 0 | 0 | 17 | 87.2 | 80 | 29 | 25 | 5 | 34 | 60 |
| rickson | 3 | 8 | 3.86 | 14 | 14 | 1 | ö | 1/ | 91.1 | 93 | 48 | 39 | ····· | 31 | 44 |
| elton | Ö | 0 | 54.00 | 1 | 0 | 0 | Ö | 0 | 1.1 | 4 | 6 | 6 | 1 | 2 | 1 |
| lavens | 3 | 6 | 3.58 | 14 | . 12 | 1 | 1 | 0 | 78.0 | 76 | 33 | 31 | 6 | 24 6 | 43 |
| łobbs | 0 | 0 | 3.00 | 4 | 0 | 0 | 0 | 0 | 5.2 | 5 | 2 | 2 | 0 | 6 | 1 |
| ackson, D | 3 | 3 | 4.36 | 14 | 5 | 0 | 0 | 0 | 32.2 | 35 | 16 | 16 | 1 | 19 | 26 |
| (oosman | | 9 | 4.21 | 19 28 | 13 | 2 | i | 5 | 94.1 | 98 | 49 27 | 44 | 8 | 34 | 55 16 |
| O'Connor Redfern | | 2 | 5.91 4.06 | 24 | 23 | 3 | 0 | 0 | 35.1 141.2 | 46 140 | 70 | 23 64 | 3 | 30 52 | 77 |
| /erhoeven | | 0 | 3.98 | 25 | 0 | | 0 | | 52.0 | 57 | 27 | 23 | 4 | 1/1 | 16 |
| /eselic | ĭ | 1 | 3.13 | 25 5 | | | 0 | 0 | 22.2 | 57 22 | 8 | 8 | | 14 12 | 13 |
| | | | | | | | | 0 | 150.0 | 160 | | | 11 | 52 | 76 |
| Villiams | 6 | 10 | 4.08 | 23 | 22 | 4 | 0 | U | 150.0 | 100 | 72 | 68 | 11 | 52 | /0 |
| | 6 41 | 10 68 | 4.08 3.98 | 23 110 | 22 | 13 | 6 6 | 22 | 979.2 | 1021 | 486 | 433 | 79 | 37 6 | |
| | | | 3.98 | 23 110 | | 13 | 6 | 22 | 979.2 | | | | | | |
| Milliams FOTALS Ratting: (10th in A.L.) | | | | 23 110 | WIN | 13 | | 22 | 979.2 | | | | | | |
| FOTALS Batting: (10th in A.L.) | 41 | 68 AVG | 3.98 198 | 23 110 32 T | WIN | IS S | f TATI | 22 STIC 28 | 979.2 CS | 1021 | 486 | 433 | 79 | 376 | 500 |
| OTALS Batting: (10th in A.L.) PLAYER | 41 | 68 AVG 272 | 3.98 198 6 127 | 23 110 | WIN | 13 | 6 | 22 | 979.2 | | | | | | 500 GDP |
| OTALS Batting: (10th in A.L.) PLAYER Brunansky Sush | 41 | AVG 272 244 | 3.98 198 6 127 55 | 23 110 32 T AB 463 119 | WIN R 77 13 | 13 IS S H 126 29 | TATI: | 22 STIC 2B 30 6 | 979.2 CS 3B 1 | 1021 HR 20 4 | RBI 46 13 | 8B 71 8 | 79 S0 101 28 | 376 SB 1 | 500 GDP 12 |
| OTALS Batting: (10th in A.L.) PLAYER Brunansky Sush Surface | 41 | AVG 272 244 254 | 3.98 198 6 127 55 54 | 23 110 32 T AB 463 119 126 | R 77 13 9 | 13 IS S H 126 29 32 | TATI: TB 218 49 34 | 22 STIC 2B 30 6 | 979.2 CS 3B 1 1 | 1021 HR 20 4 | RBI 46 13 | 8B 71 8 17 | \$0 101 28 12 | 376 SB | 500 GDP 12 |
| OTALS Batting: (10th in A.L.) LAYER Turnansky Ussh Ussh Judera Jastino | 41 | AVG 272 244 254 241 | 3.98 198 6 127 55 54 117 | 23 110 32 T AB 463 119 126 410 | R 77 13 9 48 | 13 IS S H 126 29 32 99 | TATI: TB 218 49 34 141 | 22 STIC 2B 30 6 2 12 | 979.2 S 3B 1 0 6 | HR 20 4 0 | RBI 4613837 | 88 71 8 17 36 | \$0 101 28 12 51 | 376 SB 1 0 0 2 | 500 GDP 12 1 6 11 |
| OTALS Batting: (10th in A.L.) PLAYER Tunnansky June Jun | 41 | AVG 272 244 254 241 303 | 3.98 198 6 127 55 54 117 34 | 23 110 32 T AB 463 119 126 410 99 | R 77 13 9 48 10 | 13 IS S H 126 29 32 99 30 | TATI: TB 218 49 34 141 42 | 22 STIC 2B 30 6 | 979.2 CS 3B 1 1 | HR 20 4 0 6 2 | RBI 46 13 8 37 9 | 8B 71 8 17 36 11 | \$0 101 28 12 51 13 | 376 SB 10 02 0 | 500 GDP 12 1 6 11 1 |
| Batting: (10th in A.L.) PLAYER Brunansky Sush Sutera Sastrino Seerreich Cipple | 41 | AVG 272 244 254 241 303 226 | 3.98 198 6 127 55 54 117 34 58 | 23 110 32 T AB 463 119 126 410 99 186 | R 77 13 9 48 10 20 | 13 IS S H 126 29 32 99 30 42 | TATI: TB 218 49 34 141 42 65 | 22 STIC 2B 30 6 2 12 6 7 | 979.2 S 3B 1 0 6 | HR 20 4 0 6 2 4 | RBI 46 13 8 37 9 16 | 8B 71 8 17 36 11 | \$0 101 28 12 51 13 22 | 376 SB 1 0 0 2 | 500 GDP 12 1 6 11 1 |
| GTALS Batting: (10th in A.L.) PLAYER Tumansky Ush Ush Usera Justine | 41 | AVG 272 244 254 241 303 226 243 | 3.98 198 6 127 55 54 117 34 58 90 | 23 110 32 T AB 463 119 126 410 99 186 255 | R 77 13 9 48 10 20 16 | 13 IS S H 126 29 32 99 30 42 62 | TATI: 18 218 49 34 141 42 65 79 | 22 STIC 2B 30 6 2 12 6 7 8 | 979.2 S 3B 1 0 6 | HR 20 4 0 6 2 4 3 | RBI 46 13 8 37 9 16 22 | 8B 71 8 17 17 36 11 10 | \$0 101 28 12 51 13 22 22 | 376 SB 1 0 0 2 0 0 1 | 500 GDP 12 1 6 11 1 6 6 9 |
| Batting: (10th in A.L.) LAVER Unuansky Jush Justina | 41 | AVG 272 244 254 241 303 226 243 230 | 3.98 198 127 55 54 117 34 58 90 145 | 23 110 32 T AB 463 119 126 410 99 186 255 508 | R 77 13 9 48 10 20 16 59 | 13 IS S H 126 29 32 99 30 30 42 62 117 | TATI: 18 218 49 34 141 42 65 79 225 | 22 STIC 2B 30 6 2 12 6 7 | 979.2 S 3B 1 0 6 | HR 20 4 0 6 6 2 4 3 3 25 | RBI 46 13 8 9 16 22 84 | 88 71 8 17 36 11 10 16 37 | \$0 101 28 12 51 13 22 22 107 | 376 SB 10 02 0 | 500 GDP 12 1 1 1 1 6 9 16 |
| Batting: (10th in A.L.) PLAYER Furnansky Sush Suffera Sastrino Senreich Ingle Saedd Saetti Satther | 41 | AVG 272 244 254 241 303 226 243 230 249 301 | 3.98 198 6 127 55 54 117 34 58 90 | 23 110 32 T AB 463 119 126 410 99 186 255 508 277 532 | R 77 13 9 48 10 20 16 59 23 82 | 13 IS S H 126 29 32 99 30 42 62 117 69 160 | 18 218 218 49 34 141 42 65 79 225 95 258 | 22 2B 30 6 2 12 6 7 7 8 8 25 13 21 | 979.2 S 3B 1 0 6 | HR 20 6 6 2 4 3 3 25 3 23 | RBI 46. 13 8 37. 9 16. 22. 84. 26. 92 | 8 17 36 11 10 16 37 8 54 | \$0 101 28 51 13 22 22 107 27 80 | 376 SB 1 0 0 2 2 0 0 1 0 0 0 | 500 GDP 12 1 6 11 1 6 9 16 12 17 |
| Batting: (10th in A.L.) PLAYER Strumansky Sush Subrea Sustino Sisenreich Ingle Seetti Seetti Statcher Strike Sonson | 41 | AVG 272 244 254 241 303 226 243 2243 230 249 301 248 | 3.98 198 127 55 54 117 34 58 90 145 84 140 89 | 23 110 32 T AB 463 119 126 410 99 186 255 508 277 532 234 | R 77. 13. 9 48. 10. 20. 16. 59. 382. 26. | 13 IS S H 126 29 32 99 30 42 62 117 69 160 58 | TATI: TB 218. 49 34. 141. 42. 65. 79 225. 95. 258. 98 | 22 STIC 2B | 979.2 S 3B 1 0 6 | HR 20. 4 0. 6 6. 2 2 4 4. 3 25. 3 23. 10 | RBI 46. 13 8. 37 9 16. 22 844. 266 92 333 | 88 71 8 17 36 11 10 16 37 8 8 54 30 | \$0 101 28 12 51 13 22 22 107 27 80 46 | 376 SB 1 0 0 2 0 0 1 0 0 3 0 | 500 GDP 12 1 6 11 1 6 9 16 12 17 |
| OTALS Batting: (10th in A.L.) LAVER IVANIANS WISH SUBSTANCE SANTO SANT | 41 | AVG 272 244 254 241 303 226 243 2243 2249 301 248 255 | 3.98 198 127 55 54 117 34 58 90 145 84 140 89 93 | AB 463 119 126 410 99 186 277 538 277 538 306 | R 777 13 9 48 100 16 59 23 82 26 37 | 13 IS S 126 29 32 99 30 42 42 62 117 69 160 58 78 | TB 218 49 34 141 42 65 79 225 95 258 98 98 120 | 22 2B 30 6 2 12 6 7 7 8 8 25 13 21 | 979.2 S 3B 1 0 6 | HR 20 4 | RBI 46. 13. 8 8. 37. 16. 22. 844. 26. 32. 33. 33. 33. | 8 17 36 11 10 16 37 8 54 | \$0 101 28 12 51 13 22 22 107 27 27 80 46 | 376 SB 1 0 0 2 0 0 1 1 0 0 0 0 0 0 0 0 0 0 0 0 0 | 500 GDP 12 11 6 11 12 13 14 15 16 16 17 18 18 18 18 18 18 18 18 18 18 |
| Batting: (10th in A.L.) PLAYER Bornansky Surban Sastino Sisterisch Ingle Saedo Saetti | 41 | AVG 272 244 254 241 303 226 243 230 249 301 248 255 235 | 3.98 198 127 55 54 117 34 58 90 145 84 140 89 29 | AB 463 119 126 410 99 186 255 508 277 532 234 306 98 | R 77 13 9 48 10 16 59 23 82 26 37 9 | 13 IS S H 126 29 32 99 30 42 62 117 160 160 58 78 23 | TATIS TB 218 49 34 141 141 265 79 225 95 258 98 120 26 | 22 STIC 2B | 979.2 S 3B 1 0 6 | HR 20 4 | RBI 46 13 8 37 9 16 22 8 4 26 92 33 3 3 1 1 | 88 71 8 17 36 11 10 16 54 30 30 37 8 | \$0 101 28 12 51 13 22 22 107 27 80 46 74 8 | 376 SB 1 0 0 0 0 0 0 0 0 0 0 0 0 0 | 500 GDF 12 11 11 12 12 17 17 |
| OTALS Batting: (10th in A.L.) LAVER Ununansky ussh buttera astino issenreich ingle aedo aedo aedo latcher irbek ohnson audere filibourne filitchell | 41 | AVG 272 244 303 226 243 230 249 301 248 2255 235 249 | 3.98 198 127 55 54 117 34 58 90 145 84 140 89 93 29 124 | 23 110 32 T AB 463 119 126 410 255 508 277 532 234 306 98 454 | R 77 13 9 48 10 20 16 59 23 82 26 37 9 48 | 13 IS S 126. 29. 32. 39. 99. 99. 99. 99. 62. 62. 117. 69. 160. 58. 78. 23. 113. | TATIS TB 218 49 34 141 141 42 65 79 225 95 225 95 120 120 142 | 22 STIC 2B | 979.2 S 3B 1 0 6 | HR 20. 4 0. 6 2. 4 3. 25. 3. 23. 10. 7. 0. 2 | RBI 46 13 8 37 9 16 22 48 26 92 33 31 1 28 | 88 71 36 117 36 110 16 37 8 54 30 34 7 7 54 | \$0 101 28 125 51 13 22 22 20 107 27 80 46 74 8 8 53 | 376 SB 1 0 0 0 1 1 0 0 0 0 0 0 0 0 0 0 0 0 0 | 500 GDF 12 11 11 12 17 33 66 67 68 68 68 68 68 68 68 68 68 68 |
| OTALS Batting: (10th in A.L.) LAVER Inunansky ussh utera asatino isenreich ngle aedo aedo aedt itehel itribek bohnson audner lillbourne lillbourne lillbourne lillbourne | 41 | AVG 272 244 254 241 303 226 243 230 249 301 248 255 249 154 | 3.98 198 127 55 54 117 34 58 90 145 84 140 89 93 29 124 | 23 110 32 T AB 463. 119 126. 410. 99. 186. 255. 508. 277. 532. 234. 306. 98. 454. 13 | R 77 13 9 48 10 16 59 23 82 26 37 9 | 13 IS S 126. 29. 32. 39. 99. 99. 99. 99. 62. 62. 117. 69. 160. 58. 78. 23. 113. | TATIS TB 218 49 34 141 141 265 79 225 95 258 98 120 26 | 22 2B 30 | 979.2 S 3B 1 0 6 | HR 20. 4 0. 6 2. 4 3. 25. 3. 23. 10. 7. 0. 2 | RBI 46 13 8 37 9 16 22 8 4 26 92 33 3 3 1 1 | 88 71 8 17 36 11 10 16 54 30 30 37 8 | \$0 101 28 12 51 13 22 22 22 107 27 80 46 74 8 8 53 4 | 376 SB 1 0 0 2 0 0 0 0 0 1 0 0 0 1 8 0 0 0 0 0 0 0 0 0 | 500 GDP 12 16 66 12 17 33 66 60 60 |
| OTALS Batting: (10th in A.L.) LAVER Unuansky ush ush utera astrino isenerisch nele aedo aedo atcher irrick ohnson audner dilbourne ditchell malley mith | 41 | AVG 272 244 254 254 243 230 249 249 248 255 235 248 255 248 255 247 248 255 247 248 257 248 257 248 257 248 257 257 257 257 257 257 257 257 257 257 | 3.98 198 127 55 54 117 34 58 90 145 84 140 89 93 29 124 4 | 23 110 32 T AB 463 119 126 410 99 186 255 508 277 532 234 454 13 23 | R 777 133 9 9 48 10 20 26 26 27 9 48 2 2 1 | 13 H 126 126 29 32 99 30 42 42 62 117 69 160 58 78 23 113 25 5 | TATIS TB 218 49 34 141 141 42 65 79 225 95 225 95 120 120 142 | 22 STIC 2B | 979.2 S 3B 1 0 6 | HR 20 4 4 3 3 25 10 0 0 0 0 0 0 0 0 0 0 0 0 0 0 0 0 0 0 | RBI 46. 13. 8 37. 16. 22. 84. 26. 92. 33. 1. 28. 0. 1. | 88 71 17 36 10 16 37 37 8 8 54 30 30 7 54 31 | \$0 101 28 12 51 13 22 22 107 27 80 46 74 8 8 53 43 | \$\frac{\sqrt{SB}}{1} & \tag{0} & \ta | 500 GDP 12 11 16 16 12 17 33 66 60 00 |
| Batting: (10th in A.L.) PLAYER Sunansky sush sutera sastino isenreich ingle aedo aedo aedti satcher irthek ohnson auddere slitchell mithle mithle smalley mithle sega | 41 | AVG 2772 2444 254 241 230 249 249 248 255 249 248 255 249 249 248 255 249 249 248 255 249 266 266 | 3.98 198 127 55 54 117 34 58 90 145 84 140 89 93 29 124 | 23 110 32 T AB 463 119 126 410 99 186 255 508 277 532 234 306 98 98 98 98 13 13 13 13 14 14 15 16 16 16 16 16 16 16 16 16 16 16 16 16 | R 777 13 9 48 100 166 599 23 82 26 37 9 48 2 2 1 2 3 23 | 13 H 126 29 32 99 30 42 42 62 117 69 160 58 78 23 113 25 53 | TATIS TB 218 49 34 141 42 65 79 225 95 258 98 120 26 142 142 142 77 74 | 22 2B 30 6 2 12 6 7 7 8 25 13 21 10 19 11 11 11 10 6 6 | 979.2 38 1 1 0 6 0 2 0 4 0 1 1 6 0 0 1 | HR 20 4 0 0 0 0 0 0 0 0 0 0 0 0 0 0 0 0 0 | RBI 46 13 8 37 9 16 22 48 26 92 33 31 1 28 | 88 71 36 117 36 110 16 37 8 54 30 34 7 7 54 | \$0 101 101 28 12 51 13 13 22 22 22 107 27 80 46 74 8 8 53 4 4 12 53 14 15 15 15 15 15 15 15 16 16 16 16 16 16 16 16 16 16 16 16 16 | 376 SB 1 0 0 0 2 0 1 0 0 3 0 0 1 8 0 0 0 6 | \$500 \$60P\$ 122 1 1 1 1 1 1 1 1 1 1 1 1 1 1 1 1 1 1 |
| Batting: (10th in A.L.) LAYER JUNIANSKY JUNIANSKY JUSTA JUST | 41 | AVG 272 244 254 303 226 243 230 248 255 249 301 248 255 249 154 217 266 266 271 | 3.98 198 127. 55. 54. 117. 34. 58. 90. 145. 84. 140. 89. 93. 29. 124. 4. 9. 71. 117. 118. 119 | 23 110 32 T 48 463 119 126 410 99 186 255 508 234 306 454 13 23 199 570 451 | R 77 13 9 48 16 16 16 16 16 16 16 16 16 16 16 16 16 | 13 IS S 126 29 32 99 30 42 62 117 69 160 58 78 23 23 113 25 55 125 | TATI: TB 218 218 49 34 41 41 42 65 79 225 95 258 98 120 26 142 142 142 142 143 74 296 166 | 22 28 30 6 7 12 12 8 25 13 21 10 19 11 11 11 | 979.2 38 1 1 0 6 0 2 0 4 0 1 1 6 0 0 1 | HR 20 4 9 9 9 9 9 9 9 9 9 9 9 9 9 9 9 9 9 9 | RBI 46 | 88 71 8 17 10 16 37 8 8 30 34 7 54 30 3 3 1 1 8 8 | \$0 101 28 51 13 22 22 22 27 80 46 74 8 8 53 3 19 19 19 | \$\begin{array}{c} \$SB\$ & \$1\$ & \$0\$ & | 5000 6DP 122 1 1 1 1 1 1 1 1 1 1 1 1 1 1 1 1 1 1 1 |
| OTALS Batting: (10th in A.L.) LAVER Tunansky ush ush ush ush ush ush ush us | 41 | AVG 272 244 244 241 303 226 301 249 301 249 225 235 249 217 266 289 271 204 | 3.98 198 127 55 54 117 34 117 34 140 89 124 4 93 29 124 4 9 71 152 119 119 119 119 119 119 119 11 | 23 110 AB 463 119 126 410 126 410 255 508 277 532 234 306 98 454 13 23 199 570 451 570 451 | R 77 13 9 48 10 20 16 37 9 23 826 37 9 9 48 48 22 13 85 | 13 126 29 30 42 62 117 69 160 58 78 213 213 25 53 165 112 | TATIS TB 218 218 34 141 42 25 95 25 95 25 95 25 95 25 95 25 95 26 142 3 7 7 7 7 7 7 7 7 7 7 7 7 | 22 2B 30. 66. 2. 12. 68. 25. 13. 21. 10. 19. 11. 11. 11. 10. 68. 33. 33. 33. 34. 35. 36. 37. 37. 37. 37. 37. 37. 37. 37 | 979.2 3B 1 1 1 0 6 0 2 0 4 4 1 1 1 6 0 0 7 7 6 2 2 | HR 20 4 3 3 25 3 23 7 0 0 0 0 5 5 28 5 0 0 | RBI 46. 13 8 37 9 16 22 844 26 26 33 33 31 1 28 0 1 29 91 31 33 33 33 33 33 33 33 33 33 33 33 33 | 88 71 8 8 11 10 16 37 37 54 30 34 7 54 30 34 7 54 31 31 31 31 31 31 31 31 31 31 31 31 31 | \$0 101 28 12 12 22 22 22 107 27 46 74 48 53 49 19 105 105 107 107 107 107 107 107 107 107 107 107 | 376 SB 1 0 0 0 0 0 0 0 0 0 0 0 0 0 0 1 8 0 0 0 1 13 3 0 0 0 0 0 0 0 0 0 0 0 0 0 | GDP 122 1 1 1 1 1 1 1 1 1 1 1 1 1 1 1 1 1 |
| Batting: (10th in A.L.) LAYER JUMANNER JUMA | 41 | AVG 272 244 254 243 303 303 248 255 249 301 248 255 249 257 266 289 271 266 289 271 | 3.98 198 127 55 54 117 34 58 90 145 84 140 89 93 29 124 4 9 77 115 119 152 119 155 | 23 110 AB 463 119 126 410 99 186 275 508 277 532 234 306 454 308 454 454 199 199 199 199 199 199 199 19 | R 777 133 48 100 200 166 559 23 267 377 48 48 48 48 48 57 | 13 IS S 126 29 32 99 50 62 117 66 62 117 58 78 78 78 78 78 78 78 78 78 78 78 78 78 | TATI: TB 218 219 34 49 34 41 41 41 41 41 42 65 79 225 95 258 98 98 98 98 97 40 40 40 40 40 40 40 40 40 40 40 40 40 | 28 STIO 28 30 6 2 2 12 2 12 2 12 2 12 2 13 2 11 1 1 0 0 6 33 3 17 7 1 1 1 1 1 1 1 1 1 1 1 1 1 1 1 | 979.2 38 1 1 0 6 6 2 0 1 1 1 1 1 7 6 6 0 0 0 0 0 0 0 0 0 0 0 0 0 0 0 0 0 | HR 20 4 3 3 25 3 100 7 7 0 0 0 0 0 0 0 0 0 0 0 0 0 0 0 0 | RBI 46. 13 8 8 37 9 9 16 22 2 84 24 26 92 33 3 1 1 2 8 9 1 1 2 9 1 3 9 9 1 3 3 3 3 3 3 3 3 5 5 5 | 88 71 8 17 36 11 10 16 16 37 37 37 54 30 34 77 54 3 3 3 1 1 1 1 1 1 1 1 1 1 1 1 1 1 1 1 | \$0 101 28 12 12 22 22 22 107 27 46 74 48 53 49 19 105 105 107 107 107 107 107 107 107 107 107 107 | 376 SB 1 0 0 0 0 1 0 0 1 0 0 1 0 0 1 1 0 0 1 | GDP 122 1 1 1 1 1 1 1 1 1 1 1 1 1 1 1 1 1 |
| Batting: (10th in A.L.) PLAYER Borunansky Usush Usush Usush Usera Sastino Sisenreich Ingle Saedo Saedo Saetti Saet | 41 | AVG 272 272 244 254 241 303 229 226 243 301 248 255 249 301 248 255 249 271 206 289 271 204 206 209 | 3.98 198 127 55 54 117 58 34 58 140 140 89 124 4 9 124 9 124 155 164 171 171 171 171 171 171 171 17 | 23 110 32 T AB 463 119 126 410 126 410 255 508 277 532 234 454 454 454 454 454 454 455 456 456 45 | R 777 13 9 48 10 10 16 59 22 26 37 77 9 48 8 2 2 1 1 2 3 3 8 5 5 7 7 9 | 13 IS S H 126 29 32 32 42 42 62 113 13 165 125 122 111 13 18 | TATI: TB 218 218 49 34 141 42 65 79 225 295 288 120 26 142 3 7 7 4 4 296 166 144 25 | 28 30, 6, 6, 2, 2, 12, 12, 12, 13, 14, 14, 14, 14, 14, 14, 14, 14, 14, 14 | 979.2 38 1 1 0 6 0 2 4 4 0 0 1 1 6 0 0 0 2 2 4 0 0 0 0 0 0 0 0 0 0 0 0 0 0 | HR 20 4 3 3 25 28 28 28 5 5 0 0 0 1 | RBI 46 13 8 8 37 16 22 24 26 92 91 1 28 0 0 1 29 91 91 91 91 91 8 | 88 71 17 36 10 11 10 10 10 10 10 10 10 10 10 10 10 | \$0 101 228 112 123 124 125 125 125 125 125 125 125 125 125 125 | 376 SB 1 0 0 0 2 1 0 0 0 0 0 0 0 0 1 1 8 0 0 0 0 1 1 3 0 0 0 0 0 0 0 0 0 0 0 0 0 | \$000 \$122 \$12 \$13 \$13 \$14 \$15 \$15 \$15 \$15 \$15 \$15 \$15 \$15 \$15 \$15 |
| Batting: (10th in A.L.) PLAYER Borunansky Usush Usush Usush Usera Sastino Sisenreich Ingle Saedo Saedo Saetti Saet | 41 | AVG 272 244 254 243 303 303 248 255 249 301 248 255 249 257 266 289 271 266 289 271 | 3.98 198 127 55 54 117 34 58 90 145 84 140 89 93 29 124 4 9 77 115 119 152 119 155 | 23 110 AB 463 119 126 410 99 186 275 508 277 532 234 306 454 308 454 454 199 199 199 199 199 199 199 19 | R 777 133 48 100 200 166 559 23 267 377 48 48 48 48 48 57 | 13 IS S 126 29 32 99 50 62 117 66 62 117 58 78 78 78 78 78 78 78 78 78 78 78 78 78 | TATI: TB 218 219 34 49 34 41 41 41 41 41 42 65 79 225 95 258 98 98 98 98 97 40 40 40 40 40 40 40 40 40 40 40 40 40 | 28 STIO 28 30 6 2 2 12 2 12 2 12 2 12 2 13 2 11 1 1 0 0 6 33 3 17 7 1 1 1 1 1 1 1 1 1 1 1 1 1 1 1 | 979.2 38 1 1 0 6 6 2 0 1 1 1 1 1 7 6 6 0 0 0 0 0 0 0 0 0 0 0 0 0 0 0 0 0 | HR 20 4 3 3 25 3 100 7 7 0 0 0 0 0 0 0 0 0 0 0 0 0 0 0 0 | RBI 46. 13 8 8 37 9 9 16 22 2 84 24 26 92 33 3 1 1 2 8 9 1 1 2 9 1 3 9 9 1 3 3 3 3 3 3 3 3 5 5 5 | 88 71 8 17 36 11 10 16 16 37 37 37 54 30 34 77 54 3 3 3 1 1 1 1 1 1 1 1 1 1 1 1 1 1 1 1 | \$0 101 28 12 12 22 22 22 107 27 46 74 48 53 49 19 105 105 107 107 107 107 107 107 107 107 107 107 | 376 SB 1 0 0 0 0 1 0 0 1 0 0 1 0 0 1 1 0 0 1 | \$000 \$122 \$12 \$13 \$13 \$14 \$15 \$15 \$15 \$15 \$15 \$15 \$15 \$15 \$15 \$15 |
| Batting: (10th in A.L.) PLAYER Survansky Sush Sush Sush Sush Sush Sush Sush Sush | 41 | AVG 272 272 244 254 241 303 229 226 243 301 248 255 249 301 248 255 249 271 206 289 271 204 206 209 | 3.98 198 127 55 54 117 58 34 58 140 140 89 124 4 9 124 9 124 155 164 171 171 171 171 171 171 171 17 | 23 110 32 T AB 463 119 126 410 126 410 255 508 277 532 234 454 454 454 454 454 454 455 456 456 45 | R 777 13 9 48 10 10 16 59 22 26 37 77 9 48 8 2 2 1 1 2 3 3 8 5 5 7 7 9 | 13 IS S H 126 29 32 32 42 42 62 113 13 165 125 122 111 13 18 | TATI: TB 218 218 49 34 141 42 65 79 225 295 288 120 26 142 3 7 7 4 4 296 166 144 25 | 28 30, 6, 6, 2, 2, 12, 12, 12, 13, 14, 14, 14, 14, 14, 14, 14, 14, 14, 14 | 979.2 38 1 1 0 6 0 2 4 4 0 0 1 1 6 0 0 0 2 2 4 0 0 0 0 0 0 0 0 0 0 0 0 0 0 | HR 20 4 3 3 25 28 28 28 5 5 0 0 0 1 | RBI 46 13 8 8 37 16 22 24 26 92 91 1 28 0 0 1 29 91 91 91 91 91 8 | 88 71 17 36 10 11 10 10 10 10 10 10 10 10 10 10 10 | \$0 101 228 112 123 124 125 125 125 125 125 125 125 125 125 125 | 376 SB 1 0 0 0 2 1 0 0 0 0 0 0 0 0 1 1 8 0 0 0 0 1 1 3 0 0 0 0 0 0 0 0 0 0 0 0 0 | \$000 \$122 \$12 \$13 \$13 \$14 \$15 \$15 \$15 \$15 \$15 \$15 \$15 \$15 \$15 \$15 |
| OTALS Batting: (10th in A.L.) LAVER Turnansky ush ush ush ush ush ush ush us | 41 | AVG 272 272 244 254 241 303 229 226 243 301 248 255 249 301 248 255 249 271 206 289 271 204 206 209 | 3.98 198 198 127 55 54 117 34 58 90 145 89 92 124 4 9 71 152 115 25 24 162 | 23 110 32 T 463 119 126 410 99 126 255 508 277 532 273 306 99 89 89 199 570 199 570 570 570 570 570 570 570 570 570 570 | R 77 13 9 9 48 80 20 16 59 23 82 26 37 9 9 48 2 1 23 85 5 7 9 657 | 13 S S H 1266 6 29 32 99 30 42 62 61 117 69 160 658 878 78 78 78 113 113 114 115 115 115 115 115 115 115 115 115 | TR 718 218 49 34 141 141 22 55 95 95 120 225 242 142 142 3 7 7 74 296 166 144 14 25 2193 | 28 30 30 6 6 7 7 12 12 12 12 12 13 13 13 13 13 14 12 1 | 979.2 38 1 1 0 0 0 2 2 2 4 0 0 0 0 0 0 0 0 0 0 0 0 0 | HR 20 0 0 6 6 2 2 4 4 3 3 2 2 5 5 5 0 0 0 1 148 | RBI 466 8 8 37 113 13 13 13 14 15 15 16 16 16 16 16 16 16 16 16 16 16 16 16 | 88 71 17 36 8 8 11 10 10 16 16 54 30 3 3 3 3 3 3 3 3 1 1 1 1 1 1 1 1 1 1 | \$\frac{\sqrt{9}}{101}\$ \$\frac{\sqrt{9}}{101}\$ \$\frac{28}{12}\$ \$\frac{1}{12}\$ | \$\frac{\section{5} | GDP 122 1 1 1 1 1 1 1 1 1 1 1 1 1 1 1 1 1 |
| OTALS Batting: (10th in A.L.) LAVER Turnansky ush ush ush ush ush ush ush us | 41 | AVG 272 272 244 254 241 303 229 226 243 301 248 255 249 301 248 255 249 271 206 289 271 204 206 209 | 3.98 198 127 55 54 117 58 34 58 140 140 89 124 4 9 124 9 124 155 164 171 171 171 171 171 171 171 17 | 23 110 32 T AB 463 119 126 410 126 410 255 508 277 532 234 454 454 454 454 454 454 455 456 456 45 | R 777 13 9 48 10 10 16 59 22 26 37 77 9 48 8 2 2 1 1 2 3 3 8 5 5 7 7 9 | 13 IS S H 126 29 32 32 42 42 62 113 13 165 125 122 111 13 18 | TATI: TB 218 218 49 34 141 42 65 79 225 295 288 120 26 142 3 7 7 4 4 296 166 144 25 | 28 30, 6, 6, 2, 12, 12, 13, 14, 14, 14, 14, 14, 14, 14, 14, 14, 14 | 979.2 38 1 1 0 6 0 2 4 4 0 0 1 1 6 0 0 0 2 2 4 0 0 0 0 0 0 0 0 0 0 0 0 0 0 | HR 200 4 4 0.0 6 6 6 3 3 3 3 23 3 23 3 23 3 10 0 0 0 1 1 4 8 8 H | RBI 46 13 8 8 37 16 22 24 26 92 91 1 28 0 0 1 29 91 91 91 91 91 8 | 88 71 17 36 10 11 10 10 10 10 10 10 10 10 10 10 10 | \$0 101 228 112 123 124 125 125 125 125 125 125 125 125 125 125 | 376 SB 1 0 0 0 2 1 0 0 0 0 0 0 0 0 1 1 8 0 0 0 0 1 1 3 0 0 0 0 0 0 0 0 0 0 0 0 0 | GDP 122 1 1 1 1 1 1 1 1 1 1 1 1 1 1 1 1 1 |
| OTALS Batting: (10th in A.L.) LAYER Tunansky ush Juriansky ush Juriansky ush Juriansky ush Juriansky ush Juriansky Juriansk | 41 41 W 0 | AVG 272 272 244 254 241 303 229 226 243 301 248 255 249 301 248 255 249 271 206 289 271 204 206 209 | 3.98 198 198 198 198 197 127 155 144 140 140 140 140 151 151 152 152 162 162 | 23 110 32 T AB 463 463 119 126 410 255 508 277 234 49 99 186 558 237 234 451 306 451 306 451 306 451 306 451 306 451 306 451 306 451 306 451 306 306 306 306 306 306 306 306 306 306 | R 777 13 3 9 9 48 8 657 655 0 0 | H | TATIS TB 218 49 34 141 42 55 95 95 95 96 120 142 142 142 142 255 255 255 259 37 74 74 74 74 74 74 74 75 75 7 | 28 30 30 6 6 6 7 7 7 8 8 25 10 10 10 11 11 1 1 1 1 1 1 1 1 1 1 1 1 | 979.2 CS 38 8 1 1 1 0 0 0 0 0 0 0 0 0 0 0 0 0 0 0 | HR 220 0 0 5 5 5 5 5 0 0 1 148 | RBI 446 464 464 464 464 464 464 464 464 46 | 88 8 8 7 71 71 8 8 7 77 8 8 7 77 8 8 7 77 8 8 7 77 8 7 8 7 | \$\begin{array}{c} \text{SO} & \text{SO} & \text{101} & \text{1} & \text{2} & \text{3} & \text{4} & \text{4} & \text{4} & \text{4} & \text{4} & \text{3} & \text{4} & \text{4} & \text{4} & \text{4} & \text{5} & \text{5} & \text{3} & \text{4} & \text{5} & \text{5} & \text{5} & \text{5} & \text{5} & \text{6} & \text{7} & \text{8} & \text{7} & \text{4} & \text{4} & \text{4} & \text{5} & \text{6} & \text{7} & | 376 SB 1 0 0 0 0 0 0 0 1 1 0 0 0 1 1 3 3 0 0 0 0 | \$000 \$122 \$11 \$11 \$12 \$13 \$16 \$16 \$16 \$17 \$17 \$17 \$17 \$17 \$17 \$17 \$17 \$17 \$17 |
| Batting: (10th in A.L.) LAVER Vinansky Jush Jush Jush Jush Jush Jush Jush Jush | W 0 1 1 3 | AVG 272 244 241 303 303 230 248 230 249 301 248 225 249 225 249 225 249 225 249 225 249 225 249 225 249 225 249 225 249 249 25 25 26 27 27 28 28 29 29 20 20 20 20 20 20 20 20 20 20 20 20 20 | 3.98 1938 6 127 55 54 117 117 117 118 58 84 84 89 145 89 124 4 4 9 71 119 125 25 25 24 162 | 23 110 AB 463 463 119 126 410 127 128 129 129 129 129 129 129 129 129 | R 777. 133 13 13 16 10 20 20 20 20 22 25 26 26 27 27 27 27 28 28 26 27 27 28 28 26 27 27 28 28 28 28 28 28 38 38 38 38 38 38 38 38 38 38 38 38 38 | 13 S S H 126 S S S S S S S S S S S S S S S S S S S | TR 718 218 49 34 141 141 22 55 95 95 120 225 242 142 142 3 7 7 74 296 166 144 14 25 2193 | 28 30 0 0 0 0 0 0 0 0 0 0 0 0 0 0 0 0 0 0 | 979.2 CS 38 38 0.0 0.0 0.0 0.0 0.0 0.0 0.0 0.0 0.0 0. | HR 200 4 4 0 6 6 6 2 2 2 3 3 23 23 2 3 2 3 2 3 10 0 0 0 0 10 10 10 10 10 10 10 10 10 1 | RBI 13 8 13 13 14 15 15 15 15 15 15 15 15 15 15 15 15 15 | 88 89 89 88 89 88 88 88 89 88 89 88 88 8 | \$0 101. 102. 228. 229. 127. 277. 277. 278. 887. 1887. 887. 887. 887. 887. 887. | \$\frac{\sqrt{8}}{\sqrt{8}}\$\$ \$\frac{1}{\sqrt{0}}\$\$ \$\frac{1}{\sqrt | GDP 122 1 1 1 1 1 1 1 1 1 1 1 1 1 1 1 1 1 |
| OTALS Batting: (10th in A.L.) LAVER JUNION STATE ST | W 0 0 1 1 3 0 0 0 | AVG 272 272 244 254 241 303 229 226 243 301 248 255 249 301 248 255 249 271 206 289 271 204 206 209 | 3.98 1938 6 127 55 54 117 117 117 118 58 84 84 89 145 89 124 4 4 9 71 119 125 25 25 24 162 | 23 110 AB 463 119 126 410 127 128 129 129 129 129 129 125 125 125 125 125 126 127 127 128 128 129 129 129 129 129 129 129 129 | R 777 13 3 9 9 48 8 657 655 0 0 | H | TATIS TB 218 49 34 141 42 55 95 95 95 96 120 142 142 142 142 255 255 255 259 37 74 74 74 74 74 74 74 75 75 7 | 28 30 30 30 30 30 30 30 30 30 30 30 30 30 | 979.2 CS 38 8 1 1 1 0 0 0 0 0 0 0 0 0 0 0 0 0 0 0 | HR 2001 HR 4 4 0 0 4 4 3 3 3 2 3 10 0 0 0 0 0 0 0 10 10 10 10 10 10 10 1 | RBI 446 464 464 464 464 464 464 464 464 46 | 88 8 8 7 71 71 8 8 7 77 8 8 7 77 8 8 7 77 8 8 7 77 8 7 8 7 | \$0 101. 102. 228. 229. 127. 277. 277. 278. 887. 1887. 887. 887. 887. 887. 887. | 376 SB 1 0 0 0 0 0 0 0 1 1 0 0 0 1 1 3 3 0 0 0 0 | \$000 \$122 \$12 \$12 \$12 \$13 \$13 \$13 \$14 \$15 \$15 \$15 \$15 \$15 \$15 \$15 \$15 \$15 \$15 |
| OTALS Batting: (10th in A.L.) LAYER Ununansky ussh utera asatino isenreich ngle aedo aedo aedo isentit latcher tricke obnson audner littchell mailey math gga Vard V | W 0 13 13 0 0 0 | AVE 272 244 241 241 241 241 255 249 361 255 249 154 255 249 255 249 255 257 271 200 4 150 255 7 | 3.98 1938 1938 1945 6 6 127 55 54 134 145 145 140 140 152 152 151 152 152 152 152 152 152 153 155 155 155 155 155 155 155 155 155 | 233 110 AB 463 119 126 410 99 99 186 508 255 508 277 532 277 532 277 532 277 532 306 451 306 451 307 451 307 451 451 451 451 451 451 451 451 | R 777 77 13 13 13 13 14 8 10 10 10 10 10 10 10 10 10 10 10 10 10 | 13 S S | TATIS TB 218. 49. 34. 141. 42. 65. 79. 225. 95. 225. 98. 120. 120. 126. 142. 236. 144. 25. 2193. SHO 0 0 0 | 28 TIC 28 30 30 6 6 2 7 2 8 2 8 2 12 10 10 10 11 11 11 11 11 11 11 11 11 11 | 979.2 38 38 1 1 0 0 0 0 0 0 1 1 1 0 0 0 0 0 0 0 0 0 0 0 0 0 | HR 20 20 4 0 0 6 6 2 2 4 4 3 3 2 2 5 5 2 5 0 0 0 1 1 148 H 17 7 46 6 1 19 1 1 1 1 1 1 1 1 1 1 1 1 1 1 1 1 | RBI 466 133 8 13 13 16 16 22 16 16 16 16 16 16 16 16 16 16 16 16 16 | 88 89 99 12 13 | \$\square\$0\$ \$\square\$0\$ \$\left(10)\$ \$\left | 376 SB 0 0 0 0 0 0 0 0 0 0 0 0 0 0 0 0 0 0 | 5000 GDPP 12 1 1 1 1 1 1 1 1 1 1 1 1 1 1 1 1 1 |
| Batting: (10th in A.L.) LAVER IVANA | W 0 1 3 1 3 0 0 0 3 3 3 | AVE 272 244 241 241 241 241 255 249 361 255 249 154 255 249 255 249 255 257 271 200 4 150 255 7 | 3.98 1938 1938 1945 55.55 54 143 58 90 145 84 84 89 140 89 124 4 89 152 29 165 165 25 24 162 ERA 5.27 3.39 3.65 5.32 4.44 4.44 | 233 110 AB 463 119 126 410 99 99 186 508 255 508 277 532 277 532 277 532 277 532 306 451 306 451 307 451 307 451 451 451 451 451 451 451 451 | R R R R R R R R R R R R R R R R R R R | 13 S S | TR 218. 49. 34. 34. 34. 34. 34. 34. 34. 34. 34. 34 | 28 300 300 300 300 33 322 28 SY | 979.2 CS 38 1 1 0 0 0 0 0 0 0 0 0 0 0 0 0 0 0 0 0 | HR 20 4 4 9 9 9 9 9 9 9 9 9 9 9 9 9 9 9 9 9 | RBI 466 133 8 8 8 8 8 8 8 8 4 24 4 5 5 3 5 3 5 3 5 5 5 8 8 8 8 8 8 8 8 8 8 | 88 88 771 88 177 177 356 178 188 179 179 179 179 179 179 179 179 179 179 | \$\frac{\sqrt{9}}{101}\$ \$\frac{28}{122}\$ \$\frac{22}{222}\$ \$\frac{27}{27}\$ \$\fra | 376 SB 1 0 0 0 0 0 0 0 0 0 0 1 1 0 0 0 0 3 3 0 0 0 0 3 3 0 0 0 0 3 3 8 8 0 0 0 0 0 0 0 0 0 0 0 0 0 0 0 0 0 0 | 5000 GDPP 12 1 1 1 1 1 1 1 1 1 1 1 1 1 1 1 1 1 |
| Batting: (10th in A.L.) PLAYER Sunansky Justin Sastino Sistericich Ingle Saedo | W 0 1 13 0 0 0 3 3 4 | AVG 272 272 244 254 241 254 243 303 303 226 249 243 230 249 245 245 245 245 245 245 255 245 245 255 245 255 245 217 217 217 217 217 217 217 217 217 217 | 3.98 1938 1938 6 6 1277 555 541 117 117 117 117 117 119 152 24 162 ERA ERA 5.27 3.99 5.32 4.42 4.48 | 233 110 A8 463 463 119 126 6 6 6 10 10 663 7 7 | R R 777 13 3 9 9 48 10 0 10 10 10 10 10 10 10 10 10 10 10 1 | 13 S S H | TATIS TB 218. 49. 34. 141. 42. 65. 79. 95. 225. 98. 126. 142. 25. 144. 25. 2193. | 22 28 TI(0 28 B 30 6 6 6 7 7 7 8 5 7 8 7 8 7 8 7 8 7 8 7 8 7 8 8 9 9 9 9 1 1 1 1 1 1 1 0 6 6 3 3 3 3 7 7 7 7 7 8 7 8 8 8 9 9 9 9 9 9 9 9 9 9 9 9 9 9 9 9 9 | 979.2 38 38 1 1 1 0 0 6 6 7 7 1 1 1 1 1 1 1 1 1 1 1 1 1 1 1 1 | HR 20 20 3 4 4 5 5 6 5 6 6 6 7 1 1 1 1 1 1 1 1 1 1 1 1 1 1 1 1 | RBI 466 113 8 8 16 22 16 16 16 17 18 18 18 18 18 18 18 18 18 18 18 18 18 | 88 88 99 12 22 22 22 22 22 3 | \$\frac{\sqrt{9}}{101}\$ \$\frac{28}{28}\$ \$\frac{1}{2}\$ \$\frac{2}{2}\$ \$\frac{22}{22}\$ \$\frac{8}{2}\$ \$\frac{1}{2}\$ \$\frac{8}{2}\$ \$\frac{8}{2}\$ \$\frac{1}{2}\$ \$\frac{8}{2}\$ \$\frac{1}{2}\$ \$\frac{8}{2}\$ \$\frac{1}{2}\$ \$\frac{8}{2}\$ \$\frac{1}{2}\$ \$\frac{1}{2}\$ \$\frac{8}{2}\$ \$\frac{1}{2}\$ \$\frac{1} | 376 SB 0 0 0 0 0 0 0 0 0 0 0 0 0 0 0 0 0 0 | \$\frac{\text{GOPP}}{\text{COPP}}\$ |
| OTALS Batting: (10th in A.L.) LAVER UNUARASKY USA USA USA USA USA USA USA USA | W W 0 13 13 0 0 0 0 3 4 0 0 0 0 | AVG 2772 2722 244 254 224 224 225 226 227 228 227 228 227 228 227 228 227 228 227 228 227 228 228 | 3.98 1938 1938 1949 1979 1979 1979 1979 1979 1979 1979 | 233 110 AB 463 310 110 126 410 | R 77 73 73 74 75 75 75 75 75 75 75 | H 126 | TR 218. 49 49 49 49 49 49 49 49 49 49 49 49 49 | 28 | 979.2 38 38 1 1 1 1 1 2 3 3 3 3 3 3 3 3 3 3 4 3 3 4 3 4 3 4 | HR 20 | RBI 466 846 846 846 846 846 846 846 846 846 | 88 88 771 8 8 177 177 366 5 187 187 187 187 187 187 187 187 187 187 | \$\frac{50}{101}\$ \$\frac{1}{101}\$ \$\frac{28}{12}\$ \$\frac{12}{22}\$ \$\frac{22}{22}\$ \$\frac{27}{27}\$ \$\frac{27}{27 | 376 SB 1 0 0 0 0 0 0 0 0 0 0 0 0 0 0 0 0 0 0 0 | 5000 GDPP 121 1 1 1 1 1 1 1 1 1 1 1 1 1 1 1 1 1 1 |
| OTALS Batting: (10th in A.L.) LAYER Unuansky ush utera sastino isenreich ngle aedo aedo aedo aedi itek diblourne fitchell mailey mith gga Vari | W 0 0 0 0 0 0 0 0 0 0 0 0 0 0 0 0 0 0 0 | AVG 2772 2722 244 254 224 224 225 226 227 228 227 228 227 228 227 228 227 228 227 228 227 228 228 | 3.98 1938 1938 6 6 1277 555 54 1177 34 145 58 89 1024 140 99 124 140 152 24 162 ERA 5.29 3.66 9.532 5.32 4.42 4.99 4.99 | 233 110 AB 463 3 119 129 5 508 5544 6 C C C C C C C C C C C C C C C C C | R R 777 13 3 9 9 48 10 0 16 6 5 9 9 9 48 8 2 2 2 66 9 9 9 9 10 10 10 10 10 10 10 10 10 10 10 10 10 | H 126 | TATIS TB 218. 49. 34. 141. 42. 65. 79. 95. 225. 98. 126. 142. 25. 144. 25. 2193. | 28 38 38 38 38 38 38 38 38 38 38 38 38 38 | 979.2 CS 38 38 1 1 1 1 1 2 6 6 0 7 7 4 4 0 0 0 0 0 4 4 1 1 1 1 1 1 1 1 1 1 1 | HR 20 20 3 4 3 3 5 5 5 5 5 6 9 1 1 1 1 5 5 6 5 9 9 9 9 1 7 | RBI 466 113 8 8 16 22 16 16 16 16 16 16 16 16 16 16 16 16 16 | 88 BB 771 8 8 97 97 97 97 97 97 97 97 97 97 97 97 97 | \$\frac{\sqrt{30}}{101}\$ \$\frac{28}{28}\$ \$\frac{1}{2}\$ \$\frac{1}{2}\$ \$\frac{28}{22}\$ \$\frac{22}{22}\$ \$\frac{22}{22}\$ \$\frac{27}{27}\$ \$\frac{74}{74}\$ \$\frac{4}{3}\$ \$\frac{3}{3}\$ \$\frac{3}{3}\$ \$\frac{3}{3}\$ \$\frac{3}{3}\$ \$\frac{3}{3}\$ \$\frac{3}{3}\$ \$\frac{3}{3}\$ \$\frac{1}{3}\$ \$1 | 376 SB 0 0 0 0 0 0 1 1 0 0 0 0 0 0 0 0 0 0 0 | \$\frac{60P}{122}\$ \$\frac{1}{2}\$ \$\frac{1}{2} |
| OTALS Batting: (10th in A.L.) LAVER UNUARANSKY USA USA USA USA USA USA USA USA | W W 0 1 3 1 3 0 0 0 0 3 4 4 0 0 0 1 1 0 1 0 0 0 0 1 1 0 0 0 0 0 | AVG 2772 244 254 303 226 243 230 226 230 249 301 249 255 225 225 225 249 154 266 209 277 1 1 1 2 2 1 1 1 2 2 1 1 1 1 1 2 1 2 | 3.98 1938 6 127 55 54 117 117 34 38 90 90 145 88 140 140 145 89 124 4 4 4 7 11 152 24 162 ERA ERA 24 4 89 3 3.66 3 9.65 5 3.24 4 8 8 8 8 8 8 8 8 8 8 8 8 8 8 8 8 8 8 | 233 110 AB 463 463 119 126 255 508 273 277 277 277 277 277 277 277 | R 77 73 33 9 9 48 8 10 10 10 10 10 10 10 | 13 IS S H 126 29 329 322 39 300 42 42 42 45 62 62 62 62 62 62 62 62 62 62 62 62 62 | TATIS TB 218. 49 49 49 141 141 26 66 76 95 95 95 98 120 26 142 3 7 7 74 296 166 16 114 25 2193 | 28 STIO 28 30. | 979.2 38 31 1 1 1 1 1 1 1 1 1 1 1 1 1 1 1 1 | HR 20. 4 4 9 9 9 9 17 17 1 1021 | RBI 46. 13. 3. 46. 13. 3. 46. 26. 26. 27. 27. 27. 28. 3. 33. 33. 1 1 2. 28. 29. 39. 3. 5. 5. 8. 8. 24. 36. 26. 24. 36. 27. 21. 37. 22. 21. 37. 37. 37. 37. 37. 37. 37. 37. 37. 37 | 88 88 771 8 8 177 17 366 56 17 11 11 11 11 11 11 11 11 11 11 11 11 | \$0 101, 28 5, 12 22 2, 167 79 80 46 46 474 8 8 19 19 19 19 18 80 7 80 19 19 19 19 19 19 19 19 19 19 19 19 19 | 376 SB 1 0 0 0 0 0 0 0 0 0 0 0 0 0 0 0 0 0 0 0 | \$600 \$600 \$600 \$600 \$600 \$600 \$600 \$600 |
| OTALS Batting: (10th in A.L.) LAVER Unuansky ush uttera asstrino isenreich ngle aedo aedo aedt isenreich ficke obnson audner filibourne ditchell malley malley malley malley month gga Yard sashington kellis Viltong Yynegar OTALS Pitching: (14th in A.L.) LAVER rroyo coris asstillo coris asstillo coris | W 0 1 1 3 3 4 4 0 0 0 10 10 0 0 0 | AVG 272 272 244 303 226 243 303 226 243 301 248 225 225 225 225 225 225 225 225 225 22 | 3.98 1938 6 127 55 54 117 134 58 90 145 145 84 149 93 29 124 152 24 162 ERA 5.27 5.32 4.42 4.87 4.97 4.37 4.97 4.37 4.37 4.37 | 233 110 AB 463 463 119 126 6 6 7 7 2 34 454 65 5544 | R 777 133 3 3 3 2 2 6 6 5 9 9 6 5 7 6 5 6 5 9 9 6 5 7 6 6 3 3 3 3 3 2 7 7 7 7 7 7 6 6 3 3 3 2 7 7 7 7 7 7 7 7 7 7 7 7 7 7 7 7 | Name | TATIS TB 218. 49 34. 141. 42. 65 79 55. 95 225 98. 120. 120. 142. 25. 144. 25. 2193 SHO 0 0 0 0 0 0 1 | 22 28 TIO 28 A S S S S S S S S S S S S S S S S S S | 979.2 CS 38 | HR 20 4 4 9 9 9 9 9 9 17 201 5 5 | RBI 466 133 3 3 3 3 3 5 5 8 8 624 R 8 8 24 24 996 5 3 3 3 3 3 3 5 5 8 8 624 12 12 13 3 3 3 3 3 3 3 3 3 3 3 3 3 3 3 | 88 88 771 8 8 771 10 10 10 10 10 10 10 10 10 10 10 10 10 | 101 228 31 31 31 31 32 32 32 33 33 | 376 SB 1 0 0 0 0 1 1 0 0 0 0 1 3 0 0 0 0 | \$\frac{\text{GOPP}}{\text{COPP}}\$ |
| OTALS Batting: (10th in A.L.) LAVER Ununansky ussh Ununansky ussh Under a sastino Isoeneich Ingle aedo aedo aedo aedo isoeneich Ingle aedo aedo isoeneich Ingle aedo aedo isoeneich Ingle aedo aedo isoeneich Ingle aedo isoeneich Ingle aedo isoeneich Ingle Ingl | W W 0 0 0 0 0 0 0 0 0 0 0 0 0 0 0 0 0 0 | AVG 2772 244 254 2303 226 243 230 226 243 230 226 249 301 224 249 255 249 154 206 207 207 217 266 209 271 200 271 271 271 271 271 271 271 271 271 271 | 3.98 1928 6 127 55 54 117 34 38 90 90 9145 84 44 4 4 4 71 115 22 4 1162 ERA 28 118 118 118 118 118 118 118 118 118 | 233 110 AB 463 463 119 126 410 128 128 128 128 128 128 128 128 128 128 | R 77, | 13 IS S H 126. 126. 126. 129. 129. 129. 129. 129. 129. 129. 129 | TATIS TB 218. 49 49 49 141 141 26 66 76 95 95 95 98 120 26 142 3 7 7 74 296 166 16 114 25 2193 | 22 28 30 6 6 7 7 8 25 12 12 12 12 13 11 11 11 11 11 11 11 11 11 11 11 11 | 979.2 38 31 1 1 1 1 1 0 0 0 0 0 1 1 1 1 1 1 1 1 | HR 20 4 4 9 9 9 9 9 17 1 106 5 5 5 9 9 9 1 2 2 2 2 1 3 3 3 3 3 3 3 3 3 3 3 3 3 3 | RBI 46. 13. 3. 46. 13. 3. 46. 26. 5. 26. 27. 27. 28. 3. 33. 3. 1 28. 28. 29. 39. 39. 5. 5. 8. 624 R R 8. 224. 29. 39. 29. 21. 13. 33. 29. 29. 21. 12. 12. 12. 12. 12. 12. 12. 12. 12 | 88 88 771 8 8 177 17 366 565 54 34 3 34 3 34 3 1 1 1 1 7 7 10 10 474 474 474 17 10 10 10 10 10 10 10 10 10 10 10 10 10 | \$\begin{array}{c} \text{SO} \\ \text{101} \\ \text{101} \\ \text{22} \\ \text{22} \\ \text{22} \\ \text{107} \\ \text{27} \\ \text{27} \\ \text{28} \\ \text{33} \\ \text{33} \\ \text{195} \\ \text{29} | 376 SB 1 0 0 0 0 0 0 0 0 0 0 0 0 0 0 0 0 0 0 | \$600 12 1 1 1 1 1 1 1 1 |
| Batting: (10th in A.L.) LAVER Virunansky Sush Sush Sush Sush Sush Sush Sush Sush | W 0 1 1 3 3 4 4 0 0 0 10 10 0 0 0 | AVG 272 272 244 303 226 243 303 226 243 301 248 225 225 225 225 225 225 225 225 225 22 | 3.98 1938 1938 6 127 55 54 117 34 34 35 88 89 124 9 125 127 152 25 145 152 25 24 162 ERA 5.27 5.32 4.42 4.37 4.39 4.39 4.39 4.39 4.39 4.39 4.39 4.39 4.39 4.42 4.21 4.21 | 233 110 AB 463 463 119 126 508 119 126 508 508 508 508 508 60 7 7 7 308 60 60 7 7 408 60 7 7 408 60 60 7 7 408 60 60 7 7 408 60 60 7 7 7 80 80 80 80 80 80 80 80 80 80 80 80 80 | R 777 133 3 3 3 2 2 6 6 5 9 9 6 5 7 6 5 6 5 9 9 6 5 7 6 6 3 3 3 3 3 2 7 7 7 7 7 7 6 6 3 3 3 2 7 7 7 7 7 7 7 7 7 7 7 7 7 7 7 7 | 13 13 15 15 15 15 15 15 | TATIS TB 218. 49 34. 141. 42. 65 79 55. 95 225 98. 120. 120. 142. 25. 144. 25. 2193 SHO 0 0 0 0 0 0 1 | 28 38 38 38 38 38 38 38 38 38 38 38 38 38 | 979.2 38 38 38 0.0 0.0 0.0 0.0 0.0 0.0 0.0 0.0 0.0 0. | HR 20 4 4 3 3 3 5 5 5 2 8 8 5 5 0 0 1 1 4 8 H 17 7 10 5 5 5 5 5 9 9 9 9 17 1 20 1 20 1 20 1 20 1 20 1 20 1 20 1 | RBI 466 133 3 8 8 8 8 8 8 8 8 8 8 8 8 8 24 191 112 112 112 112 112 112 112 112 112 | 88 BB 771 8 975 975 975 975 975 975 975 975 975 975 | 101 228 122 227 | 376 SB 1 0 0 0 0 1 1 0 0 0 0 1 1 0 0 0 0 3 3 0 0 0 0 | \$60P\$ 12.11.1.1.1.1.1.1.1.1.1.1.1.1.1.1.1.1. |
| OTALS Batting: (10th in A.L.) LAVER Virunansky ush ush ush ush ush ush ush us | W 0 0 1 1 3 0 0 0 0 0 0 0 0 0 0 2 2 8 1 1 | AVG 2772 244 254 243 303 249 249 248 225 249 248 225 249 248 225 249 248 225 249 248 225 249 249 248 255 249 249 248 255 249 249 249 256 266 266 277 277 277 277 277 277 277 27 | 3.98 1928 6 127 55 54 117 117 117 118 80 140 145 88 93 29 124 4 4 9 9 152 155 25 24 162 ERA 42 43 43 44 49 87 87 87 87 87 87 87 87 87 87 87 87 87 | 233 110 AB 463 463 119 126 410 127 186 187 187 187 187 187 187 187 187 187 187 | R 777 133 3 9 9 8 16 16 16 16 16 16 16 16 16 16 16 16 16 | 13 S S | TB 218 49 34 141 141 22 55 55 2193 280 0 0 0 0 0 0 0 0 0 0 0 0 0 0 0 0 0 0 | 28 | 979.2 38 31 1 1 1 1 0 0 0 0 0 1 1 1 1 1 1 1 1 1 | HR 20. 4 4 9 9 9 9 9 17 120 120 120 120 120 120 120 120 120 120 | RBI 46. 13. 3. 46. 13. 3. 46. 13. 3. 46. 13. 3. 46. 13. 3. 46. 13. 3. 47. 14. 14. 14. 14. 14. 14. 14. 14. 14. 14 | 88 88 771 8 8 172 173 174 18 18 18 18 18 18 18 18 18 18 18 18 18 | \$\begin{array}{c} \text{SO} \\ \text{101} \\ \text{101} \\ \text{22} \\ \text{22} \\ \text{107} \\ \text{27} \\ \text{28} \\ \text{28} \\ \text{28} \\ \text{28} \\ \text{29} | 376 SB 1 0 0 0 0 0 0 0 0 0 0 0 0 0 0 0 0 0 0 0 | \$00 122 1.1 |
| OTALS Batting: (10th in A.L.) LAVER Ununansky ush ush utera astrino iseereich note ased ased ased ased ased ased ithek tirbek ohnson audiner dilibourne | W 0 0 1 1 1 1 1 1 1 1 1 1 1 1 1 1 1 1 1 | AVG 2772 244 254 243 303 249 249 248 248 249 248 249 248 249 248 249 248 249 255 249 249 248 249 249 255 249 249 249 255 249 249 249 249 256 266 266 277 277 277 277 277 277 277 27 | 3.98 1928 6 127 55 54 117 117 117 117 118 58 80 145 89 93 29 119 119 152 25 119 152 24 46 62 ERA 87 88 88 88 98 88 88 88 88 88 88 88 88 88 | 233 110 AB 463 463 119 126 410 127 186 187 187 187 187 187 187 187 187 187 187 | R 77 73 3 9 9 9 9 9 9 9 9 | 13 13 15 15 15 15 15 15 | TATIS TB 218 49 34 141 42 95 95 95 95 95 120 225 142 142 142 142 25 2193 SH0 0 0 0 0 0 0 0 0 0 0 0 0 1 | 28 30 6 6 2 1 2 2 1 2 2 1 2 2 1 2 2 1 2 2 1 2 2 1 2 2 1 2 2 2 1 2 | 979.2 38 38 38 0.0 0.0 0.0 0.0 0.0 0.0 0.0 0.0 0.0 0. | HR 20 4 4 3 3 3 5 5 5 2 8 8 5 5 0 0 1 1 4 8 H 17 7 10 5 5 5 5 5 9 9 9 9 17 1 20 1 20 1 20 1 20 1 20 1 20 1 20 1 | RBI 46. 13. 8 8. 37. 1 8. 26. 26. 27. 1 1 2 1 2 2 2 2 2 3 3 3 3 3 3 5 5 8 6 2 4 2 4 2 4 2 4 2 2 4 2 2 5 3 3 3 3 3 5 5 8 6 2 4 7 1 1 1 1 2 1 2 2 2 2 2 2 2 2 2 2 2 3 3 3 3 | 88 88 771 8 8 172 173 173 184 174 174 175 175 175 175 175 175 175 175 175 175 | 101 228 122 227 | 376 SB 1 0 0 0 0 1 1 0 0 0 0 1 1 0 0 0 0 3 3 0 0 0 0 | \$00 12 12 1 1 1 1 1 1 1 |
| FOTALS | W 0 0 1 1 3 0 0 0 0 0 0 0 0 0 0 0 0 0 0 0 | AVG 2772 244 254 243 303 249 249 248 225 249 248 225 249 248 225 249 248 225 249 248 225 249 249 248 255 249 249 248 255 249 249 249 256 266 266 277 277 277 277 277 277 277 27 | 3.98 1938 1938 6 127 55 54 117 34 34 35 88 89 124 9 125 127 152 25 145 152 25 24 162 ERA 5.27 5.32 4.42 4.37 4.39 4.39 4.39 4.39 4.39 4.39 4.39 4.39 4.39 4.42 4.21 4.21 | 233 110 AB 463 463 119 126 410 129 128 508 508 508 508 508 508 608 7 7 7 88 808 608 7 7 88 808 608 7 7 88 808 608 7 7 88 808 808 808 808 808 808 808 80 | R 777 133 3 9 9 8 16 16 16 16 16 16 16 16 16 16 16 16 16 | 13 S S | TB 218 49 34 141 141 22 55 55 2193 280 0 0 0 0 0 0 0 0 0 0 0 0 0 0 0 0 0 0 | 28 | 979.2 38 38 38 39 00 00 00 00 00 00 00 00 00 00 00 00 00 | HR 20 4 4 3 3 3 5 5 5 2 8 8 5 6 1 1 48 H 17 106 5 5 5 5 5 5 5 5 6 0 1 1 1 2 2 6 6 6 6 6 6 6 6 6 6 6 6 6 6 6 | RBI 466 133 3 8 8 8 8 8 8 8 8 8 8 8 8 8 24 191 112 112 112 112 112 112 112 112 112 | 88 BB 771 8 8 775 10 10 10 10 10 10 10 10 10 10 10 10 10 | 101 228 32 22 22 22 23 24 3 3 3 3 3 3 3 3 3 | 376 SB 1 0 0 0 0 1 1 0 0 0 0 1 1 0 0 0 0 3 3 0 0 3 8 8 0 0 0 3 8 8 1 1 1 1 1 1 1 1 2 2 2 3 3 3 3 3 3 3 3 5 5 5 1 5 1 5 1 5 1 5 1 | 500 60P 12 1 1 1 1 1 1 1 1 1 2 3 3 6 6 6 6 6 7 7 7 7 7 7 6 6 6 6 6 6 6 6 6 6 6 6 6 |

| | | 198 | 83 T' | W I N | 2 2 | ATI | STI | :5 | | | | | | |
|--|--|---|--|--|---|---|---|--|--|--|---|--|--|---|
| Batting: (11th in A.L.) | | | | | | | | | | | | | | |
| PLAYER | AVG | G | AB | R | Н | TB | 2B | 3B | HR | RBI | BB | SO | SB | GDP |
| Brown | .272 | 91 | 309 | 40 | 84 123 | 94 241 | 6 | 2 | 0 | 22 | 10 | 28 | 3 | 9 |
| Brunansky Bush | .227 .249 | 151 124 | 542 373 | 70 43 | 123 | 156 | 24 24 | 5 | 28 11 | 82 56 | 61 34 | 95 51 | Z | 13 |
| Castino | .277 | 142 | 563 | 83 | 156 | 227 | 30 | 4 | 11 | 57 | 62 | 54 | 4 | 11 |
| Eisenreich | .286 .305 | 2 120 | 374 | 1 46 | 2 114 | 3 168 | 1 | 0 | 0 | 0 43 | 1 | 39 | 0 | (|
| Engle Faedo | .277 | 120 51 | 173 | 16 | 114 | 100 | 44 | | _i | 18 | 28 4 | 39 | ' | 13 4 |
| Gaetti | .245 | 157 | 584 | 81 | 143 | 242 | 30 | 3 | 21 | 78 | 54 | 121 | 7 | 18 |
| Gagne | | 10 | 27 | 50 | 3 | 4 | 1 | 0 | 0 | 3 | . 0 | 6 | 0 | 12 |
| Hatcher Hrbek | .317 | 106 141 | 375 515 | 75 | 119 153 | 167 252 | 15 41 | <u>5</u> | 9 16 | 47 84 | 14 57 | 19 71 | Z | 12 |
| Jimenez | .174 | 36 | 86 | 5 13 | 15 | 22 | 7 | ĭ | | 9 | 4 | 11 | | 0 |
| Kuntz | .190 | 31 | 100 | 13 | 19 | 31 | 3 | 0 | 3 | 5 | 12 | 28 | 0 | 4 |
| Launder Mitchell | .185 .230 | 62 59 | 168 152 | 20 26 | 31 35 | 58 46 | 9 | 0 | 6 | 18 15 | 15 28 | 49 21 | 0 | |
| Schrom | | | 132 | 20 | | | 0 | | | 0 | | | | |
| Smith | .224 | 59 21 | 152 | 11 | 34 | 39 | 5 | 0 | 0 | 8 | 10 | 12 | 1 | 4 |
| Teufel | .308 | 21 35 | 78 | 11 | 24 | 42 19 | 7 | 1 | 3 | 6 5 | 2 | 8 | 0 | 1 6 24 |
| Ullger Ward | .190 .278 | 157 | 79 623 | 8 76 | 15 173 | 274 | 34 | 5 | 0 19 | 3 | 5 44 | 21 98 | 8 | |
| Washington | .246 | 99 | 317 | 28 | 78 | 103 | 7 | 3 | | 26 | 22 | 50 | 10 | |
| Wilson | .250 | 5 | 4 | 4 | 1 | 2 | 1 | 0 | 4 0 | 1 | 0 | 0 | 0 | |
| TOTALS | .261 | 162 | 5601 | 709 | 1463 | 2248 | 280 | 41 | 141 | 671 | 467 | 802 | 44 | 150 |
| Pitching: (14th in A.L.) | | | | | | | | | | | | | | |
| PLAYER | W L | ERA | G | GS | CG | SHO | SV | IP | н | R | ER | HR | ВВ | SO |
| Castillo | 8 12 | 4.77 | 27 | 25 | 3 | 0 | 0 | 158.1 | 170 | 91 | 84 | 17 | 65 | 90 |
| Davis | 5 8 | 3.34 | 66 | 0 | 0 | 0 | 30 | 89.0 | 89 | 34 | 33 | 6 | 33 29 | 84 |
| Filson | 4 1 5 8 | 3.40 8.18 | 26 | 8 | 0 | 0 | 1 | 90.0 80.1 | 87 110 | 34 75 | 34 | 9 11 | 29 38 | 49 40 |
| Havens Lewis | 58 | 6.50 | 16 6 | 14 | 1 | 0 | 0 | 18.0 | 110 24 | 13 | 73 13 | 11 | 7 | 4U |
| Lysander | 5 12 | 3.38 | 61 | 4 | ĭ | ì | 3 | 125.0 | 24 132 | 63 | 47 | 8 | 43 | |
| O'Connor | 2 3 | 5.86 | 27 | 8 | 0 | 0 | 0 | 83.0 | 107 | 59 | 54 | 13 | 36 | 56 |
| Oelkers Pettibone | 0 5 0 4 | 8.65 5.33 | 10 | 8 | 0 | 0 | 0 | 34.1 27.0 | <u>56</u> | 34 16 | 33 16 | / | 17 | 13 10 |
| Schrom | 15 8 | 3.71 | 33 | 28 | 6 | i | | 196.1 | 196 | 92 | 81 | 14 | 80 | 80 |
| Viola | 7 15 | 5.49 | 35 | 34 | 4 | 0 | 0 | 210.0 | 242 | 141 | 128 | 34 | 92 | 127 |
| | | 4.12 | 23 | 0 | 0 | 0 | 2 2 | 59.0 73.2 | 52 70 | 31 | 27 34 | 4 6 | 20 44 | 21 44 |
| Walters | | | CO. | | | | | 13.2 | | | | | 44 | |
| Whitehouse | 7 1 | 4.15 | 60 | 29 | 0 | 0 | <u>+</u> | 193.1 | 196 | 105 | 89 | | 68 | 68 |
| Walters Whitehouse Williams TOTALS | 7 1 11 14 70 92 | | 60 36 162 | 0 29 | | 1 5 | 39 | 193.1 1437.1 | 196 1559 | 105 822 | 89 745 | 21 163 | 68 580 | 68 748 |
| Whitehouse Williams | | 4.15 4.14 4.66 | 60 36 162 | 29 | 20 | 1 5 | 1 39 | 193.1 1437.1 | 196 | 105 | 89 | 21 | | |
| Whitehouse Williams TOTALS | | 4.15 4.14 | 60 36 162 | 0 29 | 20 | 1 | 1 39 | 193.1 1437.1 | 196 | 105 | 89 | 21 | | 68 748 |
| Whitehouse Williams TOTALS Batting: (7th in A.L.) | 70 92 | 4.15 4.14 4.66 | 60 36 162 84 T | 29 | 20 IS S | 1 5 FATI : | 39 STIC | 193.1 1437.1 | 196 1559 | 105 822 | 89 745 | 21 163 | 580 | 748 |
| Whitehouse Williams TOTALS Batting: (7th in A.L.) PLAYER | 70 92 | 4.15 4.14 4.66 198 | 60 36 162 34 T | 29 WIN | 20 IS S' | TATI: | 1 39 STI (| 193.1 1437.1 3B | 196 1559 HR | 105 822 RBI | 89 745 BB | 21 163 S0 | 580 SB | 748 GDP |
| Whitehouse Williams TOTALS Batting: (7th in A.L.) PLAYER Brown | 70 92 AVG .273 | 4.15 4.14 4.66 198 6 95 | 60 36 162 34 T AB 260 | 29 WIN R 36 | 20 S S S S S S S S S S S S S S S S S S S | 1 5 FATI: | 1 39 STIC 2B 9 | 193.1 1437.1 2S 3B 3 | 196 1559 HR | 105 822 RBI 19 | 89 745 BB 14 | 21 163 SO 16 | 580 | 748 GDP |
| Whitehouse Williams TOTALS Batting: (7th in A.L.) PLAYER | 70 92 AVG 273 254 222 | 4.15 4.14 4.66 198 6 95 155 113 | 60 36 162 34 T | 29 WIN R 36 75 46 | 4 20 IS S ¹ H 71 144 69 | 1 5 FATI : ************************************ | 1 39 STI (| 193.1 1437.1 3B | 196 1559 HR 1 32 | 105 822 RBI 19 85 43 | 89 745 BB 14 57 31 | 21 163 S0 16 94 60 | \$B 4 4 1 | 748 GDP 5 15 |
| Whitehouse Williams TOTALS Batting: (7th in A.L.) PLAYER Torown Urunansky Bush Castino | 70 92 AVG 273 254 222 444 | 4.15 4.14 4.66 198 6 95 155 113 8 | 60 36 162 34 T AB 260 567 311 27 | 29 WIN R 36 75 46 5 | 4 20 S S S S S S S S S S S S S S S S S S S | 1 5 TATI: TB 89 261 121 13 | 1 39 STIC 2B 9 21 | 193.1 1437.1 2S 3B 3 | 196 1559 HR 1 | RBI 19 85 43 3 | 89 745 BB 14 57 | 21 163 S0 16 94 60 2 | \$B 4 1 1 0 | 748 GDP 5 15 |
| Whitehouse Williams OTALS Batting: (7th in A.L.) PLAYER Brown Brown Brunansky Bush Castino Joaniel | 70 92 AVG 273 254 222 444 250 | 4.15 4.14 4.66 198 6 95 155 113 8 33 | 60 36 162 34 T AB 260 567 311 27 48 | 29 WIN R 36 75 46 | 4 20 IS S ¹ H 71 144 69 | 1 5 TATIS ************************************ | 1 39 STIC 2B 9 21 | 193.1 1437.1 2S 3B 3 | 196 1559 HR 1 32 | RBI 19 85 43 3 5 | 89 745 BB 14 57 31 | 21 163 80 16 94 60 2 | \$B 4 4 1 | 748 GDP 5 |
| Whitehouse Williams TOTALS Batting: (7th in A.L.) PLAYER Brown Brown Brownsky Bush Jastino Javid | 70 92 AVG 273 254 222 444 250 219 | 4.15 4.14 4.66 198 6 95 155 113 8 8 3 12 | 60 36 162 3.4 T AB 260 567 311 27 48 32 | 29 R 36 75 46 5 1 | 4 20 S S S S S S S S S S S S S S S S S S S | 1 5 TATIS ************************************ | 1 39 STIC 2B 9 21 17 1 1 2 | 193.1 1437.1 2S 3B 3 | 196 1559 HR 1 32 | RBI 19 85 43 3 5 3 3 | 89 745 BB 14 57 31 5 7 | 21 163 80 16, 94 60 2 11, 4 | \$B 4 1 1 0 | 748 GDP 5 15 1 2 2 1 |
| Whitehouse Williams TOTALS Batting: (7th in A.L.) PLAYER Brown Brunansky Brun Jestino Joavid Jissenreich Engle Faedo | 70 92 AVG 2.73 2.54 2.22 4.44 2.250 2.19 2.66 2.50 2.50 | 4.15 4.14 4.66 198 6 95 155 113 8 8 33 32 12 109 16 | 60 36 162 B4 T AB 260 567 311 27 48 32 391 52 | R 36 75 46 5 1 1 56 6 6 | 4 20 8 ST 144 69 12 12 12 7 104 13 | 1 5 TB 89 261 121 13 17 7 8 138 17 | 1 39 STIC 2B 9 21 17 1 1 2 20 1 | 193.1 1437.1 2S 3B 3 | 196 1559 HR 1 32 | RBI 19 85 43 3 3 38 6 | 89 745 8B 14 57 31 5 7 2 26 4 | \$0 163 163 16 94 60 2 11 4 4 22 3 | \$B 4 4 1 0 0 | 748 GDP 5 15 1 2 2 2 1 18 |
| Whitehouse Williams DTALS Batting: (7th in A.L.) PLAYER Brown Brown Brown Brown Bound Bush Castino David Lisenreich Engle aedo Gaetti | 70 92 AVG 273 254 222 4444 250 219 266 250 262 | 4.15 4.14 4.66 198 95 155 113 8 8 12 109 162 | 60 36 162 84 T AB 260 567 311 27 48 32 391 52 588 | 29 R 36 75 46 5 1 56 6 55 | 4 20 8 ST 144 69 12 12 7 104 13 154 | 1 5 TB 89 261 131 17 8 138 17 206 | 1 39 STIC 2B 9 21 17 1 1 2 20 1 29 | 193.1 1437.1 2S 3B 3 | 196 1559 HR 1 32 1 0 0 1 0 4 1 5 | RBI 19 85 43 3 5 5 3 38 6 6 65 | 89 745 8B 14 57 31 5 7 2 2 4 44 | 21 163 50 16 94 60 2 11 4 4 22 22 3 81 | \$80 \$8 4 4 1 0 0 2 2 0 0 0 | 748 GDP 5 15 2 2 1 18 18 19 |
| Whitehouse Williams TOTALS Batting: (7th in A.L.) PLAYER Bruwn Brunansky Br | 70 92 AVG 273, 254 262 444 250 219 266 250 262 260 200 | 4,15 4,14 4,66 198 95 155 155 153 33 33 16 16 162 2 | 60 36 162 B4 T AB 260 567 311 27 48 32 391 52 588 1 | 29 R 36 75 46 5 1 56 6 55 0 | 4 20 8 S S H 71 144 69 12 12 12 7 104 13 154 | TB 89 261 121 13 17 8 138 138 17 206 0 | 2B 9 21 17 17 2 1 20 20 29 | 193.1 1437.1 2S 3B 3 | 196 1559 HR 1 32 11 0 0 1 0 4 1 1 5 5 5 5 0 | RBI 19 85 43 3 5 3 38 6 65 0 | 89 745 8B 14 57 31 5 7 2 26 4 | \$0 163 \$0 16 94 60 2 11 14 4 22 3 81 0 | \$\frac{\sqrt{80}}{4} \\ \frac{4}{1} \\ \frac{0}{2} \\ \frac{0}{11} \\ \frac{0}{0} \\ \frac{1}{11} \\ \frac{0}{0} \\ \frac{1}{0} \\ \frac{1}{0 | 748 GDP 55 15 22 21 18 18 19 10 |
| Whitehouse Williams DTALS Batting: (7th in A.L.) PLAYER Brown Brown Brown Brown Bound Bush Castino David Lisenreich Engle aedo Gaetti | 70 92 AVG 273 254 222 4444 250 219 266 250 262 | 4.15 4.14 4.66 198 95 155 113 8 8 12 109 162 | 60 36 162 84 T AB 260 567 311 27 48 32 391 52 588 | R 36 75 46 5 1 56 6 55 | 4 20 8 ST 144 69 12 12 7 104 13 154 | 1 5 TB 89 261 121 13 17 8 138 138 138 0 0 5 5 234 | 1 39 STIC 2B 9 21 17 1 1 2 20 1 29 | 193.1 1437.1 2S 3B 3 | 196 1559 HR 1 32 11 0 1 1 0 4 4 1 5 0 0 | RBI 19 85 43 3 5 5 3 38 6 6 65 | 89 745 8B 14 57 31 5 7 2 2 4 44 | 21 163 50 16 94 60 2 11 4 4 22 22 3 81 | \$80 \$8 4 4 1 0 0 2 2 0 0 0 | 748 GDP 55 15 2 2 2 18 18 9 0 0 17 |
| Whitehouse Williams Batting: (7th in A.L.) PLAYER Frown Grown Grunansky Bush Castino David Isserreich Engle aedo Jacetti Sagne Hart Hart Hart | 70 92 NV6 273 254 222 444 250 219 266 250 273 307 311 | 4 15 4 14 4 66 198 6 95 155 113 8 33 12 109 16 16 2 2 13 152 149 | 60 36 162 84 T AB 260 567 311 27 48 32 39 52 58 1 1 29 559 | 29 R 36 75 46 5 1 6 6 55 6 6 6 80 | 4 20 8 ST 71 144, 69 12, 7 7 104 13 154, 0 5, 174 | TB 89 261 13 17 206 6 6 6 6 6 6 6 6 6 6 6 6 6 6 6 6 6 6 | 1 39 2B 9 21 17 1 1 2 2 1 2 2 1 2 2 3 3 3 3 3 3 3 | 193.1 1437.1 2S 3B 3 | 196 1559 HR 1 32 11 0 0 4 4 1 1 5 0 0 | RBI 19 85 3 3 3 6 65 0 0 5 69 107 | 89 745 BB 14 57 31 57 7 2 26 4 44 44 0 1 1 37 65 | 21 163 S0 16 94 60 2 21 11 4 22 3 81 0 2 2 3 4 87 | \$\frac{\sqrt{SB}}{4} & 4 & 4 & \\ \ \ \ \ \ \ \ \ \ \ \ \ \ | 748 GDP 55 15 2 2 2 18 18 9 0 0 17 17 |
| Whitehouse Williams TOTALS Batting: (7th in A.L.) PLAYER Brown Brunansky Bush Castino David Sisonerisch Ingle Taedo Gaetti Jagne Hart Hart Hart Haltacher | 70 92 AVE 273, 254, 252, 444, 250, 266, 260, 277, 301, 301, 201, 201, 201, 201, 201, 201, 201, 2 | 415 4.14 4.66 198 6 95 155 113 8 8 33 12 109 162 2 13 152 149 108 | 60 36 162 B4 T AB 260 567 311 27 48 32 391 52 588 1 1 29 576 559 298 | 29 R 36 75 46 5 5 1 6 6 6 55 0 0 80 28 | H 71 144 69 12 12 12 12 12 104 13 154 0 5 174 174 | TB 89 261 13 17 206 6 6 6 6 6 6 6 6 6 6 6 6 6 6 6 6 6 6 | 1 39 2B 9 21 17 2 1 20 0 0 0 35 31 11 | 193.1 1437.1 2S 3B 3 | 196 1559 HR 1 32 11 0 0 4 4 1 1 5 0 0 | RBI 19 85 3 3 38 65 0 5 5 69 107 19 | 89 745 88 14 57 31 5 2 26 4 4 4 0 1 37 65 15 | 21 163 50 16 94 60 2 2 21 11 4 2 2 2 3 3 81 0 2 3 4 3 4 3 4 3 4 3 3 4 3 3 3 3 3 3 3 3 | \$80 \$88 4 4 1 0 0 0 0 11 0 0 0 11 0 0 0 11 0 0 0 0 | 748 GDP .5 .15 .1 .1 .1 .1 .0 .0 .1 .7 .7 |
| Whitehouse Williams Batting: (7th in A.L.) PLAYER Frown Grown Grunansky Bush Castino David Isserreich Engle aedo Jacetti Sagne Hart Hart Hart | 70 92 NV6 273 254 222 444 250 219 266 250 273 307 311 | 4 15 4 14 4 66 198 6 95 155 113 8 33 12 109 16 16 2 2 13 152 149 | 60 36 162 84 T AB 260 567 311 27 48 32 39 52 58 1 1 29 559 | 29 R 36 75 46 5 1 6 6 55 6 6 6 80 | 4 20 8 ST 71 144, 69 12, 7 7 104 13 154, 0 5, 174 | 1 5 TB 89 261 121 13 17 8 138 138 138 0 0 5 5 234 | 1 39 STIC 2B 9 17 17 2 20 1 29 0 0 35 31 11 16 | 193.1 1437.1 2S 3B 3 | 196 1559 HR 1 32 11 0 0 4 4 1 5 0 0 0 2 7 7 | RBI 19 85 3 3 3 6 65 0 0 5 69 107 | 89 745 8B 14. 57 31. 7 2 2. 44. 44. 0. 1. 37. 655. 15. | 21 163 S0 16 94 60 2 21 11 4 22 3 81 0 2 2 3 4 87 | \$\frac{\sqrt{SB}}{4} & 4 & 4 & \\ \ \ \ \ \ \ \ \ \ \ \ \ \ | 748 GDP 55 15 12 2 2 2 1 1 1 1 1 1 1 7 7 7 7 4 4 5 5 |
| Whitehouse Williams TOTALS Batting: (7th in A.L.) PLAYER Brown Brunansky Bush David Sisenreich Ingle Saetti Gagne Segne Hatcher Hirbek Immenez Laudner Weier Weier | 70 92 AVE 273 274 264 275 444 250 219 266 250 262 302 301 201 201 201 203 228 | 4.15 4.14 4.66 95 95 155 133 33 12 109 16 16 2 2 13 152 149 108 87 5 5 9 | 60 36 162 B4 T AB 260 567 311 27 48 32 391 52 588 1 29 576 559 298 262 27 28 29 29 29 20 20 20 20 20 20 20 20 20 20 | 29 R 36 75 46 5 5 1 56 6 6 61 80 28 31 18 63 | H 71 144 69 12 12 12 13 154 0 0 174 174 60 0 174 174 60 0 0 0 0 174 | 1 5 TB 89 261 121 13 17 206 0 5 234 292 73 102 457 187 | 1 39 2B 9 21 17 2 1 20 0 0 0 35 31 11 | 193.1 1437.1 2S 3B 3 | 196 1559 HR 1 1 2 32 31 11 0 0 4 4 1 1 5 0 0 0 5 5 27 0 0 0 0 0 0 | 105 822 RBI 19 85 43 3 3 3 6 65 0 5 5 107 19 35 107 | 89 745 8BB 14 57, 31 5 2 26 4 4 44 0 0 1 1 37, 65 15 18 8 | 21 163 50 16 94 60 2 111 4 4 2 22 22 22 22 3 81 0 2 3 4 7 8 9 4 7 8 9 9 8 9 9 8 9 9 9 9 9 9 9 9 9 9 9 9 | \$80 \$88 4 1 0 0 0 0 0 0 0 0 0 0 0 0 0 0 0 0 0 0 | \$\frac{\text{GOP}}{5}\$ \$\frac{5}{15}\$ \$\frac{1}{1}\$ \$\frac{1}{2}\$ \$\frac{2}{2}\$ \$\frac{2}{1}\$ \$\frac{1}{1}\$ \$\frac{1}{1}\$ \$\frac{1}{2}\$ \$\frac |
| Whitehouse Williams TOTALS Batting: (7th in A.L.) PLAYER Brunansky Bush Castino David Cisenreich Engle Saerto Saerto Saerto Saerto Hart Hart Harther Hirbek Illimenez Audrer Weier Purkett | 70 92 AVE 273 254 222 444 2520 209 269 260 260 260 301 301 201 201 206 238 296 007 979 | 4.15 4.14 4.66 198 95 95 155 153 113 8 8 33 33 12 109 162 2 2 13 152 108 154 149 108 108 108 108 108 108 108 108 108 108 | 60 36 162 B 4 T AB 260 567 311 27 48 32 391 52 588 11 12 12 13 14 14 15 16 16 16 16 16 16 16 16 16 16 | 29 R 36 | # 71 144 174 104 104 104 104 104 104 104 104 104 10 | TB 89 261 121 17 8 8 138 138 266 264 292 73 102 45 187 4 | 1 39 STIC 2B 9 21 17 1 2 20 0 0 0 0 35 31 11 18 | 193.1 1437.1 2S 3B 3 | 196 1559 HR 1 1 32 11 0 0 4 15 5 0 0 7 0 0 0 0 0 0 0 0 0 0 0 0 0 0 | RBI 19 85 43 3 5 65 65 69 107 19 35 13 | 89 745 88 14 57 31 31 2 2 2 26 4 4 4 4 0 1 1 65 1 5 1 6 5 6 6 6 6 6 6 6 6 6 6 6 | 21 163 50 16 94 60 2 2 11 4 22 22 3 3 81 87 34 87 34 87 99 69 99 99 99 99 99 99 99 99 99 99 99 | \$80 \$8 4 4 1 0 0 0 0 0 1 1 0 0 0 0 0 0 0 0 0 0 0 0 0 | GDP 55 155 11 22 22 21 18 18 17 17 77 44 45 55 11 10 10 10 10 10 10 10 10 10 10 10 10 |
| Whitehouse Williams TOTALS Batting: (7th in A.L.) PLAYER Brown Brunansky Ush Castino David Sisenreich Engle Saedt Sagne Hart Hart Hatcher Hirbek Immenez Laudner Weier | 70 92 AVE 273, 254 264 264 279 266 260 279 266 262 260 279 279 279 280 279 280 290 290 200 200 200 200 200 200 200 20 | 4.15 4.14 4.66 198 95 155 155 113 8 8 3 109 16 16 16 2 2 13 152 149 108 108 109 108 109 119 128 128 148 148 148 148 148 148 148 148 148 14 | 60 36 162 B 4 T AB 260 567 311 27 48 32 391 52 52 588 1 29 576 559 298 262 27 48 27 48 28 29 29 29 29 29 29 29 29 29 29 | 29 R 36 75 56 6 6 6 0 0 80 28 31 18 63 1 3 | # 71 144 174 104 104 104 104 104 104 104 104 104 10 | TB 89 261 121 121 13 17 8 89 126 1 13 17 8 18 13 8 13 8 13 8 13 8 13 8 1 | 1 39 2B 9 21, 17 1, 20 1, 20 20 35 35 31, 11, 16, 8 8 12, 3 | 193.1 1437.1 2S 3B 3 | 196 1559 HR 1 0 0 1559 0 0 0 0 0 0 0 0 0 0 0 0 0 | 105 822 RBI 19 85 43 3 3 3 6 65 0 5 5 107 19 35 107 | 89 745 BB 14 57, 31 5, 7 7, 2 2, 26 4, 44 40, 37 65, 15 18, 65 6, 65 16, 66 4, 2 | 21 163 50 16 94 60 2 111 4 4 2 22 22 22 22 3 81 0 2 3 4 7 8 9 4 7 8 9 9 8 9 9 8 9 9 9 9 9 9 9 9 9 9 9 9 | \$80 \$8 4 4 1 0 0 0 0 0 0 0 0 0 1 1 0 0 0 0 0 0 0 0 0 0 0 0 0 | 748 GDP 55 15 12 22 22 22 23 11 18 17 17 17 17 17 17 17 17 17 17 |
| Whitehouse Williams TOTALS Batting: (7th in A.L.) PLAYER Brunansky Bush Castino David Cisenreich Engle Saerto Saerto Saerto Saerto Hart Hart Harther Hirbek Illimenez Audrer Weier Purkett | 70 92 AVG 273. 254. 252. 444. 250. 219. 266. 262. 300. 312. 301. 201. 201. 301. 301. 301. 301. 301. 301. 301. 3 | 4.15 4.14 4.66 198 95. 155. 113. 8. 8. 109. 16. 16. 162. 13. 13. 152. 149. 108. 87. 599. 128. 887. 128. 128. 128. 128. 128. 128. 128. 128 | 60 36 162 B 4 T AB 260 311 32 48 391 52 58 58 58 576 559 298 268 21 391 391 52 58 58 58 58 58 58 58 58 58 58 | 29 WIN R 36 75 5 5 1 56 66 65 61 80 28 81 88 63 3 1 1 8 7 7 7 7 7 7 7 7 7 7 7 7 7 7 7 7 7 | # 20 S S S S S S S S S S | TB 89 261 13 17 8 138 17 206 0 5 5 234 293 45 187 4 6 6 7 7 227 | 1 39 STIO 2B 9 9 211 17 17 20 0 0 0 0 0 35 31 11 16 8 8 12 12 3 0 0 0 0 0 0 0 0 0 0 0 0 0 0 0 0 0 0 | 193.1 1437.1 2S 3B 30 0 0 0 0 0 0 0 0 0 0 0 0 0 0 0 0 0 | 196 1559 HR 1 32 11 0 4 4 1 5 0 0 0 0 0 0 0 0 14 | RBI 19 85 3 3 3 6 65 69 107 19 19 3 3 4 4 1 1 1 61 61 | 89 745 8BB 14 57, 31 5 2 26 4 4 44 0 0 1 1 37, 65 15 18 8 | 21 163 50 16 94 60 2 2 3 81 11 4 22 3 87 87 87 87 94 60 60 60 60 60 60 60 60 60 60 60 60 60 | \$80 \$8 4 4 1 0 0 0 0 0 1 1 0 0 0 0 0 0 0 0 0 0 0 0 0 | 748 GDP 55 155 22 22 1 1 9 0 0 0 17 7 7 4 4 5 1 1 1 1 1 1 1 1 1 1 1 1 1 |
| Whitehouse Williams TOTALS Batting: (7th in A.L.) PLAYER Frown Grown Groundsky Bush Castino David Liseureich Engle aedo Aberti Jearti Hart Har | 70 92 AVG 273 254 222 444 2520 219 266 250 262 203 302 302 301 201 206 238 238 226 0079 143 221 262 2294 | 4,15,414,414,4166 198 95 155 113 8 8 12 109 162 2 13 162 2 13 162 108 8 8 8 8 8 12 109 164 165 165 17 186 187 188 | 60 36 162 B 4 T AB 260 567 311 27 48 32 391 52 588 11 29 57 588 29 57 588 11 29 57 38 29 29 29 29 29 29 29 29 29 29 | 29 R 36 55 1 56 6 55 0 0 80 28 31 1 3 2 76 76 25 | # 20 S S S S S S S S S S | 1 5 TB 89 266 1 13 13 17 206 206 234 292 73 102 45 102 45 27 27 88 | 1 39 28 9 9 17 17 17 17 17 17 17 17 17 17 17 17 17 | 193.1 1437.1 2S 3B 3B 3 0 0 0 0 0 0 0 0 0 0 0 0 0 0 0 0 | 196 1559 HR 1 32 11 0 0 4 4 1 5 5 5 7 7 0 0 0 0 0 10 0 0 14 3 | RBI 19 85 43 3 3 8 6 65 65 107 107 19 35 3 3 4 4 1 1 6 61 61 61 61 61 61 23 23 | 89 745 88 14 57 31 5 7 26 4 4 4 4 4 1 1 1 1 1 1 1 1 1 1 1 1 1 1 | 21 163 50 16 94 60 2 2 11 1 4 2 22 3 3 81 87 87 87 99 99 99 99 99 99 99 99 99 99 99 99 99 | \$80 \$8 4 4 1 0 0 0 0 0 0 0 0 0 0 0 0 0 | 748 GDP 55 155 122 22 22 23 188 18 19 9 0 0 0 0 17 7 7 7 4 4 5 5 5 6 6 6 7 7 8 9 9 9 10 10 10 10 10 10 10 10 10 10 |
| Whitehouse Williams TOTALS Batting: (7th in A.L.) PLAYER Brown Ormansky Unsh Castino David Sisenreich Ingle Aedo Gagne Hart Hart Hart Histohe Hirmenez Laudner Heler Herer Werkett Vurnam Reed | 70 92 AVG 273. 254. 252. 444. 250. 219. 266. 262. 300. 312. 301. 201. 201. 301. 301. 301. 301. 301. 301. 301. 3 | 4.15 4.14 4.66 198 95. 155. 113. 8. 8. 109. 16. 16. 162. 13. 13. 152. 149. 108. 87. 599. 128. 887. 128. 128. 128. 128. 128. 128. 128. 128 | 60 36 162 B 4 T AB 260 311 32 48 391 52 58 58 58 576 559 298 268 21 391 391 52 58 58 58 58 58 58 58 58 58 58 | 29 WIN R 36 75 5 5 1 56 66 65 61 80 28 81 88 63 3 1 1 8 7 7 7 7 7 7 7 7 7 7 7 7 7 7 7 7 7 | # 20 S S S S S S S S S S | TB 89 261 13 17 8 138 17 206 0 5 5 234 293 45 187 4 6 6 7 7 227 | 1 39 STIO 2B 9 9 211 17 17 20 0 0 0 0 0 35 31 11 16 8 8 12 12 3 0 0 0 0 0 0 0 0 0 0 0 0 0 0 0 0 0 0 | 193.1 1437.1 2S 3B 30 0 0 0 0 0 0 0 0 0 0 0 0 0 0 0 0 0 | 196 1559 HR 1 32 11 0 4 4 1 5 0 0 0 0 0 0 0 0 14 | RBI 19 85 3 3 3 6 65 69 107 19 19 3 3 4 4 1 1 1 61 61 | 89 745 88 14 57 31 26 26 4 4 4 4 4 4 65 15 15 16 16 16 4 2 3 3 7 6 16 16 16 16 16 16 16 16 16 16 16 16 1 | 21 163 50 16 94 60 2 2 3 81 11 4 22 3 87 87 87 87 94 60 60 60 60 60 60 60 60 60 60 60 60 60 | \$80 \$8 4 4 1 0 0 0 0 0 0 0 0 0 1 1 0 0 0 0 0 0 0 0 0 0 0 0 0 | 748 60P 55 15 16 18 18 18 19 9 00 00 17 77 77 77 44 45 55 50 10 10 10 10 10 10 10 10 10 1 |
| Whitehouse Williams TOTALS Batting: (7th in A.L.) PLAYER Brown Br | 70 92 AVG 273 254 222 444 2520 219 266 250 262 203 302 302 301 201 206 238 228 226 0079 143 221 262 2294 | 4,15,414,414,4166 198 95 155 113 8 8 12 109 162 2 13 162 2 13 162 108 8 8 8 8 8 12 109 164 165 165 17 186 187 188 | 60 36 162 B 4 T AB 260 567 311 27 48 32 391 52 588 11 29 57 588 29 57 588 11 29 57 38 29 29 29 29 29 29 29 29 29 29 | 29 R 36 55 1 56 6 55 0 0 80 28 31 1 3 2 76 76 25 | # 20 S S S S S S S S S S | 1 5 TB 89 266 1 13 13 17 206 206 234 292 73 102 45 102 45 27 27 88 | 1 39 28 9 9 17 17 17 17 17 17 17 17 17 17 17 17 17 | 193.1 1437.1 2S 3B 3B 3 0 0 0 0 0 0 0 0 0 0 0 0 0 0 0 0 | 196 1559 HR 1 32 11 0 0 4 4 1 5 5 5 7 7 0 0 0 0 0 10 0 0 14 3 | RBI 19 85 43 3 3 8 6 65 65 107 107 19 35 3 3 4 4 1 1 6 61 61 61 61 61 61 23 23 | 89 745 88 14 57 31 5 7 26 4 4 4 4 4 1 1 1 1 1 1 1 1 1 1 1 1 1 1 | 21 163 50 16 94 60 2 2 11 1 4 2 22 3 3 81 87 87 87 99 99 99 99 99 99 99 99 99 99 99 99 99 | \$80 \$8 4 4 1 0 0 0 0 0 0 0 0 0 0 0 0 0 | 748 60P 55 15 16 18 18 18 19 9 00 00 17 77 77 77 44 45 55 50 10 10 10 10 10 10 10 10 10 1 |
| Whitehouse Williams TOTALS Batting: (7th in A.L.) PLAYER Brown Brunansky Bush Casting David Sisenreich Engle Sagne Hart Hatcher Hitche Hitche Weier Puckett Putnam Reed Speier Ged Speier | 70 92 AVE 273 254 222 444 2520 209 262 262 262 200 301 301 201 206 009 143 212 262 294 265 | 4,15, 4,14, 4,16, | 60 36 162 B 4 T AB 260 567 311 27 48 32 39 58 58 58 29 29 29 29 29 29 29 29 29 29 | 29 R 36 | # H 71 144 145 155 155 155 155 155 155 155 15 | 1 5 TB 89 261 121 13 17 8 8 138 17 7 206 294 294 294 4 6 6 7 7 227 88 2140 | 28 9 21 1 2 20 1 2 20 3 35 3 1 1 1 1 1 6 6 8 12 2 5 9 1 1 1 2 2 5 9 1 1 1 1 2 5 9 1 1 1 2 5 9 | 193.1 1437.1 2S 38 3 3 3 0 0 0 0 0 0 0 0 0 0 0 0 0 0 0 | 196 1559 HR 1 32 32 11 0 1 4 1 5 0 0 0 0 0 0 1 1 1 4 3 1 1 1 1 1 1 1 1 1 1 1 1 1 1 1 | RBI 19 85 43 3 3 5 5 65 69 107 19 35 31 4 4 1 1 6 6 6 63 636 636 636 636 636 636 63 | 89 745 88 14 57 7 7 2 2 6 4 4 4 4 4 4 4 4 5 5 1 5 1 1 1 1 1 1 1 1 | 21 163 50 16 94 4 2 2 2 2 2 2 2 2 2 2 2 3 3 81 3 4 4 3 4 4 3 4 4 5 6 6 6 6 6 7 8 7 8 7 8 8 7 8 8 8 8 9 9 8 8 8 9 9 8 8 9 9 9 9 9 9 9 9 9 9 9 9 9 | \$80 \$80 4 4 4 1 0 0 0 0 0 0 0 0 0 0 0 0 0 | 748 6DP 5 5 15 1 1 2 2 2 2 2 1 1 1 1 1 1 1 1 1 1 1 1 1 1 1 |
| Whitehouse Williams TOTALS Batting: (7th in A.L.) PLAYER Brown Ormansky Unsh David Sestion David Sisseneich Ingle Saetti Sagne Hart Hart Hart Hart Here Were Were Were Were Were Were Were | 70 92 AVG 273 254 222 444 2520 219 266 250 262 203 302 302 301 201 206 238 228 226 0079 143 221 262 2294 | 4,15,414,414,4166 198 95 155 113 8 8 12 109 162 2 13 162 2 13 162 108 8 8 8 8 8 12 109 164 165 165 17 186 187 188 | 60 36 162 B 4 T AB 260 567 311 27 48 32 391 52 588 11 29 57 588 29 57 588 11 29 57 38 29 29 29 29 29 29 29 29 29 29 | 29 R R 36 36 75 46 6 5 5 5 66 6 80 0 0 1 88 1 88 63 1 1 8 63 63 63 67 66 673 | ## 171 | 1 5 TB 89 266 1 13 13 17 206 206 234 292 73 102 45 102 45 27 27 88 | 1 39 28 9 9 17 17 17 17 17 17 17 17 17 17 17 17 17 | 193.1 1437.1 2S 3B 3B 3 0 0 0 0 0 0 0 0 0 0 0 0 0 0 0 0 | 196 1559 HR 1 32 11 0 0 4 4 1 5 5 5 7 7 0 0 0 0 0 10 0 0 14 3 | RBI 19 85 43 3 3 8 6 65 65 107 107 19 35 3 3 4 4 1 1 6 61 61 61 61 61 61 23 23 | 89 745 88 14 57 31 5 7 7 2 26 6 4 4 4 4 4 4 4 4 4 4 4 4 4 4 4 4 | 21 163 50 16 94 11 4 22 23 34 87 87 87 87 77 73 31 735 | \$\frac{\sqrt{80}}{4} \\ 4 \\ 4 \\ 1 \\ 0 \\ 0 \\ 0 \\ 0 \\ 0 \\ 1 \\ 0 \\ 0 | 748 GDP 5 15 11 1 2 2 1 1 1 18 18 0 0 0 17 7 4 4 138 4 138 |
| Whitehouse Williams TOTALS Batting: (7th in A.L.) PLAYER Brown Brunansky bush Castino Brunansky bush Brunansky Br | 70 92 AVG 273. 254. 254. 254. 259. 219. 266. 266. 262. 302. 311. 201. 206. 258. 258. 269. 307. 301. 201. 206. 258. 258. 258. 258. 258. 258. 258. 258 | 4,15,416 4,144,466 193 6 95 155 113 12 109 166 162 2 13 162 2 149 108 108 108 118 12 109 108 108 108 108 108 108 108 108 108 108 | 000 162 162 34 T 260 567 311 311 312 27 32 32 33 39 39 39 39 39 39 39 39 39 | 29 R 36 75 56 56 66 65 66 61 31 32 76 63 63 31 32 76 65 67 67 67 68 | H 171 144 156 166 167 174 174 174 174 174 174 174 174 174 17 | TB 89 261 121 13 17 206 206 292 292 45 102 45 6 7 7 88 2140 SHO | 28 9 21 1 2 2 0 0 0 0 355 31 1 1 2 2 5 9 2 2 2 5 9 5 5 5 5 5 5 5 5 6 6 6 6 6 6 6 6 6 6 | 193.1 1437.1 2S 38 38 3 3 3 0 0 1 1 0 0 0 0 0 0 0 0 0 0 0 0 0 | 196 1559 HR | RBI 19 19 85 5 5 69 107 119 13 31 1 1 1 1 1 1 1 1 1 1 1 1 1 1 1 | 89 745 88 14 57 7 2 2 6 4 4 4 4 3 7 7 7 6 5 7 7 7 6 6 5 7 7 8 1 1 1 1 1 1 1 1 1 1 1 1 1 1 1 1 1 | 21 163 50 116 94 14 4 22 23 34 87 87 87 87 87 77 73 31 735 | \$\frac{580}{4}\$ \$\frac{4}{4}\$ \$\frac{1}{1}\$ \$\frac{1}{0}\$ | 748 GDP 5 5 15 1 1 1 1 1 1 1 1 1 1 1 1 1 |
| Whitehouse Williams TOTALS Batting: (7th in A.L.) PLAYER Brown B | 70 92 AVG 273 254 222 444 2550 219 266 250 262 203 211 201 206 238 238 226 0079 143 221 262 294 265 | 4,15,414,466 198 95 155 113 8 8 12 109 16 162 12 12 109 162 12 13 152 109 168 87 149 149 168 87 169 178 88 162 | 60 162 162 B4 T 260 567 311 27 29 391 29 576 576 577 578 578 578 578 578 578 578 | 29 R 36. 75. 46. 55. 55. 1. 56. 6. 55. 00. 0. 61. 31. 80. 228. 31. 8. 63. 3. 2. 76. 673. 673. 673. 683. 34. 2. 2. 00. 00. 00. 00. 00. 00. 00. 00. | ## 20 ## 20 | TB 89 89 261 121 17 18 89 102 11 17 17 88 17 17 206 0 0 5 234 292 73 102 45 187 187 292 73 294 49 292 73 294 49 292 73 294 49 294 89 294 89 294 89 294 89 89 80 80 80 80 80 80 80 80 80 80 80 80 80 | 1 39 STII0 9 21 1 1 2 2 1 1 2 2 1 2 1 2 2 1 2 | 193.1 1437.1 2S 38 38 3 3 3 3 0 0 0 0 0 0 0 0 0 0 0 0 0 | 196 1559 HR | 105 822 19 885 43 3 3 5 5 65 65 65 107 119 35 131 313 313 44 44 45 45 45 45 45 45 45 45 45 45 45 | 89 745 88 88 14 57 7 2 2 2 2 6 6 1 3 3 6 6 6 6 6 4 4 437 ER 86 6 6 6 6 | 21 163 SO 16, 94 60, 94 60, 2 2, 3 31, 14 4 22, 2 3 3, 81 0 0 2 2 3 3, 81 9 6, 66 7 7 7 3 1 31 7 35 1 7 35 1 8 1 1 7 35 1 7 35 | \$\frac{\sqrt{80}}{4} \\ \frac{4}{4} \\ \frac{1}{4} \\ \frac{1}{0} \\ \frac{0}{0} \\ \frac{1}{0} \\ \frac{1}{0} \\ \frac{0}{0} \\ \frac{1}{0} \\ \frac{1}{0} \\ \frac{0}{0} \\ \frac{1}{0} \\ \frac{1}{0} \\ \frac{1}{0} \\ \frac{0}{0} \\ \frac{1}{0} | \$\frac{\text{GOPP}}{5}\$ \$\frac{5}{15}\$ \$\frac{1}{12}\$ \$\frac{2}{2}\$ \$\frac{2}{2}\$ \$\frac{2}{2}\$ \$\frac{2}{18}\$ \$\frac{1}{18}\$ \$\frac{1}{18}\$ \$\frac{1}{10}\$ \$\frac{0}{17}\$ \$\frac{7}{7}\$ \$\frac{7}{7}\$ \$\frac{1}{2}\$ \$\frac{1}{11}\$ \$\frac{1}{18}\$ \$\frac{8}{4}\$ \$\frac{4}{138}\$ \$\frac{8}{3}\$ \$\frac{7}{7}\$ \$\frac{2}{2}\$ |
| Whitehouse Williams TOTALS Batting: (7th in A.L.) PLAYER Brown Brunansky B | 70 92 AVG 273, 254, 254, 254, 250, 269, 266, 250, 307, 311, 201, 206, 238, 248, 249, 249, 250, 307, 311, 311, 311, 321, 321, 321, 321, 331, 33 | 4,15,4,15,4,15,4,15,4,15,4,15,4,15,4,15 | 60, 162 162 184 T AB 260, 567 311 27 27 391 391 392 588 1 29 29 392 267 393 393 57 588 1 393 57 588 1 393 57 588 393 588 393 393 393 595 598 693 393 393 393 393 393 393 393 393 393 | 29 R 36 75 5 5 5 6 6 6 6 1 1 1 8 80 80 80 80 80 63 1 1 83 63 63 67 65 673 | H 171 144 154 154 154 154 154 154 154 154 15 | 1 5 | 1 39 STIC | 193.1 1437.1 2S 38 38 3 0 0 0 0 0 0 0 0 0 0 0 0 0 0 0 0 | 196 1559 HR | 105 822 885 19 85 55 55 665 107 19 13 31 11 11 11 11 12 23 636 | 89 745 88 14 57 57 2 2 6 4 4 4 0 0 1 1 1 3 1 5 7 7 2 6 6 6 6 6 6 6 6 6 6 6 6 6 6 7 6 7 | 21 163 50 16. 94 4 4 22 23 33 81 80 87 87 87 88 89 9 9 9 12 6 6 6 6 7 7 7 7 7 7 7 7 7 7 7 8 8 8 8 8 8 8 8 8 8 8 8 8 | \$\frac{\sqrt{580}}{4} \\ \frac{4}{4} \\ \frac{1}{4} | \$\frac{\text{SOP}}{5}\$ \$\frac{5}{15}\$ \$\frac{1}{2}\$ \$\frac{2}{2}\$ \$\frac{2}{2}\$ \$\frac{1}{1}\$ \$\frac{1}{18}\$ \$\frac{1}{1}\$ \$\frac{1}{1}\$ \$\frac{1}{17}\$ \$\frac{7}{7}\$ \$\frac{7}{4}\$ \$\frac{4}{4}\$ \$\frac{4}{138}\$ \$\frac{3}{1}\$ \$\frac{1}{1}\$ \$\frac{1}\$ \$\frac{1}{1}\$ \$\frac{1}{1}\$ \$\frac{1}{1}\$ \$\frac{1}{1}\$ \$\fra |
| Whitehouse Williams TOTALS Batting: (7th in A.L.) PLAYER Brown B | 70 92 AVG 273 224 244 250 219 266 250 262 301 201 201 201 201 201 201 201 201 201 2 | 4,15,4,16 4,14 4,166 193 6 95 155 113 8 8 12 109 166 162 2 13 152 149 108 87 159 128 149 108 87 128 161 188 87 17 189 188 187 189 188 187 189 188 187 189 188 187 189 188 189 189 189 189 189 189 189 189 | 00, 00 156 162 184 T 184 | 29 WIN R 366 55 16 66 66 66 80 80 81 81 81 82 87 86 87 87 88 87 88 87 88 87 88 88 88 88 88 | ## 171 | 1 5 | 1 39 28 28 29 21 17 17 17 17 17 17 17 17 17 17 17 17 17 | 193.1 1437.1 2S 38 38 3 3 3 3 0 0 0 0 0 0 0 0 0 0 0 0 0 | 196 1559 HR | RBI 19. 85. 85. 86. 86. 87. 100 100 100 100 100 100 100 100 100 10 | 88 BB 144 55 57 53 1 1 1 1 1 1 1 1 1 1 1 1 1 1 1 1 1 1 | 21 163 50 16 | \$80 \$4 4 4 4 1 0 0 0 0 0 0 0 0 0 0 0 0 0 0 0 | 748 60P 55 155 2 2 2 2 1 1 1 8 1 8 1 9 0 0 0 0 1 7 7 7 4 4 4 4 4 1 1 1 1 1 1 1 1 1 1 1 |
| Whitehouse Williams TOTALS Batting: (7th in A.L.) PLAYER Brown B | 70 92 AVG 273 254 222 444 2550 219 266 250 262 200 201 201 201 201 201 202 208 238 226 209 209 228 228 228 221 221 262 294 265 27 294 265 27 294 265 28 3 11 2 11 2 1 0 0 0 7 7 11 6 5 3 4 3 3 | 4,15,4166 198 6 95 155 113 18 33 12 109 166 162 2 13 169 168 18 18 18 18 18 18 18 18 18 18 18 18 18 | 00, 00 15 162 184 T 1 162 184 | 29 WIN R 36, 75, 66, 65, 66, 66, 66, 66, 66, 66, 67, 76, 76, 76 | # 171 144 60 69 122 122 122 122 122 122 122 122 122 12 | 1 5 | 1 39 28 28 28 29 21 17 17 17 17 17 17 17 17 17 17 17 17 17 | 193.1 1437.1 1235 38 38 38 39 0 0 0 0 0 0 0 0 0 0 0 0 0 0 0 0 0 0 | 195 1559 HR | RBI 19 85 85 85 85 85 86 86 86 86 86 86 86 86 86 86 86 86 86 | 89 745 88 14 57 57 2 2 6 4 4 4 0 0 1 1 1 3 1 5 7 7 2 6 6 6 6 6 6 6 6 6 6 6 6 6 6 7 6 7 | 21 163 50 16. 94 4 4 22 23 33 81 80 87 87 87 88 89 9 9 9 12 6 6 6 6 7 7 7 7 7 7 7 7 7 7 7 8 8 8 8 8 8 8 8 8 8 8 8 8 | \$\frac{\sqrt{SB}}{4}\$ \$\frac{4}{4}\$ \$\frac{1}{4}\$ \$1 | 748 GOP 55 155 151 122 11 188 188 17 17 17 17 17 17 |
| Whitehouse Williams TOTALS Batting: (7th in A.L.) PLAYER Brown Brunansky Bush Castino David Castino | 70 92 AVG 273 254 222 444 2550 219 266 250 262 200 201 201 201 201 201 201 202 208 238 226 209 209 228 228 228 229 244 265 27 244 265 27 294 285 288 296 307 207 201 201 201 201 201 201 201 201 201 201 | 4,15,4,15,4,15,4,15,4,15,4,15,4,15,4,15 | 00, 00 15 162 184 T 1 162 184 | 29 R 366 55 1 66 66 65 60 28 80 28 31 3 3 2 76 673 673 | # 171 144 60 69 122 122 122 122 122 122 122 122 122 12 | 1 5 | 1 39 28 28 28 29 21 17 17 17 17 17 17 17 17 17 17 17 17 17 | 193.1 1437.1 2 S 38 38 3 3 3 1 1 1 2 1 | 196 | RBI 19. 85. 85. 85. 86. 86. 87. 88. 88. 88. 88. 88. 88. 88. 88. 88 | 89 745 88 14, 57, 31, 31, 31, 32, 26, 44, 40, 11, 37, 7, 7, 7, 26, 44, 44, 44, 44, 44, 44, 44, 44, 44, 4 | 21 163 S0 16. 94 95 96 97 11 4 22 3 81 97 88 97 97 96 97 97 97 77 73 11 77 73 11 73 11 14 14 14 14 14 14 14 14 14 14 14 14 | \$\frac{\sqrt{SB}}{4}\$ \$\frac{4}{4}\$ \$\frac{1}{4}\$ \$1 | 748 GOP 55 155 151 1 1 1 1 1 1 1 1 1 1 1 1 |
| Whitehouse Williams TOTALS Batting: (7th in A.L.) PLAYER Brown Brunansky Brown Brunansky Bush Castino David Sisenreich Engle Saedt Saedt Saedt Sagne Harf Harkher Ha | 70 92 AVG 273. 254. 224. 444. 250. 219. 266. 262. 302. 301. 206. 238. 226. 208. 209. 443. 212. 265. 262. 302. 301. 211. 201. 206. 238. 238. 226. 256. 262. 262. 302. 303. 30. 30. 4. 30. 0. 0. 0. 0. 0. 0. 0. 0. 0. 0. 0. 0. 0 | 4,15,4166 198 198 198 198 198 198 198 | 00, 00 15 162 184 T 184 | 29 R 366. 55. 66. 65. 65. 66. 80. 28. 80. 28. 67. 67. 67. 67. 67. 68. 68. 69. 69. 69. 69. 60. 60. 60. 60. 60. 60. 60. 60. 60. 60 | A 20 S S S S S S S S S | TB 89 261 13 13 13 17 27 28 29 45 294 294 45 294 45 45 102 45 294 45 102 45 102 45 102 45 102 45 102 45 102 45 102 0 0 0 0 0 0 0 0 | 1 39 2B | 193.1 1437.1 2 S 38 38 38 39 30 30 30 30 30 30 30 30 30 30 30 30 30 | 195 1559 HR | RBI 19. 855 433 38. 65 65 69 107 19 35 13 3 36 36 36 36 36 37 7 6 6 44 44 44 44 44 44 44 44 44 44 44 44 | 88 88 14 15 5 15 15 16 16 16 16 16 16 16 16 16 16 16 16 16 | 21 163 SO 166 94 600 2 11 4 22 3 3 4 24 34 34 3 | \$\frac{\sqrt{SB}}{4}\$ \$\frac{4}{4}\$ \$\frac{1}{1}\$ \$1 | 748 GOP 55 15 16 18 18 18 18 17 7 7 7 7 4 4 138 SO SO SO SO SO SO SO SO SO S |
| Whitehouse Williams TOTALS Batting: (7th in A.L.) PLAYER Brown Brunansky Bush Castino David Sisonerisch Ingle Gaetti Gaetti Gaetti Gare Hart Haltacher Hirbek Illimener Laudner Weier Puckett Putnam Reed Soreier Gorte Gaetti Gatti Gaetti Gatti Gat | 70 92 AVG 273, 254, 252, 444, 250, 260, 260, 273, 311, 201, 206, 307, 311, 206, 258, 262, 264, 265, 307, 311, 201, 301, 301, 301, 301, 301, 301, 301, 3 | 4,15,4,15,4,15,4,15,4,15,4,15,4,15,4,15 | 00 162 162 B4 T 260 567 311 22 32 32 32 33 39 12 29 58 58 58 20 20 31 32 32 33 31 29 39 39 39 48 48 48 56 56 56 56 56 56 56 56 56 56 | 29 WIN R 366 55 55 66 66 61 131 31 32 76 673 683 693 44 20 00 00 00 00 00 00 00 00 00 00 00 00 | # 171 144 60 69 122 122 122 122 122 122 122 122 122 12 | TB 89 -261 -13 -13 -17 -88 -18 -19 -19 -19 -19 -19 -19 -19 -19 -19 -19 | 1 39 28 9 21 17 11 1 2 2 1 17 2 2 1 1 | 193.1 1437.1 1235 38 38 38 39 0 0 0 0 0 0 0 0 0 0 0 0 0 0 0 0 0 0 | 196 1559 HR | RBI 19. 85. 85. 85. 86. 86. 87. 88. 88. 88. 88. 88. 88. 88. 88. 88 | 89 745 88 14, 57, 31, 31, 31, 32, 26, 44, 40, 11, 37, 7, 7, 7, 26, 44, 44, 44, 44, 44, 44, 44, 44, 44, 4 | 21 163 S0 16. 94 95 96 97 11 4 22 3 81 97 88 97 97 96 97 97 97 77 73 11 77 73 11 73 11 14 14 14 14 14 14 14 14 14 14 14 14 | \$\frac{\sqrt{SB}}{4}\$ \$\frac{4}{4}\$ \$\frac{4}{1}\$ \$\frac{1}{1}\$ \$1 | 748 GDP 55 119 12 22 22 18 18 19 00 00 17 77 44 45 45 65 60 10 10 10 10 10 10 10 10 10 |
| Whitehouse Williams TOTALS Batting: (7th in A.L.) PLAYER Brown Brunansky Bush Castino David Siseneich Ingle Saedo Saed | 70 92 AVG 273, 254, 252, 444, 2520, 269, 260, 302, 301, 201, 206, 302, 301, 201, 206, 302, 311, 201, 206, 307, 311, 201, 311, 31, 31, 31, 31, 31, 41, 51, 60, 71, 11, 60, 71, 60, 71, 60, 71, 61, 71, 71, 71, 71, 71, 71, 71, 71, 71, 7 | 4,15 4,14 4,166 198 6 95 155 155 133 33 16 16 162 2 131 13 16 162 2 17 18 18 19 19 19 19 19 19 19 19 19 19 19 19 19 | 000 162 184 T AB 260 567 311 27 321 321 321 321 321 321 321 321 321 321 | 29 WIN R 366 365 55 666 65 60 238 300 238 31 32 76 673 68 68 68 68 69 69 69 69 60 60 60 60 60 60 60 60 60 60 60 60 60 | S S S S S S S S S S | TB 89 261 13 13 13 13 17 17 18 89 261 261 10 11 18 18 18 18 18 18 18 18 18 18 18 18 | 1 39 28 9 21 17 11 2 17 1 | 193.1 1437.1 125S 38 38 3 3 3 3 3 3 3 3 3 3 4 1 1 1 1 1 1 1 1 1 | 195 1559 HR | RBI 19. 85. 85. 85. 86. 86. 86. 86. 86. 86. 86. 86. 86. 86 | 88 BB 14. | 21 163 S0 16 94 94 60 60 2 2 3 3 81 0 2 2 3 3 81 7 3 1 7 7 7 7 3 1 7 7 7 3 1 1 7 3 1 1 1 1 | \$\frac{\sqrt{80}}{\sqrt{80}}\$ \$\frac{\sqrt{8}}{4}\$ \$\frac{4}{4}\$ \$\frac{4}{1}\$ \$\frac{1}{0}\$ \$\frac{0}{0}\$ \$\frac{0}{0}\$ \$\frac{0}{1}\$ \$\frac{1}{1}\$ \$\frac{1}{0}\$ \$\frac{0}{0}\$ \$\frac{0}{0}\$ \$\frac{1}{1}\$ \$\frac{1}{0}\$ \$\frac{1}{0}\$ \$\frac{1}{0}\$ \$\frac{0}{0}\$ \$\frac{0}{0}\$ \$\frac{1}{0}\$ \$ | 748 6DP 55 55 151 11 18 18 19 9 10 00 17 77 44 138 833 833 833 834 59 99 10 10 10 10 11 10 11 10 10 10 10 10 10 |
| Whitehouse Williams TOTALS Batting: (7th in A.L.) PLAYER Brown Drunansky Ush Castino David Sisenerich Ingle Gaett Gagne Hart Hart Hart Hart Hart Here Were Here Were Were Were Were Washington TOTALS Pitching: (4th in A.L.) PLAYER Butcher Gastili Comstock Davis Filson Davis Filson Filson Horiog Syander U Connor Fashnick Schrom Smithson Volla | 70 92 AVG 273. 254. 254. 254. 256. 266. 266. 266. 268. 268. 268. 298. 298. 298. 298. 298. 298. 298. 313. 11. 20. 30. 31. 31. 31. 31. 31. 31. 31. 31. 31. 31 | 4,15,4,16,4,16,4,16,4,16,4,16,4,16,4,16, | 000 162 36 162 31 260 567 31 31 31 31 32 39 39 39 39 39 39 39 39 39 39 | 29 R 366 | H 71 144 144 145 155 155 155 155 156 156 158 1473 156 156 157 | TB 89 261 13 13 13 13 13 13 13 13 13 13 13 13 13 | 1 39 2E 2B 2B 2D | 193.1 1437.1 1235 38 38 38 39 0 0 1 1 1 1 1 1 1 1 1 1 1 1 1 1 1 1 1 | 196 HR | RBI 19. 85. 43. 3. 65. 65. 65. 69. 107. 19. 35. 13. 31. 31. 31. 31. 31. 31. 31. 31. 31 | 88 BB 14 | 21 163 50 16, 94 60, 94 60, 2 11, 4 22, 3 87, 87 99, 12, 13, 13, 13, 13, 13, 13, 13, 13, 13, 13 | \$\frac{\sqrt{80}}{\sqrt{80}}\$\$ \$\frac{\sqrt{8}}{4}\$\$ \$\frac{4}{4}\$\$ \$\frac{4}{1}\$\$ \$\frac{1}{10}\$\$ \$\frac{0}{0}\$\$ \$\frac{0}{0}\$\$ \$\frac{1}{11}\$\$ \$\frac{1}{0}\$\$ \$\frac{0}{0}\$\$ \$\frac{1}{11}\$\$ \$\frac{1}{0}\$\$ \$\frac{1}{0}\$ \$\frac{1}{0}\$\$ \$\frac{1}{0}\$\$ \$\frac{1}{0 | 748 GDP 55 51 11 12 2 2 2 2 18 11 18 11 0 0 0 17 7 7 7 4 4 4 13 8 3 3 3 3 3 4 4 4 4 4 4 4 4 4 4 4 4 4 |
| Whitehouse Williams TOTALS Batting: (7th in A.L.) PLAYER Brown Brunansky Bush Casting | 70 92 AVG 273. 254. 254. 254. 256. 266. 266. 266. 268. 268. 268. 298. 298. 298. 298. 298. 298. 298. 313. 11. 20. 30. 31. 31. 31. 31. 31. 31. 31. 31. 31. 31 | 4,15,4,166 198 6 95 155 155 155 166 168 168 169 169 169 169 169 169 169 169 169 179 189 189 180 180 180 180 180 180 180 180 180 180 | 000 162 184 T AB 260 5567 311 22 32 32 32 147 555 59 5562 6 6 6 6 6 6 6 6 6 6 6 6 6 6 6 6 6 | 29 R 366 | S S S S S S S S S S | TB 89 .2661 .121 .13 .13 .138 .138 .17 .206 .5 .234 .6 .6 .7 .73 .187 .187 .227 .227 .227 .227 .227 .227 .227 .2 | 1 39 28 9 21 17 17 17 20 18 20 18 31 18 3 31 18 18 3 30 30 30 11 259 SV 0 0 0 0 0 0 0 0 0 0 0 0 0 0 0 0 0 0 | 193.1 1437.1 1255 38 38 30 0 0 1 0 1 0 0 0 0 0 1 0 1 0 0 0 0 0 | 196 HR | RBI 19. 85. 43. 3. 65. 65. 65. 69. 107. 19. 35. 13. 31. 31. 31. 31. 31. 31. 31. 31. 31 | 88 BB 14 | 21 163 S0 16 94 94 60 60 2 2 3 3 81 0 2 2 3 81 7 3 81 7 7 7 7 7 3 11 7 7 7 7 3 11 7 3 1 1 1 1 | \$\frac{\sqrt{80}}{\sqrt{4}}\$ \$\frac{4}{4}\$ \$\frac{4}{4}\$ \$\frac{1}{1}\$ \$\frac{0}{2}\$ \$\frac{0}{2}\$ \$\frac{0}{1}\$ \$\frac{1}{1}\$ \$\frac{1}{1}\$ \$\frac{1}{2}\$ \$\frac{0}{2}\$ \$\frac{0}{1}\$ \$\frac{1}{2}\$ \$ | 748 GDP 55 51 11 12 2 2 2 2 18 11 18 11 0 0 0 17 7 7 7 4 4 4 13 8 3 3 3 3 3 4 4 4 4 4 4 4 4 4 4 4 4 4 |
| Whitehouse Williams TOTALS Batting: (7th in A.L.) PLAYER Brown Drunansky Ush Castino David Sisenerich Ingle Gaett Gagne Hart Hart Hart Hart Hart Here Were Here Were Were Were Were Washington TOTALS Pitching: (4th in A.L.) PLAYER Butcher Gastili Comstock Davis Filson Davis Filson Filson Horiog Syander U Connor Fashnick Schrom Smithson Volla | 70 92 AVG 273, 254, 252, 444, 2520, 269, 260, 302, 301, 201, 206, 302, 301, 201, 206, 302, 311, 201, 206, 307, 311, 201, 311, 31, 31, 31, 31, 31, 41, 51, 60, 71, 11, 60, 71, 60, 71, 60, 71, 61, 71, 71, 71, 71, 71, 71, 71, 71, 71, 7 | 4,15,4,16,4,16,4,16,4,16,4,16,4,16,4,16, | 000 162 36 162 31 260 567 31 31 31 31 32 39 39 39 39 39 39 39 39 39 39 | 29 WIN R 366 365 55 666 65 60 238 300 238 31 32 76 673 68 68 68 68 69 69 69 69 60 60 60 60 60 60 60 60 60 60 60 60 60 | H 71 144 144 145 155 155 155 155 156 156 158 1473 156 156 157 | TB 89 261 13 13 13 13 13 13 13 13 13 13 13 13 13 | 1 39 2E 2B 2B 2D | 193.1 1437.1 1235 38 38 38 39 0 0 1 1 1 1 1 1 1 1 1 1 1 1 1 1 1 1 1 | 195 1559 HR | RBI 19. 85. 85. 85. 86. 86. 86. 86. 86. 86. 86. 86. 86. 86 | 88 BB 14 | 21 163 50 16, 94 60, 94 60, 2 11, 4 22, 3 87, 87 99, 12, 13, 13, 13, 13, 13, 13, 13, 13, 13, 13 | \$\frac{\sqrt{80}}{\sqrt{80}}\$\$ \$\frac{\sqrt{8}}{4}\$\$ \$\frac{4}{4}\$\$ \$\frac{4}{1}\$\$ \$\frac{1}{10}\$\$ \$\frac{0}{0}\$\$ \$\frac{0}{0}\$\$ \$\frac{1}{11}\$\$ \$\frac{1}{0}\$\$ \$\frac{0}{0}\$\$ \$\frac{1}{11}\$\$ \$\frac{1}{0}\$\$ \$\frac{1}{0}\$ \$\frac{1}{0}\$\$ \$\frac{1}{0}\$\$ \$\frac{1}{0 | 748 GDP 5 15 2 2 2 1 18 1 9 0 0 17 17 7 |

| | | 40 | . | **** | | 7.1 | 7 17 | | | | | | | |
|--|---|---|--|--|---|--|--|---|---|--|---|--|--|--|
| | | 198 | 85 T | WIN | 5 5 | TATI | <u> </u> | CS | | | | | | |
| Batting: (6th in A.L.) | | | | | | | | | | | | | | |
| PLAYER | AVG | G | AB | R | Н | TB | 2B | 3B | HR | RBI | BB | SO | SB | GDP |
| Brunansky | .242 | 157 | 567 | 71 | 137 | 254 | 28 | 4 | 27 | 90 | 71 | 86 | 5 | 12 |
| Bush | .239 .256 | 9/ | 234 172 | 26 28 | 56 44 | 105 77 | 13 | 3 | 10 7 | 35 25 | 24 21 | 30 28 | 3 | 3 |
| Engle Espinoza | .263 | 97 70 32 | 172 | 40 | 15 | | 8 2 | | | 25 | 21 | 60 | | 3 3 2 4 |
| Funderburk | .314 | 23 | 70 | 5 7 | 22 | 37 | 7 | 1 | 2 | 13 | 5 | 12 | 0 | 4 |
| Gaetti | .246 | 160 | 560 | 71 | 138 | 229 | 31 | 0 | 20 | 63 | 37 | 89 | 13 | 15 5 15 12 |
| Gagne | .225 | 114 | 293 | 37 | 66 | 93 | 15 | 3 | 2 | 23 | 20 | 57 | 10 | 5 |
| Hatcher Hrbek | .282 .278 | 116 158 | 444 593 | 46 78 | 125 165 | 162 263 | 28 31 | 0 | 3 | 49 93 | 16 67 | 23 87 | 0 | 15 |
| nroek Laudner | | 156 | 164 | 16 | 105 | 65 | 31 | | | 93 19 | 12 | 45 | | 12 |
| Lombardozzi | .370 | 28 | 54 | 10 | 20 | 26 | 4 | i | | 6 | 6 | 6 | 3 | 2 0 |
| Meier | .260 | 28 71 | 104 | 15 | 27 | 36 | 6 | Ō | i | 8 | 18 | 12 | Ö | 0 |
| Puckett | .288 | 161 | 691 | 80 | 199 | 266 | 29 | 13 | 4 | 74 | 41 | 87 | 21 | 9 |
| Reed | .200 | 7 | 10 | 2 | 2 | 2 | 0 | <u>0</u> | 09 | . 0 | 0 | 3 | 0 | 0 7 8 |
| Salas Smalley | .300 | 129 | 360 | 51 57 | 108 100 | 156 | 20 20 | 5 | 12 | 41 45 | 18 60 | 65 | 0 | / |
| Stenhouse | .223 | 81 | 179 | 23 | 40 | 60 | 5 | 0 | 5 | 21 | 29 | 18 | ·····i | 3 |
| Teufel | .260 | 138 | 434 | 58 | 113 | 173 | 24 | 3 | 10 | 50 | 48 | 70 | 4 | 14 |
| wasnington | .274 | 70 | 135 | 24 | 37 | 54 | 6 | 4 | 1 | 14 | 8 | 15 | 5 | 3 |
| TOTALS | .264 | 162 | 5509 | 705 | 1453 | 2240 | 282 | 41 | 141 | 678 | 502 | 779 | 68 | 117 |
| Pitching: (11th in A.L.) | | | | | | | | | | | | | | |
| PLAYER | W L | ERA | G | GS | CG | SHO | SV | IP | н | R | ER | HR | ВВ | SO |
| Blyleven | 8 5 | 3.00 | 14 | 14 | 9 | 3nu 1 | 0 | 114.0 | 101 | 45 | 38 | 9 | 26 | 77 |
| Brown | | 6.89 | 6 | 14 | | | 0 | 15.2 | 21 | 13 | 12 | | 7 | |
| Burtt | 2 2 | 3.81 | 5 | ž | Õ | Õ | 0 | 28.1 | 20 | 13 | 12 | 2 | 7 | 5 9 |
| Butcher | 11 14 | 4.98 | 34 | 33 | 8 | 2 | 0 | 207.2 | 239 | 125 | 115 | 24 | 43 | 92 |
| Davis | 26 | 3.48 | <u>57</u> | 0 | ŏ | 0 | 25 | 64.2 | 55 | 28 | 25 26 | | 35 | 72 30 |
| Eufemia | 425 | 3.79 | 40 | | | 0 | Z | 61.2 95.2 | 56 93 | 27 42 | 39 | / | 21 30 | 42 |
| Filson Howe | 2 | 3.67 6.16 | 13 | | | 0 | 4 | 19.0 | 28 | 16 | 13 | 13 | 30 | 10 |
| Klawitter | ōŏ | 6.75 | 7 | ž | ŏ | Ŏ | ŏ | 9.1 | 7 | 7 | 7 | 2 | 7 13 | 5 |
| Lysander | 0 2 | 6.05 | 35 | 1 | 0 | 0 | 3 | 61.0 | 72 | 43 | 41 | 3 | 22 | 5 26 |
| Portugal | | 5.55 | 6 | 4 | 0 | 0 | 0 | 24.1 | 24 | 16 | 15 | 3 | 14 | 12 74 |
| Schrom | 9 12 15 14 | 4.99 4.34 | 29 37 | 26 37 | <u>6</u> | 0 | 0 | 160.2 257.0 | 164 264 | 95 134 | 89 124 | 28 25 | 59 78 | 127 |
| Smithson Viola | 18 14 | 4.09 | 36 | 36 | 9 | | 0 | 250.2 | 262 | 136 | 114 | 26 | 68 | 135 |
| Wardle | 1 3 | 5.51 | 35 | 90 | ŏ | 0 | j | 49.0 | 49 | 32 | 30 | 9 | 28 | 47 |
| Whitehouse | 0 0 | 11.05 | 5 | 0 | 0 | 0 | 1 | 7.1 | 12 | 9 | 9 | 4 | 2 | 4 |
| Yett | 0 0 | 27.00 | 1 | 1 | 0 | 0 | 0 | 0.1 | 1 | 1 | 1 | 0 | 2 | 0 |
| TOTALS | 77 85 | 4.48 | 162 | | 41 | 7 | 34 | 1426.1 | 1468 | 782 | 710 | 164 | 462 | 767 |
| | | 198 | 86 T | WIN | e e | TATI | 271 | CE | | | | | | |
| | | 190 | 90 I | WIK | 3 3 | IAII | эш | 63 | | | | | | |
| | | | | | | | | | | | | | | |
| Batting: (7th in A.L.) | | | | | | | | | | | | | | |
| PLAYER | AVG | G | AB | R | Н | ТВ | 2B | 3B | HR | RBI | ВВ | <u>S0</u> | SB | GDP |
| PLAYER Anderson | | 1 | 0 | 0 | 0 | 0 | 0 | 0 | 0 | 0 | 0 | 0 | 0 | 0 |
| PLAYER Anderson Beane | .213 | 1 80 | 0 183 | 0 20 | 0 39 | 0 54 | 0 6 | | 0 | 0 15 | 0 11 | 0 54 | 0 | 0 |
| PLAYER Anderson | .213 .256 .269 | 1 80 157 130 | 0 | 0 | 0 | 0 | 0 6 28 19 | 0 | 0 3 23 7 | 0 15 75 45 | 0 | 0 54 98 63 | | 0 6 15 |
| PLAYER Anderson Beane Brunansky Bush David | .213 .256 .269 .200 | 1 80 157 130 | 0 183 593 357 5 | 0 20 69 50 0 | 0 39 152 96 1 | 0 54 251 150 | 0 6 28 19 0 | 0 0 1 7 | 0 3 23 7 0 | 0 15 75 | 0 11 53 39 0 | 0 54 98 63 | 0 2 12 | 0 6 15 |
| PLAYER Anderson Beane Brunansky Bush David Davidson | .213 .256 .269 .200 | 1 80 157 130 5 | 0 183 593 357 5 68 | 0 20 69 50 0 | 0 39 152 96 1 8 | 0 54 251 150 1 1 | 0 6 28 19 | 0 0 1 7 0 | 0 3 23 7 0 | 0 15 75 45 | 0 11 53 39 0 | 0 54 98 63 2 22 | 0 2 12 5 0 2 | 0 6 15 7 0 |
| PLAYER Anderson Beane Brunansky Bush David Davidson Espinoza | .213 .256 .269 .200 .118 .214 | 1 80 157 130 5 36 37 | 0 183 593 357 5 68 42 | 0 20 69 50 0 5 | 0 39 152 96 1 8 | 0 54 251 150 1 11 | 0 6 28 19 0 3 1 | 0 0 1 7 0 0 | 0 3 23 7 0 0 | 0 15 75 45 0 2 | 0 11 53 39 0 6 | 0 54 98 63 2 22 10 | 0 2 12 5 0 2 | 0 6 15 7 0 1 |
| PLAYER Anderson Beane Brunansky Bush David David Davidson Espinoza Fontenot | .213 .256 .269 .200 .118 .214 | 1 80 157 130 5 36 37 | 0 183 593 357 5 68 42 1 | 0 20 69 50 0 5 4 | 0 39 152 96 1 8 9 | 0 54 251 150 1 11 10 | 0 6 28 19 0 3 1 | 0 0 1 7 0 | 0 3 23 7 0 0 0 | 0 15 75 45 0 2 1 | 0 11 53 39 0 6 1 | 0 54 98 63 2 22 10 | 0 2 12 5 0 2 | 0 6 15 7 0 1 |
| PLAYER Anderson Beane Brunansky Bush David David Davidson Espinoza Fontenot Gaetti Gagne | 213 256 269 200 118 214 000 287 250 | 1 80 157 130 5 36 37 1 157 | 0 183 593 357 5 68 42 1 596 472 | 0 20 69 50 0 5 4 0 91 63 | 0 39 152 96 1 8 9 0 171 118 | 0 54 251 150 1 11 | 0 6 28 19 0 3 1 0 34 22 | 0 0 1 7 0 0 | 0 3 23 7 0 0 0 0 0 34 | 0 15 75 45 0 2 1 0 108 | 0 11 53 39 0 6 1 0 52 30 | 0 54 98 63 2 22 10 1 108 | 0 2 12 5 0 2 0 0 14 12 | 0 6 15 7 0 1 0 0 |
| PLAYER Anderson Beane Brunansky Bush David David David Espinoza Fontenut Gaetti Gagne Hatcher | 213 256 269 200 118 214 .000 287 250 | 1 80 157 130 5 36 37 1 157 156 | 0 183 593 357 5 68 42 1 596 472 317 | 0 20 69 50 0 5 4 0 91 63 | 0 39 152 96 1 8 9 0 171 118 88 | 0 54 251 150 1 11 10 0 309 188 116 | 0 6 28 19 0 3 1 0 34 22 13 | 0 0 1 7 0 0 | 0 3 23 7 0 0 0 0 0 34 | 0 15 75 45 0 2 1 0 108 54 32 | 0 11 53 39 0 6 1 0 52 30 | 0 54 98 63 2 22 10 1 108 108 | 0 2 12 5 0 2 0 0 | 0 6 15 7 0 1 0 0 |
| PLAYER Anderson Beane Brunansky Bush David David Davidson Espinoza Fontenot Gaetti Gagne Hatcher Hrbek | 213 256 269 200 118 214 .000 287 250 278 267 | 1 80 157 130 5 36 37 1 157 156 115 149 | 0 183 593 357 5 68 42 1 1 596 472 317 550 | 0 20 69 50 0 5 4 0 91 63 40 85 | 0 39 152 96 1 8 9 0 171 118 88 147 | 0 54 251 150 1 11 10 0 309 188 116 263 | 0 6 28 19 0 3 1 0 34 22 13 | 0 0 1 7 0 0 0 0 1 6 3 | 0 3 23 7 0 0 0 0 0 34 12 3 | 0 15 75 45 0 2 1 0 108 54 32 | 0 11 53 39 0 6 1 0 52 30 19 | 0 54 98 63 2 22 10 1 108 108 26 81 | 0 2 12 5 0 2 0 0 14 12 | 0 6 15 7 0 1 0 0 18 4 8 |
| PLAYER Anderson Beane Brunansky Bush David David David Davidson Espinoza Fontenot Gaetti Gagne Hatcher Hrbek Laudner | 213 256 269 200 118 214 000 287 250 278 267 244 | 1 80 157 130 5 36 37 1 157 156 115 149 76 | 0 183 593 357 5 68 42 1 1 596 472 317 550 193 | 0 20 69 50 0 5 4 0 91 63 40 85 | 0 39 152 96 1 8 9 0 171 118 88 147 47 | 0 54 251 150 1 11 10 0 309 188 188 263 87 | 0 6 28 19 0 3 1 0 34 22 13 27 | 0 0 1 7 0 0 | 0 3 23 7 0 0 0 0 0 34 12 3 29 | 0 15 75 45 0 2 1 0 108 54 32 91 | 0 11 53 39 0 6 1 0 52 30 19 71 24 | 0 54 98 63 2 22 10 1 108 108 26 81 | 0 2 12 5 0 2 0 0 14 12 | 0 6 15 7 0 1 0 0 18 4 8 |
| PLAYER Anderson Beane Brunansky Bush David David Davidson Espinoza Fontenot Gaetti Gagne Hatcher Hrbek | 213 256 269 200 118 214 .000 287 250 278 267 | 1 80 157 130 5 36 37 1 157 156 115 149 | 0 183 593 357 5 68 42 1 1 596 472 317 550 | 0 20 69 50 0 5 4 0 91 63 40 85 | 0 39 152 96 1 8 9 0 171 118 88 88 147 47 103 2 | 0 54 251 150 1 11 10 0 309 188 116 263 | 0 6 28 19 0 3 1 0 34 22 13 | 0 0 1 7 0 0 0 0 1 6 3 | 0 3 23 7 0 0 0 0 0 34 12 3 | 0 15 75 45 0 2 1 0 108 54 32 | 0 11 53 39 0 6 1 0 52 30 19 | 0 54 98 63 2 22 10 1 108 108 26 81 | 0 2 12 5 0 2 0 0 14 12 | 0 66 15 7 0 1 0 0 18 4 4 8 15 5 8 |
| PLAYER Anderson Beane Brunansky Bush David David David Espinoza Fontenot Gageti Gaget Hatcher Hibbek Laudner Laudner Laudner Laudner Pruckett | 213 226 269 200 118 214 000 287 250 278 267 244 227 095 328 | 1 80 157 130 5 36 37 1 15 166 115 149 76 156 111 | 0 183 593 357 5 68 42 1 1 596 472 317 550 193 453 21 680 | 0 20 69 50 0 5 4 0 91 63 40 85 21 53 0 | 0 39 152 96 1 8 8 9 0 171 118 88 147 47 103 2 223 | 0 54 251 150 1 11 10 0 309 188 186 263 87 157 2 365 | 0 6 28 19 0 3 1 0 34 22 22 13 10 20 0 37 | 0 0 1 7 0 0 0 0 1 6 3 | 0 3 23 7 0 0 0 0 0 34 12 3 29 10 8 8 | 0 15 75 45 0 2 2 1 0 108 54 32 91 29 29 33 | 0 11 53 39 0 6 1 0 52 30 19 71 24 52 0 | 0 54 98 63 2 2 22 10 1 108 108 26 81 56 8 76 8 | 0 2 12 5 0 2 0 0 14 12 2 2 2 1 | 0 66 15 7 0 1 0 0 18 4 4 8 15 5 5 8 0 |
| PLAYER Anderson Beane Brunansky Bush David David David Davidson Espinoza Fontenot Gaetti Gaetti Gagne Hatcher Hitcher Hitcher Hitcher Houding Lombardezz Pritaro Puckett Reed | 213 256 269 200 118 1118 214 200 287 250 250 278 267 244 247 227 095 328 236 | 1 80 157 130 5 36 37 1 157 156 115 76 149 76 156 11 161 68 | 0 183 593 357 5 68 42 1 596 472 317 550 193 453 21 680 165 | 0 20 69 50 0 5 4 0 91 63 40 85 21 53 119 | 0 39 152 96 1 8 8 9 0 171 118 88 147 47 103 2 223 39 | 0 54 251 150 1 11 10 0 309 188 116 263 87 157 2 | 0 6 28 19 0 3 1 0 34 22 22 13 10 20 0 | 0 0 1 7 0 0 0 0 0 0 0 1 1 6 3 3 1 0 0 | 0 3 23 7 0 0 0 0 34 12 3 2 9 10 8 0 | 0 15 75 45 0 2 2 1 0 108 54 32 91 29 29 33 | 0 11 53 39 6 1 0 52 30 71 24 52 0 30 4 19 | 0 54 98 63 2 22 10 1 1 108 26 81 56 76 8 89 99 | 0 2 12 5 0 0 0 14 12 2 2 2 2 2 | 0 66 15 7 0 1 0 0 18 4 4 8 15 5 5 8 0 |
| PLAYER Anderson Beane Brunansky Bush David David David Espinoza Fontenot Gagett Gagre Hatcher Hotek Laudner Lombardozzi Pritaro Pruckett Reed Salas | 213 226 269 200 118 214 000 287 278 267 244 227 244 227 338 328 328 | 1 80 157 130 5 36 37 1 157 156 115 149 76 156 11 161 68 91 | 0 183 593 357 5 68 42 1 596 472 317 550 193 453 21 680 258 | 0 20 69 50 0 5 4 0 91 63 40 85 21 53 0 19 113 | 0 39 152 96 8 9 0 171 118 88 147 47 103 2 223 39 60 | 0 54 251 150 1 11 10 0 309 188 116 263 87 157 2 | 0 6 28 19 0 3 3 1 1 1 1 2 2 2 2 10 20 3 3 3 4 27 10 20 20 3 7 10 10 10 10 10 10 10 10 10 10 10 10 10 | 0 0 1 7 7 0 0 0 0 1 1 6 3 3 1 1 0 0 0 0 0 0 0 0 0 0 0 0 0 0 0 0 | 0 3 23 7 0 0 0 0 34 12 3 29 10 8 0 0 | 0 15 75 45 0 2 1 0 108 54 32 91 29 33 | 0 11 53 39 0 6 1 1 0 52 30 19 71 24 52 0 3 4 52 | 0 54 98 63 2 22 10 1 108 108 108 56 76 8 8 99 99 19 | 0 2 12 5 0 0 0 14 12 2 2 2 1 3 0 0 0 0 14 12 3 5 0 0 0 0 14 15 15 15 15 15 15 15 15 15 15 15 15 15 | 0 66 15 7 0 1 0 0 18 4 4 8 15 5 5 8 0 |
| PLAYER Anderson Beane Brunansky Bush David David Davidson Espinoza Fontenot Gaetti Gagtne Hatcher Hibbek Laudner Lombandozzi Pritario Prickett Reed Salas Sanchez | 213 256 269 200 118 214 000 287 250 278 267 244 227 095 328 328 328 323 323 323 | 1 80 157 130 5 36 37 1 157 156 115 149 76 156 11 115 149 8 | 0 183 593 357 5 68 42 1 596 472 317 550 193 453 21 680 165 258 | 0 20 69 50 0 5 4 0 91 63 40 85 21 21 19 13 13 | 0 39 152 96 8 9 0 171 118 88 147 47 403 2 223 399 60 60 2 | 0 54 251 150 1 1 10 0 0 188 1163 263 87 157 2 365 53 99 2 | 0 6 28 19 0 3 1 1 0 34 22 27 10 20 0 0 3 37 6 6 7 | 0 0 1 7 0 0 0 0 0 1 1 6 6 3 3 1 1 0 0 0 6 6 6 6 6 6 6 6 6 6 7 7 8 7 8 8 8 8 8 8 | 0 33 77 0 0 0 0 34 12 29 10 8 8 0 3 3 3 3 29 | 0 15 75 45 0 2 1 1 0 108 54 32 91 29 29 33 0 96 96 | 0 11 53 39 0 6 1 1 0 52 30 19 71 24 52 0 34 16 16 | 0 54 98 63 2 22 10 1 108 108 26 81 56 8 8 99 19 19 32 8 | 0 2 12 5 0 0 0 14 12 2 2 2 2 2 | 0 65 15 7 0 0 1 1 0 0 18 4 4 8 15 5 8 0 0 14 2 2 2 3 |
| PLAYER Anderson Beane Brunansky Bush David David David Davidson Espinoza Fontenut Gaerti Gagne Hatcher Hrbek Laudner Lombardozzi Pittaro Prackett Reed Salas Sanchez Samalley | 213 226 269 200 118 214 000 287 278 267 244 227 244 227 338 328 328 | 1 80 157 130 5 36 37 1 157 156 115 149 76 156 11 161 68 91 8 | 0 183 593 357 5 68 42 1 596 472 317 550 193 21 680 165 258 16 459 74 | 0 20 69 50 0 5 4 0 91 63 40 85 21 53 0 19 113 | 0 39 152 96 8 9 0 171 118 88 147 47 103 2 223 39 60 | 0 54 251 150 1 11 10 0 309 188 116 263 87 157 2 | 0 6 28 19 0 3 3 1 1 1 1 2 2 2 2 10 20 3 3 3 4 27 10 20 20 3 7 10 10 10 10 10 10 10 10 10 10 10 10 10 | 0 0 1 7 7 0 0 0 0 1 1 6 3 3 1 1 0 0 0 0 0 0 0 0 0 0 0 0 0 0 0 0 | 0 323 7 0 0 0 0 34 112 29 10 8 0 3 3 3 29 10 8 0 0 2 4 10 2 4 10 10 10 10 10 10 10 10 10 10 10 10 10 | 0 15 75 45 0 2 2 1 0 108 54 32 91 29 29 33 | 0 11 53 39 0 6 1 1 0 52 30 19 71 24 52 0 3 4 52 | 0 54 98 63 2 22 10 1 108 108 108 56 76 8 8 99 99 19 | 0 2 12 5 0 0 0 14 12 2 2 2 1 3 0 0 0 0 14 12 3 5 0 0 0 0 14 15 15 15 15 15 15 15 15 15 15 15 15 15 | 0 6 15 7 0 0 0 18 4 8 15 5 5 5 8 0 14 2 2 10 |
| PLAYER Anderson Beane Brunansky Bush David David David Davidson Espinoza Fontenot Gaetti Gagne Hatcher Hrbek Laudner Lombardoza Pittaro Puckett Reed Salas Sanchez Smalley Washington Woods | 213 226 269 200 118 214 000 287 250 278 267 244 227 095 328 238 233 2125 233 2125 234 244 227 | 1 80 157 130 5 36 37 1 157 156 115 149 176 156 111 161 168 91 8 8 91 | 0 183 593 357 5 68 42 2 1 596 472 317 550 193 453 21 680 165 258 459 | 0 20 69 50 0 5 4 0 91 63 40 85 21 53 0 119 138 288 119 | 0 39 152 96 1 8 9 0 171 118 88 147 47 47 103 2 223 39 60 2 | 0 54 251 150 1 1 10 0 309 188 116 263 87 157 2 2 5 365 53 | 0 6 28 19 0 3 1 1 1 2 22 27 27 27 20 0 3 3 4 10 20 0 0 0 0 0 0 0 0 0 0 0 0 0 0 0 0 0 | 0 0 1 1 7 0 0 0 0 0 0 1 6 6 3 3 1 0 0 5 6 6 1 4 4 6 6 6 6 6 7 7 8 8 8 8 8 8 8 8 8 8 8 8 8 | 0 33 7 0 0 0 0 34 12 3 29 10 8 0 3 2 3 2 3 2 2 8 0 0 2 2 2 3 2 2 2 3 2 3 2 3 2 3 2 3 2 3 | 0 15 75 45 0 2 1 108 54 32 91 29 29 29 33 0 96 96 93 | 0 11 53 39 0 6 1 1 0 52 30 19 71 24 52 0 34 16 18 | 0 54 98 63 2 22 10 1 108 108 26 81 56 76 76 8 99 19 32 8 | 0 2 12 5 0 0 0 14 12 2 2 2 1 3 0 0 0 0 14 12 3 5 0 0 0 0 14 15 15 15 15 15 15 15 15 15 15 15 15 15 | 0 6 15 7 0 1 1 0 18 4 4 8 8 15 5 8 8 0 14 12 2 2 10 0 0 0 0 0 0 0 0 0 0 0 0 0 0 0 |
| PLAYER Anderson Beane Brunansky Bush David David Davidson Espinoza Fontenot Gaetti Gagtne Hatcher Hibbek Laudner Lombandozzi Pritaro Pricket Reed Salas Sanchez Smalley Washington | 213 256 269 200 118 214 000 287 250 278 267 244 227 095 328 233 125 246 233 125 246 257 | 1 80 157 130 5 36 37 1 157 156 115 149 76 156 11 161 68 91 8 | 0 183 593 357 5 68 42 1 596 472 317 550 193 21 680 165 258 16 459 74 | 0 20 69 50 0 5 4 0 91 63 40 85 21 53 0 119 13 28 15 59 | 0 399 152 96 1 8 9 0 171 118 88 147 47 103 2 223 39 60 2 2113 19 | 0 54 251 150 1 10 0 0 188 116 263 87 157 2 2 365 5 365 5 33 9 9 9 | 0 6 28 19 0 3 1 22 22 13 27 10 20 0 3 3 4 22 27 10 20 20 20 20 20 20 20 20 20 20 20 20 20 | 0 0 1 7 0 0 0 0 0 0 1 1 1 5 5 0 0 0 0 0 0 1 1 1 1 | 0 323 7 0 0 0 0 34 112 29 10 8 0 3 3 3 29 10 8 0 0 2 4 10 2 4 10 10 10 10 10 10 10 10 10 10 10 10 10 | 0 15 75 45 0 2 1 108 54 32 91 29 33 0 96 9 9 33 1 | 0 111 53 39 0 6 6 1 1 0 52 30 19 71 24 52 0 3 4 16 18 18 18 | 0 54 98 63 2 22 10 108 108 26 81 56 76 8 8 9 19 32 8 8 8 19 | 0 2 12 5 0 0 0 14 12 2 2 1 3 0 0 2 1 3 0 0 2 1 1 3 0 0 0 0 0 0 0 0 0 0 0 0 0 0 0 0 0 | 0 6 15 7 0 0 0 18 4 8 15 5 5 5 8 0 14 2 2 10 |
| PLAYER Anderson Beane Brunansky Bush David David Davidson Espinoza Fontenot Gaetti Gagne Hatcher Hatcher Hrbek Laudner Lombardeza Pritara Puckett Reed Salas Sanchez | 213 226 269 200 214 000 287 250 278 267 244 227 233 328 233 235 235 235 235 235 235 235 235 235 | 1 80 157 130 5 5 157 156 156 115 161 161 68 91 18 143 48 23 | 0 183 593 357 5 68 42 1 1 596 472 317 550 193 453 21 680 165 258 258 258 459 472 | 0 20 69 50 0 5 4 0 91 63 40 85 21 119 13 28 15 55 | 0 399 152 96 1 8 8 9 0 171 118 88 88 147 47 47 2 223 39 60 2 113 19 9 | 0 54 2251 1150 11 10 0 309 188 116 263 87 27 25 365 53 99 2 2 201 34 34 | 0 6 28 19 0 3 1 1 1 2 22 27 27 27 20 0 3 3 4 10 20 0 0 0 0 0 0 0 0 0 0 0 0 0 0 0 0 0 | 0 0 1 7 0 0 0 0 0 0 1 1 5 5 0 0 6 6 6 6 6 1 4 4 0 0 0 0 0 0 0 0 0 0 0 0 0 0 0 0 0 | 0 33 7 0 0 0 0 34 12 33 29 10 8 8 0 31 2 2 2 2 2 2 2 2 3 | 0 155 75 45 0 2 2 1 1 0 108 54 32 91 29 29 96 96 96 93 33 1 5 5 7 | 0 11 53 39 0 6 1 1 0 52 30 19 71 24 25 0 34 16 18 | 0 548 98 63 2 2 22 22 10 1 108 108 108 81 56 8 8 99 19 32 8 8 80 80 5 | 0 2 12 5 0 0 0 14 12 2 2 1 3 0 20 20 20 1 3 | 0 6 15 7 0 1 1 0 18 4 4 8 8 15 5 8 8 0 14 12 2 2 10 0 0 0 0 0 0 0 0 0 0 0 0 0 0 0 |
| PLAYER Anderson Beane Brunansky Bush David David David Davidson Espinoza Fontenot Gaerti Gagre Hatcher Hrbek Laudner Lumbardozzi Pittaro Puckett Reed Salas Sanchez Sannaley Washington Woods TOTALS Pitching: (14th in A.L.) | 213 226 269 200 214 000 287 250 278 267 267 227 244 227 328 233 328 233 233 235 246 250 278 277 277 287 277 287 277 287 287 287 | 1 80 157 130 36 37 1 157 156 115 149 76 116 156 111 68 91 18 8 91 143 48 23 | 0 183 593 357 5 68 42 1 1 596 472 317 550 193 453 21 258 16 459 474 258 16 479 27 28 | 0 20 20 30 40 40 40 40 40 40 40 40 40 40 40 40 40 | 0 399 152 96 1 1 8 8 9 0 171 118 88 147 103 22 22 39 60 21 13 19 9 | 0 54 251 150 10 10 10 10 309 188 116 263 87 157 2 2 365 53 99 9 2 201 34 16 2369 | 0 0 6 28 28 19 0 0 3 3 1 1 2 27 20 0 0 3 3 7 2 7 2 20 2 20 3 3 3 2 7 7 2 2 7 2 2 7 2 2 7 2 7 2 7 2 | 0 0 1 1 7 0 0 0 0 0 0 1 1 1 0 0 0 0 0 0 | 0 3 3 7 0 0 0 0 34 12 3 3 29 10 8 0 0 3 12 29 20 20 20 20 20 20 20 20 20 20 20 20 20 | 0 155 75 45 0 0 108 54 32 91 91 29 33 0 9 9 9 33 1 1 1 8 | 0 111 53 39 0 6 6 1 52 30 19 71 24 52 0 0 34 16 18 18 18 3 3 5 5 5 7 7 7 7 7 7 8 9 9 9 9 9 9 9 9 9 9 9 9 9 | 0 54 98 63 22 10 1 08 108 26 81 56 76 8 8 99 199 199 32 8 8 80 20 7 7 | 0 2 2 112 5 0 0 0 14 112 2 2 1 3 3 0 0 2 2 2 1 3 0 0 0 1 1 4 1 2 1 2 2 2 2 2 2 1 3 0 0 0 0 0 0 0 0 0 0 0 0 0 0 0 0 0 0 | 0 |
| PLAYER Anderson Beane Brunansky Bush David David David Davidson Espinoza Fontenot Gaetti Gagtne Hatcher Htbek Laudner Lombardozzi Pritario Pricket Salas Sanchez Sanchez Smalley Washington Woods TOTALS PLAYER | 213 256 269 200 118 214 000 287 267 267 244 227 005 268 227 328 227 328 227 328 227 328 227 328 227 328 227 328 227 328 328 328 328 328 328 328 328 328 328 | 1 800 157 157 130 5 6 36 37 1 157 156 115 156 111 161 168 91 448 23 162 | 0 183 593 357 68 42 2 1 596 472 317 550 193 21 1453 21 68 68 472 472 473 453 21 21 453 453 21 453 453 453 453 453 453 453 453 453 453 | 0 200 200 200 200 200 200 200 200 200 2 | 0 399 152 96 1 1 1 1 1 1 1 1 1 1 1 1 1 1 1 2 2 2 3 3 9 2 2 1 1 3 3 3 9 6 1 1 1 1 1 1 2 3 3 3 3 3 3 3 3 3 3 3 3 3 | 0 54 251 150 11 11 0 0 309 1188 1188 116 263 87 157 27 365 29 22 201 34 16 202 201 34 16 202 202 202 202 202 202 202 202 202 20 | 0 0 6 6 28 19 9 0 0 3 3 1 1 257 SV | 0 0 1 7 0 0 0 0 0 1 6 6 6 5 5 0 0 0 0 0 0 0 0 0 0 0 0 0 0 0 | 0 33 7 0 0 0 34 12 32 32 10 8 8 0 0 29 10 29 10 4 4 4 4 4 4 4 4 4 4 4 4 4 4 4 4 4 4 | 0 155 75 45 0 2 2 1 1 0 108 54 32 29 33 30 96 96 96 97 57 57 | 0 111 53 39 0 6 1 1 0 52 30 71 24 34 34 34 18 18 18 3 3 501 | 0 54 98 63 22 10 1 108 108 26 26 76 8 99 199 199 32 8 80 20 7 8 | 0 2 2 12 5 0 0 14 12 2 2 2 3 0 0 20 20 1 3 3 0 2 0 8 1 1 1 1 1 1 1 1 1 1 1 1 1 1 1 1 1 1 | 0 6 15 7 0 0 0 18 44 48 8 15 55 8 0 144 2 2 10 0 0 123 |
| PLAYER Anderson Beane Brunansky Bush David David David Davidson Espinoza Fontenot Gaetti Gagne Hatcher Hatcher Hrbek Laudner Lombardoza Pritara Puckett Reed Salas Sanchez Sanchez Sanchez Smaller Washington Woods TOTALS PLAYER Agosto | 213 226 269 200 214 000 287 250 278 267 267 227 244 227 328 233 328 233 233 235 246 250 278 277 277 287 277 287 277 287 287 287 | 1 800 157 1300 157 1300 15 36 37 1 157 155 149 157 166 156 151 161 161 161 161 161 161 161 | 0 183 593 357 5 68 42 1 596 472 317 550 193 453 251 258 16 459 459 459 459 459 459 459 459 459 459 | 0 200 69 69 50 0 0 0 0 0 0 0 0 0 0 0 0 0 0 0 0 0 0 | 0 399 152 96 1 1 8 8 9 0 171 118 88 147 103 22 22 39 60 21 13 19 9 | 0 0 54 251 150 150 150 150 150 150 150 150 150 1 | 0 66 28 19 0 0 3 3 1 1 0 0 3 4 2 2 2 2 0 1 3 3 3 1 1 2 2 2 2 0 0 0 3 3 7 1 0 0 0 0 0 0 0 0 0 0 0 0 0 0 0 0 0 0 | 0 0 1 7, 0 0 0 0 0 1 1 5 5 0 0 0 0 0 0 0 0 0 0 0 | 0 3 3 7 7 0 0 0 0 34 110 3 29 110 3 31 2 8 8 0 2 0 2 0 4 2 2 196 | 0 155 75 45 0 2 2 1 0 108 54 32 32 39 2 91 29 33 33 33 1 1 1 8 700 | 0 111 53 39 0 6 1 1 0 52 30 30 19 71 24 52 0 34 16 18 18 3 3 3 3 3 5 5 5 5 5 5 7 7 7 8 8 8 8 8 9 8 9 8 9 9 9 9 9 9 9 9 | 0 54 98 63 2 22 10 108 108 108 81 56 76 88 99 19 32 8 80 21 5 977 | 0 2 2 12 5 0 0 14 12 2 2 1 3 0 2 2 1 3 0 0 0 0 0 0 14 12 12 12 12 12 12 12 13 14 14 15 16 16 16 16 16 16 16 16 16 16 16 16 16 | 0 6 15 7 7 0 1 1 0 0 0 1 8 8 8 15 5 8 8 0 0 1 1 4 1 2 2 1 1 0 0 0 1 2 3 5 0 0 1 2 3 5 0 9 |
| PLAYER Anderson Beane Brunansky Bush David David David Davidson Espinoza Fontenot Gaetti Gagtne Hatcher Htbek Laudner Lombardozzi Pritario Pricket Salas Sanchez Sanchez Smalley Washington Woods TOTALS PLAYER | 213 256 269 200 118 214 000 287 267 267 244 227 005 268 227 328 227 328 227 328 227 328 227 328 227 328 227 328 227 328 328 328 328 328 328 328 328 328 328 | 1 800 157 157 130 5 6 36 37 1 157 156 115 156 111 161 168 91 448 23 162 | 0 183 593 357 68 42 2 1 596 472 317 550 193 21 1453 21 68 68 472 472 473 453 21 21 453 453 21 453 453 453 453 453 453 453 453 453 453 | 0 200 200 200 200 200 200 200 200 200 2 | 0 399 152 96 1 1 1 1 1 1 1 1 1 1 1 1 1 1 1 2 2 2 3 3 9 2 2 1 1 3 3 3 9 6 1 1 1 1 1 1 2 3 3 3 3 3 3 3 3 3 3 3 3 3 | 0 54 251 150 11 11 0 0 309 1188 1188 116 263 87 157 27 365 29 22 201 34 16 202 201 34 16 202 202 202 202 202 202 202 202 202 20 | 0 0 6 6 28 19 9 0 0 3 3 1 1 257 SV | 0 0 1 7 0 0 0 0 0 1 6 6 6 5 5 0 0 0 0 0 0 0 0 0 0 0 0 0 0 0 | 0 33 7 0 0 0 34 12 32 32 10 8 8 0 0 29 10 29 10 4 4 4 4 4 4 4 4 4 4 4 4 4 4 4 4 4 4 | 0 155 75 45 0 2 2 1 1 0 108 54 32 29 33 30 96 96 96 97 57 57 | 0 111 53 39 0 6 1 1 0 52 30 71 24 34 34 34 18 18 18 3 3 501 | 0 54 98 63 22 10 1 108 108 26 26 76 8 99 199 199 32 8 80 20 7 8 | 0 2 2 12 5 0 0 14 12 2 2 2 3 0 0 20 20 1 3 3 0 2 0 8 1 1 1 1 1 1 1 1 1 1 1 1 1 1 1 1 1 1 | 0 6 15 7 0 0 0 18 44 48 8 15 55 8 0 144 2 2 10 0 0 123 |
| PLAYER Anderson Beane Brunansky Bush David David David Davidson Espinoza Fontenot Gaetti Gaetti Gaetti Ludher Hatcher Hrbek Prittaro Reed Salas Sanchez Sanalley Washington Woods TOTALS PITCHING: (14th in A.L.) PritAYER Agosto Anderson Afriberton | 213 226 269 200 200 214 000 287 250 278 267 267 244 227 095 328 236 233 125 246 257 321 281 | 1 1 8 0 157 130 157 130 157 130 156 156 156 156 156 156 156 156 156 156 | 0 183 183 183 593 357 5 68 422 472 317 550 193 453 21 680 258 165 258 459 74 28 5531 | 0 20 69,50 0 5,5 4 4 0 91,63 85,22 119,28 119,5 5,741 | 0 39 152 96 1 18 8 9 9 0 0 171 118 8 88 147 47 47 2 2 2 3 3 9 6 6 0 0 171 113 2 2 2 2 3 3 9 10 10 10 10 10 10 10 10 10 10 10 10 10 | 0 0 54 251 150 150 150 150 150 150 150 150 150 1 | 0 66 28 19 0 3 3 1 1 0 0 4 22 22 13 3 27 10 0 0 3 3 4 27 20 0 0 0 0 0 0 0 0 0 0 0 0 0 0 0 0 0 | 0 0 0 1 7 7 0 0 0 0 0 1 1 6 6 6 6 6 6 6 1 4 4 0 0 0 399 | 0 3 3 3 7 0 0 0 0 0 3 4 12 3 3 29 10 0 0 0 0 0 0 0 0 0 0 0 0 0 0 0 0 0 0 | 0 15 45 0 2 1 108 108 154 29 9 9 9 9 1 1 1 8 7 7 7 7 7 7 7 8 7 8 7 9 1 1 8 1 8 1 8 1 8 1 8 1 8 1 8 1 8 1 8 | 0 111 53 39 66 6 6 1 1 1 1 1 1 1 1 1 1 1 1 1 1 1 1 | 0 54 8 98 8 80 81 99 99 99 98 8 8 80 81 1 1 1 1 1 1 1 9 | 0 2 2 5 5 0 0 0 14 12 2 2 2 1 3 3 0 0 20 20 1 3 8 1 8 8 1 | 06 615 77 00 10 00 18 4 4 8 8 8 15 5 5 10 00 123 |
| PLAYER Anderson Beane Brunansky Bush David David David Davidson Espinoza Fontenot Gaetti Gagne Hatcher Hatcher Hrbek Laudner Lombardoza Pritara Puckett Reed Salas Sanchez Sanchez Sanchez Smaller Washington Woods TOTALS PLAYER Agosto | 213 256 269 269 200 118 214 0000 287 250 250 278 267 244 227 095 328 233 328 235 125 246 245 245 257 321 281 | 1 80 80 157 130 157 130 157 130 156 115 156 115 156 111 156 111 156 156 | 0 183 183 183 593 357 5 68 422 472 317 550 193 453 21 680 258 165 258 459 74 28 5531 | 0 20 20 20 20 20 20 20 20 20 20 20 20 20 | 0 39 39 152 96 1 1 1 1 1 1 1 1 1 1 1 1 1 1 1 1 1 1 | 0 0 54 251 150 150 150 150 150 150 150 150 150 1 | 0 66 288 199 0 3 3 34 222 27, 10 200 37, 6 6 7, 7 20 20 3 3, 1 1 20 20 20 20 3 3 1 1 20 20 20 3 3 7 1 20 20 20 20 20 20 20 20 20 20 20 20 20 | 0 0 0 1 1 7 7 7 1 0 0 0 0 0 1 1 1 1 1 1 | 0 3 3 3 3 3 3 3 3 3 3 3 3 3 3 3 3 3 3 3 | 0 15 45 0 2 1 108 54 54 9 9 9 9 9 9 7 7 7 | 0 111 33 39 0 6 6 1 1 0 0 30 30 19 24 52 24 52 24 16 6 18 8 3 3 3 5 5 5 5 5 5 5 5 5 5 5 5 5 5 5 | 0 54 98 63 2 22 10 108 108 108 81 56 76 88 99 19 32 8 80 21 5 977 | 0 2 2 12 5 0 0 0 0 1 14 1 2 2 2 2 3 3 0 0 0 0 1 2 1 1 2 1 2 1 2 1 2 1 1 1 1 1 | 06 615 77 00 10 00 18 44 45 55 58 80 00 123 |
| PLAYER Anderson Beane Brunansky Bush David David David Davidson Espinoza Fontenot Gaetti Gagne Hatcher Hrbek Laudner Lumbardozz Pittar Prukett Reed Salas Sanchez Smalley Washington Woods TOTALS Pitching: (14th in A.L.) PLAYER Anderson Anderson Anderson Anderson Anderson Atherton Blyleven Burtt Butt Butt Butt Butt Butt Butt But | 213 226 226 2269 2200 118 2214 0000 287 250 250 278 267 267 267 244 227 233 125 233 125 246 233 125 246 233 125 246 257 321 261 | 1 80 157 130 157 130 157 130 157 157 156 156 156 156 156 156 156 156 156 156 | 0 183 593 355 5 68 42 472 317 317 21 193 455 21 16 459 74 15 16 459 74 74 75 74 75 74 75 76 76 76 76 76 76 76 76 76 76 76 76 76 | 0 20 20 50 0 0 0 0 0 0 0 91 1 63 40 22 1 22 1 5 5 5 4 4 0 0 1 1 1 1 1 1 1 1 1 1 1 1 1 1 1 1 | 0 39 39 152 96 6 1 1 118 88 88 88 147 103 33 39 9 144 145 2 223 39 9 144 6 0 0 144 15 16 16 17 18 18 18 18 18 18 18 18 18 18 18 18 18 | 0 54 251 150 1 1 1 1 0 0 309 188 116 263 263 27 365 53 99 2 2 2 2 34 16 2369 8 8 8 9 9 9 9 9 9 9 9 9 9 9 9 9 9 9 9 | 0 66 288 19 0 0 3 3 1 1 22 27 7 1 1 0 0 2 0 0 0 3 3 4 2 2 2 7 7 7 0 0 0 0 0 0 0 0 0 0 0 0 0 0 | 0 0 0 1 1 1 1 0 0 0 0 0 0 0 0 0 0 0 0 0 | 0 3 23 23 0 0 0 0 34 12 12 3 3 3 29 10 8 8 0 0 2 2 1 2 1 2 1 2 1 2 1 2 1 2 1 2 1 1 2 1 | 0 15 75 45 45 0 0 0 0 0 108 54 32 29 9 9 9 9 9 9 5 7 5 7 5 7 7 7 7 7 7 7 7 | 0 11 11 13 13 39 0 6 6 1 1 2 30 19 19 2 2 4 3 4 3 3 3 3 3 3 9 1 1 2 4 3 5 2 5 2 3 3 3 3 3 3 3 3 3 3 3 3 3 3 3 | 0 54 8 98 8 80 81 99 99 99 98 8 8 80 81 1 1 1 1 1 1 1 9 | 0 2 12 5 0 0 2 2 0 0 14 12 2 2 2 1 1 3 3 0 0 0 1 4 1 2 2 2 1 1 2 2 2 1 1 1 1 1 1 1 1 1 | 0 15 15 17 7 7 7 7 7 7 7 7 7 7 7 7 7 7 7 |
| PLAYER Anderson Beane Brunansky Bush David David David Davidson Espinoza Fontenot Gaetti Gagtne Hatcher Introducer Hotsher Hot | 213 226 269 200 214 214 227 287 227 227 226 226 226 226 226 226 226 22 | 1 1 90 90 90 90 90 90 90 90 90 90 90 90 90 | 0 183 593 355 56 66 42 42 1 1 2 1 2 1 2 1 2 1 2 1 2 1 2 1 2 | 0 20 20 20 20 20 20 20 20 20 20 20 20 20 | 0 39 39 152 96 1 1 8 8 8 8 177 118 188 88 47 47 47 47 103 39 9 60 2 2 2 2 3 3 9 9 60 0 1 1 1 1 1 1 1 1 1 1 1 1 1 1 1 1 1 | 0 54 251 150 160 10 00 188 116 263 87 157 2565 53 99 20 166 2369 SH0 0 0 0 0 | 0 66.28 199 0 0 0 3 3 1 1 1 20 0 0 22 2 13 27, 0 0 20 0 20 2 20 0 3 3, 1 27, 0 0 20 0 20 0 20 0 10 0 20 0 20 0 20 0 | 0 0 0 0 0 0 0 0 0 0 0 0 0 0 0 0 0 0 0 | 0 0 3 23 7 7 0 0 0 0 0 0 34 12 2 12 18 8 0 0 0 2 0 4 2 2 195 10 10 10 10 10 10 10 10 10 10 10 10 10 | 0 15 75 45 0 0 0 0 0 108 32 2 2 9 9 9 9 9 9 9 7 5 7 7 7 7 7 7 7 8 7 8 7 9 9 9 9 9 9 9 9 9 | 0 1 1 1 1 1 1 1 1 1 1 1 1 1 1 1 1 1 1 1 | 0 54 98 98 653 2 2 22 22 10 10 108 81 108 82 8 8 99 99 12 5 5 977 HR 1 11 11 11 11 11 11 11 11 11 11 11 11 | 0 2 2 12 5 0 0 0 2 2 2 0 0 14 14 12 2 2 2 2 1 3 3 0 0 0 0 0 0 0 0 0 0 0 0 0 0 0 0 0 | 0 15 15 15 15 15 15 15 15 15 15 15 15 15 |
| PLAYER Anderson Beane Brunansky Bush David David David Davidson Espinaza Fontenot Gaetti Gaetti Gagne Hatcher Hrbek Laudner Lombardozzi Pittaro Puckett Reed Salas Sanchez Smaller Smaller Woods TOTALS Pittching: (14th in A.L.) PLAYER Agosto Anderson Altherton Byliven Burtt Bu | 213 226 226 220 200 118 214 000 287 250 250 278 267 267 244 227 332 233 225 236 233 233 125 246 257 321 261 | 1 1 1 1 1 1 1 1 1 1 1 1 1 1 1 1 1 1 1 | 0 183 593 355 56 66 42 42 1 1 2 1 2 1 2 1 2 1 2 1 2 1 2 1 2 | 0 20 20 69 69 69 69 69 69 69 69 69 69 69 69 69 | 0 39 152 96 1 8 8 9 0 171 118 88 88 88 147 47 47 2 2 2 3 3 9 9 6 0 0 2 2 1 1 1 1 1 1 1 1 1 1 1 1 1 1 1 1 | 0 54 251 150 1 10 0 309 188 116 263 87 157 2 365 53 99 2 2 201 34 16 2369 | 0 6 6 8 9 9 9 9 9 9 9 9 9 9 9 9 9 9 9 9 9 | 0 0 0 0 0 0 0 0 0 0 0 0 0 0 0 0 0 0 0 | 0 0 3 2 2 3 7 7 0 0 0 0 0 0 0 0 0 0 0 0 0 0 0 0 0 | 0 15 75 45 0 0 108 54 32 2 1 10 0 108 54 32 2 9 9 9 1 1 1 1 1 1 1 1 1 1 1 1 1 1 1 | 0 1 1 1 1 1 1 1 1 1 1 1 1 1 1 1 1 1 1 1 | 0 54 98 63 2 2 22 22 10 10 108 108 26 8 8 9 9 9 9 9 9 9 9 9 9 1 1 1 1 1 1 1 1 | 0 2 12 5 0 0 0 0 0 14 12 2 2 2 1 1 3 3 0 0 0 14 1 1 1 1 1 1 1 1 0 0 0 0 0 0 0 | 0 6 15 15 15 15 15 15 15 15 15 15 15 15 15 |
| PLAYER Anderson Beane Brunansky Bush David David David Davidson Espinoza Fontenot Gaetti Gagtne Hatcher Hibbek Laudner Lombandozzi Pritaro Pritaro Pritaro Pritaro Totals Sanchez Sanalley Washington Woods TOTALS PICHING: (14th in A.L.) PLAYER Agosto Anderson Afherton Byleven Burtt Butche Davis Filson Fontenot Fontenot Burtt Butche Davis Filson Fontenot | 213 226 269 200 214 214 227 287 227 227 226 226 226 226 226 226 226 22 | 1 1 80 80 1157 1300 157 156 156 156 156 158 115 115 115 115 115 115 115 115 115 | 0 183 593 357 5 5 86 84 47 47 556 472 559 453 453 21 193 453 21 193 453 21 193 453 453 453 453 453 453 453 453 453 45 | 0 20 20 20 20 20 20 20 20 20 20 20 20 20 | 0 1 39 39 152 39 152 39 50 10 10 10 10 10 10 10 10 10 10 10 10 10 | 0 54 251 150 160 10 00 188 116 263 87 157 2565 53 99 20 166 2369 SH0 0 0 0 0 0 | 0 0 6 19 19 19 19 19 19 19 19 19 19 19 19 19 | 0 0 0 0 0 0 0 0 0 0 0 0 0 0 0 0 0 0 0 | 0 0 3 3 2 2 3 5 5 5 5 5 1 3 2 7 2 7 2 2 2 5 5 5 5 1 3 2 7 7 7 3 3 2 7 2 8 2 7 7 8 2 7 8 8 8 8 8 8 8 8 8 8 | 0 15 75 45 0 0 0 0 85 4 32 2 2 9 108 9 9 9 9 9 9 9 9 7 5 7 7 7 7 7 7 7 7 7 7 | 0 11 15 33 39 9 0 6 6 1 1 0 5 2 30 9 9 9 9 9 9 9 9 9 9 9 9 9 9 9 9 9 9 | 0 54 98 98 653 2 2 22 22 10 10 108 81 108 82 8 8 99 99 12 5 5 977 HR 1 11 11 11 11 11 11 11 11 11 11 11 11 | 0 2 12 5 0 0 0 0 14 12 2 2 2 2 1 3 3 0 0 0 14 12 12 2 2 2 1 3 0 0 0 0 0 0 0 0 0 0 0 0 0 0 0 0 0 0 | 0 15 15 15 15 15 15 15 15 15 15 15 15 15 |
| PLAYER Anderson Beane Brunansky Bush David David David Davidson Espinaza Fontenot Gaetti Gaetti Gagne Hatcher Hrbek Laudner Lombardozzi Pittaro Puckett Reed Salas Sanchez Smaller Smaller Pittaro Puckett Reed Pittaro Puckett Reed Salas Sanchez Smaller Smaller Pittaro Puckett Reed Salas Sanchez Smaller Smaller Butther Player Pittaro Purer Puckett Reed Salas Sanchez Smaller Smaller Smaller Butther Pittehing: (14th in A.L.) PLYPER Agosto Anderson Alberton Byliveen Burtt Burtt Burtt Burtt Burtt Burtt Filson Fontenot Frazier | 213 226 269 200 214 214 227 227 227 227 226 226 226 226 226 226 | 1 1 1 1 1 1 1 1 1 1 1 1 1 1 1 1 1 1 1 | 0 183 593 557 58 88 42 47 47 556 472 21 556 680 165 531 17 28 5531 | 0 20 20 20 20 20 20 20 20 20 20 20 20 20 | 0 39 152 96 1 8 8 9 9 0 171 118 888 888 888 2 2 2 2 3 3 9 6 0 0 0 1 1 1 1 1 1 1 1 1 1 1 1 1 1 1 1 | 0 544 251 150 150 10 0 10 10 10 10 10 10 10 10 10 10 10 | 0 6 6 8 9 9 9 9 9 9 9 9 9 9 9 9 9 9 9 9 9 | 0 0 0 0 0 0 0 0 0 0 0 0 0 0 0 0 0 0 0 | 0 0 0 0 0 0 0 0 0 0 0 0 0 0 0 0 0 0 0 | 0 15 15 25 45 0 2 2 1 1 0 108 54 32 2 2 9 9 1 2 2 9 3 3 3 3 3 3 3 3 3 3 1 1 1 1 1 1 1 1 1 | 0 0 11 11 15 3 3 3 9 9 0 6 6 1 1 0 0 5 2 2 0 3 0 0 1 1 1 1 1 1 1 1 1 1 1 1 1 1 1 1 | 0 54 98 63 2 2 22 2 2 10 10 108 108 108 108 108 108 108 108 1 | 0 2 12 5 0 0 0 0 14 12 2 2 2 2 2 2 1 3 0 0 0 0 14 14 12 2 2 2 2 2 2 1 3 0 0 0 0 0 0 0 0 0 0 0 0 0 0 0 0 0 0 | 0 |
| PLAYER Anderson Beane Brunansky Bush David David David Davidson Espinoza Fontenot Gaetti Gagne Hatcher Hrbek Laudner Lumbardozzi Pittaro Puckett Reed Salas Sanchez Sanchez Sanchez Santing Woods TOTALS Pitching: (14th in A.L.) PLAYER Agosto Anderson Anderson Anderson Burtt Bu | 213 226 2269 2200 2200 214 0000 2287 2287 2267 244 227 227 231 2281 W L 1 2. 3 5. 6 5. 7 8. 17 14 0 0 0 0 0 0 0 1 1 4 9 0 1 | 1 1 2 8 80 157 157 158 158 158 158 158 158 158 158 158 158 | 0 183 593 357 5 6 68 42 1 1 2 317 550 680 155 1660 155 258 16 165 258 16 17 22 28 551 17 21 21 21 21 21 21 21 21 21 21 21 21 21 | 0 20 20 20 20 20 20 20 20 20 20 20 20 20 | 0 39 152 96 1 8 8 9 0 171 118 8 88 88 88 147 44 47 47 103 2 2 2 22 3 9 9 60 0 0 0 1 1 1 1 1 1 1 1 1 1 1 1 1 1 1 | 0 54 251 150 10 0 0 309 188 116 263 87 157 2 365 53 99 2 2 201 34 16 2369 8 8 9 0 0 0 0 0 0 0 0 0 0 0 0 0 0 0 0 | 0 0 6 6 6 1 1 | 0 0 0 1 1 7 7 7 7 7 7 7 7 7 7 7 7 7 7 7 | 0 0 0 0 0 0 0 0 0 0 0 0 0 0 0 0 0 0 0 | 0 1 15 15 15 16 16 16 16 16 16 16 16 16 16 16 16 16 | 0 11 11 15 3 39 39 0 6 6 1 0 0 52 30 0 1 1 0 0 52 30 0 1 1 1 1 1 1 1 1 1 1 1 1 1 1 1 1 1 | 0 54 98 63 2 2 22 22 10 10 108 108 26 8 8 9 9 9 9 9 9 9 9 9 9 1 1 1 1 1 1 1 1 | 0 2 2 2 2 2 2 2 4 4 4 7 16 | 0 |
| PLAYER Anderson Beane Brunansky Bush David David David David Davidson Espinoza Fontenot Gaetti Gagtne Hatcher Htbek Laudner Lombardozzi Pritaro Pritaro Pritaro Pritaro Pritaro Totals Sanchez Sanaley Washington Woods TOTALS PLAYER Agosto Anderson Atherton Byleven Burtt. Burtten | 213 256 269 | 1 1 80 80 157 159 159 159 159 159 159 159 159 159 159 | 0 183 593 557 58 88 42 47 47 556 472 21 193 453 21 193 453 21 21 21 21 21 21 21 21 21 21 21 21 21 | 0 20 20 20 20 20 20 20 20 20 20 20 20 20 | 0 39 152 96 1 8 8 9 0 171 118 8 88 88 147 47 47 223 39 9 144 6 0 1 1 1 1 2 2 3 3 9 1 1 1 1 1 1 1 1 1 1 1 1 1 1 1 1 1 | 0 54 251 150 150 150 10 00 11 11 10 10 309 188 116 263 87 157 29 365 53 99 2 2 201 34 16 2369 SH0 0 0 0 0 0 0 0 0 | 0 0 0 3 3 1 1 257 SV 1 0 0 0 0 0 0 0 0 0 0 0 0 0 0 0 0 0 0 | 0 0 0 1 1 7 7 0 0 0 0 0 0 0 0 0 0 0 0 0 | 0 0 3 2 2 2 3 3 2 2 4 2 2 2 2 2 2 2 2 2 3 3 3 3 | 0 15 15 15 16 16 16 16 16 16 16 16 16 16 16 16 16 | 0 11 15 55 52 52 52 51 33 9 9 9 4 8 18 13 55 55 25 25 13 13 15 55 52 52 51 11 15 55 52 52 53 13 15 11 11 15 55 52 52 53 13 | 0 54 98 63 63 22 22 10 10 108 108 81 86 76 8 8 99 99 22 22 8 8 8 80 90 21 11 11 11 11 11 11 11 11 11 11 11 11 | 0 2 12 5 5 6 0 0 14 12 2 2 2 2 1 3 3 0 0 14 12 1 2 2 2 2 2 2 2 2 2 1 1 1 1 1 1 1 | 0 0 0 0 1 1 1 0 0 0 0 1 1 1 1 1 1 1 1 1 |
| PLAYER Anderson Beane Brunansky Bush David David David Davidson Espinoza Fontenot Gaerti Gagre Hatcher Hrbek Laudner Lombardozzi Pittaro Puckett Reed Salas Sanchez Sannaley Washington Woods TOTALS Pitching: (14th in A.L.) PLAYER Adosto Anderson Atherton Bufter Burth Burther Bu | 213 226 2269 2200 2200 214 0000 2287 2287 2267 244 2277 0095 328 233 125 246 257 321 281 W L 1 2 3 3 6 5 8 17 14 1 2 3 6 5 8 17 14 1 4 9 0 0 1 1 0 1 0 1 3 1 | 1 1 80 157 159 159 159 159 159 159 159 159 159 159 | 0 183 593 557 58 88 42 47 47 556 472 21 193 453 21 193 453 21 21 21 21 21 21 21 21 21 21 21 21 21 | 0 20 56 5 5 5 4 0 0 1 1 5 5 5 5 5 741 6 8 5 1 1 1 0 0 0 0 0 0 0 0 0 0 0 0 0 0 0 0 | 0 39 152 96 1 8 8 9 0 171 118 8 88 88 147 47 47 223 39 9 144 6 0 1 1 1 1 2 2 3 3 9 1 1 1 1 1 1 1 1 1 1 1 1 1 1 1 1 1 | 0 54 251 150 10 0 0 188 116 263 87 157 2 365 5 365 2 2 365 2 2 365 2 2 3 3 5 3 5 9 9 9 9 9 9 9 9 9 9 9 9 9 9 9 | 0 0 6 6 6 1 1 | 0 0 0 1 1 7 7 0 0 0 0 0 0 1 1 1 6 6 1 0 0 0 0 1 1 1 1 | 0 0 0 0 0 0 0 0 0 0 0 0 0 0 0 0 0 0 0 | 0 15 15 5 5 6 1 0 0 1 1 0 0 1 1 0 1 0 1 1 0 2 2 9 9 9 9 9 9 9 9 9 9 9 9 9 9 9 9 9 | 0 11 11 15 3 3 3 3 3 9 0 6 6 1 1 0 0 5 2 5 2 5 2 1 3 3 4 1 1 1 1 1 1 1 1 1 1 1 1 1 1 1 1 | 0 54 54 56 63 62 22 22 22 22 10 10 108 108 81 108 85 65 65 76 88 80 99 91 92 93 94 95 97 97 97 97 97 97 97 97 97 97 97 97 97 | 0 2 2 2 2 2 2 2 2 2 2 2 2 2 2 2 2 2 2 2 | 0 0 0 0 0 0 0 0 0 0 0 0 0 0 0 0 0 0 0 |
| PLAYER Anderson Beane Brunansky Bush David David David Davidson Espinoza Fontenot Gaetti Gagtne Hatcher Hrbek Laudner Lombardozzi Pritano Puckett Reed Salas Sanchez Sanchez Smalley Washington Woods TOTALS PItching: (14th in A.L.) PLAYER Agosto Anderson Burtt Burt Bur | 213 256 269 | 1 1 80 80 1157 130 150 150 150 150 150 150 150 150 150 15 | 0 183 593 557 5 8 8 8 42 47 25 47 22 47 22 47 22 45 26 80 16 47 22 28 55 31 45 21 21 21 21 21 21 21 21 21 21 21 21 21 | 0 0 20 56 5 1 1 19 10 10 10 10 10 10 10 10 10 10 10 10 10 | 0 39 152 96 1 1 1 8 8 9 9 171 118 88 88 147 103 2 2 223 3 9 6 0 0 0 0 0 0 0 0 0 0 0 0 0 0 0 0 0 0 | 0 54 251 150 150 150 10 0 10 10 10 10 10 10 10 10 10 10 10 | 0 0 0 0 0 0 0 0 0 0 0 0 0 0 0 0 0 0 0 | 0 0 0 1 1 7 7 0 0 0 0 0 0 0 0 0 0 0 0 0 | 0 0 3 3 2 3 9 9 9 9 9 9 9 9 9 9 9 9 9 9 9 9 | 0 15 55 45 2 2 2 1 1 0 0 108 54 3 2 2 9 9 9 9 9 9 9 9 9 9 7 7 1 1 1 8 8 7 7 7 7 7 7 7 7 7 7 8 8 8 8 | 0 11 15 53 3 39 9 17 17 17 18 18 18 18 18 19 17 17 17 17 18 18 18 18 18 18 18 18 18 18 18 18 18 | 0 54 98 63 63 22 21 10 108 108 81 81 86 76 88 80 99 99 12 22 88 80 80 11 11 11 11 11 11 11 11 11 11 11 11 11 | 0 2 12 5 5 6 0 0 14 12 2 2 2 2 1 3 3 0 0 14 12 12 1 3 3 0 0 8 1 1 1 1 1 1 1 1 1 1 1 1 1 1 1 1 1 | 0 0 0 0 0 0 0 0 0 0 |
| PLAYER Anderson Beane Brunansky Bush David David David Davidson Espinoza Fontenot Gaetti Gagne Hatcher Hrbek Laudner Lombardozzi Pittaro Puckett Reed Salas Sanchez Sannaley Washington Woods TOTALS Pitching: (14th in A.L.) PLAYER Adosto Anderson Atherton Bufter Burth Burth Burther Burt | 213 226 226 2200 200 214 0000 227 227 227 244 227 227 095 232 233 125 246 257 321 281 W L 1 2 3 6 5 8 17 14 0 0 0 0 3 1 8 17 14 0 0 1 0 0 1 1 1 1 0 1 1 0 1 6 1 0 0 2 | 1 1 20 20 20 20 20 20 20 20 20 20 20 20 20 | 0 183 593 357 5 6 68 42 1 1 556 472 2 2 8 8 1 1 1 1 1 1 1 1 1 1 1 1 1 1 1 | 0 20 56 5 5 5 4 0 0 1 1 1 1 1 1 1 1 1 1 1 1 1 1 1 1 1 | 0 39 152 96 1 8 9 0 171 118 88 88 147 103 39 9 1446 0 0 0 15 16 0 0 0 17 17 18 18 18 19 19 19 19 19 19 19 19 19 19 19 19 19 | 0 0 1 54 251 150 150 150 150 150 150 150 150 150 1 | 0 0 6 3 3 1 1 0 0 0 0 0 0 0 0 0 0 0 0 0 0 0 0 | 0 0 0 0 0 0 0 0 0 0 0 0 0 0 0 0 0 0 0 | 0 0 0 0 0 0 0 0 0 0 0 0 0 0 0 0 0 0 0 | 0 15 55 65 60 10 10 10 10 10 10 10 10 10 10 10 10 10 | 0 1 1 1 1 1 1 1 1 1 1 1 1 1 1 1 1 1 1 1 | 0 54 54 58 63 63 62 22 22 10 10 108 108 81 82 86 99 99 22 23 88 80 21 21 21 35 47 47 47 47 47 47 47 47 47 47 47 47 47 | 0 2 2 2 2 2 2 2 2 2 2 2 2 2 2 2 2 2 2 2 | 0 |
| PLAYER Anderson Beane Brunansky Bush David David David Davidson Espinoza Fontenot Gaetti Gagtne Hatcher Hrbek Laudner Lombardozzi Pritano Puckett Reed Salas Sanchez Sanchez Smalley Washington Woods TOTALS PItching: (14th in A.L.) PLAYER Agosto Anderson Burtt Burt Bur | 213 256 269 | 1 1 20 20 20 20 20 20 20 20 20 20 20 20 20 | 0 183 593 557 5 8 8 8 42 47 25 47 22 47 22 47 22 45 26 80 16 47 22 28 55 31 45 21 21 21 21 21 21 21 21 21 21 21 21 21 | 0 20 56 5 5 5 4 0 0 1 1 1 1 1 1 1 1 1 1 1 1 1 1 1 1 1 | 0 39 152 96 1 1 1 8 8 9 9 171 118 88 88 147 103 2 2 223 3 9 6 0 0 0 0 0 0 0 0 0 0 0 0 0 0 0 0 0 0 | 0 54 251 150 150 150 10 0 10 10 10 10 10 10 10 10 10 10 10 | 0 0 0 0 0 0 0 0 0 0 0 0 0 0 0 0 0 0 0 | 0 0 0 1 1 7 7 0 0 0 0 0 0 1 1 1 7 7 0 0 0 0 | 0 0 3 3 2 3 9 9 9 9 9 9 9 9 9 9 9 9 9 9 9 9 | 0 15 55 45 2 2 2 1 1 0 0 108 54 3 2 2 9 9 9 9 9 9 9 9 9 9 7 7 1 1 1 8 8 7 7 7 7 7 7 7 7 7 7 8 8 8 8 | 0 11 15 53 3 39 9 17 17 17 18 18 18 18 18 19 17 17 17 17 18 18 18 18 18 18 18 18 18 18 18 18 18 | 0 54 98 63 63 22 21 10 108 108 81 81 86 76 88 80 99 99 12 22 88 80 80 11 11 11 11 11 11 11 11 11 11 11 11 11 | 0 2 12 5 5 6 0 0 14 12 2 2 2 2 1 3 3 0 0 14 12 12 1 3 3 0 0 8 1 1 1 1 1 1 1 1 1 1 1 1 1 1 1 1 1 | 0 0 0 0 0 0 0 0 0 0 |
| PLAYER Anderson Beane Brunansky Bush David David David Davidson Espinoza Fontenot Gaetti Gagne Hatcher Hrbek Laudner Laudner Laudner Laudner Sanaber Washington Woods TOTALS Pitching: (14th in A.L.) PLAYER Agosto Anderson Burth B | 213 226 226 226 227 | 1 1 80 157 159 159 159 159 159 159 159 159 159 159 | 0 183 593 357 5 6 68 42 1 1 556 472 2 2 8 8 1 1 1 1 1 1 1 1 1 1 1 1 1 1 1 | 0 0 20 56 5 1 1 19 10 10 10 10 10 10 10 10 10 10 10 10 10 | 0 39 152 96 1 8 9 0 171 118 88 88 147 103 39 9 1446 0 0 0 15 16 0 0 0 17 17 18 18 18 19 19 19 19 19 19 19 19 19 19 19 19 19 | 0 0 0 1 1 1 1 1 1 1 1 1 1 1 1 1 1 1 1 1 | 0 0 6 28 3 1 1 0 0 1 1 0 0 1 0 0 0 0 0 0 0 0 0 0 | 0 0 0 0 0 0 0 0 0 0 0 0 0 0 0 0 0 0 0 | 0 0 3 3 2 3 3 2 9 5 5 5 5 5 5 5 5 5 5 5 5 5 5 5 5 5 5 | 0 15 55 45 20 108 32 91 91 92 92 93 33 33 1 15 54 8 700 | 0 1 1 1 1 1 1 1 1 1 1 1 1 1 1 1 1 1 1 1 | 0 | 0 2 2 12 5 5 6 6 6 6 6 6 6 6 6 6 6 6 6 6 6 6 6 | 0 6 155 7 7 7 7 7 7 7 7 7 7 7 7 7 7 7 7 7 7 |

| | | 19 | 87 T | WINS | STA | TIST | ICS | | | _ | | _ | |
|--|--|--|---|--|---|--|--|---|--|--|---|---|--|
| Batting: (10th in A.L.) | | | | | | | .00 | | | | | | |
| LAYER | AVG | G | AB | R | Н | | 2B 3B | HR | RBI | BB | SO | SB | GD |
| laylor | .286 .267 | 20 12 | 49 | 3 | 14 | .15 | 10 | | 6 1 | 5 | 12 | 0 | |
| leane Irunansky | .259 | 155 | 15 532 | 83 | 138 | 6 260 : | 2 C | 0 32 | | 0 74 | 6 104 | 0 11 | 1 |
| ush | .253 | 122 | 293 | 46 | 74 | 121 | 10 2 | 11 | 46 | 43 | 49 | 10 | |
| lutera lavidson | .171 .267 | 51 102 | 111 150 | 7 32 | 19 40 | 27 49 | 5 C | ļ <u>ļ</u> . | 12 14 | 7 13 | 16 26 | 0 9 | |
| aviuson aetti | .257 | 154 | 584 | 95 | 150 | 283 | 36 2 | 31 | 109 | 37 | 92 | 10 | |
| agne | .265 | 137 | 437 | 68 | 116 | 188 | 28 7 | 10 | 40 | 25 | 84 | 6 | 2 |
| ladden | .249 | 121 | 438 | 69 | 109 | | 21 2 | 8 | 38 | 38 | 72 | 25 | |
| łrbek .arkin | .285 .266 | 143 85 | 477 233 | 85 23 | 136 62 | | 20 1 11 2 | 34 | 90 28 | 84 25 | 60 31 | 5 | 1 |
| audner | .191 | 113 | 288 | 30 | 55 | 112 | 7 1 | 16 | 4 | 23 | 80 | ·····i | |
| ombardozzi | .238 | 136 | 432 | 51 | 103 | | 19 3 | 8 | 38 | 33 | 66 | 5 | 1 |
| lewman lieto | .221 .200 | 110 41 | 307 105 | 44 | 68 21 | 93 | 15 5 | 0 | 29 12 | 34 8 | 27 24 | 15 0 | |
| Pittaro | .333 | 14 | 12 | 6 | 4 | 4 | | ······· | | 1 | 0 | ······i | |
| uckett | .332 | 157 | 624 | 96 | 207 | 333 | 32 5 | 28 | 99 | 32 5 | 91 | 12 | 1 |
| alas malley | .378 .275 | 22 110 | 45 309 | 8 | 17 85 | 28 127 | 2 (16 1 | 3. 8 | 34 | <u>5</u> 36 | 6 52 | 0 2 | |
| OTALS | .261 | 162 | 5441 | | | | 58 35 | | 733 | 523 | 898 | 113 | 12 |
| | | | | | | | | | | | | | |
| Pitching: (10th in A.L.) | | | | | | | | | | | | | |
| PLAYER | W L | ERA | <u>G</u> | GS | CG SI | | | | R | ER | HR | BB | S |
| inderson itherton | 1 0 7 5 | 10.95 4.54 | 4 59 | 2 | 0 | 0 0 | | | 15 46 | 15 40 | 3 10 | 10 30 | 5 |
| krenguer | 8 1 | 3.94 | 47 | 6 | ö | 0 4 | 112.0 | 100 | 51 | 49 | 10 | 47 | 11 |
| Bittiger | 1 0 | 5.40 | 3 | ĺ | 0 | 0 0 | 8.1 | 11 | 5 | 5 | 2 | 0 | |
| lyleven | 15 12 | 4.01 | 37 | 37 | 8 | 1 0 | 267.0 | 249 | 132 | 119 | 46 7 | 101 | 19 |
| arlton | 55 | 6.70 4.98 | 9 | 7 | <u>U</u> | 0 0 | 43.0 81.1 | | 35 49 | 32 | 79 | 23 | 2 |
| razier link | 0 5 | 4.98 6.65 | 54 | <u>v</u> | <u>v</u> | 0 2 | 23.0 | 37 | 49 18 | 45 17 | 9 4 | 51 11 | 1 |
| liekro | 4 9 | 6.26 | 19 | 18 | ŏ | Ö Ö | | 115 | | 67 | 11 | 45 | 5 |
| liemann | 1 0 | 8.44 | 6 | 0 | 0 | 0 0 | 5.1 | | 5 | 5 | 0 | 7 | |
| Portugal | 13 | 7.77 | 13 | 7 | 0 | 0 0 31 | 44.0 | 58 70 | 40 | 38 | 13 | 24 | 2 |
| eardon chatzeder | 88 | 4.48 6.39 | 63 | | <u>U</u> | 0 31 | 80.1 43.2 | 64 | 41 | 40 31 | 14 8 | 28 18 | 3 |
| mith | ·····i | 4.96 | 7 | | 0 | 0 0 | | | 10 | 9 | 3 | 6 | |
| mithson | 1 0 4 7 | 5.94 | 21 | 20 | Ö | 0 0 | 109.0 | 126 | 76 | 9 72 | 3 17 | 38 | |
| traker | 8 10 | 4.37 | 31 | 26 | 1 | 0 0 | | | 79 | 75 | 24 | 59 | 7 |
| iola Otals | 17 10 85 77 | 2.90 4.63 | 36 162 | 36 | 16 | 1 0 4 39 | | | 91 806 | 81 734 | 29 210 | 66 564 | 19 99 |
| UIALS | 03 77 | 4.03 | 102 | | 10 | 4 33 | 1427.1 | 1403 | 000 | 734 | 210 | 304 | 33 |
| Batting: (2nd in Majors) PLAYER | AVG | G | AB | R | н | TB 2 | 2B 3B | HR. | RBI | ВВ | SO | SB | GDI |
| Baker | | | | | | | | | | | | | |
| | .000 | 11 | 7 | 1 | 0 | 0 | 0 0 | | 0 | 0 | 5 | 0 | |
| Brunansky | .184 .294 | 14 16 | 7 49 17 | 1 5 3 | 9 5 | 0 13 5 | 0 C | | | | | 1 | |
| Brunansky Bullock Bush | .184 .294 .261 | 14 16 136 | 7 49 17 394 | 5 3 51 | 9 5 103 | 0 13 5 171 | 0 0 1 0 0 0 20 3 | 0 1 1 0 14 | 0 6 3 51 | 0 7 3 58 | 5 11 1 49 | 1 1 8 | |
| Brunansky Bullock Bush Christensen | .184 .294 .261 .263 | 14 16 136 23 | 7 49 17 394 38 | 5 3 51 5 | 9 5 103 10 | 0 13 5 171 3 | 0 C | 0 1 1 1 0 | 0 6 3 51 5 | 0 7 3 58 3 | 5 11 1 49 5 | 1 1 8 0 | |
| Brunansky Bullock Bush Christensen Davidson | | 14 16 136 23 100 | 7 49 17 394 38 106 | 5 3 51 5 22 | 9 5 103 10 23 | 0 13 5 171 14 33 | 0 0 1 0 0 0 20 3 | 0 1 0 14 0 1 1 | 0 6 3 51 5 10 | 0 7 3 58 3 | 5 11 1 49 5 20 | 1 1 8 0 3 | |
| Brunansky Bullock Bush Christensen | | 14 16 136 23 100 20 133 | 7 49 17 394 38 106 41 468 | 5 3 51 5 22 6 6 | 9 5 103 10 23 12 141 | 0 13 5 171 14 33 19 258 | 0 0 1 0 20 3 4 0 7 0 1 0 29 2 | 0 1 0 14 0 1 1 2 28 | 0 6 3 51 5 10 15 88 | 0 7 3 58 3 10 | 5 11 1 49 5 20 8 | 1 8 0 3 0 7 | i |
| Brunansky Juliock Sush Christensen Javidson Jwyer Saetti Jagne | | 14 16 136 23 100 20 133 149 | 7 49 17 394 38 106 41 468 461 | 5 3 51 5 22 6 6 66 | 9 5 103 10 23 12 141 109 | 0 13 5 171 14 33 19 258 28 | 0 0 1 0 0 0 20 3 4 0 7 0 1 0 29 2 | 0 1 0 14 0 1 2 28 | 0 6 3 51 5 10 15 88 48 | 0 7 3 58 3 10 13 36 27 | 5 11 1 49 5 20 8 85 110 | 1 1 8 0 3 0 7 | |
| runansky Juliock Jush bristensen Javidson Javidson Jagetti Jagetti Jagete | | 14 16 136 23 100 20 133 149 | 7 49 17 394 38 106 41 468 461 576 | 5 3 51 5 22 6 6 66 70 | 9 5 103 10 23 12 141 109 | 0 13 5 171 14 33 19 258 183 232 | 0 0 0 0 0 0 0 0 0 0 0 0 0 0 0 0 0 0 0 | 0 1 0 14 0 1 2 28 14 | 0 6 3 51 5 10 15 88 48 62 | 0 7 3 58 3 10 13 36 27 46 | 5 11 1 49 5 20 8 85 110 | 1 1 8 0 3 0 7 15 28 | 1 1 |
| runansky Uulock uush hristensen avuidson wyer aetti agne ladden | | 14 16 136 23 100 20 133 149 141 60 | 7 49 17 394 38 106 41 468 461 576 | 5 3 51 5 22 6 6 66 70 91 | 9 5 103 10 23 12 141 109 155 49 | 0 13 5 171 14 33 19 258 183 232 | 0 0 0 0 0 0 0 0 0 0 0 0 0 0 0 0 0 0 0 | 0 1 0 14 0 1 2 28 | 0 6 3 51 5 10 15 88 48 62 20 | 0 7 3 58 3 10 13 36 27 46 | 5 11 1 49 5 20 8 85 110 74 | 1 1 8 0 3 0 7 15 28 | 1 1 1 |
| runansky ululock ush hristensen ywyer wyer agrie ladden ladden idrere eer | 184 294 261 263 217 293 301 236 269 295 263 312 | 14 16 136 23 100 20 133 149 141 60 86 | 7 49 17 394 38 106 41 468 461 576 166 304 510 | 5 3 51 5 22 6 6 66 70 91 15 42 75 | 9 5 103 10 23 12 141 109 155 49 80 159 | 0 | 0 0 0 0 0 0 0 0 0 0 0 0 0 0 0 0 0 0 0 | 0 1 0 14 0 1 2 28 14 11 3 1 25 | 0 6 3 51 5 10 15 88 48 62 20 21 | 0 7 3 58 3 10 13 36 27 46 10 40 | 5 11 49 5 20 8 85 110 74 12 47 | 1 8 0 3 0 7 15 28 0 | 1 1 |
| runansky ululock ush hirstensen lavidson vyger ageri ageri agere farper ferr tribek | 184 294 261 263 217 293 301 236 269 295 263 312 267 | 14 16 136 23 100 20 133 149 141 60 86 143 149 | 7 49 17 394 38 106 41 468 461 576 166 304 510 | 5 3 51 5 22 6 6 66 70 91 15 42 75 | 9 5 103 10 23 12 141 109 155 49 80 159 135 | 0 13 5 171 14 33 19 258 183 232 71 99 265 | 0 0 0 0 0 0 0 0 0 0 0 0 0 0 0 0 0 0 0 | 0 1 0 14 0 1 2 28 14 11 3 1 25 8 | 0. 6. 3 51. 5. 10 15. 88. 48. 62. 20. 21. 76. 70. | 0 7 3 58 3 10 13 36 27 46 10 40 67 | 5 11 1 49 5 20 8 85 110 74 12 27 54 | 1 1 8 0 3 0 7 15 28 0 10 | 1 |
| runansky ululiok ush hristensen voyer vyver agential agential agential agential arber terr trick arkin | 184 994 261 263 217 293 301 236 269 265 263 312 267 251 | 14 16 136 23 100 20 133 149 141 60 86 143 149 117 | 7 49 17 394 38 106 41 468 461 576 166 304 505 375 | 5. 3 51 5. 22 6 66 70 91 15 42 75 56 38 | 9 5 103 10 23 12 141 109 155 49 80 159 135 94 | 0 13 5 171 14 33 19 258 183 232 71 99 265 193 153 | 0 0 0 0 1 0 0 0 0 0 0 0 0 0 0 0 0 0 0 0 | 0 0 1 1 1 1 4 1 1 1 1 1 1 1 1 1 1 1 1 1 | 0 6 3 51 10 15 88 48 62 20 21 76 70 | 0 7 3 3 58 3 10 13 36 27 46 10 40 67 68 36 | 5 11 1 29 5 20 8 8 85 110 74 12 47 55 89 | 1 8 0 3 0 7 15 28 0 0 0 3 0 7 | 1 |
| runansky ululock ussh hirstensen avidson vyger ageri ageri aladen arper erer tribek aurkin aurkin aurkin aurkin aurkin aurkin | 184 294 261 263 217 293 301 236 269 295 263 312 267 | 14 16 23 100 20 133 149 141 60 86 143 149 117 | 7 49 17 394 38 106 41 468 461 576 166 304 510 505 375 287 | 53 351 522 666 7091 1542 7556 3834 | 9 5 103 10 23 12 141 109 155 49 80 159 135 | 0 1.13 5.5 5.1771 1.14 3.3 1.19 2.258 1.83 2.32 7.1 9.9 2.65 1.93 1.53 8.8 0 0 | 0 0 0 0 0 0 0 0 0 0 0 0 0 0 0 0 0 0 0 | 0 1 0 14 0 1 2 28 14 11 3 1 25 8 | 0. 6. 3 51. 5. 10 15. 88. 48. 62. 20. 21. 76. 70. | 0 7 3 58 3 10 13 36 27 46 10 40 67 68 36 | 5 11 1 49 5 20 8 85 110 74 12 47 54 55 89 89 | 1 1 8 0 3 0 7 15 28 0 10 | 1 |
| runansky ululock ussh hristensen avudson avudson avudson appre appre alauden alauden arper erer ribek audner audner audner owny owry owry oses | 184 294 261 263 217 293 301 236 269 295 263 312 267 251 209 | 14 16 136 23 100 20 20 133 149 141 60 86 143 149 117 103 | 7 49 17 394 38 106 41 468 461 576 166 304 510 505 375 287 7 | 5 3 51 5 22 6 6 66 66 70 91 15 42 75 56 38 34 0 | 9 5 103 10 23 12 141 109 155 49 80 155 135 94 60 | 0 13 5 5 5 171 14 33 3 19 19 258 183 222 771 99 265 193 153 88 0 0 87 | 0 | 0 0 1 1 0 0 0 1 1 1 1 1 1 1 1 1 1 1 1 1 | 0 6 3 5 1 5 10 15 88 48 62 20 21 21 76 70 54 27 | 0 7 3 58 10 13 36 27 46 40 67 68 36 36 36 | 5 11 1 1 5 20 8 85 110 74 12 47 55 89 89 | 1 1 8 0 3 0 7 15 28 0 10 0 3 0 2 | 1 |
| runansky ululiock uish hirsterisen avudson avudson agree laagree laadden largee lerer tichek audier audier audier audier owwy foses | 184 994 261 261 263 217 293 301 236 269 295 263 312 267 251 209 000 316 | 14 16 136 23 100 20 133 149 141 60 86 143 149 117 103 6 105 | 7 49 17 394 38 106 41 468 461 576 304 510 505 505 287 7 7 206 260 | 5 3 51 5 22 6 6 66 70 91 15 42 75 56 38 34 0 0 33 35 | 9 5 5 103 100 23 12 141 141 109 155 80 159 94 60 0 65 58 | 0 13 5 5 171 14 33 33 19 258 183 232 71 99 265 153 88 0 | 0 C C C C C C C C C C C C C C C C C C C | 0 0 1 1 1 1 1 1 1 1 1 1 1 1 1 1 1 1 1 1 | 0 6 3 3 51 15 15 88 48 62 20 21 76 76 77 27 | 0 7 3 58 3 10 13 36 27 46 10 40 67 68 36 35 | 5 11 49 5 20 8 8 85 110 74 47 54 55 89 89 48 22 21 | 1 1 8 0 3 0 7 15 28 0 0 0 0 3 0 7 15 28 0 0 10 10 10 10 10 10 10 10 10 10 10 10 | 1 |
| runansky ululock ussh bristensen avudson were aeetti aeetti aeetti arpee ere arpee arre arre audner audner audner audner audner audner avvy ooses eevman | 184 294 261 263 217 293 301 226 265 265 265 265 265 267 251 209 000 316 223 067 | 14 16 23 100 20 20 133 149 141 60 86 143 149 117 103 6 | 7 49 17 394 38 106 41 468 461 576 166 304 510 505 287 7 206 60 | 5 3 51 5 22 6 66 70 91 15 42 75 56 38 34 0 33 35 | 9 5 103 10 23 12 141 109 155 49 80 159 135 94 60 0 65 58 | 0 13 5 171 14 33 19 258 183 232 71 99 266 193 153 0 88 0 87 | 0 | 0 0 1 1 1 0 0 1 1 1 1 1 1 1 1 1 1 1 1 1 | 0 6 3 51 5 10 10 15 15 88 88 48 62 20 20 76 70 54 27 0 12 12 | 0 77 3 58 8 3 10 13 36 10 27 46 10 40 40 67 68 36 35 0 0 10 10 10 10 10 10 10 10 10 10 10 10 | 5 11 49 5 20 8 8 85 110 47 47 55 89 89 48 22 21 34 17 | 1 1 8 0 3 0 7 15 28 0 10 0 0 2 0 2 0 | 1 1 |
| runansky Juliock Jush Inistensen avidson vyeer Jeatti agne Jarden Jarden | 184 994 261 261 263 217 293 301 236 269 295 263 312 267 251 209 000 316 | 14 16 136 23 100 20 133 149 141 60 86 143 149 117 103 6 105 | 7 49 17 394 38 106 41 468 461 576 304 510 505 505 287 7 7 206 260 | 5 3 51 5 22 6 6 66 70 91 15 42 75 56 38 34 0 0 33 35 | 9 5 5 103 100 23 12 141 141 109 155 80 159 94 60 0 65 58 | 0 13 5 171 14 33 19 258 183 232 71 99 266 193 153 0 88 0 87 | 0 C C C C C C C C C C C C C C C C C C C | 0 0 1 1 1 1 1 1 1 1 1 1 1 1 1 1 1 1 1 1 | 0 6 3 3 51 15 15 88 48 62 20 21 76 76 77 27 | 0 7 3 58 10 13 36 27 46 40 67 68 36 36 36 | 5 11 49 5 20 8 8 85 110 74 47 54 55 89 89 48 22 21 | 1 1 8 0 3 0 7 15 28 0 0 0 0 3 0 7 15 28 0 0 10 10 10 10 10 10 10 10 10 10 10 10 | 1 1 1 |
| runansky lullock lusch hristersen avvidson wyger agene laiden laiden laiden larper lerr irbek arkin auther ombardozz owy foses ewman | 184 294 261 261 263 217 293 301 236 269 295 263 312 267 261 200 000 316 223 067 356 | 14 166 23 100 20 133 149 141 60 86 143 149 117 103 6 105 105 | 7 49 17 394 38 106 41 468 461 304 576 166 304 510 505 375 287 7 206 660 660 | 5 3 3 51 5 22 6 6 70 91 15 42 75 5 5 6 38 34 0 33 35 1 | 9 5 5 103 10 23 11 10 23 12 12 141 109 155 49 80 159 135 94 60 0 0 65 58 4 4 234 3 3 | 0 13 5 171 14 33 19 258 183 222 71 99 2265 193 153 88 0 0 87 65 | 0 | 0 0 1 1 1 1 1 1 1 1 1 1 1 1 1 1 1 1 1 1 | 0 6 3 3 51 5 10 15 88 48 48 20 21 70 70 54 27 27 27 20 12 | 0 7, 3 58 3 10 13 36 27 46 10 67 67 68 36 35 0 15 29 29 | 5 11 49 5 20 8 8 85 110 47 47 55 89 89 48 22 21 34 17 | 1 1 8 8 0 3 0 7 15 28 0 0 10 0 2 2 0 0 11 15 15 15 10 0 0 0 0 10 10 10 10 10 10 10 10 10 1 | 1 |
| runansky ululock ush hristeisen vyver agent agen | 184 294 291 261 263 217 293 301 236 269 295 263 312 267 209 000 316 223 067 356 | 14 16 23 100 20 20 133 149 141 141 160 86 143 149 117 117 103 60 105 105 24 124 125 | 7 49 17 394 38 106 41 461 576 166 504 510 505 287 7 206 260 657 16 | 5 3 3 51 5 22 6 6 70 91 15 42 75 5 5 6 38 34 0 33 35 1 | 9 5 5 103 10 23 11 10 23 12 12 141 109 155 49 80 159 135 94 60 0 0 65 58 4 4 234 3 3 | 0 13 5 5 171 171 171 171 171 171 171 171 171 | 0 0 0 0 0 0 0 0 0 0 0 0 0 0 0 0 0 0 0 | 0 0 1 1 1 1 1 1 1 1 1 1 1 1 1 1 1 1 1 1 | 0 6 3 3 51 5 10 15 88 48 62 20 76 70 21 75 4 27 0 1 1 9 1 9 1 9 1 9 1 9 1 9 1 9 1 9 1 9 | 0 77 33 10 10 13 36 36 10 46 10 40 40 40 40 15 15 27 15 15 29 11 | 5 11 49 5 20 8 8 85 110 74 12 47 54 55 55 88 22 12 34 13 13 14 15 15 16 17 17 18 18 18 18 18 18 18 18 18 18 18 18 18 | 1 1 8 0 3 0 7 15 28 0 10 0 3 0 2 2 0 11 12 0 0 11 12 0 0 0 0 0 0 0 0 | 1 |
| runansky ululock ussh hirstensen avudson veget jeget j | 184 294 261 262 263 217 293 301 236 269 295 263 312 267 261 209 000 316 223 067 356 188 274 | 14 16 136 23 100 20 133 149 141 60 86 143 149 117 105 105 105 124 158 | 7 49 17 394 38 106 41 468 461 576 166 304 510 505 287 7 206 60 60 657 16 5510 | 5 3 3 51 52 22 6 6 6 6 70 91 15 42 42 75 5 8 38 34 0 0 3 3 3 1 1 1 1 1 1 1 1 1 1 1 1 1 1 1 | 9 5 5 103 110 23 23 12 141 109 155 49 80 159 94 60 0 65 58 4 234 3 3 2 CG Sh | 0 13 5 5 171 171 171 171 171 171 171 171 171 | 0 C C C C C C C C C C C C C C C C C C C | 0 0 1 1 1 1 1 1 1 1 1 1 1 1 1 1 1 1 1 1 | 0 66 3 3 51 5 10 15 88 48 48 62 20 76 76 70 21 12 12 19 0 12 12 12 12 12 12 12 12 12 12 12 12 12 | 0 7 7 3 3 58 3 58 3 5 8 3 5 8 6 27 7 46 6 8 36 35 5 29 1 1 2 3 3 1 5 28 | 5 11 49 20 8 85 110 74 47 47 55 55 89 48 48 2 2 2 2 3 4 3 4 3 4 8 5 5 5 5 7 4 7 4 7 4 7 4 7 4 7 7 8 8 8 8 8 8 8 8 | 1 1 8 8 0 3 0 7 15 28 0 10 0 3 0 2 0 11 12 0 12 0 0 15 0 0 0 0 0 0 0 0 0 0 0 0 0 0 0 0 |] |
| runansky ululiock uisch hirsterisen avvidson avvidson avvidson avger agene laaden laaden larper lerer ribek arkin audner ower ower over over over over over over over ov | 184 294 294 261 261 263 301 236 269 295 263 312 267 251 209 000 316 223 667 356 188 274 | 14 16 136 23 100 20 20 133 149 141 60 86 86 143 149 117 103 60 105 105 105 24 115 12 162 | 7 49 49 17 394 38 106 41 41 468 461 576 166 506 60 657 16 5510 6 300 49 | 5 3 3 51 5 22 6 6 66 66 70 91 15 42 75 38 34 0 0 0 33 33 1 109 1 | 9 5 5 103 110 23 23 12 141 109 155 49 80 159 4 60 0 65 58 4 234 3 3 2 CG SI | 0 13 13 13 14 14 15 14 15 15 16 16 16 16 16 16 16 16 16 16 16 16 16 | 0 C C C C C C C C C C C C C C C C C C C | 0 0 1 1 1 1 1 1 1 1 1 1 1 1 1 1 1 1 1 1 | 0 6 6 7 3 51 15 15 15 15 15 15 15 15 15 15 15 15 | 0 77 3 3 58 8 3 3 10 10 12 27 46 40 67 68 3 35 0 15 29 1 29 1 29 1 5 28 29 1 5 29 1 5 29 1 5 29 1 5 29 1 5 29 1 5 29 1 5 29 29 29 29 29 29 29 29 29 29 29 29 29 | 51 11 12 13 14 14 15 15 14 15 15 16 16 16 16 16 16 16 16 16 16 16 16 16 | 88 8 0 0 3 3 0 7 7 15 28 8 0 0 100 107 15 15 12 0 0 107 107 107 107 107 107 107 107 107 | 1 1 1 1 1 1 1 1 1 1 1 1 1 1 1 1 1 1 1 |
| runansky ullock ush bristensen avudson wyser eedti eedti eedti adoden arpeel eer err rubek arthin audner muhardozzz owry Gose eewman leieto uukett orore OTALS **Itchings (6th in A.L.) LAMER Adderson therton eerenguer | 184 294 294 261 261 267 297 293 301 226 266 266 266 267 267 251 209 000 316 223 0667 356 188 274 W L 16 9 7 5 5 8 4 | 14 16 16 136 23 100 20 120 149 141 60 86 143 117 103 6 6 105 105 105 105 105 105 105 105 106 106 107 107 107 107 107 107 107 107 107 107 | 7 49 49 17 394 38 106 41 41 468 461 576 166 304 510 505 287 7 7 7 60 60 657 166 5510 6 | 5 3 3 51 5 22 6 6 66 66 70 91 15 42 75 38 34 0 0 0 33 33 1 109 1 | 9 5 5 103 110 23 23 12 141 109 155 49 80 159 4 60 0 65 58 4 234 3 3 2 CG SI | 0 1 1 3 1 3 1 1 3 1 1 3 1 1 3 1 1 4 3 3 3 1 1 1 9 2 8 8 1 2 3 2 2 7 1 1 9 9 9 2 6 5 1 1 3 3 1 5 3 8 8 6 6 6 5 4 4 3 3 6 6 6 5 4 5 1 1 0 0 SV | 0 C C C C C C C C C C C C C C C C C C C | 0 0 1 1 1 1 1 1 1 1 1 1 1 1 1 1 1 1 1 1 | 0 6 6 7 3 51 15 15 15 15 15 15 15 15 15 15 15 15 | 0 77 3 3 58 8 3 3 10 10 12 27 46 40 67 68 3 35 0 15 29 1 29 1 29 1 5 28 29 1 5 29 1 5 29 1 5 29 1 5 29 1 5 29 1 5 29 1 5 29 29 29 29 29 29 29 29 29 29 29 29 29 | 5 11 49 5 20 8 85 110 174 112 47 54 54 55 89 89 22 21 34 17 17 34 17 17 83 22 832 | 1 1 8 8 8 0 0 0 3 3 3 0 7 7 7 15 5 28 0 0 0 0 100 100 100 100 100 100 100 10 | 1 1 1 1 1 1 1 1 1 1 1 1 1 1 1 1 1 1 1 |
| runensky ulsöh histensen avdson avdson avdson avdson arger agne laaden arper err ribek araria audner audner owyy ovyy ovyy ovy ovy soese eveman uleto ucheti orve DTALS Pitching: (6th in A.L.) LAYER adderson theron | 184 | 14 16 16 136 23 100 20 20 133 149 141 60 86 143 149 117 103 6 105 24 115 24 115 12 162 | 7 49 17 394 38 106 41 468 468 461 576 166 505 375 287 7 206 60 60 657 657 667 5510 | 5 3 51 51 66 70 91 15 42 75 56 38 34 0 0 0 1 1 759 | 9 5 5 103 110 23 23 12 141 109 155 49 80 159 4 60 0 65 58 4 234 3 3 2 CG SI | 0 1.5 171 14 33 171 19 258 183 232 232 232 39 99 265 3153 88 0 88 7 65 317 22 10 5 10 5 10 5 10 5 10 5 10 5 10 5 1 | 0 C C C C C C C C C C C C C C C C C C C | 0 0 1 0 1 1 1 1 1 1 1 1 1 1 1 1 1 1 1 1 | 0 6 6 7 3 51 5 1 10 15 15 15 15 15 15 15 15 17 10 21 21 21 21 21 21 21 21 21 21 21 21 21 | 0 77 73 33 35 58 8 3 3 6 58 8 3 50 50 50 50 50 50 50 50 50 50 50 50 50 | 5 11 49 5 20 88 85 110 74 12 47 47 54 55 89 88 88 83 117 88 89 88 89 117 88 88 88 88 88 88 88 88 88 88 88 88 88 | 1 8 8 8 0 0 3 3 0 7 7 15 28 0 10 10 1 12 2 12 12 12 12 10 10 10 7 10 7 | 1 1 1 1 1 1 1 1 1 1 1 1 1 1 1 1 1 1 1 |
| runansky ululock ussh bristensen avudson veyer aeetti aeetti aeetti aere elene | 184 | 14 16 16 136 23 100 20 133 149 141 141 60 86 143 149 117 103 6 105 24 158 12 162 ERA 2,45 3,41 3,96 6,00 | 7 49 49 17 394 38 106 41 41 468 461 576 166 304 510 505 287 7 7 7 60 60 657 166 5510 6 | 5 3 3 51 5 22 6 6 66 66 70 91 15 42 75 38 34 0 0 0 33 33 1 109 1 | 9 5 5 103 110 23 23 12 141 109 155 49 80 159 4 60 0 65 58 4 234 3 3 2 CG SI | 0 1.5 171 1.1 1.1 1.1 1.1 1.1 1.1 1.1 1.1 1.1 | 0 C C C C C C C C C C C C C C C C C C C | 0 0 0 1 0 1 0 1 0 1 0 1 0 1 0 1 0 1 0 1 | 0 6 6 3 3 51 15 15 15 15 18 88 48 62 20 21 76 70 54 21 19 0 121 2 710 8 8 8 8 8 8 8 8 8 8 8 8 8 8 8 8 8 8 8 | 0 77 3 3 3 5 8 8 10 10 13 3 6 6 8 8 3 6 5 7 7 7 7 8 1 5 2 8 8 1 5 5 5 5 8 8 4 4 4 8 8 125 125 12 12 12 12 12 12 12 12 12 12 12 12 12 | 5 11 12 45 20 8 8 8 110 74 12 12 14 55 89 88 2 2 2 34 17 83 2 83 83 2 83 84 84 84 84 84 84 84 84 84 84 84 84 84 | 1 8 8 0 0 7 15 28 0 0 0 0 10 10 10 10 10 10 10 10 10 10 1 | 1 1 1 1 1 1 1 1 1 1 1 1 1 1 1 1 1 1 1 |
| runensky uluflock ussh hirstensen avidson avidson avidson agne aladen agree err ribek arken audner mibardozzi owy usses ewman lieto uchett orve DTALS Pitching: (6th in A.L.) LAVER LAVER JUNE ORAL JUNE ORA | 184 | 141 143 166 136 136 136 100 100 100 100 103 133 149 141 141 160 160 160 160 160 160 160 160 160 16 | 7 49 394 38 38 106 44 461 576 505 505 505 260 60 260 60 655 16 550 655 16 16 16 16 16 16 16 16 16 16 16 16 16 | 5 3 3 5 1 5 5 6 6 6 6 6 6 70 1 5 5 5 6 6 6 70 1 5 5 6 6 7 7 7 7 7 7 7 7 7 7 7 7 7 7 7 7 | 9 5 5 103 110 23 23 12 141 109 155 49 80 159 4 60 0 65 58 4 234 3 3 2 CG SI | 0 15 171 171 171 171 171 171 171 171 171 | 0 | 0 0 0 1 | 0 6 6 8 9 9 9 9 9 9 9 9 9 9 9 9 9 9 9 9 9 | 0 7 7 3 3 3 5 8 8 10 0 13 3 6 6 8 8 10 0 15 10 1 | 5 11 11 29 49 8 8 8 8 15 10 74 12 47 54 54 54 58 89 89 22 21 21 34 37 83 83 83 83 83 84 85 85 85 86 87 88 88 88 88 88 88 88 88 88 88 88 88 | 1 1 8 8 8 0 0 0 7 7 15 15 28 8 0 10 0 10 11 12 2 2 0 0 11 17 12 2 2 0 0 10 10 7 10 7 | 1 1 1 1 1 1 1 1 1 1 1 1 1 1 1 1 1 1 1 |
| runansky ulufock uish hirstensen avidson avids | 184 | 141 16 136 23 100 20 100 20 333 349 349 349 141 50 86 86 105 105 105 105 12 162 ERA 2.45 3.41 3.96 6.00 5.43 3.60 0.54 3.38 | 7 49 49 394 48 38 40 46 46 46 576 505 505 505 505 505 505 505 50 | 5 3 5 5 5 6 6 6 7 7 0 7 5 6 5 7 5 6 6 7 5 | 9 5 5 103 103 100 23 110 23 12 141 105 105 105 105 105 105 105 105 105 10 | 0 1.1 3 3 3 1 1 1 1 1 1 1 1 1 1 1 1 1 1 1 | 0.0 0 0 0 0 0 0 0 0 0 0 0 0 0 0 0 0 0 0 | 0 0 0 1 1 1 1 1 1 1 1 | 0.0 | 0 0 7 7 3 3 3 5 8 8 9 10 0 1 13 3 3 6 6 7 7 7 7 7 7 7 7 7 7 7 7 7 7 7 | 5 1 1 1 1 1 1 1 1 1 1 1 1 1 1 1 1 1 1 1 | 1 | 1 1 1 1 1 1 1 1 1 1 1 1 1 1 1 1 1 1 1 |
| runensky ululiook ussh hirstensen avidson avidson avidson agen aladen agre aladen arper err ribek arkin audner mibardozzi movy uses ewman lieto uchett orve DTALS Pitching: (6th in A.L.) LAVER Adesson thereton aritun aritun aritun aritun aritun adesson thereton aritun adesson thereton aritun aritun aritun adesson thereton aritun aritun aritun aritun aritun aritun aladen onzalez ea a | 184 | 144 143 166 136 136 136 137 100 20 100 20 149 141 141 141 143 149 149 145 149 145 145 145 145 145 145 145 145 145 145 | 7 49 17 394 38 38 38 38 41 41 46 46 166 576 505 505 287 7 7 206 65 65 65 16 55 10 65 55 10 65 55 10 65 10 10 10 10 10 10 10 10 10 10 10 10 10 | 5 3 3 5 5 6 6 6 6 70 1 15 5 6 6 6 70 1 15 5 6 6 6 70 1 15 5 6 6 6 70 1 15 5 6 6 7 70 1 1 75 9 1 1 1 1 1 1 1 1 1 1 1 1 1 1 1 1 1 1 | 9 5 5 5 103 104 115 12 12 12 12 12 12 12 12 12 12 12 12 12 | 0 15 171 171 171 171 171 171 171 171 171 | 0.0 0.0 0.0 0.0 0.0 0.0 0.0 0.0 0.0 0.0 | 0 0 1 | 0.0 | 0 0 7 7 7 7 7 7 7 7 7 7 7 7 7 7 7 7 7 7 | 55 5 5 8 8 8 8 5 10 10 12 12 14 4 5 5 10 15 15 15 15 16 16 16 16 16 16 16 16 16 16 16 16 16 | 1 1 8 8 8 0 0 3 3 7 7 15 1 2 2 8 8 10 0 10 7 10 7 10 7 10 7 10 7 10 7 | 1 1 1 1 1 1 1 1 1 1 1 1 1 1 1 1 1 1 1 |
| runensky ulufock ussh hirstensen avidson avids | 184 | 141 16 136 23 100 100 20 313 313 3149 149 149 149 140 160 163 160 160 165 17 162 188 180 1676 1676 1676 1676 1676 1676 1676 167 | 7 49 17 394 38 8 106 44 46 46 166 576 507 507 507 507 507 507 507 507 507 507 | 5 3 3 5 1 1 1 1 1 1 1 1 1 1 1 1 1 1 1 1 | 9 5 5 103 103 104 105 105 105 105 105 105 105 105 105 105 | 0 1.5 1.3 1.3 1.3 1.3 1.3 1.3 1.3 1.3 1.3 1.3 | 0.0 0.0 0.0 0.0 0.0 0.0 0.0 0.0 0.0 0.0 | 0 0 0 1 1 1 1 1 1 1 1 | 0 0 5 1 1 1 1 1 1 1 1 1 1 1 1 1 1 1 1 1 | 0 0 7 7 7 3 8 58 8 8 10 0 0 15 55 5 18 8 125 5 18 8 70 0 8 8 70 8 8 | 5 1 1 1 1 1 1 1 1 1 1 1 1 1 1 1 1 1 1 1 | 1 | 1 1 1 1 1 1 1 1 1 1 1 1 1 1 1 1 1 1 1 |
| runensky uluflock ussh hirstensen avidson avidson avidson agen aladen arper err ribek arikin audner mibardiozzi owry uses ewman lieto uchett orve ottals Pitching: (6th in A.L.) LAYER Adjeson Harton arition ariticn | 184 | 141 142 1636 166 1366 1367 1000 1333 1000 1333 149 149 141 160 163 163 163 165 165 165 165 165 165 165 165 165 165 | 7 49 17 394 38 8 106 44 466 468 468 466 576 505 505 505 505 60 60 65 55 10 60 60 65 55 10 60 60 60 60 60 60 60 60 60 60 60 60 60 | 5 3 3 5 5 6 6 6 6 70 1 15 5 6 6 6 70 1 15 5 6 6 6 70 1 15 5 6 6 6 70 1 15 5 6 6 7 70 1 1 75 9 1 1 1 1 1 1 1 1 1 1 1 1 1 1 1 1 1 1 | 9 5 5 103 103 104 105 105 105 105 105 105 105 105 105 105 | 0 15 171 171 171 171 171 171 171 171 171 | 0.0 0.0 0.1 1 1 1 1 1 1 1 1 1 1 1 1 1 1 | 0 0 0 1 1 1 1 1 1 1 1 | 0.0 | 0 0 7 7 7 7 8 8 8 8 8 3 3 5 8 8 8 5 8 5 8 8 5 8 8 3 3 9 7 0 9 8 8 8 8 8 3 3 5 8 8 5 5 5 5 8 5 8 7 9 9 9 9 9 9 9 9 9 9 9 9 9 9 9 9 9 9 | 5 1 1 1 1 1 1 1 1 1 1 1 1 1 1 1 1 1 1 1 | 1 | 13 \$ 8 8 2 2 2 12 |
| runansky ulliock ush historisen wyddon wyddon wyder eetti agne ladden arper err retek rafkin audner wyman leto uchett broke ritchings (6th in A.L.) LAYER nderson thetron erenguer est lydeven arder udden onzalez esa ala ala ala ala ala ala ala ala ala a | 184 | 141 142 163 164 165 165 165 165 165 165 165 165 165 165 | 7 49 17 394 38 38 41 41 461 556 550 550 550 65 550 65 550 65 550 65 550 65 550 65 550 65 57 57 57 57 57 57 57 57 57 57 57 57 57 | 5 3 3 5 1 5 6 6 6 70 0 7 5 6 5 6 6 7 0 0 7 5 9 6 5 6 6 7 0 0 7 1 0 7 5 9 6 5 6 7 0 0 7 1 0 | 9 5 5 103 103 104 105 105 105 105 105 105 105 105 105 105 | 0 1.5 1.1 1.1 1.1 1.1 1.1 1.1 1.1 1.1 1.1 | 0.0 0.0 0.0 0.0 0.0 0.0 0.0 0.0 0.0 0.0 | 0 0 1 | 0.0 | 0 0 7 7 7 7 7 7 7 7 7 7 7 7 7 7 7 7 7 7 | 5 5 1 1 1 1 2 2 2 832 882 882 9 1 1 1 2 2 1 2 2 1 2 2 1 2 2 1 2 2 1 1 1 2 2 1 | 1 | 13 13 13 13 13 13 13 13 13 13 13 13 13 1 |
| runansky ululock ussh bristensen avidson avids | 184 | 141 142 163 164 165 165 165 165 165 165 165 165 165 165 | 7 49 17 394 38 38 41 46 46 46 576 50 50 50 50 50 50 50 60 65 51 60 60 65 55 10 60 60 65 55 10 60 60 60 60 60 60 60 60 60 60 60 60 60 | 5 3 3 5 1 1 1 1 1 1 1 1 1 1 1 1 1 1 1 1 | 9 5 5 103 103 104 105 105 105 105 105 105 105 105 105 105 | 0 1.5 1.3 1.3 1.3 1.3 1.3 1.3 1.3 1.3 1.3 1.3 | 0 0 0 0 0 0 0 0 0 0 0 0 0 0 0 0 0 0 0 | 0 0 1 | 0 0 5 5 5 5 5 5 5 5 5 5 5 5 5 5 5 5 5 5 | 0 0 7 7 7 7 7 7 7 7 7 7 7 7 7 7 7 7 7 7 | 5 5 1 1 1 1 1 1 1 1 1 1 1 1 1 1 1 1 1 1 | 1 | 1 1 1 1 1 1 1 1 1 1 1 1 1 1 1 1 1 1 1 |
| runansky ulliock ush hirstensen h | 184 | 141 142 163 166 166 167 167 167 167 167 167 167 167 | 7 49 17 394 39 41 41 46 46 166 506 505 510 505 550 66 67 550 68 551 68 56 56 56 56 56 56 56 56 56 56 56 56 56 | 5 3 3 5 1 6 6 6 6 70 0 1 1 5 5 6 5 6 6 6 70 0 1 1 5 5 6 7 6 7 6 7 6 7 6 7 6 7 6 7 6 7 6 7 | 9 5 5 103 103 100 100 100 100 100 100 100 100 | 0 15 171 171 171 171 171 171 171 171 171 | 0.0 0.0 0.0 0.0 0.0 0.0 0.0 0.0 0.0 0.0 | 0 | 0.0 | 0 0 7 7 7 7 7 7 7 7 7 7 7 7 7 7 7 7 7 7 | 5 | 1 | 1 1 1 1 1 1 1 1 1 1 1 1 1 1 1 1 1 1 1 |
| runansky ululock ussh bristensen awdson wydson wydson gere gere gere gere gere ander ander arper err rrhek artrin audner | 184 | 141 142 163 166 163 166 163 166 163 164 164 165 165 165 165 165 165 165 165 165 165 | 7 49 17 394 38 38 38 38 38 44 46 46 166 576 505 505 205 205 205 505 510 505 510 505 510 60 60 55 55 60 60 60 60 60 60 60 60 60 60 60 60 60 | 5 3 3 5 1 1 759 6 S 6 S 2 3 3 3 3 3 3 3 5 1 1 0 0 3 3 3 3 3 5 1 1 0 0 0 0 0 0 0 0 0 0 0 0 0 0 0 0 0 | 9 5 5 103 103 104 105 105 105 105 105 105 105 105 105 105 | 0 15 13 19 19 258 232 71 19 265 193 193 155 265 265 265 265 265 265 265 265 265 2 | 0.0 0.0 0.0 0.0 0.0 0.0 0.0 0.0 0.0 0.0 | 0 0 1 | 0 0 5 0 0 0 0 0 0 0 0 0 0 0 0 0 0 0 0 0 | 0 0 7 7 7 7 7 7 7 7 7 7 7 7 7 7 7 7 7 7 | 55 11 11 19 19 19 19 19 11 11 11 11 11 11 | 1 | 1 1 1 1 1 1 1 1 1 1 1 1 1 1 1 1 1 1 1 |
| runansky ululock ussh bristensen avidson avids | 184 | 144 149 149 149 149 149 149 149 149 149 | 7 49 17 394 48 48 461 461 461 461 576 600 600 600 600 600 600 600 6 | 5 3 3 5 1 1 759 | 9 5 5 103 103 100 100 100 100 100 100 100 100 | 0 1 1 3 1 1 1 1 1 1 1 1 1 1 1 1 1 1 1 1 | 0.0 0.0 0.0 0.0 0.0 0.0 0.0 0.0 0.0 0.0 | 0 0 1 | 0 0 3 1 1 1 1 1 1 1 1 1 1 1 1 1 1 1 1 1 | 0 0 7 7 7 7 7 7 7 7 7 7 7 7 7 7 7 7 7 7 | 5 1 1 1 1 1 1 1 1 1 1 1 1 1 1 1 1 1 1 1 | 1 | 1 1 1 1 1 1 1 1 1 1 1 1 1 1 1 1 1 1 1 |
| runansky ululiock uisch instersen avudson avudson avudson agre ladden larger lerr richek audier audier audier audier ovey OTALS Pitching: (6th in A.L.) LAVER underson utherton eterspuer underson | 184 | 141 142 163 166 163 166 163 166 163 164 164 165 165 165 165 165 165 165 165 165 165 | 7 49 17 394 38 38 38 38 38 44 46 46 166 576 505 505 205 205 205 505 510 505 510 505 510 60 60 55 55 60 60 60 60 60 60 60 60 60 60 60 60 60 | 5 3 3 5 1 5 6 6 6 6 70 0 1 5 5 6 5 6 6 6 7 0 0 1 1 5 5 6 6 6 7 0 0 1 1 5 5 6 6 6 7 0 0 1 1 5 6 6 7 0 0 1 1 1 1 1 1 1 1 1 1 1 1 1 1 1 1 1 | 9 5 5 5 5 8 9 4 9 9 0 0 0 0 0 0 0 0 0 0 0 0 0 0 0 0 | 0 15 171 171 171 171 171 171 171 171 171 | 0.0 0 0 0 0 0 0 0 0 0 0 0 0 0 0 0 0 0 0 | 0 0 1 | 0.0 | 0 0 0 0 0 0 0 0 0 0 0 0 0 0 0 0 0 0 0 | 5 | 1 | 1 1 1 1 |

| | | 1 <u>98</u> | 39 <u>T</u> | MIN | S <u>S</u> | TATI | <u>STIC</u> | :S | | | | | | |
|--------------------------|--|--------------|-------------|----------------|---------------|------------|--------------------------|---------------|-----------|--------------|--------------|----------------|------------|---|
| Batting: (2nd in Majors) | | | | | | | | | | | | | | |
| LAYER | AVG | G | AB | R | Н | TB | 2B | 3B | HR | RE | | 80 | SB | G |
| Inderson | .000 | 1 | 1 299 | 0 | 0 | 0 | 0 | 0 | 0 | | 0 0 | 1 | 0 | |
| ackman aker | .231 .295 | 87 43 | 299 78 | 33 17 | 69 23 | 85 30 | 9 | 2 | 1 | 2 | 6 32 9 9 | 45 18 | | |
| ush | .263 | 141 | 391 | 60 | 103 | 170 | | | 14 | | 99 4 48 | 73 | <u>.</u> . | |
| astillo | .257 | 94 | 218 | | 103 | 99 | 13 | | | | 3 15 | 40 | | |
| wyer | .316 | 88 | 218 225 | 23 34 | 56 71 | 91 | ·····ij | ·····ŏ | 3 | | 3 28 | 23 | | |
| aetti | .251 | 130 | 498 | 63 | 125 | 201 | ·····ii | 4 | 19 | | 5 25 | 87 | 6 | |
| agne | .272 .295 | 149 | 460 | 69 | 125 | 195 | 29 23 | 7 | 9 | 4 | 8 17 | 80 | 11 | |
| ladden | .295 | 121 | 461 | 69 | 136 | 189 | 23 | 3 | 8 | 4 | 6 23 | 53 | 23 | |
| ale | .209 | 28 | 67 | 6 | 14 | 17 | 3 | 0 | 0 | | 4 1 | 6 | Ö | |
| arper | .325 | 126 | 385 | 43 | 125 | 173 | 24 | 0 | 8 | 5 | 7 13 | 16 | 2 | |
| rbek | .272 | 109 | 375 | 59 | 102 | 194 | 17 | 0 | 25 | | 4 53 2 4 | 35 | 3 | |
| orgensen arkin | .174 .267 | 10 136 | 23 446 | 61 | 119 | 5 164 | ī | | 0 | | 2 4 6 54 | 5 57 | <u>.</u> . | |
| arkiii audner | | 100 | 239 | 24 | 53 | 84 | 25 | ···· | º | 2 | 7 25 | 65 | | |
| Mercado | .105 | 19 | 38 | 1 | 4 | 4 | | ······ | ŏ | | 1 4 | 4 | ······i | |
| loses | .281 | 129 | 242 | 33 62 | 68 | 89 | 12 | 3 | ······i | 3 | | 23 | 14 | |
| lewman | .253 | 141 | 446 | 62 | 113 | 135 | 18 | 2 | ō | 3 | 1 19 8 59 | 23 46 | 14 25 | |
| llson | .500 | 3 | 2 | 0 | 1 | 1 | 0 | 0 | 0 | | 0 0 | 0 | 0 | |
| uckett | .339 | 159 | 635 | 75 2 | 215 | 295 | 45 | 4 | 9 | | 5 41 | 59 | 11 | |
| odriguez | .455 | 6 | 11 | | 5 | 7 | 2 | 0 | 0 | | 0 0 | | 0 | |
| orrento | .238 | 14 | 21 | 2 | 5 | 5 | 0 | 0 | 0 | | 1 5 | 4 | 0 | |
| oliver | | 1 14 | 0 20 | 0 3 | 0 | <u>0</u> | 0 | 0 | 00 | | 0 0 | 0 | 0 | |
| lebster OTALS | .300 .276 | 162 | 5581 | 740 | 6 1542 | 2241 | 278 | 35 | 117 | 69 | 1 478 | 743 | 111 | |
| UIALS | .276 | 162 | 2281 | /40 | 1542 | 2241 | 2/8 | 35 | 117 | 69 | 1 4/8 | 143 | 1111 | |
| Pitching: (12th in A.L.) | | | | | | | | | | | | | | |
| | | | | | | | | | | | | | | |
| LAYER | W L | ERA | G | GS | CG | SHO | SV | IP | <u>H</u> | | R ER | HR | BB | |
| guilera | 5 | 3.21 | 11 | 11 | 3 | 0 | 0 | 75.2 196.2 | 71 | | 2 27 | 5 | 17 | |
| nderson | 17 10 9 3 | | 33 56 | 33 0 | 4 | 1 | 0 | | 214 | | 7 83 4 41 | 15 | 53 | |
| erenguer ooker | 93 | 3.48 4.15 | 5b | <u>U</u> | <u>u</u> | <u>ү</u> | 3 | 106.0 8.2 | 96 11 | | 441 4 4 | | 47. 2 | |
| ook | n 1 | 5.06 | 15 | 0 | | 0 | 0 | 21.1 | 22 | | 2 12 | ····· | 17 | |
| rummond | | 3.86 | 8 | 0 | | 0 | | 16.1 | 16 | | 7 7 | | | |
| yer | | 3.86 4.82 | 16 | 12 | | ŏ | | 71.0 | 16 74 | 4 | 3 38 | | | |
| ladden | 0 0 | 9.00 | ·····i | 0 | 0 | 0 | 0 | 1.0 | 2 | | 1 1 | | 1 | |
| onzalez | 3 2 | 4.66 | 22 | 0 | 0 | 0 | 0 | 29.0 | 32 | | 7 15 | 2 | 11 | |
| uthrie | 2 4 | 4.55 | 13 | 8 | 0 | 0 | 0 | 57.1 | 66 | 3 | 2 29 | 7 | 21 | |
| loses | 0 0 | 0.00 | 1 | 0 | 0 | 0 | 0 | 1.0 | 0 | | 0 0 | 0 | 1 | |
| liveras | 3 4 | 4.53 | 12 | 8 | | 0 | <u>0</u> | 55.2 | 64 | 2 | 8 28 | 8 | 15 | |
| awley | 512 | 5.21 | 27 | 25 | | 0 | 0 | 145.0 | 167 | | 9 84 | 19 | 60 | |
| eardon | 54 | 4.07 | 65 | 0 | 0 | 0 | 31 | 73.0 | 68 | 3 | 3 33 | 8 | 12 | |
| hields mith | U1 | 7.79 3.92 | 11 | <u>0</u> 26 | | 0 | 0 | 17.1 172.1 | 28 180 | | 8 15 2 75 | 3 | 6. 51 | |
| t. Claire | 1 0 | 5.24 | 14 | <u>40</u> | | | | 22.1 | 19 | | 3 13 | 4 | 10 | |
| i. Glarie Ipani | | 3.86 | | 5 | | | ····· i ····· | 32.2 | 3/1 | ····- | 5 14 | | ¥. | |
| pliver | ······································ | 7.76 | | | | i | 0 0 | 32.2 29.0 | 34 39 | | 5 14 6 25 | | | |
| innell | i 0 | 6.0 | 10 | 0 | | ö | ö | 12.0 | 18 | | 8 8 | | 6 | |
| iola | 8 12 | | 24 | 24 | 7 | 1 | 0 | 175.2 | 171 | | 0 74 | 17 | 47 | |
| /ayne | 3 4 3 2 | 3.79 3.30 | 60 | 0 5 | 0 | 0 | 1 | 71.0 | 55 48 | 2 | 8 26 | 4 | 36 19 | |
| lest | | 6.41 | 10 | 5 | 0 | 0 | 0 | 39.1 | | | 9 28 | 5 | | |
| DTALS | 80 82 | 4.28 | 162 | | 19 | 8 | 38 | 1429.1 | 1495 | 73 | 8 680 | 139 | 500 | |
| | | | | | | | | | | | | | | |
| | | 199 | 90 T | MIN. | IS S | TATI | STIC | S | | | | | | |
| atting: (4th in A.L.) | | | | | | | | | | | | | | |
| | | | | | | | 0.0 | 0.0 | | | | | | |
| LAYER aker | AVG .000 | G | AB 1 | R | H 0 | TB | 2B 0 | 3B 0 | HR 0 | RE | | SO 0 | SB | (|
| aker ush | .243 | 3 73 | 181 | 0 17 | 44 | 0 70 | <u>v</u> | | 6 | | 0 0 8 21 | 27 | 0 0 | |
| usii astillo | | 6/I | 137 | 11 | 30 | 34 | <u>0</u> | | | - | | 23 | 0 | |
| vyer | | 64 37 | 63 | | 12 | 15 | 0 | | ·······i | | 2 3 5 12 | | Ö | |
| ryci ietti | .229 | 154 | 577 | 61 | 132 | 217 | 27 | ······š··· | 16 | Я | 5 36 | 101 | 6 | |
| igne | .235 | 138 | 388 | 38 | 91 | 140 | 22 | 3 | 7 | 3 | 8 24 | 76 | 8 | |
| adden | .275 | 136 | 534 | 64 | 147 | 201 | 27 | 6 | 5 | 4 | 0 26 | 67 | 25 | |
| ale | .000 | 1 | 2 | 0 | 0 | 0 | 0 | 0 | Ó | | 2 0 | 1 | Ó | |
| arper | .294 | 134 | 479 | 61 61 | 141 | 207 233 | 42 | 3 | 6 22 | 5 | 4 19 | 27 45 | 3 | |
| bek | .287 | 143 | 492 | 61 | 141 | | 26 | 0 | 22 | 7 | 9 69 | 45 | 5 | |
| rkin | .269 | 119 | 401 | 46 | 108 | 157 | 26 | 4 | 5 | 4 | 2 42 | 55 | | |
| ius | .240 | 14 | 25 | 4 30 | 6 | 10 66 | 1 | 0 | 1 | | 4 2 3 22 | 2 | Ō | |
| riano | .254 | 53 | 185 | 30 | 47 | | 5 | | 0 | | | 24 | 5. | |
| ack | .326 | 125 | 313 | 50 | 102 | 144 | 10 | 4 | 8 | 4 | 4 29 | 69 | 13 | |
| anrique | .237 | 69 | 228 | 22 | 54 | 79 | 10 | <u>Ų</u> | 5 | 2 | 9 4 | 35 | 2 | |
| DSes | .221 .271 | 115 22 | 172 85 | 26 13 | 38 | 46 29 | 5 | | | | 4 19 5 2 | 19 | | |
| unoz ewman | | 144 | 388 | 12 | 23 | 108 | 14 | | | | | 16 34 | 3 13 | |
| ewman rtiz | | 71 | 388 | 43 18 | 94 57 | 66 | 14 | | 00 | | 0 33 8 12 | 34 | 13. | |
| uckett | .298 | 146 | 551 | | 164 | 246 | 40 | | 12 | | 0 57 | 73 | | |
| irrento | .207 | 41 | 121 | 11 | 25 | 46 | 4 | ······i | | | 3 12 | 31 | j. | |
| ebster | .333 | 71 | 141 | ······÷‡··· | 25 | | ······· | | 5 | | ji | | | |
| | .265 | 162 | F400 | 666 | 1458 | 2117 | 281 | 39 | 100 | 62 | 5 445 | | | |
| TALS | .265 | 162 | 5499 | bbb | [458 | 2117 | 281 | .39 | 111111 | D/ | J 445 | 749 | 96 | |

DID YOU Know?

...that in 1976, Twins pitcher Bill Campbell went 17-5 with a 3.00 ERA and 20 saves in 78 relief appearances. He became the second player in major league history to win and save at least 15 games in a season since saves became an official statistic in 1969 (Dodgers' Mike Marshall won 15 and saved 21 in 1974). Campbell's 17 victories tied the American League record for wins in relief. In 1977, Twins reliever Tom Johnson became the third player in major league history to win and save at least 15 games. He finished the season 16-7 with a 3.12 ERA and 15 saves in 71 relief appearances.

| | | _ | 100 | an I | WIN | S 6' | TATI | STL | CE_ | _ | | | | _ | _ |
|--|--------------------|--|---|---|---|--|--|---|---|---|--|---|---|--|---|
| Ditching: (11th in A.I.) | | | 19 | 7 0 1 | WIN | 5 5 | TAII | 3 I I | 63 | | | | | | |
| Pitching: (11th in A.L.) PLAYER | w | 100 | ERA | G | GS | CG | SHO | SV | IP | н | R | ER | HR | ВВ | S |
| bbott | 0 | 5 | 5.97 | 7 | 7 | 0 | 0 | 0 | 34.2 | 37 | 24 | 23 | 0 | 28 | 2 |
| guilera | 5 | 3 | 2.76 | 56 | 0 | 0 | 0 | 32 | 65.1 | 55 | 27 | 20 | 5 | 19 | 6 |
| nderson | 7 | 18 | 4.53 | 31 | 31 | 5 | 1 | 0 | 188.2 | 214 | 106 | 95 | 20 | 39 | 8 |
| erenguer andelaria | 8 | 5 | 3.41 3.39 | 51 34 | 0 | 0 | 0 | 0 4 | 100.1 58.1 | 85 55 | 43 23 | 38 22 | 9 | 58 9 | 7 |
| asian | | 3 1 | 3.22 | 34 | 3 | | | ····· † | 22.1 | 26 | 9 | 44 | 3 | 4 | ·····i |
| rummond | 3 | 5 | 4.35 | 35 | 4 | 0 | 0 | 1 | 91.0 | 104 | 46 | 44 | 8 | 36 | 4 |
| rickson | 8 | 4 | 2.87 | 19 | 17 | 1 | 0 | 0 | 113.0 | 108 | 49 | 36 | 9 | 51 | 5 |
| arces | 0 | 0 | 1.59 3.79 | 5 24 | 0 21 | 0 | 0 | 2 | 5.2 144.2 | 4 154 | 2 65 | 1 | 0 8 | <u>4</u> | 10 |
| Suthrie each | | 9 5 | 3.20 | 55 | 21 | 3 | | 2 | 81.2 | 84 | 31 | 61 29 | | 21 | 4 |
| Moses | ·····ō | 0 | 13.50 | 2 | | ö | | ·····ۇ | 2.0 | 5 | 3 | 3 | | 2 | |
| avage | 0 | 2 | 8.31 | 17 | 0 | 0 | 0 | 1 | 26.0 | 37 | 26 | 24 | 3 | 11 | |
| mith | 5 | 10 | 4.81 | 32 | 23 | | | 0 | 153.1 | 191 | 91 | 82 | 20 | 47 | 8 |
| apani Vayne | 12 | <u>8</u> | 4.07 4.19 | 28 38 | 28 | | | 0 | 159.1 38.2 | 164 38 | 75 19 | 72 18 | 12 5 | 29 13 | 10 |
| /est | ····· j | 9 | 5.10 | 29 | 27 | 2 | 0 | | 146.1 | 142 | 88 | 83 | 21 | 78 | |
| ett | 0 | Ö | 2.08 | 4 | 0 | 0 | 0 | Ö | 4.1 | 6 | 2 | 1 | î | ī | |
| OTALS | 74 | 88 | 4.12 | 162 | | 13 | 13 | 43 | 1435.2 | 1509 | 729 | 658 | 134 | 489 | 87 |
| | | | 10 | 04 T | AVINIC | | 74-17 | 2714 | 26 | | | | | | |
| | | | 19 | 91 1 | WINS | 5 | ATI | 5110 | 55 | | | | | | |
| Batting: (1st in Majors) | | | | | | | | | | | | | | | |
| PLAYER | | AVG | G | AB | R | Н | TB | 2B | 3B | HR | RBI | BB | SO | SB | GD |
| rown | | .216 | 38 | 37 | 10 | 8 | 8 | 0 | 0 | 0 | 0 | 2 | 8 | 7 | |
| lush astillo | | .303 | 93 9 | 165 12 | 21 | 50 2 | 80 4 | 10 | | 6 | 23 | 24 0 | 25 2 | 0 | |
| astilio lavis | | .277 | 153 | 534 | 84 | 148 | 271 | 34 | | 29 | 93 | 95 | 117 | 5 | |
| lagne | | .265 | 139 | 408 | 52 | 108 | 161 | 23 | 3 | 8 | 42 | 26 | 72 | 11 | 1 |
| ladden | | .247 | 126 | 461 | 65 | 114 | 164 | 14 | 9 | 6 | 52 | 36 | 60 | 15 | 1 |
| arper | | .311 | 123 132 | 441 462 | 54 72 | 137 | 197 213 | 28 20 | | 10 20 | 69 | 14 | 22 48 | 1 | |
| lrbek noblauch | | .284 | 151 | 462 565 | /2 78 | 131 159 | 198 | 20 | | 20 | 89 50 | 67 59 | 48 40 | 4 25 | 1 |
| arkin | | .286 | 98 | 255 | 34 | 73 | 95 | 14 | i | ······ż | 19 | 30 | 21 | 2 | |
| eius | | .286 | 109 | 199 | 35 | 57 | 83 | 7 | 2 | 5 | 20 | 30 | 35 | 5 | |
| lack | | .310 | 143 | 442 | 79 | 137 | 234 | 27 | | 18 | 74 | 34 | 79 | 13 | 1 |
| Munoz Iewman | | .283 .191 | 51 118 | 138 246 | 15 | 39 47 | 69 | 7 | | 7 | 26 19 | 9 | 31 | 3 | |
| lewinan Irtiz | | .209 | 61 | 134 | 25 9 | <u>47</u> | 52 35 | 5 5 | | ······ | 11 | 23 15 | 21 | | |
| agliarulo | | .279 | 121 | 365 | 38 | 102 | 140 | 20 | ····· | 6 | 36 | 21 | 55 | | |
| uckett | | .319 | 152 | 611 | 92 | 195 | 281 | 29 | 6 | 15 | 89 | 31 | 78 | 11 | 2 |
| Sorrento | | .255 | 26 | 47 | 6 | 12 | 26 | 2 | 0 | 4 | 13 | 4 | 11 | 0 | |
| Nebster T otals | | .294 . 280 | 18 162 | 34 5556 | 776 | 10 1557 | 20 2331 | 270 | 0 42 | 3 140 | 733 | 52 6 | 10 747 | 107 | 15 |
| TOTALS | | .200 | 102 | 3330 | 770 | 1007 | 2001 | 270 | 72 | 140 | 700 | 020 | , , , , | 107 | |
| Pitching: (3rd in A.L.) | | | | | | | | | | | | | | | |
| PLAYER | W | <u> </u> | ERA | G | GS | CG | SHO | SV | IP | H | R | ER | HR | BB | S |
| lbbott iguilera | 3 | 1 | 4.75 2.35 | 15 63 | 3 | 0 | 0 | 0 42 | 47.1 69.0 | 38 | <u>27</u> | 25 18 | 5 | <u>36</u> | 4 |
| Anderson | | 11 | 4.96 | 29 | 22 | 2 | | | 134.1 | 148 | 82 | 74 | 24 | 42 | 5 |
| Banks | 1 | 1 | 5.71 | 5 | 3 | 0 | 0 | 0 | 17.1 | 21 70 | 15 | 11 | 1 | 12 | 1 |
| Bedrosian | 5 | 3 | 4.42 | 56 | 0 | 0 | 0 | 6 | 77.1 | 70 | 42 | 38 | - 11 | 35 | 4 |
| asian | 0 | 0 2 | 7.36 4.09 | 15 | 6 | 0 | 0 | 0 | 18.1 33.0 | 28 34 | 16 15 | 15 | 4 | 7 10 | 1 |
| dens rickson | 2 20 | 2 | 3.18 | 8 32 | 32 | 5 | 3 | 0 | 204.0 | 189 | 80 | 15 72 | 13 | 71 | 10 |
| authrie | | 5 | 4.32 | 41 | 12 | ö | | 2 | 98.0 | 116 | 52 | 47 | ·····iĭ | 41 | 7 |
| each | 1 | 2 | 3.61 | 50 | 0 | 0 | 0 | 0 | 67.1 | 82 | 28 | 27 | 3 | 14 | 3 |
| Morris | 18 | 12 | 3.43 | 35 | 35 | 10 | 2 | 0 | 246.2 | 226 | 107 | 94 | 18 | 92 | 16 |
| leagle apani | 0 | 1 9 | 4.05 2.99 | 7 | 3 34 | 0 | 0 | 0 | 20.0 244.0 | 28 225 | 9 | 9 | 3 | 7 40 | 13 |
| Vayne | 16 | | 5.11 | 34 | 34 | | | i | 12.1 | 11 | 84 7 | 81 7 | 23 1 | 40 | 13 |
| Vest | 4 | 4 | 4.54 | 15 | 12 | | <u>0</u> | | 71.1 | 66 | 37 | 36 | 13 | 28 | 5 |
| Villis | 8 | 3 | 2.63 | 40 | 0 | 0 | 0 | 2 | 89.0 | 76 | 31 | 26 | 4 | 19 | 5 |
| OTALS | 95 | 67 | 3.69 | 162 | | 21 | 12 | 53 | 1449.1 | 1402 | 652 | 595 | 139 | 488 | 87 |
| | | | 199 | 92 T | WIN: | S 6' | TATI | STI | rs | | | | | | |
| Detting (det in Maine) | | | 12. | <i>_</i> | WIIN | J J | | 911 | 0.5 | | | | | | |
| Batting: (1st in Majors) | | | | | | | | | | | | | | | |
| | | .143 | G | AB 14 | R | H 2 | TB | 2B | 3B | HR | RBI | BB | SO | SB | GD |
| | | .067 | 8 35 | 15 | 8 | <u>2</u> | 3 | | 0 | 0 | 2 0 | 0 2 | 4 | 0 2 | |
| Brito | | | 56 | 76 | 7 | 19 | | 4 | | | 2 | 6 | 12 | 6 | |
| rito rown | | 250 | | 182 | 14 | 39 | 23 55 | 8 | î | 0 2 | 22 | - 11 | 37 | ····i | |
| rito rown ruett | | .250 .214 | 100 | 182 | | 128 | 195 | 27 | 2 | 12 | 66 | 73 | 76 | 4 | 1 |
| Prito Frown Bruett Bush Davis | | .214 .288 | 100 138 | 444 | 63 | | | | | | 39 | 19 | 83 | 6 0 | |
| Brito Frown Fruett Bush Davis Dagne | | .214 .288 .246 | 100 138 146 | 444 439 | 63 53 | 108 | 152 | 23 | 0 | | | 0 | | | 1 |
| irito rown rruett uish avis agne agne | | .214 .288 .246 .307 | 100 138 146 140 | 444 439 502 | 53 58 | 108 154 | 206 | 25 | 0 | 9 | 39 73 | 26 | 83 22 | | |
| rifto rown iruett iush avis agne arper iil | | .214 .288 .246 .307 .294 | 100 138 146 140 25 | 444 439 502 51 | 53 58 7 | 108 154 15 | 206 18 | 25 3 | 0 0 0 | 0 | 2 | 26 5 | 6 | 0 | |
| rifo rown rown ruett usch awis agne agne iiii iii rbek | | .214 .288 .246 .307 .294 .244 .310 | 100 138 146 140 25 112 22 | 444 439 502 51 394 58 | 53 58 7 52 5 | 108 154 15 96 18 | 206 18 161 19 | 25 3 20 1 | | | 2 58 5 | 26 5 71 3 | 6 56 11 | 0 5 1 | 1 |
| orito rown ruset ush awis agrie agrie arper iiii ribek rgensen noblauch | | .214 .288 .246 .307 .294 .244 .310 .297 | 100 138 146 140 25 112 22 155 | 444 439 502 51 394 58 600 | 53 58 7 52 5 104 | 108 154 15 96 18 | 206 18 161 19 215 | 25 3 20 1 19 | | 0 15 0 2 | 58 5 5 | 26 5 71 3 88 | 6 56 11 60 | 0 5 1 34 | 1 |
| rito rown rown rust ush asis agrie agrie uil ribek urgensen noblauch arkin | | 214 288 246 307 294 244 310 297 246 | 100 138 146 140 25 112 22 155 115 | 444 439 502 51 394 58 600 | 53 58 7 52 5 104 | 108 154 15 96 18 | 206 18 161 19 215 121 | 25 3 20 1 19 | | 0 15 0 2 | 58 5 5 56 42 | 26 5 71 3 88 | 6 56 11 60 | 0 5 1 34 7 | 1 |
| rife, from from from from from from from from | | 214 .288 .246 .307 .294 .244 .310 .297 .246 .249 | 100 138 146 140 25 112 22 155 115 129 | 444 439 502 51 394 58 600 337 409 | 53. 58 7 52 5 104 38 | 108 154 15 96 18 178 83 102 | 206 18 161 19 215 121 130 | 25 3 20 1 19 18 18 | | 0 15 0 2 6 2 | 2 58 5 5 42 35 | 26 5 71 3 88 28 34 | 6 56 11 60 43 61 | 0 5 1 34 7 6 | 1 |
| rito rown ruett ush sush avis agrie agrie iil bek sygensen noblauch arkin eus lack | | 214 288 246 307 294 244 310 297 246 249 315 270 | 100 138 146 140 25 112 22 155 115 129 | 444 439 502 51 394 58 600 337 409 600 | 53 58 7 52 5 104 38 50 | 108 154 15 96 18 178 83 102 189 | 206 18 161 19 215 121 130 280 | 25 3 20 1 19 18 18 31 | | 0 15 0 2 6 2 | 2 58 5 56 42 35 75 71 | 26 5 71 3 88 28 28 34 64 | 6 56 11 60 43 61 106 | 0 5 1 34 7 6 26 | |
| rito rown ruett ush sush sayis agne arper ill bek bek rygensen noblauch arkin eus auck lunoz ggliarulo | | 214 288 246 307 294 244 310 297 246 249 315 270 200 | 100 138 146 140 25 112 22 155 115 129 156 127 42 | 444 439 502 51 394 58 600 337 409 600 418 | 53. 58 7 52 5 104 38 | 108 154 15 96 18 178 83 102 189 113 | 206 18 161 19 215 121 130 280 171 25 | 25 3 20 1 19 18 18 31 16 | | 0 15 0 2 6 2 16 12 | 2 58 5 56 42 35 75 71 9 | 26 5 71 3 88 28 34 64 17 | 6 56 11 60 43 61 106 90 | 0 5 1 34 7 6 26 4 | |
| rito rown ruett ush avis agne agne agne iii tibek rygensen noblauch arkin auck uunoz aglianulo arkis | | 214 288 246 307 294 244 310 297 246 249 315 270 200 333 | 100 138 146 140 25 112 22 155 115 129 156 127 42 7 | 444 439 502 51 394 58 600 337 409 600 418 105 | 53 58 7 52 5 104 38 50 101 44 10 | 108 154 15 96 18 178 83 102 189 113 21 | 206 18 161 19 215 121 130 280 171 25 | 25 3 20 1 19 18 18 31 16 4 | 0 0 0 6 1 2 6 3 0 | 0 15 0 2 6 2 16 12 0 | 2 58 5 56 42 35 75 71 9 | 26 5 71 3 88 28 34 64 17 1 | 6 56 11 60 43 61 106 90 17 | 0 5 1 34 7 6 26 4 1 | |
| crito. rown ruett ussh sepre agree agree agree iii ii rbee rygensen nonblauch arkin eus deck tunoz gallarulu arks | | 214 288 246 307 294 244 310 297 246 249 315 270 200 333 329 | 100 138 146 140 25 112 22 155 115 129 156 127 42 7 | 444 439 502 51 394 58 600 337 409 600 418 105 | 53 58 7 52 5 104 38 50 101 44 10 1 | 108 154 15 96 18 178 83 102 189 113 21 2 | 206 18 161 19 215 121 130 280 171 25 2 | 25 3 20 1 19 18 18 31 16 4 | 0 0 0 6 1 2 6 3 0 | 0 15 0 2 6 2 16 12 0 | 2 58 5 56 42 35 75 71 9 0 | 26 5 71 3 88 28 34 64 17 1 | 6 56 11 60 43 61 106 90 17 | 0 5 1 34 7 6 26 4 1 0 | 1 1 1 |
| rito rrown rrown ruset ussh agune agree agree uil ribek urgensen noblauch arkin eius ack urgez agune agune agune agune agune arkin agune ak urgez agune agun | | 214 288 246 307 294 244 310 297 246 249 315 270 200 333 329 200 | 100 138 146 140 25 112 22 155 115 129 156 127 42 7 | 444 439 502 51 394 58 600 337 409 600 418 105 6 639 5 | 53 58 7 52 5 104 38 50 101 44 10 1 | 108 154 15 96 18 178 83 102 189 113 21 21 210 | 206 18 161 19 215 121 130 280 171 25 2 313 | 25 3 20 1 19 18 18 31 16 | 0 0 0 6 1 2 6 3 0 | 0 15 0 2 6 2 16 12 0 0 | 2 58 5 56 42 35 75 71 9 0 110 | 26 5 71 3 88 28 34 64 17 1 1 44 | 6 56 11 60 43 61 106 90 17 1 97 | 0 5 1 34 7 6 26 4 1 0 | 1 1 1 |
| Into Torown Froett Season Seas | | 214 288 246 307 294 244 310 297 246 249 315 270 200 333 329 | 100 138 146 140 25 112 22 155 115 129 156 127 42 7 160 3 73 | 444 439 502 51 394 58 600 337 409 600 418 105 | 53 58 7 52 5 104 38 50 101 44 10 1 104 0 15 | 108 154 15 96 18 178 83 102 189 113 21 21 210 1 | 206 18 161 19 215 121 130 280 171 25 2 313 1 38 | 25 3 20 1 19 18 18 31 16 4 | 0 0 0 6 1 2 6 3 0 | 0 15 0 2 6 2 16 12 0 | 2 58 5 56 42 35 75 71 9 0 | 26 5 71 3 88 28 34 64 17 1 1 4 4 0 23 | 6 56 11 60 43 61 106 90 17 | 0 5 1 34 7 6 26 4 1 0 | 1 1 1 |
| LAVER JOITO JOINN | | 214 288 246 307 294 244 310 297 246 249 315 270 200 333 329 200 | 100 138 146 140 25 112 22 155 115 129 156 127 42 7 | 444 439 502 51 394 58 600 337 409 600 418 105 6 6 5 | 53 58 7 52 5 104 38 50 101 44 10 1 1 104 0 | 108 154 15 96 18 178 83 102 189 113 21 21 210 | 206 18 161 19 215 121 130 280 171 25 2 313 1 | 25 3 20 1 19 18 18 31 16 4 | 0 0 0 6 1 2 6 3 0 | 0 15 0 2 6 2 16 12 0 0 19 | 2 58 5 56 42 35 75 71 9 0 110 1 | 26 5 71 3 88 28 34 64 17 1 1 1 44 0 | 6 56 11 60 43 61 106 90 17 1 1 97 0 | 0 5 1 34 7 6 26 4 1 0 17 | 1 |

| | | 104 | 12 T | | | | 3.7 | 00 | | | | | | البير |
|--|---|--|--|---|---|--|---|---|--|---|---|---|---|---|
| | | 199 | 92 T | WIN | 5 5 | [ATI | STI | CS | | | | | | |
| Pitching: (3rd in A.L.) | | | | | | | | | | | | | | |
| PLAYER | W L | ERA | G | GS | CG | SHO | SV | IP | Н | R | ER | HR | BB | SO |
| Abbott | 0 0 | 3.27 | 6 | 0 | 0 | 0 | 0 | 11.0 | 12 | 4 | 4 | 1 | 5 | 13 |
| Aguilera Banke | 26 | 2.84 5.70 | 64 16 | 0 | 0 | 0 | 41 | 66.2 71.0 | 60 80 | 28 46 | 21 | 6 | 17 37 | 52 37 |
| Banks Casian | | 2.70 | 6 | 12 | | ö | | 6.2 | 7 | 40 | 45 2 | | | ? |
| Edens | 6 3 | 2.83 | 52 | 0 | | | 3 | 76.1 | 65 | 26 | 24 | ĭ | 36 | 2 57 |
| rickson | 13 12 | 3.40 | 32 | 32 | 5 | 3 | 0 | 212.0 | 197 | 86 | 80 | 18 | 83 | 101 |
| 30zzo | 0 0 | 27.00 | 2 | 0 | 0 | 0 | 0 | 1.2 | 7 | 5 | 5 | 2 | 0 | 1 |
| Guthrie | 23 | 2.88 4.42 | 54 25 | 0 | 0 | 0 | 5 | 75.0 38.2 | 59 40 | 27 23 | 24 19 | 7 | 23 14 | 76 22 |
| Kipper Krueger | 10 6 | 4.30 | 27 | 27 | 2 | | | 161.1 | 166 | 23 82 | | 18 | 46 | 86 |
| Mahomes | 3 4 | 5.04 | 14 | 13 | | 0 | | 69.2 | 73 | 41 | 39 | 5 | 37 | 44 |
| Smiley | 16 9 | 3.21 | 34 | 34 | 5 | 2 | 0 | 241.0 | 205 | 93 | 86 | 5 17 | 65 | 163 |
| lapani | 16 11 | 3.97 | 34 | 34 | 4 | 1 | 0 | 220.0 | 226 | 103 | 97 | 17 | 48 | 138 |
| rombley | 322 | 3.30 | 10 | 7 | 0 | 0 | 0 | 46.1 48.0 | 43 46 | 20 | 17 14 | 5 2 | 17 19 | 38 |
| Nayne Nest | 3 3 1 3 | 2.63 | 41 | 3 | | | | 28.1 | 32 | 18 24 | 22 | | 20 | 19 |
| Willis | 7 3 | 2.72 | 59 | 0 | | | <u>ÿ</u> | 79.1 | 73 | 25 | 24 | 4 | 11 | 45 |
| TOTALS | 90 72 | 3.70 | 162 | | 16 | 13 | 50 | 1453.0 | 1391 | 653 | 598 | 121 | 479 | 923 |
| | | | | | | | | | | | | | | |
| | | 199 | 93 T | WIN | S S1 | TATI: | STI | CS | | | | | | |
| Batting: (8th in A.L.) | | | | | | | | | | | | | | |
| | | | | | | | | | | | | | | |
| PLAYER | .286 | G | AB 7 | R 2 | <u>Н</u> 2 | TB 4 | 2B 2 | 3B 0 | HR 0 | RBI 0 | BB | SO 4 | SB 1 | GDF |
| Becker Brito | .286 | 3 | | 3 | 13 | 27 | | | 4 | V | <u>5</u> | 20 | | 0 |
| Bruett | .250 | 17 | 20 | 2 | 5 | | | | | <u>"</u> | | 4 | | ·····i |
| Bush | .156 | 35 | 45 | Ī | 7 | 9 | 2 | Ŏ | Ö | 3 | | 13 | Ö | 3 |
| lale | .333 | 69 | 186 | 25 | 62 | 79 | 6 | 1 | 3 | 27 | 18 | 17 | 2 | |
| larper | .304 | 147 | 530 | 52 | 161 | 225 | 26 | | 12 | 73 | 29 | 29 | | 15 |
| Hocking Hrbek | .139 | 15 123 | 36 392 | 60 | <u>5</u> 95 | 6 183 | <u>1</u> | 0 | 0 25 | 0 83 | 6 71 | 8 57 | | 12 |
| orgensen | .224 | 59 | 152 | 15 | 34 | 44 | 117 | | 45 | 12 | /1 | 21 | | |
| Knoblauch | .277 | 153 | 602 | 82 | 167 | 208 | 27 | 4 | 2 | 41 | 65 | 44 | 29 | 7 |
| arkin | .264 | 56 | 144 | 17 | 38 | 50 | 7 | i | 1 | 19 | 21 | 16 | 0 | 5 |
| _ee | .152 | 15 10 | 33 | 3 | 5 | 6 | | 0 | 0 | 4 | 1 | 4 | 0 | |
| eius | .167 | 10 | 18 | 4 | 3 | 3 | 0 | 0 | 0 | 2 | 2 | 4 | 0 |] |
| Mack Maksudian | .276 .167 | 128 5 | 503 12 | 66 | 139 | 207 | 30 | 4 | 10 | 61 | 41 | 76 2 | 15 0 | 13 |
| McCarty | .214 | 98 | 350 | 36 | 75 | 100 | 15 | | 0 2 | 21 | 19 | 80 | | 13 |
| Meares | .251 | 111 | 346 | 33 | 87 | 107 | 14 | 3 | 0 | 33 | 7 | 52 | 4 | 11 |
| Munoz | .233 | 104 | 326 | 34 | 76 | 128 | 11 | 1 | 13 | 38 | 25 | 97 | 1 | 7 |
| Pagliarulo | .292 | | | | | | | | | | | | | |
| | | 83 | 253 | 31 | 74 | 107 | 16 | 4. | 3 | 23 | 18 | 34 | 6 | |
| Parks Dualett | .200 | 7 | 20 | 31 | 74 | 107 | 16 0 | 0 | 0 | 1 | 1 | 2 | 6 | 0 |
| Puckett | .200 .296 | 7 156 | 20 622 | 31 3 89 | 74 4 184 | 107 4 295 | 16 0 39 | 0 | | 1 89 | 1 47 | 93 | 6 0 8 | 15 |
| | .200 | 7 | 20 | 31 | 74 | 107 | 16 0 | 0 | 0 | 1 | 1 | 2 | 8 | 15 |
| Puckett Reboulet Stahoviak Webster | .200 .296 .258 .193 .198 | 7 156 109 20 49 | 20 622 240 57 106 | 31 3 89 33 1 | 74 4 184 62 11 21 | 107 4 295 73 15 26 | 16 0 39 8 4 2 | 0 3 0 0 | 0 22 1 0 | 1 89 15 1 | 1 47 35 3 11 | 2 93 37 22 8 | | 15 |
| Puckett Reboulet Stahoviak Webster Winfield | .200 .296 .258 .193 .198 .271 | 7 156 109 20 49 143 | 20 622 240 57 106 547 | 31 3 89 33 1 14 72 | 74 4 184 62 11 21 148 | 107 4 295 73 15 26 242 | 16 0 39 8 4 2 27 | 0 3 0 0 0 2 | 0 22 1 0 1 21 | 1 89 15 1 8 76 | 1 47 35 3 11 45 | 2 93 37 22 8 106 | 8 5 0 1 2 | 15 6 2 1 15 |
| Puckett Reboulet Stahoviak Webster | .200 .296 .258 .193 .198 | 7 156 109 20 49 | 20 622 240 57 106 | 31 3 89 33 1 | 74 4 184 62 11 21 | 107 4 295 73 15 26 | 16 0 39 8 4 2 | 0 3 0 0 | 0 22 1 0 | 1 89 15 1 | 1 47 35 3 11 | 2 93 37 22 8 | | 15 6 2 1 15 |
| Puckett Reboulet Stahoviak Webster Winfield TOTALS | .200 .296 .258 .193 .198 .271 | 7 156 109 20 49 143 | 20 622 240 57 106 547 | 31 3 89 33 1 14 72 | 74 4 184 62 11 21 148 | 107 4 295 73 15 26 242 | 16 0 39 8 4 2 27 | 0 3 0 0 0 2 | 0 22 1 0 1 21 | 1 89 15 1 8 76 | 1 47 35 3 11 45 | 2 93 37 22 8 106 | 8 5 0 1 2 | 15 6 2 1 15 |
| 'uckett Reboulet Stahoviak Webster Winfield TOTALS Pitching: (13th in A.L.) | 200 296 258 193 198 271 264 | 7 156 109 20 49 143 | 20 622 240 57 106 547 5601 | 31 3 89 33 1 14 72 693 | 74 4 184 62 11 21 148 1480 | 107 4 295 73 15 26 242 2158 | 16 0 39 8 4 2 27 261 | 0 3 0 0 0 2 27 | 0 22 1 0 1 21 121 | 1 89 15 1 8 76 642 | 1 47 35 3 11 45 493 | 2 93 37 22 8 106 | 8 5 0 1 2 83 | 15 6 2 1 15 150 |
| 'urkett Reboulet Rebo | | 7 156 109 20 49 143 162 | 20 622 240 57 106 547 5601 | 31 3 89 33 1 14 72 693 | 74 4 184 62 11 21 148 1480 | 107 4 295 73 15 26 242 2158 | 16 0 39 8 4 2 27 261 | 0 3 0 0 0 2 27 | 0 22 1 0 1 21 121 | 1 89 15 1 8 76 642 | 1 47 35 3 11 45 493 | 2 93 37 22 8 106 850 | 8 5 0 1 2 83 | 15 6 2 1 15 150 |
| vuckett shoulet Stahoviak Hebster Winnleid UUTALS Pitching: (13th in A.L.) PLAYER Aguilera | 200 296 258 193 198 271 264 W L 4 3 | 7 156 109 20 49 143 162 ERA 3.11 | 20. 622. 240. 57. 106. 547. 5601. | 31 3 89 33 1 14 72 693 GS 0 | 74 4 184 62 11 21 148 1480 | 107 4 295 73 15 26 242 2158 | 16 0 39 8 4 2 27 261 | 0 3 0 0 0 2 27 27 | 0 22 1 0 1 21 121 | 1 89 15 1 8 76 642 | 1 47 35 3 11 45 493 ER 25 | 2 93 37 22 8 106 850 HR | 8 5 0 1 2 83 BB | 15 6 2 1 15 150 \$0 59 |
| 'urkett Reboulet Rebo | 200 296 258 193 198 271 264 W L 4 3 | 7 156 109 20 49 143 162 ERA 3.11 4.04 5.74 | 20 622 240 57 106 547 5601 6 65 31 | 31 3 89 33 1 14 72 693 | 74 4 184 62 11 21 148 1480 | 107 4 295 73 15 26 242 2158 SHO 0 0 | 16 0 39 8 4 2 27 261 | 0 3 0 0 0 2 27 27 171.1 26.2 | 0 22 1 0 1 21 21 121 H 60 186 29 | 1 89 15 1 8 76 642 R 25 91 | 1 47 35 3 11 45 493 ER 25 77 | 2 93 37 22 8 106 850 | 8 5 0 1 2 83 | 15 6 2 1 15 150 59 138 |
| vuckett éboulet Stahovrák Hebster Hintelid Horizon Hor | 200 296 258 193 193 271 264 W L 4 3 11 12 2 1 5 3 | 7 156 109 20 49 143 162 ERA 3.11 4.04 5.74 3.02 | 20 622 240 57 106 547 5601 6 65 31 5 | 31 3 89 33 1 1 4 72 693 | 74 4 184 62 11 21 148 1480 | 107 4 295 73 15 26 242 2158 SHO 0 0 | 16 0 39 8 4 2 27 261 SV 34 0 0 | 0 3 0 0 0 2 27 27 1P 72.1 171.1 26.2 56.2 | 0 22 1 0 1 21 121 H 60 186 29 59 | 1 89 15 1 8 76 642 R 25 91 17 23 | 1 47 35 3 11 45 493 ER 25 77 17 | 2 93 37 22 8 106 850 HR 9 17 3 | 8 5 0 1 2 83 88 BB 14 78 15 | 150 150 150 59 138 10 |
| vuckett jeboulet Stahouvik Mebster Withineld UTALS UTALS PLAYER Aguilera Janks Trummett Jasian Jesshaies | 200 296 258 193 198 271 264 W L 4 3 11 12 2 1 5 3 11 13 | 7 156 109 20 49 143 162 ERA 3.11 4.04 5.74 3.02 4.41 | 20 622 240 57 106 547 5601 6 65 31 54 27 | 31 3 89 33 1 1 4 72 693 68 0 30 5 5 0 | 74 4 184 62 11 21 148 1480 | 107 4 295 73 15 26 242 2158 SHO 0 0 | 16 0 39 8 4 2 27 261 SV 34 0 0 | 0 3 0 0 2 27 27 171.1 171.1 26.2 167.1 | 0 22 1 1 21 21 121 H 60 186 29 59 159 | 1 89 15 1 8 76 642 R 25 91 17 23 85 | 1 47 35 3 11 45 493 ER 25 77 17 19 82 | 2 93 37 22 8 106 850 HR 9 17 3 3 1 | 8 5 0 1 2 83 83 8B BB 14 78 15 14 51 | 15 15 150 59 138 10 31 |
| vuckett eboulet Stahovrak Hebster Winnield OTALS Pitching: (13th in A.L.) PLAYER gguilera Banks Frummett Basian Beshales Frickson | 200 296 258 193 198 271 264 W L 4 3 11 12 2 11 5 3 11 13 8 19 | 7 156 109 20 49 143 162 ERA 3.11 4.04 5.74 3.02 4.41 5.19 | 20 622 240 57 106 547 5601 6 65 31 5 5 427 | 31 3 89 33 1 14 72 693 68 0 30 5 0 27 34 | 74 4 184 62 11 148 1480 CG 0 0 0 | 107 4 295 73 15 26 242 2158 SHO 0 0 0 0 0 0 0 | 16 0 39 8 4 2 27 261 SV 34 0 0 0 | 0 3 0 0 2 27 171.1 26.2 56.2 167.1 218.2 | 0 22 1 1 21 21 121 H 600 186 29 59 159 266 | 1 89 15 1 8 76 642 R 25 91 17 23 85 138 | 1 47 35 3 11 45 493 ER 25 77 17 19 82 126 | 2 93 37 22 8 106 850 HR 9 17 3 1 1 24 | 8 5 0 1 2 83 83 8B BB 14 78 15 14 51 71 | 15 15 150 59 138 10 31 80 116 |
| vuckett jeboulet Slahoviak Webster Winfield OTALS PLAYER Aguilera Janks | 200 296 258 193 198 271 264 W L 4 3 11 12 2 1 5 3 11 13 | 7 156 109 20 49 143 162 ERA 3.11 4.04 5.74 3.02 4.41 5.19 | 20 622, 240 57, 106 547 5601 6 65 31, 5 54, 27, 34, 31, 19 | 31 3 89 33 1 1 4 72 693 68 0 30 5 5 0 | 74 4 184 62 11 21 148 1480 | 107 4 295 73 15 26 242 2158 SHO 0 0 | 16 0 39 8 4 2 27 261 SV 34 0 0 | 0 3 0 0 2 27 27 171.1 26.2 56.2 167.1 218.2 4.0 94.2 | 0 22 1 1 1 1 21 121 H 60 186 59 59 159 266 4 123 | 1 89 15 1 8 76 642 R 25 91 17 23 85 138 2 | 1 47 47 35 35 3 3 11 45 493 ER 25 77 77 19 82 126 0 65 | 2 93 37 22 8 106 850 HR 9 17 3 1 1 24 17 | 8 5 0 1 1 2 2 83 BB 14 78 15 14 51 71 2 | 19 6 2 1 15 150 59 138 10 31 80 |
| vuckett beboulet Stahoviak Vebster Vinfield OTALS Pittching: (13th in A.L.) LAVER guilera Janks Jank | 200 296 258 193 193 271 284 W L 4 3 11 12 2 1 5 3 11 13 8 19 | 7 156 109 20 49 143 162 ERA 3.11 4.04 5.74 3.02 4.41 5.19 0.00 6.18 4.71 | 20 622, 240 57, 106 547 5601 6 65, 31 5, 5, 27, 34, 3, 19, 22 | 31 3 89 33 1 14 72 693 68 0 30 5 0 27 34 0 | 74 4. 184 62 11 21 21 148 1480 0 0 0 0 0 1 1 1 0 0 0 0 0 0 0 0 0 0 0 | 107 4 295 73 15 26 242 2158 SHO 0 0 0 0 0 0 0 0 0 0 0 0 0 | 16 0 39 8 4 2 27 261 SV 34 0 0 0 | 0 3 0 0 0 2 27 171.1 26.2 167.1 218.2 4.0 94.2 21.0 | 0 22 1 1 1 1 1 1 1 1 1 1 1 1 1 1 1 1 1 1 | 1 89 15 1 8 76 642 R 25 91 17 23 85 138 2 2 68 68 | 1 47 47 35 3 35 11 45 493 ER 25 77 17 19 82 126 0 65 11 | 2 93 37 22 8 106 850 HR 9 17 3 1 1 24 | 8 5 0 1 1 2 2 83 83 8B 14 78 15 14 51 71 2 2 366 16 | 19 6 2 15 150 150 59 138 10 31 80 116 |
| vuckett ebeboulet Stathoviak Hebster Infinited UTALS Pitching: (13th in A.L.) LAYER Guilera Sanks Trummett Sasian Seshaies Fickson Sarces Suardado uthrine | 200 296 258 193 193 271 284 W L 4 3 11 12 2 1 5 3 11 13 8 19 | 7 156 20 49 143 162 ERA 3.11 4.04 5.74 3.02 4.41 5.19 0.00 6.18 4.71 4.00 | 20 622 240 57 106 547 5601 6 6 65 31 5 5 54 27 34 29 3 19 | 31 39 89 33 11 14 72 693 68 68 0 30 5 0 27 34 0 16 0 | 74 4 4 62 111 21 148 1480 CG 0 0 0 0 0 0 0 0 0 0 0 0 0 0 0 0 0 | 107 4 295 73 15 26 242 2158 SHO 0 0 0 0 0 0 0 0 0 0 0 0 0 0 0 0 0 0 0 | 16 0 39 8 4 2 27 261 SV 34 0 0 0 0 0 0 | 0 3 0 0 0 2 27 171.1 26.2 56.2 167.1 218.2 4.0 94.2 21.0 81.0 | 0 22 1 1 1 1 1 1 1 1 1 1 1 1 1 1 1 1 1 1 | 1 89 15 1 1 8 8 7 6 642 R 25 91 17 23 85 138 26 68 11 38 11 38 38 11 38 38 | 1 47 35 35 3 11 45 493 ER 25 77 17 19 82 126 0 65 11 36 36 | 2 93 37 22 8 106 850 HR 9 17 3 1 17 0 0 13 4 | 8 5 0 1 2 83 83 88 BB 14 78 15 14 71 2 2 366 166 36 | 15 6 15 15 15 15 13 13 13 13 13 14 14 15 15 15 15 15 15 15 15 15 15 15 15 15 |
| ruckett beboulet Stahoviak Vebster Vinfield OTALS Pittching: (13th in A.L.) LAUYER uguilera Asaka sommett Asakan rickson arres uardado uithrie dafones | 200 296 258 193 193 271 284 W L 4 3 11 12 2 1 5 3 11 13 8 19 | 7 156 109 20 49 143 162 ERA 3.11 4.04 5.74 4.04 5.74 4.04 5.10 6.18 4.71 4.71 4.71 4.71 4.71 | 20 622 240 57 106 547 5601 6 65 31 54 27 34 3 19 22 53 | 31 38 89 33 1 14 72 693 685 0 30 5 5 0 27 34 0 0 16 0 0 5 | 74 4 4 184 62 11 148 1480 CG 0 0 0 0 0 0 0 0 0 0 0 0 0 0 0 0 0 | 107 44 295 73 15 26 242 2158 SH0 0 0 0 0 0 0 0 0 0 0 0 0 0 0 0 0 0 0 | 16 0 39 8 8 4 2 27 261 SV 34 0 0 0 0 0 0 | 0 3 0 0 0 2 27 72.1 171.1 26.2 56.2 167.1 218.2 4.0 94.2 21.0 81.0 37.1 | 0 22 2 1 0 1 121 121 121 121 121 121 20 60 29 159 266 4 123 20 20 86 44 47 | 1 89 15 1 1 8 8 76 642 R 25 25 138 85 22 68 11 1 1 1 1 1 1 1 1 1 1 1 1 1 1 1 1 1 | 1 47 47 47 47 47 47 47 47 47 47 47 47 47 | 2 93 37 22 8 8 106 850 850 17 24 17 24 17 24 13 2 4 8 8 | 88 5 0 1 1 2 2 83 83 8B 14 78 15 14 51 71 2 2 36 16 36 16 16 | 15 6 15 15 15 15 13 13 13 13 13 14 14 15 15 15 15 15 15 15 15 15 15 15 15 15 |
| vuckett ebeboulet Stathoviak Flebster Winteld UTALS Pitching: (13th in A.L.) LAVER Quilera Janks Trummett Jasjan Seshales Jinckson Jarges Jasges Jarges Jasges Jarges | 200 296 298 198 198 198 271 264 W L 4 3 11 12 2 1 5 3 11 13 5 3 11 12 2 1 11 13 5 3 8 19 0 0 0 3 3 8 2 1 2 1 1 5 1 2 1 | 7 156 109 20 49 143 162 ERA 3.11 4.04 5.74 3.02 4.41 0.00 6.18 4.71 4.00 7.71 9.67 | 20 622 240 57 106 547 5601 6 6 65 31 5, 54 27 34 3 3 19 22 53 19 | 31 38 89 33 1 14 72 693 68 0 30 5 0 27 34 0 0 0 0 | 74 4 4 184 62 11 21 148 1480 CG 0 0 0 1 1 1 0 0 0 0 0 0 0 0 0 0 0 0 0 | 107 4 295 73 15 26 242 2158 SHO 0 0 0 0 0 0 0 0 0 0 0 0 0 0 0 0 0 0 0 | 16 0 39 8 8 4 2 27 261 SV 34 0 0 0 0 0 0 | 0 3 0 0 0 2 27 27 27 171.1 171.1 26.2 56.2 56.2 4.0 94.2 21.0 81.0 37.1 27.0 | 0 22 2 2 1 1 1 1 1 1 1 1 1 1 1 1 1 1 1 1 | 1 89 15 1 8 8 642 R R 25 91 17 23 85 138 25 68 11 38 31 38 32 29 | 1 47 35 35 3 111 455 493 ER 25 77 17 19 19 82 126 65 65 111 36 32 29 | 2 93 37 22 8 106 850 850 11 2 2 4 1 1 2 2 4 1 1 7 2 2 4 4 8 8 3 3 | 88 5 0 0 1 2 2 83 83 88 BB 14 78 15 17 1 2 2 36 16 36 16 23 | 150 150 150 150 133 133 116 116 116 116 117 117 117 117 117 117 |
| urckett beboulet Stahoviak Vebster Vichiled OTALS Pittching: (13th in A.L.) LAVER guilera Ananks Strummett Assian Assi | 200 296 296 298 193 193 193 271 284 W L 4 3 11 12 2 11 12 2 1 1 11 13 3 8 19 0 0 0 0 3 1 2 1 1 1 1 2 1 | 7 156 109 20 49 143 162 ERA 3.11 4.04 5.74 3.02 4.41 9.000 6.18 4.71 4.00 7.71 9.67 4.43 | 20 622 240 57 106 547 5601 6 65 31 5 5 54 27 34 3 19 22 53 12 19 | 31 389 33 11 472 693 68 0 0 5 0 0 27 30 0 0 16 0 0 0 35 | 74 4 4 184 62 11 148 1480 C6 0 0 0 0 1 1 0 0 0 0 0 0 0 0 0 0 0 0 0 | 107 44 295 73 155 26 242 2158 SHO 0 0 0 0 0 0 0 0 0 1 | 16 0 39 8 8 4 2 27 261 SV 34 0 0 0 0 0 0 | 0 3 0 0 2 27 171.1 256.2 167.1 218.2 24.0 94.2 21.0 37.1 27.0 225.2 | 0 22 1 1 1 1 1 1 1 1 1 1 1 1 1 1 1 1 1 1 | 1 89 15 1 1 8 8 8 7 6 642 8 8 25 91 17 23 8 138 38 34 29 123 | 1 47 35 493 493 ER 25 77 17 19 82 6 6 6 11 11 36 32 29 1111 | 2 93 37, 22 8 8 106 850 HR 9 17, 3 1 24, 10 13 24, 13 4 8 8 8 | 8 5 0 1 2 83 88 BB 14 78 15 15 17 1 2 2 36 16 36 16 23 57 41 | 19 6 6 7 1 1 1 1 1 1 1 1 1 1 1 1 1 1 1 1 1 |
| vuckett beboulet Stahoviak Vebster Vitching: (13th in A.L.) LAVER guilera Ananks frummett Sasian Sestiness sirickson arress suardado ututhre darfrey dafonmes derriman apani rombiley samis | 200 296 298 398 398 398 398 271 284 W L 4 3 11 12 2 1 11 13 5 3 11 12 2 1 1 1 5 1 3 11 1 5 1 3 11 1 5 1 3 1 1 1 5 1 3 1 1 1 1 3 1 1 1 1 3 1 1 1 1 3 1 1 1 1 | 7 156 109 20 49 143 162 ERA 3.11 4.04 5.74 4.15 5.74 4.00 7.71 4.00 7.71 4.43 4.83 4.84 6.19 | 20 622 240 57 106 547 5601 6 65 31 5 5 54 27 34 3 19 22 53 12 19 | 31 389 33 11 472 693 68 0 0 30 5 0 0 27 34 0 0 0 0 0 0 0 0 0 0 0 0 0 0 0 0 0 0 | 74 4 184 62 11 148 1480 CG 0 0 0 0 0 0 0 0 0 0 0 0 0 0 0 0 0 | 107 147 295 73 15 26 242 2158 SHO 0 0 0 0 0 0 0 0 0 1 0 0 0 0 0 0 0 0 0 | 16 0 0 39 8 8 4 4 2 27 7 261 SV 334 0 0 0 0 0 0 0 0 0 0 0 0 0 0 0 0 0 0 | 0 3 0 0 2 27 72.1 171.1 26.2 26.2 56.2 167.1 218.2 21.0 94.2 21.0 37.1 27.0 25.2 21.2 25.2 | 0 22 1 0 1 1 21 121 121 121 186 29 159 266 4 4 23 243 131 86 | 1 89 15 16 642 R 25 91 17 23 85 138 38 31 29 29 123 72 51 | 1 47 35 35 45 493 ER 25 77 17 19 82 126 0 65 11 11 36 32 29 111 11 24 47 | 2 2 93 37 22 8 106 850 HR 9 17 17 0 17 0 13 13 2 4 8 8 3 2 21 15 | 8 5 0 1 2 83 83 8B BB 14 78 15 15 17 1 2 2 36 16 36 16 23 57 41 | 199 |
| uckett behoulet Iahoviak lebster Infinield UTALS Pitching: (13th in A.L.) LAVER guilera anks urummett asaian seshales rickson arares auardado uthrie latrley lahomes leberiman apani omnield | 200 296 298 198 198 198 271 264 W L 4 3 11 12 2 1 5 3 11 13 10 0 0 0 0 0 1 1 5 1 1 1 1 1 1 1 1 1 1 1 1 1 1 1 1 1 | 7 156 109 20 49 143 162 ERA 3.11 4.04 5.74 3.02 4.41 5.19 4.70 4.70 7.71 9.67 4.43 4.88 6.19 3.10 | 20 622 240 57 106 547 5601 6 6 65 31 31 5 4 27 34 3 19 22 19 22 19 36 44 44 41 53 | 31 389 33 11 14 72 693 68 68 0 0 30 5 0 27 34 0 0 0 0 0 5 0 0 0 0 0 0 0 0 0 0 0 0 0 | 74 4 184 62 111 21 148 1480 CG 0 0 0 0 0 0 0 0 0 0 0 0 0 0 0 0 0 | \$\frac{107}{07}\$ \$\frac{295}{73}\$ \$\frac{73}{15}\$ \$\frac{26}{242}\$ \$\frac{242}{2158}\$ \$\frac{0}{0}\$ | 16 | 0 3 3 0 0 0 0 0 0 0 0 0 0 0 0 0 0 0 0 0 | 0 22 1 0 1 121 121 H 60 186 29 59 59 266 4 123 20 47 366 47 37 36 47 36 36 47 36 36 47 36 47 47 47 47 47 47 47 47 47 47 47 47 47 | 1 899 15 15 16 642 R 25 91 17 23 85 11 18 38 34 29 123 72 51 52 51 68 34 29 123 75 76 61 76 76 76 76 76 76 76 76 76 76 76 76 76 | 1 47 47 35 35 493 ER 25 77 17 19 19 19 126 65 11 11 32 29 29 47 47 47 47 47 47 47 47 47 47 47 47 47 | 2 2 3 37 222 8 106 850 HR 9 9 17 24 17 24 17 24 8 8 3 3 3 3 3 3 3 9 9 9 9 2 | 8 5 0 1 2 2 83 83 8B 14 78 15 14 51 71 4 51 76 16 23 36 16 16 23 57 41 27 17 | 199 6 6 6 7 1 1 1 1 1 1 1 1 1 1 1 1 1 1 1 1 |
| vuckett keboulet Stahouak Vebster Vebs | 200 296 298 398 398 398 398 271 284 W L 4 3 11 12 2 1 11 13 5 3 11 12 2 1 1 1 5 1 3 11 1 5 1 3 11 1 5 1 3 1 1 1 5 1 3 1 1 1 1 3 1 1 1 1 3 1 1 1 1 3 1 1 1 1 | 7 156 109 20 49 143 162 ERA 3.11 4.04 5.74 4.15 5.74 4.00 7.71 4.00 7.71 4.43 4.83 4.84 6.19 | 20 622 240 57 106 547 5601 6 65 31 5 5 54 27 34 3 19 22 53 12 19 | 31 389 33 11 472 693 68 0 0 30 5 0 0 27 34 0 0 0 0 0 0 0 0 0 0 0 0 0 0 0 0 0 0 | 74 4 184 62 11 148 1480 CG 0 0 0 0 0 0 0 0 0 0 0 0 0 0 0 0 0 | 107 147 295 73 15 26 242 2158 SHO 0 0 0 0 0 0 0 0 0 1 0 0 0 0 0 0 0 0 0 | 16 0 0 39 8 8 4 4 2 27 7 261 SV 334 0 0 0 0 0 0 0 0 0 0 0 0 0 0 0 0 0 0 | 0 3 0 0 2 27 72.1 171.1 26.2 26.2 56.2 167.1 218.2 21.0 94.2 21.0 37.1 27.0 25.2 21.2 25.2 | 0 22 1 0 1 1 21 121 121 121 186 29 159 266 4 4 23 243 131 86 | 1 89 15 16 642 R 25 91 17 23 85 138 38 31 29 29 123 72 51 | 1 47 35 35 45 493 ER 25 77 17 19 82 126 0 65 11 11 36 32 29 111 11 24 47 | 2 2 93 37 22 8 106 850 HR 9 17 17 0 17 0 13 13 2 4 8 8 3 2 21 15 | 8 5 0 1 2 83 83 8B BB 14 78 15 15 17 1 2 2 36 16 36 16 23 57 41 | 199 6 6 6 7 1 1 1 1 1 1 1 1 1 1 1 1 1 1 1 1 |
| vuckett keboulet Stahouak Vebster Vebster Vebster Vebster Vebster Vester | 200 296 298 198 198 198 271 264 W L 4 3 11 12 2 1 5 3 11 13 10 0 0 0 0 0 1 1 5 1 1 1 1 1 1 1 1 1 1 1 1 1 1 1 1 1 | 7 156 109 20 49 143 162 ERA 3.11 4.04 5.74 3.02 4.41 4.71 4.00 7.71 9.67 4.43 4.43 4.43 4.43 4.43 4.43 4.43 4.4 | 20 622 240 57 106 547 5601 6 65 31 5 5 4 27 34 3 19 22 22 25 36 44 41 53 | 31 389 33 31 1 14 72 693 693 60 0 0 0 0 0 0 0 0 0 0 0 0 0 0 0 0 0 0 | 74 4 884 62 62 11 12 11 148 1480 C6 0 0 0 0 0 0 0 0 0 0 0 0 0 0 0 0 0 0 | 107 47 295 753 15 265 242 2158 SH0 0 0 0 0 0 0 0 0 1 0 0 0 0 0 0 0 0 0 0 | 16 0 0 399 8 8 4 4 2 27 261 SV 34 0 0 0 0 0 0 0 0 0 0 0 0 0 0 0 0 0 0 | 0 3 0 0 0 2 27 27 28 26 25 26 2 26 2 26 2 26 2 2 2 2 2 2 2 2 | 0 22 1 0 1 1 21 121 H 60 186 29 59 59 266 4 123 20 47 366 47 366 866 866 866 866 | 1 899 15 15 16 642 R 25 91 17 23 85 11 18 38 34 29 123 72 51 52 51 68 34 29 123 75 76 61 76 76 76 76 76 76 76 76 76 76 76 76 76 | 1 47 47 35 35 493 ER 25 77 17 19 19 19 126 65 11 11 32 29 29 47 47 47 47 47 47 47 47 47 47 47 47 47 | 2 2 3 37 222 8 106 850 HR 9 9 17 24 17 24 17 24 8 8 3 3 3 3 3 3 3 9 9 9 9 2 | 8 5 0 1 2 2 83 83 8B 14 78 15 14 51 71 4 51 76 16 23 36 16 16 23 57 41 27 17 | 1150 150 150 138 138 88 116 116 155 122 141 156 158 168 178 188 188 188 188 188 188 188 188 18 |
| vuckett keboulet Stahouak Vebster Vebster Vebster Vebster Vebster Vester | 200 296 298 198 198 198 271 264 W L 4 3 11 12 2 1 5 3 11 13 10 0 0 0 0 0 1 1 5 1 1 1 1 1 1 1 1 1 1 1 1 1 1 1 1 1 | 7 156 109 20 49 143 162 ERA 3.11 4.04 5.74 3.02 4.41 5.19 4.70 4.70 7.71 9.67 4.43 4.88 6.19 3.10 | 20 622 240 57 106 547 5601 6 65 31 5 5 4 27 34 3 19 22 22 25 36 44 41 53 | 31 389 33 11 472 693 68 0 0 30 5 0 0 27 34 0 0 0 0 0 0 35 0 0 0 0 0 0 0 0 0 0 0 0 | 74 4 884 62 62 11 12 11 148 1480 C6 0 0 0 0 0 0 0 0 0 0 0 0 0 0 0 0 0 0 | \$\frac{107}{07}\$ \$\frac{295}{73}\$ \$\frac{73}{15}\$ \$\frac{26}{242}\$ \$\frac{242}{2158}\$ \$\frac{0}{0}\$ | 16 0 0 399 8 8 4 4 2 27 261 SV 34 0 0 0 0 0 0 0 0 0 0 0 0 0 0 0 0 0 0 | 0 3 0 0 0 2 27 27 28 26 25 26 2 26 2 26 2 26 2 2 2 2 2 2 2 2 | 0 22 1 0 1 1 21 121 H 60 186 29 59 59 266 4 123 20 47 366 47 366 866 866 866 866 | 1 899 15 15 16 642 8 8 25 91 17 23 85 11 13 88 2 68 34 29 123 72 51 72 72 72 73 74 74 75 76 76 76 76 76 76 76 76 76 76 76 76 76 | 1 47 47 35 35 493 ER 25 77 17 19 19 19 126 65 11 11 32 29 29 47 47 47 47 47 47 47 47 47 47 47 47 47 | 2 2 3 37 222 8 106 850 HR 9 9 17 24 17 24 17 24 8 8 3 3 3 3 3 3 3 9 9 9 9 2 | 8 5 0 1 2 2 83 83 8B 14 78 15 14 51 71 4 51 76 16 23 36 16 16 23 57 41 27 17 | 1150 150 150 138 138 88 116 116 155 122 141 156 158 168 178 188 188 188 188 188 188 188 188 18 |
| vuckett beboulet Jahovuak Vebster Vinnield OTALS Pittching: (13th in A.L.) LALYER Iguilera Janks Jan | 200 296 298 198 198 198 271 264 W L 4 3 11 12 2 1 5 3 11 13 10 0 0 0 0 0 1 1 5 1 1 1 1 1 1 1 1 1 1 1 1 1 1 1 1 1 | 7 156 109 20 49 143 162 ERA 3.11 4.04 5.74 3.02 4.41 4.71 4.00 7.71 9.67 4.43 4.43 4.43 4.43 4.43 4.43 4.43 4.4 | 20 622 240 57 106 547 5601 6 65 31 5 5 4 27 34 3 19 22 22 25 36 44 41 53 | 31 389 33 31 1 14 72 693 693 60 0 0 0 0 0 0 0 0 0 0 0 0 0 0 0 0 0 0 | 74 4 884 62 62 11 12 11 148 1480 C6 0 0 0 0 0 0 0 0 0 0 0 0 0 0 0 0 0 0 | 107 47 295 753 15 265 242 2158 SH0 0 0 0 0 0 0 0 0 1 0 0 0 0 0 0 0 0 0 0 | 16 0 0 399 8 8 4 4 2 27 261 SV 34 0 0 0 0 0 0 0 0 0 0 0 0 0 0 0 0 0 0 | 0 3 0 0 0 2 27 27 28 26 25 26 2 26 2 26 2 26 2 2 2 2 2 2 2 2 | 0 22 1 0 1 1 21 121 H 60 186 29 59 59 266 4 123 20 47 366 47 366 866 866 866 866 | 1 899 15 15 16 642 8 8 25 91 17 23 85 11 13 88 2 68 34 29 123 72 51 72 72 72 73 74 74 75 76 76 76 76 76 76 76 76 76 76 76 76 76 | 1 47 47 35 35 493 ER 25 77 17 19 19 19 126 65 11 11 32 29 29 47 47 47 47 47 47 47 47 47 47 47 47 47 | 2 2 3 37 222 8 106 850 HR 9 9 17 24 17 24 17 24 8 8 3 3 3 3 3 3 3 9 9 9 9 2 | 8 5 0 1 2 2 83 83 8B 14 78 15 14 51 71 4 51 76 16 23 36 16 16 23 57 41 27 17 | 1150 150 150 138 138 88 116 116 155 122 141 156 158 168 178 188 188 188 188 188 188 188 188 18 |
| vuckett deboulet Staboulak Vebeter Vebster Vebster Vebster Vettning: (13th in A.L.) Putching: (13th in A.L.) Putchy Reguliera Janks Strummett Jassian Seshales Jarcias | 200 296 298 198 198 291 284 W L 4 3 111 25 3 11 12 2 11 5 12 2 1 1 1 12 2 15 1 1 1 12 1 12 | 76 109 20 49 143 162 ERA 3.11 4.04 5.74 3.02 4.41 5.19 6.18 4.00 6.18 4.70 4.88 6.19 4.88 6.19 3.10 | 20 622 240 57 106 547 5601 6 65 31 5 5 5 5 5 5 5 5 3 3 3 3 19 2 2 2 3 3 3 4 3 4 3 4 3 4 4 3 4 4 4 5 6 6 6 6 6 6 6 6 6 6 6 6 6 | 31 3 89 33 31 1 14 72 693 65 0 0 30 5 0 0 16 0 0 0 5 0 0 0 0 0 0 0 0 0 0 | 74 4 184 62 11 11 21 148 1480 0 0 0 0 0 0 0 0 0 0 0 0 5 S S T | 107 4 295 75 75 75 75 75 75 75 75 75 76 76 76 76 76 76 76 76 76 76 76 76 76 | 16 | 0 0 3 3 0 0 0 0 0 0 0 0 0 0 0 0 0 0 0 0 | 0 22 21 1 1 1 21 121 H 60 186 29 159 266 4 123 243 123 246 47 346 243 131 886 56 1591 | R R R 25 11 17 23 18 18 34 11 12 23 830 | 1 1 47 47 35 3 3 3 11 11 45 493 493 493 493 493 493 493 493 493 493 | 93 93 37 22 8 106 850 HR 9 9 117 124 13 10 13 24 13 24 13 13 24 15 15 15 15 24 15 15 15 15 15 16 16 16 16 16 16 16 16 16 16 | 8 5 0 1 2 2 83 83 8B 14 78 15 14 51 71 4 51 76 16 23 36 16 16 23 57 41 27 17 | 199 6 6 6 7 1 1 1 1 1 1 1 1 1 1 1 1 1 1 1 1 |
| urusett tebeboulet stanburiak Vebeboulet Stanburiak Vebster Vebster Vinifield OTALS Pittching: (13th in A.L.) LAVER guilera Janks Armenett Jaskian Janks Armenett Jaskian Janks Janks Armenett Jaskian Janks Jank | 200 296 296 193 198 198 271 284 W L 4 3 11 12 2 1 11 13 5 3 111 13 8 19 0 0 0 0 3 3 8 19 0 0 0 1 1 5 1 1 5 1 1 5 1 1 5 1 1 5 1 1 5 1 1 5 1 1 5 1 1 5 1 1 5 1 1 5 1 1 1 1 | 7, 156, 109 20 49 143 162 ERA 3.11 162 163 164 165 165 165 165 165 165 165 165 165 165 | 20 622 240 57 106 547 5601 6 6 65 5 3 3 3 1 2 2 7 2 7 3 3 3 1 1 2 2 7 3 3 1 1 2 3 3 3 1 2 7 7 7 7 7 7 7 8 8 9 9 9 9 9 9 9 9 9 9 9 9 9 | 31 3 89 33 31 14 72 693 683 685 0 0 27 30 0 0 0 0 0 0 0 0 0 0 0 0 0 0 | 74 4 4 184 62 62 11 121 148 1480 0 0 0 0 0 0 0 0 5 S S T | 107 3 295 73 15 20 75 75 75 75 75 75 76 76 77 77 | 16 | 0 0 3 3 0 0 0 0 0 0 0 0 0 0 0 0 0 0 0 0 | 0 22 1 0 1 1 21 121 H 60 186 29 59 59 266 4 123 20 47 366 47 366 866 866 866 866 | 89 15 15 18 8 8 76 642 R 25 99 11 17 23 85 5 68 88 13 88 2 2 5 6 8 8 7 6 8 8 8 8 8 9 9 9 9 9 9 9 15 15 15 15 15 15 15 15 15 15 15 15 15 | 1 | 2 93 93 92 8 8 106 850 HR 9 17 1 1 24 17 17 24 17 17 24 18 8 3 3 3 10 10 10 10 10 10 10 10 10 10 10 10 10 | 8 5 0 1 2 83 88 88 14 77 15 15 15 15 16 36 36 36 16 16 22 23 23 24 27 27 27 27 27 27 27 27 27 27 27 27 27 | \$6 |
| uckett bebooket Itahoviak bebooket OTALS OTALS Pitching: (13th in A.L.) LAVER guilera nanks rummett asaian seshales rickson series salan habones herriman apani rombley samis Satting: (5th in A.L.) LAVER | 200 296 296 298 193 198 198 271 284 W L 4 3 11 12 2 1 11 13 5 3 11 1 13 8 19 0 0 0 0 0 11 1 5 1 1 1 1 1 1 1 1 1 1 1 1 1 1 1 1 | 7. 156 109 143 162 ERA 1404 4.04 4.04 4.01 1.05 1.05 1.05 1.05 1.05 1.05 1.05 1 | 20 622 240 106 57 57 5801 6 6 6 6 5 5 5 5 5 5 6 6 5 5 7 7 8 8 8 9 8 4 4 4 4 4 4 4 4 4 4 4 4 4 | 31 89 33 11 14 72 693 693 00 00 00 00 00 00 00 00 00 0 | 74 4 184 62 62 11 148 1480 CG 0 0 0 0 0 0 0 0 0 0 0 0 0 0 0 0 0 | 107 4 295 73 15 75 73 15 95 242 2158 80 0 0 0 0 0 0 1 1 0 0 0 0 0 7 7 8 7 8 7 8 7 8 7 8 8 8 8 8 | 166 | 0 0 0 0 0 0 0 0 0 0 0 0 0 0 0 0 0 0 0 | 0 0 22 2 2 1 1 1 1 1 1 1 1 1 1 1 1 1 1 1 | | 1 | 2 2 93 33 3 1 1 1 1 1 1 1 1 1 1 1 1 1 1 1 1 | 8.5 5.0 1.2 83 83 88 14,78 15,51,14 14,14 14,14 15,51,16 16,6 23,3 57,7 17,7 17,7 17,7 17,7 17,7 17,7 17,7 | \$6000000000000000000000000000000000000 |
| uckett behoulet Itahoviak lebotiet Itahoviak lebotiet Itahoviak lebotiet Itahoviak Jitthing: (13th in A.L.) LAVER guilera anks guilera anks sasian seisahaies rickson arares suardado utthine lartiey Jahobnes derriman aponder grombley samis liftiis UTALS Satting: (5th in A.L.) LAVER lecker sole uunn | 200 296 296 298 3138 3138 271 284 W L 4 3 11 12 2 1 11 12 3 11 12 1 1 12 1 1 1 13 1 1 1 2 1 1 1 13 1 1 1 2 1 1 1 13 1 1 1 2 1 1 1 1 13 1 1 1 2 1 1 1 1 1 1 1 1 1 1 1 1 1 1 1 1 | 7, 156, 156, 109, 20, 49, 143, 162 ERA 3,11, 4,04, 4,04, 5,74, 4,41, 4,00, 6,18, 4,71, 7,77, 19,6,18, 6,19, 10,10,10, 10,10,10, 10,10,10, 10,10,10, 10,10, 10,10, 10,10, 10,10, 10,10, 10,10, 10,10, 10,10, 10,10, 10,10, 10,10, 10,10, 10,10, 10,10, 10,10, 10,10, 10,10, 10,10,10, 10,1 | 20 622 240 106 547 5601 6 6 655 5 4 27 31 31 31 31 31 31 31 31 31 31 | 31 3 89 33 31 1 14 72 693 65 0 0 27 27 40 0 0 0 0 0 0 0 0 0 0 0 0 0 0 | 74 4 4 184 62 62 11 11 21 148 1480 0 0 0 0 0 0 1 1 1 0 0 0 5 SSS | 107 J 295 73 15 26 75 78 78 78 78 78 78 78 78 78 | 16 | 0 0 0 0 0 0 0 0 0 0 | 0 0 22 1 1 1 2 1 1 1 1 1 1 1 1 1 1 1 1 1 | | 1 | 2 2 93 33 3 1 1 1 1 1 1 1 1 1 1 1 1 1 1 1 1 | 88 BB B | \$150 \$555 \$556 \$33 \$88 \$84 \$44 \$111 \$155 \$556 \$22 \$33 \$34 \$44 \$44 \$45 \$556 \$556 \$556 \$556 \$556 \$ |
| uckett bebooket Itahovak bebooket Itahovak bebster Winfield OTALS OTALS JUAYER guilera nanks rummett asaian seshales rickson serses suardado uithine lariter lariter salapani rombley sanis Sattings OTALS Sattings OTALS Sattings (5th in A.L.) LAYER LAYE | 200 296 296 298 193 198 198 271 284 W L 3 11 12 2 11 15 3 8 19 0 0 0 0 0 1 1 1 1 1 1 1 1 1 1 1 1 1 | 7, 156, 109, 109, 109, 109, 109, 109, 109, 109 | 20 20 20 20 20 20 20 20 20 20 20 20 20 2 | 31 3 | 74 4 184 62 62 11 11 148 1480 CG 0 0 0 0 0 1 1 1 0 0 0 5 SSS H H 26 102 8 8 31 | 107 4 295 73 15 15 26 242 2158 SH0 0 0 0 0 0 0 0 1 1 0 0 0 3 TATI 18 32 133 13 13 13 | 166 168 | 0 0 0 0 0 0 0 0 0 0 | 0 0 22 2 2 1 1 1 1 1 1 1 1 1 1 1 1 1 1 1 | | 1 1 1 1 1 1 1 1 1 1 1 1 1 1 1 1 1 1 1 | 2 2 93 33 3 1 1 2 2 2 1 1 1 2 2 1 1 1 2 2 1 1 1 8 3 3 2 2 1 1 1 8 1 2 2 1 1 1 8 1 2 2 1 1 1 8 1 2 2 1 1 1 8 1 2 2 1 1 1 8 1 2 2 1 1 1 8 1 2 2 1 1 1 8 1 1 1 1 | 8 5 5 5 6 7 7 8 8 8 8 8 8 8 8 8 8 8 8 8 8 8 8 8 | \$150 \$555 \$556 \$33 \$88 \$84 \$44 \$111 \$155 \$556 \$22 \$33 \$34 \$44 \$44 \$45 \$556 \$556 \$556 \$556 \$556 \$ |
| uckett behoulet Itahoviak behoulet Itahoviak behoulet Itahoviak ibehotet Itahoviak Jetter I | 200 296 296 298 398 398 398 271 284 W L 4 3 11 12 2 1 11 13 8 19 0 0 0 3 8 19 1 1 2 1 1 2 1 1 1 1 12 2 1 1 1 1 2 2 1 1 1 1 3 1 1 1 2 2 1 1 1 1 1 3 1 1 1 2 2 1 1 1 1 1 3 1 1 1 1 3 1 1 1 1 3 1 1 1 1 | 7, 156, 156, 109, 20, 49, 143, 162 ERA 3,11, 4,04, 4,04, 5,04, 6,18, 4,71, 7,77, 10, 10, 10, 10, 10, 10, 10, 10, 10, 10 | 20 622 240 57 106 547 5601 6 6 6 65 31 31 5 5 5 5 7 27 22 3 3 3 12 2 2 2 2 2 3 3 1 3 1 3 1 3 1 | 31 3 89 33 33 33 34 14 17 72 593 683 68 0 0 0 0 0 0 0 0 0 0 0 0 0 | 74 4 4 184 6 6 6 6 6 6 6 6 6 6 6 6 6 6 6 6 6 6 6 | 107 4 295 73 15 26 75 78 26 242 2158 SH0 0 0 0 0 0 0 0 3 FATI: 18 32 32 31 33 43 43 | 16 | 0 0 0 0 0 0 0 0 0 0 | 0 0 22 22 23 24 24 24 24 24 3 86 6 1591 | | 1 | 2 2 93 3 3 3 1 1 1 1 1 1 1 1 1 1 1 1 1 1 1 | 88 BB B | 1150 150 150 133 133 116 116 116 116 116 116 116 116 |
| uckett behoulet lahowiak leboulet lahowiak leboulet lotteling: (13th in A.L.) letver legulera ajanks guilera ajanks strummett assian lesehales arcickson arrickson airtier lahomes letretire latitier lat | 200 296 296 298 193 198 198 271 284 W L 4 3 11 12 2 1 5 3 11 12 2 1 1 12 1 12 2 1 1 13 5 3 8 19 0 0 0 1 1 1 12 1 15 6 6 6 7 1 91 AVG 71 91 | 7, 156, 109 143 162 ERA 4,04 4,04 4,04 4,05 1,05 1,05 1,00 1,00 1,00 1,00 1,00 1 | 20 20 20 20 20 20 20 20 20 20 20 20 20 2 | 31 3 | 74 4 184 184 184 184 184 184 184 184 184 | 107 3 295 7 7 7 8 7 9 7 9 7 9 7 9 7 9 7 9 | 166 168 | 0 0 0 0 0 0 0 0 0 0 | 0 0 22 22 21 21 121 121 121 121 121 121 | | | 2 2 9 93 37 37 10 10 10 10 10 10 10 10 10 10 10 10 10 | 8 5 5 6 6 9 9 0 0 2 2 2 0 0 0 0 0 2 2 2 0 0 0 0 0 | 193 |
| uckett behoulet Itahoviak behoulet Itahoviak behoulet Itahoviak ibehotet Itahoviak Jetter I | 200 296 296 298 398 398 398 271 284 W L 4 3 11 12 2 1 11 13 8 19 0 0 0 3 8 19 1 1 2 1 1 2 1 1 1 1 12 2 1 1 1 1 2 2 1 1 1 1 3 1 1 1 2 2 1 1 1 1 1 3 1 1 1 2 2 1 1 1 1 1 3 1 1 1 1 3 1 1 1 1 3 1 1 1 1 | 7, 156, 156, 109, 20, 49, 143, 162 ERA 3,11, 4,04, 4,04, 5,04, 6,18, 4,71, 7,77, 10, 10, 10, 10, 10, 10, 10, 10, 10, 10 | 20 622 240 57 106 547 5601 6 6 6 65 31 31 5 5 5 5 7 27 22 3 3 3 12 2 2 2 2 2 3 3 1 3 1 3 1 3 1 | 31 3 89 33 33 33 34 14 17 72 593 683 68 0 0 0 0 0 0 0 0 0 0 0 0 0 | 74 4 4 184 6 6 6 6 6 6 6 6 6 6 6 6 6 6 6 6 6 6 6 | 107 4 295 73 15 26 75 78 26 242 2158 SH0 0 0 0 0 0 0 0 3 FATI: 18 32 32 31 33 43 43 | 16 | 0 0 0 0 0 0 0 0 0 0 | 0 0 22 22 23 24 24 24 24 24 3 86 6 1591 | | 1 | 2 2 93 3 3 3 1 1 1 1 1 1 1 1 1 1 1 1 1 1 1 | 88 BB B | 199 150 150 133 133 110 110 110 110 110 110 110 11 |
| uckett behoulet lahoviak lebstiar difficial di | 200 296 296 298 398 398 398 271 284 W L 4 3 11 12 2 1 12 2 1 1 1 2 3 3 0 1 1 1 1 2 2 1 1 1 1 2 3 3 0 71 91 AVG 295 295 265 296 2265 2296 2265 2297 270 311 296 288 297 270 311 208 308 309 309 309 311 312 | 7, 156, 109, 109, 109, 109, 109, 109, 109, 109 | 20 622 240 51 51 51 51 51 51 65 65 65 65 63 63 63 63 64 27 27 12 19 19 20 20 20 20 20 20 20 20 20 20 | 31 3 89 33 33 33 34 14 17 72 693 683 0 0 0 0 0 0 0 0 0 0 0 0 0 | 74 4 4 184 62 62 62 148 1480 1480 0 0 0 0 0 1 1 1 0 0 0 5 S S1 H 26 26 26 28 8 31 10 74 139 | 107 4 295 73 15 26 75 78 26 242 2158 SH0 0 0 0 0 0 0 0 0 3 FATI: 18 32 32 32 34 43 43 43 1115 12205 | 166 160 | 0 0 0 0 0 0 0 0 0 0 0 0 0 0 0 0 0 0 0 | 0 0 22 1 1 1 1 1 1 1 1 1 1 1 1 1 1 1 1 1 | | 1 | 2 2 93 37 37 37 38 850 850 850 12 148 850 660 612 14 4 4 288 656 650 650 650 650 650 650 650 650 650 | 8 8 8 8 14 14 78 15 15 15 15 15 15 15 15 15 15 15 15 15 | 11 150 150 133 338 111 141 155 155 155 161 175 175 175 175 175 175 175 175 175 17 |
| uckett behoutet lahoviak iebster dinheld OTALS Pitching: (13th in A.L.) LAVER gullera anaks urummett asaian seshales rickson arares usardado utathere lartley dahomes Batting: (5th in A.L.) LAVER LAVER LAVER lebel | 200 296 298 198 198 198 271 264 W L 4 3 11 12 2 1 2 1 3 3 11 13 5 3 3 11 1 2 1 1 1 13 5 3 3 11 1 5 1 1 1 5 1 1 1 5 1 1 | 7, 7, 156, 156, 109, 143, 162, 162, 162, 162, 162, 162, 162, 162 | 20 622 240 57 106 547 5601 6 6 6 5 5 5 5 5 5 5 5 5 5 5 5 5 5 5 5 | 31 3 89 33 89 33 34 14 17 72 693 683 0 0 0 0 0 0 0 0 0 0 0 0 0 | 74 4 184 6 6 6 6 6 6 6 6 6 6 6 6 6 6 6 6 6 6 6 | 107 J 295 73 15 26 75 78 15 26 79 15 26 0 0 0 0 0 0 0 0 0 0 0 0 0 | 166 0 0 39 9 8 8 4 4 27 261 1 1 1 1 1 1 1 1 1 | 0 | 0 0 22 22 21 121 121 121 121 121 121 121 | | 1 | 2 2 9 9 9 9 9 9 9 9 9 9 9 9 9 9 9 9 9 9 | 88 BB 14 78 15 15 16 16 16 16 16 16 16 16 16 16 16 16 16 | 11 150 55 55 133 88 111 111 111 155 88 88 84 49 90 |
| uckett bebootet Itahovak bebootet Itahovak bebootet Itahovak bebootet Itahovak bester Vinifield OTALS Pittching: (13th in A.L.) LAVER guilera lanks Iriumnett session sessions sessions rickson araces lusardado uitaho lariler lariler lariler lariler lariler samis suistriado UTALS Batting: (5th in A.L.) LAVER LEVER | 200 296 296 298 193 198 271 284 W L 4 3 11 12 2 1 1 5 3 11 11 13 8 19 0 0 0 0 0 11 1 15 6 6 6 1 2 3 0 71 91 AVG 295 295 296 292 296 295 322 270 312 246 333 0000 260 | 7, 156, 109, 109, 109, 109, 109, 109, 109, 109 | 20 20 20 20 20 20 20 20 20 20 20 20 20 2 | 31 3 89 33 89 33 31 14 72 693 683 683 0 30 5 0 0 72 27 27 34 40 16 16 16 16 16 17 18 18 18 18 18 18 18 18 18 18 | 74 4 4 184 66 66 62 1148 1480 1480 0 0 0 0 0 0 0 0 0 0 0 5 5 5 5 H 26 26 30 31 10 139 86 86 86 86 86 86 86 86 86 86 86 86 86 | 107 4 295 73 15 75 73 15 26 242 2158 SH0 0 0 0 0 0 0 1 1 0 0 0 0 7 7 1 1 1 1 1 | 166 168 | 0 0 0 0 0 0 0 0 0 0 0 0 0 0 0 0 0 0 0 | 0 0 22 2 2 2 2 2 2 2 2 2 2 2 2 2 2 2 2 | | 1 | 2 2 93 37 37 38 50 106 850 121 4 4 4 4 4 4 4 4 4 4 4 4 4 4 4 4 4 4 | 8 | \$\frac{1}{150}\$ \$\frac{1}{150} |
| uckett beboolet Iahoviak beboolet Iahoviak beboolet Iahoviak beboolet Iorinial Iorin | 200 296 298 298 198 198 198 271 264 W L 4 3 11 12 2 1 5 3 11 12 2 1 1 5 5 3 11 1 12 2 1 1 5 5 3 11 1 13 5 3 8 19 0 0 0 71 \$1 AVG 205 205 205 205 205 205 205 205 205 205 | 7, 156, 156, 109, 143, 162, 162, 162, 162, 162, 162, 162, 162 | 20 20 20 20 20 20 20 20 20 20 20 20 20 2 | 31 3 3 89 33 33 33 14 172 683 68 0 0 30 0 0 27 27 34 4 6 6 6 0 0 0 0 0 0 0 0 0 0 0 0 0 | 74 4 4 184 66 62 62 11 1148 1480 CG 0 0 0 0 1 1 1 0 0 0 5 S S1 H 26 100 28 28 31 100 34 66 61 | 107 J 295 73 15 26 75 75 75 75 76 76 77 77 77 80 81 81 81 81 82 83 84 83 83 84 84 84 84 84 84 | 166 0 0 399 38 8 27 27 261 SV 34 0 0 0 1 1 0 0 0 0 0 0 0 0 0 0 0 0 0 0 | 0 0 0 0 0 0 0 0 0 0 | 0 0 22 2 2 2 1 2 1 1 1 1 1 1 1 1 1 1 1 1 | | | 2 2 9 9 9 9 9 9 9 9 9 9 9 9 9 9 9 9 9 9 | 8 | 11 150 55 55 133 3 8 8 8 11 1 1 1 1 1 1 1 1 1 1 1 1 |
| uckett bebootet Itahovak Itaho | 200 200 296 296 193 198 198 271 284 W L 4 3 11 12 2 1 5 3 11 1 13 8 19 0 0 0 0 0 11 1 15 6 6 6 1 2 3 0 71 91 AVG 265 266 226 233 000 260 266 266 266 | 7, 156, 109, 109, 109, 109, 109, 109, 109, 109 | 20 20 20 20 20 20 20 20 20 20 20 20 20 2 | 31 3 89 333 333 34 14 72 693 683 68 0 0 30 27 27 34 34 35 68 68 68 68 68 68 68 68 68 68 | 74 4 4 184 662 662 148 1480 1480 0 0 0 0 0 0 0 0 0 0 0 5 S S H 265 102 21 119 139 139 139 148 166 172 | 107 4 295 73 15 5 75 75 76 78 80 80 80 80 80 80 80 80 80 | 166 168 | 0 0 0 0 0 0 0 0 0 0 | 0 0 22 2 2 1 1 1 1 1 1 1 1 1 1 1 1 1 1 1 | | 1 | 2 2 9 9 9 9 9 9 9 9 9 9 9 9 9 9 9 9 9 9 | 8 | \$ \$50 \$ \$ \$ \$ \$ \$ \$ \$ \$ \$ \$ \$ \$ \$ \$ \$ \$ |
| up ketit kebeboulet keboulet keboulet keboulet kalahoulak Vebeboulet Grand Gra | 200 296 298 298 198 198 198 271 284 W L 4 3 11 12 2 1 5 3 11 12 2 1 1 5 5 3 11 1 12 2 1 1 5 5 3 11 1 13 5 3 8 19 0 0 0 0 0 71 91 AVG 200 200 200 200 200 200 200 200 200 20 | 7, 156, 156, 156, 156, 156, 156, 156, 162, 162, 162, 162, 162, 162, 162, 16 | 20 20 20 20 20 20 20 20 20 20 20 20 20 2 | 31 3 89 33 89 33 31 11 12 683 65 0 0 27 30 0 0 0 0 0 0 0 0 0 0 0 0 0 0 | 74 4 184 66 62 61 11 11 148 1480 CG 0 0 0 0 1 1 1 0 0 0 5 S S S S S S S S S S S S S S S S S S S | 107 J 295 73 15 26 75 75 75 75 76 76 77 15 26 242 2158 SH0 0 0 0 0 0 0 0 0 0 0 0 0 | 166 6 6 6 6 6 6 6 6 | New York New York | 0 0 22 2 2 1 1 1 1 1 1 1 1 1 1 1 1 1 1 1 | | 1 | 2 2 9 9 9 9 9 9 9 9 9 9 9 9 9 9 9 9 9 9 | 888 888 14 78 15 14 15 15 16 16 36 36 36 36 36 36 37 37 37 37 37 37 37 37 37 37 | \$600 \$600 \$600 \$600 \$600 \$600 \$600 \$600 |
| urckett deboulet debo | 200 200 296 296 193 198 198 271 284 W L 4 3 11 12 2 1 5 3 11 1 13 8 19 0 0 0 0 0 11 1 15 6 6 6 1 2 3 0 71 91 AVG 265 266 226 233 000 260 266 266 266 | 7, 7, 156, 156, 109, 143, 162, 162, 162, 162, 163, 162, 162, 163, 164, 164, 165, 165, 165, 165, 165, 165, 165, 165 | 20 20 20 20 20 20 20 20 20 20 20 20 20 2 | 31 3 89 333 34 72 693 683 683 683 683 683 684 685 685 685 685 685 685 685 685 | 74 4 4 184 66 61 62 1148 1480 1480 0 0 0 0 0 0 0 0 0 0 0 5 S S S H 26 16 16 16 16 16 16 16 17 17 17 17 17 17 17 17 17 17 17 17 17 | 107 J 4 295 73 15 26 75 75 75 76 76 77 16 26 242 2158 SH0 0 0 0 0 0 0 0 0 0 0 0 0 0 0 0 0 0 | 166 168 | 0 0 0 0 0 0 0 0 0 0 | 0 0 22 22 21 121 121 121 121 121 121 121 | | 1 | 2 2 3 3 3 3 3 5 5 5 5 5 5 6 6 7 2 2 3 2 3 3 3 3 3 3 3 3 3 3 3 3 3 3 3 | 8 | \$60P \$60P \$60P \$60P \$60P \$60P \$60P \$60P |
| urusett tebeoutet tebeoutet tebeoutet tebeoutet tebeoutet tebeoutet talahoviak Vebester Vinnfeld OTALS OTALS Stational television te | 200 206 296 298 193 198 198 271 284 W L 4 3 11 12 2 1 5 3 11 12 2 1 1 12 1 15 5 3 11 1 13 1 15 1 15 1 1 15 1 1 15 1 1 15 1 1 15 1 1 1 15 1 1 1 15 1 1 1 1 | 7, 156 109 143 162 ERA 4.04 4.04 4.04 4.00 1.05 1.05 1.05 1.00 1.00 1.00 1.00 1 | 20 20 20 20 20 20 20 20 20 20 20 20 20 2 | 31 3 89 333 34 72 693 683 683 0 0 30 27 27 34 34 16 60 | 74 4 4 184 66 61 62 61 148 1480 C6 0 0 0 0 0 0 0 0 0 0 0 5 S SI H 26 100 100 100 100 100 100 100 100 100 10 | 107 4 295 73 15 5 73 15 5 6 6 242 2158 SH0 0 0 0 0 0 0 0 0 0 0 0 0 0 0 | 166 0 0 0 0 0 0 0 0 0 0 0 0 0 0 0 0 0 0 | 1 | 0 0 22 2 2 1 121 121 121 121 121 121 121 | | 1 | 2 2 9 9 9 9 9 9 9 9 9 9 9 9 9 9 9 9 9 9 | 8 | \$60P\$ 60P\$ 60P\$ |
| vuckett beboulet Stahourak Webster Winnield OUTALS PLAYER guilera guilera Janks Trummett | 200 296 298 298 198 198 271 284 W L 4 3 11 12 2 1 5 3 11 12 2 1 1 5 1 1 1 1 12 1 1 1 1 1 1 1 1 1 1 1 1 1 1 | 7, 7, 156, 156, 109, 143, 162, 162, 162, 162, 163, 162, 162, 163, 164, 164, 165, 165, 165, 165, 165, 165, 165, 165 | 20 20 20 20 20 20 20 20 20 20 20 20 20 2 | 31 3 89 33 89 33 14 14 172 593 605 00 00 00 00 00 00 00 00 00 | 74 4 4 184 66 62 61 11 11 148 1480 CG 0 0 0 0 1 1 1 0 0 0 5 SSS1 H 26 100 28 88 31 10 74 10 34 34 34 34 49 | 107 J 4 295 73 15 26 75 75 75 76 76 77 16 26 242 2158 SH0 0 0 0 0 0 0 0 0 0 0 0 0 0 0 0 0 0 | 166 6 6 6 6 6 6 6 6 | 0 0 0 0 0 0 0 0 0 0 | 0 0 22 22 21 121 121 121 121 121 121 121 | | 1 | 2 2 3 3 3 3 3 5 5 5 5 5 5 6 6 7 2 2 3 2 3 3 3 3 3 3 3 3 3 3 3 3 3 3 3 | 888 888 114 788 115 114 115 115 115 115 115 115 115 115 | 30 156 22 11 150 31 34 44 155 33 34 44 29 11 16 67 77 79 39 39 3 |

| Pitching: (28th in Majors) | | | | | WIN: | , , | | 911 | 05 | | | | | | |
|----------------------------|--------|----|------|-----|------|-----|-----|-----|--------|------|-----|-----|-----|--------|----|
| 'LAYER | w | 1 | ERA | G | GS | CG | SHO | SV | IP | н | R | ER | HR | BB | S |
| guilera | 1 | Δ | 3.63 | 44 | 0 | 0 | 00 | 23 | 44.2 | 57 | 23 | 18 | 7 | 10 | 4 |
| ampbell | ·····i | 0 | 2.92 | 14 | 0 | | 0 | 0 | 24.2 | 20 | 8 | 8 | | 5 5 | 1. |
| asian | ·····i | 3 | 7.08 | 33 | 0 | ō | Ö | i | 40.2 | 57 | 34 | 32 | 11 | 12 | 1 |
| leshaies | 6 | 12 | 7.39 | 25 | 25 | 0 | 0 | 0 | 130.1 | 170 | 109 | 107 | 30 | 54 | 7 |
| rickson | 8 | 11 | 5.44 | 23 | 23 | 2 | 1 | 0 | 144.0 | 173 | 95 | 87 | 15 | 59 | 10 |
| iaragozzo | 0 | 0 | 9.64 | 7 | 0 | 0 | 0 | 0 | 9.1 | 9 | 10 | 10 | 3 | 13 | |
| iuardado | 0 | 2 | 8.47 | 4 | 4 | 0 | 0 | 0 | 17.0 | 26 | 16 | 16 | 3 | 4 | |
| uthrie | 4 | 2 | 6.14 | 50 | 2 | 0 | 0 | 1 | 51.1 | 65 | 43 | 35 | 8 | 18 | 3 |
| lahomes | 9 | 5 | 4.73 | 21 | 21 | 0 | 0 | 0 | 120.0 | 121 | 68 | 63 | 22 | 62 | 5 |
| lerriman | 0 | 1 | 6.35 | 15 | 0 | 0 | 0 | 0 | 17.0 | 18 | 13 | 12 | 0 | 14 | 1 |
| ulido | 3 | 7 | 5.98 | 19 | 14 | 0 | 0 | 0 | 84.1 | 87 | 57 | 56 | 17 | 40 | |
| chullstrom | 0 | 0 | 2.77 | . 9 | 0 | 0 | 0 | 1 | 13.0 | 13 | 7 | 4 | 0 | 5 | 1 |
| tevens | 5 | 2 | 6.80 | 24 | 0 | 0 | 0 | 0 | 45.0 | 55 | 35 | 34 | 6 | 23 | 2 |
| apani | 11 | 7 | 4.62 | 24 | 24 | 4 | 1 | 0 | 156.0 | 181 | 86 | 80 | 13 | 39 | 9 |
| rombley | 2 | 0 | 6.33 | 24 | 0 | 0 | 0 | 0 | 48.1 | 56 | 36 | 34 | 10 | 18 | 3: |
| lillis | 2 | 4 | 5.92 | 49 | 0 | 0 | 0 | 3 | 59.1 | 89 | 48 | 39 | 6 | 12 | 3 |
| OTALS | 53 | 60 | 5.68 | 113 | | 6 | 4 | 29 | 1005.0 | 1197 | 688 | 634 | 153 | 388 | 60 |

| | | | Z.// | | | <u>.</u> | | | 13.0 | 13 | | | | | |
|--|--|--|--|---|---|--|---|---|---|--|--|---|---|--|-----------|
| tevens | | 2 | 6.80 | 24 | 0 | 0 | 0 | 0 | 45.0 | 55 | 35 | 34 | 6 | 23 | |
| apani | 11 | 7 | 4.62 | 24 | 24 | 4 | 1 | 0 | 156.0 | 181 | 86 | 80 | 13 | 39 | |
| rombley | <u>2</u> 2 | 0 | 6.33 | 24 | 0 | 0 | 0 | 0 | 48.1 | 56 | 36 | 34 | 10 | 18 | |
| illis | 2 | 4 | 5.92 | 49 | 0 | 0 | 0 | 3 | 59.1 | 89 | 48 | 39 | 6 | 12 | |
| | 53 | 60 | | | - 0 | 6 | 4 | 29 | | 1197 | 688 | 634 | 153 | 388 | |
| DTALS | 33 | bU | 5.68 | 113 | | b | 4 | 29 | 1005.0 | 1197 | 688 | 634 | 153 | 388 | |
| | | | | | | | | | | | | | | | |
| | | | 100 | 35 T | WIN | 2 | TATI: | STI | ~C | | | | | | |
| | | | 19: | , J | Ш | 23 | IAII | эшк | •• | | | | | | |
| atting: (4th in A.L.) | | | | | | | | | | | | | | | |
| | | | | | | | | | | | | | | | |
| LAYER | | AVG | G | AB | R | H | TB | 2B | 3B | HR | RBI | BB | SO | SB | |
| ecker | | .237 | 106 | 392 | 45 | 93 | 116 | 15 | 1 | 2 | 33 | 34 | 95 | 8 | |
| rito | | .200 | | 5 | | | 4 | | | | | | 33 | | |
| | | | 5 | | 1 | 1 | | <u>V</u> | <u>.</u> | | , ! | 0 2 8 9 | | | |
| lark | | .339 | 36 | 109 | | 37 | 60 | 8 | | 3 | 15 | 2 | 11 | 3 | |
| ole | | .342 | 28 | 79 | 10 | 27 | 37 | 3 | 2 | 1 | 14 | 8 | 15 | 1 | |
| oomer | | .257 | 37 | 101 | 15 | 27 26 | 46 | 3 | 1 | 5 | 19 | 9 | 11 | 0 | |
| ordova | | .277 | 137 | 512 | 81 | 142 | 249 | | ······ | 24 | 84 | 52 | | 20 | |
| | | | 19/ | | | 142 | | 41 | | | 04 | | | | |
| unn | | .000 | 5 69 | 6 | 0 10 4 | 0 27 | 0 | 0 | 0 | 0 | 0 | | 3 | 0 | |
| ale | | .262 | 69 | 103 | 10 | 27 | 37 | 4 | 0 | 2 | 18 | 11 | 20 | 0 | |
| ocking | | .200 | 9 | 25 | Δ | 5 | 9 | | 2 | | 3 | 2 | 2 | 1 | |
| | | .125 | | 8 | | | | | ······ | | ĭ | | | | |
| igram | | .120 | 136 | | 0 107 | 179 | 262 | | | | | 2 78 | | | |
| noblauch | | .333 | 136 | 538 | 10/ | 1/9 | 262 | 34 | 8 | | 63 | /8 | 95 | 46 | |
| awton | | .317 | 21 | 60 | 11 | 19 | 28 | 4 | 1 | 1 | 12 | 7 | 11 | 1 | |
| eius | | .247 | 117 | 372 | 51 | 92 | 130 | 16 | 5 | 4 | 45 | 49 | 54 | 2 | |
| laas | | .193 | 22 | 57 | 51 5 | ·····ĭi | 18 | | ····· | ······································ | 5 | ·····: '' | ·····ĭi | | |
| | | .237 | 71 | 198 | | | 68 | | | | 21 | 18 | 19 | | |
| lasteller | | .231 | /1 | 198 | 21 | 47 12 | | 12 | <u>U</u> | 3 | | | | | |
| 1cCarty | | .218 | 25 | 55 | 10 | 12 | 17 | 3 | 1 | 0 | 4 | 4 15 | 18 | 0 | |
| eares | | .269 | 116 | 390 | 57 | 105 | 168 | 19 | 4 | 12 | 49 | 15 | 68 | 10 | |
| lerullo | | .282 | 76 | 195 | 19 | 55 | 74 | 14 | | 1 | 27 58 | 1/1 | 27 | ò | |
| | | | | 376 | 45 | | | 17 | | | | | | | |
| lunoz, P | | .301 | 104 | | 45 | 113 | 184 | | | 18 | | 14 19 56 | 86 | Q | |
| uckett | | .314 | 137 | 538 | 83 | 169 | 277 | 39 | 0 | 23 | 99 | 56 | 89 | 3 | |
| aabe | | .214 | 6 | 14 | 4 | 3 | 3 | 0 | 0 | 0 | 1 | 1 | 0 | 0 | |
| eboulet | | .292 | 87 | 216 | 39 | 63 | 86 98 | 11 | 0 | | 23 | 27 | 3/1 | 1 | |
| | | | | | | | | | | 4 | | | | | |
| tobouiok | | 200 | 0.4 | 262 | 20 | | | | | | | | | | |
| tahoviak | | .266 | 94 | 263 | 39 28 | 63 70 | 98 | 19 | Ō | | 23 | 30 | 34 61 | 5 | |
| /albeck | | .257 | 115 | 393 | 40 | 101 | 124 | 11 19 18 | 1 | 1 | 23 23 44 | 25 | 71 | 5 3 | • • • • • |
| /albeck | | | | 263 393 5005 | 28 40 703 | 70 101 1398 | 98 124 2096 | 18 270 | | 120 | 44 662 | 25 471 | 61 71 916 | 5 3 | |
| /albeck | | .257 | 115 | 393 | 40 | 101 | 124 | 19 18 270 | 1 | 1 | 44 662 | 25 | 71 | | |
| /albeck OTALS | | .257 | 115 | 393 | 40 | 101 | 124 | 19 18 270 | 1 | 1 | 44 662 | 25 | 71 | | |
| albeck DTALS | ırs) | .257 | 115 | 393 | 40 | 101 | 124 | 19 18 270 | 1 | 1 | 44 662 | 25 | 71 | | |
| ^{/albeck} OTALS ⁽ itching: (28th in Majo | irs) | .257 | 115 144 | 393 5005 | 703 | 101 1398 | 124 2096 | 270 | 34 | 120 | 662 | 25 471 | 916 | 105 | |
| ^{falbeck} OTALS Pitching: (28th in Majo _{LAYER} | | .257 .279 | 115 144 ERA | 393 5005 | 703 GS | 101 1398 | 124 2096 SHO | 270 SV | 1 34 | 120 H | 23 44 662 R | 25 | 71 916 HR | 105 BB | |
| laibeck OTALS Vitching: (28th in Majo LAYER guilera | W 1 | .257 .279 | 115 144 ERA 2.52 | 393 5005 G 22 | 40 703 6S | 101 1398 | 124 2096 SHO 0 | 270 SV 12 | 1 34 IP 25.0 | 1 120 H 20 | 662 R | 25 471 ER 7 | 71 916 HR | 105 BB 6 | |
| albeck DTALS itching: (28th in Majo LAYER gwilera ampbell | | .257 .279 | 115 144 ERA 2.52 4.66 | 393 5005 G 22 6 | 40 703 6S | 101 1398 CG 0 | 124 2096 SHO 0 | 270 SV 12 | 1 34 IP 25.0 9.2 | 1 120 H 20 8 | 662 R | 25 471 ER 7 | 71 916 HR | 105 BB 6 | |
| albeck DTALS itching: (28th in Majo LAYER gwilera ampbell | W 1 | .257 .279 | 115 144 ERA 2.52 4.66 5.95 | 393 5005 6 22 6 15 | 40 703 6S | 101 1398 | 124 2096 SHO 0 | 270 SV | 1 34 IP 25.0 9.2 87.2 | 1 120 H 20 8 102 | 662 R 7 5 | 25 471 ER 7 5 | 71 916 HR 2 0 | 105 BB 6 5 | |
| albeck DTALS itching: (28th in Majo LAYER guilera ampbell ickson | W 1 | .257 .279 | 115 144 ERA 2.52 4.66 5.95 | 393 5005 6 22 6 15 | 703 GS | 101 1398 CG 0 0 | 124 2096 SHO 0 0 | 270 SV 12 0 | 1 34 IP 25.0 9.2 87.2 | 1 120 H 20 8 102 | 662 R 7 5 | 25 471 ER 7 5 | 71 916 HR 2 0 | 105 BB 6 5 | |
| albeck DTALS itching: (28th in Majo LAYER guilera ampbell itckson uardado | W 1 | .257 .279 | 115 144 ERA 2.52 4.66 5.95 5.12 | 393 5005 6 22 6 15 51 | 40 703 6S 0 0 | 101 1398 CG 0 0 | 124 2096 SHO 0 0 0 | 270 SV 12 0 | 1 34 IP 25.0 9.2 87.2 91.1 | 1 120 H 20 8 102 | 662 R 7 5 | 25 471 ER 7 5 | 71 916 HR 2 0 | 105 BB 6 5 32 45 | |
| albeck DTALS itching: (28th in Majo LAYER gullera ampbell rickson uardado uthrie | W 1 | .257 .279 | 115 144 ERA 2.52 4.66 5.95 5.12 4.46 | 393 5005 6 22 6 15 | 40 703 6S 0 0 | 101 1398 CG 0 0 0 | 124 2096 SHO 0 0 0 0 | 270 SV 12 0 0 2 | 1 34 IP 25.0 9.2 87.2 91.1 42.1 | 1 120 H 20 8 102 99 47 | R 7 5 61 54 22 | 25 471 ER 7 5 58 52 21 | 71 916 HR 2 0 | 105 BB 6 5 32 45 16 | |
| latheck OTALS OTALS Vitching: (28th in Majo LAYER guilera ampbell rickson uardado uthrie arris | W 1 | .257 .279 | 115 144 ERA 2.52 4.66 5.95 5.12 4.46 8.82 | 393 5005 6 22 6 15 51 | 40 703 6S 0 0 | 101 1398 CG 0 0 | 124 2096 SHO 0 0 0 0 0 | 270 SV 12 0 0 2 0 | 1 34 IP 25.0 9.2 87.2 91.1 42.1 32.2 | 1 120 H 20 8 102 99 47 50 | R 7 5 61 54 22 35 | 25 471 ER | 71 916 HR 2 0 11 13 5 | 105 BB 6 .5 .32 .45 .16 | |
| albeck DTALS itching: (28th in Majo LAYER guilera ampbell ickson uardado uthrie arris | W 1 | .257 .279 L 1 0 6 9 3 5 | 115 144 ERA 2.52 4.66 5.95 5.12 4.46 8.82 8.67 | 393 5005 6 22 6 15 51 | 40 703 6S 0 0 | 101 1398 0 0 0 0 0 0 0 | 124 2096 SHO 0 0 0 0 0 | 270 SV 12 0 0 2 0 0 0 | 1 34 IP 25.0 9.2 87.2 91.1 42.1 32.2 27.0 | 1 120 H 20 8 102 99 47 50 39 | R 7 5 61 54 22 35 | 25 471 ER 7 5 58 52 21 | 71 916 HR 2 0 11 13 5 5 | 105 BB 6 5 32 45 16 16 12 | |
| lalbeck OTALS itching: (28th in Majo LAYER guillera ampbell rickson uardado, uthrie arris arris awkins | W 1 | .257 .279 L 1 0 6 9 3 5 | 115 144 ERA 2.52 4.66 5.95 5.12 4.46 8.82 | 393 5005 6 22 6 15 51 | 40 703 6S 0 0 | 101 1398 CG 0 0 0 | 124 2096 SHO 0 0 0 0 0 | 270 SV 12 0 0 2 0 0 0 | 1 34 IP 25.0 9.2 87.2 91.1 42.1 32.2 | 1 120 H 20 8 102 99 47 50 39 | R 7 5 61 54 22 35 29 8 | 25 471 ER | 71 916 HR 2 0 11 13 5 5 | 105 BB 6 5 32 45 16 16 12 | |
| albeck OTALS OTALS OTALS LAYER gullera ampbell rickson uardado uthrie arris awkins swikins swikins | W 1 1 0 4 4 4 5 5 0 0 0 0 0 0 0 0 0 0 0 0 0 0 | 257 .279 L 1 0 6 9 3 5 3 | 115 144 2.52 4.66 5.95 5.12 4.46 8.82 8.67 7.00 | 393 5005 G 22 6 15 51 36 7 6 6 | 40 703 6S 0 0 | 101 1398 0 0 0 0 0 0 0 1 | 124 2096 SHO 0 0 0 0 0 0 | 270 SV 12 0 0 2 0 0 0 0 | 1 34 25.0 9.2 87.2 91.1 42.1 32.2 27.0 9.0 | 1 120 H 20 8 102 99 47 50 39 12 | R 7 5 61 54 22 35 29 8 | 25 471 ER 7 5 58 52 21 32 26 7 | 71 916 HR 2 0 11 13 5 5 | 105 BB 6 5 32 45 16 16 12 | |
| albeck DTALS itching: (28th in Majo LAVER gullera amphell rickson ourdado utthine arris surkins surkins surkins surkins | W 1 | 257 .279 L 1 0 6 9 3 5 3 0 2 | 115 144 2.52 4.66 5.95 5.12 4.46 8.82 8.67 7.00 8.57 | 393 5005 6 222 6 15 51 36 7 7 6 6 | 40 703 6S 0 0 | 101 1398 0 0 0 0 0 0 1 0 0 | 124 2096 SHO 0 0 0 0 0 0 0 | \$\begin{array}{c} \$SV & 12 & 0 & 0 & 0 & 0 & 0 & 0 & 0 & 0 & 0 & | 1 34 IP 25.0 9.2 87.2 91.1 42.1 32.2 27.0 9.0 48.1 | 1 120 H 20 8 102 99 47 50 39 12 69 | R 7 5 61 54 22 35 29 8 48 | 25 471 ER 7 5 58 52 21 32 26 7 | 71 916 HR 2 0 11 13 5 5 3 2 16 | 105 BB 6 5 32 45 16 16 12 4 24 | |
| albeck TTALS T | W 1 1 0 4 4 4 5 5 0 0 0 0 0 0 0 0 0 0 0 0 0 0 | 257 .279 L 1 0 6 9 3 5 3 | 115 144 2.52 4.66 5.95 5.12 4.46 8.82 8.67 7.00 8.57 6.37 | 393 5005 6 22 6 15 51 36 7 6 6 6 18 | 40 703 6S 0 0 | 101 1398 0 0 0 0 0 0 0 1 | 124 2096 SHO 0 0 0 0 0 0 0 0 0 | \$\begin{array}{c} \$SV & 12 & 0 & 0 & 0 & 0 & 0 & 0 & 0 & 0 & 0 & | 1 34 IP 25.0 9.2 87.2 91.1 42.1 32.2 27.0 9.0 48.1 | 1 120 8 102 99 47 50 39 12 69 100 | R 7. 5 61 54 22 35 29 8 8 48 74 | 25 471 ER 7 5 58 52 21 32 26 7 46 | 71 916 HR 2 0 11 13 5 5 3 2 16 22 | 105 BB 6 5 32 45 16 16 12 4 24 | |
| albeck TTALS Itching: (28th in Majo LAYER guilera mapbell ickson lardado thric suris wikins riss riss risman ingenbeck ahomes unor, 0 | W 1 1 0 4 4 4 5 5 0 0 0 0 0 0 0 0 0 0 0 0 0 0 | 257 .279 L 1 0 6 9 3 5 3 0 2 10 1 | 115 144 2.52 4.66 5.95 5.12 4.46 8.82 8.67 7.00 8.57 6.37 5.60 | 393 5005 6 22 6 15 51 36 7 6 6 6 18 47 | 40 703 6S 0 0 | 101 1398 0 0 0 0 0 0 0 0 0 0 0 0 0 0 0 0 0 0 0 | 124 2096 SHO 0 0 0 0 0 0 0 0 0 0 0 0 0 0 | \$\begin{array}{c} \text{SV} & \text{12} & \text{0} & \t | 1 34 25.0 9.2 87.2 91.1 42.1 32.2 27.0 9.0 48.1 94.2 35.1 | 1 120 H 20 8 102 99 47 50 39 12 69 100 | R 7 5 61 22 35 29 8 48 48 74 28 | 25 471 ER 7 5 58 52 21 32 26 7 46 | 71 916 HR 2 0 11 13 5 5 3 2 2 16 22 6 | 8B 6.5 32 45 16 16 12 4 24 47 17 | |
| albeck TTALS Itching: (28th in Majo LAYER guilera mapbell ickson lardado thric suris wikins riss riss risman ingenbeck ahomes unor, 0 | W 1 1 0 4 4 4 5 5 0 0 0 0 0 0 0 0 0 0 0 0 0 0 | 257 .279 L 1 0 6 9 3 5 3 0 2 10 1 | 115 144 2.52 4.66 5.95 5.12 4.46 8.82 8.67 7.00 8.57 6.37 5.60 | 393 5005 6 22 6 15 51 36 6 6 6 18 47 10 12 | 40 703 6S 0 0 | 101 1398 0 0 0 0 0 0 1 0 0 | 124 2096 SHO 0 0 0 0 0 0 0 0 0 | \$\begin{array}{c} \text{SV} & \text{12} & \text{0} & \t | 1 34 25.0 9.2 87.2 91.1 42.1 32.2 27.0 9.0 48.1 94.2 35.1 | 1 120 H 20 8 102 99 47 50 39 12 69 100 | R 7 7 5 61 54 22 35 5 29 8 48 74 28 59 | 25 471 ER 7 5 58 52 21 32 26 7 46 | 71 916 HR 2 0 11 13 5 5 3 2 16 22 22 | 8B 6.5 32 45 16 16 12 4 24 47 17 | |
| albeck OTALS OTALS UNER guilera mipbell ickson uardado uthrie erris awkins orsman ingenbeck abomes unoz, 0 orria arria | W 1 1 0 4 4 4 5 5 0 0 0 0 0 0 0 0 0 0 0 0 0 0 | 257 .279 L 10 | 115 144 2.52 4.66 5.95 5.12 4.46 8.82 8.67 7.00 8.57 6.37 5.60 7.59 | 393 5005 6 22 6 15 51 36 6 6 6 18 47 10 12 | 40 703 6S 0 0 15 5 0 6 6 6 0 7 7 3 | 101 1398 0 0 0 0 0 0 0 0 0 0 0 0 0 0 0 0 0 0 0 | 124 2096 SHO 0 0 0 0 0 0 0 0 0 0 0 0 0 0 | \$\begin{array}{c} \text{SV} & \text{12} & \text{0} & \t | 1 34 25.0 9.2 87.2 91.1 42.1 32.2 27.0 9.0 48.1 94.2 35.1 61.2 | 1 120 H 20 8 102 99 47 50 39 12 69 100 40 83 | R 7 7 5 61 54 22 35 5 29 8 48 74 28 59 | 25 471 ER 7 5 58 52 21 32 26 7 46 | 71 916 HR 2 0 11 13 5 5 3 2 16 22 22 | 8B 6.5 32 45 16 16 12 4 24 47 17 | |
| albeck TALS Itching: (28th in Majo LAYER guillera mapbell ickson uaerdado drhrie stris wikins usman us | W 1 1 0 4 4 4 5 5 0 0 0 0 0 0 0 0 0 0 0 0 0 0 | 257 .279 L 1 0 6 9 3 5 0 2 1 1 0 1 0 1 0 1 0 1 0 1 1 1 1 1 1 1 1 1 1 1 1 1 | 115 144 2.52 4.66 5.95 5.12 4.46 8.82 8.67 7.00 8.57 6.37 5.60 7.59 | 393 5005 6 22 6 15 36 7 6 6 6 18 47 10 12 29 | 40 703 6S 0 0 15 5 0 6 6 0 4 7 7 3 3 12 28 | 101 1398 0 0 0 0 0 0 0 0 0 0 0 0 0 0 0 0 0 0 0 | 124 2096 SHO 0 0 0 0 0 0 0 0 0 0 0 0 0 0 | \$\begin{array}{c} \text{SV} & \text{12} & \text{0} & \t | 1 34 25.0 9.2 87.1 42.1 32.2 27.0 48.1 94.2 35.1 61.2 181.0 | 1 120 8 102 99 47, 50 39 12 69 100 40, 40, 40, 41, 41, 41, 41, 41, 41, 41, 41, 41, 41 | R 7 7 5 61 54 22 35 8 8 48 74 28 8 59 112 | 25 471 ER 7 5 58 52 21 32 26 7 46 67 22 52 107 | 71 916 HR 2 0 11 13 5 2 16 22 16 22 11 32 | 8B 6.5 32 45 16 16 12 4 24 47 17 | |
| albeck OTALS OTALS OTALS UNER guilera mipbell chisson uardado utthrie arris sorsman lingenbeck ahomes unoz, 0 arria datoes unoz, 0 arria datoes unoz, 0 bertson | W 1 1 0 4 4 4 5 5 0 0 0 0 0 0 0 0 0 0 0 0 0 0 | 257 .279 L 1 0 6 9 3 5 3 0 2 10 1 5 14 0 | 115 144 2.52 4.66 5.95 5.12 4.46 8.82 8.67 7.00 8.57 5.60 7.59 5.32 | 393 5005 6 22 6 15 51 6 6 6 18 47 10 12 29 25 | 40 703 6S 0 0 15 5 0 6 6 0 4 7 7 3 3 12 28 4 | 101 1398 0 0 0 0 0 0 0 0 0 0 0 0 0 0 0 0 0 0 0 | 124 2096 SHO 0 0 0 0 0 0 0 0 0 0 0 0 0 0 0 0 0 0 0 | \$\begin{array}{c} \text{SV} & 12 & 0 & 0 & 0 & 0 & 0 & 0 & 0 & 0 & 0 & | 1 34 25.0 9.2 87.2 91.1 32.2 27.0 9.0 9.0 48.1 94.2 35.1 61.2 181.0 51.2 | 1 120 8 102 99 47 50 39 12 69 100 40 83 195 48 | R 7 5 61 54 22 35 29 8 48 74 28 59 112 28 | 25 471 ER 7 5 58 52 21 32 26 7 7 22 5 5 21 32 26 67 22 5 5 21 21 22 26 27 27 27 27 27 27 27 27 27 27 | 71 916 HR 2 0 111 133 5 5 5 3 3 2 2 16 22 6 11 13 4 | 8B 6.5 32 45 16 16 12 4 24 47 17 | |
| albeck DTALS Itching: (28th in Majo LAVER guillera ampbell irickson uardado uthrie arris awwkins arris awwkins arsman unigenbeck abomes unioz, 0 arra adde obertson odriguez | W 1 1 0 4 4 4 5 5 0 0 0 0 0 0 0 0 0 0 0 0 0 0 | 257 .279 L .1 .0 .6 .9 .3 .5 .3 .5 .2 .10 .10 .10 .10 .10 .10 .10 .10 .10 .10 | 115 144 2.52 4.66 5.95 5.12 4.46 8.82 8.67 7.00 8.57 6.37 5.60 7.59 5.32 3.83 5.38 | 393 5005 6 222 6 15 51 36 7 7 6 6 6 18 47 10 12 29 25 16 | 40 703 6S 0 0 15 5 6 6 6 0 7 7 3 12 28 4 16 | 101 1398 0 0 0 0 0 0 0 0 0 0 0 0 0 0 0 0 0 0 0 | 124 2096 SHO 0 0 0 0 0 0 0 0 0 0 0 0 0 0 0 0 0 0 0 | 270 SV 12 0 0 0 0 0 0 0 0 0 0 0 0 0 | 1 34 25.0 9.2 87.2 91.1 42.1 32.2 27.0 9.0 48.1 94.2 181.0 51.2 181.0 | 1 120 8 102 99 47 50 39 12 69 100 40 83 195 48 | R 7 5 61 54 22 35 29 8 48 74 28 59 112 28 64 | 25 471 ER 7 5 58 52 21 32 26 7 46 67 22 22 52 107 22 54 | 71 916 HR 2 0 11 13 5 2 16 22 16 22 11 32 | 105 BB 6 | |
| albeck DTALS Itching: (28th in Majo LAVER guillera ampbell irickson uardado uthrie arris awwkins arris awwkins arsman unigenbeck abomes unioz, 0 arra adde obertson odriguez | W 1 1 0 4 4 4 5 5 0 0 0 0 0 0 0 0 0 0 0 0 0 0 | 257 .279 L 1 0 6 9 3 5 3 0 2 10 1 5 14 0 | 115 144 2.52 4.66 5.95 5.12 4.46 8.82 8.67 7.00 8.57 6.37 5.60 7.59 5.32 3.83 5.38 | 393 5005 6 22 6 15 51 36 7 6 6 18 47 10 12 29 25 16 | 40 703 6S 0 0 15 5 0 6 6 0 4 7 7 3 3 12 28 4 | 101 1398 0 0 0 0 0 0 0 0 0 0 0 0 0 0 0 0 0 0 0 | 124 2096 SHO 0 0 0 0 0 0 0 0 0 0 0 0 0 0 0 0 0 0 0 | 270 SV 12 0 0 0 0 0 0 0 0 0 0 0 0 0 | 1 34 25.0 9.2 87.2 91.1 42.1 32.2 27.0 9.0 48.1 94.2 181.0 51.2 181.0 | 1 120 8 20 8 102 99 47 50 39 12 69 100 40 40 48 99 48 | R 77 5 61 54 22 35 29 8 48 74 28 59 112 28 64 11 | 25 471 ER 7 5 58 52 21 32 26 7 7 22 5 5 21 32 26 67 22 5 5 21 21 22 26 27 27 27 27 27 27 27 27 27 27 | 71 916 HR 2 0 111 133 5 5 5 3 3 2 2 16 22 6 11 13 4 | 105 BB 6 5 32 45 16 12 4 24 47 17 22 47 31 47 31 47 | |
| lalbeck OTALS OTALS Uttching: (28th in Majo LAYER guilera guilera may bell irickson uardado utthrie arris | W 1 1 0 4 4 4 5 5 0 0 0 0 0 0 0 0 0 0 0 0 0 0 | 257 .279 L 1 0 6 9 3 5 3 5 2 10 15 14 0 6 9 2 | 115 144 2.52 4.66 5.95 5.12 4.46 8.67 7.00 8.57 6.37 5.69 7.59 5.32 3.83 5.38 5.30 | 393 5005 6 22 6 15 51 36 7 6 6 18 47 10 12 29 25 16 | 40 703 6S 0 0 15 5 0 6 6 6 0 4 7 7 3 12 28 4 4 16 16 16 16 16 16 16 16 16 16 16 16 16 | 101 1398 0 0 0 0 0 0 0 0 0 0 0 0 0 0 0 0 0 0 0 | 124 2096 SHO 0 0 0 0 0 0 0 0 0 0 0 0 0 0 0 0 0 0 0 | \$\begin{array}{c} \text{SV} & 12 & 0 & \\ 0 & 0 & \\ 0 & \ | 1 34 25.0 9.2 9.2 97.2 90.1 42.1 32.2 27.0 90.0 94.2 35.1 61.2 90.1 181.0 | 1 120 8 20 8 102 99 47 50 39 12 69 100 40 40 48 99 48 | R 77 5 61 54 22 35 29 8 48 74 28 59 112 28 64 11 | 25 471 ER 7 5 58 52 21 32 26 67 7 46 67 22 52 107 22 54 11 | 71 916 HR 2 0 111 133 5 5 2 16 22 6 6 11 32 4 8 8 7 | 105 BB 6 5 32 45 16 12 4 24 47 17 22 47 31 47 31 47 | |
| lalbeck TOTALS TOTAL | W 1 1 0 4 4 4 5 5 0 0 0 0 0 0 0 0 0 0 0 0 0 0 | .257 .279 L 1 0 6 9 3 3 0 2 10 1 5 1 4 0 0 0 0 1 1 0 0 0 1 1 0 0 0 0 0 0 0 | 115 144 2.52 4.66 5.95 5.12 4.46 8.82 8.67 7.00 8.57 6.37 7.59 5.38 5.38 5.38 6.89 | 393 5005 6 22 6 15 36 7 6 6 6 18 47 10 12 29 25 16 16 17 17 18 19 19 19 19 19 19 19 19 19 19 | 40 703 6S 0 0 15 5 0 6 6 6 6 7 7 3 12 28 4 16 | 101 1398 0 0 0 0 0 0 0 0 0 0 0 0 0 0 0 0 0 0 0 | 124 2096 5H0 0 0 0 0 0 0 0 0 0 0 0 0 0 0 0 0 0 0 | \$\begin{array}{c} \text{SV} & \text{12} & \text{0} & \t | 1 34 25.0 92.5 87.2 91.1 42.1 27.0 9.0 48.1 94.2 35.1 61.2 90.1 181.0 51.2 90.1 182.4 47.0 | 1 120 H 20 8 8 102 99 47 50 399 100 400 403 195 48 93 16 66 66 | R 7 7 5 5 61 1 54 22 35 5 4 48 59 112 28 64 11 36 36 | 25 471 ER 7 5 58 52 21 26 7 46 67 22 52 52 25 47 47 47 48 48 48 48 48 48 48 48 48 48 | 71 916 HR 2 0 111 13 5 3 2 16 22 6 11 32 4 8 8 7 8 | 105 BB 6 5 32 45 16 12 4 24 47 17 22 47 31 47 31 47 | |
| lalbeck OTALS OTALS OTALS LAYER gullera ampbell rickson usrdado uthrie arris awkins orsman lingenbeck ahomes lunura, 0 arra adde adde arris arris ande arris ande arris ande ande ande ande arris ande ande ande ande ande ande ande ande | W 1 0 4 4 4 5 5 0 0 2 2 0 0 4 2 1 1 11 2 5 5 0 0 0 5 5 | .257 .279 .279 .1 .0 .6 .9 .3 .5 .3 .0 .1 .1 .5 .1 .1 .0 .0 .1 .1 .1 .1 .1 .1 .1 .1 .1 .1 .1 .1 .1 | 115 144 2.552 4.66 5.95 5.12 4.46 8.82 8.67 7.00 8.57 5.30 5.32 3.83 5.30 6.89 5.95 | 393 5005 6 22 25 51 36 6 6 6 18 47 10 12 29 25 16 11 37 16 17 10 10 11 11 12 13 16 16 16 16 17 17 18 18 18 18 18 18 18 18 18 18 | 40 703 6S 0 0 15 5 0 6 6 0 4 7 7 7 3 3 12 28 4 16 0 0 | 101 1398 0 0 0 0 0 0 0 0 0 0 0 0 0 0 0 0 0 0 0 | 124 2096 SHO 0 0 0 0 0 0 0 0 0 0 0 0 0 0 0 0 0 0 0 | \$\begin{array}{c} \text{SV} & \text{.12} & \text{.0} & | 1 34 25.0 9.2 87.2 91.1 32.2 27.0 48.1 94.2 35.1 181.0 51.2 181.0 51.2 182.4 47.0 | 1 120 H 20 8 8 102 99 47 50 69 100 40 83 195 48 93 166 66 74 | R 7 7 5 5 61 1 54 22 35 5 4 48 59 112 28 64 11 36 36 | 25 471 ER 7 5 58 52 21 21 32 26 67 22 25 52 107 22 54 111 36 37 | 71 916 HR 2 0 0 11 13 5 5 16 6 11 32 4 4 8 7 8 14 | 105 BB 6 5 32 45 16 16 12 4 24 47 17 22 47 47 16 16 23 32 | |
| kalbeck OTALS Vitching: (28th in Majo LAYER guilera ampbell rickson usurridad usurridad ustrickson usurridad officialerad offici | W 1 1 0 4 4 4 5 5 0 0 0 0 0 0 0 0 0 0 0 0 0 0 | 257 279 L 1 0 6 9 3 5 3 3 0 1 1 5 4 1 1 0 6 9 9 1 1 0 0 0 0 0 0 0 0 0 0 0 0 0 | 115 144 2.552 4.66 5.95 5.12 4.46 8.87 7.00 8.57 5.60 7.59 5.32 3.83 5.38 5.30 6.89 5.00 4.92 | 393 5005 6 22 25 51 36 6 6 6 18 47 10 12 29 25 16 11 37 16 17 10 10 11 11 12 13 16 16 16 16 17 17 18 18 18 18 18 18 18 18 18 18 | 40 703 0 0 15 5 0 6 6 6 0 12 28 4 16 0 0 0 0 0 0 0 0 0 0 0 0 0 0 0 0 0 0 | 101 1398 0 0 0 0 0 0 0 0 0 0 0 0 0 0 0 0 0 0 0 | 124 2096 0 0 0 0 0 0 0 0 0 0 0 0 0 0 0 0 0 0 | 270 SV 120 0 | 1 34 1P 25.0 9.2 87.2 91.1 32.2 27.0 9.0 48.1 98.1 61.2 181.0 51.2 90.1 181.0 61.2 47.0 65.2 133.2 | 1 120 H 20 20 8 8 102 99 47 50 100 400 195 48 98 98 166 666 744 155 | R 7 7 5 5 61 1 54 22 35 5 4 48 59 112 28 64 11 36 36 | 25 471 ER 7 5 58 52 21 21 32 26 67 22 25 52 107 22 54 111 36 37 | 71 916 HR 2 0 0 11 13 5 5 16 6 11 32 4 4 8 7 8 14 | 105 BB 6 | |
| kalbeck OTALS Vitching: (28th in Majo LAYER guilera ampbell rickson usurridad usurridad ustrickson usurridad officialerad offici | W 1 0 4 4 4 5 5 0 0 2 2 0 0 4 2 1 1 11 2 5 5 0 0 0 5 5 | 257 279 L 1 1 0 6 6 3 3 3 5 5 2 2 10 1 1 0 0 6 1 1 1 0 0 0 0 0 0 0 0 0 0 | 115 144 2,52 4,66 5,95 5,12 4,46 8,82 7,70 6,37 5,60 7,59 5,32 3,83 5,38 5,38 5,38 5,39 5,39 5,39 5,39 5,39 5,39 5,39 5,39 | 393 5005 6 22 6 15 51 36 6 6 6 18 47 10 12 29 16 11 12 29 16 16 17 10 10 10 10 10 10 10 10 10 10 | 40 703 6S 0 0 15 5 0 0 0 0 0 0 0 0 0 0 0 0 0 0 0 | 101 1398 0 0 0 0 0 0 0 0 0 0 0 0 0 0 0 0 0 0 0 | 124 2096 5H0 0 0 0 0 0 0 0 0 0 0 0 0 0 0 0 0 0 0 | 270 SV 12. 0 0 0 0 0 0 0 0 0 0 0 0 0 0 0 0 0 0 0 | 1 34 25.0 9.2 87.2 91.1 42.1 32.2 27.0 94.2 35.1 61.2 181.0 94.2 181.0 94.2 181.0 96.1 182.0 96.1 183.0 96.2 | 1 120 H 20 8 102 99 47 50 12 12 12 12 12 12 12 12 12 12 12 12 12 | R 7 5 61 54 22 35 29 8 48 74 8 59 112 28 64 11 36 40 79 68 | 25 471 ER 7 5 58 52 21 32 26 67 7 46 67 7 22 22 52 107 22 22 54 11 36 37 73 73 73 | 71 916 HR 2 0 111 133 5 5 2 16 6 111 32 4 8 8 14 14 21 18 | 105 BB 6 5 32 45 16 16 16 12 4 24 7 17 22 47 31 47 17 22 32 32 32 | |
| izalbeck OTALS UTALS LAVER guilera ampbell rickson usordado uthre arris arr | W 1 0 4 4 4 5 5 0 0 2 2 0 0 4 2 1 1 11 2 5 5 0 0 0 5 5 | 257 279 L 1 1 0 6 6 3 3 3 5 5 2 2 10 1 1 0 0 6 1 1 1 0 0 0 0 0 0 0 0 0 0 | 115 144 2,52 4,66 5,95 5,12 4,46 8,82 7,70 6,37 5,60 7,59 5,32 3,83 5,38 5,38 5,38 5,39 5,39 5,39 5,39 5,39 5,39 5,39 5,39 | 393 5005 6 22 6 15 51 36 6 6 6 18 47 10 12 29 16 11 12 29 16 16 17 10 10 10 10 10 10 10 10 10 10 | 40 703 6S 0 0 15 5 0 0 0 0 0 0 0 0 0 0 0 0 0 0 0 | 101 1398 0 0 0 0 0 0 0 0 0 0 0 0 0 0 0 0 0 0 0 | 124 2096 SHO 0 0 0 0 0 0 0 0 0 0 0 0 0 0 0 0 0 0 0 | 270 SV 12. 0 0 0 0 0 0 0 0 0 0 0 0 0 0 0 0 0 0 0 | 1 34 25.0 9.2 87.2 91.1 42.1 32.2 27.0 94.2 35.1 61.2 181.0 94.2 181.0 94.2 181.0 96.1 182.0 96.1 183.0 96.2 | 1 120 H 20 8 102 99 47 50 12 12 12 12 12 12 12 12 12 12 12 12 12 | R 7 5 61 54 22 35 29 8 48 74 8 59 112 28 64 11 36 40 79 68 | 25 471 ER 7 5 58 52 21 32 26 67 7 46 67 7 22 22 52 107 22 22 54 11 36 37 73 73 73 | 71 916 HR 2 0 111 133 5 5 2 16 6 111 32 4 8 8 14 14 21 18 | 105 BB 6 5 32 45 16 16 16 12 4 24 7 17 22 47 31 47 17 22 32 32 32 | |
| ialbeck OTALS Vitching: (28th in Majo LAYER guilera ampbell rickson usurridad usurridad ustrickson usurridad usurr | W 1 1 1 1 1 1 1 1 1 1 1 1 1 1 1 1 1 1 1 | 257 279 L 100 609 993 355 300 2100 100 6000 10000 1000 1000 1000 1000 1000 1000 1000 1000 10 | 115 144 ERA 2.52 4.66 5.95 5.12 4.46 8.82 7.00 8.57 7.60 7.56 7.59 5.32 3.83 5.30 6.89 5.07 4.92 5.62 5.40 | 393 5005 6 22 6 15 51 36 7 6 6 18 47 10 12 29 25 15 16 17 10 29 25 20 20 20 20 20 20 20 20 20 20 | 40 703 0 0 15 5 6 6 6 6 7 7 7 28 28 16 0 0 0 0 0 0 0 0 0 0 0 0 0 0 0 0 0 0 | 101 1398 0 0 0 0 0 0 0 0 0 0 0 0 0 0 0 0 0 0 0 | 124 2096 SHO 0 0 0 0 0 0 0 0 0 0 0 0 0 0 0 0 0 0 0 | 270 SV 12 0 0 0 0 0 0 0 0 0 0 0 0 0 0 0 0 0 0 | 1 34 IP 25.0 9.2 87.2 87.2 27.0 9.0 48.1 94.2 94.2 94.2 181.0 51.1 181.0 182.2 47.0 183.2 90.1 | 1 120 H 20 20 8 8 102 99 12 69 100 40 83 195 48 49 155 166 66 66 67 74 155 107 22 | R 7 7 5 5 61 1 54 22 35 5 4 48 59 112 28 64 11 36 36 | 25 471 ER 7 5 58 52 21 21 32 26 67 22 25 52 107 22 54 111 36 37 | 71 916 HR 2 0 0 11 13 35 5 3 2 22 26 16 11 32 4 8 7 7 8 8 14 21 18 | 105 BB | |
| tahoviak lalbeck OTALS OTALS Ottching: (28th in Majo LAYER guilera ampbell rickson userdado uthine arris awkins orsman lingenbeck lahomes lunoz, 0 arria adde chohertson odriguez anford antickson tevens appani combley latkins | W 1 0 4 4 4 5 5 0 0 0 2 2 0 0 0 4 2 1 1 1 1.1 2 5 5 6 6 4 | 257 279 L 1 1 0 6 6 3 3 3 5 5 2 2 10 1 1 0 0 6 1 1 1 0 0 0 0 0 0 0 0 0 0 | 115 144 2,52 4,66 5,95 5,12 4,46 8,82 7,70 6,37 5,60 7,59 5,32 3,83 5,38 5,38 5,38 5,38 5,38 5,38 5,38 | 393 5005 6 22 6 15 51 36 6 6 6 18 47 10 12 29 16 11 12 29 16 16 17 10 10 10 10 10 10 10 10 10 10 | 40 703 6S 0 0 15 5 0 0 0 0 0 0 0 0 0 0 0 0 0 0 0 | 101 1398 0 0 0 0 0 0 0 0 0 0 0 0 0 0 0 0 0 0 0 | 124 2096 SHO 0 0 0 0 0 0 0 0 0 0 0 0 0 0 0 0 0 0 0 | 270 SV 12. 0 0 0 0 0 0 0 0 0 0 0 0 0 0 0 10 | 1 34 25.0 9.2 87.2 91.1 42.1 32.2 27.0 94.2 35.1 61.2 181.0 94.2 181.0 94.2 181.0 96.1 182.0 96.1 183.0 96.2 | 1 120 H 20 8 102 99 47 50 12 12 12 12 12 12 12 12 12 12 12 12 12 | R 7 5 61 54 22 35 29 8 48 74 8 59 112 28 64 11 36 40 79 68 | 25 471 ER 7 5 58 52 21 32 26 67 7 46 67 7 22 22 52 107 22 22 54 11 31 31 31 31 31 31 31 31 31 31 31 31 | 71 916 HR 2 0 11 13 5 5 2 16 6 11 32 4 8 8 14 14 21 18 | 105 BB 6 5 32 45 16 16 16 12 4 24 7 17 22 47 31 47 17 22 32 32 32 | |

| | TEN-OR-MORE YE | EARS WITH TWINS | |
|---|---|---|--|
| PLAYER Joe Mauer Tony Oliva Harmon Killebrew Kent Hrbek Jim Kaat Randy Bush Rod Carew Eddie Guardado Torii Hunter Glen Perkins Kirby Puckett Brad Radke | YEARS 15 (2004-18) 15 (1962-76) 14 (1961-74) 14 (1981-94) 13 (1961-73) 12 (1982-93) 12 (1967-78) 12 (1993-03, 08) 12 (1997-2007, 15) 12 (2006-17) 12 (1984-95) 12 (1995-06) | PLAYER Rick Aguilera Bert Blyleven Michael Cuddyer Denny Hocking Justin Morneau Bob Allison Greg Gagne Gary Gaetti Jim Perry Rich Reese Roy Smalley | YEARS 11 (1989-99) 11 (1970-76, 85-88) 11 (2001-11) 11 (1993-03) 11 (2003-13) 10 (1961-70) 10 (1983-92) 10 (1981-90) 10 (1963-72) 10 (1964-73) 10 (1976-82, 85-87) |

| | | 19 | 90 I | | | TATI | ЭПК | , 3 | | | | | | |
|--|--|--|---|--|--|--|--|---|---|--|--|---|--|--------|
| Batting: (3rd in A.L.) | | | | | | | | | | | | | | |
| PLAYER | AVG | G | AB | R | Н | TB | 2B | 3B | HR | RBI | BB | SO | SB | GE |
| Becker | .291 | 148 | 525 | 92 | 153 | 228 | 31 | 4 | 12 | 71 | 68 | 118 | 19 | |
| Brede | .300 | 10 | 20 | 2 | 6 69 | 8 119 | 0 | 1 | 0 | 2 41 | 1 17 | 5 | 0 | |
| Coomer | .296 | 95 | 233 | 34 | 69 | 119 | 12 | 1 | 12 | 41 | | 24 | 3 | 1 |
| ordova | .309 | 145 | 569 | 97 | 176 | 272 | 46 | 1 | 16 | 111 | 53 | 96 | 11 |] |
|)urant | .210 | 40 | 81 | 15 | 17 | 20 | 3 | 0 | 0 | 5 | 10 | 15 | 3 | |
| lale | .276 | 85 | 87 | 8 | 24 | 32 34 | 5 | 0 | 1 | 16 | 10 | 6 | 0 | |
| łocking | .197 | 49 | 127 | 16 | 25 | 34 | 6 | 0 | 1 | 10 | 8 | 24 | 3 | |
| Iollins | .242 | 121 | 422 | 71 | 102 | 167 | 26 | 0 | 13 | 53 | 71 | 102 | 6 | |
| Kelly | .323 | 98 | 322 | 41 | 104 | 147 | 17 | 4 | 6 | 47 | 71 23 | 53 | 10 | 1 |
| (noblauch | .341 | 153 | 578 | 140 | 197 | 299 | 35 | 14 | 13 | 72 | 98 | 74 | 45 | |
| awton | .258 | 79 | 252 | 34 | 65 | 92 | 7 | 1 | 6 | 42 | 28 | 28 | 4 | |
| Meares | .267 | 152 | 517 | 66 | 138 | 202 | 26 | 7 | 8 | 67 | 17 | 90 | 9 |] |
| Molitor | .341 | 161 | 660 | 99 | 225 | 309 | 41 | 8 | 9 | 113 | 56 | 72 | 18 | |
| Nyers | .286 | 97 | 329 | 37 | 94 | 140 | 22 | 3 | 6 | 47 | 19 | 52 | 0 | |
| Quinlan | .000 | 4 | 6 | 0 | 0 | 0 | 0 | Ö | ŏ | 0 | 0 | 3 | Ö | |
| Raabe | .222 | 7 | 9 | 0 | 2 | 2 | 0 | 0 | 0 | 1 | 0 | 1 | 0 | |
| Reboulet | .222 | 107 | 234 | 20 | 52 | 61 | 9 | 0 | 0 | 23 | 25 | 34 | 4 | |
| tahoviak | .284 | 130 | 405 | 72 | 115 | 190 | 30 | | 13 | 61 | 59 | 114 | | |
| Valbeck | .223 | 63 | 215 | 25 | 48 | 64 | 10 | | 2 | 24 | 9 | 34 | | |
| Valker | .256 | 25 | 82 | 8 | 21 | 27 | 6 | | | 6 | 4 | 13 | | |
| TOTALS | .288 | 162 | 5673 | 877 | 1633 | 2413 | 332 | 47 | 118 | 812 | 576 | 958 | 143 | 1 |
| | | | | ••• | | | | | | | | | | |
| Pitching: (12th in A.L.) | W L | EDA | | 22 | 00 | SHO | cv | ID | u | В | ED | HR | DD | |
| PLAYER | | ERA | <u>G</u> | GS | CG | | SV | 111.1 | H 124 | R | ER C7 | HK | BB | |
| Aguilera | <u>8</u> 6 | 5.42 | 19 25 | 19 | 2. | 0 | 0 | 111.1 | 124 | 69 | 67 | 20 20 | 27 42 | |
| ldred | 65 | 5.09 | | | | 0 | 0 | 122.0 | 134 | 73 | 69 | | | |
| Bennett | 2 0 | 7.90 | 24 | 0 | 0 | 0 | | 27.1 | 33 | 24 | 24 | 7 | 16 | |
| uardado | 65 | 5.25 | 83 | 0 | 0 | 0 | 4 | 73.2 | 61 | 45 | 43 | 12 | 33 | |
| lansell | 3 0 | 5.69 | 50 | 0 | 0 | 0 | 3 | 74.1 | 83 | 48 | 47 | 14 | 31 | |
| awkins | 1 1 | 8.20 | 7 | 6 | 0 | 0 | 0 | 26.1 | 42 | 24 | 24 | 8 | 9 | |
| lingenbeck | 11111 | 7.85 | 10 | 3 | 0 | 0 | <u>0</u> | 28.2 | 42 | 28 | 25 | 5 | 10 | |
| lahomes | 1 4 | 7.20 | 20 | 5 | 0 | 0 | 0 | 45.0 | 63 | 38 | 36 | 10 | 27 | |
| lilchin | 2 1 | 8.31 | 26 | 0 | 0 | 0 | 0 | 21.2 | 31 | 21 | 20 | 6 | 12 | |
| liller | 1 2 | 9.23 | 7 | 7 | 0 | 0 | 0 | 26.1 | 45 | 29 | 27 | 7 | 9 | |
| aulty | 3 2 | 3.79 | 49 | 0 | 0 | 0 | 4 | 57.0 | 43 | 26 | 24 | 5 | 35 | |
| arra | 5 5 | 6.04 | 27 | 5 | 0 | 0 | 0 | 70.0 | 88 | 48 | 47 | 15 | 27 | |
| adke | 11 16 | 4.46 | 35 | 35 | 3 | 0 | 0 | 232.0 | 231 | 125 | 115 | 40 | 57 | 1 |
| Roberton | 7 17 | 5.12 | 36 | 31 | 5 | 3 | 0 | 186.1 | 197 | 113 | 106 | 22 | 116 | 1 |
| Rodriguez | 13 14 | 5.05 | 38 | 33 | 3 | 0 | 2 | 206.2 | 218 | 129 | 116 | 27 | 78 | 1 |
| erafini | 0 1 | 10.38 | 1 | 1 | 0 | 0 | 0 | 4.1 | 7 | 5 | 5 | 1 | 2 | |
| | | | | | | | ığ | 58.0 | 58 | 31 | 30 | 12 | 25 | |
| tevens | .5 .5 | 4.bb | | | | 0 | | | | | | | | |
| tevens romblev | 3 3 5 1 | 4.66 3.01 | 49 43 | 0 | 0 | | | | | | | 2 | 25 | |
| ombley TALS atting: (3rd in A.L.) LAYER ecker order oldbrunn | | 4,66 3.01 5.28 199 6 132 61 70 140 | 43 162 | | 13 | TATI: 18 175 74 90 229 | 6 31 STIC 28 22 11 14 | 68.2 1439.2 | 61 1561 HR 10 3 5 | 24 900 RBI 452126 | 23 844 886 62 21 | 2 233 80 130 38 38 91 | 25 581 SB 17 7 1 | 9 G |
| ombley OTALS LAYER acker ecker ede oblerun oomer ordova ocking unter ockson elly noblauch atham wavno leares | 5 1 78 84 AVG 264 274 281 298 246 257 297 298 248 227 237 | 3.01 5.28 19: 6: 132 61 70 103 115 11 49 75 156 15 142 142 134 142 134 142 134 145 156 156 157 158 158 158 158 158 158 158 158 | 43 162 97 T AB 443 190 217 523 378 253 0 130 247 611 22 469 439 66 | R 61 25 24 63 44 28 0 19 39 117 4 74 75 63 5 | 0 13 IS S H 117 52 61 156 93 33 33 178 4 114 124 121 18 | 0 5 TATIS 175 74 90 229 164 91 0 46 46 109 251 55 | 2B 22 11 14 30 18 12 0 2 2 19 26 1 29 29 23 1 | 68.2 1439.2 | HR 10 3 5 13 15 2 0 0 0 14 14 10 10 2 2 | 24 900 RBI 45 21 26 85 51 25 0 21 37 58 1 60 13 | 23 844 88 62 21 8 22 22 18 0 4 4 17 84 0 76 18 18 | 2 233 80 130 38 38 91 51 0 21 50 84 8 8 8 8 8 12 | 25 581 SB 17 7 1 4 5 3 0 2 7 62 0 7 7 0 0 | 9 G |
| arting: (3rd in A.L.) LAYER ecker rede obbrunn oowner ordova oowner ordova oowner ordova oowner ordova schipp oowner ordova oowner ordova oowner ordova oowner ordova oowner oow | 5 1 78 84 AVG 264 274 281 298 246 257 251 281 282 287 291 182 248 273 305 | 3.01 5.28 199 6 132 61 70 140 103 115 156 156 156 154 142 142 134 25 135 | 43 162 97 T AB 443 190 217 523 378 253 0 0 247 611 22 460 439 66 538 | R 61 25 24 63 44 28 39 39 117 74 63 5 63 | 0 13 IS S H 117, 52 61, 156 93, 65, 0 0, 0 178, 178 178, 114 114, 121, 121, 121, 164 | 0 5 TATIS 18 175 74 90 290 291 164 91 0 46 109 251 5 191 180 252 | 2B 222 11 14 30 18 12 19 2 19 2 2 19 2 2 3 11 14 3 14 3 14 14 14 15 16 17 18 18 18 18 18 18 18 18 18 18 18 18 18 | 68.2 1439.2 3B 3B 3 1 0 2 4 4 0 1 2 | 61 1561 HR 103 5.5 152 23 33 59 90 1410 102 | 24 900 RBI 45 21 26 51 25 0 0 21 37 58 1 60 60 60 13 89 | 23 844 8B 62 21 8 22 30 18 0 4 17 84 0 76 18 84 | 2 233 38 38 38 39 91 92 51 50 84 8 8 86 12 73 | 25 581 SB 17. 7 14. 5. 3. 0. 2. 7, 62. 0. 7, 7, 62. 0. 0. 11. | G |
| ombley OTALS LAYER ecker ede oblorum oomer ordova ocking unter eckson elely nobleuch sham whom eares leiler blider | 5 1 78 84 AVE 264 274 281 298 246 257 297 291 182 287 297 391 305 273 305 267 | \$ 199 \$ 199 \$ 61 70 103 115 1 15 1 15 1 15 1 15 1 14 1 134 1 134 1 134 1 134 1 134 1 134 1 135 1 136 1 | 43 162 97 T AB 443 190 217 523 378 253 0 130 247 611 22 460 439 66 538 165 | R 61 25 24 63 44 28 0 19 39 117 4 63 5 5 63 24 | 0 13 IS S H 117, 52 61, 156 93, 65, 0 178, 4 14, 121, 18, 18, 164, 44 | TATIS TB 175 74 90 229 164 91 0 0 109 255 191 180 25 234 772 | 2B 22 11 14 30 18 12 0 2 2 2 2 2 2 2 2 3 1 1 1 1 2 1 2 2 1 1 1 2 1 1 2 1 1 2 1 1 1 2 1 | 68.2 1439.2 3B 3B 3 1 0 2 4 4 0 1 2 | HR 10 3 5 13 15 2 0 0 0 14 14 10 10 2 2 | 24 900 RBI 45 21 26 85 51 51 25 0 21 37 58 1 1 60 60 60 13 88 928 | 23 844 8B 62 21 8 8 2 30 18 0 17 84 17 76 18 2 2 4 18 | 2 233 38 38 91 92 52 51 0 21 25 84 84 86 12 73 29 | 25 581 SB 17 7 1 4 5 3 0 2 7 62 0 7 7 0 0 | G |
| ombley TTALS atting: (3rd in A.L.) LAYER ecker rede olbrunn ooomer ordova oching outler than wwton wwton wwton word outler than withan | 5 1 78 84 | 3.01 5.28 199 6 132 61 70 140 103 115 1 15 1 49 49 49 15 15 15 16 16 17 18 18 19 19 19 19 19 19 19 19 19 19 | 43 162 97 T 48 443 190 217 523 378 253 0 247 611 22 460 439 66 65 538 165 49 | R 61 25 24 63 39 117 4 74 63 5 63 24 10 | 0 13 IS S H 117 52 61 156 93 65 0 0 0 178 178 4 114 121 18 164 4 4 16 | 0 5 TATIS 175 74 90 229 164 91 0 46 109 251 5 5 5 180 229 229 104 46 125 125 125 125 125 125 125 125 125 125 | 6 31 STIC 2B 22 11 14 30 18 12 2 19 26 1 29 29 29 21 30 30 30 30 30 30 30 30 30 30 | 68.2 1439.2 3B 3 1 0 2 2 4 4 0 0 1 10 0 0 3 3 10 0 0 10 10 10 10 10 10 10 10 10 10 10 | 61 1561 HR 10 3 3 13 13 15 2 2 0 0 0 14 14 12 10 2 10 10 10 10 10 10 10 10 10 10 10 10 10 | 24 900 RBI 45 21 26 85 51 25 21 37 21 37 60 60 60 60 60 60 60 60 60 60 60 60 60 | 23 844 8BB 62 21 30 18 0 0 4 17 76 84 0 76 18 18 22 45 16 26 27 28 28 28 29 29 20 20 20 20 20 20 20 20 20 20 20 20 20 | 2 233 38 38 91 92 51 50 84 84 88 81 12 73 72 19 | 25 581 SB 17 7 4 4 4 5 0 0 0 7 7 7 0 11 11 11 11 11 11 11 11 11 | G |
| ombley OTALS LAYER ecker ede oblorum oomer ordova ocking unter ackson elly noplauch attwice attwice attwice attwice attwice oblorum oner ordova ocking unter ackson elly noplauch attwice att | 5 1 78 84 AVG 264 274 281 298 2257 257 254 2284 278 298 278 278 273 305 267 327 229 | 3.01 5.28 192 61 70 140 103 115 1 49 75 156 15 142 25 134 25 135 62 15 91 | 43 162 97 T AB 443 190 217 523 378 253 247 611 22 460 439 666 439 665 49 275 | R 61. 25 24 28 39 117 4 74 63 5 63 24 10 33 33 | 0 13 15 S 117, 52, 61, 156, 65, 0 93, 71, 178, 178, 178, 114, 121, 121, 121, 164, 44, 44, 44, 66, 66, 66, 66, 66, 66, | TATI: TB 175 74 90 164 164 109 229 164 109 225 191 25 27 27 22 22 | 2B 22 11 14 30 18 12 0 0 19 26 19 26 23 32 32 11 32 17 | 68.2 1439.2 38 3. 1. 0. 0. 4. 4. 0. 0. 3. 3. 1. 0. 0. 0. 0. 0. 0. 0. 0. 0. 0. 0. 0. 0. | HR 10 3 5 5 9 0 0 10 10 5 5 1 10 10 10 10 10 10 10 10 10 10 10 10 1 | 24 900 RBI 45 21 26 85 51 25 21 37 21 37 60 60 60 60 60 60 60 60 60 60 60 60 60 | 23 844 8BB 62 21 8 22 22 22 30 18 17, 84 0 76 18 18 22 45 16 16 16 16 16 16 16 16 16 16 16 16 16 | 2 233 130 38 38 91 92 51 0 21 50 84 88 86 12 29 19 19 73 | 25 581 SB 17 7 1 4 4 5 5 3 0 0 7 62 0 7 7 62 0 0 1 1 1 1 1 1 1 1 1 1 1 1 1 | 6 |
| atting: (3rd in A.L.) LAYER ecker rede olbrunn oonmer ordova eckson elly ordolach tham wwton earse eiler olitor eiler olitor eiler olitor eiler eiler olitor eiler eile | 5 1 78 84 AVG 264 274 281 298 246 257 254 287 291 292 182 248 276 273 305 267 327 229 248 | \$0.01 5.28 192 61 132 61 140 103 115 115 15 142 142 142 142 142 15 162 163 17 165 165 165 165 165 165 165 165 | 43 162 97 T 48 443 190 217 523 378 253 0 247 611 22 460 439 66 65 538 165 49 | R 61 25 24 63 444 28 28 63 19 117 44 74 74 74 10 5 5 63 24 10 33 60 | 0 13 117 117 56 61 156 0 93 33 71 178 114 121 121 18 164 46 63 111 12 | 0 5 TATIS 175 74 90 229 164 91 0 46 109 251 5 5 5 180 229 229 104 46 125 125 125 125 125 125 125 125 125 125 | 2B 222 111 14 30 18 12 2 2 2 2 2 2 2 3 11 12 13 14 14 18 19 2 2 2 2 11 11 11 11 12 13 14 14 15 16 16 17 17 18 18 18 18 18 18 18 18 18 18 18 18 18 | 68.2 1439.2 38 3. 1. 0. 2. 4. 4. 0. 0. 1. 0. 0. 0. 0. 0. 0. 0. 0. 0. 0. 0. 0. 0. | 61 1561 10 10 3 3 5 13 15 2 2 0 0 14 14 14 12 10 10 10 10 10 10 10 10 10 10 10 10 10 | 24 900 RBI 45 21 26 85 51 21 21 37 58 1 60 13 89 13 89 6 33 54 | 23 844 88 62 21 30 18 0 4 4 7 17 18 4 18 22 45 16 22 24 35 36 36 36 36 36 37 38 38 38 38 38 38 38 38 38 38 38 38 38 | 2 233 38 38 91 92 51 50 84 84 88 81 12 73 72 19 | 25 581 SB 17 7 1 4 5 5 0 0 2 7 7 62 0 0 0 0 0 0 0 0 0 0 0 0 0 | 6 |
| ombley TTALS atting: (3rd in A.L.) LAYER ecker rede obrunn conner ordrova ccking unter cckson elly noblauch atham awton ears eller, olitor yers rtiz taboviak elenbach | 5 1 78 84 AVG 264 274 281 298 246 257 291 182 248 276 273 291 291 292 248 276 273 291 292 248 286 267 2237 | 3.01 5.28 191 6 132 61 70 103 103 115 155 155 142 134 25 135 142 134 25 135 142 134 142 134 142 134 144 154 155 165 165 165 165 165 165 165 | 43 162 97 T AB 443 190 217 523 378 253 247 611 22 460 439 666 439 665 49 275 | R 61 25 24 63 444 28 28 63 19 117 44 74 74 74 10 5 5 63 24 10 33 60 | 0 13 IS S H 117 52 61 156 93 93 77 178 178 121 121 121 121 121 121 121 121 121 12 | 0 5 TATI: 175 174 90 229 164 46 109 251 159 119 180 25 25 25 22 22 22 110 | 2B 22 11 14 30 18 12 0 0 19 26 19 26 23 32 32 11 32 17 | 68.2 1439.2 38 3. 1. 0. 0. 4. 4. 0. 0. 3. 3. 1. 0. 0. 0. 0. 0. 0. 0. 0. 0. 0. 0. 0. 0. | HR 10 3 5 5 9 0 0 10 10 5 5 1 10 10 10 10 10 10 10 10 10 10 10 10 1 | 24 900 RBI 45 21 26 85 51 25 21 37 21 37 60 60 60 60 60 60 60 60 60 60 60 60 60 | 23 844 8BB 62 21 8 22 22 22 30 18 17, 84 0 76 18 18 22 45 16 16 16 16 16 16 16 16 16 16 16 16 16 | \$\frac{\$\scrt{S0}}{130}\$ \$\frac{\$38}{38}\$ \$\frac{\$38}{91}\$ \$\frac{\$51}{10}\$ \$\frac{\$50}{21}\$ \$\frac{\$50}{10}\$ \$\frac{\$60}{21}\$ \$\frac{\$50}{10}\$ \$\frac{\$60}{21}\$ \$\frac{\$50}{10}\$ \$\frac{\$60}{10}\$ \$\frac{\$10}{10}\$ \$\frac{\$10}{10} | 25 581 SB 17 7 4 4 4 5 0 0 0 7 7 7 0 11 11 11 11 11 11 11 11 11 | 6 |
| atting: (3rd in A.L.) LAYER ecker rede obrunn oomer ordova ocking lily noblauch tham wwton sears liler, D oilfur | 5 1 78 84 AVG 264 264 274 281 298 246 257 291 1182 248 276 273 305 264 273 305 267 292 248 229 248 | \$0.01 5.28 192 61 132 61 140 103 115 115 15 142 142 142 142 142 15 162 163 17 165 165 165 165 165 165 165 165 | 43 162 97 T AB 443 190 217 523 378 253 378 253 261 130 2460 439 66 638 538 165 49 275 447 77 | R 61. 25 24 28 39 117 4 74 63 5 63 24 10 33 33 | 0 13 117 117 56 61 156 0 93 33 71 178 114 121 121 18 164 46 63 111 12 | TATI: TB 175 74 91 164 91 09 169 259 180 25 191 110 176 | 2B 222 111 14 30 18 12 2 2 2 2 2 2 2 3 11 12 13 14 14 18 19 2 2 2 2 11 11 11 11 12 13 14 14 15 16 16 17 17 18 18 18 18 18 18 18 18 18 18 18 18 18 | 68.2 1439.2 38 3. 1. 0. 2. 4. 4. 0. 0. 1. 0. 0. 0. 0. 0. 0. 0. 0. 0. 0. 0. 0. 0. | HR 10 13 3 5 13 15 15 15 15 15 15 15 15 15 15 15 15 15 | 24 900 RBI 45 21 22 25 0 0 13 37 58 1 60 60 60 60 60 89 28 6 6 6 6 6 6 6 6 6 6 6 6 6 | 23 844 8BB 622 21 8 22 30 30 4 18 0 4 17 84 4 4 4 4 4 4 4 4 4 4 4 4 4 | 2 233 130 38 38 91 92 21 50 84 88 81 86 12 73 29 19 19 19 19 33 | 25 581 SB 17 7 1 4 5 5 0 0 2 7 7 62 0 0 0 0 0 0 0 0 0 0 0 0 0 | |
| ombley TTALS atting: (3rd in A.L.) LAYER ecker ede biblium comer ordiva cking unter ckson elily noblauch tham wwton eares iiler D olitor yers ttiz habovak leinbach eleintin slaker | 5 1 78 84 AVG 264 274 281 298 246 257 291 182 248 276 273 291 291 292 248 276 273 291 292 248 286 267 2237 | 3.01 5.28 191 6 132 61 70 103 103 115 155 155 142 134 25 135 142 134 25 135 142 134 142 134 142 134 144 154 155 165 165 165 165 165 165 165 | 43 162 97 1 AB 443 190 217 523 378 253 261 130 247 22 460 439 66 538 165 49 275 447 7 7 156 | R 61 25 5 63 44 4 28 8 9 117 4 4 63 5 63 24 4 13 3 660 1 15 | 0 13 IS S H 117 52 61 156 93 93 77 178 178 121 121 121 121 121 121 121 121 121 12 | 0 5 TATI: 18 175 74 90 229 164 46 91 91 90 25 15 180 25 22 22 22 21 176 25 27 27 27 27 27 27 27 27 27 27 | 6 31 28 22 22 11 14 14 12 2 2 2 2 2 19 2 2 2 2 3 3 0 0 1 1 1 1 1 2 2 2 2 3 3 1 1 1 1 1 1 1 1 1 | 68.2 1439.2 3B 3. 3. 3. 4. 4. 4. 4. 1. 2. 2. 4. 4. 4. 0. 0. 0. 0. 0. 0. 0. 0. 0. 0. 0. 0. 0. | 61 1561 HR 10 3 3 5 15 2 0 0 3 3 5 5 9 0 14 10 10 12 10 10 10 10 10 10 10 10 10 10 10 10 10 | 24 900 RBI 45 21 26 85 85 51 25 51 21 37 86 60 60 60 60 60 60 60 60 60 6 | 23 844 888 62 21 30 0 4 4 17 76 88 4 9 16 2 24 35 0 16 16 0 16 16 16 16 16 16 16 16 16 16 16 16 16 | 2 233 130 38 38 39 91 92 51 50 21 50 84 84 86 12 29 19 19 10 30 30 30 30 30 30 30 30 30 30 30 30 30 | 25 581 SB 17 7 1 4 5 3 0 2 2 7 7 7 0 0 11 11 0 0 0 11 0 0 0 0 0 0 0 0 0 0 0 0 0 | |
| atting: (3rd in A.L.) LAYER ecker rede obrunn oonmer ordova sching minter sching sching minter sching schi | 5 1 78 84 AVG 264 274 281 298 2257 257 251 254 287 291 305 267 327 291 229 248 226 237 227 229 248 226 237 2270 | 3.01 5.28 199 6 133 61 70 103 103 115 115 149 75 144 25 142 142 142 142 142 143 15 144 25 15 16 16 16 16 16 16 16 16 16 16 | 43 162 97 T AB 443 190 217 523 378 378 378 378 461 22 24 460 460 439 661 538 653 649 77 71 1566 1666 | R 61 25 24 44 44 28 8 39 117 4 4 44 110 15 5 63 33 33 36 60 1 1 7772 | 0 13 1S S H 117, 52 61, 156 93, 655 00, 33 37, 71 178, 4 114 121 121 131 144 146 63 33 151 151 152 152 153 154 154 154 154 154 154 154 154 154 154 | 0 5 TATI: 175 744 90 229 164 91 0 46 109 251 251 25 25 22 22 22 22 22 23 34 74 74 74 74 74 74 74 75 75 75 75 75 75 75 75 75 75 75 75 75 | 6 31 STIC 28 22 22 21 11 14 4 30 30 18 12 2 2 2 2 2 11 11 14 14 2 2 2 2 2 2 2 | 68.2 1439.2 38 38 3 3 3 3 3 1 0 2 2 2 10 0 0 0 1 1 2 2 10 0 0 0 0 0 | HR 10 3 3 5 5 5 6 6 6 6 6 6 6 | 24 900 RBI 45 21 21 22 26 88 51 25 0 60 60 60 60 60 60 60 60 60 | 23 844 BBB 62 21 30 30 30 30 4 4 5 5 5 6 2 2 2 2 4 4 5 5 5 6 5 6 5 6 6 6 6 6 6 6 6 6 6 6 | 2 233 | 25 581 SB 17 7 1 4 4 5 5 9 0 0 0 0 0 0 0 0 0 0 0 0 0 | (|
| atting: (3rd in A.L.) LAYER ecker ecker other ot | 5 1 78 84 AVG 264 274 281 298 2257 257 251 254 287 291 305 267 327 291 229 248 226 237 227 229 248 226 237 2270 | 3.01 5.28 199 6 133 61 70 103 103 115 115 149 75 144 25 142 142 142 142 142 143 15 144 25 15 16 16 16 16 16 16 16 16 16 16 | 43 162 97 T AB 443 190 217 523 378 378 378 378 461 22 24 460 460 439 661 538 653 649 77 71 1566 1666 | R 61 25 24 44 44 28 8 39 117 4 4 44 110 15 5 63 33 33 36 60 1 1 7772 | 0 13 1S S H 117, 52 61, 156 93, 655 00, 33 37, 71 178, 4 114 121 121 131 144 146 63 33 151 151 152 152 153 154 154 154 154 154 154 154 154 154 154 | 0 5 TATI: 175 744 90 229 164 91 0 46 109 251 251 25 25 22 22 22 22 22 23 34 74 74 74 74 74 74 74 75 75 75 75 75 75 75 75 75 75 75 75 75 | 6 31 STIC 28 22 22 21 11 14 4 30 30 18 12 2 2 2 2 2 11 11 14 14 2 2 2 2 2 2 2 | 68.2 1439.2 38 38 3 3 3 3 3 1 0 2 2 2 10 0 0 0 1 1 2 2 10 0 0 0 0 0 | HR | 24 900 RBI 45 21 21 22 26 88 51 25 0 60 60 60 60 60 60 60 60 60 | 23 844 BBB 62 21 30 30 30 30 4 4 5 5 5 6 2 2 2 2 4 4 5 5 5 6 5 6 5 6 6 6 6 6 6 6 6 6 6 6 | 2 233 | 25 581 SB 17 7 1 4 4 5 5 9 0 0 0 0 0 0 0 0 0 0 0 0 0 | 6 |
| atting: (3rd in A.L.) LAYER ecker rede obrunn oomer ordova ocking unter ckeson illy oblach tham wwton sears iller, D olific individ aboviak ritz einbach alentin alentin alentin LAYER unter LAYER unter LAYER unter lath in A.L.) LAYER | 5 1 78 84 AVG 264 264 274 281 298 246 257 291 1182 248 276 273 305 267 267 270 W L 5 4 2 10 | 3.01 5.28 192 61 70 103 115 12 49 75 156 15 142 134 25 135 62 62 61 70 70 70 103 103 115 115 126 127 127 128 128 128 128 128 128 128 128 | 43 162 97 T AB 443 190 217 523 378 253 0 130 247 611 22 460 439 66 538 538 549 549 549 549 549 549 549 549 | R 61 25 24 44 44 28 8 39 117 4 4 74 3 5 6 63 33 3 36 00 1 5 7772 6 6 8 0 0 1 5 1 5 7772 | 0 13 18 S H 1117, 522 611, 156 93, 33 33, 717 1788 4, 4, 121, 121, 121, 138, 164, 44 44, 166, 3, 111, 122, 2, 3, 7, 1522 | 0 5 TATI: 18 175, 74 4 90 299 299 164 9 109 209 251 55 191 180 254 72 22 22 22 110 23 23 23 33 34 34 35 36 36 36 37 37 37 37 37 37 37 37 37 37 37 37 37 | 6 31 STIC 28 22 21 11 14 14 18 12 2 2 19 19 26 6 1 1 2 2 2 3 3 3 3 3 3 1 1 1 1 1 2 2 2 2 | 68.2 1439.2 38 3 3 3 3 4 4 4 4 0 0 0 0 0 0 0 0 0 0 0 0 0 | 61 1561 HR 10 3 3 5 5 13 13 2 2 0 0 0 0 14 10 10 10 10 10 10 10 10 10 10 10 10 10 | 24 900 RBI 45 21 21 22 25 25 25 21 21 21 21 21 21 21 21 21 21 | 23 844 BB 62 21 30 30 30 30 30 30 30 30 30 30 30 30 30 | 2 233 | 25 581 17 7 1 1 1 1 5 3 3 0 0 2 7 7 7 62 0 0 0 10 10 10 10 10 10 10 1 | 6 |
| atting: (3rd in A.L.) LAYER scker scker sibrorn some rdrova scking unter sckson slly soblauch tham whon ears seles sele | 5 1 78 84 | 3.01 5.28 199 6 132 61 70 140 103 115 15 15 15 142 142 142 142 142 142 143 145 62 15 62 62 63 64 64 65 65 66 66 66 66 66 66 66 66 | 43 162 P7 T AB 443 190 190 190 190 190 190 190 190 190 190 | R 61 25 24 44 44 28 88 61 19 19 117 74 4 74 110 15 7772 65 65 15 15 15 15 15 15 15 15 15 15 15 15 15 | 0 13 13 15 S S H H 1117 1177 522 C C C C C C 13 13 13 13 13 15 15 15 15 15 15 15 15 15 15 15 15 15 | 0 5 TATI: TB 175 74 90 229 164 91 0 46 109 221 180 251 191 180 252 272 222 224 176 176 176 176 176 176 176 176 | 6 31 STIC 28 22 21 11 14 14 18 12 2 2 19 19 26 6 1 1 2 2 2 3 3 3 3 3 3 1 1 1 1 1 2 2 2 2 | 68.2 1439.2 38 3 3 3 3 4 4 4 0 1 1 1 1 1 1 1 1 1 1 1 1 1 1 1 1 | 61 1561 HR 10 3 3 5 5 13 15 2 0 0 14 10 10 2 2 10 10 10 10 10 10 10 10 10 10 | 24 900 RBI 45 26 85 85 85 85 85 85 86 60 60 60 60 60 60 60 60 730 89 96 96 96 96 96 96 96 96 96 9 | 23 844 BBB 62 21 30 30 30 30 4 4 5 5 5 6 2 2 2 2 4 4 5 5 5 6 5 6 5 6 6 6 6 6 6 6 6 6 6 6 | 2 233 38 38 38 39 92 22 50 21 50 21 50 22 13 88 88 81 12 73 33 106 33 106 33 112 112 112 112 112 112 112 112 112 | 25 581 S8 17 7 7 1 1 4 4 9 9 9 9 9 9 9 9 9 9 9 9 9 9 9 9 | 6 |
| atting: (3rd in A.L.) LAYER ecker rede obrunn oomer ordova ooking unter ckeson selly ooblauch thitam wwon sells iller, D olidicat iller, D olidicat sells s | 5 1 78 84 | 3.01 5.28 199 6 132 61 70 140 103 115 15 15 15 142 142 142 142 142 143 145 62 15 62 62 63 64 65 65 65 65 65 65 65 65 65 65 | 43 162 A8 A8 443 1900 1900 1900 1900 1900 1900 1900 190 | R 61: 255 244 633 444 41 744 744 100 333 600 7772 65 65 5 5 | 0 13 18 S H 117 522 611, 156 65, 67 93, 33, 71 178 4, 44 161, 161 18, 164 44, 166 163, 111 17, 17, 18 18, 164 19, 17, 18 18, 18, 18, 18, 18, 18, 18, 18, 18, 18, | 0 5 TATI: TB 175 74 90 229 164 91 0 46 109 125 130 25 180 25 191 180 25 25 25 25 25 25 25 25 25 25 | 6 31 STIC 28 22 11 14 14 19 19 20 11 20 21 11 29 21 11 31 29 21 11 29 20 11 11 20 20 21 21 21 21 21 21 21 21 21 21 21 21 21 | 68.2 1439.2 38 3 3 1 0 0 2 2 2 10 0 0 10 0 0 10 10 10 10 10 10 10 10 1 | HR 10 3 3 5 5 5 10 12 2 10 10 10 10 10 | 24 900 RBI 45 26 85 85 85 85 85 85 86 60 60 60 60 60 60 60 60 730 89 96 96 96 96 96 96 96 96 96 9 | 23 844 BB 62 22 21 | 2 233 | 25 581 17 7 1 1 1 1 5 3 3 0 0 2 7 7 7 62 0 0 0 10 10 10 10 10 10 10 1 | 6 |
| atting: (3rd in A.L.) LAYER ecker ceted olbrunn oonee rordova ccking uniter cckson elly noblauch atham awton ears sears eller jolitor jers triz ahoviak eenbach elentin elker triz triz triz triz triz triz triz tri | 5 1 78 84 | 3.01 5.28 199 6 133 61 70 103 103 115 134 49 75 144 134 142 134 142 134 142 142 154 154 154 154 154 154 154 154 | 43 162 P7 T AB AB A43 162 P7 T AB A43 162 P7 T A44 P7 | R 61 255 244 28 8 39 39 1177 71 155 772 6S 0 0 0 0 0 0 0 0 0 0 0 0 0 0 0 0 0 0 | 0 13 13 15 S S 14 117 127 127 127 127 127 127 127 127 127 | 0 5 5 TATI: TB 175 90 90 164 91 00 466 109 251 55 191 180 176 176 176 176 176 176 176 176 176 176 | 6 31 STIC 28 22 22 11. 14 30 30 30 12 2 12 2 13 2 2 2 2 3 3 3 3 3 3 3 2 2 2 2 | 68.2 1439.2 38 3 3 3 3 4 4 4 0 1 1 1 1 1 1 1 1 1 1 1 1 1 1 1 1 | 61 1561 HR 10 3 3 5 5 13 15 2 0 0 14 10 10 2 2 10 10 10 10 10 10 10 10 10 10 | 24 900 RBI 45 21 21 22 25 25 25 21 21 21 21 21 21 21 21 21 21 | 23 844 BB 62 21 30 30 30 30 30 30 30 30 30 30 30 30 30 | 2 233 | 25 581 SB 17 7 7 1 1 4 4 5 5 5 6 0 0 7 7 7 7 7 1 5 1 5 5 6 6 0 7 7 7 7 1 5 1 5 5 6 6 0 0 2 2 2 2 2 8 8 8 8 8 8 8 8 8 | 6 |
| atting: (3rd in A.L.) LAYER ecker ecker ede bibrunn somer dridva coking unter cokson elly noblauch stwon eares liller hobitor yers rtiz habovak einhach elentin elker titching: (12th in A.L.) LAYER guilera dridred wews | 5 1 78 84 AVG 264 274 281 298 246 257 257 254 287 297 297 278 277 279 248 266 273 277 279 248 266 273 277 270 278 278 278 279 248 266 278 279 248 266 278 279 248 266 278 279 278 279 248 266 278 279 278 279 278 270 270 W L 5 4 6 12 | 3.01 5.28 199: 6 132 61 70 140 103 115 15 15 15 122 122 4 4 52 162 ERA 3.82 7.68 8.05 3.91 | 43 162 AB | R 61 255 244 28 8 39 39 1177 71 155 772 6S 0 0 0 0 0 0 0 0 0 0 0 0 0 0 0 0 0 0 | 0 13 | 0 5 TATI: TB 175 74 90 229 164 91 0 46 109 251 180 255 255 234 72 22 22 234 72 22 33 35 36 36 36 37 37 37 37 37 37 37 37 37 37 | \$\frac{6}{31}\$ \textstyle{28} \textstyle{28} \textstyle{28} \textstyle{29} \text | 68.2 1439.2 SS 38 3 3 1 0 0 0 0 0 0 0 0 0 0 0 0 0 0 0 0 0 | HR 10 3 3 5 5 5 9 9 10 10 10 10 10 10 | 24 900 RBI 45 45 26 85 85 85 85 85 86 80 80 80 80 80 80 80 80 80 80 80 80 80 | 23 844 88 62 21 17 84 84 85 84 85 86 86 86 86 86 86 86 86 86 86 86 86 86 | 2 233 St | 25 581 17 7 1 4 4 5 5 3 3 0 0 7 7 7 7 62 2 7 7 7 9 1 1 1 1 1 1 1 1 1 1 1 1 1 | 6 |
| atting: (3rd in A.L.) LAYER scher scher scher scher scher sching | 5 1 78 84 | \$.01 5.28 199 6 132 61 70 140 103 115 149 75 155 155 155 155 155 154 225 153 154 255 155 154 255 155 155 155 155 155 155 155 | 43 162 P7 1 AB AB A43 | R 61 25 25 24 44 4 28 8 0 0 19 39 117 74 100 115 7772 65 6 0 0 0 15 5 0 0 | 0 13 | 0 5 5 TATI: TB 175. | \$\frac{6}{31}\$ \text{2B} 2B 22 21 11 14 30 0 18 18 12 2 19 19 25 1 37 30 37 30 5 \$\text{SV}\$ | 68.2 1439.2 38 38 3 3 3 3 3 4 4 4 5 5 5 6 6 6 6 6 6 6 6 6 6 6 6 6 6 | HR 100 3 3 3 13 15 10 10 10 10 10 10 10 10 10 10 10 10 10 | 24 900 RBI 455 51 21 22 25 58 58 51 1 60 00 13 39 28 65 53 54 54 55 55 55 55 56 56 57 56 58 58 58 58 58 58 58 58 58 58 58 58 58 | 23 844 88 62 22 23 844 95 88 88 88 62 121 11 11 11 11 11 11 11 11 11 11 11 1 | 2 2 233 | 25 581 17 7 2 3 3 3 3 6 6 6 6 6 7 7 7 7 7 7 7 9 1 1 1 1 1 1 1 1 1 1 1 1 1 | • |
| atting: (3rd in A.L.) LAYER ecker ecker ecker dede bubrum bubrum bubrum bubrum conner dridva coking unter cokson elly noblauch stham switon eaues liller folior givers friz ababovak eleinbach eleinbach eleinting eleinting fricking: (12th in A.L.) LAYER guillera dried www.exes switon eleinting el | 5 1 78 84 AVG 264 274 281 298 246 257 257 254 287 297 297 278 277 279 248 266 273 277 279 248 266 273 277 270 278 278 278 279 248 266 278 279 248 266 278 279 248 266 278 279 278 279 248 266 278 279 278 279 278 270 270 W L 5 4 6 12 | 3.01 5.28 199 6 132 61 70 140 103 115 15 156 155 142 134 25 155 155 142 144 525 155 165 165 17 18 18 18 18 18 18 18 18 18 18 18 18 18 | 43 162 P7 1 AB AB A43 | R 61 255 244 28 8 39 39 1177 71 155 772 6S 0 0 0 0 0 0 0 0 0 0 0 0 0 0 0 0 0 0 | 0 13 18 S H 117, 52 52 616, 616 93 93 71, 178 18, 18, 18, 18, 18, 114, 121, 121, 137, 1522 C6 0 0 0 0 0 0 | 0 5 TATI: TB 175 74 90 229 164 91 0 46 109 251 180 255 247 72 22 234 77 22 234 77 20 20 20 20 20 20 20 20 20 20 | \$\frac{6}{31}\$ \textstyle{28} \textstyle{28} \textstyle{28} \textstyle{29} \text | 68.2 1439.2 \$\frac{38}{38} \frac{3}{3} \frac{3}{3} \frac{1}{3} \fr | HR 100 3 3 3 5 100 100 100 100 100 100 100 100 100 1 | 24 900 RBI 45 45 45 45 45 45 45 45 45 45 45 45 45 | 23 844 84 62 22 21 11 76 66 66 67 17 17 20 20 18 84 8 8 8 8 8 8 8 8 8 8 8 8 8 8 8 8 8 | 2 2 233 | 25 581 17 7 7 17 17 18 18 18 18 19 22 22 28 8 8 8 8 8 8 23 3 | 6 |
| atting: (3rd in A.L.) LAYER ecker rede obsrunn oormer ordova ccking under ckkson elly noblauch athan wwton eaars iller,D olitor yers rttiz, Laboviak teinhach eleinhach eleinhach ittir i | 5 1 78 84 AVG 2.644 2.244 2.241 2.245 2.245 2.246 2.273 2.248 2.276 2.273 2.248 2.276 2.273 2.270 2.287 2.291 2.248 2.276 2.273 2.270 2.287 2.291 2.287 2.291 2.2 | 3.01 5.28 199 6 132 6 133 6 140 140 140 103 115 15 156 142 134 25 142 134 25 155 155 155 155 155 155 155 155 155 | 43 162 P7 1 AB AB A43 | R R 615 244 44 288 39 39 317 74 44 100 333 34 460 115 7772 65 5 5 5 5 772 20 7 7 0 | 0 13 S S H 1117 | 0 5 5 TATI: TB 175. 174 4 9 9 1 9 1 9 1 1 1 1 1 1 1 1 1 1 1 1 | \$\begin{array}{c} \text{STIC} & \text{28} & \text{28} & \text{22} & \text{21} & \text{30} | 68.2 1439.2 38 38 3 3 3 3 3 4 4 4 5 5 6 6 6 6 6 6 6 6 6 6 6 6 6 6 6 | HR 100 3 3 3 3 13 2 100 100 100 100 100 100 100 100 100 1 | 24 900 RBI 455 51 52 52 52 52 52 52 52 52 52 52 52 52 52 | 23 844 84 84 84 84 84 84 84 84 84 84 84 84 | 2 2 233 | 25 581 17 7 1 4 3 3 3 0 0 7 7 7 7 7 7 7 7 7 9 1 1 1 1 1 1 1 1 1 1 1 1 1 | • |
| atting: (3rd in A.L.) LAYER ecker ecker other o | 5 1 78 84 AVG 264 264 274 281 298 246 257 291 298 248 266 267 273 305 267 229 248 286 227 229 248 286 237 270 W L 5 4 5 1 0 0 3 0 4 6 12 0 0 0 | 3.01 5.28 199 6 132 61 170 140 103 103 115 115 149 75 156 156 152 142 134 152 152 162 ERA 3.828 8.05 3.91 5.84 8.05 5.87 12.46 5.87 | 43 162 P7 1 AB 443 190 491 910 910 910 910 910 910 910 910 910 9 | R 61 25 24 44 42 88 63 117 4 4 63 3 60 11 15 772 65 65 772 7 7 7 0 0 0 0 | 0 13 | \$\frac{1}{5}\$ TATI: \[\begin{array}{cccccccccccccccccccccccccccccccccccc | \$\frac{6}{31}\$ \tag{28} 28 22 22 21 11 14 30 26 26 27 27 27 27 305 \$\frac{1}{2}\$ \$\frac{1}{2}\$ \$\ | 682 1439.2 1439.2 38 1 1 1 1 1 1 1 1 1 1 1 1 1 1 1 1 1 1 | HR 10 3 3 15 5 5 5 6 15 6 | 24 900 RBI 45.2 S S S S S S S S S S S S S S S S S S S | 23 844 84 84 84 84 84 84 84 84 84 84 84 84 | 2 2 2 3 3 5 5 1 3 3 0 5 5 1 5 1 5 1 5 1 5 1 5 1 5 1 5 1 5 1 | 25 581 17 7 7 1 4 4 5 5 5 8 8 8 7 7 7 9 1 1 1 1 1 1 1 1 1 1 1 1 1 1 1 1 | |
| atting: (3rd in A.L.) LAYER scker ede blbrunn blbrun | 5 1 78 84 | 3.01 5.28 199 6 132 61 70 140 103 115 15 15 15 142 134 225 15 15 15 122 122 162 188 27,68 8.05 3.05 5.84 12.46 7.63 5.84 7.63 5.84 7.63 5.84 7.63 5.84 7.63 5.84 7.63 | 43 162 P7 1 AB AB A43 3 162 P7 1 AB A43 3 162 P7 1 AB A43 3 190 P7 1 AB A43 2 P7 1 AB A43 | R R 611 255 244 44 288 39 19 117 772 772 65 5 5 0 0 0 0 0 35 35 35 35 35 35 35 35 35 35 35 35 35 | 0 13 | 0 5 5 TATI: TB 175 74 4 9 9 1 9 1 1 1 1 1 1 1 1 1 1 1 1 1 1 | \$\frac{1}{3}\$ \$\frac{28}{31}\$ \$\frac{22}{11}\$ \$\frac{1}{14}\$ \$\frac{1}{3}\$ \$\frac{2}{3}\$ \$\frac{1}{3}\$ \$\frac{1}{3 | 68.2 (439.2 (1 | HR 100 3 3 3 3 5 5 5 9 9 10 10 10 10 10 10 12 12 12 13 132 132 132 132 132 132 132 | 24 900 RBI 455 22 21 22 25 25 25 25 25 25 25 25 25 25 25 25 | 23 844 84 | 22 233 50 130, 38 38, 38, 38, 39, 39, 39, 39, 39, 39, 39, 39, 39, 39 | 25 581 17 7 1 1 4 5 5 3 0 0 7 7 7 7 7 0 0 7 7 1 1 1 1 1 1 1 1 1 1 1 1 1 | |
| atting: (3rd in A.L.) LAYER scker scker scher sibrum some rdrova scking unter ckson slly soblauch than witon seares siller,D oliver seares siller,D siller sitching: (12th in A.L.) LAYER guilera dred wwins rvis liler, I uniter sitching: (12th in A.L.) LAYER uniter itching: (12th in A.L.) LAYER unitera sitching: (12th in A.L.) AYER unitera sitching: (12th in A.L.) AYER unitera sitching: (12th in A.L.) AYER unitera sitching: (12th in A.L.) | 5 1 78 84 | 3.01 5.28 199 6 1332 61 1302 61 1303 1103 1103 1103 1105 115 1206 1206 1207 1207 1207 1207 1207 1207 1207 1207 | 43 162 P7 1 AB 443 190 431 190 217 7217 227 253 253 253 253 254 25 254 25 254 25 25 25 25 25 25 25 25 25 25 25 25 25 | R 61 25 24 44 47 48 63 39 39 117 7 4 63 36 60 1 15 5 772 65 5 5 5 5 5 5 5 6 7 7 7 7 7 7 7 7 7 7 | 0 13 IS S H 117 52 51 156 65 93 33 37 71 178 4 121 18 164 4 166 63 111 2 2 0 0 0 0 0 0 0 0 0 0 0 0 0 0 0 0 | \$\frac{1}{5}\$ TATI: \[\begin{array}{cccccccccccccccccccccccccccccccccccc | \$\frac{1}{31}\$ \tag{28} \tag{28} \tag{22} \tag{22} \tag{21} \tag{11} \tag{4} \tag{4} \tag{30} \tag{30} \tag{22} \tag{23} \tag{24} \tag{25} | 682 1439.2 1439.2 1439.2 100 100 100 11 100 | HR 100 3 3 15 5 9 9 10 10 10 10 10 10 10 10 10 10 10 10 10 | 24 900 R8BI 445. 251. 252. 25. 551. 25. 551. 25. 56. 56. 56. 56. 56. 56. 56. 56. 56. 5 | 23 844 88 8 8 8 8 8 8 8 8 8 8 8 8 8 8 8 8 | 2 2 233 | 25 581 17 7 7 1 1 1 1 1 1 1 1 1 1 1 1 1 1 1 | |
| atting: (3rd in A.L.) LAYER ecker rede olbrunn oonmer ordova sckung mitter ckson illy noblauch than wwton aeares iiler, D oiltre jenibach | 5 1 78 84 | 3.01 5.28 199 6 132 6 132 6 140 103 115 15 15 15 15 142 122 142 134 225 152 162 15 15 15 15 162 18 28 768 805 391 1246 768 805 391 1246 768 805 391 1246 768 805 391 1246 768 805 805 805 805 805 805 805 805 805 80 | 43 162 P7 1 AB AB A43 A 443 A 443 A 443 A 443 A 443 A 444 A 443 A 444 A | R 611 255 244 44 288 369 399 399 399 399 399 399 399 399 399 | 0 13 | 0 5 5 TATI: TB 175 74 9 164 9 164 9 1 164 9 1 1 1 1 1 1 1 1 1 1 1 1 1 1 1 1 1 1 | \$\frac{1}{3}\$ \$\frac{28}{31}\$ \$\frac{22}{11}\$ \$\frac{1}{34}\$ \$\frac{1}{30}\$ \$\fra | 68.2 1439 | HR 100 3 3 3 5 5 5 5 9 9 10 10 10 10 10 10 10 10 10 10 10 10 10 | 24 900 RBI 45 1 21 22 26 25 25 25 25 26 26 27 37 730 88 99 28 6 6 60 16 730 730 730 730 730 730 730 730 730 730 | 23 844 88 88 88 89 89 89 89 89 89 89 89 89 89 | 2 2 2 3 3 5 0 1 3 0 0 1 1 3 0 0 1 1 2 1 1 2 1 1 1 1 1 1 1 1 1 1 1 1 | 25 581 17 7 1 4 4 5 5 6 0 7 7 7 0 0 7 7 7 0 1 1 0 0 0 0 0 1 1 1 1 1 1 1 1 1 1 1 1 1 | 6 |
| atting: (3rd in A.L.) LAYER scker scker defenden abbronn some rdrova scking unter ckson lly soblauch than wwon aears iller, D olitor oyers tiz aboviak embach elentin alker TATALS itching: (12th in A.L.) LAYER unilera dred www. unilera www. unilera dred www. unilera www. unil | 5 1 78 84 | \$3.01 5.28 199 6 133 161 70 103 103 115 134 49 75 144 134 142 134 142 134 142 134 142 134 142 144 154 154 154 154 154 154 154 | 43 162 P7 1 AB 443 190 190 217 523 778 253 778 253 778 253 778 254 247 247 247 254 255 255 255 255 255 255 255 255 255 | R 61 25 24 44 4 63 3 9 9 117 7 4 7 4 4 63 3 60 0 1 5 5 5 0 0 0 0 0 0 0 0 0 26 6 15 5 15 | 0 13 | \$\frac{1}{5}\$ TATI: \[\begin{array}{cccccccccccccccccccccccccccccccccccc | \$\frac{1}{3}\$ \begin{array}{cccccccccccccccccccccccccccccccccccc | 682 1439.2 1439.2 38 3 3 3 3 1 1 1 1 1 1 1 1 1 1 1 1 1 1 | HR 100 3 3 132 H 100 100 22 2 100 22 2 45 134 22 2 2 8 8 7 16 16 16 16 16 16 16 16 16 16 16 16 16 | 24 900 R8BI 445. 221. 221. 221. 221. 221. 221. 221. 22 | 23 844 88 88 88 89 89 89 89 89 89 89 89 89 89 | 2 2 233 | 25 581 17 2 2 3 3 3 3 5 5 6 5 6 6 7 7 151 8 8 8 2 2 5 8 8 7 7 7 7 7 7 7 7 7 7 7 7 7 7 7 7 7 | 6 |
| atting: (3rd in A.L.) LAYER ecker ecker order obstrum conner ordova ccking uniter cckson elly noblauch atham awton earns alker TOTALS itching: (12th in A.L.) LAYER guilera dired owers awkins ruvis eller,1 | 5 1 78 84 | \$3.01 5.28 199 6 61 70 140 103 115 149 75 156 151 142 134 225 142 134 225 142 134 225 142 142 143 145 162 162 163 164 165 165 165 165 165 165 165 165 | 43 162 P7 1 AB AB A43 A 443 A 443 A 444 A 443 A 444 A | R 611 255 244 44 47 44 47 44 47 47 47 47 47 47 47 4 | 0 13 | 0 5 5 TATI: TB 175 74 1 9 1 9 1 1 1 1 1 1 1 1 1 1 1 1 1 1 1 | \$\frac{8}{31}\$ \[\begin{array}{cccccccccccccccccccccccccccccccccccc | 68.2 1439.2 2 1439.2 3 1 1 1 1 1 1 1 1 1 1 1 1 1 1 1 1 1 1 | HR 100 3 3 3 3 5 5 5 9 9 10 10 10 10 10 10 12 10 10 10 12 10 10 10 10 10 10 10 10 10 10 10 10 10 | 24 900 RBI 455 22 21 22 25 25 25 25 25 25 25 25 25 25 25 25 | 23 844 88 88 62 21 30 0 0 17 7 88 84 84 82 24 84 85 16 62 22 24 88 86 86 86 86 86 86 86 86 86 86 86 86 | 2 2 233 | 25 581 S8 117 7 1 1 1 1 1 1 1 1 1 1 1 1 1 1 1 1 | 6 |
| atting: (3rd in A.L.) LAYER ecker rede olbrunn oonmer ordova eckson illy noblauch tham wwton aeares iller, D olitre person iller, D olit | 5 1 78 84 | \$3.01 5.28 199 6 133 161 70 103 103 115 134 49 75 144 134 142 134 142 134 142 134 142 134 142 144 154 154 154 154 154 154 154 | 43 162 P7 1 AB 443 190 190 217 523 778 253 778 253 778 253 778 254 247 247 247 254 255 255 255 255 255 255 255 255 255 | R 61 25 24 44 4 63 3 9 9 117 7 4 7 4 4 63 3 60 0 1 5 5 5 0 0 0 0 0 0 0 0 0 26 6 15 5 15 | 0 13 | \$\frac{1}{5}\$ TATI: \[\begin{array}{cccccccccccccccccccccccccccccccccccc | \$\frac{1}{3}\$ \begin{array}{cccccccccccccccccccccccccccccccccccc | 682 1439.2 1439.2 38 3 3 3 3 1 1 1 1 1 1 1 1 1 1 1 1 1 1 | HR 100 3 3 15 5 9 9 10 10 10 2 2 10 10 10 2 2 10 10 10 2 2 10 10 2 2 10 10 2 2 10 10 10 2 2 10 10 10 2 2 10 10 10 10 10 10 10 10 10 10 10 10 10 | 24 900 RBI 455 51 52 55 51 51 52 55 51 51 52 55 51 51 51 52 55 51 51 51 51 51 51 51 51 51 51 51 51 | 23 844 88 88 88 89 89 89 89 89 89 89 89 89 89 | 22 233 38 38 39 92 21 51 50 60 88 88 81 81 86 86 87 92 92 92 92 92 92 92 92 92 92 92 92 92 | 25 581 17 2 2 3 3 3 3 5 5 6 5 6 6 6 7 7 151 8 8 8 2 2 8 8 8 7 7 7 9 1 1 1 1 1 1 1 1 1 1 1 1 1 1 1 1 | 6 |
| atting: (3rd in A.L.) LAYER Ecker ede bibrunn bibrun | AVG | \$199. 6 1332 190. 140 | 43 162 P7 1 AB 443 190 190 190 190 190 190 190 190 190 190 | R 611 255 244 44 47 44 47 44 47 47 47 47 47 47 47 4 | 0 13 | \$\frac{1}{5}\$ TATI: \[\begin{array}{cccccccccccccccccccccccccccccccccccc | \$\frac{8}{31}\$ \[\begin{array}{cccccccccccccccccccccccccccccccccccc | 68.2 1439.2 38 3 3 3 3 3 3 3 3 3 3 3 3 3 3 3 3 3 3 | HR 100 3 3 15 5 9 9 10 10 10 2 2 10 10 10 2 2 10 10 10 2 2 10 10 2 2 10 10 2 2 10 10 2 2 10 10 2 2 10 10 10 2 2 10 10 10 10 10 10 10 10 10 10 10 10 10 | 24 900 RBI 455 51 52 55 51 51 52 55 51 51 52 55 51 51 51 52 55 51 51 51 51 51 51 51 51 51 51 51 51 | 23 844 86 62 22 23 8 848 86 62 22 24 8 8 8 8 8 8 8 8 8 8 8 8 8 8 8 8 | 22 233 38 38 39 92 21 51 50 60 88 88 81 81 86 86 87 92 92 92 92 92 92 92 92 92 92 92 92 92 | 25 581 17 2 2 3 3 3 3 5 5 6 5 6 6 6 7 7 151 8 8 8 2 2 8 8 8 7 7 7 9 1 1 1 1 1 1 1 1 1 1 1 1 1 1 1 1 | |
| atting: (3rd in A.L.) LAYER Ecker ede bibrunn bibrun | AVG | \$3.01 5.28 199 6 61 70 140 103 115 149 75 156 151 142 134 225 142 134 225 142 134 225 142 142 143 145 162 162 163 164 165 165 165 165 165 165 165 165 | 43 162 P7 1 AB 443 162 P7 1 AB 443 190 217 378 378 378 378 378 378 378 378 378 37 | R 611 255 244 44 47 47 47 47 47 47 47 47 47 47 47 4 | 0 13 | 0 5 5 TATI: TB 175 74 1 9 1 9 1 1 1 1 1 1 1 1 1 1 1 1 1 1 1 | \$\frac{1}{3}\$ \$\frac{28}{22}\$ \$\frac{2}{2}\$ \$\frac{1}{11}\$ \$\frac{1}{3}\$ | 68.2 1439.2 2 1439.2 3 1 1 1 1 1 1 1 1 1 1 1 1 1 1 1 1 1 1 | HR 100 3 3 3 3 5 5 5 9 9 10 10 10 10 10 10 12 10 10 10 12 10 10 10 10 10 10 10 10 10 10 10 10 10 | 24 900 RBI 455 22 21 22 25 25 25 25 25 25 25 25 25 25 25 25 | 23 844 88 88 62 21 30 0 0 17 7 88 84 84 82 24 84 85 16 62 22 24 88 86 86 86 86 86 86 86 86 86 86 86 86 | 2 2 233 | 25 581 S8 117 7 1 1 1 1 1 1 1 1 1 1 1 1 1 1 1 1 | 6 |
| arting: (3rd in A.L.) LAYER ecker rede olbrunn coomer ordova octing white whi | No. | \$3.01 5.28 199 6 132 61 70 140 103 115 15 15 15 142 142 142 142 142 143 145 62 15 15 16 17 18 19 19 19 19 19 19 19 19 19 19 | 43 162 AB 443 190 217 218 253 378 253 378 265 247 247 27 247 27 27 248 66 61 177 7 7 66 61 117 7 7 7 69 20 20 21 31 31 32 42 43 43 43 43 66 66 66 66 | R 611 255 244 44 8 6 1 1 5 5 2 2 4 4 4 8 6 1 1 5 5 2 2 4 4 4 4 6 6 1 1 5 5 2 2 4 4 6 6 1 1 5 5 2 2 4 2 4 2 2 4 2 4 2 4 2 4 2 4 2 4 | 0 13 | \$\frac{1}{5}\$ TATI: \[\begin{array}{cccccccccccccccccccccccccccccccccccc | \$\frac{8}{31}\$ \[\begin{array}{cccccccccccccccccccccccccccccccccccc | 68.2 1439.2 1439.2 1439.2 1439.2 1439.2 1439.2 144.1 14.1 14.1 14.1 14.1 14.1 14.1 1 | HR 100 3 3 3 5 5 5 5 5 5 5 5 5 5 5 5 5 5 5 5 | 24 900 RBI 45. See 1. S | 23 844 86 62 21 30 0 18 8 8 2 20 17 76 18 18 2 2 24 4 45 16 17 20 17 20 17 20 17 20 17 20 17 20 17 20 20 17 20 20 20 20 20 20 20 20 20 20 20 20 20 | 2 2 2 3 3 5 0 1 3 0 0 1 1 2 1 1 1 2 1 2 2 0 0 1 1 1 2 1 2 | 25 581 S8 S8 17 7 1 1 1 1 1 1 1 1 1 1 1 1 1 1 1 1 1 | G |

| Company | MARCA M. C. 18 | | | 199 | 8 TW | INS S | LAIL | 5 I I C: | • | | | | | |
|--|--|--|---|--|--|--|--|--|--|--|---|--|--|---------------------------------------|
| Company | Section 1966 1967 | Batting: (9th in A.L.) | | | | | | | | | | | | |
| Indicate | refress 22 13 38 27 11 15 29 2 10 62 51 13 3 10 13 13 13 13 13 13 13 | PLAYER | AVG | G | AB | R H | TB | 2B | 3B HR | RBI | BB | SO | SB | GD |
| Indicate | refress 22 13 38 27 11 15 29 2 10 62 51 13 3 10 13 13 13 13 13 13 13 | Coomer | .276 | 137 | 529 | 54 146 | 215 | 22 | 1 15 | 72 | 18 | 72 | 2 | 2 |
| Simple | Section Sect | | 253 | | 138 | 52 111 | | | | 69 | 50 | 103 | 3 | 1 |
| menters. 202 110 198 32 40 55 8 1 2 15 15 44 2 | Proceedings | | 2/0 | | | | | | | | 36 | | | |
| Institute | Institute | | | 110 | 100 | 22 40 | | | | | | | | |
| Application 778 152 55 91 155 566 38 9 71 77 88 54 18 | Section | locking | | 110 | | | | <u>p</u> | | | | | | |
| Application 778 152 55 91 155 566 38 9 71 77 88 54 18 | Section | | | <u>6</u> | | . 0 4 | | <u>.</u> | | | | | | |
| Application 778 152 55 91 155 566 38 9 71 77 88 54 18 | Section | | | 11 | 29 | | 7 | 0 | | 2 | 2 | | 0 | |
| Application 778 152 55 91 155 566 38 9 71 77 88 54 18 | Section | _atham | .160 | 34 | 94 | 14 15 | 19 | 1 | 0 1 | 5 | 13 | 36 | 4 | |
| Marcel 98 63 784 725 79 8 72 0 5 33 17 72 18 18 18 18 18 18 18 1 | Record 288 63 294 22 59 88 12 0 5 33 17 29 1 1 1 1 1 1 1 1 1 | awton | | 152 | 557 | 91 155 | 266 | 36 | 6 21 | 77 | 86 | | 16 | 1 1 |
| Marcel 28 63 78 72 59 8 12 0 5 33 17 29 1 1 1 1 1 1 1 1 1 | Record 288 63 294 22 59 88 12 0 5 33 17 29 1 1 1 1 1 1 1 1 1 | | 260 | | 5/13 | 56 1/11 | | 26 | | | 2/ | | | ·····i |
| | Interheuricary | | | 143 | 204 | 20 141 | 200 | 20 | | | | 20 | | |
| Meleter | Selection | viercea | | 03 | 204 | | 00 | | | | | 29 | | |
| Name | Income | dientkiewicz | .200 | 8 | 25 | 15 | <u>.</u> 6 | | | | | | | 1 |
| Cichie | teben | Molitor | | 126 | 502 | 75 141 | | 29 | | 69 | 45 | | 9 | 1 |
| Cheba | teben | √ixon | .297 | 110 | 448 | 71 133 | 154 | 6 | 6 1 | 20 | 44 | 56 | 37 | 1 |
| Prograph 300 7 10 1 3 3 0 0 0 1 2 0 0 0 1 2 0 0 0 0 1 2 0 0 0 0 0 0 0 0 0 | Internation |)chna | 257 | 94 | 249 | 35 64 | 88 | | 2 2 | 25 | 10 | 35 | 6 | |
| Procession 300 | Internation | | 277 | | 278 | A7 77 | | | ····ñ······ñ | 76 | | 72 | ······j | |
| Shape | Image | 71 (IZ | | | | 74 | | | | | | | | |
| Statements | Labovach 10 | | | | | | | | | | ···· | | | |
| Sembach 2/2 124 42 45 102 173 25 2 14 5 38 80 10 10 10 10 10 10 1 | Interlace | | | 19 | | | Ib | | | <u>5</u> | | 10 | | |
| Interest | Section 198 55 162 11 32 50 7 3 18 11 30 0 10 STATES 266 162 564 734 1693 2183 228 32 115 891 506 915 112 STATES W | Stahoviak | .105 | 9 | 19 | 1 2 | | | 0 1 | 1 | | 7 | | |
| Selection 198 55 162 11 32 50 7 3 8 11 30 10 10 10 10 10 10 | Selection 198 55 162 1 32 50 7 3 18 11 30 0 10 WARS 286 162 564 724 469 2183 228 32 115 881 506 19 112 WARS 286 162 564 724 469 2183 228 32 115 881 506 19 112 WARS 286 162 564 724 469 2183 228 32 115 881 506 19 112 WARS W | Steinbach | .242 | 124 | 422 | 45 102 | 173 | 25 | 2 14 | 54 | 38 | 89 | 0 | 1 |
| Total | TRIAS 266 162 9641 724 1499 2183 285 32 115 681 506 915 112 | /alentin | | | 162 | 11 32 | 50 | 7 | | 18 | 11 | 30 | 0 | |
| Total | TRIAS 266 162 9641 724 1499 2183 285 32 115 681 506 915 112 | | | 1/13 | | 9/1 167 | 250 | | | | | | | 1 |
| Piching: (8th in ALL) PLEYER W L ERA C SS C6 SHO SV IP H R ER HR BB (applier) 1 | | | | | | | | | | | 4/ | | | |
| PLACE W ERA C CS CS SHO SV IP H R ER HR BS | LINER | UTALS | .266 | 162 | 5641 / | 34 1499 | 2193 | 285 | 32 115 | 691 | 506 | 915 | 112 | 15 |
| PLAYER W EBA C SS CE SHO SV IP H R EB HR BB | LINER | Pitching: (8th in A.L.) | | | | | | | | | | | | |
| Aguiller | guillera | | w ı | ERA | G (| GS CG | SHO | SV | IP H | R | ER | HR | BB | S |
| Significant 0 | septist | | | 1 21 | 68 | 0 0 | | | | 35 | | | 15 | 5 |
| Carrasco | seriesco 4 2 4 38 53 0 0 0 1 61.2 75 30 30 4 1 11 auritation | guid | | | | | | | | | 35 | <u>6</u> | | |
| | Section | | | | | | | <u>U</u> | | | 17 | 5 | | 1 |
| | Section | Carrasco | 4 2 | 4.38 | 63 | 0 0 | 0 | 1 | 61.2 75 | 30 | 30 | | 31 | 4 |
| | Section | | 3 1 | 4.52 | 79 | 0 0 | 0 | 0 | 65.2 66 | 34 | 33 | 10 | 28 | 5 10 |
| Miller | whether 0 2 386 14 0 0 0 0 221 75 10 10 0 11 10 12 11 10 10 | | ······································ | | 33 | | | | | | | | | 10 |
| Morgan | | | | | | | | y | 22 1 25 | | | | | |
| Morgan | | anner | | | 14 | | ñ | ÿ | , <u>43.1 </u> | īň | | | | 2 10 |
| Namity | aulty | | | | | | 0 | | | | | | | |
| Namity | aulty | Morgan | 4 2 | 3.49 | 18 | 17 0 | 0 | 0 | | 41 | 38 | | 24 | 5 |
| Radie | adde | | | | | | | | | | 13 | | | 1 |
| Ritchie | Section Continue | | | | | 35 | ······································ | | 213 2 | 100 | 102 | | | 14 |
| Modrigueze | pringinger | | | | | | ······ ' į····· | | | | | 43 | 43 | |
| Sampson 1 0 1.56 5 2 0 0 0 1.71 10 3 3 0 6 Sericini 7 4 6.48 28 9 0 0 0 75.5 95.5 54 10 29 Sericini 7 4 6.48 28 9 0 0 0 75.5 95.5 54 10 29 Sericini 7 4 6.48 28 9 0 0 0 75.5 95.5 54 10 29 Sericini 7 4 7 3 4 4.79 26 25 1 0 0 148.1 77.8 27 9 19 20 Combibley 6 5 5 36.3 77 1 0 0 1 96.2 90 41 33 16 41 TURLS 70 82 4.75 162 7 8 42 14412 1622 818 764 1800 457 TURLS 70 82 4.75 162 7 8 42 14412 1622 818 764 1800 457 TURLS 70 82 4.75 162 7 8 42 14412 1622 818 764 1800 457 TURLS 868 18 764 1800 | ampson 1 0 1.56 5 2 0 0 0 17.1 10 3 3 0 6 eratinin 7 4 6.48 28 9 0 0 0 75.0 95 58 54 10 29 windfell 3 3 3 5.66 52 0 0 0 0 2 66.1 67 27 27 10 18 evokubny 7 13 4.79 26 25 1 0 0 148.1 17.4 82 79 19 20 minbley 6 5 5.65 3 77 1 0 0 1 96.2 90 41 39 16 41 TILLS 70 8 4 1.75 162 7 8 42 14472 1622 818 764 180 457 TILLS 70 8 4 1.75 162 7 8 42 14472 1622 818 764 180 457 TILLS 8 14472 1622 818 764 180 457 TILLS 8 12 14472 1622 818 764 180 457 TILLS 8 12 14472 1622 818 764 180 457 TILLS 8 12 14472 1622 818 764 180 457 TILLS 8 12 14472 1622 818 764 180 457 TILLS 8 12 14472 1622 818 764 180 457 TILLS 8 12 14472 1622 818 764 180 457 TILLS 8 12 14472 1622 818 764 180 457 TILLS 8 12 14472 1622 818 764 180 457 TILLS 8 12 14472 1622 818 764 180 457 TILLS 8 12 14472 | | | | | | | | | | | 1 | | 2 |
| Sampson 1 0 1.56 5 2 0 0 0 1.71 10 3 3 0 6 Sericini 7 4 6.48 28 9 0 0 0 75.5 95.5 54 10 29 Sericini 7 4 6.48 28 9 0 0 0 75.5 95.5 54 10 29 Sericini 7 4 6.48 28 9 0 0 0 75.5 95.5 54 10 29 Sericini 7 4 7 3 4 4.79 26 25 1 0 0 148.1 77.8 27 9 19 20 Combibley 6 5 5 36.3 77 1 0 0 1 96.2 90 41 33 16 41 TURLS 70 82 4.75 162 7 8 42 14412 1622 818 764 1800 457 TURLS 70 82 4.75 162 7 8 42 14412 1622 818 764 1800 457 TURLS 70 82 4.75 162 7 8 42 14412 1622 818 764 1800 457 TURLS 868 18 764 1800 | ampson 1 0 1.56 5 2 0 0 0 17.1 10 3 3 0 6 eratinin 7 4 6.48 28 9 0 0 0 75.0 95 58 54 10 29 windfell 3 3 3 5.66 52 0 0 0 0 2 66.1 67 27 27 10 18 evokubny 7 13 4.79 26 25 1 0 0 148.1 17.4 82 79 19 20 minbley 6 5 5.65 3 77 1 0 0 1 96.2 90 41 39 16 41 TILLS 70 8 4 1.75 162 7 8 42 14472 1622 818 764 180 457 TILLS 70 8 4 1.75 162 7 8 42 14472 1622 818 764 180 457 TILLS 8 14472 1622 818 764 180 457 TILLS 8 12 14472 1622 818 764 180 457 TILLS 8 12 14472 1622 818 764 180 457 TILLS 8 12 14472 1622 818 764 180 457 TILLS 8 12 14472 1622 818 764 180 457 TILLS 8 12 14472 1622 818 764 180 457 TILLS 8 12 14472 1622 818 764 180 457 TILLS 8 12 14472 1622 818 764 180 457 TILLS 8 12 14472 1622 818 764 180 457 TILLS 8 12 14472 1622 818 764 180 457 TILLS 8 12 14472 | Rodriguez | 4 6 | 6.56 | 20 | 11 0 | 0 | 0 | 70.0 88 | 58 | 51 | 6 | 30 | 6 |
| Sergini | readmin 7 4 6.48 28 9 0 0 0 750 95 58 54 10 29 windel 3 3 3.66 52 0 0 0 2 661 67 27 27 10 18 windel 3 3 3.66 52 0 0 0 2 661 67 27 27 10 18 20 monbley 6 5 3.63 77 1 0 0 1481 174 82 79 19 20 combley 6 5 3.63 77 1 0 0 1 481 174 82 79 19 20 combley 6 5 3.63 77 1 0 0 1 96.2 90 41 39 16 41 10 MAIS 70 82 475 162 7 8 42 14472 1622 818 764 180 457 WINDERSTATISTICS | Sampson | 1 0 | 1.56 | 5 | 2 0 | 0 | 0 | 17.1 10 | 3 | | 0 | | 1 |
| Symodel 3 3 3 3 56 52 0 0 0 2 66.1 57 27 7 7 10 18 | windell 3 3 3 5.66 52 0 0 0 0 2 661. 67 27 27 10 18 windell 7 13 4.79 26 25 1 0 0 148.1 174 82 79 19 20 minbley 6 5 5.63 77 1 0 0 1 96.2 90 41 39 16 41 00 10 10 10 10 10 10 10 10 10 10 10 10 | Carafini | | | | 0 0 | | | | 59 | | 10 | 20 | 4 |
| Termisher 7 | Part | | | | | | | | | | | | 47 | |
| Trombley | Tombley 6 5 3.63 77 1 0 1 96.2 90 41 39 16 41 | | 3,3 | 3.66 | 52 | | | | | 27 | 27 | 10 | 18 | 4 |
| Trombley | Tombley 6 5 3.63 77 1 0 1 96.2 90 41 39 16 41 | ewksbury | | | 26 | | | 0 | | | 79 | | 20 | 6 |
| Digital | | romblev . | 6 5 | 3.63 | 77 | 1 0 | 0 | 1 | 96.2 90 | 41 | 39 | 16 | 41 | 8 |
| Part | Satting: (11th in A.L.) LAYER | | | | | - 7 | 9 | 42 1 | | | | | | 95 |
| Patting: (11th in AL) Patter AVG G AB R H TB ZB 3B HR RBI BB SO SB II | Name | UTALS | 70 32 | 4.73 | 102 | , | U | 42 1 | 447.2 1022 | 010 | 704 | 100 | 437 | 33 |
| Totals | OTALS 264 161 5495 686 1450 2110 285 30 105 643 500 978 118 Vitching: (9th in A.L.) LAYER W L ERA 6 CS CG SH0 SV IP H R ER HR BB guilera 3 1 1.27 1.7 0 0 0 6 21.1 10 3 3 2 2 arrasco 2 3 4.96 39 0 0 0 1 4.90 .37 .4 24 6 25 sawkins 10 14 6.66 33 33 1 0 0 174.1 .238 136 129 29 60 sawkins 10 14 6.66 33 33 1 0 0 174.1 .238 136 129 29 60 10 1 | Cummings Davidson Gates Guzman Jocking Hunter | .263 .136 .255 .226 | 16 12 110 131 | 38 22 306 420 | 1 10 3 3 40 78 47 95 | 13 3 104 116 | 0 0 13 12 | 0 1 0 0 | 9 3 38 26 | 3 | 7 4 | 2 2 | 2 |
| Pitching: (9th in A.L.) PLAYER W | Pitching: (9th in A.L.) LAYER W L ERA G GS CG SHO SV IP H R ER HR BB gullera 3 1 1.27 17 0 0 0 6 6 21.1 10 3 3 2 2 marasco 2 3 4.96 39 0 0 0 1 49.0 48 29 27 3 18. uardade 2 5 4.50 63 0 0 0 0 2 48.0 37 24 24 6 25. www.ns 10 14 6.66 33 33 1 0 0 74.1 238 136 29 9 60. mcoin 3 10 6.84 18 15 0 0 0 76.1 102 39 58 11 26. layes 6 1 4.33 49 20 2 1 0 171.0 179 32 83 24 67. luller 2 2 2.72 52 0 0 0 0 0 42 255 19 15 3 16. litton 7 1 4.49 34 34 5 2 0 006.2 190 111 103 28 63. rethins 1 7 6.54 29 12 0 0 0 86.2 117 69 63 14 43. adde 12 14 3.75 33 33 4 0 0 218.2 239 97 91 28 44. addissty 0 1 12.46 7 0 0 0 0 86.2 117 69 63 14 43. adde 12 14 3.75 33 33 4 0 0 218.2 239 97 91 28 44. addissty 0 1 12.66 7 0 0 0 0 8.2 15 12 12 7 4. addissty 0 1 12.66 7 0 0 0 0 8.2 15 12 12 7 4. addissty 0 0 1 12.66 7 0 0 0 0 8.2 15 12 12 7 4. and 10 8.53 5 1 0 0 0 2.2 13 4 4 0 0 0 yan 1 4 4.88 8 8 1 0 0 4.2 46 23 22 9 17 ampson 3 2 8.13 75 0 0 0 24 87.1 93 42 42 15 28 lettler 9 2 8 4.33 75 0 0 2 4 87.1 93 42 42 15 28 lettler 9 2 8 4.33 75 0 0 0 24 87.1 93 42 42 15 28 lettler 9 3 3.81 76 0 0 24 87.1 93 42 42 15 28 lettler 9 3 3.81 76 0 0 1 18.71 79 41 37 8 28 | Koskie "atham "awton Mientkiewicz Ortiz Vierzynski Steinbach Valentin | 255 289 310 991 259 229 000 273 284 248 | 135 95 117 14 118 118 10 9 | 384 322 342 22 406 327 20 22 338 | 47 103 52 98 54 93 42 106 1 2 58 105 34 75 1 0 3 6 35 96 | 146 148 160 2 144 108 0 8 | 17 24 21 0 18 21 0 2 16 | 2 9 0 11 0 0 0 7 3 2 0 0 0 0 4 4 1 5 | 35 44 58 3 54 32 0 3 42 | 22 26 17 40 0 57 43 5 1 | 90 54 72 63 72 13 42 51 12 4 54 39 | 11 10 3 4 0 26 1 0 0 | 1 1 |
| PLAYER W I ERA G GS CG SH0 SV IP H R ER HR BB squilera 3 1 1.27 17 0 0 0 0 6 211 10 3 3 3 2 2 2 3 4.96 39 0 0 0 0 149.0 48 29 27 3 18 3 3 3 2 2 3 3 4.96 39 0 0 0 0 1 49.0 48 29 27 3 18 3 3 3 3 3 3 3 3 3 3 3 3 3 3 3 3 3 | LAYER W L ERA G GS CG SHO SV IP H R ER HR BB guilera 3 1 1.27 17 0 0 0 0 6 2.11 10 3 3 3 2 2 3 4.96 39 0 0 0 1 44.0 48 29 27 3 18 usardado 2 5 4.50 63 0 0 0 2 48.0 37 24 24 6 25 4.50 63 0 0 0 0 1 74.1 238 136 129 29 60 incoln 3 10 14 6.66 33 33 1 0 0 174.1 238 136 129 29 60 incoln 3 10 6.84 18 15 0 0 0 75.1 102 59 58 11 26 18 18 18 15 0 0 0 75.1 102 59 58 11 26 18 18 18 18 18 18 18 18 18 18 18 18 18 | Koskie arham awton Mientkiewicz Jrtiz Jeirzynski Steinbach Valentin Walker | 255 289 310 991 259 200 000 273 284 248 279 | 135 95 117 14 118 118 10 9 101 78 143 | 384 322 342 22 406 327 20 22 338 218 531 | 47 103 52 98 54 93 42 106 1 2 58 105 34 75 1 0 3 6 35 96 22 54 62 148 | 146 148 160 2 144 108 0 8 132 83 211 | 17 24 21 0 18 21 0 2 16 12 37 | 2 9 0 11 0 0 0 7 3 2 0 0 0 0 4 4 1 5 4 6 | 35 44 58 3 54 32 0 3 42 28 46 | 22 26 17 40 0 57 43 5 1 38 22 52 | 90 54 72 63 72 13 42 51 12 4 54 39 83 | 11 10 3 4 0 26 1 0 0 2 0 | 1 1 1 |
| Sgullera 3 1 1 27 17 0 0 0 6 21.1 10 3 3 2 2 2 2 3 4.96 8 9 0 0 0 0 1 49.0 48 29 27 3 18 3 2 2 2 3 4.96 8 9 0 0 0 0 1 49.0 48 29 27 3 18 3 2 3 4.96 8 9 0 0 0 0 1 49.0 48 29 27 3 18 3 2 3 2 4 4 5 1 5 1 5 1 1 1 1 1 1 1 1 1 1 1 1 1 | guilera 3 1 1 27 17 0 0 0 6 21 1 10 3 3 2 2 2 arrasco 2 3 4.96 39 0 0 0 1 4.90 48 29 27 3 1.86 arrasco 2 5 4.50 63 9 0 0 0 0 1 4.90 48 29 27 3 1.86 arrasco 3 1 4.96 48 29 27 3 1.86 arrasco 3 1 4.96 48 29 27 3 1.86 arrasco 3 1 4.96 48 29 27 3 1.86 arrasco 3 1 4.96 48 29 27 3 1.86 arrasco 4 2 5 4.50 63 3 3 1 0 0 7 17.1 238 136 129 29 60 arrasco 4 2 1 1 1 1 1 1 1 1 1 1 1 1 1 1 1 1 1 1 | Koskie Alham Awton Klientkiewicz Ottz Yerynski Nelninach Alahetin Walker | 255 289 310 991 259 200 000 273 284 248 279 | 135 95 117 14 118 118 10 9 101 78 143 | 384 322 342 22 406 327 20 22 338 218 531 | 47 103 52 98 54 93 42 106 1 2 58 105 34 75 1 0 3 6 35 96 22 54 62 148 | 146 148 160 2 144 108 0 8 132 83 211 | 17 24 21 0 18 21 0 2 16 12 37 | 2 9 0 11 0 0 0 7 3 2 0 0 0 0 4 4 1 5 4 6 | 35 44 58 3 54 32 0 3 42 28 46 | 22 26 17 40 0 57 43 5 1 38 22 52 | 90 54 72 63 72 13 42 51 12 4 54 39 83 | 11 10 3 4 0 26 1 0 0 2 0 | 1 1 |
| Squillera 3 | gullera 3 1 1 27 17 0 0 0 6 21.1 10 3 3 2 2 2 arrasco 2 3 4.96 6 39 0 0 0 0 1 440 48 29 27 3 18 avardado 2 5 4.50 63 0 0 0 0 2 440 37 22 24 6 6 25 awkins 10 14 6.65 33 33 1 0 0 712.1 238 136 129 9 60 awkins 10 14 6.65 33 33 1 0 0 72.1 238 136 129 9 60 awkins 10 6.84 18 15 0 0 75.1 102 39 58 11 26 lays 6 1 4.33 49 20 2 1 0 71.0 179 32 83 24 67 litler 2 2 2.72 52 0 0 0 0 0 422 55 19 15 3 16 litlon 7 1 1 4.49 34 34 5 2 0 0 0 17.1 190 111 103 28 63 arkins 1 7 6.54 29 12 0 0 0 86.2 117, 69 63 14 43 adke 12 14 3.75 33 33 4 0 0 86.2 117, 69 63 14 43 adke 12 14 3.75 33 33 4 0 0 0 218.2 239 97 91 28 44 adlosty 0 1 12.46 7 0 0 0 0 86.2 15 12 12 7 4 and and says 0 1 12.56 7 0 0 0 0 52 15 12 12 7 4 and | koskie "ahham "awton dienthiewicz "Tritz "Tritz "Terzynski teinhach Jalentin Walker "OTALS Pitchings. (9th in A.L.) | 255 289 310 091 229 229 000 273 284 244 248 279 264 | 135 95 117 14 118 118 10 9 101 78 143 161 | 384 322 342 22 406 327 20 22 338 218 531 5495 6 | 47 103 52 98 54 93 42 106 1 2 58 105 34 75 1 0 3 6 35 96 22 54 62 148 86 1450 | 146 148 160 2 144 108 0 8 132 83 211 2110 | 17 24 21 0 18 21 0 2 16 12 37 285 | 2 9 0 11 0 0 0 7 3 2 0 0 0 0 4 4 1 5 4 6 30 105 | 35 44 58 3 54 32 0 3 42 28 46 643 | 22 26 17 40 0 57 43 5 1 38 22 52 500 | 90 54 72 63 72 13 42 51 12 4 54 39 83 978 | 11 10 3 4 0 26 1 0 0 0 18 | 1 1 1 15 |
| Carrasco 2 3 4,96 39 0 0 0 1 49,0 48 29 27 3 18 upuraded 2 5 4,50 63 0 0 0 2 48,0 37 24 24 6 25 lawkins 10 14 6,66 33 33 1 0 0 1741, 238 136 129 29 60 lincipal 3 10 6,84 18 15 0 0 0 1741, 238 136 129 29 60 lincipal 3 10 6,84 18 15 0 0 0 1761, 102 59 58 11 26 Mays 6 1 1 4,37 49 20 2 1 0 0 176,0 179 92 83 24 67 14 67 14 14 14 14 14 14 14 14 14 14 14 14 14 | arrasco 2 3 4,96 39 0 0 0 1 49,0 48 29 27 3 18 usuradado 2 5 4,50 63 0 0 0 2 48,0 37 24 24 6 25 awkins 10 14 6,66 33 33 1 0 0 174,1 228 136 129 29 60 incipol 3 10 5,84 18 15 0 0 0 7,61 102 59 58 11 26 awkins 6 1,3 3 3,4 1 0 0 174,1 228 136 129 29 60 awkins 6 1,3 4,3 4,9 20 2 1 0 0 17,0 179 32 83 24 67 awkins 7 1 1 4,4 9 24 34 5 2 0 0 0 17,0 179 32 83 24 67 awkins 7 1 1 4,4 9 34 34 5 2 0 0 0 17,0 179 32 83 24 67 awkins 7 1 1 4,4 9 34 34 5 2 0 0 0 1,0 17,0 179 32 83 24 67 awkins 1 7 6,5 4 29 12 0 0 0 86,2 117 89 63 14 43 awkins 1 7 6,5 4 29 12 0 0 0 86,2 117 89 63 14 43 awkins 1 7 6,5 4 29 12 0 0 0 86,2 117 89 63 14 43 awkins 1 7 6,5 4 29 12 0 0 0 8,2 117 89 63 14 43 awkins 1 2 14 3,7 5 33 33 4 0 0 21,5 239 39 91 28 44 awkins 1 2 14 3,7 5 33 33 4 0 0 21,5 239 39 91 28 44 awkins 1 2 14 3,7 5 33 35 4 0 0 21,5 239 39 91 28 44 awkins 1 0 1 12,46 7 0 0 0 0 8,2 15 12 12 7 4 awkins 1 0 1 15,5 5 1 0 0 0 4,2 6 6 6 1 5 3 awkins 1 0 0 1,5 5 5 0 0 0 0 1,2 17 13 12 3 7 awkins 1 1 0 8,5 3 5 1 0 0 0 0 1,2 17 13 12 3 7 awkins 1 1 0 8,5 3 5 1 0 0 0 0 1,2 17 13 12 3 7 awkins 1 1 0 4,8 7 8 8 1 0 0 0 40,2 46 23 22 9 17 awkins 1 1 4 4,8 7 8 8 1 0 0 0 40,2 46 23 22 9 17 awkins 1 1 3 4 4 0 0 0 0 7 1,0 107 65 64 17 34 awkins 1 1 3 4 4 3 0 0 0 1 1,0 107 65 64 17 34 awkins 1 1 3 4 3 3 3 3 5 0 0 0 24 87,1 93 44 42 15 28 awkins 1 2 8 lels 8 3 3,8 176 0 0 0 1 8,7 17 99 44 37 8 28 | koskie "auton "auton Menthiewicz Tritz Tritz Trierynski Steinbach Valentin Malker DrūtaLS Pitching: (9th in A.L.) PLAYER | 255 289 310 091 259 229 000 273 2284 248 279 264 | 135 95 117 14 118 118 10 9 101 78 143 161 | 384 322 242 406 327 20 22 2338 218 531 5495 6 | 47 103 52 98 54 93 42 106 1 2 58 105 34 75 1 0 3 6 32 54 62 148 86 1450 | 146 148 160 2 144 108 0 8 132 83 211 2110 | 17 24 21 0 18 21 0 2 16 12 37 285 | 2 9 0 11 0 0 0 7 3 2 0 0 0 0 4 4 1 5 4 6 30 105 | 35 44 58 3 54 32 0 3 42 28 46 643 | 22 26 17 40 0 57 43 5 1 1 38 22 52 500 | 90 54 72 63 72 13 42 51 12 4 54 39 83 978 | 11 10 3 4 0 26 1 0 0 2 2 1 1 1 8 | 1 1 1 15 |
| Guardado 2 5 4,50 63 0 0 0 2 48.0 37 24 24 6 25 Lincoln 3 10 6.84 18 15 0 0 0 76.1 102 59 58 11 26 Hers 6 11 4.37 49 20 2 1 0 17.1 102 59 58 11 26 Hiller 2 2.72 22 0 0 0 492 25 19 15 3 16 Hillier 2 2.72 22 0 0 0 492 55 19 15 3 16 Hillier 2 2.72 2 0 0 0 492 55 19 15 3 16 Hillier 2 2 2.72 2 0 0 0 20 11 10 | usardado 2 5 4,50 63 0 0 2 48,0 37 24 24 6 25 awakins 10 14 6,66 33 33 1 0 174,1 288 136 129 29 60 incoln 3 10 6,84 18 15 0 0 76,1 102 59 58 11 26 leavs 6 11 4,37 49 20 2 1 0 171,0 179 92 83 2.4 67 liller 2 2 2.72 32 0 0 0 43.2 55 19 15 3 16 lillon 7 1 4.49 34 34 5 2 0 0.0 11 103 2.8 63 adhe 12 14 3.75 33 33 4 0 0 | koskie "auton "auton Menthiewicz Tritz Tritz Trierynski Steinbach Valentin Malker DrūtaLS Pitching: (9th in A.L.) PLAYER | 255 289 310 091 259 229 000 273 2284 248 279 264 | 135 95 117 14 118 118 10 9 101 78 143 161 | 384 322 242 406 327 20 22 2338 218 531 5495 6 | 47 103 52 98 54 93 42 106 1 2 58 105 34 75 1 0 3 6 32 54 62 148 86 1450 | 146 148 160 2 144 108 0 8 132 83 211 2110 | 17 24 21 0 18 21 0 2 16 12 37 285 | 2 9 0 11 0 0 0 7 3 2 0 0 0 0 4 4 1 5 4 6 30 105 | 35 44 58 3 3 3 54 32 0 0 3 42 28 46 643 | 22 26 17 40 0 57 43 5 1 38 22 52 500 | 90 54 72 63 72 13 42 51 12 4 54 39 83 978 | 11 10 3 4 0 26 1 0 0 2 2 1 1 1 8 | 1 1 1 15 |
| Lincoln 3 10 6.84 18 15 0 0 0 76.1 102 59 58 11 26 26 26 26 26 26 26 | Incoln 3 | ioskie Lahham Lawton Lawton Litz Litz Litz Litz Litz Litz Litz Litz | 255 289 310 091 289 310 091 229 229 229 229 224 244 244 279 264 24 3 1 3 1 | 135 95 117 14 118 10 9 101 7 743 161 ERA 1.27 | 384 322 342 22 406 327 20 22 338 218 531 5495 6 | 47 103 52 98 54 93 42 106 1 2 58 105 34 75 1 0 3 6 35 96 22 54 62 148 86 1450 GS CG 0 0 | 146 148 160 2 144 108 0 8 132 211 2110 | 17 24 21 0 18 21 0 2 16 12 37 285 | 2 9 0 11 0 0 0 7 3 2 0 0 0 0 7 3 1 5 0 0 0 0 5 0 0 5 0 0 5 0 0 5 0 0 5 0 0 6 0 0 6 0 0 6 0 0 7 0 7 0 7 0 7 0 7 0 7 0 7 0 7 0 7 0 | 35 44 58 3 3 3 54 32 0 0 3 42 28 46 643 | 22 26 17 40 0 57 43 5 1 38 22 52 500 | 90 54 72 63 72 13 42 51 12 4 54 59 83 978 | 11 10 3 4 0 26 1 0 0 2 0 18 118 | 1 1 1 1 1 1 1 1 1 1 1 1 1 1 1 1 1 1 1 |
| Lincoln 3 10 6.84 18 15 0 0 0 76.1 102 59 58 11 26 26 26 26 26 26 26 | Incoln 3 | koskie "akton "akton kientkiewicz tritz vierzynski steinbach Jalentin Walker OTALS Pitching: (9th in A.L.) PLAYER guilera "arrasco | 255 289 310 091 259 259 200 200 273 284 279 276 4 W L 3 1 1 2 2 3 | 135 95 117 14 118 118 110 9 101 78 143 161 | 384 322 342 22 406 327 20 22 22 23 338 218 531 5495 6 | 47 103 52 98 54 93 42 106 1 2 58 105 34 75 1 0 3 3 6 35 96 22 54 62 148 86 1450 6S C6 0 0 0 0 | 146 148 160 2 144 108 0 8 132 83 211 2110 | 17 24 21 0 18 18 21 0 2 16 16 12 37 285 | 2 9 0 11 0 0 7 3 2 0 0 0 0 0 4 4 4 1 5 4 6 30 105 1P H 221,1 10 49,0 48 | 35 44 58 3 54 32 0 0 3 3 42 28 643 | 22 26 26 17 40 0 57 43 5 1 38 22 55 50 50 60 60 60 60 60 60 60 60 60 60 60 60 60 | 90 54 72 63 72 13 42 51 12 4 54 59 83 978 | 11 10 3 4 4 0 26 1 0 0 2 0 1 18 118 | 1 1 1 1 1 1 1 1 1 1 1 1 1 1 1 1 1 1 1 |
| Mass 6 11 4,37 49 20 2 1 0 171,0 179 92 83 24 67 Miller 2 2 2.72 32 0 0 0 9.92 55 1.9 1.5 3 1.6 Millon 7 1 A.49 34 34 5 2 0 206,1 190 111 103 28 63 Perkins 1 7 6.54 29 12 0 0 0 1.6 68 11 7 69 63 14 43 Redice 12 14 3.75 33 33 4 0 0 218.2 239 97 91 28 44 Realin 0 1 12.46 7 0 0 0 8.2 15 12 12 7 4 Redina 1 0 8.53 | lays 6 11 4.37 49 20 2 1 0 171.0 179 92 83 24 67. tiller 2 2 2.72 52 0 0 0 0 49.2 55 19 15 3 16. tillin 7 11 4.49 34 34 5 2 0 0.0 86.2 197 69 63 14 43. adde 17 14 5.75 33 33 4 0 0 0 218.2 239 97 91 28 44. addesty 0 1 12.46 7 0 0 0 0 8.2 15 12 12 12 12 2 2 3 3 3 3 4 0 0 0 218.2 239 97 91 28 44. addesty 0 1 12.46 7 0 0 0 0 8.2 15 12 12 12 7 4 3 3 13 3 4 1 1 1 1 1 1 1 1 1 1 1 1 1 | ioskie Lahham Lawton La | 255 289 310 091 259 259 200 200 273 284 279 276 4 W L 3 1 1 2 2 3 | 135 95 117 14 118 10 9 101 78 143 161 ERA 1.27 4.96 4.50 | 384 342 342 22 406 327 20 22 338 218 531 5495 6 6 17 39 63 | 47 103 52 98 54 93 42 106 11 2 2 58 105 34 75 1 0 0 3 6 54 62 148 86 1450 86 C6 0 0 0 0 0 0 0 0 0 0 0 0 0 0 0 0 0 0 | 146 148 160 2 144 1008 8 132 211 2110 SHO 0 0 | 17 24 21 0 18 21 22 20 22 16 12 37 285 | 2 9 9 0 11 0 0 0 0 0 0 7 3 2 0 0 0 0 0 4 4 4 4 6 6 30 105 UP H 21.1 10 49.0 48.0 37 | 35 44 58 3 3 54 32 0 0 3 3 42 28 46 643 | 22 26 26 17 40 0 57 43 5 1 38 22 55 50 50 60 60 60 60 60 60 60 60 60 60 60 60 60 | 90 54 72 63 72 13 42 51 12 4 54 59 83 978 | 11 10 3 4 4 0 26 1 0 0 2 0 1 18 118 | 1 1 1 1 1 1 1 1 1 1 1 1 1 1 1 1 1 1 1 |
| Mass 6 11 4,37 49 20 2 1 0 171,0 179 92 83 24 67 Miller 2 2 2.7 52 0 0 0 19-2 55 19 15 3 16 Millon 7 11 A49 34 34 5 2 0 206,1 190 111 103 28 63 Perkins 1 7 554 29 12 0 0 0 11,10 69 63 14 43 Redde 12 14 275 33 33 4 0 0 218,2 239 97 91 28 44 Redinal 0 1 12,46 7 0 0 0 8,22 15 12 12 27 4 Redinal 1 0 8,53 5 1 0 0 </td <td>lays 6 11 4.37 49 20 2 1 0 171.0 179 92 83 24 67. tiller 2 2 2.72 52 0 0 0 0 49.2 55 19 15 3 16. tillin 7 11 4.49 34 34 5 2 0 0.0 86.2 197 69 63 14 43. adde 17 14 5.75 33 33 4 0 0 0 218.2 239 97 91 28 44. addesty 0 1 12.46 7 0 0 0 0 8.2 15 12 12 12 12 2 2 3 3 3 3 4 0 0 0 218.2 239 97 91 28 44. addesty 0 1 12.46 7 0 0 0 0 8.2 15 12 12 12 7 4 3 3 13 3 4 1 1 1 1 1 1 1 1 1 1 1 1 1</td> <td>koskie Latham Lavton Mientlikewicz Uriz Vierzynski Steinbach Valentin Valentin Vallentin Valler OTALS Pitching: (9th in A.L.) PLAYER Aguilera Jarrasco Juardado Juardado</td> <td>255 289 310 091 259 259 200 200 273 284 279 276 4 W L 3 1 1 2 2 3</td> <td>135 95 117 14 118 118 10 9 101 78 143 161 ERA 1.27 4.96 4.50 6.66</td> <td>384 322 342 22 406 327 20 20 22 338 218 5495 6</td> <td>47 103 552 98 42 106 11 10 10 10 10 10 10 10 10 10 10 10 10</td> <td>146 148 160 2 144 1008 8 132 211 2110 SHO 0 0</td> <td>17 24 21 0 18 21 22 20 22 16 12 37 285</td> <td>2 5 0 11 0 0 7 3 2 2 0 0 0 0 4 4 1 5 4 6 30 105 1P H 21.1 10 49.0 48 48.0 37 74.1 238</td> <td>35 44 45 58 3 54 32 0 0 3 42 28 46 643</td> <td>22 26 17 40 0 57 43 5 1 1 38 22 52 500 ER 3 27 24 129</td> <td>90 54 72 63 72 13 42 51 12 4 54 59 83 978</td> <td>11 10 3 4 0 26 1 0 0 0 1 8 118 118</td> <td>1 1 1 1 1 1 1 1 1 1 1 1 1 1 1 1 1 1 1</td> | lays 6 11 4.37 49 20 2 1 0 171.0 179 92 83 24 67. tiller 2 2 2.72 52 0 0 0 0 49.2 55 19 15 3 16. tillin 7 11 4.49 34 34 5 2 0 0.0 86.2 197 69 63 14 43. adde 17 14 5.75 33 33 4 0 0 0 218.2 239 97 91 28 44. addesty 0 1 12.46 7 0 0 0 0 8.2 15 12 12 12 12 2 2 3 3 3 3 4 0 0 0 218.2 239 97 91 28 44. addesty 0 1 12.46 7 0 0 0 0 8.2 15 12 12 12 7 4 3 3 13 3 4 1 1 1 1 1 1 1 1 1 1 1 1 1 | koskie Latham Lavton Mientlikewicz Uriz Vierzynski Steinbach Valentin Valentin Vallentin Valler OTALS Pitching: (9th in A.L.) PLAYER Aguilera Jarrasco Juardado Juardado | 255 289 310 091 259 259 200 200 273 284 279 276 4 W L 3 1 1 2 2 3 | 135 95 117 14 118 118 10 9 101 78 143 161 ERA 1.27 4.96 4.50 6.66 | 384 322 342 22 406 327 20 20 22 338 218 5495 6 | 47 103 552 98 42 106 11 10 10 10 10 10 10 10 10 10 10 10 10 | 146 148 160 2 144 1008 8 132 211 2110 SHO 0 0 | 17 24 21 0 18 21 22 20 22 16 12 37 285 | 2 5 0 11 0 0 7 3 2 2 0 0 0 0 4 4 1 5 4 6 30 105 1P H 21.1 10 49.0 48 48.0 37 74.1 238 | 35 44 45 58 3 54 32 0 0 3 42 28 46 643 | 22 26 17 40 0 57 43 5 1 1 38 22 52 500 ER 3 27 24 129 | 90 54 72 63 72 13 42 51 12 4 54 59 83 978 | 11 10 3 4 0 26 1 0 0 0 1 8 118 118 | 1 1 1 1 1 1 1 1 1 1 1 1 1 1 1 1 1 1 1 |
| Milton 7 11 4,49 34 34 5 2 0 206.1 190 111 103 28 63 erekins 1 7 6.54 29 12 0 0 0 66.2 117 69 63 14 43 and adae 12 14 3.75 33 33 4 0 0 218.2 239 97 91 28 44 and adae 12 14 3.75 33 33 4 0 0 218.2 239 97 91 28 44 and adae 1 1 0 1 1.57 5 1 0 0 0 4.2 6 6 6 1 12 7 4 and adae 1 1 0 8.53 5 1 0 0 0 12.2 15 12 12 12 7 4 and and 1 0 8.53 5 1 0 0 0 12.2 17 13 12 3 7 and adae 1 1 0 8.53 5 1 0 0 0 12.2 17 13 12 3 7 and adae 1 1 0 8.53 5 1 0 0 0 12.2 17 13 12 3 7 and adae 1 1 0 8.53 5 1 0 0 0 0 12.2 17 13 12 3 7 and adae 1 1 0 0 1 1 1 1 1 1 1 1 1 1 1 1 1 1 1 | witten 7 1 4,49 34 34 5 2 0 206 190 111 103 28 63 erkins 1 7 554 29 12 0 0 86.2 117 69 63 14 43 adke 12 14 3.75 33 33 4 0 0 218.2 239 97 91 28 44 adiosky 0 1 12.6 7 0 0 0 2.2 15 12.2 7 4 ath 0 1 12.57 5 1 0 0 0 2.2 6 6 6 1 5 5 edinan 1 0 8.53 5 1 0 0 1.2 13 12 3 7 owner 0 0 3.2 1.1 3 4 4 0 0 </td <td>koskie Latham Lavton Mientlikewicz Uriz Vierzynski Steinbach Valentin Valentin Vallentin Valler OTALS Pitching: (9th in A.L.) PLAYER Aguilera Jarrasco Juardado Juardado</td> <td>255 289 310 091 259 259 200 200 273 284 279 276 4 W L 3 1 1 2 2 3</td> <td>135 95 117, 14 118 118 10 9 101 78 143 161 ERA 1,27 4,96 4,50 6,66 6,84</td> <td>384 322 322 22 406 327 20 22 338 218 5495 6</td> <td>47 103 47 103 55 29 88 105 29 81 105 11 105</td> <td>146 148 160 2 144 1008 8 132 211 2110 SHO 0 0</td> <td>17 24 21 0 18 21 0 18 21 0 22 16 16 12 37 285</td> <td>2 9 9 0 11 0 0 0 0 0 0 0 0 0 0 0 0 0 0 0</td> <td>35 44 58 3 54 32 32 0 3 3 42 28 46 643 R R 3 29 24</td> <td>22 26 17 40 0 57 43 5 1 1 38 22 52 500 ER 3 27 24 129 5 5 7</td> <td>90 54 72 63 72 13 42 51 12 4 54 39 83 978 HR 2 2 3</td> <td>11 10 3 4 0 26 1 1 0 0 2 2 0 18 118 118 BB 2 18 25 6 6 26</td> <td>1 1 1 1 1 1 1 1 1 1 1 1 1 1 1 1 1 1 1</td> | koskie Latham Lavton Mientlikewicz Uriz Vierzynski Steinbach Valentin Valentin Vallentin Valler OTALS Pitching: (9th in A.L.) PLAYER Aguilera Jarrasco Juardado Juardado | 255 289 310 091 259 259 200 200 273 284 279 276 4 W L 3 1 1 2 2 3 | 135 95 117, 14 118 118 10 9 101 78 143 161 ERA 1,27 4,96 4,50 6,66 6,84 | 384 322 322 22 406 327 20 22 338 218 5495 6 | 47 103 47 103 55 29 88 105 29 81 105 11 105 | 146 148 160 2 144 1008 8 132 211 2110 SHO 0 0 | 17 24 21 0 18 21 0 18 21 0 22 16 16 12 37 285 | 2 9 9 0 11 0 0 0 0 0 0 0 0 0 0 0 0 0 0 0 | 35 44 58 3 54 32 32 0 3 3 42 28 46 643 R R 3 29 24 | 22 26 17 40 0 57 43 5 1 1 38 22 52 500 ER 3 27 24 129 5 5 7 | 90 54 72 63 72 13 42 51 12 4 54 39 83 978 HR 2 2 3 | 11 10 3 4 0 26 1 1 0 0 2 2 0 18 118 118 BB 2 18 25 6 6 26 | 1 1 1 1 1 1 1 1 1 1 1 1 1 1 1 1 1 1 1 |
| Milton 7 11 4,49 34 34 5 2 0 206.1 190 111 103 28 63 erekins 1 7 6.54 29 12 0 0 0 66.2 117 69 63 14 43 and adae 12 14 3.75 33 33 4 0 0 218.2 239 97 91 28 44 and adae 12 14 3.75 33 33 4 0 0 218.2 239 97 91 28 44 and adae 1 1 0 1 1.57 5 1 0 0 0 4.2 6 6 6 1 12 7 4 and adae 1 1 0 8.53 5 1 0 0 0 12.2 15 12 12 12 7 4 and and 1 0 8.53 5 1 0 0 0 12.2 17 13 12 3 7 and adae 1 1 0 8.53 5 1 0 0 0 12.2 17 13 12 3 7 and adae 1 1 0 8.53 5 1 0 0 0 12.2 17 13 12 3 7 and adae 1 1 0 8.53 5 1 0 0 0 0 12.2 17 13 12 3 7 and adae 1 1 0 0 1 1 1 1 1 1 1 1 1 1 1 1 1 1 1 | witten 7 1 4,49 34 34 5 2 0 206 190 111 103 28 63 erkins 1 7 554 29 12 0 0 86.2 117 69 63 14 43 adke 12 14 3.75 33 33 4 0 0 218.2 239 97 91 28 44 adiosky 0 1 12.6 7 0 0 0 2.2 15 12.2 7 4 ath 0 1 12.57 5 1 0 0 0 2.2 6 6 6 1 5 5 edinan 1 0 8.53 5 1 0 0 1.2 13 12 3 7 owner 0 0 3.2 1.1 3 4 4 0 0 </td <td>ioskie Latham Lawton Mientkiewicz Priz Priz Priz Priz Priz Priz Priz Pri</td> <td>225, 289, 310, 299, 289, 289, 289, 299, 200, 273, 224, 248, 279, 264, 3 1, 2 3, 3 1, 2 2, 3 1, 2 2, 5 10, 14, 3 10, 100, 289, 289, 289, 289, 289, 289, 289, 289</td> <td>135 95 117, 14 118 118 10 9 101 78 143 161 ERA 1,27 4,96 4,50 6,66 6,84</td> <td>384 322 322 22 406 327 20 22 338 218 5495 6</td> <td>47 103 47 103 55 29 88 105 29 81 105 11 105</td> <td>146 148 160 2 144 1008 8 132 211 2110 SHO 0 0</td> <td>17 24 21 0 18 21 0 18 21 0 22 16 16 12 37 285</td> <td>2 9 9 0 11 0 0 0 0 0 0 0 0 0 0 0 0 0 0 0</td> <td>35 44 58 3 54 32 32 0 3 3 42 28 46 643 R R 3 29 24</td> <td>22 26 17 40 0 57 43 5 1 1 38 22 52 500 ER 3 27 24 129 5 5 7</td> <td>90 54 72 63 72 13 42 51 12 4 54 39 83 978 HR 2 2 3</td> <td>11 10 3 4 0 26 1 1 0 0 2 2 0 18 118 118 BB 2 18 25 6 6 26</td> <td>1 1 1 1 1 1 1 1 1 1 1 1 1 1 1 1 1 1 1</td> | ioskie Latham Lawton Mientkiewicz Priz Priz Priz Priz Priz Priz Priz Pri | 225, 289, 310, 299, 289, 289, 289, 299, 200, 273, 224, 248, 279, 264, 3 1, 2 3, 3 1, 2 2, 3 1, 2 2, 5 10, 14, 3 10, 100, 289, 289, 289, 289, 289, 289, 289, 289 | 135 95 117, 14 118 118 10 9 101 78 143 161 ERA 1,27 4,96 4,50 6,66 6,84 | 384 322 322 22 406 327 20 22 338 218 5495 6 | 47 103 47 103 55 29 88 105 29 81 105 11 105 | 146 148 160 2 144 1008 8 132 211 2110 SHO 0 0 | 17 24 21 0 18 21 0 18 21 0 22 16 16 12 37 285 | 2 9 9 0 11 0 0 0 0 0 0 0 0 0 0 0 0 0 0 0 | 35 44 58 3 54 32 32 0 3 3 42 28 46 643 R R 3 29 24 | 22 26 17 40 0 57 43 5 1 1 38 22 52 500 ER 3 27 24 129 5 5 7 | 90 54 72 63 72 13 42 51 12 4 54 39 83 978 HR 2 2 3 | 11 10 3 4 0 26 1 1 0 0 2 2 0 18 118 118 BB 2 18 25 6 6 26 | 1 1 1 1 1 1 1 1 1 1 1 1 1 1 1 1 1 1 1 |
| Perkins 1 7 6.54 29 12 0 0 0 86.2 117 69 63 14 43 Radice 12 14 3.75 33 33 4 0 0 218.2 239 97 91 28 44 Radice 12 14 3.75 33 33 4 0 0 0 218.2 239 97 91 28 44 Radice 14 3.75 12 12 7 4 8 8 8 1 0 0 0 1 1.57 13 12 12 7 4 9 8 8 1 1 0 1 1 1 1 1 1 1 1 1 1 1 1 1 1 1 | erkins 1 7 6.54 29 12 0 0 0 86.2 117 69 63 14 43 adde 12 14 375 33 33 4 0 0 218 2 239 97 91 28 44 adiosky 0 1 12.46 7 0 0 0 0 82 15 12 12 7 4 ath 0 1 11.57 5 1 0 0 0 4.2 6 6 6 1 5 edman 1 0 8.53 5 1 0 0 0 12.2 17 13 12 3 7 comero 0 0 3.72 5 0 0 0 0 0.22 17 13 12 3 7 comero 0 0 3.72 5 0 0 0 0 0 9.2 13 4 4 0 0 0 1990 1 1 4 4.87 8 8 1 0 0 0 9.2 13 4 4 0 0 0 0 12.2 17 3 12 3 7 comero 0 0 0 3.72 5 0 0 0 0 0 9.2 13 4 4 0 0 0 0 0 0 0 0 0 0 0 0 0 0 0 0 0 | ioskie Lahham Lawton Mientkiewicz Thriz Vietrymski Steinbach Jalentin Walker TOTALS Pitching: (9th in A.L.) PLAYER Aguilera Jarrasco Juardado Juardado Juardado Juardado Juardado Juardado Juardado Juardado Juardado | 225 289 310 091 229 229 000 273 224 248 2275 264 W L 3 L 2 3 2 5 10 14 3 10 6 11 | 135 95 117 14 118 118 10 9 101 78 143 161 ERA 1,27 4,96 4,50 6,66 6,84 4,37 | 384 384 322 342 22 24 406 327 20 22 22 23 338 531 5495 6 17 17 39 63 33 18 | 47, 103, 552, 98, 84, 105, 105, 105, 105, 105, 105, 105, 105 | 146 148 160 2 144 108 8 0 8 132 211 2110 SH0 0 0 | 17 24 0 18 18 21 0 2 1 0 2 16 12 37 285 SV 6 1 2 0 0 0 0 | 2 9 0 11 0 0 0 0 0 7 3 2 0 0 0 0 0 0 0 0 0 0 0 0 0 0 0 0 0 0 | 35 44 58 3 54 3 3 0 0 3 3 42 28 46 643 R 3 3 29 24 136 59 92 | 22 26 17 40 0 57 43 5 1 1 38 22 52 500 ER 3 27 24 129 5 5 7 | 90 54 72 63 72 13 42 51 12 4 54 54 59 83 978 HR 2 2 29 11 | 11 10 3 4 0 26 1 0 0 0 18 18 118 BB 2 2 6 6 6 6 6 6 | 1 1 1 1 1 1 1 1 1 1 1 1 1 1 1 1 1 1 1 |
| Radiosky 0 1 12.46 7 0 0 0 0 8.2 15 12 12 7 4 Rath 0 1 12.57 5 1 0 0 0 0 4.2 6 6 6 1 5 Redman 1 0 8.53 5 1 0 0 0 0 12.2 17 13 12 3 7 Romero 0 0 3.72 5 0 0 0 0 0 9.2 13 4 4 0 0 0 Ryyan 1 4 4.87 8 8 1 0 0 4.02 46 23 22 9 17 Sampson 3 2 8.11 30 4 0 0 0 71.0 107 65 64 17 34 Irombiley 2 8 4.33 75 0 0 0 24 871 33 42 42 15 28 Wells 8 3 3.81 76 0 0 1 87.1 79 41 37 8 28 | adlosky 0 1 12.46 7 0 0 0 0 8.2 15 12 12 7 4 ath 0 1 11.57 5 1 0 0 0 0 4.2 6 6 6 6 1 5 ediman 1 0 8.53 5 1 0 0 0 12.2 17 13 12 3 7 omero 0 0 3.72 5 0 0 0 0 9.2 13 4 4 0 0 0 9.29 13 4 4 0 0 0 0 0 0 0 0 0 0 0 0 0 0 0 0 0 | ioskie Latham Lawton Mientkiewicz Priz Perzynski Steinbach Steinba | 225, 289, 310, 289, 310, 269, 279, 264, 244, 279, 264, 279, 264, 279, 264, 279, 264, 279, 264, 279, 264, 279, 264, 279, 264, 279, 279, 279, 279, 279, 279, 279, 279 | 135 95 117 14 118 118 10 9 101 78 143 161 ERA 1.27 4.96 4.50 6.66 6.84 4.37 2.72 | 384 384 322 342 22 24 406 327 20 22 22 25 338 338 531 5495 61 17 39 63 33 18 49 49 55 55 | 47 103 103 105 105 105 105 105 105 105 105 105 105 | 146 148 160 2 144 108 8 0 8 132 211 2110 SH0 0 0 | 17 24 21 0 18 21 0 18 21 0 2 16 12 22 25 46 12 285 SV 6 0 0 0 0 0 | 2 9 0 11 0 0 0 0 0 7 3 2 2 0 0 0 0 0 0 0 0 0 0 0 0 0 0 0 0 0 | 35 44 58 3 54 32 0 3 3 42 28 46 643 R 8 3 29 29 29 29 29 29 29 136 59 59 59 59 59 59 59 59 59 59 59 59 59 | 22 26 17 40 0 57 43 5 1 1 38 22 50 50 ER 3 27 24 129 58 83 81 15 | 90 54 72 63 72 13 42 51 12 4 39 83 978 HR 2 2 29 11 | 11 10 3 4 0 26 1 0 0 2 2 0 18 118 118 2 18 2 18 2 6 6 6 6 6 6 6 6 6 6 6 6 6 6 6 6 6 6 | 1 1 1 1 1 1 1 1 1 1 1 1 1 1 1 1 1 1 1 |
| Radiosky 0 1 12.46 7 0 0 0 0 8.2 15 12 12 7 4 Rath 0 1 12.57 5 1 0 0 0 0 4.2 6 6 6 1 5 Redman 1 0 8.53 5 1 0 0 0 0 12.2 17 13 12 3 7 Romero 0 0 3.72 5 0 0 0 0 0 9.2 13 4 4 0 0 0 Ryyan 1 4 4.87 8 8 1 0 0 4.02 46 23 22 9 17 Sampson 3 2 8.11 30 4 0 0 0 71.0 107 65 64 17 34 Irombiley 2 8 4.33 75 0 0 0 24 871 33 42 42 15 28 Wells 8 3 3.81 76 0 0 1 87.1 79 41 37 8 28 | adlosky 0 1 12.46 7 0 0 0 0 8.2 15 12 12 7 4 ath 0 1 11.57 5 1 0 0 0 0 4.2 6 6 6 6 1 5 ediman 1 0 8.53 5 1 0 0 0 12.2 17 13 12 3 7 omero 0 0 3.72 5 0 0 0 0 9.2 13 4 4 0 0 0 9.29 13 4 4 0 0 0 0 0 0 0 0 0 0 0 0 0 0 0 0 0 | ioskie Lahham Lawton Mientkiewicz Thiti Vierzynski Steinbach Jalentin Walker OTALS Pitching: (9th in A.L.) PLAYER Squilera Jarrasco Jaurasco Javardado Jawkins Jamcoln Jawkins Jarrasco Jarra | 255 289 310 091 293 229 000 273 224 248 227 264 W L 3 L 2 3 2 5 10 14 3 10 6 11 2 2 7 | 135 95 117 14 118 118 118 10 9 101 78 143 161 ERA 1.27 4.96 6.66 4.50 6.68 4.37 2.72 4.49 | 384 384 322 342 22 24 406 327 20 22 21 338 21 531 5495 6 17 39 63 33 33 49 49 49 52 34 | 47 103 52 98 54 93 42 106 65 105 105 105 105 105 105 105 105 105 10 | 146 | 17 24 21 0 0 18 21 0 0 2 16 12 285 SV 6 1 2 0 0 0 0 0 0 | 2 9 0 11 0 0 0 0 0 0 0 7 3 2 2 0 0 0 0 0 0 4 4 4 4 4 6 5 0 10 5 4 6 6 10 10 10 10 10 10 10 10 10 10 10 10 10 | 35 44 35 58 32 0 3 3 42 28 46 643 R 3 3 2 9 2 9 24 136 5 9 2 9 2 9 1 9 1 9 1 9 1 9 1 9 1 9 1 9 1 | 22 26 17 40 0 57 43 38 22 52 500 ER 3 27 24 129 58 83 15 58 | 90 54 72 63 72 13 42 11 12 4 54 54 54 54 59 83 978 HR 2 2 3 6 2 9 11 24 3 3 3 8 | 11 10 3 4 0 26 1 0 0 2 0 18 118 118 2 18 25 26 26 6 6 7 6 7 7 8 8 8 8 8 8 8 8 8 8 8 8 8 | 1 1 1 1 1 1 1 1 1 1 1 1 1 1 1 1 1 1 1 |
| Radiosky 0 1 12.46 7 0 0 0 8.2 15 12 12 7 4 Rath 0 1 1.57 5 1 0 0 0 2.2 17 13 12 3 7 Romero 0 0 3.72 5 0 0 0 9.2 13 4 4 0 0 Syan 1 4 4.87 8 8 1 0 0 4.02 46 23 22 9 17 Sampson 3 2 8.11 30 4 0 0 0 0 10 65 64 17 34 Iombiley 2 8 4.33 75 0 0 24 87.1 39 42 42 15 28 Wells 8 3 3.81 76 0 0 1 87.1 79 41 37 8 28 | adlosky 0 1 12.46 7 0 0 0 0 8.2 15 12 12 7 4 ath 0 1 11.57 5 1 0 0 0 0 4.2 6 6 6 6 1 5 ediman 1 0 8.53 5 1 0 0 0 12.2 17 13 12 3 7 omero 0 0 3.72 5 0 0 0 0 9.2 13 4 4 0 0 0 9.29 13 4 4 0 0 0 0 0 0 0 0 0 0 0 0 0 0 0 0 0 | ioskie Lahham Lawton Mientkiewicz Thiti Vierzynski Steinbach Jalentin Walker OTALS Pitching: (9th in A.L.) PLAYER Squilera Jarrasco Jaurasco Javardado Jawkins Jamcoln Jawkins Jarrasco Jarra | 255 289 310 091 293 229 000 273 224 248 227 264 W L 3 L 2 3 2 5 10 14 3 10 6 11 2 2 7 | 135 95 117 14 118 118 118 10 9 101 78 143 161 ERA 1.27 4.96 6.66 4.50 6.68 4.37 2.72 4.49 | 384 384 322 342 22 24 406 327 20 22 22 21 5318 531 17 17 39 53 18 49 49 52 34 49 52 29 | 47 103 52 98 54 93 42 106 65 105 105 105 105 105 105 105 105 105 10 | 146 | 17 24 21 0 0 18 21 0 0 2 16 12 285 SV 6 1 2 0 0 0 0 0 0 | 2 9 0 11 0 0 0 0 0 0 0 7 3 2 2 0 0 0 0 0 0 4 4 4 4 4 6 5 0 10 5 4 6 6 10 10 10 10 10 10 10 10 10 10 10 10 10 | 35 44 35 58 32 0 3 3 42 28 46 643 R 3 3 2 9 2 9 24 136 5 9 2 9 2 9 1 9 1 9 1 9 1 9 1 9 1 9 1 9 1 | 22 26 17 40 0 57 43 38 22 52 500 ER 3 27 24 129 58 83 15 58 | 90 54 72 63 72 13 42 11 12 4 54 54 54 54 59 83 978 HR 2 2 3 6 2 9 11 24 3 3 3 8 | 11 10 3 4 0 26 1 0 0 2 0 18 118 118 2 18 25 26 26 6 6 7 6 7 7 8 8 8 8 8 8 8 8 8 8 8 8 8 | 1 1 1 1 1 1 1 1 1 1 1 1 1 1 1 1 1 1 1 |
| Rath 0 1 1,57 5 1 0 0 4.2 6 6 6 1 5 Redman 1 0 8,53 5 1 0 0 0 1,22 17 13 12 3 7 Romero 0 0 3,72 5 0 0 0 9,2 13 4 4 0 0 Lyan 1 4 4,87 8 8 1 0 0 40 2 22 9 17 Aampson 3 2 8,11 3 4 0 0 7,10 107 65 64 17 34 Hombley 2 8 4,33 75 0 0 24 87,1 33 42 42 15 28 Wells 8 3 3,81 76 0 0 0 13,71 79 41 | ath 0 1 1,57 5 1 0 0 0 4,2 6 6 6 1 5 5 6 6 1 1 5 6 6 6 1 1 5 6 6 6 1 1 5 6 6 6 1 1 5 6 6 6 1 1 5 6 6 6 1 1 5 6 6 6 1 1 5 6 6 6 6 | ioskie .a.tham .a.wton | 255 289 310 091 293 229 000 273 224 248 227 264 W L 3 L 2 3 2 5 10 14 3 10 6 11 2 2 7 | 135 95 117 14 118 118 10 9 101 78 143 161 ERA 4.50 6.66 6.84 4.37 2.72 4.49 6.54 | 384 384 322 342 22 24 406 327 20 22 22 21 5318 531 17 17 39 53 18 49 49 52 34 49 52 29 | 47 103 552 98 42 106 6 10 10 10 10 10 10 10 10 10 10 10 10 10 | 146 148 148 148 160 2 144 108 0 8 8 32 211 2110 SH0 0 0 0 0 0 0 2 2 0 | 17 24 21 0 18 18 21 0 2 16 22 16 16 22 16 16 20 17 285 | 2 9 0 11 0 11 0 0 0 0 0 7 3 2 2 0 0 0 0 0 0 0 0 0 0 0 0 0 0 0 0 0 | 35 44 3 58 3 3 2 0 0 3 3 42 28 46 643 8 8 136 59 29 116 99 99 99 99 99 99 99 99 99 99 99 99 99 | 22 26 17 40 0 57 43 5 1 1 38 22 52 500 ER 3 27 24 129 5 83 15 15 16 16 17 18 18 18 18 18 18 18 18 18 18 18 18 18 | 90 54 72 63 72 13 42 11 12 4 54 39 83 978 HR 2 3 6 29 11 24 3 4 3 4 3 4 3 4 3 4 3 4 3 4 3 4 4 3 4 4 4 4 4 4 4 4 4 4 4 4 4 | 11 10 3 4 0 26 1 0 0 0 0 2 0 0 1 18 118 118 2 5 6 6 6 6 6 6 6 7 1 1 6 6 6 6 6 6 6 6 6 6 | 1 1 1 1 1 1 1 1 1 1 1 1 1 1 1 1 1 1 1 |
| Nomero 0 0 3.72 5 0 0 0 0 9.2 13 4 4 0 0 0 1 1 1 1 1 1 1 1 1 1 1 1 1 1 1 | omero 0 0 3.72 5 0 0 0 0 9.2 13 4 4 0 0 9.2 13 4 9.2 10 0 0 0 9.2 13 4 4 0 0 0 0 0 0 0 0 0 0 0 0 0 0 0 0 0 | ioskie Lahham Lawton Mientkiewicz Litti Mientkiewicz Litti Mientkiewicz Litti Mierymski Steinbach Jalentin Vallentin Vallentin Walker OTALS Pitching: (9th in A.L.) PLAYER ggullera Jarrasco Jaurdado Jawkins Jaurdado Jawkins Jamcoln Ways Millier Markes | 225, 289 289 310 091 292 295 200 273 224 248 279 2264 248 279 2.64 3 1 2 2 5 1 10 14 3 100 6 11 2 2 7 11 1 7 12 14 | 135 95 117 14 118 118 10 9 101 78 143 161 ERA 1,27 4,96 6,66 6,84 4,37 2,72 4,49 6,554 3,75 | 384 384 322 342 22 24 406 327 20 22 22 21 5318 531 17 17 39 53 18 49 49 52 34 49 52 29 | 47 103 52 98 54 93 42 106 65 16 16 16 16 16 16 16 16 16 16 16 16 16 | 146 | 17 24 21 0 18 18 21 0 2 21 0 2 16 12 37 285 SV 6 1 1 2 0 0 0 0 0 0 0 | 2 9 1 1 1 0 0 0 0 0 0 0 0 7 3 2 2 0 0 0 0 0 4 4 4 4 4 5 5 30 105 105 105 105 105 105 105 105 105 10 | 35 44 32 0 32 42 28 46 643 R 8 3 29 24 136 59 92 111 69 | 22 26 17 40 0 57 43 3 3 22 52 500 ER 27 24 129 129 158 83 15 103 63 | 90 54 72 63 72 13 42 51 12 4 54 39 83 978 HR 2 3 6 29 11 24 24 39 12 39 40 20 40 40 40 40 40 40 40 40 40 4 | 11 10 3 4 0 26 1 1 0 2 2 0 18 118 118 118 2 5 6 6 6 6 6 7 1 1 1 1 1 1 1 1 1 1 1 1 1 1 | 1 1 1 1 1 1 1 1 1 1 1 1 1 1 1 1 1 1 1 |
| Comero 0 0 3.72 5 0 0 0 9.2 13 4 4 0 0 Yyan 1 4 4.87 8 8 1 0 0 4.02 46 23 22 9 17 Sampson 3 2 8.11 30 4 0 0 0 71 10 65 64 17 34 rombley 2 8 4.33 75 0 0 24 87.1 79 41 37 8 28 Wells 8 3 8.17 6 0 0 1 87.1 79 41 37 8 28 | omero 0 0 3.72 5 0 0 0 0 9.2 13 4 4 0 0 9.2 13 4 9.2 10 0 0 0 9.2 13 4 4 0 0 0 0 0 0 0 0 0 0 0 0 0 0 0 0 0 | ioskie Latham | 2255 289 310 091 229 229 000 273 284 248 279 279 284 248 2 79 2 5 10 14 3 1 1 2 3 2 5 10 14 3 1 1 7 1 12 14 | 135 95 117 118 118 118 10 9 101 78 143 161 ERA 1.27 4.96 4.50 6.66 6.84 4.37 2.72 4.65 6.66 6.84 4.37 2.72 4.65 6.65 6.84 4.37 2.72 4.65 6.65 6.65 6.65 6.65 6.65 6.65 6.65 | 384 322 342 22 342 26 327 20 327 20 22 21 338 218 531 5495 6 6 17 17 39 63 33 18 49 49 49 52 34 34 7 | 47 103 552 98 4 103 103 103 103 103 103 103 103 103 103 | 146 | 17 24 21 0 0 18 18 21 0 2 16 16 12 37 285 SV 6 1 1 0 0 0 0 0 0 0 0 0 0 | 2 9 9 11 1 1 0 0 0 0 0 0 0 0 0 0 0 0 0 0 | 35 44 35 58 32 0 3 3 42 28 46 643 8 8 8 9 9 9 9 19 11 16 9 9 9 9 | 22 26 17 40 0 57 43 3 3 3 22 52 50 ER 3 22 129 58 83 15 103 103 103 | 90 54 72 63 72 13 42 51 12 4 54 39 83 978 HR 2 3 6 29 11 24 24 39 12 39 40 20 40 40 40 40 40 40 40 40 40 4 | 11 10 3 4 0 26 1 0 0 2 2 2 3 18 118 118 18 2 2 5 6 6 6 6 6 7 6 6 7 7 8 8 8 8 8 8 8 8 8 8 | 1 1 1 1 1 1 1 1 1 1 1 1 1 1 1 1 1 1 1 |
| Comero 0 0 3.72 5 0 0 0 9.2 13 4 4 0 0 Yyan 1 4 4.87 8 8 1 0 0 4.02 46 23 22 9 17 Sampson 3 2 8.11 30 4 0 0 0 71 10 65 64 17 34 rombley 2 8 4.33 75 0 0 24 87.1 79 41 37 8 28 Wells 8 3 8.17 6 0 0 1 87.1 79 41 37 8 28 | omero 0 0 3.72 5 0 0 0 0 9.2 13 4 4 0 0 9.2 13 4 9.2 10 0 0 0 9.2 13 4 4 0 0 0 0 0 0 0 0 0 0 0 0 0 0 0 0 0 | ioskie Lahham Lawton Mientkiewicz Litz Litz Litz Litz Litz Litz Litz Lit | 255 289 310 091 289 229 000 273 224 244 244 279 264 W L 3 1 2 3 10 4 3 10 6 11 7 11 1 7 1 7 12 14 0 1 | 135 95 117 14 118 118 118 10 9 101 78 143 161 ERA 1.27 4.50 6.68 4.50 6.68 4.37 2.72 4.49 6.54 4.37 5.75 12.46 | 384 322 342 22 342 26 327 20 327 20 22 21 338 218 531 5495 6 6 17 17 39 63 33 18 49 49 49 52 34 34 7 | 47 103 52 98 54 93 42 106 61 107 108 108 108 108 108 108 108 108 108 108 | 146 | 17 24 21 0 18 18 21 0 2 18 21 0 2 16 16 16 12 37 285 SV 6 1 1 2 0 0 0 0 0 0 0 0 0 0 0 0 | 2 9 1 1 1 1 0 0 0 0 0 0 0 0 0 0 0 0 0 0 0 | 35 44 32 0 32 42 28 28 28 28 29 24 3 3 3 3 3 46 643 | 22 26 17 40 0 57 43 38 22 52 500 ER 3 27 24 129 58 13 15 10 38 10 10 10 10 10 10 10 10 10 10 | 90 54 72 63 72 13 42 51 12 4 54 39 83 978 HR 2 3 6 29 11 24 24 39 12 39 40 20 40 40 40 40 40 40 40 40 40 4 | 11 10 3 4 0 26 1 0 0 2 2 2 3 18 118 118 18 2 2 5 6 6 6 6 6 7 6 6 7 7 8 8 8 8 8 8 8 8 8 8 | 1 1 1 1 1 1 1 1 1 1 1 1 1 1 1 1 1 1 1 |
| Sygn 1 4 4.87 8 8 1 0 0 40.2 46 23 22 9 17 Jampson 3 2 8.11 30 4 0 0 0 71.0 107 65 64 17 34 Institute 2 8 4.33 75 0 0 0 24 87.1 93 42 42 15 28 Wells 8 3 3.81 76 0 0 0 1 87.1 79 41 37 8 28 | yan 1 4 4.87 8 8 1 0 0 40.2 46 23 22 9 17 ampson 3 2 8.11 30 4 0 0 0 71.0 107 65 64 17 34 19 19 19 19 19 19 19 19 19 19 19 19 19 | ioskie Lahham Lawton Mientkiewicz Litz Litz Litz Litz Litz Litz Litz Lit | 255 289 310 091 289 229 000 273 224 244 244 279 264 W L 3 1 2 3 10 4 3 10 6 11 7 11 1 7 1 7 12 14 0 1 | 135 95 117 14 118 118 118 10 9 101 78 143 161 ERA 1.27 4.50 6.68 4.50 6.68 4.37 2.72 4.49 6.54 4.37 5.75 12.46 | 384 322 342 22 342 26 327 20 327 20 22 21 338 218 531 5495 6 6 17 17 39 63 33 18 49 49 49 52 34 34 7 | 47 103 52 98 54 93 42 106 61 107 108 108 108 108 108 108 108 108 108 108 | 146 | 17 24 21 0 18 18 21 0 2 18 21 0 2 16 16 16 12 37 285 SV 6 1 1 2 0 0 0 0 0 0 0 0 0 0 0 0 | 2 9 1 1 1 1 0 0 0 0 0 0 0 0 0 0 0 0 0 0 0 | 35 44 32 0 32 42 28 28 28 28 29 24 3 3 3 3 3 46 643 | 22 26 17 40 0 57 43 38 22 52 500 ER 3 27 24 129 58 13 15 10 38 10 10 10 10 10 10 10 10 10 10 | 90 54 72 63 72 13 42 51 12 4 54 39 83 978 HR 2 3 6 29 11 24 24 39 12 39 40 20 40 40 40 40 40 40 40 40 40 4 | 11 10 3 4 0 26 1 0 0 2 2 2 3 18 118 118 18 2 2 5 6 6 6 6 6 7 6 6 7 7 8 8 8 8 8 8 8 8 8 8 | 1 1 1 1 1 1 1 1 1 1 1 1 1 1 1 1 1 1 1 |
| frombley 2 8 4.33 75 0 0 0 24 87.1 93 42 42 15 28 Wells 8 3 3.81 76 0 0 1 87.1 79 41 37 8 28 | rombley 2 8 4.33 75 0 0 0 24 87.1 93 42 42 15 28 riells 8 3 3.81 76 0 0 0 1 87.1 79 41 37 8 28 | ioskie | 2255 288 310 091 229 229 000 273 224 248 248 279 264 W L 3 1 1 2 3 2 5 10 14 3 1 1 5 1 7 12 1 14 0 1 1 | 135 95 117 148 118 118 10 9 101 78 143 161 ERA 1.27 4.96 4.50 6.54 4.37 2.72 4.49 4.437 2.72 4.49 4.437 2.72 4.49 4.437 2.72 4.49 4.437 2.72 4.49 4.437 2.72 4.49 4.437 2.72 4.49 4.437 2.72 4.437 2.72 4.437 2.72 4.72 4.72 4.72 4.72 4.72 4.72 4.7 | 384 384 342 342 22 24 346 327 20 22 23 338 218 5531 5495 6 6 17 39 33 33 18 49 52 34 49 52 34 37 7 5 5 | 47 103 552 98 4 103 103 103 103 103 103 103 103 103 103 | 146 | 17 24 21 0 0 18 21 18 21 16 12 16 12 37 285 SV 6 1 1 2 0 0 0 0 0 0 0 0 0 0 0 0 0 | 2 9 9 11 1 1 0 0 0 0 0 0 0 0 0 0 0 0 0 0 | 35 58 35 54 32 32 42 28 46 643 8 8 3 29 29 136 92 19 19 19 19 19 19 19 19 19 19 19 19 19 | 22 26 17 40 0 57 43 38 22 50 5 1 38 22 5 5 1 38 22 5 5 1 38 22 5 5 1 38 22 5 5 1 38 38 38 39 40 40 40 40 40 40 40 40 40 40 | 90 90 90 90 90 90 90 90 90 90 90 90 90 9 | 11 10 3 4 0 26 1 0 0 2 0 0 18 118 118 118 25 60 66 66 67 16 66 63 43 43 44 4 5 7 | 1 1 1 1 1 1 1 1 1 1 1 1 1 1 1 1 1 1 1 |
| frombley 2 8 4.33 75 0 0 0 24 87.1 93 42 42 15 28 Wells 8 3 3.81 76 0 0 1 87.1 79 41 37 8 28 | rombley 2 8 4.33 75 0 0 0 24 87.1 93 42 42 15 28 riells 8 3 3.81 76 0 0 0 1 87.1 79 41 37 8 28 | ioskie Lahham Lawton Mientkiewicz Jriz Vierzynski Uriz Vierz V | 255 288 310 091 289 229 000 273 284 244 244 279 264 W L 3 1 2 2 3 10 14 3 10 5 11 1 1 0 1 1 0 1 1 0 0 0 | 135 95 117 14 118 118 110 9 101 78 143 161 ERA 1.27 4.96 6.66 6.66 6.66 6.57 6.57 6.57 6.57 6.5 | 384 382 342 342 406 327 20 20 22 23 338 218 531 17 17 39 39 333 33 33 33 33 37 7 5 5 5 | 47 103 52 98 54 93 54 103 55 105 58 1 | 146 | 17 24 21 0 21 18 18 21 18 21 10 2 2 16 16 16 12 37 285 SV 6 1 1 2 0 0 0 0 0 0 0 0 0 0 0 0 0 0 0 0 0 | 2 9 0 11 0 0 0 0 0 0 0 0 0 0 0 0 0 0 0 0 | 35 44 44 32 58 32 0 0 3 42 2 28 46 643 8 8 8 9 9 9 9 9 9 9 9 9 9 9 9 9 9 9 9 | 22 26 17 40 0 57 43 38 22 500 ER 3 27 24 129 58 83 83 83 91 129 129 149 159 169 179 189 189 189 189 189 189 189 18 | 90 54 72 63 72 13 42 51 12 4 54 54 39 83 978 HR 2 3 6 2 9 11 24 24 3 28 7 1 1 3 3 3 | 110 3 3 4 4 0 0 26 1 0 0 0 0 2 2 2 18 118 118 118 18 60 60 60 60 60 60 60 60 60 60 60 60 60 | 1 1 1 1 1 1 1 1 1 1 1 1 1 1 1 1 1 1 1 |
| frombley 2 8 4.33 75 0 0 0 24 87.1 93 42 42 15 28 Wells 8 3 3.81 76 0 0 1 87.1 79 41 37 8 28 | rombley 2 8 4.33 75 0 0 0 24 87.1 93 42 42 15 28 riells 8 3 3.81 76 0 0 0 1 87.1 79 41 37 8 28 | ioskie | 255 288 310 091 289 229 000 273 284 244 244 279 264 W L 3 1 2 2 3 10 14 3 10 5 11 1 1 0 1 1 0 1 1 0 0 0 | 135 95 117 118 118 118 10 9 101 78 143 161 ERA 4.50 4.50 4.50 4.50 4.50 4.50 4.50 4.50 | 384 384 342 342 22 342 24 346 327 20 22 22 338 338 218 5495 6 | 47 103 552 98 4 103 103 103 103 103 103 103 103 103 103 | 146 | 17 24 21 0 0 18 21 18 21 16 12 16 12 285 SV 6 11 2 2 0 0 0 0 0 0 0 0 0 0 0 0 0 0 0 0 | 2 9 9 11 1 1 0 0 0 0 0 0 0 0 0 0 0 0 0 0 | 34 34 35 58 32 32 32 42 28 46 643 8 8 8 9 92 19 19 19 19 19 19 19 19 19 19 | 22 26 17 40 0 57 43 5 1 38 22 52 500 ER 3 27 43 38 22 52 50 57 10 10 10 10 10 10 10 10 10 10 | 90 54 72 63 72 13 42 51 12 4 54 54 39 83 978 HR 2 3 6 2 9 11 24 24 3 28 7 1 1 3 3 3 | 11 10 10 3 3 4 4 4 1 5 5 7 7 0 17 17 11 10 10 10 10 10 10 10 10 10 10 10 10 | 1 1 1 1 1 1 1 1 1 1 1 1 1 1 1 1 1 1 1 |
| Wells 8 3 3.81 76 0 0 0 1 87.1 79 41 37 8 28 | lelis 8 3 3.81 76 0 0 0 1 87.1 79 41 37 8 28 | ioskie Lahham Lawton Mentkiewicz Litz Litz Litz Litz Litz Litz Litz Lit | 255 288 310 091 289 229 000 273 284 244 244 279 264 W L 3 1 2 2 3 10 14 3 10 5 11 1 1 0 1 1 1 0 1 1 0 0 0 0 0 0 1 4 3 2 | 135 95 117 118 118 118 110 9 101 78 143 161 ERA 1.27 4.96 6.64 4.50 6.66 6.84 4.37 2.72 4.49 6.54 1.57 8.53 12.46 1.1,57 8.53 3.72 4.87 | 384 384 342 342 406 327 20 20 20 21 338 218 531 5495 6 17 39 63 33 33 33 33 7 7 5 5 5 8 8 | 47 103 55 4 93 4 103 103 103 103 103 103 103 103 103 103 | 146 | 17 24 21 0 18 21 0 18 21 16 12 16 12 37 285 SV 6 1 1 2 0 0 0 0 0 0 0 0 0 0 0 0 0 0 | 2 9 11 0 0 0 0 0 0 0 0 0 0 0 0 0 0 0 0 0 | 35 44 44 32 58 32 0 0 3 42 22 28 46 643 8 8 8 3 3 29 24 136 59 92 92 92 92 92 93 94 94 95 95 95 96 96 97 97 97 97 97 97 97 97 97 97 97 97 97 | 22 26 17 40 0 0 15 55 55 55 55 55 55 55 55 50 22 50 50 50 50 50 50 50 50 50 50 | 90 54 72 63 72 13 42 51 11 12 4 4 54 4 54 83 978 978 978 | 11 10 3 4 4 4 4 4 4 5 5 7 7 7 3 4 4 4 4 4 5 5 7 7 7 3 4 4 4 4 4 5 5 7 7 7 3 4 4 4 4 5 5 7 7 7 3 4 4 5 5 7 7 7 3 4 4 5 5 7 7 7 7 3 4 5 6 6 6 7 7 7 7 7 7 7 7 7 7 7 7 7 7 7 7 | 1 1 1 1 1 1 1 1 1 1 1 1 1 1 1 1 1 1 1 |
| | | ioskie Lahham Lawton Mentkiewicz Litz Litz Litz Litz Litz Litz Litz Lit | 255 289 310 091 289 310 091 229 000 273 284 284 284 275 264 W L 3 1 2 2 3 10 14 3 10 6 11 2 2 7 11 1 7 12 14 0 1 1 1 0 0 0 0 0 1 4 3 2 2 2 8 | 135 95 117 118 118 118 110 9 101 78 143 161 ERA 1.27 4.96 6.64 4.50 6.66 6.84 4.37 2.72 4.49 6.54 1.57 8.53 12.46 1.1,57 8.53 3.72 4.87 | 384 384 342 342 406 327 20 20 20 21 338 218 531 5495 6 17 39 63 33 33 33 33 7 7 5 5 5 8 8 | 47 103 552 98 4 93 4 7 103 552 98 105 1 1 2 1 1 1 1 1 1 1 1 1 1 1 1 1 1 1 1 | 146 | 17 24 21 0 18 21 0 18 21 16 12 16 12 37 285 SV 6 1 1 2 0 0 0 0 0 0 0 0 0 0 0 0 0 0 | 2 9 9 11 1 1 1 1 1 1 1 1 1 1 1 1 1 1 1 1 | 35 35 35 35 32 0 33 42 28 46 66 643 8 8 8 3 29 24 24 25 16 59 17 18 18 18 18 18 18 18 18 18 18 18 18 18 | 222 265 17 40 0 0 57 57 5 5 5 5 5 5 5 5 5 5 5 5 5 5 | 90 54 72 63 63 72 13 42 42 45 51 12 4 4 54 39 38 83 978 HR 2 2 2 9 11 12 4 2 4 2 4 2 4 3 3 3 3 3 3 3 3 3 3 3 3 | 11 10 3 4 4 4 4 4 4 5 5 7 7 7 3 4 4 4 4 4 5 5 7 7 7 3 4 4 4 4 4 5 5 7 7 7 3 4 4 4 4 5 5 7 7 7 3 4 4 5 5 7 7 7 3 4 4 5 5 7 7 7 7 3 4 5 6 6 6 7 7 7 7 7 7 7 7 7 7 7 7 7 7 7 7 | 1 1 1 1 1 1 1 1 1 1 1 1 1 1 1 1 1 1 1 |
| TOTALS 63 97 5.00 161 13 8 34 1423.1 1591 845 791 208 487 | | ioskie Lahham Lawton Mientkiewicz Titti Vierzynski Steinbach Jalentin Walker OTALS Pitching: (9th in A.L.) PLAYER Squilera Jarrasco Javardado Jav | 255 289 310 091 289 310 091 229 000 273 284 284 284 275 264 W L 3 1 2 2 3 10 14 3 10 6 11 2 2 7 11 1 7 12 14 0 1 1 1 0 0 0 0 0 1 4 3 2 2 2 8 | 135 95 117 118 118 118 118 10 9 101 78 143 161 ERA 1,27 4,96 4,50 4,50 4,50 6,68 4,37 2,72 4,49 6,54 3,75 2,42 4,49 6,54 1,57 2,48 8,53 3,72 4,48 8,11 4,33 | 384 384 322 342 22 342 22 24 366 327 20 22 22 23 338 218 5495 6 6 17 17 39 63 33 18 49 29 29 29 34 49 29 37 55 5 5 5 8 30 77 | 47 103 52 98 54 93 54 103 55 29 88 54 93 54 103 55 20 10 20 55 8105 55 1 | 146 | 17 24 21 0 18 21 18 21 16 16 12 37 285 SV 6 1 1 0 0 0 0 0 0 0 0 0 0 0 0 0 0 0 0 0 | 2 9 9 11 1 1 1 1 1 1 1 1 1 1 1 1 1 1 1 1 | 35 35 35 35 32 0 33 42 28 46 66 643 8 8 8 3 29 24 24 25 16 59 17 18 18 18 18 18 18 18 18 18 18 18 18 18 | 222 265 17 40 0 0 57 57 5 5 5 5 5 5 5 5 5 5 5 5 5 5 | 90 54 72 63 63 72 13 42 42 45 51 12 4 4 54 39 38 83 978 HR 2 2 2 9 11 12 4 2 4 2 4 3 9 1 9 1 1 1 1 2 1 1 1 1 1 1 1 1 1 1 1 1 | 111 00 0 0 26 1 0 0 0 2 2 1 18 118 8 8 8 2 2 1 18 2 25 5 6 6 6 3 4 3 4 4 4 4 4 4 5 7 7 7 7 9 0 1 7 1 7 1 7 1 7 1 7 1 7 1 7 1 7 1 7 1 7 | 1 1 1 1 1 1 1 1 1 1 1 1 1 1 1 1 1 1 1 |

| Batting: (10th in A.L.) | | | | 2000 | O TW | INS S | STATI | STICS | 5 | | | | |
|--|---|--|--|---|--|--|--|---|---|---|--|--|--|
| | 1 | | | | | | | | | | | | |
| LAYER | AVG | G | AB | D | н | 2B 3B | HR RE | I SH | SF HB | ВВ | SO | SB CS | F |
| llen | .300 | 15 | 50 | 2 | 15 | 3 0 | | 7 0 | 1 1 | 3 | 14 | 0 2 | 0 |
| rdoin | .125 | 15 | 32 | 4 | 4 | 1 0 | | 5 0 | | 8 | 10 | 0 0 | ····j |
| arnes | .351 | iĭ | 37 | 5 | 13 | 4 0 | ······ | ž | | | 6 | | |
| lake | .188 | ····· i j···· | 16 | ······j····· | 3 | | | i | ·· j · · · · j | | ······j | 0 0 | ····ŏ |
| uchanan | .232 | 30 | 82 | 10 | 19 | 3 0 | ······i | 8 0 | 2 1 | 8 | 22 | 0 2 | |
| anizaro | .269 | 102 | 346 | 43 | 93 | | 7 4 | | ·· ñ······ † | 24 | 57 | <u>4</u> | 6 |
| oomer | .270 | 140 | 544 | 64 | 147 | 29 1 | 16 8 | | 5 4 | 36 | 50 | 2 0 | 5 |
| ummings | .276 | 77 | 181 | 28 | 50 | 10 0 | | | 0 3 | 11 | 25 101 | 0 0 | ŏ |
| uzman | .247 | 77 156 | 631 | 28 89 | 50 156 | 10 0 25 20 | | | | 46 | 101 | 28 10 | |
| ocking | .298 | 134 | 373 | 52 | 111 | 24 4 | | ;·····; | : | 48 | 77 | 7 5 | 5 |
| unter | .280 | 99 | 336 | 44 | 94 | 14 7 | 5 4 | | | 18 | 68 | 4 3 | |
| ıskey | .223 | 64 | 215 | 22 | 48 | 13 0 | | | | 25 | 49 | ··i | 3 |
| nsen | .209 | 52 | 139 | 16 | 29 | 7 1 | 3 1 | | | 24 | 36 | | |
| nes | .285 | 154 | 523 | 66 | 149 | 26 5 | 19 7 | | | 26 | 111 | ···;······:: | |
| iskie | .300 | 146 | 474 | 79 | 142 | 26 5 32 4 | 9 6 | | | 77 | 104 | ···;·······, | 12 |
| iwton | .305 | 156 | 561 | 84 | 171 | 44 2 | 13 8 | | | 91 | 63 | 23 | |
| croy | .174 | 56 | 167 | 18 | 29 | 10 0 | 5 1 | | | 17 | 38 | 0 0 | J |
| utuyaxwell | | 64 | 111 | 14 | 29 27 | 6 0 | ···· | í | | ····· ! / | 32 | | |
| entkiewicz | .429 | 3 | 14 | 14 | 6 | | | 4 0 | | | 0 | ··i.····i | |
| entkiewicz oeller | | 3 48 | 128 | 13 | 27 | 3 1 | | 4V 9 1 | | 9 | 33 | 1 0 | |
| tiz | 211 | 130 | 415 | 59 | 117 | 36 1 | 10 6 | | | j | 81 | † | |
| uz. | | 33 | 415 | 12 | 27 | 5 1 | 2 1 | | | 3/ | | ··· i ······· | ···- ¦ ····· |
| erzynski | .307 | | | 14 | 2/ | | | | 2 | <u>ק</u> | 14 | 2 0 | |
| Vas | | 16 23 | 58 77 | 8 | 18 18 | 41 1 0 | | 6 2 | 0 | | 4 10 | 3 0 | |
| lker | .234 | 162 | | 14 | | | | 8 0 | | / | | | 4 |
| TALS | .270 | 162 | 5615 | 748 | 1516 | 325 49 | 116 71 | 1 24 | 51 35 | 556 | 1021 | 90 45 | 102 |
| tching: (11th in A.L. AYER | W L | ERA | G | | G SH | | IP H | R | ER HR | НВ | ВВ | SO WP | ВК |
| rgman | 4 5 | 9.66 | 15 | 14 | 0 0 | 0 68 | | 76 | 73 18 | 2 | 33 | 35 2 | 0 |
| rrasco | 4 3 | 4.25 | 61 | 0 | 0 0 | 1 72 | .0 75 | 38 | 34 6 | 3 | 33 | 57 14 | 0 |
| essend | 0 0 | 5.27 | 11 | 0 | 0 0 | 0 13 | .2 20 .2 55 | 8 | . 8 0 27 14 | 0 | 6 | 6 0 | 0 |
| ardado | 7 4 | 3.94 | 70 | 0 | 0 0 | 9 61 | .2 55 | 27 | | 1 | 25 | 52 1 | 1 |
| wkins | 2 5 | 3.39 | 66 | 0 | 0 0 | 14 87 | | 34 | 33 7 | 1 | 32 | 59 6 | 0 |
| nney | 2 2 | 5.10 | 8 | 8 | 0 0 | 0 42 | | 26 25 | 24 7 | 0 | 25 13 | 24 4 | 0 |
| ıcoln | 0 3 | 10.89 | 8 | 4 | 0 0 | 0 20 | | 25 | 25 10 | 2 | 13 | 15 1 | 0 |
| iys | 7 15 | 5.56 | 31 | 28 | 2 1 | 0 160 | .1 193 | 105 | 99 20 | 2 | 67 | 102 11 | 0 |
| ller | 2 3 | 3.90 | 67 33 | 0 | 0 0 | 1 67 | | 35 | 29 4 | 1 | 32 | 62 2 | 0 |
| lton | 13 10 | 4.86 | | 33 | 0 0 | 0 200 | | | 108 35 | 7 | 44 | 160 5 | 0 |
| nta | 0 0 | 8.44 | 4 | 0 | 0 0 | 0 5 | .1 10 | 5 | 5 1 | 0 | 1 | 3 1 | 0 |
| idke | 12 16 | 4.45 | 34 | 34 | 4 1 | 0 226 | | 119 | 112 27 | 5 | 51 | 141 5 | 0 |
| dman | 12 9 | 4.76 | 32 | 24 | 0 0 | 0 151 | .1 168 | 81 | 80 22 | 3 | 45 | 117 6 | 0 |
| mero | 2 7 | 7.02 | 12 | 11 | 0 0 | 0 57 | .2 72 | 51 | 45 8 | 1 | 30 | 50 2 | 1 |
| | 0 1 | 7.62 | 16 | 1 | 0 0 | 0 26 | .0 37 | 24 | 22 8 | 1 | 10 | 19 2 | 0 |
| an | 2 3 | 6.49 | 30 | 5 | 0 0 | 0 86 | | 64 | 62 11 | 2 | 10 54 | 64 5 | 2 |
| | | | 76 | 0 | 0 0 | 10 86 | .1 80 | 39 | 35 14 | 4 | 15 | 76 1 | 0 |
| an intana ells | 0 7 | 3.65 | | | | | | | | 0.5 | 516 | 1042 68 | 4 |
| ntana | 0 7 69 93 | 3.65 5.14 | 162 | | 6 4 | 35 1432 | .2 1634 | 880 | 819 212 | 35 | | | 4 |
| ntana Ils | | | | 200 | • . | | | | | 33 | 010 | 1042 00 | * |
| ntana ils TALS atting: (4th in A.L.) | 69 93 | 5.14 | | 200 | 1 TW | INS S | TATI | STICS | | | | | * |
| ntana Ils IALS otting: (4th in A.L.) AYER | 69 93 AVG | 5.14 G | AB 175 | R | 1 TW | INS S | STATI: | STICS | SF HB | ВВ | SO | SB CS | E 2 |
| ntana ils TALS atting: (4th in A.L.) AYER en | 69 93 AVG .263 | 5.14 G 57 | AB 175 | | 1 TW H 46 | INS S | HR RE | STICS | | | SO 37 | SB CS 1 2 | E 2 |
| ntana ils TALS stting: (4th in A.L.) AYER en mes | AVG .263 .048 | 5.14 6 57 7 | AB 175 | R | 1 TW | INS S | HR RE | STICS | SF HB | BB 19 | \$0 37 3 | SB CS | E 2 2 |
| ntana lis TALS ttting: (4th in A.L.) AYER an mes ke | AVG .263 .048 .318 | 5.14 G 57 7 | AB 175 21 22 | R 20 1 | H 46 1 7 | INS S | HR RE 4 2 0 0 0 | STICS | SF HB | BB 19 1 1 3 | \$0 37 3 | SB CS 1 2 | E 2 2 1 2 2 2 2 2 2 2 2 2 2 2 2 2 2 2 2 |
| ntana is YALS tting: (4th in A.L.) EVER in nes ke hanan | AVG .263 .048 .318 .274 | 5.14 6 57 7 10 69 | AB 175 21 22 197 | R | H 46 7 54 | 2B 3B 13 2 0 0 1 0 12 0 | HR RE 4 2 0 0 0 10 3 | STICS | SF HB | BB 19 1 1 3 | \$0 37 3 8 | SB CS 1 2 | E 2 2 1 2 1 |
| tting: (4th in A.L.) YER en nes ke c chanan | AVG 263 048 318 274 222 | 5.14 G 57 7 10 69 8 | AB 175 21 22 197 18 | R 20 1 1 28 | H 46 1 7 54 4 | 2B 3B 13 2 0 0 1 0 12 0 12 0 2 0 | HR RE 4 2 0 10 3 | STICS SH 0 0 0 0 0 0 0 0 0 | SF HB | BB 19 1 3 19 | \$0 37 3 8 58 6 | SB CS 1 2 | E 2 2 1 2 1 2 1 2 1 2 1 2 1 2 1 2 1 2 1 |
| ntana lis TALS TALS THING: (4th in A.L.) TYPER In nes ke chanan doyer man | AVG | 5.14 6 57 7 10 69 8 118 | AB 175 21 22 197 18 493 | R 20 1 1 28 1 80 | H 46 1 7 54 4 149 | 2B 3B 13 2 0 0 1 0 12 0 12 0 2 0 28 14 | HR RE 4 2 0 0 0 10 3 0 10 5 | STICS SH | SF HB | BB 19 1 3 19 2 21 | \$0 37 3 8 58 6 | SB CS 1 2 0 0 1 0 1 1 1 0 25 8 | E 2 2 1 1 2 1 2 1 2 1 2 1 2 1 2 1 2 1 2 |
| ntana Is Is Is Is Itting: (4th in A.L.) AYER In In In In In In In In In In In In In | AVG .263 .048 .318 .274 .222 .302 .251 | 5.14 6 57 7 10 69 8 118 112 | AB 175 21 22 197 18 493 327 | R 20 1 1 28 1 80 34 | H 46 1 7 54 4 149 82 | 2B 3B 13 2 0 0 0 1 0 12 0 0 2 0 2 0 2 8 14 16 2 | HR RE 4 2 0 0 10 3 0 10 5 3 2 | STICS SH 0 0 0 0 0 0 0 0 0 | SF HB | BB 19 1 3 19 2 21 29 | \$0 37 3 8 58 58 6 78 | SB CS 1 2 0 0 1 0 1 1 1 0 25 8 6 1 | E 2 2 1 2 1 2 1 2 1 5 5 |
| tting: (4th in A.L.) YER in i | AVG 263 048 318 274 222 302 251 261 | 5.14 6 57 7 10 69 8 118 112 148 | AB 175 21 22 197 18 493 327 564 | R 20 1 1 28 1 80 34 82 | H 46 1 7 54 149 82 147 | 2B 3B 13 2 0 0 1 0 1 0 2 0 28 14 16 2 32 5 | HR RE 4 2 0 0 0 10 3 0 10 5 3 2 27 9 | STICS SH 0 0 0 0 0 0 0 0 0 | SF HB | BB 19 1 3 19 2 21 29 29 | \$0 37 3 8 58 58 6 78 67 | SB CS 1 2 0 0 1 0 1 1 1 0 25 8 6 1 9 6 | E 2 2 1 2 1 2 1 2 1 5 4 |
| tting: (4th in A.L.) VYER on ones ke banan ddyer man ddyer iter es es | AVG 263 048 318 274 222 302 251 261 | 5.14 6 57 7 10 69 8 112 148 149 | AB 175 21 22 197 18 493 327 564 475 | R 20 1 1 28 1 80 34 82 57 | H 46 1 7 54 4 149 82 147 131 | 2B 3B 13 2 0 0 0 1 0 12 0 2 0 28 14 16 2 32 5 25 0 | HR RE 4 2 0 0 0 0 0 0 0 0 0 0 0 0 0 0 0 0 0 0 | STICS SH | SF HB | BB 19 1 3 19 2 2 21 29 29 39 | \$0 37 3 8 58 6 78 67 125 | SB CS 1 2 0 0 1 0 1 1 1 0 25 8 6 1 | E 2 2 1 2 1 2 1 2 1 5 4 5 5 5 5 5 5 5 5 5 5 5 5 5 5 5 5 5 |
| ntana is | AVG .263 .048 .318 .318 .274 .222 .302 .251 .261 .276 .250 | 5.14 6 57 7 10 69 8 118 112 148 149 37 | AB 175 21 22 197 18 493 327 564 475 | R 20 1 28 1 80 34 82 57 8 | H 46 1 77 554 4 149 82 147 131 26 | 2B 3B 13 2 0 0 0 12 0 0 28 14 16 2 32 5 25 0 8 0 0 | HR RE 4 2 0 0 0 0 0 0 0 0 0 0 0 0 0 0 0 0 0 0 | STICS SH 0 0 0 0 0 0 0 0 0 | SF HB | BB 19 19 1 3 3 199 2 21 29 29 39 39 8 | \$0 37 3 8 58 6 78 67 125 | SB CS 1 2 0 0 0 1 1 0 1 1 1 1 1 0 0 25 8 6 1 9 6 12 9 3 3 0 | E 2 2 1 2 1 2 1 5 4 4 5 5 3 3 |
| ntana Is Is Itting: (4th in A.L.) EXER In In In In In In In In In I | AVG 263 048 318 274 222 251 261 276 250 276 276 276 276 276 276 276 276 276 276 | 5.14 6 57 7 10 69 8 118 112 148 149 37 153 | AB 175 21 22 197 18 493 327 564 475 104 | R 20 1 1 28 34 80 34 82 57 8 100 | H 46 1 7 7 54 4 149 82 147 131 26 155 | 2B 3B 13 2 0 0 0 12 0 0 12 0 2 0 28 14 16 2 32 5 0 0 37 2 2 5 | HR RE | STICS SH 0 0 0 0 0 0 0 0 0 | SF HB 1 0 0 0 1 0 0 0 0 0 0 0 0 0 0 0 0 0 0 | BB 19 1 3 3 19 2 21 29 29 39 8 68 | \$0 37 3 8 58 6 67 125 92 25 118 | SB CS 1 2 0 0 0 1 1 1 1 1 1 1 1 0 25 8 6 1 1 9 6 1 12 9 3 0 27 6 | E 2 2 1 2 1 2 1 5 4 5 3 3 15 |
| ntana Ils TALS TALS AVER en rnes ke chonan döyer zman cking nter es es lty kske wton | AVE 263 318 274 262 302 251 261 276 276 276 276 279 | 5.14 6 57 7 10 69 8 118 112 148 149 37 153 103 | AB 175 21 22 197 18 493 327 564 475 104 562 376 | R 20 1 28 1 28 1 34 82 57 8 100 71 | H 46 1 7 7 54 4 149 82 147 131 26 155 110 | 28 38 38 38 32 3 3 3 2 2 3 3 3 7 2 2 5 5 0 | HR RE 4 2 0 0 10 3 10 5 3 2 27 14 4 2 1 26 10 10 5 | STICS SH | SF HB | BB 19 1 3 3 19 2 21 29 29 39 8 68 68 63 | \$0 37 3 8 58 6 78 67 125 92 25 118 | SB CS 1 2 0 0 1 0 0 1 0 0 1 1 0 25 8 6 1 9 6 12 9 3 0 27 6 | E 2 2 1 1 21 5 4 5 3 3 15 4 |
| ntana Is | AVG 263 448 318 274 222 302 261 261 276 276 276 293 445 | 5.14 6 57 7 10 69 8 118 112 148 149 37 153 103 15 | AB 175 21 22 197 18 493 327 564 475 1062 376 40 | R 20 1 28 1 28 1 34 82 57 8 100 71 6 | H 46 1 7 7 54 4 149 82 147 131 26 155 110 17 | 28 38 38 38 32 3 3 3 2 2 3 3 3 7 2 2 5 5 0 | HR RE | STICS SH | SF HB 1 0 0 0 1 0 0 0 0 0 0 0 0 0 0 0 0 0 0 | BB 19 1 3 3 19 2 21 29 29 39 8 68 68 63 0 | \$0 37. 3 8. 58. 6. 78. 67. 125. 92. 25. 118. 46. 8 | SB CS 1 2 0 0 0 1 1 1 1 0 25 8 6 1 9 6 12 9 27 6 19 6 0 1 | E 2 2 1 1 2 1 2 1 5 4 4 5 3 4 0 0 |
| ntana Ils Is IALS AVER en en en chanan ddyer man cking inter les ily skie cking mer | AVG 203 AVG 203 048 318 222 302 251 261 276 276 276 276 293 425 191 | 5.14 6 57 7 10 69 8 118 112 148 149 37 153 103 15 39 | AB 175 21 22 197 18 493 327 564 475 104 562 376 40 68 | R 20 1 28 1 28 1 34 82 57 8 100 71 | H 46 1 77 54 4 149 82 147 131 26 155 110 17 13 | 28 38 38 38 38 38 38 38 38 38 38 38 38 38 | HR RE 4 2 0 0 0 0 0 0 0 0 0 0 0 0 0 0 0 0 0 0 | STICS SH | SF HB 1 0 0 0 1 0 0 0 0 0 0 0 0 0 0 0 0 0 0 | BB 19 1 3 3 19 2 2 21 29 29 39 8 8 68 63 0 0 9 | \$0 37 3 8 58 6 67 125 92 25 118 46 8 8 | SB CS 1 2 0 0 0 1 1 0 1 1 1 1 1 1 1 1 1 1 1 1 | E 2 2 1 1 2 1 5 4 4 5 3 1 5 4 4 0 0 2 2 |
| ntana Ils TALS AVER En mes ke chanan ddyer man ther ses ses cking nter mes ses cvan mes cking nter mes cvan me | AVG 263 448 318 274 222 302 251 256 276 276 278 425 191 219 | 5.14 6 57 7 10 69 8 118 112 148 149 37 153 103 15 39 24 | AB 175 21 22 197 18 493 327 564 475 104 562 376 40 68 68 | R 20 1 28 1 28 1 34 82 57 8 100 71 6 | H 46 1 7 7 4 4 149 147 131 26 155 110 17 13 14 14 | 28 38 38 38 38 38 38 38 38 38 38 38 38 38 | HR RE 4 2 0 0 0 10 10 3 0 10 5 3 2 2 7 9 14 2 1 2 6 10 10 10 10 10 10 10 10 10 10 10 10 10 | STICS SH | SF HB 1 0 0 0 1 0 0 0 0 0 0 0 0 0 0 0 0 0 0 | BB 19 1 3 3 19 2 21 29 29 39 8 68 68 63 0 | \$0 37 3 8 8 58 6 78 67 125 92 25 118 8 46 8 23 | SB CS 1 2 0 0 0 1 1 1 1 0 25 8 6 1 9 6 12 9 3 0 27 6 19 6 0 1 | E 2 2 1 1 2 1 1 2 1 5 4 5 3 1 1 5 4 0 0 2 2 0 0 |
| ntana is | AVG 263 318 274 292 302 251 261 276 276 276 278 425 191 219 306 | 5.14 6 57 7 10 69 8 118 112 148 149 37 153 103 103 103 103 24 44 151 151 | AB 175 21 22 197 18 493 327 564 475 104 562 376 40 68 64 543 | R 20 1 28 1 28 1 34 82 57 8 100 71 6 | H 46 1 7 7 7 7 82 149 82 147 131 26 155 110 17 17 13 13 14 166 | 28 38 38 38 38 38 38 38 38 38 38 38 38 38 | HR RE 4 2 0 0 0 10 3 0 10 5 3 2 27 2 1 26 10 10 5 3 3 1 0 10 5 7 | STICS SH | SF HB 1 0 0 0 1 0 0 0 0 0 0 0 0 0 0 0 0 0 0 | BB 19 1 1 3 19 2 21 29 39 8 63 0 0 9 5 5 67 | \$0 37 3 8 58 6 67 125 92 25 118 46 8 23 13 | SB CS 1 2 0 0 0 1 1 0 1 1 1 1 1 1 1 1 1 1 1 1 | E 2 2 1 1 21 5 4 4 5 3 3 15 4 0 0 2 2 0 0 4 4 |
| ntana Is | AVG AVG 263 048 318 274 222 302 251 261 276 276 293 425 191 219 306 235 | 5.14 6 57 7 10 69 8 118 118 148 149 37 153 103 153 103 24 151 20 | AB 175 21 22 197 18 493 327 564 475 104 562 376 40 68 68 68 | R 20 1 28 1 28 1 34 82 57 8 100 71 6 | H 46 1 7 7 4 4 149 147 131 26 155 110 17 13 14 14 | 28 38 38 38 38 38 38 38 38 38 38 38 38 38 | HR RE 4 2 0 0 0 0 0 0 0 0 0 0 0 0 0 0 0 0 0 0 | STICS SH | SF HB 1 0 0 0 1 0 0 0 0 0 0 0 0 0 0 0 0 0 0 | BB 19 1 1 1 2 2 2 2 1 2 9 2 9 3 9 8 8 6 8 6 3 0 9 9 5 5 | \$0 37 3 8 8 58 6 78 67 125 92 25 118 8 46 8 23 | SB CS 1 2 0 0 0 1 1 0 1 1 1 0 2 5 8 6 1 1 2 9 6 1 1 2 9 6 6 1 1 2 9 6 6 1 1 2 9 6 6 0 1 1 2 2 0 0 1 0 1 1 1 1 1 1 1 1 1 1 1 | E 2 2 1 1 2 1 5 4 4 5 3 1 5 4 4 0 0 2 2 |
| ntana Isis Itting: (4th in A.L.) Expression The service of the | AVG AVG 263 048 318 274 222 302 251 261 276 276 293 425 191 219 306 235 | 5.14 6 57 7 10 69 8 118 112 148 149 37 153 103 103 103 103 24 44 151 151 | AB 175 21 22 197 18 493 327 564 475 104 562 376 40 68 64 543 | R 20 1 1 28 80 34 82 57 8 100 71 6 | H 46 1 7 7 7 7 82 149 82 147 131 26 155 110 17 17 13 13 14 166 | 28 38 38 14 16 25 5 0 0 37 2 25 0 0 37 2 25 0 0 4 4 0 0 2 2 39 1 2 2 0 0 17 17 17 17 17 17 | HR RE 4 2 0 0 10 3 10 3 2 27 9 14 4 2 1 2 6 10 10 15 3 1 1 1 1 1 7 | STICS SH | SF HB 1 0 0 0 1 0 0 0 0 0 0 0 0 0 0 0 0 0 0 | BB 19 1 1 3 19 2 21 29 39 8 63 0 0 9 5 5 67 | \$0 37 3 8 58 6 67 125 92 25 118 46 8 23 13 | SB CS 1 2 0 0 0 1 1 0 1 1 1 0 2 5 8 6 1 1 2 9 6 1 1 2 9 6 6 1 1 2 9 6 6 1 1 2 9 6 6 0 1 1 2 2 0 0 1 0 1 1 1 1 1 1 1 1 1 1 1 | E 2 2 1 1 21 5 4 4 5 3 3 15 4 0 0 2 2 0 0 4 4 |
| ntana Ils Is IALS AVER en en en chanan ddyer man cking inter les ily skie cking mer | AVG 263 318 274 292 302 251 261 276 276 276 278 425 191 219 306 | 5.14 6 57 7 10 69 8 118 118 148 149 37 153 103 153 103 24 151 20 | AB 175 21 22 197 18 493 327 564 475 104 568 68 68 68 543 51 | R 20 1 1 28 1 80 34 82 57 8 100 71 6 4 7 77 | H 46 1 7 7 54 4 82 147 131 25 155 110 17 13 14 166 12 | 28 3B 3B 13 2 0 0 0 0 1 1 0 0 0 0 0 0 0 0 0 0 0 0 0 | HR RE 4 2 0 0 10 3 10 3 2 27 9 14 4 2 1 2 6 10 10 15 3 1 1 1 1 1 7 | SH 0 0 0 0 0 0 0 0 0 | SF HB 1 0 0 0 1 0 0 0 0 0 0 0 0 0 0 0 0 0 0 | BB 19 1 3 3 19 2 21 29 29 39 8 68 63 60 9 9 5 5 67 5 | \$0 37 3 8 8 58 6 6 78 67 125 92 25 118 46 8 8 23 13 92 17 | SB CS 1 2 0 0 0 1 0 1 1 1 1 1 1 1 0 25 8 6 1 19 6 1 12 9 6 11 2 9 6 11 2 9 6 11 2 9 6 11 2 9 6 11 2 9 6 10 1 2 2 0 10 1 2 2 1 | E 2 2 1 1 2 1 5 5 3 15 5 4 4 0 0 0 0 0 0 0 0 0 0 0 0 0 0 0 0 |

DID YOU Know?

...that Roy Smalley, Chili Davis, Ryan Doumit, Kennys Vargas and Jorge Polanco are the only five Twins ever to hit home runs from both sides of the plate in the same game. Smalley connected left-handed in the third inning off Boston's Rob Woodward and right-handed in the seventh off Joe Sambito May 30, 1986 in the Metrodome. Davis hit his first right-handed in the sixth inning off Kansas City's Chris Haney and left-handed in the eighth off Steve Shifflett October 2, 1992 at Kauffman Stadium. Doumit hit his first left-handed in the second inning off Kansas City's Jeremy Guthrie and right-handed in the sixth inning off Tim Collins July 22, 2012 at Kauffman Stadium. Vargas hit his first left-handed in the second inning off Houston's Doug Fister and his second in the eighth inning right-handed off Tony Sipp in the first game of a doubleheader on August 11, 2016 at Target Field. Polanco homered from the left side of the plate in the third inning against Chicago-AL's James Shields and from the right side in the seventh inning against Aaron Bummer on August 29, 2017 at Target Field.

TOTALS

| | | | | | 200 | 21 | T١ | NI | NS S | TAT | IST | CS | | | | | | | |
|-------------------------|----|----|--------|-----|-----|----|----|----|------------|--------|------|------|-----|-------|-------|-----|---|------|--------------|
| Pitching: (7th in A.L.) | | | | | | | | | | | | | | | | | | | |
| PLAYER | W | | L ERA | G | GS | CG | SH | SV | 1 | P F | l F | R ER | HF | R H | B BB | SO | W | P BK | |
| Balfour | 0 | (| 13.50 | 2 | 0 | 0 | 0 | 0 | 2. | 2 3 | | 1 4 | 1 2 | 2 | 0 3 | 2 | - | 0 0 | .333 |
| Carrasco | 4 | | 3 4.64 | 56 | 0 | 0 | 0 | 1 | 73. | 2 77 | 40 | | | 3 | 0 30 | 70 | | 7 1 | .277 |
| Cressend | 3 | 2 | 2 3.67 | 44 | 0 | 0 | 0 | 0 | 56. | |) 24 | 23 | . 6 | 5 | 1 16 | 40 | | 2 0 | .237 |
| Duvall | 0 | (| 7.71 | 8 | 0 | 0 | 0 | 0 | 4. | 2 7 | | 4 | 1 | l | 0 2 | 4 | | 1 0 | .368 |
| Fiore | 0 | 1 | 5.68 | 4 | 0 | 0 | 0 | 0 | 6. | | | 4 | . (|) | 0 2 | 5 | (| 0 0 | .208 |
| Guardado | 7 | 1 | 3.51 | 67 | 0 | 0 | 0 | 12 | 66. | 2 47 | 27 | 26 | | 5 | 1 23 | 67 | 4 | 4 0 | .197 |
| Hawkins | 1 | | 5.96 | 62 | 0 | 0 | 0 | 28 | 51. | 1 59 | 34 | 34 | . 3 | 3 | 1 39 | 36 | | 7 0 | .291 |
| Johnson | 1 | 2 | 8.28 | 7 | 4 | 0 | 0 | 0 | 25. 19. | 0 32 | 25 | 23 | | 5 | 5 13 | 17 | | 1 0 | .323 |
| Jones | 1 | (| 3.26 | 24 | 0 | 0 | 0 | 2 | 19. | 1 27 | | 3 7 | | 3 | 0 7 | 15 | | 0 0 | .333 |
| Lohse | 4 | 7 | 7 5.68 | | 16 | 0 | 0 | 0 | 90. | 1 102 | 60 | | 16 | | 8 29 | 64 | | 5 0 | .333 .284 |
| Mays | 17 | 13 | 3.16 | 34 | 34 | 4 | 2 | 0 | 233. | 2 205 | 87 | 82 | 2. | 5 | 5 64 | 123 | 1 | 1 0 | .235 |
| Miller | 1 | | 4.81 | 45 | 0 | 0 | 0 | 0 | 48. | 2 54 | 30 | 26 | | 5 | 1 20 | 30 | | 1 0 | .283 |
| Milton | 15 | 7 | 7 4.32 | 35 | 34 | 2 | 1 | 0 | 220. | 2 222 | 109 | 106 | 35 | | 5 61 | 157 | | 2 0 | .257 |
| Radke | 15 | 11 | 3.94 | 33 | 33 | 6 | 2 | 0 | 226. | 0 235 | 105 | 99 | 24 | 1 1 | 0 26 | 137 | | 4 1 | .271 |
| Redman | 2 | | 4.22 | 9 | 9 | 0 | 0 | 0 | 49. | 0 57 | 26 | 3 23 | (| 5 | 0 19 | 29 | | 6 0 | .286 .325 |
| Reed | 4 | (| 5.19 | 12 | 12 | 0 | 0 | 0 | 67. | 2 92 | 45 | 39 | 12 | 2 | 4 14 | 43 | | 1 0 | .325 |
| Rincon | 0 | (| 6.35 | 4 | 0 | 0 | 0 | 0 | 5. | 2 | | . 4 | | ĺ | 0 5 | 4 | | 0 0 | .318 |
| Romero | 1 | 1 | 4 6.23 | 14 | 11 | 0 | 0 | 0 | 65. | 0 71 | . 48 | 3 45 | 10 |) | 1 24 | 39 | | 1 0 | .277 |
| Santana | 1 | (| 4.74 | 15 | 4 | 0 | 0 | 0 | 43. | 2 50 |) 25 | 5 23 | . 6 | } | 3 16 | 28 | | 3 0 | .292 |
| Thomas | 0 | 2 | 9.37 | 5 | 5 | 0 | 0 | 0 | 16. | 1 20 | 17 | | | 5 | 1 14 | 6 | | 2 0 | .303 |
| Wells | 8 | | 5.11 | 65 | 0 | Ö | 0 | 2 | 68. | 2 72 | 39 | 39 | 12 | 2 1 | 0 18 | 49 | | Ö Ö | .273 |
| TOTALS | 85 | 77 | 7 4.51 | 162 | | 12 | 8 | 45 | 1441. | 1 1494 | 766 | 723 | 192 | 2 5 | 6 445 | 965 | 5 | B 2 | .268 |

| | | | 2 | 200 | 2 T | WIN | s s | TA | TIS | TIC | S | | | | | | | |
|------------------------|------|-----|------|-----|------|-----|-----|-----|-----|-----|----|----|-----|------|------|----|----|-------------------|
| Batting: (5th in A.L.) | • | | | | | | | | | | | | | | | | | |
| PLAYER | AVG | G | AB | R | Н | 2B | 3B | HR | RBI | SH | SF | HB | BB | SO | SB | CS | E | OB |
| Blake | .200 | 9 | 20 | 2 | 4 | 1 | 0 | 0 | 1 | 0 | 0 | 0 | 2 | 7 | 0 | 0 | 2 | .27 |
| Buchanan | .252 | 44 | 135 | 19 | 34 | 5 | 1 | 5 | 15 | 0 | 0 | 2 | 6 | 33 | 2 | 1 | 0 | .29 .28 .31 |
| anizaro | .214 | 38 | 112 | 14 | 24 | 8 | 1 | 0 | 11 | 1 | 2 | 1 | 10 | 22 | 0 | 1 | 3 | .28 |
| uddyer | .259 | 41 | 112 | 12 | 29 | 7 | 0 | 4 | 13 | 1 | 1 | 1 | 8 | 30 | 2 | 0 | 1 | |
| uzman | .273 | 148 | 623 | 80 | 170 | 31 | 6 | 9 | 59 | 8 | 6 | 2 | 17 | 79 | . 12 | 13 | 12 | .29 |
| locking | .250 | 102 | 260 | 28 | 65 | 13 | 0 | 2 | 25 | 4 | 5 | 1 | 24 | 44 | 0 | 2 | 10 | .31 |
| lunter | .289 | 148 | 561 | 89 | 162 | 37 | 4 | 29 | 94 | 0 | 3 | 5 | 35 | 118 | 23 | 8 | 3 | .33 |
| ones | .300 | 149 | 577 | 96 | 173 | 37 | 2 | 27 | 85 | 4 | 6 | 2 | 37 | 129 | 6 | 7 | 5 | .34 |
| ielty | .291 | 112 | 289 | 49 | 84 | 14 | 3 | 12 | 46 | 0 | 2 | 5 | 52 | 66 | 4 | 1 | 0 | .40 |
| oskie | .267 | 140 | 490 | 71 | 131 | 37 | 3 | 15 | 69 | 0 | 5 | 9 | 72 | 127 | 10 | 11 | 12 | .36 |
| amb | .100 | 7 | 10 | 0 | 1 | 0 | 0 | 0 | 0 | 0 | 0 | 0 | 0 | 2 | 0 | 0 | 0 | .10 |
| ecroy | .260 | 63 | 181 | 19 | 47 | 11 | 1 | 7 | 27 | 0 | 2 | 0 | 13 | 38 | 0 | 2 | 1 | .30 |
| lientkiewicz | .261 | 143 | 467 | 60 | 122 | 29 | 1 | 10 | 64 | 0 | 7 | 6 | 74 | 69 | 1 | 2 | 5 | .36 |
| lohr | .269 | 120 | 383 | 55 | 103 | 23 | 2 | 12 | 45 | 2 | 0 | 1 | 31 | 86 | 6 | 3 | 2 | .32 |
| lorris | .000 | 4 | 7 | 0 | 0 | 0 | 0 | 0 | 0 | 0 | 0 | 0 | 0 | 1 | 0 | 0 | 0 | .00 |
| Irtiz | .272 | 125 | 412 | 52 | 112 | 32 | 1 | 20 | 75 | 0 | 8 | 3 | 43 | 87 | 1 | 2 | 1 | .33 |
| ierzynski | .300 | 130 | 440 | 54 | 132 | 31 | 6 | 6 | 49 | 2 | 3 | 11 | 13 | 61 | 1 | 2 | 3 | .33 |
| rince | .224 | 51 | 125 | 14 | 28 | 7 | 1 | 4 | 16 | 3 | 2 | 4 | 14 | 26 | 1 | 3 | 1 | .31 |
| estovich | .308 | 8 | 13 | 3 | 4 | 0 | 0 | 1 | 1 | 0 | 0 | 0 | 1 | 4 | 1 | 0 | 0 | .35 |
| ivas | .256 | 93 | 316 | 46 | 81 | 23 | 4 | 4 | 35 | 8 | 0 | 3 | 19 | 51 | 9 | 4 | 5 | .30 |
| yan | .091 | 7 | 11 | 3 | 1 | 0 | 0 | 0 | 0 | 0 | 0 | 0 | 0 | 2 | 0 | 0 | 0 | .09 |
| ears | .333 | 7 | 12 | 2 | 4 | 2 | 0 | 0 | 0 | 0 | 0 | 0 | 0 | 1 | 0 | 0 | 0 | .33 |
| alentin | .500 | 4 | 4 | 0 | 2 | 0 | 0 | 0 | 0 | 0 | 0 | 0 | 0 | 0 | 0 | 0 | 0 | .50 |
| TOTALS | .272 | 161 | 5582 | 768 | 1518 | 348 | 36 | 167 | 731 | 34 | 52 | 56 | 472 | 1089 | 79 | 62 | 74 | .33 |

| Pitching: (6th in A.L.) |) | | | | | | | | | | | | | | | | | | |
|-------------------------|----|----|-------|-----|----|-----|-----|-----|--------|------|-----|-----|------|----|-----|------|----|-----|------|
| PLAYER | W | L | ERA | G | GS | CG | SH | SV | IP | Н | R | ER | HR | HB | BB | SO | WP | BK | BAA |
| Cressend | 0 | 1 | 5.91 | 23 | 0 | 0 | 0 | 0 | 32.0 | 40 | 25 | 21 | . 6 | 1 | 19 | 22 | 1 | 0 | .305 |
| Fiore | 10 | 3 | 3.16 | 48 | 2 | 0 | 0 | 0 | 91.0 | 74 | 32 | 32 | 10 | 5 | 43 | 55 | 2 | 0 | .224 |
| Frederick | 0 | 0 | 10.03 | 8 | 0 | 0 | 0 | 0 | 11.2 | 13 | 13 | 13 | 3 | 0 | 10 | 5 | 2 | 0 | .283 |
| Guardado | 1 | 3 | 2.93 | 68 | 0 | 0 | 0 | 45 | 67.2 | 53 | 22 | 22 | 9 | 1 | 18 | 70 | 0 | 0 | .215 |
| Hawkins | 6 | 0 | 2.13 | 65 | 0 | 0 | 0 | 0 | 80.1 | 63 | 23 | 19 | 5 | 0 | 15 | 63 | 5 | 0 | .217 |
| Jackson | 2 | 3 | 3.27 | 58 | 0 | 0 | 0 | 0 | 55.0 | 59 | 20 | 20 | 5 | 4 | 13 | 29 | 2 | 0 | .284 |
| Kinney | 2 | 7 | 4.64 | 14 | 12 | . 0 | 0 | . 0 | 66.0 | 78 | 39 | 34 | 13 | 1 | 33 | 45 | 5 | . 0 | .295 |
| Lohse | 13 | 8 | 4.23 | 32 | 31 | 1 | 1 | 0 | 180.2 | 181 | 92 | 85 | 26 | 9 | 70 | 124 | 8 | 0 | .259 |
| Mays | 4 | 8 | 5.38 | 17 | 17 | . 1 | . 1 | 0 | 95.1 | 113 | 60 | 57 | . 14 | 2 | 25 | 38 | 6 | 0 | .292 |
| Miller | 0 | 0 | | 5 | 0 | . 0 | . 0 | 0 | 4.0 | | 2 | 2 | 0 | 0 | 2 | 3 | 0 | . 0 | .294 |
| Milton | 13 | 9 | 4.84 | 29 | 29 | . 2 | . 1 | . 0 | 171.0 | 173 | 96 | 92 | . 24 | 3 | 30 | 121 | 4 | . 0 | .258 |
| Radke | 9 | 5 | 4.72 | 21 | 21 | 2 | . 1 | 0 | 118.1 | 124 | 64 | 62 | 12 | 7 | 20 | 62 | 0 | 0 | .272 |
| | 15 | 7 | 3.78 | 33 | 32 | . 2 | . 1 | 0 | 188.0 | 192 | 89 | | 32 | 6 | 26 | 121 | 1 | . 1 | .259 |
| Rincon | 0 | 2 | 6.28 | 10 | 3 | . 0 | 0 | . 0 | 28.2 | 44 | 23 | 20 | 5 | 0 | 9 | 21 | 2 | . 0 | .352 |
| Rodriguez | 0 | 1 | 14.73 | 4 | 0 | 0 | 0 | 0 | 3.2 | 8 | 6 | 6 | 0 | 0 | 4 | 1 | 0 | 0 | .421 |
| Romero | 9 | 2 | 1.89 | 81 | 0 | . 0 | . 0 | 1 | 81.0 | | 17 | 17 | 3 | 4 | 36 | 76 | 9 | . 0 | .213 |
| Santana | 8 | 6 | 2.99 | 27 | 14 | 0 | 0 | . 1 | 108.1 | 84 | 41 | 36 | . 7 | 1 | 49 | 137 | 15 | 2 | .212 |
| Trombley | 0 | 1 | | 5 | 0 | . 0 | 0 | 0 | 4.0 | | | | 2 | 0 | 1 | 3 | 0 | 0 | .455 |
| Wells | 2 | 1 | 5.90 | 48 | 0 | 0 | 0 | 0 | 58.0 | 78 | 41 | 38 | 8 | 1 | 16 | 30 | 0 | 0 | .325 |
| TOTALS | 94 | 67 | 4 12 | 161 | | 8 | 9 | 47 | 1444 2 | 1454 | 712 | 662 | 184 | 45 | 439 | 1026 | 62 | 3 | 261 |

| PITCHER | DATE | OPPONENT | OPPOSING PITCHER | RESULT |
|-----------------|---------|----------------|------------------|--------------------------------|
| Vic Albury | 7-12-75 | at New York-AL | Pat Dobson | Strikeout |
| Bill Campbell | 7-12-75 | at New York-AL | Pat Dobson | Strikeout |
| Ray Fontenot | 8-24-86 | Toronto | Tom Henke | Strikeout |
| Allan Anderson# | 6-13-89 | Seattle | Jerry Reed | Strikeout |
| Matt Garza | 7-6-07 | at Chicago-AL | Gavin Floyd | Strikeout, Groundout, Sac-Bunt |
| Bobby Korecky | 5-19-08 | Texas | Frank Francisco | Single |
| Kevin Correia# | 8-2-13 | Houston | Dallas Keuchel | Sacrifice Bunt |

| | | | | 200 | 3 T | WIN | SS | TAT | S | rics | | | | | | | |
|---|------------------------------|----------------------|----------------------|--------------------|---------------------|------------------|-----------------------|-----------------------------|------------------------|-----------------------|-----------------|--------------|-----------------|-------------------|-------------------|-----------------------|---|
| atting: (3rd in A.L.) | , | | | | | | | | | | | | | | | | |
| AYER | AVG | G | AB | R | н | 2B | 3B | HR | RBI | SH S | F HB | ВВ | SO | SB | CS | E | |
| owen | .100 | 7 | 10 | 0 | 1 | 0 | 0 | 0 | 1 | 0 | 1 0 | 0 | 4 | 0 | 0 | 1 | |
| ıddyer | .245 | 34 | 102 | 14 | 25 | 1 | 3 | 4 | 8 15 | 0 | 0 0 | 12 | 19 | 1 | 1 | 1 | |
| rd | .329 | 30 | 73 | 16 | 24 | 7 | 1 | 3 | 15 | 1 | 0 1 | 8 | 9 | 2 | 0 | 3 | |
| mez | .251 | 53 | 175 | 14 | 44 | 9 | 3 | 1 | 15 | 2 | 1 0 | | 13 | 2 | 1 | 3 | |
| uzman | .268 | 141 | 534 | 78 22 | 143 | 15 | 14 | 3 | 53 | 12 | 4 5 | 30 | 79 | 18 | 9 | 11 | |
| ocking | .239 | 69 | 188 | | 45 | 10 | 2 | 3 | 22 | 3 | 3 0 | 15 | 37 | 0 | 1 | 3 | |
| ınter | .250 | 154 | 581 | 83 | 145 | 31 | 4 | 26 | 102 | 0 | 6 5 | 50 | 106 | 6 | 7 | 4 | 2 |
| nes | .304 | 136 | 517 | 76 | 157 | 33 13 | 1 | 16 | 69 | 1 | 54 | 21 | 105 | 13 | 1 | 5 | : |
| elty | .252 .292 | 75 131 | 238 | 40 76 | 60 137 | 13 | <u>V</u> | 9 14 | 32 69 | <u>v</u> | 13 | 42 77 | 56 113 | 6 | | ² | : |
| ıskie | 292 | 106 | 469 345 | | 13/ | 29 | | 14 17 | 64 | <u>V</u> | 0 4 | 25 | 113 | 11 | 5 | 9 | 2 |
| croy ientkiewicz | | 138 | 487 | 39 67 | 146 | 38 | | <u> /</u> | 65 | | ¿ | 25 | <u>02</u> 55 | | | | |
| ohr | .250 | 111 | 348 | 50 | 87 | 22 | | 10 | 36 | | 3 1 | 74 | 106 | | | 4 | |
| orneau | | 40 | 106 | 14 | 24 | 44 | | 4 | 16 | | 0 0 | 9 | 30 | j | / | º | |
| erzynski | .312 | 137 | 487 | 63 | 152 | 35 | | 11 | 74 | | 5 15 | 24 | 55 | | | | |
| ieto | .091 | 7 | 11 | 1 | 172 | | | | | ···- | ö ö | 24 | 4 | | | | |
| ince | .200 | 19 | 40 | 1 | 8 | | | | 5 | 2 | 0 2 | 5 | | | 0 | | |
| stovich | .283 | 20 | 53 | 10 | 15 | 2 | | ···· | | ··· | ň | 10 | 12 | | | ŏ | |
| /as | .259 | 134 | 475 | 69 | 123 | 16 | 9 | 8 | 43 | <u>š</u> | 3 5 | 30 | 65 | 17 | <u>ў</u> | 10 | |
| an | .393 | 27 | 61 | 13 | 24 | | | 5 | 13 | <u>ö</u> | i | 6 | 12 | | ·····ή··· | 10 | |
| ars | .246 | 27 23 | 61 65 | 13 | 16 | | | <u>ž</u> | iĭ | ö | îř | | 12 15 | 2 | ·····. | ·····j | |
| ewart | .322 | 65 | 270 | 43 | 87 | 22 | | 6 | 38 | 2 | 3 4 | 25 | 36 | 3 | 4 | ·····i | |
| ITALS | .277 | 162 | 5655 | 801 | 1567 | 318 | 45 | 155 | 755 | 42 | 2 63 | 512 | 1027 | 94 | 44 | 74 | |
| itching: (7th in A.L.) | | | | | | | | | | | | | | | | | |
| AYER | W L | ERA | G | GS | CG SI | | IP | Н | | | R HR | НВ | ВВ | SO | WP | BK | |
| ıldwin | 0 1 | 5.40 | 10 | 0 | 0 (| 1 | 15.0 | 21 | | 10 | 9 6 | 0 | 4 | 7 | 0 | 0 | |
| lfour | 1 0 | 4.15 | 17 | 1 | 0 (| | 26.0 | 23 | | 12 1 | 2 4 | 0 | 14 | 30 | 0 | 0 | |
| tters | 0 0 | 0.00 | 5 | 0 | 0 (| 0 | 6.0 | 2 | | 0 | 0 0 | 1 | 1 | 1 | 0 | 0 | |
| ore | 1 1 | 5.50 | 21 | 0 | 0 (| | 36.0 | 32 | | 25 2 | 2 5 | 3 | 21 | 23 | 3 | 0 | |
| ardado | 3 5 | 2.89 | 66 | 0 | 0 (| 41 | 65.1 | 50 | | 22 2 | 1 7 | 0 | 14 15 | 60 | 5 | 0 | |
| wkins | 9 3 | 1.86 | 74 | Ö | 0 (| | 77.1 | 69 | | 20 1 | 6 4 | 1 | | 75 | 5 | Ò | |
| hnson | 0 1 | 47.25 | 2 | 0 | 0 (| | 1.1 | 8 | | 8 | 7 1 | 0 | 1 | 0 | 1 | 0 | |
| hse | 14 11 | 4.61 | 33 | 33 | 2 | 0 | 201.0 | 211 | 10 | 07 10 | | 5 | 45 | 130 | 10 | 1 | |
| ays | 8 8 | 6.30 | 31 | 21 | 0 (| | 130.0 | 159 | | | 1 21 | 4 | 39 | 50 | 3 | 0 | |
| ilton | 1 0 | 2.65 | 3 | 3 | 0 (| 0 | 17.0 | 15 | | 5 | 5 2 | 0 | 1 | 7 | 0 | 0 | |
| akamura | 0 0 | 7.82 | 12 | 0 | 0 (| | 12.2 | 20 | | | 1 4 | 1 | 2 | 14 | 0 | 0 | |
| '0SC0 | 11. | 5.79 | 8 | 0 | 0 (| | 4.2 | 4 | | .3 | 3 0 | 1 | 5 | 3 | 3 | 0 | |
| ılido | 0 1 | 4.02 | 7 | 1 | 0 (| | 15.2 | 15 | | 9 | 7 0 | 0 | 3 | 6 | 1 | 0 | |
| adke | 14 10 | 4.49 | 33 | 33 21 | 3 | 0 | 212.1 | 242 | | 11 10 | | 5 | 28 | 120 71 | 0 | 0 | |
| eed | 6 12 | 5.07 | 27 | 21 | 2 | 0 | 135.0 | 155 | | 80 7 | 6 21 | 5 | 29 | | 3 | 0 | |
| ncon | 5 6 13 8 | 3.68 | 58 | 0 | 0 (| | 85.2 | 74 | | | 5 5 | 4 | 38 | 63 | | 0 | |
| ogers | 13 8 | 4.57 | 33 73 | 31 | 0 (| | 195.0 | 227 | | 08 | 9 22 5 7 | 11 | 50 | 116 | 6 | 4 | |
| omero | 2 0 | 5.00 | | 0 | 0 (| | 63.0 | 66 | | | | 6 | 42 | 50 | 9 | 2 | |
| intana | 12 3 | 3.07 | 45 | 18 | 0 (| | 158.1 | 127 | | | 4 17 | 3 | 47 | 169 | 6 | | |
| omas | 0 1 | 7.71 | 3 | 0 | 0 (| | 4.2 | 6 | | 4 | 4 1 | 0 | 3 | 2 | 0 | 0 | |
| ITALS | 90 72 | 4.41 | 162 | | 7 : | 45 | 1462.0 | 1526 | 7: | 58 71 | 6 187 | 50 | 402 | 997 | 62 | 9 | |
| | | | - 5 | 200 | 4 T | WIN | SS | TAT | IST | rics | | | | | | | ĺ |
| atting: (11th in A.L.) | | | | | | | | | | | | | | | | | |
| AYER | .083 | G | AB 12 | R | H | 2B | 3B | HR | RBI 1 | SH S | 0 0 | BB 1 | SO | SB | CS | E | |
| rtlett | .083 | 8 114 | 315 | 2 36 | 1 | 0 19 | 0 | 0 10 | <u>1</u> | | 0 0 | <u>1</u> . | | 2 | 0 | <u>Z</u> | |
| anco rders | .206 | 19 | 42 | 36 | 65 12 | 4 | | 10 | <u>3/</u> | | ፈ | 21 | 10 | 2 | 3 | | |
| wen | | 19 | 27 | 3 | 12 | | | | 2 | | 0 0 | 4 | 10 | . | | j | |
| iddyer | .263 | 115 | 339 | | 3 89 | 22 | | 12 | 4 45 | | 1 3 | 37 | 74 | 5 | 5 | 10 | |
| rd | 293 | 154 | 569 | 49 89 | 170 | 31 | | 12 15 | 4 5 | 5 | 7 13 | 37 67 | 74 75 | 5 20 | | 4 | |
| iu izman | .274 | 145 | 576 | 84 | 158 | 31 | | 8 | 46 | | ή ¹³ | 30 | 64 | 10 | | 12 | |
| nter | | 138 | 520 | <u>04</u> | 141 | 37 | | o 23 | 81 | | ÷‡ | 40 | 101 | | ÿ | 4 | |
| les | .271 .254 | 151 | 555 | 69 | 141 | | | <u>23</u> | | | i 10 | 40 | 117 | 21 13 | 10 | ·····] ·· | |
| skie | .251 | 118 | 422 | 68 | 106 | 24 | | 25 | 71 | ····ī | 5 12 | 49 | 103 | 13 | 3 | ····· <u>r</u> i | |
| bel | .300 | 23 | 60 | 10 | 18 | 2 | ·····- | 23 | ··:/ 1 ···· | <u>v</u> | 1 0 | 6 | 9 | ······j | | | |
| Groy | | 23 | 264 | 25 | | 14 | | ···· | 39 | <u>წ</u> | ĝ | 16 | | | ·····. | ······ | |
| uer | .308 | 35 | 107 | 18 | 33 | 8 | ······ř·· | 6 | 17 | <u>ö</u> | รุ้รั | 10 | 14 | ·····j··· | | | |
| uei entkiewicz | .246 | 78 | 284 | 34 | 33 70 | 18 | | 5 | 25 | | 1 3 | 38 | 38 | ····-; | 2 | 4 4 | |
| | .271 | 74 | 280 | 34 | 76 | 17 | | 19 | <u>23</u> | | ģ | 30. 28 | 56 54 | ···· ' | ···· ' | | |
| rneau | .256 | 77 | 172 | 39 22 | 44 | 14 | | 2 | 22 | ····ř······ | δ······δ | 29 | 31 | ·····j··· | ·····j | | |
| orneau | | | | | | | | | | | | | | | | | |
| orneau ferman | | | 59 | | | 1 | n | | | 2 | 1 0 | 10 | 3 | 1 | 1 | 2 | |
| rneau erman eda | .339 | 30 | 59 32 | 16 4 | 20 | | 0 | 2 | 7 | 2 | 1 0 | 10 | 3 | 1 | 1 | 2 n | |
| rneau erman da eto | .339 .250 | 30 16 | 59 32 | 16 | 20 8 | 1 1 | 0 | 2 1 | 7 4 | 0 | 1 0 | 3 | | 1 0 | 1 | 2 0 | |
| rneau erman da eto nto | .339 .250 .253 | 30 16 38 | 59 32 91 | 16 4 17 | 20 8 23 | 1 1 0 | 0 0 0 | 2 1 2 | 7 4 12 | 0 0 0 | 1 0 0 0 | 3 12 | 19 | 1 0 6 | 1 1 0 | 2 0 1 | |
| rneau erman da eto nto stovich | .339 .250 .253 .255 | 30 16 38 29 | 59 32 91 47 | 16 4 17 9 | 20 8 23 12 | 1 1 0 3 | 0 0 0 0 | 2 1 2 2 | 7 4 12 6 | 2 0 0 0 | 1 0 | 3 12 4 | 19 10 | 0 | 1 1 0 0 | 2 0 1 0 | |
| orneau ferman eda leto Into stovich vas an | .339 .250 .253 | 30 16 38 | 59 32 91 | 16 4 17 | 20 8 23 | 1 1 0 | 0 0 0 0 5 | 2 1 2 2 10 0 | 7 4 12 | 2 0 0 0 5 | 1 0 0 0 | 3 12 | 19 | | | 2 0 1 0 3 | |

DID YOU Know?

...that Rich Rollins, Zoilo Versalles, Tony Oliva, Don Mincher and Harmon Killebrew each homered in the 7th inning, June 9, 1966 vs. Kansas City. The five home runs in an inning are an American League record. They became the first American League team to hit five home runs in an inning. The feat has been accomplished seven times in MLB history, most recently by the New York Yankees in 2020.

Ryan Stewart Tiffee

.266

162 5623

780 1494

| Pitching: (1st in A.L.) LAYER Jalfour Jeimel Jeime | W L 4 1.1 0 0 0.3 3 0 0.3 3 0 0.5 6 5 9 1 3 2 3 5 6 1 1 2 6 1 1 6 6 2 70 AVG AVG AVG AVG AVG 239 241 170 263 264 | ERA 4 35 20 2 00 7 36 6 18 5 34 5 18 2 63 3 45 0 3 5 16 8 8 7 4 21 16 8 8 4 .03 | 36 36 37 22 4 55 12 9 35 73 6 34 77 48 48 33 33 33 33 33 36 36 36 37 48 37 48 48 48 48 48 48 48 48 48 48 48 48 48 | | CG SH 0 0 0 0 0 0 0 0 0 0 0 0 0 0 0 0 0 0 | SV 00 0 | P 39.1 1.2 27.0 7.1 50.0 194.0 123.1 11.1 219.2 82.0 74.1 | H 35 8 17 12 50 68 22 240 163 163 16 229 52 84 | R 19 8 6 6 28 40 13 128 76 14 13 92 27 | ER 19 8 6 6 6 28 35 12 115 71 13 11 85 24 | HR 4 1 2 0 0 5 12 5 28 17 3 2 2 3 5 5 | HB 2 0 0 1 1 2 1 1 7 7 5 5 2 1 1 6 6 6 1 1 | 21 2 12 6 23 15 6 76 33 23 4 26 26 29 | \$0 42 2 14 6 37 36 11 111 60 89 9 | WP 3 0 1 1 1 3 1 0 0 0 2 5 0 2 | BK BA 0 23 0 61 0 17 0 38 0 26 0 31 0 29 0 30 0 32 0 31 0 29 0 30 0 32 0 32 0 32 0 26 |
|--|--|---|---|---|---|--|---|--|---|--|---|--|--|---|---|---|
| LAVER lasfour leining laft in ALL) laver bernatty arriett permet | 4 1 1 0 0 0 0 1 3 0 0 0 1 1 1 1 2 0 0 1 1 1 8 1 1 1 2 0 0 0 0 0 1 1 1 8 1 1 1 2 0 0 0 1 1 1 8 1 1 1 2 0 0 0 0 1 1 1 8 1 1 1 1 8 1 1 1 1 1 1 1 | 4.35 43.20 2.00 7.36 5.04 6.18 5.68 5.34 1.62 8.74 2.63 4.50 2.61 4.21 16.88 4.03 | 36 3 22 4 55 12 9 35 39 73 6 34 77 48 74 34 33 162 | 0 0 0 1 1 0 9 2 34 15 0 0 34 0 0 0 3 4 0 0 | 0 0 0 0 0 0 0 0 0 0 0 0 0 0 0 0 0 0 0 | 0 0 0 0 1 0 0 0 0 0 0 44 0 0 | 39.1 1.2 27.0 7.1 50.0 51.0 19.0 194.0 123.1 72.1 11.1 219.2 82.0 70.0 | 35. 8 17 12. 50 68 22 240 163 48 48 229 52 | 8 6 28 40 13 128 76 14 13 92 | 19 8 6 6 28 35 12 115 71 13 11 85 | 4 1 2 0 5 | | 21 2 12 6 23 15 6 76 33 23 4 26 | 42 2 14 6 37 36 11 111 60 89 9 | 3 0 1 1 3 1 0 6 2 | 0 23 0 61 0 17 0 38 0 26 0 31 0 29 0 30 0 32 0 18 0 33 0 26 |
| Jalfour Jalfour Jariour Jariou | 4 1 1 0 0 0 0 1 3 0 0 0 1 1 1 1 2 0 0 1 1 1 8 1 1 1 2 0 0 0 0 0 1 1 1 8 1 1 1 2 0 0 0 1 1 1 8 1 1 1 2 0 0 0 0 1 1 1 8 1 1 1 1 8 1 1 1 1 1 1 1 | 4.35 43.20 2.00 7.36 5.04 6.18 5.68 5.34 1.62 8.74 2.63 4.50 2.61 4.21 16.88 4.03 | 36 3 22 4 55 12 9 35 39 73 6 34 77 48 74 34 33 162 | 0 0 0 1 1 0 9 2 34 15 0 0 34 0 0 0 3 4 0 0 | 0 0 0 0 0 0 0 0 0 0 0 0 0 0 0 0 0 0 0 | 0 0 0 0 1 0 0 0 0 0 0 44 0 0 | 39.1 1.2 27.0 7.1 50.0 51.0 19.0 194.0 123.1 72.1 11.1 219.2 82.0 70.0 | 35. 8 17 12. 50 68 22 240 163 48 48 229 52 | 8 6 28 40 13 128 76 14 13 92 | 19 8 6 6 28 35 12 115 71 13 11 85 | 4 1 2 0 5 | | 21 2 12 6 23 15 6 76 33 23 4 26 | 42 2 14 6 37 36 11 111 60 89 9 | 3 0 1 1 3 1 0 6 2 | 0 23 0 61 0 17 0 38 0 26 0 31 0 29 0 30 0 32 0 18 0 33 0 26 |
| Jeimel Train Jurbin Jur | 0 0 0 3 0 0 3 0 0 0 0 0 0 0 0 0 0 0 0 0 | 43.20 2.00 7.36 5.04 6.18 5.68 5.34 5.162 2.63 3.51 2.63 4.50 3.51 2.63 4.21 16.88 4.03 | 3 22 4 55 12 9 35 35 39 73 6 4 77 48 74 33 3 3 162 | 0 0 1 0 9 2 34 15 0 0 34 0 0 34 0 | 0 0 0 0 0 0 0 0 0 0 0 0 0 0 0 0 0 0 0 | 0 0 0 1 0 0 0 0 44 0 0 2 0 0 | 1.2 27.0 7.1 50.0 51.0 19.0 194.0 123.1 11.1 219.2 82.0 70.0 | 8 17 12 50 68 22 240 163 48 16 229 52 | 8 6 28 40 13 128 76 14 13 92 | 8 6 6 28 35 12 115 71 13 11 85 24 | 1 2 0 5 12 | 2 0 1 0 1 2 1 7 5 2 1 6 | 2 12 6 23 15 6 76 33 23 4 26 | 2 14 6 37 36 11 111 60 89 9 | 0 1 1 3 1 0 6 2 | 0 61 0 17 0 38 0 26 0 31 0 29 0 30 0 32 0 18 0 33 0 26 |
| Jeimel Train Jurbin Jur | 3 0 0 1 3 3 3 3 2 2 5 5 9 1 1 2 2 0 0 0 1 1 8 1 1 6 2 0 0 0 1 1 8 1 1 6 2 0 0 0 0 1 1 8 1 1 6 0 0 0 0 0 0 0 0 0 0 0 0 0 0 0 0 0 | 2.00 7.36 5.04 6.18 5.68 5.34 5.18 1.62 8.74 3.48 2.63 3.51 2.61 4.21 16.88 4.03 | 3 22 4 55 12 9 35 35 39 73 6 4 77 48 74 33 3 3 162 | 0 1 0 9 2 34 15 0 0 34 0 0 34 33 0 | 0 0 0 0 0 0 0 0 0 0 0 0 0 0 0 0 0 0 0 | 0 0 0 0 0 0 0 44 0 0 2 0 1 | 27.0 7.1 50.0 51.0 19.0 194.0 123.1 72.1 11.1 219.2 82.0 70.0 | 17 12 50 68 22 240 163 48 16 229 52 | 6 28 40 13 128 76 14 13 92 | 6 28 35 12 115 71 13 11 85 | 1 2 0 5 12 5 28 17 3 2 23 | 0 1 0 1 2 1 7 5 2 1 | 12 6 23 15 6 76 33 23 4 26 | 14 6 37 36 11 111 60 89 9 | 1 1 3 1 0 6 2 5 | 0 17 0 38 0 26 0 31 0 29 0 30 0 32 0 18 0 33 0 26 |
| urbin urbin uitz pressinger perses pe | 0 1 3 3 3 3 5 9 1 3 5 9 1 1 2 2 0 0 0 1 1 2 2 3 3 7 7 4 2 2 0 6 1 4 4 8 0 0 9 2 70 4 4 7 1 2 2 2 3 9 2 4 7 1 2 2 2 3 9 2 4 7 1 2 2 5 7 2 6 7 2 6 7 2 | 7, 36 5,04 6,18 5,68 5,34 5,18 1,62 8,74 3,48 2,63 4,50 3,51 2,61 4,21 16,88 4,03 | 4 555 12 9 355 39 73 6 34 77 48 74 34 33 3 162 | 1 0 9 2 34 15 0 0 34 0 0 0 34 33 0 | 0 0 0 0 0 0 0 0 0 0 0 0 0 0 0 0 0 0 0 | 0 1 0 0 0 0 44 0 0 2 2 0 | 7.1 50.0 51.0 19.0 194.0 123.1 72.1 11.1 219.2 82.0 70.0 | 12 50 68 22 240 163 48 16 229 52 | 6 28 40 13 128 76 14 13 92 27 | 6 28 35 12 115 71 13 11 85 | 2 0 5 12 5 28 17 3 2 23 | 1 0 1 2 1 7 5 2 1 6 | 6 23 15 6 76 33 23 4 26 | 6 37 36 11 111 60 89 9 | 6 2 5 | 0 38 0 26 0 31 0 29 0 30 0 32 0 18 0 33 0 26 |
| ultz reinsinger ober in control of the control of t | 1 2 0 0 111 8 11 8 12 9 12 11 8 11 8 11 6 2 3 4 7 4 4 20 6 11 4 8 10 0 92 70 8 239 241 170 257 263 | 5.04 6.18 5.68 5.34 5.18 1.62 8.74 3.48 2.63 4.50 2.61 4.21 16.88 4.03 | 55 12 9 35 39 73 6 34 74 48 74 34 33 3 | 9 2 34 15 0 0 34 0 0 0 34 0 | 0 0 0 0 0 0 0 0 0 0 0 0 0 0 0 0 0 0 0 | 1 0 0 0 0 44 0 0 2 0 | 50.0 51.0 19.0 194.0 123.1 72.1 11.1 219.2 82.0 70.0 | 50 68 22 240 163 48 16 229 52 | 28 40 13 128 76 14 13 92 27 | 28 35 12 115 71 13 11 85 24 | 0 5 12 5 28 17 3 2 23 | 0 1 2 1 7 5 2 1 6 | 23 15 6 76 33 23 4 26 | 37 36 11 111 60 89 9 | 6 2 5 | 0 .26 0 .31 0 .29 0 .30 0 .32 0 .18 0 .33 0 .26 |
| riesisinger juerrier obse obse obse obse dutholland dathan vilido dathan vilido dathan ora ora ora ora ora dathan ora ora ora ora dathe dathan ora ora ora ora dathe dathan ora ora ora dathan o | 1 2 0 0 111 8 11 8 12 9 12 11 8 11 8 11 6 2 3 4 7 4 4 20 6 11 4 8 10 0 92 70 8 239 241 170 257 263 | 6.18 5.68 5.34 5.18 1.62 8.74 2.63 4.50 3.48 2.63 4.50 4.21 16.88 4.03 | 12 9 35 39 73 6 34 77 48 74 34 33 3 | 9 2 34 15 0 0 34 0 0 0 34 0 | 0 0 0 0 0 1 1 1 0 0 0 0 0 0 0 0 0 0 0 0 | 0 0 0 44 0 0 2 0 | 51.0 19.0 194.0 123.1 72.1 11.1 219.2 82.0 70.0 | 68 22 240 163 48 16 229 52 | 40 13 128 76 14 13 92 27 | 35 12 115 71 13 11 85 24 | 5 28 17 3 2 23 | 1 2 1 7 5 2 1 6 | 15 6 76 33 23 4 26 | 36 11 111 60 89 9 | 6 2 5 | 0 .31 0 .29 0 .30 0 .32 0 .18 0 .33 0 .26 |
| uerrier obse Mulholland lathan Vuildo da dadke dincon oo Oo Ooralis Satting: (13th in A.L.) LAVER Demathy arriett coone oord eleintz uiddyer ord eleintz uitner oones ectoy | 1 2 0 0 111 8 11 8 12 9 12 11 8 11 8 11 6 2 3 4 7 4 4 20 6 11 4 8 10 0 92 70 8 239 241 170 257 263 | 5.68 5.34 5.18 1.62 8.74 3.48 2.63 4.50 3.51 2.61 4.21 16.88 4.03 | 9 35 39 73 6 34 77 48 74 34 33 3 162 | 2 34 15 0 0 34 0 0 0 34 0 | 0 0 0 1 1 1 0 0 0 0 0 0 0 0 0 0 0 0 0 0 | 0 0 0 44 0 0 2 0 1 | 19.0 194.0 123.1 72.1 11.1 219.2 82.0 70.0 | 22 240 163 48 16 229 52 | 13 128 76 14 13 92 27 | 12 115 71 13 11 85 24 | 5 28 17 3 2 23 | 1 7 5 2 1 | 6 76 33 23 4 26 | 11 111 60 89 9 | 6 2 5 | 0 .29 0 .30 0 .32 0 .18 0 .33 0 .26 |
| obse undulopland ululopland ululo | 1 2 0 0 111 8 11 8 12 9 12 11 8 11 8 11 6 2 3 4 7 4 4 20 6 11 4 8 10 0 92 70 8 239 241 170 257 263 | 5.34 5.18 1.62 8.74 3.48 2.63 4.50 3.51 2.61 4.21 16.88 4.03 | 35 39 73 6 34 77 48 74 34 33 3 | 0 0 34 0 0 0 34 33 0 | 1 1 0 0 0 0 0 0 0 0 0 0 0 0 0 0 1 1 1 1 | 0 0 44 0 0 2 2 0 | 194.0 123.1 72.1 11.1 219.2 82.0 70.0 | 240 163 48 16 229 52 | 128 76 14 13 92 27 | 115 71 13 11 85 24 | 28 17 3 2 23 | 7 5 2 1 6 | 76 33 23 4 26 | 111 60 89 9 143 | 6 2 5 | 0 .30 0 .32 0 .18 0 .33 0 .26 |
| Mulholland lathan viildo voido | 1 2 0 0 111 8 11 8 12 9 12 11 8 11 8 11 6 2 3 4 7 4 4 20 6 11 4 8 10 0 92 70 8 239 241 170 257 263 | 5.18 1.62 8.74 3.48 2.63 4.50 3.51 2.61 4.21 16.88 4.03 | 39 73 6 34 77 48 74 34 33 3 | 0 0 34 0 0 0 34 33 0 | 0 0 0 0 1 1 0 0 0 0 0 0 1 1 1 1 0 0 | 44 0 0 2 0 1 0 | 123.1 72.1 11.1 219.2 82.0 70.0 | 163 48 16 229 52 | 76 14 13 92 27 | 71 13 11 85 24 | 17 3 2 23 5 | 5 2 1 6 | 33 23 4 26 | 60 89 9 143 | 5 0 2 | 0 .32 0 .18 0 .33 0 .26 |
| lathan Julido Jadke Jadk | 11 8 11 6 2 3 7 4 20 6 14 8 0 0 92 70 AVG 239 241 1.70 257 263 | 1.62 8.74 3.48 2.63 4.50 3.51 2.61 4.21 16.88 4.03 | 73 6 34 77 48 74 34 33 3 162 | 0 0 34 0 0 0 34 33 0 | 0 0 1 1 0 0 0 0 0 0 1 1 1 1 0 0 | 0 0 2 0 1 0 | 72.1 11.1 219.2 82.0 70.0 | 48 16 229 52 | 14 13 92 27 | 13 11 85 24 | 3 2 23 5 | 2 1 6 | 23 4 26 | 89 9 143 | 5 0 2 | 0 .18 0 .33 0 .26 |
| addec inincon oga omero omero omero omatana iliva homas OTALS Batting: (13th in A.L.) LAVER Deprathy, lartielt ooone asstro ouddyer ord ieiniz iunter ones eCroy | 11 8 11 6 2 3 7 4 20 6 14 8 0 0 92 70 AVG 239 241 1.70 257 263 | 3.48 2.63 4.50 3.51 2.61 4.21 16.88 4.03 | 6.34 77.48 74.34 33.3 162 | 34 0 0 0 34 33 0 | 1 1 0 0 0 0 0 0 0 1 1 1 1 1 0 0 0 | 0 2 0 1 0 | 219.2 82.0 70.0 | 229 52 | 92 27 | 85 24 | 2 23 5 | 6 | 26 | 143 | 0 2 | 0 .26 |
| incon one one one one one one one one one o | 11 6 2 3 7 4 20 6 14 8 0 92 70 AVG 239 241 170 257 263 | 2.63 4.50 3.51 2.61 4.21 16.88 4.03 | 34 77 48 74 34 33 3 162 | 0 0 0 34 33 0 | 0 0 0 0 1 1 1 1 0 0 | 2 0 1 0 | 82.0 70.0 | 52 | 27 | 24 | 23 | 6 | 26 | | 2 | 0 .26 |
| toa comero comer | 2 3 7 4 20 6 14 8 0 0 92 70 AVG 239 241 170 263 | 4.50 3.51 2.61 4.21 16.88 4.03 | 48 74 34 33 3 162 | 0 0 34 33 0 | 0 0 0 0 1 1 1 1 0 0 | 0 1 0 | 70.0 | | | | 5 | | | | | |
| comero amitana amitana dilva homas GTALS Batting: (13th in A.L.) LAVER bernathy arrielt coone cord eieintz under | 7 4 20 6 14 8 0 0 92 70 AVG 239 241 170 263 | 3.51 2.61 4.21 16.88 4.03 | 74 34 33 3 162 | 0 34 33 0 | 0 0 1 1 1 1 0 0 | 0 | | 84 | | | | Z | 32 | 106 | 2 | 0 .18 |
| antana ililiva homas OTALS Satting: (13th in A.L.) LAYER LAYER LAYER benathy arrilett ooone asstro oodd eichtz under | 14 8 0 0 92 70 82 70 84 10 10 10 10 10 10 10 10 10 10 10 10 10 | 2.61 4.21 16.88 4.03 | 34 33 3 162 | 34 33 0 | 1 1 1 1 0 0 | 0 | /4.1 | | 38 | 35 | 9 | 5 | 24 | 47 | | 0 .29 |
| alva homas DTALS DTALS LATTING: (13th in A.L.) LAYER bernathy artifett coone asstro uddyer ord eintz unter nees eCroy | 14 8 0 0 92 70 82 70 84 10 10 10 10 10 10 10 10 10 10 10 10 10 | 4.21 16.88 4.03 | 33 3 162 | 33 0 | 1 1 0 0 | | | 61 | 32 | 29 | 4 | 5 | 38 | 69 | 5 | 0 .22 |
| homas OTALS LAYER bernathy arrilett coone asstro uddyer ord einiz unter ones ectory | 0 0 92 70 AVG .239 .241 .170 .257 .263 | 16.88 4.03 | 162 | 0 | | 0 | 228.0 | 156 | 70 | 66 | 24 | 9 | 54 | 265 | | 0 .19 |
| OTALS Batting: (13th in A.L.) LAVER bernathly sartiett coonee sastro ouddyer ord eleintz unter ones eCroy | AVG 239 241 170 257 263 | 4.03 G 24 | 162 | | | 0 | 203.0 | 255 | 100 5 | 95 5 | 23 | 5 | 35 | 76 0 | 5 | 1 .31 0 .50 |
| Latting: (13th in A.L.) LAYER bernathy arriett coone astro uddyer ord einitz unuter ones eCroy | 239 241 170 257 263 | G 24 | 2 | 200 | 4 9 | | 1476.0 | 1523 | 715 | 661 | 167 | 54 | 431 | 1123 | 45 | 1 .26 |
| LAYER bemathy arriett oone astro uddger ord eientz uniter uniter ones eCroy | .239 .241 .170 .257 .263 | 24 | | A a T a 1 | | | | | | | 107 | 04 | 701 | 1120 | | 1 .20 |
| LAYER bernathy artlett oone astro uddyer ord eintz unter unter ones eCroy | .239 .241 .170 .257 .263 | 24 | | .00 | 5 T | WIN | S ST | TATI | STIC | S | | | | | | |
| bernathy arriett coone astro uddyer ord leintz lunter unter ecro ecro ecro ecro ecro ecro ecro ec | .239 .241 .170 .257 .263 | 24 | AB | R | н | 2B | 3B | HR RB | II SH | SF | НВ | ВВ | SO | SB | CS | E OB |
| artlett joone astro uddyer ord leintz lunter ones eCroy | .170 .257 .263 | 7.4 | 67 | 5 | 16 | 1 | 0 | | 6 3 | 1 | 1 | 7 | 9 | 2 | 0 | 2 .31 |
| oone astro uddyer ord leintz lunter ones eCroy | .170 .257 .263 | /4 | 224 | 33 | 54 | 10 | 1 | 3 1 | | 1 | 4 | 21 | 37 | 4 | 0 | 7 .31 |
| astro uddyer ord eintz unter ones eCroy | .263 | 14 | 53 | 33 3 | 9 | 0 | Ō | 0 . | 3 0 | Ō | 1 | 4 | 13 | 0 | Ö | 2 .24 |
| uddyer ord eintz unter ones eCroy | 263 | 97 | 272 | 27 | 70 | 18 | 1 | 5 3 | | 2 | 0 | 9 | 39 | 0 | 1 | 9 .27 |
| eintz unter ines eCroy | 26/ | 126 | 422 | 55 70 | 111 | 25 | 3 | 12 4 | | 3 | 3 | 41 | 93 | 3 | 4 | 15 .33 |
| unter ines eCroy | 504 | 147 | 522 | 70 | 138 | 30 | 4 | 7 5 | | 5 | . 16 | 45 | 85 | . 13 | 6 | 6 .33 |
| ones eCroy | .200 | 8 | 25 | 1 | 5 | | 0 | | 2 0 | 0 | 0 | 1 | 6 | 0 | 0 | 0 .23 |
| eCroy | .269 | 98 142 | 372 | 63 | 100 | 24 | | . 14 . 50 | | 4 | 6 | 34 | 65 | 23 | 7 | 3 .33 4 .31 |
| euroy Iauer | .249 | 101 | 523 304 | 74 33 | 130 | 22 5 | 4 | 23 7 | | 4 | 5 | 51 41 | 120 | 13 0 | 4 | 4 .51 |
| | | | | | 79 | | | 17 50 9 51 | | | 4 | | 85 | 13 | | 3 .35 |
| liller | .294 | 131 | 489 12 | 61 | 144 | 26 | <u>Z</u> | | 5U. | j | | 61 0 | 64 2 | | i | 5 .37 0 .00 |
| lorneau | .239 | 141 | 490 | 62 | 117 | 23 | 4 | 22 7 | | | | 44 | 94 | | | 8 .30 |
| unto | .239 | 112 | 394 | | 94 | 18 | | 4 2 | | | | 36 | 86 | 13 | 8 | 9 .30 |
| edmond | .311 | 45 | 148 | 45 17 | 46 | 10 | | 1 2 | | | 3 | 6 | 14 | | ŏ | 0 .35 |
| ivas | 257 | 59 | 136 | 21 | 35 | 3 | <u>ĭ</u> | ····i | | <u>ř</u> | 2 | 9 | 17 | 4 | <u>ō</u> | 2 .31 |
| odriguez | .269 | 79 | 175 | 21 | 47 | 10 | 2 | 2 2 | | 3 | <u>-</u> | 18 | 23 | 2 | 2 | 3 .33 |
| tyan | .231 | 79 57 | 117 | | 27 | 5 | Ö | 2 1 | 3 4 | î | 0 | 9 | 22 | 1 | 2 | 0 .28 |
| tewart | .274 | 132 | 551 | 69 | 151 | 27 | 3 | 10 5 | 6 1 | 5 | 8 | 34 | 73 | 7 | 5 | 4 .32 |
| iffee | .207 | 54 | 150 | 9 | 31 | 8 | 1 | 1 1 | 5 0 | 1 | 0 | 8 | 15 | 1 | 0 | 6 .24 |
| yner | .321 | 18 | 56 | 8 | 18 | 1 | 1 | 0 : | 5 0 | 0 | 0 | 4 | 4 | 2 | 0 | 0 .36 |
| Villiams | .425 | 13 | 40 | 3 | 17 | 1 | 0 | | 3 1 | 0 | 0 | 2 | 7 | 1 | 2 | 2 .45 |
| OTALS | .259 | 162 | 5564 | 688 | 1441 | 269 | 32 | 134 644 | 4 42 | 42 | 59 | 485 | 978 | 102 | 44 1 | 102 .32 |
| Pitching: (5th in A.L.) | w . | F0.4 | • | | 00 0 | eu. | | | | | ше | un. | D.P. | | we | DV |
| PITCHERS | 3 3 | 2 3 5 | 10 | | CG SH | | 53.2 | # 48 | 21 | ER 20 | HR | HB 0 | 1./ | 32 | | BK BA |
| Baker Rowner | 33 | 3.35 5.59 | 10 | 9 | 00 | | 9.2 | 48 10 | 21 | 20 | 5 | 0 | 14 | 32 | 0 | 0 .24 0 .27 |
| Bowyer Crain | 12 5 | 2.71 | | | | | 79.2 | 61 | <u>0</u> 28 | 24 | 8 | | 3 29 | 25 | | 0 .27 0 .21 |
| assner | 1 0 | 5.87 | 75 2 | | 0 0 | | 7.2 | 9 | 40 7 | 24 | | | 29 | 25 | 2 | 0 .28 |
| iuerrier | | 3.39 | 43 | '. | | | 71.2 | 71 | / 29 | 27 | | <u>ÿ</u> | 24 | 46 | 3 | 0 .25 |
| iriano | | 5.70 | 1 5 | <u>4</u> | | 0 | 23.2 | 19 | 15 | 15 | 4 | ŏ | 7 | 33 | | 0 .22 |
| ohse | 9 13 | 4.18 | 31 | 30 | 0 0 | | 178.2 | 211 | 85 | 83 | 22 | 9 | 44 | 86 | 4 | 1 .29 |
| lays | 6 10 | 5.65 | 31 | 26 | 1 1 | Ō | 156.0 | 203 | 109 | 98 | 23 | 3 | 41 | 59 | 4 | 0 .31 |
| lulholland | 0 2 | 4.27 | 49 | 0 | 0 0 | | 59.0 | 61 | 30 | 28 | 6 | 2 | 17 | 18 | 3 | 1 .27 |
| athan | 7 4 | 2.70 | 69 | 0 | 0 0 | | 70.0 | 46 | 22 | 21 | 5 | 0 | 22 | 94 | 2 | 0 .18 |
| adke | 9 12 | 4.04 | 31 | 31 | 3 1 | 0 | 200.2 | 214 | 98 | 90 | 33 | 7 | 23 | 117 | 2 | 0 .27 |
| incon | 6 6 | 2.45 | 75 | 0 | 0 0 | | 77.0 | 63 | 26 | 21 | 2 | 3 | 30 | 84 | 5 | 1 .22 |
| omero | . 4 3 | 3.47 | 68 | 0 | 00 | | 57.0 | 50 | 26 77 | 22 74 | 6 | 6 | 39 | 48 | 1 | 1 .23 |
| antana ilva | .16 7 | 2.87 3.44 | 33 27 | 33 27 | 32 | 0 | 231.2 188.1 | 180 212 | // 83 | /4 72 | 22 | 1 | 45 9 | 238 | 8 | 0 .21 0 .29 |
| OTALS | 83 79 | 3.44 | 162 | 162 | 9 8 | | 1464.1 | 1458 | 662 | 604 | 169 | 43 | 348 | 965 | 35 | 4 .26 |
| UINLO | uo /8 | 3./I | | | | | | | | | 103 | 40 | 340 | 202 | 93 | + .2b |
| | | | 2 | 200 | 6 T | WIN | IS ST | TATI | STIC | S | | | | | | |
| Batting: (1st in A.L.) | | | | | | | | | | | | | | | | _ |
| LAYER | AVG | G | AB | R | Н | 2B | 3B | HR RB | | SF | HB | BB | SO | SB | CS | E OB |
| artlett | .309 | 99 | 333 | 44 | 103 | 18 | 2 | 232 | 21 | 5 n | 11 | 22 | 46 | . 10 | 5 | 13 .36 |
| asilla | .250 | 9 | 4 | 1 | 1 | 0 | | | | 0 | . 0 | | 1 | 0 | 0 | 0 .50 |
| astillo | .296 | 142 | 584 | 84 | 173 | 22 | 6 | 3 4 | | 2 | 1 | 56 | 58 | 25 | .11 | 6 .35 |
| uddyer | .284 | 150 | 557 | 102 | 158 | 41 | 5 | 24 10 | i Ö | 6 | 10 | 62 | 130 | 6 | 0 | 5 .36 |
| ord | .226 | 104 | 234 | 40 | 53 | 6 | 1 | 4 1 | | 0 | 4 | 16 | 43 | 9 | 1 | 2 .28 |
| | .000 | 2 | 1 | 0 | 0 | 0 | 0 | 0 (| | <u>0</u> | 0 | 0 | 0 | 0 | | 0 .00 |
| | 278 | 147 | 557 220 | 86 23 | 155 53 | 21 | 2 | 319 | 80. | 4 | <u>5</u> | 45 12 | 108 | 12 | b | 4 .33 2 .27 |
| unter | | 73 | | | | 8 | 0 | 8 2 | | | <u>U</u> | 12 79 | 45 54 | 2 8 | | |
| unter ubel | .347 | 140 | 521 | 86 | 181 | 36 | 4 | 13 84 34 130 | | / | | 53 | 93 | 9 | 3 | 4 .42 8 .37 |
| unter ubel auer | | 157 16 | 592 42 | 97 | 190 8 | 37 | | 34 13 | | 1 | 5 | 53 10 | 93 15 | 3 | j | 8 .37 0 .34 |
| unter ubel lauer lorneau | 100 | 135 | 459 | 73 | 133 | 21 | 7 | | | | | 47 | 68 | U 17 | | 13 .35 |
| unter ubel lauer lorneau evin | .190 | | 459 49 | 8 | 133 | 21 | <u>/</u> | 14 | TŊ. | | 1 | 41 | uo | 1/ | J. | |
| unter ubel auer orneau evin unto | .190 .290 | | | 9 | | 1 | | | / 0 | n | | | | | 1 | 2 21 |
| unter ubel auer orneau evin unto abe | .190 .290 .286 | 24 | 179 | 20 | 61 | | | | 7 0 3 1 | 0 | 0 | 2 | 11 | 0 | 1 | 2 .31 0 36 |
| unter ubel auer orneau evin unto abe edmond | .190 .290 .286 .341 | 24 47 | 179 | 20 | 61 | 13 | Ö | 0 2 | 3 1 | 2 | 0 4 | 2 4 | 11 18 | 0 | 0 | 0 .36 |
| unter ubel dauer lorneau evin unto abe edmond odriguez | .190 .290 .286 .341 .235 | 24 47 59 | 179 115 | - 11 | 27 | | 0 | 0 2 | 3 Î 6 2 | 0 2 1 | 0 4 0 | 2 4 14 | 11 18 16 | 0 | 1 0 0 | 0 .36 2 .31 |
| unter ubel lauer forneau evin unto evin unto edmond edmond odriguez tewart | .190 .290 .286 .341 .235 .293 | 24 47 59 44 | 179 115 174 | 11 21 | 27 51 | 13 | 0 0 1 | 0 2 2 (2 2 | 3 1 6 2 1 0 | 0 2 1 1 | 0 4 0 1 | 2 4 14 14 | 11 18 16 19 | 0 0 0 3 | 1 0 0 1 | 0 .36 2 .31 1 .34 |
| unter ubel auer lorneau evein unto abe edmond odriguez tewart ffee | .190 .290 .286 .341 .235 .293 .244 | 24 47 59 44 20 | 179 115 174 45 | 11 21 4 | 27 51 11 | 13 4 5 1 | 0 0 1 0 | 0 2 2 1 2 2 2 2 | 3 1 6 2 1 0 6 0 | 0 2 1 1 0 | 0 4 0 1 0 | 2 4 14 14 4 | 11 18 16 19 8 | 0 | 1 0 0 1 1 | 0 .36 2 .31 1 .34 2 .30 |
| leintz unter unter unter leaver horneau even vunto sabe edemond odriguez tewart riftee yner | .190 .290 .286 .341 .235 .293 | 24 47 59 44 | 179 115 174 | 11 21 | 27 51 | 13 | 0 0 1 0 2 | 0 2 2 (2 2 | 3 1 6 2 1 0 6 0 8 0 | | 0 4 0 1 0 | 2 4 14 14 | 11 18 16 19 | 0 0 0 3 | 1 0 0 1 1 2 | 0 .36 2 .31 |

| Pitching: (2nd in A.L.) | | | | | | | | | | | | | | | | | | | |
|---|---|----|-------|-----|----|-------|-----|-----|--------|------|-----|-----|-----|----|------|------|----|---------|------|
| PITCHER | W | L | ERA | G | GS | CG | SH | SV | IP | Н | R | ER | HR | HB | BB | 80 | WP | BK | BAA |
| Baker | 5 | 8 | 6.37 | 16 | 16 | 0 | . 0 | . 0 | 83.1 | 114 | 63 | 59 | 17 | 3 | 16 | 62 | 0 | 0 | .324 |
| Bonser | 7 | 6 | 4.22 | 18 | 18 | 0 | 0 | 0 | 100.1 | 104 | 50 | 47 | 18 | 1 | 24 | 84 | 2 | 0 | .267 |
| rain | 4 | 5 | 3.52 | 68 | 0 | 0 | 0 | 1 | 76.2 | 79 | 31 | 30 | 6 | 2 | 18 | 60 | 1 | 0 | .262 |
| yre | 1 | 0 | 5.31 | 42 | 0 | 0 | 0 | 0 | 59.1 | 75 | 36 | 35 | 8 | 6 | 22 | 26 | 4 | 0 | .309 |
| arza | 3 | 6 | 5.76 | 10 | 9 | 0 | 0 | 0 | 50.0 | 62 | 33 | 32 | 6 | 0 | 23 | 38 | 1 | 0 | .301 |
| rrier 1 0 3.36 39 1 0 0 1 69.2 78 29 26 9 0 21 37 6 0 | | | | | | | | | | | | | | | .287 | | | | |
| iriano | no 12 3 2.16 28 16 0 0 1 121.0 89 31 29 9 1 32 144 9 1 | | | | | | | | | | | | | | | .205 | | | |
| ohse | no 12 3 2.16 28 16 0 0 1 121.0 89 31 29 9 1 32 144 9 1 e 2 5 7.07 22 8 0 0 0 63.2 80 50 50 8 6 25 46 1 1 | | | | | | | | | | | | | | | .308 | | | |
| lathan | 7 | 0 | 1.58 | 64 | 0 | | 0 | 36 | 68.1 | 38 | 12 | 12 | 3 | 1 | 16 | 95 | 3 | 0 | .158 |
| leshek | 4 | 2 | 2.19 | 32 | 0 | 0 | 0 | 0 | 37.0 | 23 | 9 | 9 | 6 | 0 | 6 | 53 | 0 | 0 | .176 |
| erkins | 0 | 0 | 1.59 | 4 | 0 | 0 | 0 | 0 | 5.2 | 3 | 1 | 1 | 0 | 0 | 0 | 6 | 0 | 0 | .150 |
| Radke | 12 | 9 | 4.32 | 28 | 28 | | 0 | 0 | 162.1 | 197 | 87 | 78 | 24 | 1 | 32 | 83 | 2 | 0 | .307 |
| eyes | 5 | 0 | 0.89 | 66 | 0 | 0 | 0 | 0 | 50.2 | 35 | 8 | 5 | 3 | 0 | 15 | 49 | 4 | 0 | .197 |
| Rincon | 3 | 1 | 2.91 | 75 | 0 | 0 | 0 | 1 | 74.1 | 76 | 30 | 24 | 2 | 3 | 24 | 65 | 2 | 0 | .270 |
| lantana | 19 | 6 | 2.77 | 34 | 34 | ····i | 0 | 0 | 233.2 | 186 | 79 | 72 | 24 | 4 | 47 | 245 | 4 | · · · i | .216 |
| ilva | 11 | 15 | 5.94 | 36 | 31 | 0 | 0 | 0 | 180.1 | 246 | 130 | 119 | 38 | 7 | 32 | 70 | 1 | 0 | .324 |
| mith | 0 | 0 | 12.00 | 1 | 1 | 0 | 0 | 0 | 3.0 | 5 | 4 | 4 | 1 | 1 | 3 | 1 | 0 | 0 | .357 |
| OTALS | 96 | 66 | 3.95 | 162 | | 1 | 6 | 40 | 1439.1 | 1490 | 683 | 632 | 182 | 36 | 356 | 1164 | 40 | 3 | .267 |

| | | | 7 | 200 | 7 T\ | WIN: | 5 S | TA | TIS' | TIC | S | | | | | | | |
|------------------------|--------------|-----------|---------|-----|------|------|-----|-----|------|-----|----|----|-----|----------|-----|----|----|-------------------|
| Batting: (9th in A.L.) | | | | | | | | | | | | | | | | | | |
| PLAYER | AVG | G | AB | R | Н | 2B | 3B | HR | RBI | SH | SF | НВ | BB | SO | SB | CS | E | OE |
| Baker | .000 | 24 | 6 | 0 | 0 | 0 | 0 | 0 | 0 | 0 | 0 | 0 | 0 | 1 | 0 | 0 | 2 | .00 |
| Bartlett | .265 | 140 | 510 | 75 | 135 | 20 | 7 | 5 | 43 | 0 | 2 | 8 | 50 | 73 | 23 | 3 | 26 | .33 |
| Bonser | .000 .244 | 31 33 | 3 | 0 | 0 | 0 | 0 | 0 | 0 | 2 | 0 | 0 | 0 | 1 | 0 | 0 | 3 | .01 |
| Buscher | .244 | 33 | 3 82 | 8 | 20 | 1 | 0 | 2 | 10 | 1 | 1 | 0 | 10 | 16 | 1 | 0 | 4 | .00 |
| Casilla | .222 | 56 | 189 | 15 | 42 | 5 | 1 | 0 | 9 | 5 | 1 | 0 | 9 | 29 | 11 | 1 | 10 | .2 |
| Cirillo | .261 | 50 | 153 | 18 | 40 | 9 | 2 | 2 | 21 | 3 | 2 | 1 | 15 | 13 | 2 | 0 | 3 | .3 |
| Cuddyer | .276 | 144 | 547 | 87 | 151 | 28 | 5 | 16 | 81 | 0 | 5 | 7 | 64 | 107 | 5 | 0 | 4 | 3! |
| ord | .233 | 55 | 116 | 13 | 27 | 6 | 0 | 3 | 14 | 0 | 0 | 3 | 11 | 24 | 3 | 1 | 1 | .3 |
| arza | .000 | 16 | 2 | 0 | 0 | 0 | 0 | 0 | 0 | 1 | 0 | 0 | 0 | 1 | 0 | 0 | 2 | .01 |
| eintz | .250 | 24 | 56 | 0 | 14 | Ö | 0 | 0 | 7 | 2 | 0 | 0 | 3 | 12 | 0 | 0 | 0 | .21 |
| unter | .287 | 160 | 600 | 94 | 172 | 45 | 1 | 28 | 107 | 0 | 5 | 5 | 40 | 101 | 18 | 9 | 2 | .33 |
| ines | .208 .273 | 31 128 | 77 | 7 | 16 | 2 | 1 | 2 | 5 | 0 | 1 | 0 | 6 | 20 79 | 1 | 1 | 1 | .21 |
| ubel | .273 | 128 | 418 | 49 | 114 | 31 | 2 | 13 | 65 | 1 | 5 | 1 | 41 | 79 | 5 | 0 | 2 | .20 |
| ecroy | .150 | 7 | 20 | 1 | 3 | 1 | 0 | 0 | 0 | 0 | 0 | 0 | 0 | 4 | 0 | 0 | 1 | 19 |
| lachado | .000 | 0 | 0 | 0 | 0 | 0 | 0 | 0 | 0 | 0 | 0 | 0 | 0 | 0 | 0 | 0 | 0 | .00 .31 |
| lauer | .293 | 109 | 406 | 62 | 119 | 27 | 3 | 7 | 60 | 2 | 3 | 3 | 57 | 51 | 7 | 1 | 1 | .31 |
| lcDonald | .100 | 4 | 10 | 0 | 1 | 0 | 0 | 0 | 0 | 0 | 0 | 0 | 1 | 3 | 0 | 0 | 0 | .18 |
| orales | 1.000 | 1 | 3 | 1 | 3 | 1 | 0 | 0 | 0 | 0 | 0 | 0 | 0 | 0 | 0 | 0 | 0 | 1.00 |
| lorneau | .271 | 157 | 590 | 84 | 160 | 31 | 3 | 31 | 111 | 0 | 9 | 5 | 64 | 91 | 1 | 1 | 5 | .34 |
| unto | .210 | 150 | 472 | 53 | 99 | 18 | 4 | 1 | 25 | 6 | 3 | 0 | 55 | 90 | 16 | 6 | 13 | .29 |
| abe | .194 | 14 | 31 | 2 | 6 | 0 | 0 | 0 | 2 | 0 | 0 | 0 | 0 | 7 | 0 | 0 | 0 | .19 |
| edmond | .294 | 82 | 272 | 23 | 80 | 13 | Ö | ıî | 38 | ö | 3 | 5 | 18 | 23 | Ö | Ö | ō | .29 .19 .34 |
| odriguez | .219 | 68 | 155 | 18 | 34 | 5 | 1 | 2 | 12 | 2 | 2 | 2 | 12 | 14 | 1 | 0 | 4 | .21 |
| antana | .286 | 33 | 7 | 2 | 2 | 1 | 1 | 0 | 1 | 0 | 0 | 0 | 1 | 0 | 0 | 0 | 0 | .3 |
| ilva | .000 | 33 | 4 | Ō | 0 | ō | Ö | Ö | ō | 2 | ö | ö | Ö | i | Ö | Ö | ō | .00 |
| /ner | .286 | 114 | 304 | 42 | 87 | 14 | 2 | 1 | 22 | 2 | 1 | 5 | 16 | 26 | 8 | 3 | 1 | .01 .3 |
| atkins | .357 | | 28 | 2 | 10 | 0 | 0 | 0 | 0 | 0 | 0 | 0 | 4 | 4 | 1 | 0 | 0 | .4: |
| /hite | .174 | 38 | 109 | 8 | 19 | 4 | ö | 4 | 20 | ö | ıî | 3 | 6 | 19 | 0 | Ö | ō | 4 |
| OTALS | .264 | 162 | 5522 | 718 | 1460 | 273 | 36 | 118 | 671 | 34 | 45 | 48 | 512 | 839 | 112 | 30 | 95 | .3 |

| Pitching: (4th in A.L | | | | | | | | | | | | | | | | | | | |
|-----------------------|----|-----|-------|-----|----|-----|-----|----|--------|------|-----|-----|-----|----|-----|------|----|-----|------|
| PITCHER | W | | . ERA | G | GS | CG | SH | SV | IP | Н | R | ER | HR | HB | BB | SO | WP | BK | BAA |
| Baker | 9 | 9 | | 24 | 23 | 2 | 1 | 0 | 143.2 | 162 | 70 | 68 | 15 | 5 | 29 | 102 | 0 | . 0 | .287 |
| Blackburn | 0 | 2 | 7.71 | 6 | 0 | . 0 | . 0 | 0 | 11.2 | 19 | 12 | 10 | 2 | 0 | 2 | 8 | 0 | 0 | .365 |
| Bonser | 8 | 12 | 5.10 | 31 | 30 | 0 | 0 | 0 | 173 | 199 | 108 | 98 | 27 | 5 | 65 | 136 | 3 | 1 | .286 |
| Cali | 0 | 1 | 4.71 | 24 | 0 | 0 | 0 | 0 | 21.0 | 22 | 11 | 11 | 2 | 2 | 16 | 14 | 2 | 0 | .265 |
| Crain | 1 | 2 | 5.51 | 18 | 0 | 0 | 0 | 0 | 16.1 | 19 | 16 | 10 | 4 | 1 | 4 | 10 | 0 | 1 | .292 |
| Depaula | 0 | 1 | 8.55 | 16 | 0 | 0 | 0 | 0 | 20.0 | 30 | 20 | 19 | 5 | 3 | 10 | 8 | 0 | 0 | .357 |
| Garza | 5 | 7 | 3.69 | 16 | 15 | 0 | 0 | 0 | 83.0 | 96 | 44 | 34 | 8 | 4 | 32 | 67 | 4 | 0 | .294 |
| Guerrier | 2 | 4 | 2.35 | 73 | 0 | 0 | 0 | 1 | 88.0 | 71 | 23 | 23 | 9 | 5 | 21 | 68 | 6 | 0 | .220 |
| Miller | 0 | 0 | 18.00 | 4 | 0 | 0 | 0 | 0 | 4.0 | 7 | 8 | 8 | 2 | 0 | 3 | 2 | 0 | 0 | .368 |
| Nathan | 4 | 2 | 1.88 | 68 | 0 | 0 | 0 | 37 | 71.2 | 54 | 15 | 15 | 4 | 1 | 19 | 77 | 3 | 0 | .209 |
| Neshek | 7 | 2 | 2.94 | 74 | 0 | 0 | 0 | 0 | 70.1 | 44 | 25 | 23 | 7 | 2 | 27 | 74 | 2 | 0 | .183 |
| Perkins | 0 | 0 | 3.14 | 19 | 0 | 0 | 0 | 0 | 28.2 | 23 | 10 | 10 | 2 | 2 | 12 | 20 | 2 | 0 | .232 |
| onson | 2 | 5 | 6.93 | 7 | 7 | 0 | 0 | 0 | 37.2 | 54 | 31 | 29 | 7 | 3 | 17 | 23 | 0 | 0 | .335 |
| Reyes | 2 | - 1 | 3.99 | 50 | 0 | 0 | 0 | 0 | 29.1 | 34 | 14 | 13 | 1 | 2 | 21 | 21 | 4 | 0 | .309 |
| Rincon | 3 | | 5.13 | 63 | 0 | 0 | 0 | 0 | 59.2 | 65 | 38 | 34 | 9 | 3 | 28 | 49 | 4 | 0 | .273 |
| Santana | | 13 | 3.33 | 33 | 33 | 1 | 1 | 0 | 219.0 | 183 | 88 | 81 | 33 | 4 | 52 | 235 | 7 | 1 | .225 |
| Silva | 13 | 14 | | 33 | 33 | 2 | 1 | 0 | 202.0 | 229 | 99 | 94 | 20 | 4 | 36 | 89 | 4 | 1 | .287 |
| Slowey | 4 | 1 | 4.73 | 13 | 11 | 0 | 0 | 0 | 66.2 | 82 | 39 | 35 | 16 | 0 | 11 | 47 | 3 | 0 | .288 |
| CIATOL | 79 | 83 | 4 15 | 162 | | - 5 | 8 | 38 | 1436.2 | 1505 | 725 | 663 | 185 | 51 | 420 | 1094 | 46 | 5 | 269 |

| | | TWINS WITH 100-I | PLUS I | RBI SEASONS | |
|-----|------------------|--|--------|-----------------|--------------|
| NO. | PLAYER | TOTAL (YEAR) | NO. | PLAYER | TOTAL (YEAR) |
| 8 | Harmon Killebrew | 122 (1961); 126 (62); 111 (64); | 1 | Kent Hrbek | 107 (1984) |
| | | 110 (66); 113 (67); 140 (69); 113 (70); 119 (71) | 1 | Paul Molitor | 113 (1996) |
| 4 | Justin Morneau | 130 (2006); 111 (07); 129 (08); 100 (09) | 1 | Marty Cordova | 111 (1996) |
| 3 | Kirby Puckett | 121 (1988); 110 (92); 112 (94) | 1 | Corey Koskie | 103 (2001) |
| 2 | Bob Allison | 105 (1961); 102 (62) | 1 | Michael Cuddyer | 109 (2006) |
| 2 | Tony Oliva | 101 (1969); 107 (70) | 1 | Jason Kubel | 103 (2009) |
| 2 | Gary Gaetti | 108 (1986); 109 (87) | 1 | Delmon Young | 112 (2010) |
| 2 | Torii Hunter | 102 (2003); 107 (07) | 1 | Josh Willingham | 110 (2012) |
| 1 | Rod Carew | 100 (1977) | 1 | Eddie Rosario | 109 (2019) |
| 1 | Larry Hisle | 119 (1977) | 1 | Nelson Cruz | 108 (2019) |

| (0.11.41) | | | | 200 | <i>1</i> 0 | WIN | 3 3 | TAI | ы | CS | | | | | |
|--|--|---|---|-------------------------------------|--|------------------------------|------------------------|----------------------------|-------------------------------|------------------------------------|--------------------------------|-------------------------------------|-------------------------|----------------------------------|--------------|
| atting: (3rd in A.L.) AYER | AVG | | 40 | | н | 20 | 20 | HR I | no | SH SF | нв в | B SO | SB | CS F | E |
| | .500 | G 28 | AB 2 | 1 | 1 1 | 2B 0 | 3B 0 | HK I | RBI S | 3 0 | 0 HB E | B SO 0 1 | 0 2B | 0 1 | 1 . |
| aker ackburn | | | | 1 | | | <u>v</u> | V | 0 | ž | <u>v</u> | 0 0 | V | | |
| uscher | .333 .294 | 33 70 | 3 218 | 29 | 64 | 9 | | | 47 | 0 | | 9 42 | | 2 10 | ň |
| | .281 | 98 | 385 | | 108 | | ö | | 50 1 | | | | | 2 12 | |
| asilla | | 90 | | 58 | 100 | 15 | | | | n n | | 1 45 0 2 | | | |
| lark | .250 .249 | 71 | 8 249 | 30 | 2 62 | | 0 | <u>N</u> | | Ŭ | <u>u</u> , | | <u>y</u> | 00 | Ŭ |
| uddyer | 249 | /1 | | | 62 | 15 | 4 | 3 | 36 | ŲŲ | | | 5 | | <u>.</u> |
| verett | .213 | 48 | 127 | 19 | 27 | 6 | 1 | 2 | 20 | 6 4 | | 2 15 | 0 | . 0 7 | <u> </u> |
| omez | .258 .265 | 153 | 577 | 79 57 | 149 | 24 | | | 59 | 32 | 2 | 5 142 | 33 | . 11 8 | 8 3 |
| arris | .265 | 130 | 434 | 57 | 115 | 29 | 3 | 7 | 49 | 7 6 | 4 3 | 9 98 | 1 | 1 13 | 3 |
| ernandez | .500 | 23 | 2 | 0 | 1 | 0 | 0 | 0 | . 1 | 1 0 | 0 | 0 0 | 0 | 0 1 | 1 |
| rgensen | .000 | 2 16 | 1 | 0 | 0 | 0 | 0 | 0 | 0 | 0 0 | 0 | 0 0 | 0 | 0 0 | 0 |
| irecky | 1.000 | 16 | 1 | 0 | 1 | 0 | 0 | 0 | 0 | 0 0 | 0 | 0 0 | 0 | 0 0 | 0 1 |
| bel | .272 | 141 | 463 | 74 | 126 | 22 | 5 | 20 | 78 | 0 7 | 0 4 | 7 91 | 0 | 1 3 | 3 |
| ımb | .233 | 81 | 236 | 20 | 55 | 12 | 3 | 1 | 32 | 0 8 | 0 1 | 7 32 | 0 | 1 4 | 4 |
| acri | .233 .324 | 18 | 236 34 | | 55 11 | ······ | ö | ····• | Δ | 0 0 | | 2 10 | ······j | ··i····i | įi |
| auer | .328 | 146 | 536 | 98 | 176 | 31 | ·····× | ····-ĝ····· | 85 | ĭ 11 | ·····j | 4 50 | ······i | 1 3 | |
| auci | .202 | 58 | | | | 9 | | | 29 | Ů Ü | | 6 48 | | | 3 |
| onroe | | | 163 | 22 | 33 187 | 9 | | | .29 | UU | | | | | 4 |
| orneau | | 163 | 623 | 97 | 18/ | | 4 | | 123 | 0 10 | 5! | 6 85 | <u>ų</u> | 4 | 4 |
| rkins | .000 | 26 | 3 | 0 | 0 | 0 | 0 | 0 | 0 | 1 0 | 0 | 0 3 | 0 | 0 1 | 1 |
| idie | .000 | 10 | 4 | 3 | 0 | 0 | 0 | 0 | 0 | 1 0 | 0 | 1 1 | 0 | 0 1 | 1 |
| into | .284 | 99 | 338 | 43 | 96 | 19 | 4 | 2 | 28 | 5 2 | 0 3 | 2 57 | 15 | 6 10 | 0 |
| dmond | .287 | 38 | 129 | 14 | 37 | 6 | 0 | 0 | 12 | 0 1 | 2 | 5 11 | Ó | 0 0 | Ó |
| liZ | .274 | 22 | 62 | 13 | 17 | 2 | 0 | 1 | 7 | 0 0 | 0 | 6 21 | 0 | 0 0 | 0 |
| owey | .274 .250 | 22 28 | 8 | | ······ ! / | ······ | | ····ຄໍ····· | | 0 0 | | 0 1 | | | īi |
| an | .294 | 93 | 347 | 70 | 102 | 16 | ····· | 6 | 47 | 8 2 | | 0 60 | 18 | ·· | i |
| lbert | .283 | 95 41 | 113 | 18 | 32 | | | | 6 | | 4 | 7 19 | 10 | | Ţ |
| | | 41 | 113 | 18 | 32 | 6 28 | 3 | 0 | | | | / 19 | 14 | 16 | b |
| oung | .290 | 152 | 575 | 80 | 167 | 28 | | 10 | 69 | | | 5 105 | | | |
| ITALS | .279 | 163 | 5641 | 829 | 1572 | 298 | 49 | 111 7 | 791 5 | 52 72 | 36 52 | 9 979 | 102 | 42 108 | 8 |
| taching (7th in 8.1.) | | | | | | | | | | | | | | | |
| itching: (7th in A.L.) | | | | | | | | | | | | | | | |
| TCHER | W L | ERA | G | GS | CG SI | | IP | Н | R | | | B BB | SO | WP BK | |
| aker | 11 4 | 3.45 | 28 | 28 | 0 (| 0 0 | 172.1 | 161 | 66 | 66 | 20 | 3 42 | 141 | 6 0 | 0 |
| ISS | 3 4 | 4.87 | 44 | 0 | | 0 1 | 68.1 | 84 | 42 | 37 | 11 | 3 22 | 32 | 4 C | n |
| ackburn | 11 11 | 4.05 | 33 | 33 | | Ď Ď | 193.1 | 224 | 102 | 87 | 23 | 7 39 | 96 | 2 0 | ň |
| inser | 3 7 | 5.93 | 47 | 12 | | 0 0 | 118.1 | 139 | 87 | 78 | 16 | 1 36 | 97 | 6 1 | ĭ |
| 1 | | 1.63 | 42 | 0 | | n 1 | 38.2 | 133 | | | 0 | 0 14 | 32 | | |
| eslow ain | | | | | | 5 5 | | 24 62 | 9 29 | 25 | | 1 24 | | | ! |
| alli | 4. | 3.59 | 66 | 0 | | 00 | 62.2 | 02 | 49 | 25 | 6 | 1 | 50 | | Ü |
| uardado | | 7.71 | 9 | 0 | 0 (| 0 0 | 7.0 | 12 | 6 | | I | 0 2 | 5 | 0 0 | Ų |
| uerrier | 6 9 | 5.19 | 76 | 0 | | 0 1 | 76.1 | 84 | 47 | 44 | 12 | 0 37 1 29 | 59 | | Q |
| ernandez | 10 8 | 5.48 | 23 | 23 | 2 (| 0 0 | 139.2 | 199 | 93 | 85 | 18 | | 54 | 2 1 | 1. |
| umber | 0 0 | 4.63 | 5 | 0 | 0 (| 0 0 | 11.2 | 11 | 6 | 6 | 4 | 1 5 | 6 | 0 0 | 0 |
| orecky | 2 0 | 4.58 | 16 | 0 | 0 (| 0 0 | 17.2 | 19 74 | 9 | | 2 | 0 8 | 6 | 0 0 | n |
| riano | 6 4 | 3.91 | 14 | 14 | | Ö Ö | 76.0 | 74 | 40 | | 7 | 1 32 | 67 | 3 0 | ň |
| ijares | | 0.87 | 10 | 0 | | 0 0 | 10.1 | 3 | | 1 | ····· | 0 0 | 5 | 1 0 | Ö |
| athan | | | | 0 | | 39 | | | | | | 2 18 | 74 | 2 0 | |
| | | 1.33 4.73 | 68 | Ö | | 0 0 | 67.2 | 43 12 | 13 | 10 7 | | | | | |
| eshek | | | 15 | | | | 13.1 | | !. | | | 0 4 | 15 | | Ų |
| erkins | 124 | 4.41 | 26 | 26 | | 0 0 | 151.0 | 183 | 81 | 74 | 25 | 3 39 | 74 | 2 1 | ļ |
| eyes | 3 0 | 2.33 | 75 | 0 | | 0 0 | 46.1 | 40 33 | 12 | 12 | 4 | 2 15 | 39 20 | 5 0 | |
| incon | 2 2 | 6.11 | 24 | | 0 (| 0 0 | 28.0 | 33 | 21 | 19 | 5 | 2 16 | 20 | 3 0 | 0. |
| owey | 12 11 | 3.99 | 24 27 | 27 | 3 2 | 2 0 | 160.1 | 161 | 74 | 71 | 22 | 4 24 | 123 | 1 0 | 0 |
| TALS | 88 75 | 4.16 | 163 | | 5 10 | 0 42 | 1459.0 | 1568 | 745 | 675 | | 1 406 | 995 | 45 4 | |
| | | | | | | | | | | | | | | | |
| | | | | 200 | 19 T | WIN | S S' | ТАТ | ST | CS | | | | | |
| (0.11.41.) | | | | | | | | | | • | | | | | |
| atting: (3rd in A.L.) | | | | | | | | | | | | | | | |
| AYER | AVG | G | AB | R | Н | 2B | 3B | | | SH SF | | B SO | SB | CS E | E |
| aker | .000 | 33 | 6 | 0 | 0 | 0 | 0 | 0 | | 0 0 | 0 | 0 1 | 0 | 0 0 | 0 1 |
| lackburn | .000 | 33 | 4 | 0 | 0 | 0 | 0 | 0 | 0 | 0 0 | 0 | 0 2 | 0 | 0 1 | 1 |
| ıscher | | 61 | 136 | 14 | 32 | 3 | 1 | 2 | 12 | 0 1 | 3 2 | 4 35 | 0 | 0 1 | 1 |
| abrera | .235 .289 | 59 | 242 | 42 | 32 70 | 13 | 3 | 5 | 36 | 1 6 | | 1 32 | | 0 11 | 1 |
| isilla | .202 | 80 | 228 | 25 | 46 | | ····-ặ··· | <u>n</u> | 17 | 2 1 | | 2 36 | | 0 5 | š |
| odo | | 90 | | 42 | 40 | | <u>J</u> | | 48 | ģ | | | 11 | | ĭ |
| ede | .225 .276 | 90 | 333 | 44 | 75 162 | 16 | | 15 | 46 04 | ň 3 | | 9 56 4 118 | | | . |
| ddyer | .2/6 | 153 | 588 | 93 | | 34 | | . 32 | 94 | <u>u</u> 2 | | | 6 | 6 | b |
| ımez | .229 | 137 | 315 | 51 | 72 | 15 | 5 | 3 | 28 | 7 1 | | 2 72 | 14 | 7 1 | 1 |
| | .261 | 123 | 414 | 44 | 108 | 22 | 1 | 6 | 37 | 1 6 | 3 2 | 9 78 | 0 | 2 12 | 2 |
| rris | .500 | 1 | 2 | | 1 | 0 | ····ō | 0 | 0 | 0 ñ | 0 | 0 0 | 0 | 0 0 | Ö |
| rris | .000 | 37 | ······ ' | ö | ····· | | ·····ň··· | ö | ŏ | ñ | | 1 0 | ň | | |
| rris ber | | | | | | | | | | ž | | | | 1 0 | |
| rris ber ppel | 200 | 146 29 | 514 | 73 | 154 | 35 | | 28 | 103 | Ÿ | | 6 106 | | | |
| rris ber ppel bel | .300 | | 5 | U | 0 | 0 | <u>V</u> | 0 | 0 | ī ñ | <u>U</u> <u>.</u> | 0 3 | <u>Ų</u> | 0 0 | Ü |
| rris Iber ppel bel iano | .000 | | 523 | 94 | 191 | 30 | 1 | 28 | 96 | U 5 | | 6 63 | 4 | | 3 |
| arris uber ppel ubel riano auer | .000 .365 | 138 | | 14 | 37 | 6 | 0 | 0 | . 7 | 0 1 | | 4 22 | 0 | 0 3 | 3 |
| arris uber ppel ubel riano auer orales | .000 .365 .311 | 54 | 119 | | | 31 | 1 | 30 | 100 | 0 7 | 3 7 | 2 86 | 0 | 0 3 | 3 |
| orris iber ppel ibel riano | .000 .365 .311 .274 | 54 135 | 119 508 | 85 | 139 | | | | | | | | | | |
| arris uber pppel ubel riano uuer prales orneau | .000 .365 .311 .274 | 54 135 | 508 | 85 | 139 | | | | | 0 0 | 0 | 0 0 | 0 | | Ò |
| arris Uber Ippel Ubel Tiano uuer Orales Ormeau Ivano | .000 .365 .311 .274 .000 | 54 135 12 | 508 0 | 85 0 | 139 | 0 | 0 | 0 | 0 | 0 0 | | 0 0 | 0 | | Ö |
| arris uber ppel bel riano riano orales orneau vano | .000 .365 .311 .274 .000 | 54 135 12 125 | 508 0 359 | 85 0 | 139 0 82 | 0 15 | 0 | | 0 38 1 | 13 6 | 1 6 | 0 0 1 70 | 16 | 3 7 | 7 |
| uris ber ppel bel ian uuer srales yrneau vano onto domond | .000 .365 .311 .274 .000 .228 .237 | 54 135 12 125 45 | 508 0 359 135 | 85 0 56 9 | 139 0 82 32 | 0 15 5 | 0 1 1 | 0 1 0 | 0 38 1 7 | 13 6 0 0 | 1 6 | 1 70 1 19 | 16 0 | 3 7 | 0 7 0 |
| ntris ber oppel bel iann uuer rorales omno unto omno unt | .000 .365 .311 .274 .000 .228 .237 | 54 135 12 125 45 16 | 508 0 359 135 3 | 85 0 56 9 | 139 0 82 32 0 | 0 15 5 0 | 0 1 1 0 | 0 1 0 0 | 0 38 1 7 | 13 6 0 0 1 0 | 1 6 1 1 | 1 70 1 19 0 1 | 16 0 0 | 3 7 0 0 0 0 | |
| irris ber ppel bel iain iain auer varies varies dmond dmond wwy an | .000 .365 .311 .274 .000 .228 .237 | 54 135 12 125 45 16 145 | 508 0 359 135 3 578 | 85 0 56 9 0 | 139 0 82 32 0 180 | 0 15 5 0 | 0 1 1 0 10 | 0 1 0 | 0 38 7 0 68 | 13 6 0 0 1 0 12 6 | 1 6 1 1 0 7 | 1 70 1 19 0 1 0 89 | 16 0 0 23 | 3 7 | |
| rris ber opel bel ann nann uer rriales rmeau wann nto dmond wey an | .000 .365 .311 .274 .000 .228 .237 .000 .311 .232 | 54 135 12 125 45 16 145 71 | 508 0 359 135 3 578 198 | 85 0 56 9 0 97 28 | 139 0 82 32 0 180 46 | 0 15 5 0 16 7 | 10 1 | 0 1 0 0 8 2 | 0 38 7 0 68 19 | 13 6 0 0 1 0 12 6 10 2 | 1 6 1 1 0 10 7 0 2 | 1 70 1 19 0 1 0 89 1 37 | 16 0 0 23 6 | 3 7 0 0 0 0 10 5 2 4 | 5 4 |
| rris ber opel bel iano uuer rrales vano who dinoid dinoid wwy | .000 .365 .311 .274 .000 .228 .237 | 54 135 12 125 45 16 145 | 508 0 359 135 3 578 | 85 0 56 9 0 | 139 0 82 32 0 180 | 0 15 5 0 | | 0 1 0 0 | 0 38 7 0 68 19 | 13 6 0 0 1 0 12 6 | 1 6 1 1 0 10 7 0 2 | 1 70 1 19 0 1 0 89 | 16 0 0 23 | 3 7 0 0 0 0 | 5 |

DID YOU Know?

...that the Twins club record for consecutive wins against a given opponent is 17, set against Boston between June 2, 1965 and May 7, 1966. They beat the Red Sox 15 straight times in 1965 and twice more to begin the 1966 season before losing in the first game of a doubleheader May 8, 1966.

| Pitching: (11th in A.L.) | | | | | | | | | | | | | | | | | |
|--------------------------|----|----|-------|-----|----|----|------|---------|---------|------|------|-------|----|-----|------|----|------|
| ITCHER | W | L | ERA | G | GS | CG | SH S | SV VS | IP H | 1 F | R ER | HR | НВ | ВВ | SO | WP | BK I |
| aker | 15 | 9 | 4.37 | 33 | 33 | 1 | 1 | 0 200 | .0 190 |) 99 | 97 | 28 | 4 | 48 | 162 | 4 | 0 .: |
| lackburn | 11 | 11 | 4.03 | 33 | 33 | 3 | 0 | 0 205 | .2 240 | 103 | 92 | 25 | 3 | 41 | 98 | 2 | 0 .: |
| rain | 7 | 4 | 4.70 | 56 | 0 | 0 | 0 | 0 51 | .2 48 | 3 28 | 3 27 | 3 | 5 | 27 | 43 | 1 | 1 |
| uensing | 5 | 2 | 3.64 | 24 | 9 | 0 | 0 | 0 84 | .0 84 | 37 | 34 | 7 | 3 | 31 | 53 | 1 | 0 . |
| abino | 0 | 0 | 17.18 | 2 | 1 | 0 | 0 | 0 3 | 2 9 | | 7 | 1 | 0 | 5 | 2 | 0 | 0 . |
| uerrier | 5 | 1 | 2.36 | 79 | 0 | 0 | 0 | 1 76 | .1 58 | 3 23 | 3 20 | 10 | 4 | 16 | 47 | 6 | 0 . |
| enn | 0 | 3 | 7.15 | 14 | 0 | 0 | 0 | 0 11 | .1 9 | 9 9 | 9 | 9 | 1 | 8 | 9 | 0 | 0 . |
| eppel | 1 | 1 | 4.83 | 37 | 0 | 0 | 0 | 0 54 | .0 63 | 3 (|) 29 | 4 | 5 | 21 | 32 | 2 | 0 . |
| riano | 5 | 13 | 5.80 | 29 | 24 | 0 | 0 | 0 136 | .2 147 | 7 93 | 3 88 | 21 | 6 | 65 | 122 | 5 | 1 |
| lahay | 1 | 0 | 2.00 | 16 | 0 | 0 | 0 | 0 9 | .0 7 | 1 | 3 2 | 1 | 2 | 3 | 8 | 1 | 0 . |
| anship | 1 | 1 | 5.68 | 11 | 5 | 0 | 0 | 0 31 | .2 39 | 21 | | 4 | 1 | 15 | 21 | 2 | 0 . |
| lijares | 2 | 2 | 2.34 | 71 | 0 | 0 | 0 | 0 61 | .2 50 | 17 | 16 | 7 | 2 | 23 | 55 | 0 | 0 . |
| lorillo | 0 | 0 | 22.50 | 3 | 0 | 0 | 0 | 0 2 | .0 3 | | 5 5 | 1 | 0 | 3 | 1 | 0 | 0 . |
| ulvey | 0 | 0 | 27.00 | 2 | 0 | 0 | 0 | 0 1 | .1 6 | | 4 | 0 | 0 | 0 | 0 | 1 | 0 . |
| athan | 2 | 2 | 2.10 | 70 | 0 | 0 | 0 4 | 17 68 | | 2 16 | 16 | 7 | 2 | 22 | 89 | 4 | . 0 |
| avano | 5 | 4 | 4.64 | 12 | 12 | 0 | 0 | 0 73 | .2 85 | 39 | 38 | 7 | 3 | 16 | 59 | 1 | 0 |
| auch | 5 | 1 | 1.72 | 17 | 0 | 0 | 0 | 0 15 | | | 3 | 1 | 1 | 6 | 14 | 0 | 0 . |
| lowey | 10 | 3 | 4.86 | 16 | 16 | 0 | 0 | 0 90 | .2 113 | 3 50 |) 49 | 15 | 5 | 15 | 75 | 3 | 0 . |
| DTALS | 87 | 76 | 4.50 | 163 | | 4 | 7 4 | 18 1453 | .0 1542 | 2 76 | 5 72 | 6 185 | 58 | 466 | 1052 | 43 | 3 . |

| | | | | 201 | O TV | VIN: | 5 S | TAT | TIS' | TIC | S | | | | | | | |
|------------------------|------|----------------------------|------|----------|----------|------|-----|-----|----------|-----|----|----|-----|------|--------|----|--------|----------|
| Batting: (3rd in A.L.) | | | | | | | | | | | | | | | | | | |
| PLAYER | AVG | G | AB | R | H | 2B | 3B | HR | RBI | SH | SF | HB | BB | SO | SB | CS | E | 01 |
| Baker | .000 | 29 | 3 | 0 | 0 | 0 | 0 | 0 | 0 | 1 | 0 | 0 | 0 | 2 | 0 | 0 | 1 | .0 |
| Blackburn | .000 | 28 | 1 | 0 | 0 | 0 | 0 | 0 | 0 | 0 | 0 | 0 | 0 | 0 | 0 | 0 | 2 | .0 .2 |
| Butera | .197 | 49 | 142 | 12 26 | 28 42 | 6 | 1 | 2 | 13 | 3 | 2 | 4 | 4 | 25 | 0 | 0 | 5 | .2 |
| Casilla | .276 | 69 | 152 | 26 | 42 | 7 | 4 | 1 | 13 20 | 4 | 1 | 0 | 13 | 17 | 6 | 1 | 5 | .3 |
| Crain | .000 | 71 | 1 | 0 | 0 | 0 | 0 | 0 | 0 | 0 | 0 | 0 | 0 | 1 | 0 | 0 | 1 | .0 |
| Cuddyer | .271 | 157 | 609 | 93 | 165 | 37 | 5 | 14 | 81 | 0 | 4 | 4 | 58 | 93 | 7 | 3 | 6 | 3 |
| Duensing | .000 | 53 | 1 | 0 | 0 | 0 | 0 | 0 | 0 | 0 | 0 | 0 | 0 | 1 | 0 | 0 | 0 | .0 |
| lardy | .268 | 101 | 340 | 44 | 91 | 19 | 3 | 6 | 38 | 3 | 4 | 0 | 28 | 54 | 1 | 1 | 11 | 3 |
| ludson | .268 | 126 | 497 | 80 | 133 | 24 | 5 | 6 | 37 | 5 | 3 | 4 | 50 | 87 | 10 | 3 | 8 | .3 .3 |
| lughes | .286 | 2 | 7 | 1 | 2 | 0 | 0 | 1 | 1 | 0 | 0 | 0 | 0 | 3 | 0 | 1 | Ó | .2 |
| lubel | .249 | 143 | 518 | 68 | 129 | 23 | 3 | 21 | 92 | 0 | 5 | 3 | 56 | 116 | 0 | 1 | 5 | 3 |
| iriano | .000 | 31 | 2 | 0 | 0 | 0 | 0 | 0 | 0 | 0 | 0 | 0 | 0 | 1 | 0 | 0 | 1 | |
| Manship | .000 | 13 | 1 | 0 | 0 | 0 | 0 | 0 | 0 | 0 | 0 | 0 | 0 | 1 | 0 | 0 | 0 | .0 |
| Mauer | .327 | 137 | 510 | 88 | 167 | 43 | 1 | 9 | 75 | 0 | 6 | 3 | 65 | 53 | 1 | 4 | 3 | .4 |
| lorales | .194 | 19 | 36 | 4 | 7 | 2 | 0 | 0 | 7 | 0 | 2 | 0 | 6 | 14 | 0 | 0 | Ò | 4 |
| lorneau . | .345 | 19 81 32 22 88 | 296 | 53 | 102 | 25 | 1 | 18 | 56 | 0 | 2 | 0 | 50 | 62 | 0 | 0 | 1 | .4 |
| avano | .500 | 32 | 6 | 0 | 3 | 0 | 0 | 0 | 0 | 2 | 0 | 0 | 0 | 2 | 0 | 0 | 0 | .5 |
| louffe | .146 | 22 | 41 | 7 | 6 | î | 0 | 2 | 6 | 2 | 1 | 0 | 0 | 14 | 0 | 0 | 1 | j |
| unto and a second | .238 | 88 | 252 | 24 | 60 | 11 | 1 | 1 | 20 | 4 | 3 | 1 | 28 | 50 | 6 | 2 | 8 | 3 |
| amos | .296 | 7 | 27 | 2 | 8 | 3 | 0 | 0 | 1 | 0 | 0 | 1 | 0 | 3 | 0 | 0 | 0 | .3 |
| auch | .000 | 59 | 0 | 0 | 0 | 0 | 0 | 0 | 0 | 1 | 0 | 0 | 0 | 0 | 0 | 0 | Ò | |
| epko | .228 | 58 | 127 | 19 | 29 | 6 | 0 | 3 | 9 | 1 | 0 | 5 | 13 | 38 | 3 | 2 | Ó | 3 |
| levere | .179 | 13 | 28 | 1 | 5 | 0 | 0 | 0 | 2 | 0 | 0 | 0 | 2 | 5 | 0 | 1 | 1 | .2 |
| lowey | .000 | 13 | 2 | 0 | 0 | 0 | 0 | 0 | 0 | 1 | 0 | 0 | 0 | 1 | 0 | 0 | 2 | |
| pan | .264 | 153 | 629 | 85 | 166 | 24 | 10 | 3 | 58 | 10 | 2 | 4 | 60 | 74 | 26 | 4 | 4 | 3 |
| home | .283 | 108 | 276 | 48 | 78 | 16 | 2 | 25 | 59 | 0 | 2 | 2 | 60 | 82 | 0 | 0 | 0 | .4 |
| olbert | .230 | 48 | 87 | 8 | 20 | 4 | 3 | 1 | 18 | î | 3 | | 9 | 18 | ·····i | i | ·····ž | 4 |
| alencia | .311 | 85 | 299 | 30 | 93 | 18 | 1 | 7 | 40 | 0 | 3 | 0 | 20 | 46 | 2 | 0 | 6 | 3 |
| oung | .298 | 153 | 570 | 77 | 170 | 46 | 1 | 21 | 112 | 0 | 9 | 6 | 28 | 81 | 5 | 4 | 4 | 3 |
| TOTALS | .274 | 163 | 5608 | 817 | 1539 | 271 | 40 | 172 | 770 | 51 | 57 | 45 | 585 | 1021 | 85 | 32 | 76 | .3 |

| PITCHER | W | L | . ERA | G | GS | CG | SH | SV | IP | H | R | ER | HR | HB | BB | SO | WP | BK | BAA |
|-----------|----|----|-------|-----|----|-----|-----|----|--------|------|-----|------|-------|----|-----|------|----|-----|------|
| Baker | 12 | 9 | 4.49 | 29 | 29 | 0 | 0 | 0 | 170.1 | 186 | 87 | 85 | 23 | 6 | 43 | 148 | 7 | 0 | .277 |
| Blackburn | 10 | 12 | 5.42 | 28 | 26 | 1 | 0 | 0 | 161.0 | 194 | 101 | 97 | 25 | 4 | 40 | 68 | 3 | 1 | .302 |
| Burnett | 2 | 2 | 5.29 | 41 | 0 | 0 | 0 | 0 | 47.2 | 52 | 28 | 28 | 6 | 2 | 23 | 37 | 2 | 2 | .287 |
| Capps | 2 | 0 | 2.00 | 27 | 0 | 0 | 0 | 16 | 27.0 | 24 | 7 | 6 | 1 | 0 | 8 | 21 | 1 | 0 | .247 |
| rain | 1 | 1 | 3.04 | 71 | 0 | 0 | 0 | 1 | 68.0 | 53 | 27 | 23 | 5 | 1 | 27 | 62 | 3 | 0 | .215 |
| elaney | 0 | 0 | 9.00 | 1 | 0 | 0 | 0 | 0 | 1.0 | 2 | 1 | 1 | 1 | 0 | 1 | 0 | 0 | 0 | .500 |
|)uensing | 10 | 3 | 2.62 | 53 | 13 | 1 | 1 | 0 | 130.2 | 122 | 42 | 38 | 11 | 3 | 35 | 78 | 1 | 0 | .247 |
| lores | 0 | 0 | 4.91 | 11 | 0 | 0 | 0 | 0 | 3.2 | 10 | 2 | 2 | 2 | 0 | 2 | 2 | 0 | 0 | .500 |
| 0X | 0 | 0 | 3.18 | 1 | 1 | 0 | 0 | 0 | 5.2 | 4 | 2 | 2 | 0 | 0 | 1 | 0 | 0 | . 0 | .211 |
| uentes | 0 | 0 | 0.00 | 9 | 0 | 0 | . 0 | 1 | 9.2 | 3 | 0 | 0 | 0 | 1 | 2 | 8 | 1 | . 0 | .094 |
| luerrier | 5 | 7 | 3.17 | 74 | 0 | 0 | 0 | 1 | 71.0 | 56 | 28 | 25 | 7 | 3 | 22 | 42 | 2 | 0 | .219 |
| iriano | 14 | 10 | | 31 | 31 | 0 | 0 | 0 | 191.2 | 184 | 77 | 77 | 9 | 10 | 58 | 201 | 10 | 1 | .252 |
| Mahay | 1 | 1 | | 41 | 0 | 0 | . 0 | 0 | 34.0 | 33 | 15 | 13 | 5 | 0 | 8 | | 1 | . 0 | .252 |
| Manship | 2 | 1 | 5.28 | 13 | 1 | . 0 | 0 | 0 | 29.0 | 34 | 20 | 17 | 3 | 0 | 6 | 21 | 0 | . 0 | .293 |
| Mijares | 1 | 1 | 3.31 | 47 | 0 | 0 | 0 | 0 | 32.2 | 34 | 14 | 12 | 4 | 1 | 9 | 28 | 1 | 0 | .268 |
| leshek | 0 | 1 | 5.00 | 11 | 0 | 0 | . 0 | 0 | 9.0 | 7 | 5 | | 1 | 1 | 8 | 9 | 0 | . 0 | .206 |
| avano | 17 | 11 | 3.75 | 32 | 32 | 7 | 2 | 0 | 221.0 | 227 | 95 | 92 | 24 | 6 | 37 | 117 | 4 | 0 | .266 |
| Perkins | 1 | 1 | 5.82 | 13 | 1 | 0 | 0 | 0 | 21.2 | 29 | 16 | 14 | 3 | 4 | 5 | 14 | 0 | 0 | .337 |
| lauch | 3 | 1 | 3.12 | 59 | 0 | 0 | . 0 | 21 | 57.2 | 61 | 20 | 20 | 3 | 1 | 14 | 46 | 1 | . 0 | .268 |
| lama | 0 | 1 | 7.71 | 5 | 0 | 0 | 0 | 0 | 4.2 | 6 | 4 | 4 | 1 | 0 | 5 | 5 | 1 | 0 | .300 |
| lowey | 13 | 6 | 4.45 | 30 | 28 | 0 | 0 | 0 | 155.2 | 172 | 80 | 77 | 21 | 4 | 29 | 116 | 3 | 0 | .280 |
| OTALS | 94 | 68 | 3.95 | 162 | | 9 | 13 | 40 | 1452.2 | 1493 | 67 | 1 63 | 8 155 | 47 | 383 | 1048 | 41 | 4 | .266 |

DID YOU Know?

...that five Minnesota Twins have won American League Rookie of the Year honors. Tony Oliva (1964), Rod Carew (1967), John Castino (1979), Chuck Knoblauch (1991) and Marty Cordova (1995) have each been named the league's top first-year performer.

| | | | | 20 | 11 T\ | <u>vins</u> | SŢ | ATIS | TIC | S _ | | | | | | | |
|--|---|--|--|---|--|---|--|---|---|---|--|----------------------|---|--|---|---|--|
| atting: (11th in A.L.) | | | | | | | | | | | | | | | | | |
| LAYER | AVG | G | AB | R | Н | 2B | 3B | HR RB | I SH | SF | HB | BB | SO | SB | CS | E | |
| aker | .400 | 23 | 5 | 0 | 2 | 1 | 0 | 0 0 | 0 | 0 | 0 | 0 | 1 | 0 | 0 | 0 | |
| enson | .239 | 21 | 71 | 3 | 17 | 6 | 1 | 0 2 | 2 0 | 0 | 0 | 3 | 21 | 2 | 2 | 2 | |
| lackburn | .000 | 26 | 2 | Ó | 0 | 0 | 0 | 0 0 |) 0 | 0 | 0 | 0 | 0 | 0 | 0 | 2 | |
| utera | .167 | 93 | 234 | 19 | 39 | 9 | | 2 23 | 6 | ······· | | 11 | 42 | | | 5 | |
| asilla | .260 | 97 | 323 | 52 | 84 | 21 | ···- | 2 21 | | | | 28 | 45 | 15 | y | 11 | |
| uddver | .284 | 139 | 529 | 70 | 150 | 21 | | 20 70 | | | | 48 | 95 | 13 11 | | | |
| | | | | | | 29 | | | | <u>.</u> | | | | 11 | | | |
| nkelman | .301 | 23 | 73 | 5 | 22 | | | 0 4 | U | <u>U</u> | <u>†</u> | 4 | 14 | | <u>U</u> | | |
| uensing | .000 | 33 | 4 | 0 | 0 | 0 | 0 | 0 |) 0 | 0 | 0 | 0 | 2 | 0 | 0 | 4 | |
| olm | .118 | 6 | 17 | 1 | 2 | 1 | 0 | 0 0 | | 0 | 0 | 1 | 4 | 0 | 0 | 0 | |
| ıghes | .223 | 96 | 287 | 31 | 64 | 12 | 0 | 7 30 | | 1 | 3 | 24 | 79 | 3 | 2 | 5 | |
| ıbel | .273 | 99 | 366 | 37 | 100 | 21 | 1 | 12 58 | 3 0 | 2 | 1 | 32 | 86 | 1 | 1 | 1 | |
| riano | .500 | 26 | 2 | 0 | 1 | 0 | 0 | 0 1 | 0 | 0 | 0 | 1 | 0 | 0 | 0 | 0 | |
| auer | .287 | 82 | 296 | 38 | 85 | 15 | <u></u> | 3 30 | i | | 3 | 32 | 38 | ······ | | 5 | |
| orneau | .227 | 69 | 264 | 19 | 60 | 16 | <u>ŏ</u> | 4 30 | | | | 19 | 44 | | | | |
| shioka | .226 | 68 | 221 | 14 | 50 | 5 | | 0 19 | | ···· | | 15 | 43 | | | | |
| | .355 | 21 | | | | | | 4 14 | ·······. | | | 15 | | | | | |
| armelee | | | 76 | 8 | 27 | 6 | | | | <u>U</u> | | | 13 | | <u>U</u> | | |
| ivano | .000 | 33 | 6 | 0 | 0 | 0 | 0 | 0 0 | | 0 | 0 | 0 | 4. | 0 | 0 | 2 | |
| ouffe | .238 | 81 | 286 | 47 | 68 | 18 | 1 | 8 31 | 2 | 3 | 4 | 25 | 71 | 3 | 3 | 12 | |
| epko | .226 | 67 | 133 | 21 | 30 | 2 | 0 | 2 11 | 3 | 0 | 2 | 6 | 38 | 7 | 2 | 1 | |
| evere | .267 | 117 | 450 | 56 | 120 | 9 | 5 | 0 30 |) 3 | 0 | 2 | 26 | 41 | 34 | 9 | 7 | |
| vera | .144 | 45 | 104 | 9 | 15 | 3 | | 1 5 | | ······- | ····· | 8 | 32 | | | 3 | |
| an | .264 | 70 | 284 | 37 | 75 | | | 2 16 | | ······ | ······ຄົ·· | 27 | 36 | 6 | ·····j··· | ·····j | |
| ome | .243 | 71 | 206 | 3/ | 50 | 12 | | 12 40 | | ·····. | | 35 | 69 | | | ····‡- | |
| | 243 | 87 | | | | | <u>V</u> | | | | | | | | | | |
| olbert | | | 207 | 21 22 20 | 41 | 10 | | 0 11 | | | 4 | | 31 | | / | 6 | |
| soni | .203 | 60 | 172 | 20 | 35 | | 1 | 5 22 | 20 | 0 | 3 | . 14 | 42 | 0 | 2 | 3 | |
| aloncia | | | | | | | | | | | | 40 | | | | 18 | |
| aiciivia | .246 | 154 | 564 | 63 | 139 | 28 | | . 15 72 | <u> </u> | 4 | | | 102 | | | | |
| oung | .266 | 84 | 305 | 26 | 81 | 16 | 5 | 4 32 | | 2 | | 18 | 55 | <u>′</u> | | 5 | |
| oung | | | | 26 | | | | 4 32 103 572 | | 25 | 37 | | | 92 | 39 | | |
| alencia oung OTALS | .266 | 84 | 305 | 26 | 81 | 16 | | | | 25 | | 18 | 55 | 92 | | 5 | |
| oung OTALS itching: (13th in A.L.) | .266 . 247 | 84 162 | 305 5487 | 26 | 81 1357 | 16 259 | 25 | 103 572 | | | 37 | 18 440 | 55 1048 | - | 39 | 119 | |
| oung DTALS itching: (13th in A.L.) ITCHER | .266 .247 | 84 162 ERA | 305 5487 | 619 GS | 81 1357 CG SF | 16 259 | 25 IP | 103 572 H | 2 31 R | ER | 37 HR | 18 440 HB | 1048 BB | SO | 39 WP | 5 119 BK | |
| ung ITALS itching: (13th in A.L.) TCHER aker | .266 .247 W L 8 6 | 84 162 ERA 3.14 | 305 5487 G 23 | 26 619 6S 21 | 81 1357 CG SH | 16 259 SV 0 | 25 IP 134.2 | 103 572 <u>H</u> 126 | 2 31 R 50 | ER 47 | 37 HR 15 | 18 440 HB 4 | 55 1048 BB 32 | \$0 123 | 39 WP 4 | 5 119 BK 0 | |
| ung TALS itching: (13th in A.L.) TCHER aker | .266 .247 | 84 162 ERA | 305 5487 6 23 26 | 619 GS | 81 1357 CG SF | 16 259 SV 0 | 25 IP | 103 572 H | R 50 | ER 47 74 | 37 HR | 18 440 HB | 1048 BB | \$0 123 76 | 39 WP | 5 119 BK | |
| ung ITALS itching: (13th in A.L.) TCHER akker ackburn | .266 .247 W L 8 6 | 84 162 ERA 3.14 4.49 | 305 5487 6 23 26 | 26 619 6S 21 26 | 81 1357 CG SH | 16 259 SV 0 0 | 25 IP 134.2 148.1 | 103 572 H 126 183 | R 50 | ER 47 74 | 37 HR 15 | 18 440 HB 4 | 55 1048 BB 32 54 | \$0 123 76 | 39 WP 4 | 5 119 BK 0 | |
| ung TTALS tching: (13th in A.L.) TCHER kker ackburn rnrett | .266 .247 W L 8 6 7 10 | 84 162 ERA 3.14 4.49 5.51 | 305 5487 6 23 26 66 | 26 619 6S 21 26 0 | 81 1357 CG SH 1 (1 (0 (| 16 259 SV 0 0 | 25 IP 134.2 148.1 50.2 | 103 572 H 126 183 50 | R 50 | ER 47 74 31 | 37 HR 15 19 | 18 440 HB 4 | 55 1048 BB 32 54 21 | \$0 123 76 | 39 WP 4 | 5 119 BK 0 0 | |
| ung trals tching: (13th in A.L.) TEHER ker ackbum mnett | 266 .247 W L 8 6 7 10 2 5 4 7 | 84 162 ERA 3.14 4.49 5.51 4.25 | 305 5487 6 23 26 | 26 619 68 21 26 0 | 81 1357 CG SH 1 (1 (0 (0 (| 16 259 SV 0 0 0 0 | 25 IP 134.2 148.1 50.2 65.2 | 103 572 H 126 183 50 66 | R 50 91 32 31 | ER 47 74 31 31 | 37 HR 15 19 4 | 18 440 HB 4 | 55 1048 BB 32 54 | \$0 123 76 33 34 | 39 WP 4 | 5 119 BK 0 0 0 | |
| ung tals tching: (13th in A.L.) TCHER ker ackburn urnett upps ddyer | .266 .247 W L 8 6 7 10 2 5 4 7 0 0 | 84 162 ERA 3.14 4.49 5.51 4.25 0.00 | 305 5487 6 23 26 66 | 26 619 6S 21 26 0 | 81 1357 CG SH 1 (0 1 (0 0 (0 0 (0 | 16 259 SV 0 0 0 0 0 0 0 0 0 0 0 0 0 0 0 0 0 0 0 | 25 IP 134.2 148.1 50.2 65.2 1.0 | H 126 183 50 66 2 | R 50 91 32 31 0 | ER 47 74 31 31 0 | 37 HR 15 19 4 10 0 | 18 440 HB 4 | 55 1048 BB 32 54 21 13 | \$0 123 76 33 34 | 39 WP 4 | 5 119 BK 0 0 0 0 | |
| ung tTALS ttching: (13th in A.L.) TEHER ker ackburn mentt ppps ddyer amond | 266 .247 W L 8 6 7 10 2 5 4 7 | 84 162 ERA 3.14 4.49 5.51 4.25 0.00 5.08 | 305 5487 23 26 66 69 1 | 26 619 619 21 26 0 0 0 7 | 81 1357 CG SH 1 (1 (0 (0 (| 16 259 SV 0 0 0 0 0 0 0 0 0 0 0 0 0 0 0 0 0 0 0 | 25 IP 134.2 148.1 50.2 65.2 1.0 39.0 | H 126 183 50 66 2 | R 50 91 32 31 0 | ER 47 74 31 31 0 | HR 15 19 4 10 0 3 | 18 440 HB 4 | 55 1048 8B 32 54 21 13 1 17 | \$0 123 76 33 34 0 | 39 WP 4 | 5 119 BK 0 0 0 0 | |
| ung ITALS ITCHER ker ackburn runett apps ddyer amond ensing | .266 .247 W L 8 6. 7 10 2 5. 4 7. 0 0 1 5. 9 14 | 84 162 ERA 3.14 4.49 5.51 4.25 0.00 5.08 5.23 | 305 5487 23 26 66 69 1 7 32 | 26 619 619 21 26 0 0 7 28 | 81 1357 CG SH 1 (0 0 (0 0 (0 0 (0 1 1 1 | 16 259 SV 0 0 0 0 0 0 15 0 0 0 0 0 0 0 0 0 | 25 IP 134.2 148.1 50.2 65.2 1.0 39.0 161.2 | H 126 183 50 2 51 193 | R 50 91 32 31 0 25 102 | ER 47 74 31 31 0 22 | 37 HR 15 19 4 10 0 | 18 440 HB 4 | 55 1048 8B 32 54 21 13 1 17, 52 | \$0 123 76 33 34 0 19 | 39 WP 4 | 5 119 8K 0 0 0 0 | |
| ung YTALS TCHER TCHER ackburn vnett pps ddyer amond ensing | .266 .247 W L 8 6 7 10 2 5 4 7 0 0 | ERA 3.14 4.49 5.51 4.25 0.00 5.08 5.23 3.92 | 305 5487 6 23 26 66 69 1 7 32 45 | 26 619 619 21 26 0 0 7 28 | 81 1357 CG SH 1 (0 (0 (0 (0 (1 1 1) | 16 259 I SV 0 0 0 0 0 0 0 0 0 0 0 0 0 0 0 0 0 0 0 | 25 IP 134.2 148.1 50.2 65.2 1.0 39.0 161.2 41.1 | H 126 183 50 2 51 193 45 | R 50 91 32 31 0 | ER 47 74 31 31 0 22 94 18 | HR 15 19 4 10 0 3 | 18 440 HB 4 | 55 1048 88 32 54 21 13 1 17 52 25 | \$0 123 76 33 34 0 19 115 29 | 39 WP 4 | 5 119 BK 0 0 0 0 | |
| ung TTALS TOTALS (13th in A.L.) TOTALS Sker achburn rorett apps dudyer amond ensing matrait acker | .266 .247 W L 8 6. 7 10 2 5. 4 7. 0 0 1 5. 9 14 | 84 162 8 ERA 3.14 4.49 5.51 4.25 0.00 5.08 5.23 3.92 0.00 | 305 5487 23 26 66 69 1 7 32 | 26 619 619 21 26 0 0 7 28 | 81 1357 CG SH 1 (0 0 (0 0 (0 0 (0 1 1 1 | 16 259 I SV 0 0 0 0 0 0 0 0 0 0 0 0 0 0 0 0 0 0 0 | 25 IP 134.2 148.1 50.2 65.2 1.0 39.0 161.2 41.1 | H 126 183 50 66 2 51 193 45 | R 50 91 32 31 0 102 22 1 | ER 47 74 31 31 0 22 | HR 15 19 4 10 0 3 | 18 440 HB 4 | 55 1048 8B 32 54 21 13 1 17, 52 | \$0 123 76 33 34 0 19 115 29 2 | 39 WP 4 | 5 119 8K 0 0 0 0 | |
| ung TALS TALS TCHING: (13th in A.L.) TCHER ker schburn mett upps ddyer amond ensing matrait cker | .266 .247 W L 8 6. 7 10 2 5. 4 7. 0 0 1 5. 9 14 | 84 162 3.14 4.49 5.51 4.25 0.00 5.08 5.23 3.92 | 305 5487 6 23 26 66 69 1 7 32 45 | 26 619 619 21 26 0 0 7 28 | 81 1357 CG SH 1 (0 0 (0 0 (0 0 (1 1 1) | 16 259 SV 0 0 0 0 0 0 15 0 0 0 0 0 15 0 0 0 0 0 0 0 0 0 0 0 0 0 0 0 0 0 0 0 | 25 IP 134.2 148.1 50.2 65.2 1.0 39.0 161.2 | H 126 183 50 2 51 193 45 | R 50 91 32 31 0 0 25 102 22 1 16 | ER 47 74 31 31 0 22 94 18 | HR 15 19 4 10 0 3 | 18 440 HB 4 | 55 1048 88 32 54 21 13 1 17 52 25 | \$0 123 76 33 34 0 19 115 29 | 39 WP 4 | 5 119 8K 0 0 0 0 | |
| ung TALS tching: (13th in A.L.) TCHER schburn mett pps ddyer mmond ensing matrait cker ddriks | .266 .247 W L 8 6. 7 10 2 5. 4 7. 0 0 1 5. 9 14 | ERA 3.14 4.49 5.51 4.25 0.00 5.08 5.23 3.92 0.00 6.17 | 305 5487 6 23 26 66 69 1 7 32 45 2 | 26 619 68 21 26 0 0 7 28 0 0 4 | 81 1357 C6 SH 1 (0 0 (0 0 (0 0 (0 0 (0 0 (0 0 (0 0 (0 | 16 259 SV 0 0 0 0 15 0 0 0 0 0 0 0 0 0 0 0 0 0 0 0 | 25 IP 134.2 148.1 50.2 65.2 1.0 39.0 161.2 41.1 5.1 23.1 | H 126 183 50 66 2 51 193 45 4 | R 50 91 32 31 0 0 25 102 22 1 16 | ER 47 74 31 31 0 0 22 94 18 0 16 | HR 15 19 4 10 0 3 | 18 440 HB 4 | 55 1048 88 32 54 21 13 1,7 52 25 4 | \$0 123 76 33 34 0 19 115 29 2 | 39 WP 4 | 5 119 8K 0 0 0 0 | |
| ung TALS tching: (13th in A.L.) CCHER ker ker kerburun mett pps ddyer amond ensing matrait cker ndriks ey y. | .266 .247 .8 6. 7 10 .2 5 .4 7 .0 0 .1 5 .9 14 .1 3 .0 0 .0 0 .0 0 .1 3 | 84 162 ERA 3.14 4.49 5.51 4.25 0.00 5.08 5.23 3.92 0.00 6.17 5.47 | 305 5487 6 23 26 69 1 7 32 45 2 4 26 | 26 619 68 21 26 0 0 7 28 0 0 4 | 81 1357 C6 SH 1 (0 0 (0 0 (0 0 (0 0 (0 0 (0 0 (0 0 (0 | 16 259 SV 0 0 0 0 0 0 0 0 0 0 0 0 0 0 0 0 0 0 | 25 IP 134.2 148.1 50.2 65.2 1.0 39.0 161.2 41.1 5.1 23.1 24.2 | H 126 183 50 66 2 51 193 45 4 29 34 | R 50 91 32 31 0 0 25 102 22 1 16 20 20 | ER 47 74 31 31 0 22 94 18 0 16 15 | HR 15 19 4 10 0 3 | 18 440 HB 4 | 55 1048 88 32 54 21 13 17 52 25 4 6 | \$0 123 76 33 34 0 19 115 29 2 16 14 | 39 WP 4 5 2 1 0 3 3 2 0 1 1 1 | 8K 0 0 0 0 0 0 0 0 0 | |
| ung TALS tching: (13th in A.L.) TCHER ker ker ker ker dyer dyer mett mond densing matrait cker didiks ey ey gbes | 266 247 | 84 162 8 A 3.14 4.49 5.51 4.25 0.00 5.08 5.23 3.92 0.00 6.17 5.47 9.95 | 305 5487 6 23 26 66 69 1 7 32 45 26 15 | 26 619 619 21 26 0 0 7 28 0 0 4 | 81 1357 1 (SH) | 16 259 SV 0 0 0 0 0 0 15 0 0 0 0 0 0 0 0 0 | 25 IP 134.2 148.1 50.2 65.2 1.0 39.0 161.2 41.1 5.1 23.1 24.2 12.2 | H 126 183 50 66 2 51 193 45 4 29 34 | R 50 91 32 31 0 0 25 102 22 1 16 | ER 47 74 31 31 0 0 22 94 18 0 16 | HR 15 19 4 10 0 3 | 18 440 HB 4 | 55 1048 88 32 54 21 11 17 52 25 4 13 8 | \$0 123 76 33 34 0 19 115 29 2 2 16 14 | 39 WP 4 5 2 1 0 3 3 2 0 1 1 1 0 1 0 1 0 1 0 1 0 1 0 1 0 1 0 1 0 0 0 1 0 0 0 0 0 0 0 0 0 0 0 0 0 | 5 119 8K 0 0 0 0 | |
| ung tals tching: (13th in A.L.) CEMER ker sckburn ment pps ddyer mond ensing matrait cker driks ey, ghes mes | 266 247 W L 8 6 7 10 2 2 5 4 7 0 0 0 1 5 9 14 1 3 0 0 0 2 1 2 1 2 1 0 0 0 0 0 | ERA 3.14 4.49 5.51 4.25 0.00 5.08 5.23 3.92 0.00 6.17 5.47 5.97 5.97 | 305 5487 6 23 26 69 1 7 32 45 26 15 8 | 26 619 619 21 26 0 0 7 28 0 0 4 0 | 81 1357 C6 SH 1 (0 0 (0 0 (0 0 (0 0 (0 0 (0 0 (0 0 (0 | 16 259 SV 0 0 0 0 0 0 0 0 0 0 0 0 0 0 0 0 0 0 | 25 198.1 148.1 148.1 50.2 65.2 1.0 39.0 161.2 41.1 5.1 23.1 24.2 10.1 | H 126 183 50 2 51 193 45 4 4 29 34 19 12 | R 50 91 32 31 0 25 102 22 1 1 16 20 14 7 | ER 47 74 31 31 0 22 94 18 0 16 15 14 | HR 15 19 4 10 0 3 | 18 440 HB 4 | 55 1048 8B 32 54 21 13 17 52 25 4 6 6 13 | \$0 123 76 33 34 0 19 19 29 2 2 16 14 14 18 | 39 WP 4 5 2 1 0 3 3 3 2 0 1 1 0 0 1 0 0 1 0 0 1 0 0 0 0 0 0 0 0 0 0 0 0 0 | 8K 0 0 0 0 0 0 0 0 0 | |
| ung TALS tching: (13th in A.L.) CEHER ker schburn mett pps ddyer amond ensing matrait cher drinks ey ey ghes nes siano | 266 247 W L 8 6 6 7 7 10 2 5 4 7 7 00 1 1 5 9 14 1 3 0 0 0 2 2 1 0 0 0 0 0 0 0 0 0 0 0 0 | ERA 3.14 4.49 5.51 4.25 0.00 5.08 5.23 3.92 0.00 6.17 5.47 9.95 6.10 5.09 | 305 5487 6 23 26 66 69 1 7 32 45 26 26 8 26 8 26 8 8 8 8 8 8 8 8 8 8 8 8 8 | 26 619 68 21 26 0 7 7 28 0 0 4 0 0 0 0 0 0 0 0 0 0 0 0 0 0 0 0 | 81 1357 1 0 | 16 259 SV 0 0 0 0 15 0 0 0 0 0 0 0 0 0 0 0 0 0 | 25 IP 134.2. 148.1. 50.2. 65.2. 1.0. 39.0. 161.2. 41.1. 5.1. 23.1. 24.2. 10.1. 134.1. | H 126 183 50 66 2 51 193 45 4 29 34 19 12 12 | R 50 91 32 31 0 25 102 22 1 16 20 14 7 81 | ER 47. 74 31 31 0 0 22 94 18 0 16 15 14 7 76 | #R 15 19 10 0 0 3 3 21 7 0 0 4 4 1 1 14 | 18 440 HB 4 | 55 1048 88 32 54 113 117 52 25 4 6 113 8 4 | \$0 123 76 33,3 34 0 19 115 29 2 16 14 11 11 11 | 39 WP 4 5 1 0 3 3 3 2 0 1 1 0 0 0 0 0 0 0 0 0 0 0 0 0 | BK 0 0 0 0 0 0 0 0 0 0 0 0 0 0 0 0 0 0 0 | |
| ung TALS tching: (13th in A.L.) CCHER ker schburn rnett pps ddyer mond ensing matrait cker der, der, der, der, der, der, der, de | 266 247 W L 8 6 7 10 2 2 5 4 7 0 0 1 5 9 14 1 3 0 0 0 0 0 2 1 2 1 0 0 0 0 0 0 0 0 0 0 0 0 0 0 0 0 0 0 0 | ERA 3.14 4.49 5.51 4.25 0.00 5.08 5.23 3.92 0.00 6.17 5.47 9.95 6.10 5.08 | 305 5487 6 23 26 69 9 1 7 32 45 26 25 45 26 26 8 25 45 26 26 27 28 45 28 28 45 28 28 45 45 45 45 45 45 45 45 45 45 | 26 619 21 26 0 0 7 28 0 0 4 0 0 0 24 | 81 1357 CG SH 1 0 | 16 259 I SV 0 0 0 0 15 0 0 0 0 1 0 0 0 0 0 0 0 0 0 0 0 | 25 134.2 148.1 50.2 65.2 1.0 39.0 141.1 5.1 23.1 24.2 12.2 10.1 134.1 134.1 | H 126 183 50 66 2 51 193 45 4 29 34 19 12 12 | R 50 91 32 31 0 0 25 16 20 14 7 81 3 | ER 47 74 31 0 22 94 18 0 16 15 17 76 | HR 15 19 4 10 0 3 | 18 440 HB 4 | 55 1048 32 54 21 13 1, 52 25 4 6 6 6 13 8 4 | \$0 123 76, 33, 34 19, 19, 2, 2, 2, 16, 16, 14, 11, 8, 8, 112, 2, 2, 2, 2, 11, 11, 11, 11, 11, 1 | 39 WP 4 5 2 1 0 3 3 3 2 0 1 1 0 0 1 0 0 1 0 0 1 0 0 0 0 0 0 0 0 0 0 0 0 0 | 8K 0 0 0 0 0 0 0 0 0 0 0 0 0 0 0 0 0 0 0 | |
| ung TALS tching: (13th in A.L.) TCHER ker schbum mett pps ddyer amond ensing matrati cker driker ey gy ghes mes aiano niship aiares | 266 247 W L 8 6 6 7 7 10 2 5 4 7 7 00 1 1 5 9 14 1 3 0 0 0 2 2 1 0 0 0 0 0 0 0 0 0 0 0 0 | ERA 3.14 4.49 5.51 4.25 0.00 5.08 5.23 3.92 0.00 6.17 5.47 5.47 5.51 6.10 5.09 8.10 8.50 8.50 8.50 8.50 8.50 8.50 8.50 8.5 | 305 5487 6 23 26 69 1 7 32 45 26 45 26 25 45 26 58 | 26 619 21 26 0 0 0 7 28 0 0 4 0 0 0 2 2 2 2 2 2 0 0 0 0 0 0 0 0 | 81 1357 CG SH 1 (0 0 (0 0 (0 0 (0 0 (0 0 (0 0 (0 0 (0 | 16 259 SV 0 0 0 0 0 0 0 0 0 | 25 IP 134.2. 148.1. 50.2. 65.2. 65.2. 41.1. 51.2. 41.1. 523.1. 24.2. 10.1. 134.1. 49.0. | H 126 183 50 66 2 51 193 45 4 29 34 12 125 55 55 55 55 | R 50 91 32 31 0 0 25 102 22 1 1 16 20 14 7 7 81 3 3 1 | ER 47 74 31 31 0 22 94 18 0 16 15 14 7 | #R 15 19 10 0 0 3 3 21 7 0 0 4 4 1 1 14 | 18 440 HB 4 | 55 1048 32 54 21 13 1 52 25 4 6 6 7 7 5 2 3 8 4 3 3 8 | \$0 123 76. 33 34 0 19 19 2. 2. 2. 14 11. 8 8 112. | 39 WP 4 5 1 0 3 3 3 2 0 1 1 0 0 0 0 0 0 0 0 0 0 0 0 0 | BK 0 0 0 0 0 0 0 0 0 0 0 0 0 0 0 0 0 0 0 | |
| ung TALS tching: (13th in A.L.) TCHER ker schbum mett pps ddyer amond ensing matrati cker driker ey gy ghes mes aiano niship aiares | 266 247 W L 8 6 7 10 2 2 5 4 7 0 0 1 5 9 14 1 3 0 0 0 0 0 2 1 2 1 0 0 0 0 0 0 0 0 0 0 0 0 0 0 0 0 0 0 0 | ERA 3.14 4.49 5.51 4.25 0.00 5.08 5.23 3.92 0.00 6.17 5.47 9.95 6.10 5.08 | 305 5487 6 23 26 69 9 1 7 32 45 26 25 45 26 26 8 25 45 26 26 27 28 45 28 28 45 28 28 45 45 45 45 45 45 45 45 45 45 | 26 619 21 26 0 0 7 28 0 0 4 0 0 0 24 | 81 1357 CG SH 1 0 | 16 259 SV 0 0 0 0 0 0 0 0 0 | 25 IP 134.2. 148.1. 50.2. 65.2. 10.3. 39.0. 161.2. 41.1. 53.1. 23.1. 24.2. 10.1. 134.1. 39.0. 41.2. 41.3 | H 126 183 50 66 2 51 193 45 4 29 34 19 12 12 | R 50 91 32 31 0 0 25 16 20 14 7 81 3 | ER 47 74 31 0 22 94 18 0 16 15 17 76 | #R 15 19 10 0 0 3 3 21 7 0 0 4 4 1 1 14 | 18 440 HB 4 | 55 1048 32 54 21 13 1, 52 25 4 6 6 6 13 8 4 | \$0 123 76, 33, 34 19, 19, 2, 2, 2, 16, 16, 14, 11, 8, 8, 112, 2, 2, 2, 2, 11, 11, 11, 11, 11, 1 | 39 WP 4 5 1 0 3 3 3 2 0 1 1 0 0 0 0 0 0 0 0 0 0 0 0 0 | 8K 0 0 0 0 0 0 0 0 0 0 0 0 0 0 0 0 0 0 0 | |
| ung TALS tching: (13th in A.L.) TCHER Keer Eker E | 266 247 W L 8 6 7 10 2 2 5 4 7 0 0 1 5 9 14 1 3 0 0 0 0 0 2 1 2 1 0 0 0 0 0 0 0 0 0 0 0 0 0 0 0 0 0 0 0 | ERA 3.14 4.49 5.51 4.25 6.00 5.08 5.23 3.92 0.00 6.17 5.47 9.95 6.10 5.09 8.10 9.484 | 305 5487 6 23 26 69 1 7 32 45 26 26 26 26 32 45 26 26 45 26 45 26 45 26 45 45 46 46 46 46 46 46 46 46 46 46 | 26 619 68 21 26 0 0 7 28 0 0 0 24 0 0 0 24 0 0 | 81 1357 1 0 | 16 259 | 25 IP 134.2. 148.1. 50.2. 65.2. 10.3. 39.0. 161.2. 41.1. 53.1. 23.1. 24.2. 10.1. 134.1. 39.0. 41.2. 41.3 | H 126 183 50 66 6 2 51 193 45 4 4 2 9 34 19 12 125 5 5 3 3 | R | ER 47 74 31 31 0 22 94 18 0 16 15 14 7 7 76 3 3 25 | #R 15 19 10 0 0 3 3 21 7 0 0 4 4 1 1 14 | 18 440 HB 4 | 55 1048 32 54 21 13 1 52 25 4 6 6 7 7 5 2 3 8 4 3 3 8 | \$0 123 76 33 34 0 19 115 2 2 16 14 11 18 8 112 2 2 | 39 WP 4 5 1 0 3 3 3 2 0 1 1 0 0 0 0 0 0 0 0 0 0 0 0 0 | 8K 0 0 0 0 0 0 0 0 0 0 0 0 0 0 0 0 0 0 0 | |
| ung TALS Talis TCHER Ker Achbum met Apps ddyer amond ensing matrat cker ndriks ey gy gyes mes aiano noship aiano noship aiano | 266 247 W L 8 6 7 10 2 5 4 7 0 0 1 1 5 9 14 1 3 0 0 0 0 2 1 2 1 0 0 0 0 0 0 0 0 0 0 0 0 0 0 0 0 0 0 0 | ERA 3.14 4.49 5.51 4.25 0.00 5.08 5.23 3.92 0.00 6.17 9.95 6.10 5.09 8.10 4.59 4.84 | 305 5487 6 23 26 66 69 1 7 7 322 4 4 26 5 5 8 8 8 8 8 8 9 1 1 5 5 6 6 8 8 8 8 8 8 8 8 8 8 8 8 8 | 26 619 21 266 0 0 0 0 0 0 0 0 0 0 0 0 0 0 0 0 0 0 | 81 1357 1 C6 SH 1 C 0 C 0 C 0 C | 16 259 | 25 1P 134.2 148.1 50.2 65.2 1.0 39.0 161.2 41.1 23.1 24.2 12.2 10.1 134.1 3.1 49.0 149.0 131.1 | H 126 183 50 66 2 2 51 193 45 4 4 29 34 19 12 125 55 53 38 38 | R 50 91 32 31 0 0 25 102 22 22 1 1 16 20 14 7 1 3 3 1 2 6 6 | ER 47 74 31 31 0 94 18 0 16 15 14 7 7 76 3 3 | HR 15 19 40 00 33 21 00 33 44 41 14 00 4 7 00 00 00 00 00 00 00 00 00 00 00 00 0 | 18 440 HB 4 | 55 1048 BB 32 54 21 13 17 52 25 4 6 6 13 8 8 4 75 4 30 14 | \$0 123 76, 334 0 0 199 2, 2, 2, 11, 11, 12, 2, 30, 43, | 39 WP 4 5 1 0 3 3 3 2 0 1 1 0 0 0 0 0 0 0 0 0 0 0 0 0 | BK 0 0 0 0 0 0 0 0 0 0 0 0 0 0 0 0 0 0 0 | |
| ung TTALS itching: (13th in A.L.) TELER EKER | 266 247 W L 8 6 7 10 2 5 4 7 7 10 1 9 9 10 0 0 0 2 1 2 1 0 0 0 0 0 0 0 0 0 0 0 0 0 0 0 0 0 0 0 | ERA 3.14 4.49 5.51 4.25 0.00 5.08 5.08 5.23 3.92 0.00 6.17 5.47 9.95 6.10 5.09 8.10 4.59 4.40 4.05 | 305 5487 6 23 26 66 69 1 1 7 32 4 26 15 8 8 8 26 6 6 6 6 6 6 6 6 6 6 6 6 6 | 26 619 21 26 0 0 0 0 0 0 0 0 0 0 0 0 0 0 0 0 0 0 | 81 1357 1 (0 0 (0 0 (0 0 (0 0 (0 0 (0 0 (0 0 (0 | 16 259 1 SV 1 0 0 0 0 15 5 0 0 1 1 1 0 0 0 0 0 0 0 0 0 0 0 0 0 0 0 | 25 134.2 148.1 50.2 65.2 1.0 39.0 161.2 41.1 5.1 23.1 24.2 12.2 10.1 13.4 12.3 13.4 14.1 15.1 24.2 12.2 10.1 10.4 1 | H 126 183 50 66 2 51 193 45 45 4 19 12 125 53 38 13 262 | R S S S S S S S S S S S S S S S S S S S | ER 47. 74. 31. 31. 31. 31. 31. 31. 31. 18. 18. 16. 15. 14. 76. 3. 25. 24. 24. 25. 26. 27. 27. 27. 27. 27. 27. 27. 27 | #R 15 19 10 0 0 3 3 21 7 0 0 4 4 1 1 14 | 18 440 HB 4 | 55 1048 32 54 21 13 17 52 25 4 6 6 13 3 4 75 4 30 14 7 | \$0 123 76 333 34 0 19 29 2 2 16 16 11 8 8 112 2 30 30 43 43 | 39 WP 4 5 1 0 3 3 3 2 0 1 1 0 0 0 0 0 0 0 0 0 0 0 0 0 | BK 0 0 0 0 0 0 0 0 0 0 0 0 0 0 0 0 0 0 0 | |
| ung TALS tching: (13th in A.L.) TCHER ker achburn mett pps dddyr amond ensing matrait cker ndriks ey gres ano | 266 247 W L 8 6 7 10 2 5 4 7 0 0 1 1 5 9 14 1 3 0 0 0 0 2 1 2 1 0 0 0 0 0 0 0 0 0 0 0 0 0 0 0 0 0 0 0 | ERA 3.14 4.49 5.51 4.25 0.00 5.08 5.23 3.92 0.00 5.08 6.17 5.47 9.95 6.10 5.09 8.10 4.59 4.84 4.05 4.30 2.48 | 305 5487 6 23 26 66 69 9 1 7 7 32 4 4 26 4 26 5 8 8 8 26 6 6 6 6 6 8 9 1 1 5 5 6 6 6 6 6 8 8 8 8 8 8 8 8 8 8 8 8 8 | 26 619 619 211 266 0 0 77 288 44 0 0 0 0 244 0 0 0 333 0 | 81 1357 1 0 | 16 259 0 0 0 0 0 0 0 0 0 0 0 0 0 0 0 0 0 0 0 | 25 134.2 148.1 50.2 65.2 1.0 39.0 1.1 23.1 12.2 10.1 134.1 49.0 44.2 13.1 49.0 61.2 | H 126 183 50 66 66 2 1 193 45 4 29 34 19 125 5 5 38 38 13 262 55 | R 50 91 32 31 0 25 102 22 16 20 14 7 81 31 26 6 12 19 | ER 47 774 311 0 222 94 18 0 166 17 76 106 17 17 | HR 15 19 0 0 3 3 2 1 1 1 1 1 1 1 1 1 1 1 1 1 1 1 1 1 | 18 440 HB 4 | 55 1048 88 32 54 21 13 11 17 17 52 25 4 4 300 314 7 7 | \$0 123 76 33 34 0 19 115 29 2 16 14 11 11 2 2 3 30 30 43 9 9 | 39 WP 4 5 1 0 3 3 3 2 0 1 1 0 0 0 0 0 0 0 0 0 0 0 0 0 | BK 0 0 0 0 0 0 0 0 0 0 0 0 0 0 0 0 0 0 0 | |
| ung TALS tching: (13th in A.L.) TCHER ker ackburn mrett pps ddyer amond ensing matrait cker addisk ey ey gy ghes mes iane iane jane jane jane jane jane jane jane j | 266 247 W L 8 6 7 10 2 5 4 7 7 10 1 9 9 10 0 0 0 2 1 2 1 0 0 0 0 0 0 0 0 0 0 0 0 0 0 0 0 0 0 0 | ERA 3.14 4.49 5.51 4.25 0.00 5.08 5.08 5.23 3.92 0.00 6.17 5.47 9.95 6.10 5.09 8.10 4.59 4.40 4.05 | 305 5487 6 23 26 66 69 1 1 7 32 4 26 15 8 8 8 26 6 6 6 6 6 6 6 6 6 6 6 6 6 | 26 619 21 26 0 0 0 0 0 0 0 0 0 0 0 0 0 0 0 0 0 0 | 81 1357 1 (0 0 (0 0 (0 0 (0 0 (0 0 (0 0 (0 0 (0 | 16 259 SV 0 0 0 0 15 15 0 0 0 0 0 0 0 0 0 1 1 0 0 0 0 | 25 134.2 148.1 50.2 65.2 1.0 39.0 161.2 41.1 5.1 23.1 24.2 12.2 10.1 13.4 12.3 13.4 14.1 15.1 24.2 12.2 10.1 10.4 1 | H 126 183 50 66 2 51 193 45 45 4 19 12 125 53 38 13 262 | R S S S S S S S S S S S S S S S S S S S | ER 47. 74. 31. 31. 31. 31. 31. 31. 31. 18. 18. 16. 15. 14. 76. 3. 25. 24. 24. 25. 26. 27. 27. 27. 27. 27. 27. 27. 27 | HR 15 19 4 10 0 3 3 4 4 1 14 0 0 4 7 7 0 2 23 | 18 440 HB 4 | 55 1048 32 54 21 13 17 52 25 4 6 6 13 3 4 75 4 30 14 7 | \$0 123 76 333 34 0 19 29 2 2 16 16 11 8 8 112 2 30 30 43 43 | 39 WP 4 5 1 0 3 3 3 2 0 1 1 0 0 0 0 0 0 0 0 0 0 0 0 0 | BK 0 0 0 0 0 0 0 0 0 0 0 0 0 0 0 0 0 0 0 | |

| PLAYER | AVG | G | AB | R | н | 2B | 3B | HR | RBI | SH | SF | HB | BB | SO | SB | CS | : E | . 0 |
|-------------|--------------|-----|------|-----|------|-----|----------|-------|-----------|----|----|----|----------|------|--------|---------------------------------------|-------|-------|
| Burroughs | .118 | 10 | 17 | 0 | 2 | 1 | 0 | | 1 | 0 | 0 | | 1 | 3 | 0 | | |) .10 |
| lutera | .198 | 42 | 111 | | 22 | 6 | | | ·····ŝ··· | | ö | | ·····ĝ·· | 26 | | | ii | .2 |
| arroll | .268 | 138 | 470 | 65 | 126 | 18 | ·····j·· | ····· | 40 | 7 | 4 | 4 | 52 | 65 | 9 | | 12 | |
| arson | .227 | 26 | 66 | 3 | 15 | 1 | 0 | | 4 | 0 | 1 | 0 | 2 | 21 | 0 | | 0 | |
| asilla | .241 | 106 | 299 | 33 | 72 | 17 | 2 | ıî | 30 | 3 | 5 | 3 | 16 | 52 | 21 | | 9 | .24 |
| loumit | .275 | 134 | 484 | 56 | 133 | 34 | 1 | 18 | 75 | 0 | 8 | 7 | 29 | 98 | 0 | (|) 5 | .3 |
| lozier | .234 | 84 | 316 | 33 | 74 | 11 | ·····i | 6 | 33 | 4 | 3 | 1 | 16 | 58 | 9 | | 15 | |
| scobar | .227 | 14 | 44 | 4 | 10 | 0 | 0 | | 6 | 1 | ıî | î | 2 | 8 | ·····i | | 0 | .2 |
| lorimon | 219 | 43 | 137 | 16 | 30 | 5 | 2 | 1 | 10 | 3 | 0 | 0 | 10 | 30 | 3 | · · · · · · · · · · · · · · · · · · · | 7 | .2 |
| lerrmann | .056 | 7 | 18 | 0 | 1 | 0 | 0 | 0 | 1 | 0 | 0 | 0 | 1 | 5 | 0 | (|) 0 | .10 |
| ughes | .200 | 4 | 10 | 0 | 2 | 0 | 0 | 0 | 2 | 0 | 1 | 0 | 0 | 4 | 1 | (|) 1 | |
| omatsu | .219 | 15 | 32 | 2 | 7 | 0 | 0 | 0 | 1 | 0 | 1 | 0 | 4 | 3 | 0 | (|) 1 | .2 |
| Mastroianni | .252 .319 | 77 | 163 | 22 | 41 | 3 | 2 | 3 | 17 | 3 | 1 | 1 | 18 | 45 | 21 | 3 | 3 | .33 |
| lauer | .319 | 147 | 545 | 81 | 174 | 31 | 4 | 10 | 85 | î | 3 | 2 | 90 | 88 | 8 | | 5 | 5 .4 |
| lorneau . | .267 | 134 | 505 | 63 | 135 | 26 | 2 | 19 | 77 | 0 | 10 | 6 | 49 | 102 | 1 | (| 6 | .3 |
| lishioka | .000 | 3 | 12 | 0 | 0 | 0 | 0 | 0 | 1 | 0 | 1 | 0 | 1 | 1 | 0 | (|) 2 | .0. |
| armelee | .229 | 64 | 192 | 18 | 44 | 10 | 2 | 5 | 20 | 0 | 1 | 4 | 13 | 52 | 0 | (|) 2 | .0 |
| louffe | .235 | 119 | 422 | 56 | 99 | 19 | 1 | 24 | 55 | 0 | 2 | 4 | 37 | 92 | 1 | | 19 | |
| Revere | .294 | 124 | 511 | 70 | 150 | 13 | 6 | 0 | 32 | 6 | 4 | 3 | 29 | 54 | 40 | | 0 | .33 |
| pan | .283 | 128 | 516 | 71 | 146 | 38 | 4 | 4 | 41 | 4 | 1 | 0 | 47 | 62 | 17 | (| . 4 | .34 |
| homas | .143 | 12 | 28 | 2 | 4 | 1 | 0 | 1 | 4 | 0 | 0 | 1 | 0 | 16 | 0 | (| 0 0 | .17 |
| 'alencia | .198 | 34 | 126 | 13 | 25 | 6 | 1 | 2 | 17 | 0 | 3 | 0 | 3 | 32 | 0 | 1 | 4 | .2 |
| Villingham | .260 | 145 | 519 | 85 | 135 | 30 | 1 | 35 | 110 | 0 | 6 | 14 | 76 | 141 | 3 | 2 | 4 | .31 |
| OTALS | .260 | 162 | 5562 | 701 | 1448 | 270 | 30 | 131 | 667 | 33 | 56 | 53 | 505 | 1069 | 135 | 37 | 1 107 | .3 |

102.0

2012 TWING STATISTICS

4.58

55 .0 .78 111

10

49

55

DID YOU Know?

...to determine a team's 'magic number' in the pennant race, compute the number of games remaining, add one, then subtract the number of games ahead in the loss column of the standings of the closest opponent.

Swarzak Waldrop

TOTALS

| | | | | | 201 | 2 | T۷ | VIN | IS ST | ΓΑΤΙ | STIC | :S | | | | | | | |
|--------------------------|-----|----|------|----------|-----|----|-----|-----|--------|------|------|-----|-----|----|-----|------|----|-----|----------------------|
| Pitching: (13th in A.L.) | | | | | | | | | | | | | | | | | | | |
| PITCHER | W | L | ERA | G | GS | CG | SH | SV | IP | H | R | ER | HR | HB | BB | SO | WP | BK | BAA |
| Blackburn | 4 | 9 | 7.39 | 19 | 19 | 0 | 0 | 0 | 98.2 | 143 | 81 | 81 | 23 | 1 | 26 | 42 | 2 | 0 | .340 |
| Burnett | 4 | 4 | 3.52 | 67 | 0 | 0 | . 0 | 0 | 71.2 | 71 | 33 | 28 | 4 | 3 | 26 | 36 | 6 | 0 | .257 .186 |
| Burton | 3 | 2 | 2.18 | 64 | 0 | 0 | . 0 | 5 | 62.0 | 41 | 21 | 15 | 5 | 5 | 16 | 55 | 0 | . 0 | .186 |
| Butera | 0 | 0 | 0.00 | 1 | 0 | 0 | 0 | 0 | 1.0 | 0 | 0 | 0 | 0 | 0 | 1 | 1 | 1 | 0 | .000 .241 |
| Capps | 1 | 4 | 3.68 | 30 | 0 | 0 | 0 | 14 | 29.1 | 28 | 13 | 12 | 5 | 0 | 4 | 18 | 3 | 0 | |
| Deduno | . 6 | 5 | 4.44 | 15 | 15 | 0 | . 0 | 0 | 79.0 | 69 | 40 | 39 | 10 | 5 | 53 | . 57 | 5 | . 0 | .241 |
| De Vries | 5 | 5 | 4.11 | 17 | 16 | 0 | 0 | 0 | 87.2 | 88 | 48 | 40 | 16 | 4 | 18 | 58 | 1 | 0 | .252 |
| Diamond | 12 | 9 | 3.54 | 27 55 | 27 | 1 | 1 | 0 | 173.0 | 184 | 76 | 68 | 17 | 4 | 31 | 90 | 10 | 0 | 274 |
| Duensing | 4 | 12 | 5.12 | 55 | 11 | 0 | 0 | 0 | 109.0 | 126 | 71 | 62 | 10 | 2 | 27 | 69 | 5 | 0 | .288 |
| Fien | 2 | 1 | 2.06 | 35 | 0 | 0 | 0 | 0 | 35.0 | 25 | 9 | 8 | 3 | 1 | 9 | 32 | 0 | 0 | .195 |
| Gray | 6 | 1 | 5.71 | 49 | 0 | 0 | 0 | 0 | 52.0 | 58 | 34 | 33 | 9 | 4 | 22 | 26 | 5 | 1 | .278 |
| Hendriks | 1 | 8 | 5.59 | 16 | 16 | 1 | 0 | 0 | 85.1 | 106 | 61 | 53 | 17 | 4 | 26 | 50 | 4 | 0 | .305 |
| Liriano | 3 | 10 | 5.31 | 22 | 17 | 0 | 0 | 0 | 100.0 | 89 | 63 | 59 | 12 | 4 | 55 | 109 | 6 | 1 | .239 |
| Maloney | 1 | 0 | 8.18 | 9 | 0 | 0 | 0 | 0 | 11.0 | 17 | 10 | 10 | 2 | 1 | 1 | 5 | 0 | 0 | 347 |
| Manship | 0 | 0 | 7.89 | 12 | 0 | 0 | 0 | 0 | 21.2 | 29 | 19 | 19 | 4 | 1 | 7 | 12 | 0 | 0 | .326 |
| Marquis | 2 | 4 | 8.47 | 7 | 7 | 0 | 0 | 0 | 34.0 | 52 | 33 | 32 | 9 | 3 | 14 | 12 | 1 | 0 | .371 |
| Oliveros | 0 | 0 | 5.40 | 1 | 0 | 0 | 0 | 0 | 1.2 | 1 | 1 | 1 | 0 | 0 | 1 | 1 | 0 | 0 | .167 |
| Pavano | 2 | 5 | 6.00 | 11 | 11 | 0 | 0 | 0 | 63.0 | 80 | 46 | 42 | 9 | 2 | 8 | 33 | 0 | 0 | .313 |
| Perdomo | 0 | 0 | 3.18 | 15 | 0 | 0 | 0 | 0 | 17.0 | 15 | 8 | 6 | 0 | 2 | 12 | 8 | 1 | 0 | .167 .313 .238 |
| Perkins | 3 | 1 | 2.56 | 70 | 0 | 0 | 0 | 16 | 70.1 | 57 | 25 | 20 | 8 | 3 | 16 | 78 | 3 | 0 | .222 |
| Robertson | 2 | 2 | 5.40 | 40 | 0 | 0 | 0 | 0 | 25.0 | 21 | 16 | 15 | 4 | 1 | 14 | 26 | 1 | 0 | .223 |
| Swarzak | 3 | 6 | 5.03 | 44 | 5 | 0 | 0 | 0 | 96.2 | 106 | 57 | 54 | 15 | 0 | 31 | 62 | 3 | 0 | .222 .223 .284 |
| Vasquez | 0 | 2 | 5.68 | 6 | 6 | 0 | 0 | 0 | 31.2 | 32 | 20 | 20 | 2 | 1 | 19 | 14 | 1 | 0 | .274 .318 |
| Waldrop | 0 | 1 | 2.53 | 17 | 0 | 0 | 0 | 0 | 21.1 | 27 | 6 | 6 | 2 | 3 | 6 | 7 | 1 | 0 | |
| Walters | 2 | 5 | 5.69 | 12 | 12 | 1 | 0 | 0 | 61.2 | 71 | 41 | 39 | 12 | 3 | 22 | 42 | 1 | 0 | .291 |
| TOTALS | 66 | 96 | 4.77 | 162 | | 3 | 6 | 35 | 1438.2 | 1536 | 832 | 762 | 198 | 57 | 465 | 943 | 60 | 2 | .274 |

| | | | - 4 | 201 | <u> 5 I</u> | MINE | 9 9 | AI | ISTIC | ,5 | | | | | | | |
|--|--|--|---|--|---|--|---|---|---|---|--|--|---|---|--|--|---------|
| atting: (13th in A.L AYER |) AVG | G | AB | R | н | 2B | 3B | HR | RBI SH | SF | НВ | ВВ | SO | SB | CS | F | 0 |
| cia | .251 | 97 | 351 | 34 | 88 | 17 | 2 | 14 | 43 0 | | 4 | 23 | 117 | 3D 1 | 2 | 2 | .3 |
| ernier | .226 | | 53 | 9 | 12 | 1/ | | 14 | 5 2 | | | 23 | 15 | 2 | | 6 | 3 |
| | | 33 2 59 | 33 | 9 | 12 | | 0 | | | | | | 15 | | | | :). |
| itera | | | | | 44 | 0 | | | 0 0 | | | | | <u>v</u> | 0 | <u>v</u> | |
| rroll | .230 | 59 | 191 | 21 | | 6 | 0 | 0 | 9 1 | 0 | I. | 13 | 35 | | 0 | 2 | 4 |
| olabello | .194 | 55 | 160 | 14 | 31 | 3 | 0 | 7 | 17 0 | 0 | 1. | 20 | 58 | 0 | 1 | 3 | |
| oumit | .247 | 135 | 485 | 49 | 120 | 28 | 1 | . 14 | 55 0 | 4 | 1 | 48 | 99 | 1 | 0 | 3 | |
| ozier | .244 | 147 | 558 | 72 | 136 | 33 | 4 | 18 | 66 3 | 4 | 6 | 51 | 120 | 14 | 7 | 6 | |
| scobar | .236 | 66 | 165 | 23 | 39 | 5 | 2 | 3 | 10 2 | 1 | 0 | 11 | 34 | 0 | 2 | 7 | |
| orimon | .221 | 134 | 403 | 44 | 89 | 17 | 0 | 9 | 44 5 | 3 | 2 | 33 | 115 | 15 | 6 | 18 | |
| yer | .385 | 6 | 13 | 2 | 5 | 1 | 0 | 1 | 4 0 | | | 3 | 3 | ò | | Ó | |
| errmann | .204 | 57 | 157 | 16 | 32 | 7 | | <u>A</u> | 18 3 | | | 18 | 49 | | | | |
| icks | .192 | 81 | 281 | 16 37 | 54 | | 3 | 8 | 27 4 | | | 24 | 84 | ğ | | ····· | |
| | .185 | 30 | 65 | 5 | 12 | 2 | | | 5 3 | | | 24 | 23 | | | | |
| astroianni | | 113 | 445 | | 144 | | | | | ····· | ······ ⁷ · | | | | ····-‡···· | | : ار |
| auer | .324 | | | 62 | | 35 | 0 | | . 47 0 | 2. | ŏ. | 61 | 89 | <u>V</u> | | న్ | |
| orneau | .259 | 127 | 495 | 56 | 128 | 32 13 | 0 | 17 | 74 0 | 5 | 6 | 37 | 98 | Ų | Ų | 3 | |
| ırmelee | .228 | 101 | 294 | 21 | 67 | 13 | 0 | 8 | 24 0 | 3 | 3 | 33 | 81 | 1 | 1 | 2 | |
| nto | .342 | 21 | 76 | 10 | 26 | 5 22 | 0 | 4 | 12 0 | 0 | 1 | 6 | 22 | 0 | 0 | 2 | |
| ouffe | .254 | 129 | 477 | 44 | 121 | | 1 | 14 | 52 1 | 4 | 6 | 34 | 112 | 2 | 1 | 13 | |
| esley | .283 | 28 | 113 | 9 | 32 | 4 | 1 | 1 | 11 0 | 0 | 1 | 8 | 21 | 1 | 3 | 0 | |
| amirez | .272 | 35 | 81 | 5 | 22 | | 1 | 0 | 6 0 | 1 | ······î | 3 | 23 | ō | 0 | 0 | |
| iomas | .214 | 35 92 | 290 | 39 | 22 62 | 6 15 | ····· | 4 | 13 1 | | ······†· | 30 | 23 92 | ·····j··· | š | š | |
| illingham | .208 | 111 | 389 | 42 | 81 | 20 | ö | 14 | 48 0 | | 14 | 66 | 128 | ·····i | ·····ŏ | ·····j·· | |
| | | | | | | | | 14 | | | | | | | | | : |
| | .242 L.) | 162 | 5564 | 614 | 1346 | 285 | 15 | 151 | 590 29 | 32 | 52 | 533 | 1430 | 52 | 33 | 81 | .3 |
| tching: (14th in A. | .L.) | | | | | | | | | - | | | | | | | |
| itching: (14th in A. TCHER | L.) | L ERA | G | GS | 1346 CG SH | SV | IP | н | R | ER | HR | НВ | ВВ | SO | WP | 81 BK | |
| itching: (14th in A. ITCHER Ilbers | .L.) | L ERA 5 4.05 | G | GS 10 | CG SH | SV 0 | IP 60.0 | <u>н</u> 64 | R 34 | ER 27 | HR 6 | HB 2 | BB 7 | SO 25 | WP 0 | BK | i. |
| itching: (14th in A. TCHER bers urton | L.) W 2 2 | L ERA 5 4.05 9 3.82 | G | 6S 10 0 | CG SH | SV 0 2 | IP 60.0 66.0 | H 64 | R 34 29 | ER 27 28 | HR 6 | HB .2 .5 | BB 7 | \$0 25 61 | WP 0 2 | BK 1 0 | |
| itching: (14th in A. ITCHER bers urton arroll | L.) W 22 0 | L ERA 5 4.05 9 3.82 0 0.00 | 10 71 1 | 6S 10 0 | CG SH 1 1 0 0 0 0 | SV 0 2 0 | 60.0 66.0 1.0 | H 64 61 | R 34 29 | ER 27 28 0 | HR 6 6 | HB 2 5 | BB 7 7 22 0 | \$0 25 61 0 | WP 0 2 | BK 1 | |
| itching: (14th in A. TCHER bers urton arroll urreia | L.) W 2 2 0 9 | L ERA 5 4.05 9 3.82 0 0.00 3 4.18 | 10 71 1 31 | 6S 10 0 0 | CG SH 1 1 0 0 0 0 0 0 | SV 0 2 0 | 60.0 66.0 1.0 185.1 | 64 61 0 218 | R 34 29 0 | ER 27 28 0 | HR 6 | HB 2 5 0 2 | 7 22 0 45 | \$0 25 61 0 | WP 0 2 0 2 | BK 1 0 | |
| itching: (14th in A. ITCHER bers urton arroll orreia eduno | L.) W 2 2 0 9 8 | L ERA 5 4.05 9 3.82 0 0.00 3 4.18 8 3.83 | 10 71 1 31 18 | 6S 10 0 0 31 18 | CG SH 1 1 0 0 0 0 0 0 | SV 0 2 0 0 | 60.0 66.0 1.0 185.1 108.0 | 64 61 0 218 105 | R 34 29 0 89 48 | ER 27 28 0 86 46 | HR 6 6 0 24 7 | HB 2 5 0 2 2 9 | 8B 7 22 0 45 41 | \$0 25 61 0 101 67 | WP 0 2 0 2 | BK 1 | |
| itching: (14th in A. TCHER bers urton arroll urreia eduno Vries | L.) W 22 09 18 0 | L ERA 5 4.05 9 3.82 0 0.00 3 4.18 8 3.83 2 10.80 | 10 71 1 31 18 4 | 6S 10 0 31 18 2 | CG SH 1 1 0 0 0 0 0 0 0 0 0 0 | SV 020 00 | 60.0 66.0 1.0 185.1 108.0 15.0 | H 64 61 0 218 105 22 | R 34 29 0 89 48 | ER 27 28 0 86 46 | HR 6 6 0 24 7 6 | HB 2 5 0 2 | 8B 7 22 0 45 41 9 | \$0 25 61 0 101 67 | WP 0 2 0 0 2 2 8 0 0 | BK 1 0 0 0 0 0 2 0 0 | |
| itching: (14th in A. ITCHER bers urton arroll orreia eduno, e Vries amond | L.) W 22 09 18 0 | L ERA 5 4.05 9 3.82 0 0.00 3 4.18 8 3.83 2 10.80 3 5.43 | 10 71 1 31 18 4 | 6S 10 0 0 31 18 2 | CG SH 1 1 0 0 0 0 0 0 | SV 0 2 0 0 | IP 60.0 66.0 1.0 185.1 108.0 15.0 | H 64 61 0 218 105 22 163 | R 34 29 0 89 48 18 | ER 27 28 0 86 46 18 | HR 6 6 0 24 7 | HB 2 5 0 2 2 9 | 8B 7 22 0 45 41 9 | \$0 25 61 0 101 67 12 52 | WP 0 2 0 2 | BK 1 | |
| itching: (14th in A. TCHER bers urton arroll orreia duno, b Vires amond | L.) W 22 09 18 0 | L ERA 5 4.05 9 3.82 0 0.00 3 4.18 3 3.83 2 10.80 3 5.43 2 3.98 | 10 71 1 31 18 4 | 6S 10 0 31 18 2 | CG SH 1 1 0 0 0 0 0 0 0 0 0 0 | SV 020 00 | IP 60.0 66.0 1.0 185.1 108.0 15.0 131.0 61.0 | H 64 61 0 218 105 22 163 68 | R 34 29 0 89 48 18 88 28 | ER 27 28 0 86 46 18 | HR 6 6 0 24 7 6 | HB 2 5 0 2 2 9 | 8B 7 22 0 45 41 9 36 22 | \$0 25 61 0 101 67 | WP 0 2 0 0 2 2 8 0 0 | BK 1 0 0 0 0 0 2 0 0 | |
| itching: (14th in A. TCHER bers urton arroll urreia dduno Vires amond | W 2200 | L ERA 5 4.05 9 3.82 0 0.00 3 4.18 8 3.83 2 10.80 3 5.43 | 6 10 71 1 31 18 4 24 73 73 | 6S 10 0 0 31 18 2 | CG SH 1 1 0 0 0 0 0 0 0 0 0 0 0 0 | SV 020 00 | IP 60.0 66.0 1.0 185.1 108.0 15.0 | 64 61 0 218 105 22 163 68 | R 34 29 0 89 48 18 88 28 | ER 27 28 0 86 46 18 | HR 6 6 0 24 7 6 | HB 2 5 0 2 2 9 | 8B 7 22 0 45 41 9 36 22 12 | \$0 25 61 0 101 67 12 52 56 73 | WP 0 2 0 2 8 0 | BK 1 0 0 0 0 2 0 0 0 0 0 0 0 0 0 0 0 0 0 0 | |
| itching: (14th in A. ITCHER bers urtion arroll orreia eduno Vries amond uensing | W 2 2 2 2 2 2 3 8 8 0 6 6 6 | L ERA 5 4.05 9 3.82 0 0.00 3 4.18 8 3.83 2 10.80 3 5.43 3 5.43 2 3.98 2 3.92 | 6 10 71 1 31 18 4 24 73 73 | 6S 10 0 31 18 2 24 0 | CG SH 1 1 0 0 0 0 0 0 0 0 0 0 0 0 0 0 | SV 0 2 0 0 0 0 0 0 0 1 0 0 0 0 0 0 0 0 0 0 | IP 60.0 66.0 1.0 185.1 108.0 15.0 131.0 61.0 62.0 | 64 61 0 218 105 22 163 68 | R 34 29 0 89 48 18 88 28 | ER 27 28 0 86 46 18 | HR 6 6 0 24 7 6 21 | #B 2 5 0 0 2 9 0 1 1 2 0 0 | 8B 7 22 0 45 41 9 36 22 12 | \$0 25 61 0 101 67 12 52 56 73 | WP 0 2 0 2 8 0 | BK 1 0 0 0 0 0 0 0 0 0 0 0 0 0 0 0 0 0 0 | |
| itching: (14th in A. TCHER TCHER urton urton urroll urden u | W 2 2 2 2 2 2 3 8 8 0 6 6 6 | L ERA 5 4.05 9 3.82 0 0.00 3 4.18 8 3.83 2 10.80 3 5.43 2 3.98 2 3.92 4 6.53 | 6 10 71 1 31 18 4 24 73 73 10 | 6S 10 0 0 31 18 2 24 0 0 | CG SH 1 1 0 0 0 0 0 0 0 0 0 0 0 0 0 0 | SV 0 2 0 0 0 0 0 0 0 1 0 0 0 0 0 0 0 0 0 0 | IP 60.0 66.0 1.0 185.1 108.0 15.0 131.0 61.0 62.0 51.0 | H 64 61 0 218 105 22 22 22 163 68 51 | R 34 29 0 89 48 18 88 28 28 | ER 27 28 0 86 46 48 79 27 27 37 | HR 6 6 0 24 7 6 21 4 9 7 | HB 2. 5. 0. 2. 9. 0. 1. 2. 0. 5. | BB 7 22 0 45 41 9 36 22 12 20 | \$0 25 61 0 101 67 12 52 56 73 | WP 0 2 0 2 8 0 | BK 1 0 0 0 0 0 0 0 0 0 0 0 0 0 0 0 0 0 0 | |
| itching: (14th in A. TCHER TCHER bers urton rrroli rreia duno Vries amond elensing n. bson modriks | W 2 2 2 2 2 2 3 8 8 0 6 6 6 | L ERA 5 4.05 9 3.82 0 0.00 3 4.18 8 3.83 2 10.80 3 5.43 2 3.98 2 3.92 4 6.53 3 6.85 | 6 10 71 1 31 18 4 24 73 73 10 | 6S 10 0 31 18 2 24 0 0 | CG SH 1 1 1 0 | SV 0 2 0 0 0 0 0 0 0 0 0 0 0 0 0 0 0 0 0 | IP 60.0 66.0 1.0 185.1 108.0 15.0 131.0 62.0 51.0 47.1 | H 64 61 0 218 105 22 163 51 69 | R 34. 29 0 89 48. 18 18. 88. 28. 28. 38. 39 | ER 27 28 0 86 46 18 79 27 27 37 36 | HR 6 6 0 24 7 6 21 4 9 | HB 2 5 0 2 9 0 1 2 0 5 3 3 | 8B 7 22 0 45 41 9 36 22 12 | \$0 25 61 0 101 67 12 52 56 73 29 | WP 0 2 0 2 8 0 | BK 1 0 0 0 0 0 0 0 0 0 0 0 0 0 0 0 0 0 0 | |
| tching: (14th in A. TCHER bers inton irrol irro | W 2 2 2 2 2 2 3 8 8 0 6 6 6 | L FRA 5 4.05 9 3.82 9 3.82 10.80 3 4.18 8 3.83 2 10.80 3 22 3.92 4 6.53 3 6.83 3 6.83 | G 10 71 1 31 18 4 24 73 73 10 10 | 6S 10 0 31 18 2 24 0 0 10 8 | CG SH 1 1 0 0 0 0 0 0 0 0 0 0 0 0 0 0 | SV 0 2 2 0 0 0 0 0 0 0 0 0 0 0 0 0 0 0 0 | IP 60.0 66.0 1.0 185.1 108.0 15.0 131.0 61.0 62.0 51.0 47.1 56.2 | H 64 64 61 0 218 105 22 163 68 51 69 69 67 | R 34 29 0 89 48 18 88 28 28 38 39 43 | ER 27 28 0 86 46 18 79 27 27 27 37 36 43 | HR 6 6 0 24 7. 6 21 4 9 7 7 10 10 | HB 2 5 0 2 9 0 0 1 1 2 0 5 3 2 3 2 3 | 8B 77 222 0 445 41 9 36 222 122 20 144 1 | \$0 25 61 0 101 67 12 52 56 73 | WP 0. 2 0. 2 8. 8 0. 5. 6. 2 2 4. 1. 1. | BK 1 0 0 0 0 0 0 0 0 0 0 0 0 0 0 0 0 0 0 | |
| itching: (14th in A. ICHER bers orton orto | L) W 2 2 0 8 8 6 6 5 2 1 3 0 0 | L FRA 5 4.05 9 3.82 0 0.00 3 4.18 8 3.83 2 10.80 3 5.43 2 3.92 4 6.53 3 6.85 3 6.85 1 5.59 | 6 10 71 1 31 18 4 24 73 73 10 10 | GS 10 0 31 18 2 24 0 0 10 8 12 | CG SH 1 1 1 0 | SV 0 2 0 0 0 0 0 0 0 0 0 0 0 0 0 0 | P 60.0 66.0 1.0 185.1 108.0 15.0 61.0 62.0 51.0 47.1 56.2 9.2 | H 64 64 61 61 105 228 163 68 51 69 67 80 | R 34 29 0 89 48 18 88 28 28 38 39 39 | ER 27 28 86 46 48 18 79 27 27 37 37 43 66 | HR 6 6 0 24 7 6 6 21 4 9 7 10 10 3 | HB 2 5 0 0 2 9 0 1 1 2 2 0 0 5 3 2 3 0 0 | 8B 7 22 0 45 41 36 22 12 20 14 1 | \$0 25 61 0 101 67 12 52 56 73 29 34 29 | WP 0 2 0 2 8 0 | BK 1 0 0 0 0 0 0 0 0 0 0 0 1 1 0 0 | |
| itching: (14th in A. TCHER Ders orton rroni rreia dune Vries amond ensing n manord ensing manord ensing manord ensing manord fries fries fries | L) W 2 2 0 8 8 6 6 5 2 1 3 0 0 | L ERA 5 4.05 9 0.000 3 4.18 8 3.83 2 3.98 2 3.98 2 3.98 2 4.653 3 6.85 3 6.83 3 6.83 3 5.59 | 6 10 71 1 31 18 4 24 73 73 10 10 | 6S 100 031 182 240 010 1012 029 | CG SH 1 1 1 0 | SV 0 2 0 . | 1P 60.0 66.0 1.85.1 108.0 15.0 131.0 62.0 51.0 47.1 9.2 152.2 | H 64 61 0 218 105 22 163 68 51 69 67 80 | R 34 29 0 0 89 48 88 88 28 28 39 43 6 | ER 27 28 0 86 46 18 17 27 27 27 37 36 43 | HR 6.00 0 24 7.00 6.00 21 4.00 9.70 10.00 10.00 3.00 1 | HB 2 5 5 0 0 2 9 0 0 1 1 2 0 0 5 5 3 2 3 0 0 6 6 | 8B 7 22 0 45 41 9 36 22 20 14 1 4 5 3 6 | \$0 25 61 0 101 67 12 52 56 73 29 29 7 | WP 0 2 0 0 2 8 8 0 0 5 6 2 4 1 1 1 0 0 1 1 | BK 1 0 0 0 0 0 0 0 0 0 0 1 0 0 0 0 0 0 0 | |
| tching: (14th in A. TCHER pers rrton rrein rreia duno Vivis amond ensing n n ndriks mandez rrtis firey kinis | L) W 2 2 0 8 8 6 6 5 2 1 3 0 0 | L ERA 5 4.05 9 3.82 9 0.03 3 4.18 8 3.83 2 10.80 3 22 3.92 2 3.92 2 3.92 2 3.93 2 6.53 3 6.83 1 5.59 3 0 2.39 0 0 0 0 0 0 0 0 0 0 0 0 0 0 0 0 0 0 0 | 6 10 71 1 31 18 4 73 73 10 10 10 14 6 6 | 6S 100 031 182 240 010 108 120 029 | CG SH 1 1 0 | SV 02 00 0 | 1P 60.0 66.0 1.0 185.1 108.0 15.0 131.0 62.0 51.0 47.1 56.2 9.2 | H 64 61 0 218 105 1055 122 163 68 51 69 67 80 6 184 | R 34 29 0 0 89 48 18 88 28 28 38 43 6 9 9 16 | ER 27 28 0 0 86 18 18 79 27 27 27 37 36 43 6 6 8 8 16 | HR 6 6 0 24 7 6 6 21 4 9 7 10 10 3 | HB 2 5 0 0 2 9 0 1 2 2 0 5 3 23 23 6 6 3 | 8B 7 222 0 445 41 9 36 222 12 200 14 1 4 4 5 5 3 15 | \$0 25 61 101 67 12 52 56 73 29 34 29 101 | WP 0. 2 0. 2 8. 8 0. 5. 6. 2 2 4. 1. 1. | BK 1 0 0 0 0 0 0 0 0 0 0 0 1 1 0 0 | |
| tching: (14th in A. TCHER Pers Pers Pers Troil Treiia duno Vries Bannond Bansing Jannond Bansing Jannond Bansing Jannond Tris Tris Trits T | L) W 2. 2 3 9 8 6 6 5 1 3 0 0 5 2 1 3 0 0 3 3 3 3 | L ERA 5 4.05 9 3.82 0 0.00 3 4.18 3 83.83 2 10.80 3 5.43 2 3.92 4 6.53 3 6.85 3 6.85 3 6.85 3 6.85 3 6.85 3 6.85 3 6.85 3 3 6.83 1 5.59 3 3 6.83 3 3 6.85 3 5 6.85 3 6 6.85 3 7 6 6.85 3 8 6 6.85 3 8 7 6 7 6 7 6 7 6 7 6 7 6 7 6 7 6 7 6 7 | 6 10 71 1 31 18 4 73 73 73 10 10 10 14 6 6 61 | 6S 10 0 0 31 18 2 2 0 0 10 8 12 0 2 9 | CG SH 1 1 1 0 | SV 0 2 0 0 0 0 0 0 0 0 0 0 0 0 0 0 0 0 0 | IP 60.0 66.0 1.0 185.1 108.0 15.0 131.0 62.0 51.0 47.1 56.2 9.2 152.2 62.2 76.2 | H 64 61 0 218 105 22 163 68 51 69 67 80 | R 34 29 0 0 89 48 88 88 28 28 39 43 6 | ER 27 28 0 86 46 18 17 27 27 27 37 36 43 | HR 6.00 0 24 7.00 6.00 21 4.00 9.70 10.00 10.00 3.00 1 | HB 2. 5. 0 0 2. 2 9 0 0 1 1 2. 2 0 0 5 3. 23 0 0 6 6 6 3 0 0 0 0 | 22 22 0 45 41 9 36 22 12 20 14 1 4 53 15 15 27 | \$0 25 61 0 101 67 12 56 73 29 34 29 7 77 101 77 | WP 0. 2. 2. 8 0. 5. 6. 2. 4 4. 1. 1. 0. 0. 7. 7. | BK 1. 0. 0. 0. 0. 0. 0. 0. 0. 0. 0. 0. 0. 0. | |
| itching: (14th in A. TCHER CHER CHER CHER CHER CHER CHER CHER | L) W 2 2 0 8 8 6 6 5 2 1 3 0 0 | L ERA 5 4.052 0 0.000 3.3 4.18 8 3.83 2 10.80 3.2 3.98 2 3.92 4 6.53 3 6.83 3 6.83 3 6.83 3 5.59 0 2.30 0 2.30 0 3.87 0 0 9.00 | 6 10 71 1 31 18 4 24 73 73 10 10 10 10 29 61 49 | GS 10 0 0 31 18 2 24 0 0 0 10 8 12 0 0 0 0 0 0 0 0 0 0 0 0 0 0 0 | CG SH 1 1 0 | SV 02 00 0 | IP 60.0 66.0 1.0 185.1 108.0 155.0 131.0 62.0 51.0 47.1 56.2 9.2 152.2 62.2 76.2 1.0 | H 64 61 0 218 105 22 163 51 69 67 80 6 6 184 43 | R 34 29 0 0 89 48 18 88 28 28 38 39 43 6 6 92 16 | ER 27 28 6 6 86 46 6 79 27 27 27 37 6 88 88 16 33 3 3 1 | HR 6.00 0 24 7.00 6.00 21 4.00 9.70 10.00 10.00 3.00 1 | HB 2 5 0 0 2 9 0 1 2 2 0 5 3 23 23 6 6 3 | 8B 7 22 0 45 41 1 36 22 12 12 20 14 1 4 5 33 15 20 0 10 10 10 10 10 10 10 10 10 10 10 10 | \$0 25 61 0 101 67 12 52 52 73 29 7 7 101 177 49 | WP 0 2 0 0 2 8 8 0 0 5 6 2 4 1 1 1 0 0 1 1 | BK 1 0 0 0 0 0 0 0 0 0 0 0 0 0 0 0 0 0 0 | |
| itching: (14th in A. TCHER TCHER TOTO T | L) W 2. 2 3 9 8 6 6 5 1 3 0 0 5 2 1 3 0 0 3 3 3 3 | L ERA 5 4,05,9 0 0.00 3 4,18 8 2,0 1 0.80 3 5,43 2 10,80 3 5,43 2 3,98 2 3,98 2 3,98 2 3,98 2 3,98 2 3,98 2 3,98 2 3,98 2 3,98 2 3,98 3 6,85 3 6,85 3 6,85 3 6,85 3 6,85 3 6,85 3 7,88 4 6,53 3 7,88 5 7,98 6 8,58 7 8,58 7 9,98 7 9,9 | 6 10 | 6S 10 0 0 31 18 2 2 0 0 10 8 12 0 2 9 | CG SH 1 1 1 0 | SV 0 2 0 0 0 0 0 0 0 0 0 0 0 0 0 0 0 0 0 | IP 60.0 1.0 1.0 1.0 1.5 | H 64 64 61 0 218 105 22 163 68 51 69 67 80 43 71 | R 34 29 9 0 89 48 18 88 88 28 39 9 16 6 92 16 | ER 27 28 0 0 86 46 18 79 27 37 37 36 43 36 88 88 16 33 33 30 30 0 0 0 0 0 0 0 0 0 0 0 0 0 | HR 6.00 0 24 7.00 6.00 21 4.00 9.70 10.00 10.00 3.00 1 | HB 2. 5. 0 0 2. 2 9 0 0 1 1 2. 2 0 0 5 3. 23 0 0 6 6 6 3 0 0 0 0 | 8B 7. 22 0 45 45 9 36 22 20 14 4 4 53 15 27 0 36 | \$0 25 61 0 101 67 52 56 73 29 7 7 101 77 49 | WP 0. 2. 2. 8 0. 5. 6. 2. 4 4. 1. 1. 0. 0. 7. 7. | BK 1. 0. 0. 0. 0. 0. 0. 0. 0. 0. 0. 0. 0. 0. | |
| itching: (14th in A. TCHER TCHER TOTO T | L) W 2. 2 3 9 8 6 6 5 1 3 0 0 5 2 1 3 0 0 3 3 3 3 | L ERA 5 4.05 9 3.82 0 0.00 3.82 10.80 3 5.43 2 10.80 3 5.43 2 3.92 4 6.83 3 6.83 3 6.83 3 5.19 3 0.23 3 3.87 0 9.00 1 9.00 1 9.00 1 9.00 1 9.00 2 2 9.00 2 9 | 6 10 71 1 31 18 4 24 73 73 10 10 10 10 29 61 49 | GS 10 0 0 31 18 2 24 0 0 0 10 8 12 0 0 0 0 0 0 0 0 0 0 0 0 0 0 0 | CG SH 1 1 0 | SV 0 2 0 0 0 0 0 0 0 0 0 0 0 0 0 0 0 0 0 | IP 60.0 66.0 1.0 185.1 108.0 155.0 131.0 62.0 51.0 47.1 56.2 9.2 152.2 62.2 76.2 1.0 | H 64 61 0 218 105 22 163 51 69 67 80 6 6 184 43 | R 34 29 9 0 89 48 18 88 88 28 39 9 16 6 92 16 | ER 27 28 6 6 86 46 6 79 27 27 27 37 6 88 88 16 33 3 3 1 | HR 6.00 0 24 7.00 6.00 21 4.00 9.70 10.00 10.00 3.00 1 | HB 2. 5. 0 0 2. 2 9 0 0 1 1 2. 2 0 0 5 3. 23 0 0 6 6 6 3 0 0 0 0 | 8B 7 22 0 45 41 1 36 22 12 12 20 14 1 4 5 33 15 20 0 10 10 10 10 10 10 10 10 10 10 10 10 | \$0 25 61 0 101 67 12 52 56 73 34 29 7 7 7 77 49 2 2 4 5 6 6 7 6 7 7 7 7 7 7 7 7 7 7 7 7 7 7 7 | WP 0. 2. 2. 8 0. 5. 6. 2. 4 4. 1. 1. 0. 0. 7. 7. | BK 1 0 0 0 0 0 0 0 0 0 0 0 0 0 0 0 0 0 0 | |
| itching: (14th in A. TCHER Dets Info In | L) W 2. 2 3 9 8 6 6 5 1 3 0 0 5 2 1 3 0 0 3 3 3 3 | L ERA 5 4.05 9 3.82 0 0.00 3.82 10.80 3 5.43 2 10.80 3 5.43 2 3.92 4 6.83 3 6.83 3 6.83 3 5.19 3 0.23 3 3.87 0 9.00 1 9.00 1 9.00 1 9.00 1 9.00 2 2 9.00 2 9 | 6 10 71 1 31 18 4 24 73 73 10 10 10 14 4 29 61 4 29 63 4 4 4 4 | 6S 10 0 31 18 2 24 0 0 10 10 29 0 0 | CG SH 1 1 1 0 | SV 0 | IP 60.0 1.0 185.1 108.0 131.0 61.0 51.0 47.1 56.2 92.2 76.2 152.2 62.0 62.0 63.0 64.0 64.0 65.0 65.0 67.0 | H 64 61 00 218 105 22 163 68 51 80 67 80 43 71 63 89 | R 34 29 9 0 89 48 18 88 88 28 39 9 16 6 92 16 | ER 27 28 86 46 46 18 79 27 27 27 37 6 43 43 16 33 31 31 | HR 6.00 0 24 7.00 6.00 21 4.00 9.70 10.00 10.00 3.00 3.00 13 | HB 2 5 0 0 0 1 1 2 2 0 0 0 0 0 0 0 0 0 0 0 0 0 | BB 7 22 22 0 0 445 41 9 3 6 22 12 20 14 4 1 1 4 4 4 1 1 5 33 15 27 7 0 0 36 22 2 14 | \$0 25 61 0 101 67 12 52 56 73 34 29 7 7 7 77 49 2 2 4 5 6 6 7 6 7 7 7 7 7 7 7 7 7 7 7 7 7 7 7 | WP 0. 2. 2. 8 0. 5. 6. 2. 4 4. 1. 1. 0. 0. 7. 7. | BK 1 0 0 0 0 0 0 0 0 0 0 0 0 0 0 0 0 0 0 | |
| itching: (14th in A. TCHER Dets Total Total Troil Treil Guno Treil Guno Treis Treis | L) W 2 2 9 8 8 6 6 5 2 1 3 0 9 3 0 3 3 3 3 | L ERA 5 4.05 9 3.82 9 3.82 10.80 3 4.18 8 3.83 3 5.19 8 2 3.98 2 3.98 2 3.98 1 5.59 3 6.85 3 | 6 10 71 1 31 18 4 24 73 73 10 10 10 14 4 29 61 4 29 63 4 4 4 4 | 88 12 24 0 0 0 0 0 0 0 0 0 0 0 0 0 0 0 0 0 0 | CG SH 1 1 1 0 | SV 0 0 2 2 0 0 0 0 0 0 0 0 0 0 0 0 0 0 0 | 108.0 185.1 108.0 15.0 151.0 61.0 62.0 51.0 47.1 56.2 9.2 152.2 62.2 76.2 1.0 62.0 9.2 1.0 62.0 9.2 1.0 1.0 1.0 1.0 1.0 1.0 1.0 1.0 1.0 1.0 | H 64 61 00 218 105 22 163 68 51 80 67 80 43 71 63 89 | R 34 29 0 89 48 18 88 28 28 39 43 6 92 16 37 1 | ER 27 28 0 0 86 46 18 79 27 37 37 36 43 36 88 88 16 33 33 30 30 0 0 0 0 0 0 0 0 0 0 0 0 0 | HR 6.00 0 24 7.00 6.00 21 4.00 9.70 10.00 10.00 3.00 3.00 13 | HB 2 5 5 9 0 0 0 1 2 2 0 0 6 6 3 3 0 0 0 0 1 1 0 0 0 0 1 1 0 0 0 0 0 0 | BB 7 22 22 0 0 445 41 9 3 6 22 12 20 14 4 1 1 4 4 4 1 1 5 33 15 27 7 0 0 36 22 2 14 | \$0 255 61 0 101 167 12 52 56 56 29 77 34 29 77 77 49 2 45 69 39 99 99 99 99 99 99 99 99 99 99 99 99 | WP 0. 2. 2. 8 0. 5. 6. 2. 4 4. 1. 1. 0. 0. 7. 7. | BK 1 | |
| itching: (14th in A. TCHER Dets proposed to the second of the second o | L) W 2 2 0 9 1 8 0 6 5 1 3 0 9 2 2 0 3 3 3 3 3 | L FRA 5 4.05 9 3.82 0 0.000 3 3.82 0 0.000 3 3 5.43 3 6.83 1 5.59 3 3 5.43 3 6.83 1 5.59 3 3 5.43 3 6.83 1 5.59 0 2.30 3 3 3.87 0 2.30 3 3 3.87 0 2.30 1 4.35 2 2.91 2 1.76 0 0.79 | 6 10 71 1 31 18 24 73 73 73 73 10 10 14 61 49 61 49 63 48 49 | 6S 10 0 0 0 18 18 2 2 24 10 0 0 0 10 10 8 8 12 0 0 0 0 0 0 0 0 0 0 0 0 0 0 0 0 0 0 | CG SH 1 1 1 0 0 0 0 0 0 0 0 0 0 0 0 0 0 0 0 | SV 0 0 0 0 0 0 0 0 0 0 0 0 0 0 0 0 0 0 0 | P 60.0 66.0 1.0 1.0 1.0 1.0 1.0 1.0 1.0 1.5 1.0 1.0 1.5 1.0 | H 64 61 00 218 105 22 22 22 22 163 68 51 69 67 80 43 71 63 89 89 | R 34 29 0 0 89 9 88 18 88 28 38 39 45 6 92 16 37 1 1 1 33 11 6 | ER 27 28 86 46 46 47 27 27 27 27 36 6 43 31 31 30 30 31 9 1 | HR 6.00 0 24 7.00 6.00 21 4.00 9.70 10.00 10.00 3.00 3.00 13 | HB 2 5 0 0 0 1 1 2 2 0 0 0 0 0 0 0 0 0 0 0 0 0 | 8B 7 7 22 0 0 45 41 9 9 22 122 122 124 14 4 4 4 4 4 4 4 4 4 4 4 | \$0 255 61 0 101 167 12 52 56 56 29 77 34 29 77 77 49 2 45 69 39 99 99 99 99 99 99 99 99 99 99 99 99 | WP 0. 2. 2. 8 0. 5. 6. 2. 4 4. 1. 1. 0. 0. 7. 7. | BK 1 | |
| riching: (14th in A. TCHER Dets urton urt | L) W 2 2 0 9 1 8 0 6 5 1 3 0 9 2 2 0 3 3 3 3 3 | L ERA 5 4.05 9 3.82 9 0.00 3 4.18 8 3.83 3 5.43 8 8 2 3.98 2 3.98 2 2 3.92 4 6.53 3 6.85 3 6. | 10 | 6S 10 0 31 18 22 24 0 0 0 0 0 0 0 0 0 0 0 0 0 0 0 0 0 | CG SH 1 1 1 0 0 0 0 0 0 0 0 0 0 0 0 0 0 0 0 0 0 0 | SV 0 . | P 60.0 66.0 1.0 1.0 1.0 1.0 1.0 1.0 1.0 1.5 1.0 1.5 1.0 1.5 | H 64 61 00 218 105 22 163 68 51 184 43 71 1 1 63 89 24 24 | R 34 29 0 89 48 88 88 88 38 39 92 16 37 1 31 33 31 33 30 30 | 27. 28. 0 86. 46. 18. 79. 27. 37. 36. 88. 88. 10. 30. 30. 31. 9. | HR 66 66 66 66 66 66 66 66 66 66 66 66 66 | #B 2 2 5 5 5 5 6 6 6 6 6 6 6 6 6 6 6 6 6 6 | 8B 7 7 22 0 0 455 41 9 9 9 22 12 20 14 1 4 53 155 27 0 3 366 22 22 14 14 14 3 3 3 3 3 3 3 3 3 3 3 3 3 3 3 | \$0 25 61 0 101 167 12 56 56 29 7 7 7 7 101 7 7 101 7 7 49 9 2 9 10 10 10 10 10 10 10 10 10 10 10 10 10 | WP 0 0 2 2 2 0 0 0 0 0 0 0 0 0 0 0 0 0 0 | BK 1. 0. 0. 0. 0. 0. 0. 0. 0. 0. 0. 0. 0. 0. | |
| itching: (14th in A. TCHER Ders Total Total Trol | L) W 2 2 0 9 8 0 9 5 2 1 3 0 9 3 0 9 3 0 0 1 1 1 | L FRA 5 4.05 9 3.82 0 0.000 3 3.82 0 0.000 3 3 5.43 3 6.83 1 5.59 3 3 5.43 3 6.83 1 5.59 3 3 5.43 3 6.83 1 5.59 0 2.30 3 3 3.87 0 2.30 3 3 3.87 0 2.30 1 4.35 2 2.91 2 1.76 0 0.79 | 6 10 71 1 31 18 24 73 73 73 73 10 10 14 61 49 61 49 63 48 49 | 6S 10 0 0 0 18 18 2 2 24 10 0 0 0 10 10 8 8 12 0 0 0 0 0 0 0 0 0 0 0 0 0 0 0 0 0 0 | CG SH 1 1 0 | SV 0 2 0 0 0 0 0 0 0 0 0 0 0 0 0 0 0 0 0 | P 60.0 66.0 1.0 1.0 1.0 1.0 1.0 1.0 1.0 1.5 1.0 1.0 1.5 1.0 | H 64 61 00 218 105 22 22 22 22 163 68 51 69 67 80 43 71 63 89 89 | R 34 29 0 89 48 88 88 88 38 39 92 16 37 1 31 33 31 33 30 30 | ER 27 28 86 46 46 47 27 27 27 27 36 6 43 31 31 30 30 31 9 1 | HR 6.00 0 24 7.00 6.00 21 4.00 9.70 10.00 10.00 3.00 3.00 13 | HB 2 5 5 9 0 0 0 1 2 2 0 0 6 6 3 3 0 0 0 0 1 1 0 0 0 0 1 1 0 0 0 0 0 0 | 8B 7 7 22 0 0 45 41 9 9 22 122 122 124 14 4 4 4 4 4 4 4 4 4 4 4 | \$0 255 61 0 101 167 12 52 56 56 29 77 34 29 77 77 49 2 45 69 39 99 99 99 99 99 99 99 99 99 99 99 99 | WP 0 0 2 2 2 0 0 0 0 0 0 0 0 0 0 0 0 0 0 | BK 1 | |

DID YOU Know?

...that Minnesota's Tony Oliva hit the first home run by a designated hitter in American League history. He went deep off Catfish Hunter, April 6, 1973 at Oakland.

| | | | | 201 | 4 T\ | VINS | ST | ATIS | TIC | S | | | | | | |
|--|---|---|--|---|--|---|---|---|---|---|--|------------------------------------|--|--|------------------------------------|--------------------|
| atting: (7th in A.L.) | | | | | | | | | | | | | | | | |
| LAYER | AVG | G | AB | R | Н | 2B | 3B | HR RBI | SH | SF | HB | BB | SO | SB | CS | E |
| rcia | .231 | 103 | 372 | 46 | 86 | 16 | 3 | 20 57 | | 1 | 6 | 31 | 127 | 1 | 2 | 5 |
| artlett | .000 | 3 | 3 | 3 | 0 | 0 | 0 | 0 0 | | 0 | 1 | 0 | 3 | <u>Q</u> | 0 | 0 |
| ernier | .286 | 7 | 7 | 2 | 2 | 0 | 0 | 0 0 | | 0 | 1 | 1 | 2 | 0 | 0 | 0 |
| olabello | .229 | 59 | 205 | 17 | 47 | 13 | 0 | 6 39 | 0 | 0 | 1 | 14 | 66 | 0 | 2 | 3 |
| ozier | .242 | 156 | 598 | 112 | 145 | 33 | 1 | 23 71 | 3 | 8 | 9 | 89 | 129 | 21 | 7 | 15 |
| scobar | .275 | 133 | 433 | 52 | 119 | 35 | 2 | 6 37 | 4 | 2 | 2. | 24 | 93 | | | 9 |
| lorimon | .092 | 33 | 76 | | | | | . 0 1 | 2. | 0 | 0 | 8 | 22 | 6 | 0 | 2 |
| ryer | .213 | 28 | 75 | 11 | 16 | 4 | 0 | 1 5 | 0 | 0 | 1 | 5 | 15 | | 0 | |
| uld | .274 | 53 | 164 | 15 8 | 45 16 | 10 3 | 0 | 1/ | 3. | 2 | 0 | 26 | 29 17 | 12 | 3 | 2 |
| lerrmann | | 33 | 75 | | | | <u>u</u> | 0 4 1 18 | U | <u>Ų</u> | | 4 | | . | | <u>†</u> |
| licks lubel | .215 .224 | 69 45 | 186 156 | 22 12 | 40 35 | 8 6 | | 1 13 | Z | | 0 | 36 19 | 56 59 | 4 | 3 | 2 |
| Mastroianni | | 43 | 11 | 12 | 35 | | | | | ·····ö | | 19 | 5 | | | |
| | | 120 | | | 126 | 27 | | | | ^U | | <u>1</u> | 96 | . | 0 | 3 |
| Nauer Norales | 234 | 39 | 455 154 | 60 12 | 36 | 2/ 11 | <u>4</u> | 4 55 1 18 | U | | ·····- | 60 | 27 | | | 3 |
| lunez | .250 | 72 | 204 | 26 | 51 | | | 4 24 | | ···· | | 6 5 17 | 31 | | | |
| armelee | .256 | 87 | 250 | 20 | 64 | 7 11 | | 7 28 | | | | | 64 | | | ; |
| into | .219 | | 169 | 27 25 | 37 | 8 | | 7 18 | n | | | 24 | 50 | | ······j····· | |
| louffe | .258 | 136 | 520 | 69 | 134 | 40 | ÿ | 14 80 | | <u>.</u> | ····· | 53 | 109 | | ·····i | 14 |
| Polanco | .333 | 5 | 6 | | | | ···- 5 ····· | 0 3 | n | | ñ | 9 | 2 | | | 0 |
| antana | .319 | 101 | 405 | 2 70 | 2 129 | 27 | ···· 7 ····· | 7 40 | | ······ | 3 | 2 19 | 98 | 20 | <u>ŏ</u> | 6 |
| chafer | .285 | 41 | 130 | 17 | 37 | 5 | ····ģ····· | 1 13 | 5 | ····· | | 12 | 28 | 15 | ····· | |
| uzuki | 288 | 131 | 452 | 37 | 130 | 34 | 0 | 3 61 | | ······ | 9 | 34 | 46 | 0 | ······i | Δ |
| /argas | .288 .274 | 53 | 215 | 37 26 | 59 | 10 | <u>ř</u> | 9 38 | ô | 4 | 3 | 12 | 63 | | ·····. | |
| Villingham | .210 | 68 | 224 | 34 | 47 | 5 | ···· | 12 34 | 0 | 5 | 7 | 42 | 78 | ·····i | ō | ō |
| OTALS | .254 | 162 | 5567 | 715 | 1412 | 316 | 27 | 28 675 | 25 | 44 | 53 | 544 | 1329 | 99 | 36 | 97 |
| chter | 1 0 | 3.27 | 7 | 0 | 0 0 | 0 | 11.0 | 14 | 7 | 4 | 2 | 0 | 3 | 5 | | 0 |
| Burton | 3 5 5 13 | 4.36 | 68 | 0 | 0 0 | 3 | 64.0 | 58 | 34 | 31 | 6 | 3 | 25 32 | 46 | | . O |
| Correia | | 4.94 7.13 | 23 | 23 | 0 0 | 0 | 129.1 | 157 31 | 76 20 | 71 19 | 13 | 5 | 32 | 61 | 3 | 1 |
| Darnell | 0 2 2 5 | 4.60 | / 30 | 4 | | U | 24.0 92.0 | 92 | 49 | 19 47 | | I | | 24 | | |
|)eduno | | 3.31 | 50 62 | | 00 | <u>V</u> | 54.1 | 92 52 | 20 | 20 | <u>9</u> . | 10 | 41 20 | 33 | | 3 0 |
| Ouensing ien | 5 6 | 3.98 | 73 | | | | 63.1 | 64 | 29 | 20 | | ·····- | 10 | 51 | | |
| Gibson | 13 12 | 4.47 | /3 | 31 | 0 0 | ····· † | 179.1 | 178 | 91 | 20 89 | / | | 10 | 107 | | |
| Justiii Justiii | 1314. | 3.86 | 31 27 | 31 | | <u>v</u> | 28.0 | 30 | 12 | 03 12 | 14 | ···· | 57 10 | 12 | | ÿ |
| lughes | 16 10 | 3.52 | 32 | 32 | 1 0 | | 209.2 | 221 | 88 | 82 | 16 | ···· | 16 | 186 | | ö |
| May | 3 6 | 7.88 | | 9 | | | 45.2 | 59 | 41 | 40 | 7 | | | 44 | | ö |
| Milone | 6 | 4.19 | 10 22 | ·····2i | | ö | 118.0 | 128 | 63 | 55 | 16 | ····· | 22 | 75 | ······· | ŏ |
| lolasco | 6 12 | 5.38 | 27 | 27 | 1 0 | ö | 159.0 | 203 | 96 | 95 | 22 | 5 | 38 | 115 | | ŏ |
|)liveros | | 7.11 | 7 | | 0 0 | 0 | 6.1 | 6 | 5 | 5 | 2 | 0 | 3 | 5 | | 0 |
| | | | <u>.</u> | | | ŏ | 23.2 | 29 | 23 | 21 | 5 | 2 | 18 | 5 10 | ·····ī | ŏ |
| elfrey | 0 | 7.99 | 5 | | | | | | 29 | 25 | 7 | 2 | 11 | 66 | | 0 |
| elfrey Perkins | 0 3 4 3 | 7.99 3.65 | 5 63 | | 0 0 | 34 | 61.2 | 62 | 23 | | | | | | | 0 |
| Pelfrey Perkins Pino | 0 1 0 3 4 3 2 5 | 3.65 5.07 | 11 | 1i | 0 0 | 34 0 | 60.1 | 66 | 37 | 34 | 8 | 1 | 14 | 50 | | |
| elfrey erkins ino ressly | 0 3 4 3 2 5 2 0 | 3.65 5.07 2.86 | 11 25 | 0 11 0 | 0 0 | 34 0 0 | 60.1 28.1 | 66 30 | 37 10 | 34 9 | 8 3 | 1 1 | 8 | 14 | | Ŏ |
| relfrey Perkins Pino Pressly Warzak | 0 3 4 3 2 5 2 0 3 2 | 3.65 5.07 2.86 4.60 | 11 25 50 | 1i | 0 0 | 34 0 0 0 | 60.1 28.1 86.0 | 66 30 100 | 37 10 48 | 9 44 | 8 3 5 | 1 1 0 | | 14 47 | 1 0 | 0 2 |
| elfrey Yerkins Yno Yerssly Warzak hielbar | 0 3 4 3 2 5 2 0 3 2 2 1 | 3.65 5.07 2.86 4.60 3.40 | 11 25 | 1i | 0 0 | 34 0 0 0 0 | 60.1 28.1 86.0 47.2 | 66 30 100 51 | 37 10 | 9 | | 1 1 0 1 | 8 | 14 47 | 1 0 | 0 2 0 |
| elfrey Yerkins Yino Tressly Warzak hielbar hompson | 0 3 4 3 2 5 2 0 3 2 2 1 0 0 | 3.65 5.07 2.86 4.60 3.40 2.45 | 11 25 50 54 7 | 11 0 4 0 | 0 0 0 0 0 0 0 0 | 0 0 0 0 | 60.1 28.1 86.0 47.2 7.1 | 66 30 100 51 8 | 37 10 48 19 2 | 9 44 18 2 | | 1 1 0 1 | 8 28 16 2 | 14 47 35 6 | 1 0 0 0 | Ò |
| elfrey erkins 'ino ressly warzak hielbar hompson onkin | 0 1 0 3 4 3 2 5 2 0 3 2 2 1 0 0 | 3.65 5.07 2.86 4.60 3.40 2.45 4.74 | 11 25 50 54 7 25 | 11 0 4 0 0 | 0 0 0 0 0 0 0 0 0 0 | 0 0 0 0 | 60.1 28.1 86.0 47.2 7.1 19.0 | 66 30 100 51 8 23 | 37 10 48 19 2 | 9 44 18 2 10 | 8 3 5 3 0 2 | 1 0 1 0 2 | 8 28 16 2 6 | 14 47 35 6 16 | 1 0 0 0 1 | 0 |
| elfrey erkins ino ressly warzak hielbar hompson onkin | 0 1 0 3 4 3 2 5 2 0 3 2 2 1 0 0 0 0 | 3.65 5.07 2.86 4.60 3.40 2.45 | 11 25 50 54 7 | 11 0 4 0 | 0 0 0 0 0 0 0 0 | 0 0 0 0 | 60.1 28.1 86.0 47.2 7.1 | 66 30 100 51 8 | 37 10 48 19 2 | 9 44 18 2 | 8 3 5 3 0 2 147 | 1 0 1 0 2 45 | 8 28 16 2 | 14 47 35 6 | 1 0 0 0 | Ò |
| elfrey erkins ino ressly warzak hielbar hompson onkin | | 3.65 5.07 2.86 4.60 3.40 2.45 4.74 | 11 25 50 54 7 25 | 11 0 4 0 0 | 0 0 0 0 0 0 0 0 0 0 | 0 0 0 0 | 60.1 28.1 86.0 47.2 7.1 19.0 | 66 30 100 51 8 23 | 37 10 48 19 2 | 9 44 18 2 10 | 8 3 5 3 0 2 147 | 1 0 1 0 2 45 | 8 28 16 2 6 | 14 47 35 6 16 | 1 0 0 0 1 | 0 |
| elfrey erkins ino ressly warzak hielbar hompson onkin | | 3.65 5.07 2.86 4.60 3.40 2.45 4.74 | 11 25 50 54 7 25 162 | 11 0 4 0 0 0 | 0 0 0 0 0 0 0 0 0 0 0 0 0 0 2 7 | 0 0 0 0 0 0 38 | 60.1 28.1 86.0 47.2 7.1 19.0 1435.0 | 66 30 100 51 8 23 1588 | 37 10 48 19 2 13 777 | 9 44 18 2 10 728 | 8 3 5 3 0 2 147 | 1 0 1 0 2 45 | 8 28 16 2 6 | 14 47 35 6 16 | 1 0 0 0 1 | 0 |
| elfrey erkins ino ressly warzak hielbar hompson onkin | | 3.65 5.07 2.86 4.60 3.40 2.45 4.74 | 11 25 50 54 7 25 162 | 11 0 4 0 0 | 0 0 0 0 0 0 0 0 0 0 0 0 0 0 2 7 | 0 0 0 0 | 60.1 28.1 86.0 47.2 7.1 19.0 1435.0 | 66 30 100 51 8 23 | 37 10 48 19 2 13 777 | 9 44 18 2 10 728 | 8 3 5 3 0 2 147 | 1 0 1 0 2 45 | 8 28 16 2 6 | 14 47 35 6 16 | 1 0 0 0 1 | 0 |
| elfrey eferins ino ressly wazczak hielbar hompson onkin OTALS Batting: (14th in A.L.) | 70 92 | 3.65 5.07 2.86 4.60 3.40 2.45 4.74 4.57 | 11 25 50 54 7 25 162 | 11 0 4 0 0 0 162 | 0 0 0 0 0 0 0 0 0 0 2 7 | 0 0 0 0 0 38 | 60.1 28.1 86.0 47.2 7.1 19.0 1435.0 | 66 30 100 51 8 23 1588 | 37 10 48 19 2 13 777 | 9 44 18 2 10 728 | | | 8 28 16 2 6 408 | 14 47 35 6 16 1031 | 1 0 0 0 1 50 | 0 |
| elfrey refuns fino ressly warzak hielbar hompson onkin OTALS Satting: (14th in A.L.) LLAKER | 70 92 AVG | 3.65 5.07 2.86 4.60 3.40 2.45 4.74 4.57 | 11 25 50 54 7 25 162 | 11 0 4 0 0 0 162 | 0 0 0 0 0 0 0 0 0 0 0 0 0 0 0 0 0 0 0 | 0 0 0 0 38 | 60.1 28.1 86.0 47.2 7.1 19.0 1435.0 | 66 30 100 51 8 23 1588 | 37 10 48 19 2 13 777 | 9 44 18 2 10 728 | НВ | ВВ | 8. 28. 16. 2. 6 408 | 14 47 35 6 16 1031 | 1 0 0 0 1 50 | 0 |
| elfrey erkins ino resply warzak nielbar hompson onkin OTALS Satting: (14th in A.L.) **LAVER** | 70 92 AVG .276 | 3.65 5.07 2.86 4.60 3.40 2.45 4.74 4.57 | 11. 25. 50. 54. 7. 25. 162. AB. 58 | 11 0 4 0 0 0 162 | 0 0 0 0 0 0 0 0 0 0 2 7 | 0 0 0 0 0 38 | 60.1 28.1 86.0 47.2 7.1 19.0 1435.0 | 66 30 100 51 8 23 1588 ATIS | 37 10 48 19 2 13 777 | 9 44 18 2 10 728 | | | 8 28 16 2 6 408 | 14 47 35 6 16 1031 | 1 0 0 0 1 50 | 0 0 6 |
| elfrey erkins mo mossly mossly mossly mossly mossly mossly moracia hielibar hompson onkin OTALS Latting: (14th in A.L.) LAYER ccia emice | 70 92 AVG276200 | 3.65 5.07 2.86 4.60 3.40 2.45 4.74 4.57 | 11. 25. 50. 54 | 11 0 4 0 0 0 162 201 | 0 0 0 0 0 0 0 0 0 0 0 0 0 0 0 0 0 0 0 | 0 0 0 0 38 | 60.1 28.1 86.0 47.2 7.1 19.0 1435.0 ST | 66 30 100 51 8 23 1588 ATIS | 37. 10 48 19 2 13 777 STIC | 9 44 18 2 10 728 S S \$F 1 | HB 2 | BB 4 1 | 8 28 16 2 6 408 SO 15 3 | 14 47 35 6 16 1031 | 1 0 0 0 1 50 | 0 0 6 |
| elfrey erkins inp ressly waczak waczak nielbar onkin OTALS Satting: (14th in A.L.) LARE LOCIA ernier LOCIA | 70 92 AVG .276 .200 .209 | 3.65 5.07 2.86 4.60 3.40 2.45 4.74 4.57 | 11. 25 50 54 7 25 162 AB 58 58 5 | 11 0 4 0 0 0 162 201 R 6 1 16 | 0 0 0 0 0 0 0 0 0 0 0 0 0 0 0 0 0 0 0 | 0 0 0 0 0 0 38 | 60.1 28.1 86.0 47.2 7.1 19.0 1435.0 ST | 66 30 100 51 8 23 1588 ATIS HR RBI 2 8 0 2 2 6 | 37. 10 48 19 2 13 777 STIC | 9 44 18 2 10 728 | HB 2 | BB 4 1 6 | 8 28 16 2 6 408 SO 15 3 444 | 14 47 35 6 16 1031 | 1 0 0 0 1 50 | 0 0 6 |
| elfrey erkins ono cressly warzak hielbar hompson onkin DTALS Batting: (14th in A.L.) LAVER cria ernier ukton | 70 92 AVG 276 200 209 236 | 3.65 5.07 2.86 4.60 2.45 4.74 4.57 | 11 25 50 54 7 25 162 AB 58 5 129 628 | 11 0 4 0 0 0 162 201 R 6 1 16 101 | 0 0 0 0 0 0 0 0 0 0 0 0 0 0 0 0 0 0 0 | 0 0 0 0 38 WINS 2B 0 1 7 | 60.1 28.1 86.0 47.2 7.1 19.0 1435.0 ST | 66 30 100 51 8 23 1588 ATIS HR RBI 2 8 0 2 2 6 2 2 6 2 2 77 | 37. 10 48 19 2 13 777 STIC | 9 44 18 2 10 728 S S \$F 1 | HB 2 | BB 4 1 6 61 | 8 28 16 2 6 408 50 15 3 44 148 | 14 47 35 6 16 1031 | 1 0 0 0 1 50 | 0 0 6 |
| elfrey erkins inp ressly warzak warzak mielbar monkin OTALS Latting: (14th in A.L.) LWER GGB ernier uuton | AVG 276 200 209 236 262 | 3.65 5.07 2.86 4.60 3.40 2.45 4.74 4.57 6 19 4 4 46 157 127 | 11 25 50 54 7 25 162 AB 58 58 51 129 628 409 | 11 0 4 0 0 0 162 201 R 6 1 16 101 48 | 0 0 0 0 0 0 0 0 0 0 0 0 0 0 0 0 0 0 0 | 0 0 0 0 0 38 WINS 2B 0 1 7 7 39 31 | 60.1 28.1 86.0 47.2 7.1 19.0 1435.0 ST | 66 30 100 51 8 23 1588 ATIS HR RBI 2 8 0 2 2 6 2 6 22 7 12 58 | 37 10 48 19 2 13 777 STIC | 9 44 18 2 10 728 S S \$F 1 | HB 2 0 1 7 7 2 | BB 4 1 6 61 28 | 8 28 16 2 6 408 408 50 15 3 4 4 148 86 | 14 47 35 6 16 1031 | 1 0 0 0 1 50 | 0 0 6 |
| elfrey erkins ino ressly wazcak hielbar hompson onkin OTALS Batting: (14th in A.L.) LAVER uccla ernier uucton scobar scobar | 70 92 AVG 276 200 209 236 | 3.65 5.07 2.86 4.60 3.40 2.45 4.74 4.57 6 19 4 46 157 127 | 11 25 50 54 7 25 162 AB 58 58 5 129 628 409 22 | 11 0 4 0 0 0 162 201 R 6 1 16 101 48 | 0 0 0 0 0 0 0 0 0 0 0 0 0 0 0 0 0 0 0 | 0 0 0 0 38 WINS 2B 0 1 7 | 3B 0 0 0 1435.0 | 66 30 100 51 8 23 1588 ATIS HR RBI 2 8 0 2 2 6 2 6 22 7 12 58 | 37 10 48 19 2 13 777 STIC | 9 44 18 2 10 728 S S \$F 1 | HB 2 | BB 4 1 6 61 | 8 28 16 26 408 408 SO 15 3 44 148 186 11 | 14 47 35 6 16 1031 | 1 0 0 0 1 50 | 0 0 6 |
| elfrey erkins inp ressly warzak warzak mielbar monkin OTALS Latting: (14th in A.L.) LWER GGB ernier uuton | 70 92 AVG 276 200 209 236 262 227 | 3.65 5.07 2.86 4.60 3.40 2.45 4.74 4.57 6 19 4 4 46 157 127 | 11 25 50 54 7 25 162 AB 58 58 51 129 628 409 | 11 0 4 0 0 0 162 201 R 6 1 16 101 | 0 0 0 0 0 0 0 0 0 0 0 0 0 0 0 0 0 0 0 | 0 0 0 0 0 38 WINS 2B 0 1 7 7 39 31 | 3B 0 0 0 1435.0 | 66 30 100 51 8 23 1588 ATIS HR RBI 2 8 0 2 2 6 2 6 22 7 12 58 | 37 10 48 19 2 13 777 STIC SH 0 0 2 | 9 44 18 2 10 728 S S \$F 1 | HB 2 0 1 7 7 2 | BB 4 1 6 61 28 | 8 28 16 2 6 408 408 50 15 3 4 4 148 86 | 14 47 35 6 16 1031 | 1 0 0 0 1 50 | 0 0 6 |

| | 2015 TWINS STATISTICS | | | | | | | | | | | | | | | | | |
|-------------------------|-----------------------|-----|------|-----|------|-----|----|-----|-----|----|----|----|-----|------|----|----|-----|------|
| Batting: (14th in A.L.) | | | | | | | | | | | | | | | | | | |
| PLAYER | AVG | G | AB | R | Н | 2B | 3B | HR | RBI | SH | SF | HB | BB | SO | SB | CS | E | OBI |
| rcia | .276 | 19 | 58 | 6 | 16 | 0 | 0 | 2 | 8 | 0 | 1 | 2 | 4 | 15 | 0 | 0 | 1 | 331 |
| Bernier | .200 | 4 | 5 | 1 | 1 | 1 | 0 | 0 | 2 | 0 | 0 | 0 | 1 | 3 | 0 | 0 | 0 | .33 |
| Buxton | .209 | 46 | 129 | 16 | 27 | 7 | 1 | 2 | 6 | 2 | 0 | 1 | 6 | 44 | 2 | 2 | . 0 | .25 |
|)ozier | .236 | 157 | 628 | 101 | 148 | 39 | 4 | 28 | 77 | 0 | 8 | 7 | 61 | 148 | 12 | 4 | 8 | .30 |
| scobar | .262 | 127 | 409 | 48 | 107 | 31 | 4 | 12 | 58 | 2 | 5 | 2 | 28 | 86 | 2 | 3 | 6 | .309 |
| ryer | .227 | 15 | 22 | 2 | 5 | 2 | 0 | 0 | 2 | 0 | 0 | 0 | 5 | 11 | 0 | 0 | 1 | .370 |
| lerrmann | .146 | 45 | 103 | 13 | 15 | 5 | 1 | 2 | 10 | 1 | 0 | 2 | 7 | 37 | 0 | 0 | 3 | .21 |
| licks | .256 | 97 | 352 | 48 | 90 | 11 | 3 | 11 | 33 | 0 | 2 | 2 | 34 | 66 | 13 | 3 | 1 | .32 |
| lunter | .240 | 139 | 521 | 67 | 125 | 22 | 0 | 22 | 81 | 0 | 5 | 6 | 35 | 105 | 2 | 5 | 5 | .293 |
| lepler | .143 | 3 | 7 | 0 | 1 | 0 | 0 | 0 | 0 | 0 | 0 | 0 | 0 | 3 | 0 | 0 | 0 | .14 |
| Mauer | .265 | 158 | 592 | 69 | 157 | 34 | 2 | 10 | 66 | 1 | 5 | 1 | 67 | 112 | 2 | 1 | 5 | .33 |
| lunez | .282 | 72 | 188 | 23 | 53 | 14 | 1 | 4 | 20 | 2 | 1 | 1 | 12 | 29 | 8 | 4 | 3 | .32 |
| Polanco | .300 | 4 | 10 | 1 | 3 | 0 | 0 | 0 | 1 | 0 | 0 | 0 | 2 | 1 | 1 | 0 | 2 | .41 |
| louffe | .244 | 152 | 573 | 74 | 140 | 35 | 4 | 22 | 86 | 1 | 4 | 4 | 50 | 124 | 2 | 1 | 12 | .30 |
| Robinson | .250 | 83 | 180 | 28 | 45 | 7 | 3 | 0 | 16 | 3 | 1 | 1 | 12 | 29 | 6 | 1 | 1 | .29 |
| Rosario | .267 | 122 | 453 | 60 | 121 | 18 | 15 | 13 | 50 | 3 | 3 | 0 | 15 | 118 | 11 | 6 | 7 | .28 |
| ano | .269 | 80 | 279 | 46 | 75 | 17 | 1 | 18 | 52 | 0 | 2 | 1 | 53 | 119 | 1 | 1 | 0 | .38 |
| Santana | .215 | 91 | 261 | 30 | 56 | 10 | 5 | 0 | 21 | 7 | 0 | 3 | 6 | 68 | 8 | 4 | 16 | .24 |
| chafer | .217 | 27 | 69 | 9 | 15 | 3 | 0 | 0 | 5 | 2 | 0 | 0 | 3 | 23 | 0 | 3 | 1 | .25 |
| uzuki | .240 | 131 | 433 | 36 | 104 | 17 | 0 | 5 | 50 | 6 | 4 | 7 | 29 | 59 | 0 | 0 | 3 | .29 |
| argas | .240 | 58 | 175 | 18 | 42 | 4 | 0 | 5 | 17 | 0 | 0 | 0 | 9 | 54 | 0 | 0 | 0 | .27 |
| OTALS | .247 | 162 | 5467 | 696 | 1349 | 277 | 44 | 156 | 661 | 30 | 41 | 40 | 439 | 1264 | 70 | 38 | 86 | .30 |

DID YOU Know?

...that on 22 occasions, Twins catchers and pitchers have combined to nab three would-be base stealers in a game, but only once, on May 29, 1982, have they ever nailed four runners in one game. Ken Griffey, Graig Nettles, Bobby Murcer and Willie Randolph were caught by Twins catcher Sal Butera that day; Nettles and Murcer as part of a Twins triple play.

| TCHER | W | L | ERA | G | GS | CG | SH | SV | IP | Н | R | ER | HR | HB | BB | SO | WP B | K AV |
|------------------|----|----|-------|----------|----|----|----|----|-------|-----|----------|----|----|----|----|-----|------|-------------------------|
| hter | 0 | 1 | 6.75 | 11 | 0 | 0 | 0 | 0 | 13.1 | 12 | 10 | 10 | 4 | 0 | 6 | 14 | 0 | 0 .23 |
| yer | 3 | 6 | 2.49 | 68 | 0 | 0 | 0 | 1 | 65.0 | 62 | 24 | 18 | 5 | 0 | 19 | 33 | 5 | 0 .25 |
| itts | 0 | 0 | 3.95 | 17 | 0 | 0 | 0 | 0 | 13.2 | 14 | 8 | 6 | 3 | 1 | 5 | 9 | 0 | 0 .25 0 .26 |
| iensing | 4 | 1 | 4.25 | 55 | 0 | 0 | 0 | 1 | 48.2 | 46 | 24 | 23 | 5 | 4 | 21 | 24 | 3 | 0 .25 |
| uffey | 5 | 1 | 3.10 | 10 62 | 10 | 0 | 0 | 0 | 58.0 | 56 | 20 26 | 20 | 4 | 0 | 20 | 53 | 1 | 0 .25 0 .25 0 .25 |
| en | 4 | 6 | 3.55 | 62 | 0 | 0 | 0 | 0 | 63.1 | 61 | 26 | 25 | 6 | 0 | 8 | 41 | 0 | 0 .25 |
| bson | 11 | 11 | 3.84 | 32 | 32 | 1 | 0 | 0 | 194.2 | 186 | 88 | 83 | 18 | 7 | 65 | 145 | 7 | 0 .25 |
| aham | 1 | 1 | 4.95 | 39 | 1 | 0 | 0 | 0 | 63.2 | 73 | 41 | 35 | 10 | 4 | 21 | 53 | 5 | 1 .28 0 .29 |
| ıghes | 11 | 9 | 4.40 | 27 | 25 | 1 | 0 | 0 | 155.1 | 184 | 76 | 76 | 29 | 2 | 16 | 94 | 1 | 0 .29 |
| psen | 1 | 1 | 1.61 | 29 | 0 | 0 | 0 | 10 | 28.0 | 18 | 5 | 5 | 1 | 0 | 7 | 25 | 3 | 0 .17 |
| ay | 8 | 9 | 4.00 | 48 | 16 | 0 | 0 | 0 | 114.2 | 127 | 53 | 51 | 11 | 4 | 26 | 110 | 4 | 0 .27 0 .36 |
| eyer | 0 | 0 | 16.88 | 2 | 0 | 0 | 0 | 0 | 2.2 | 4 | 5 | 5 | 2 | 0 | 3 | 3 | 0 | 0 .36 |
| ilone | 9 | 5 | 3.92 | 24 | 23 | 0 | 0 | 1 | 128.2 | 128 | 64 | 56 | 17 | 1 | 36 | 91 | 3 | 0 .26 |
| olasco Rourke | 5 | 2 | 6.75 | 9 | 8 | 0 | 0 | 0 | 37.1 | 50 | 31 | 28 | 3 | 1 | 14 | 35 | 1 | 1 .32 |
| Rourke | 0 | 0 | 6.14 | 28 | 0 | 0 | 0 | 0 | 22.0 | 16 | 15 | 15 | 3 | 0 | 15 | 24 | 2 | 1 .32 0 .20 0 .30 |
| lfrey | 6 | 11 | 4.26 | 30 | 30 | 0 | 0 | 0 | 164.2 | 198 | 86 | 78 | 11 | 12 | 45 | 86 | 5 | 0 .30 |
| erkins | 3 | 5 | 3.32 | 60 | 0 | 0 | 0 | 32 | 57.0 | 58 | 21 | 21 | 9 | 0 | 10 | 54 | 4 | 0 .25 0 .25 |
| essly | 3 | 2 | 2.93 | 27 | 0 | 0 | 0 | 0 | 27.2 | 27 | 9 | 9 | 0 | 0 | 12 | 22 | 2 | 0 .25 |
| binson | 0 | 0 | 0.00 | 1 | 0 | 0 | 0 | 0 | 1.0 | 0 | 0 | 0 | 0 | 0 | 1 | 1 | 0 | 0 .00 |
| intana auffer | 7 | 5 | 4.00 | 17 | 17 | 0 | 0 | 0 | 108.0 | 104 | 50 | 48 | 12 | 4 | 36 | 82 | 3 | 0 .25 0 .36 |
| auffer | 1 | 0 | 6.60 | 13 | 0 | 0 | 0 | 0 | 15.0 | 24 | 13 | 11 | 4 | 0 | 7 | 6 | 2 | 0 .36 |
| iompson | 1 | 3 | 5.01 | 41 | 0 | 0 | 0 | 0 | 32.1 | 32 | 19 | 18 | 2 | 0 | 11 | 17 | 1 | 0 .26 |
| iielbar | 0 | 0 | 5.40 | 6 | 0 | 0 | 0 | 0 | 5.0 | 5 | 3 | 3 | 0 | 0 | 0 | 5 | 1 | 0 .26 |
| nkin | 0 | 0 | 3.47 | 26 | 0 | 0 | 0 | 0 | 23.1 | 21 | 9 | 9 | 4 | 1 | 9 | 19 | 1 | 0 .23 |

| onkin | 0 0 | 5.40 3.47 | 26 | 0 | 0 0 | 0 | 23.1 | 2 | | 9 | 9 | 4 | 1 | 9 | 19 | | 1 0 1 0 | |
|---|--|---|---|---|---|---|---|--|--|--|--|--|---|--|--|---|--|--|
| ITALS | 83 79 | 4.07 | 162 | 162 | 2 12 | 45 | 1443.0 | 150 | ь 1 | 700 | 653 | 163 | 41 | 34 | 1046 | j 5 | i4 2 | |
| | | | • | 201 | 6 TW | /INI | - C | TAT | 161 | TIC C | , | | | | | | | |
| | | | | 201 | 6 TW | | 9 9 | IAI | 15 | IUS | | | | | | | | |
| atting: (11th in A.L | | | | | | | | | | | | | | | | | | |
| AYER | AVG | G | AB | R | Н | 2B | 3B | HR | RBI | SH | SF | HB | BB | 80 | SB | CS | E | |
| cia, 0 | .214 | 32 | 103 | 8 | 22 | 4 | 0 | 4 | 12 | 0 | 0 | 1 | 10 | 46 | 0 | 0 | 2 | |
| eresford, J | | 10 | 22 | 0 | 5 67 | 1 | 0 | 0 | 0 | | 0 | 0 | 1 | 6 | 0 | <u>0</u> . | | |
| ixton, B | .225 .261 | 92 | 298 | 44 16 | b/ | 19 | <u>b</u> | 10 | 38 | 4 | | | 23 12 | 118 | 10 | <u>Z</u> . | 4 | |
| enteno, J | | 55 | 176 | Ib | 46 | 12 | ···· | 3 | 25 | 3 | <u>Ļ</u> | <u>i</u> | | 38 | 0 | <u>V</u> . | b | |
| ozier, B | .268 | 155 26 | 615 | 104 | 165 | 35 0 | 5 | 42 | 99 | | <u>5</u> | ŏ | 61 | 138 | 18 | <u>Z</u> . | | |
| uffey, T scobar, E | .236 | 105 | 352 | 32 | 0 83 | 14 | | 6 | 37 | | | | 21 | 72 | | | 10 | |
| ossman, R | .280 | 99 | 332 | 49 | 93 | 19 | | 11 | 37 | | | | 55 | 96 | | | | |
| pler, M | .235 | 113 | 396 | 52 | 93 | 20 | | 17 | 63 | j | 5 | 5 | 42 | 93 | . | | | |
| astroianni, D | .000 | 7 | 9 | 1 | 0 | 0 | ·····ō·· | 0 | 0 | | | | 2 | 4 | ·····j | ····· | ·····. | |
| auer, J | .261 | 134 | 494 | 68 | 129 | | 4 | 11 | 49 | | 2 | <u>.</u> | 79 | 93 | 2 | | 2 | |
| urphy, J | .146 | 26 | 82 | 4 | 129 12 | 22 | | î | 3 | 2 | <u>ī</u> | ō | 5 | 19 | <u>.</u> | | îî | |
| ınez, E | .296 | 91 | 371 | 49 | 110 | 15 | 1 | 12 | 47 | 2 | 5 | 3 | 15 | 58 | 27 | 6 | 11 | |
| ark, B | .191 | 62 | 215 | 28 35 | 41 83 | 9 13 | 1 | 12 | 24 | 0 | 3 | . 5 | 21 | 80 | 1 | 0 | 1 | |
| ouffe, T | .260 | 84 | 319 | 35 | 83 | 13 | 1 | 12 | 47 | 1 | 3 | 2 | 19 | 60 | 1 | 0 | 7 | |
| lanco, J | .282 | 69 | 245 | 24 | 69 | 15 | 4 | 4 | 27 | 2 | 3 | 3 | 17 | 46 | 4 | 3 | 15 | |
| sario, E | .269 | 92 | 335 | 52 | 90 | 17 | 2 | 10 | 32 | 2 | 3 | 2 | 12 | 91 | 5 | 2 | 4 | |
| ino, M | .236 | 116 | 437 | 57 | 103 | | 1 | 25 | 66 | 0 | 3 | 1 | 54 | 178 | 1 | 0. | 18 | |
| intana, D | .240 | 75 | 233 | 29 | 56 | 10 | 2 | 2 | 14 | 1 | 1 | 1 | 12 | 55 | 12 | 9 | 4 | |
| hafer, L | .238 .258 | 26 | 63 | 8 | 15 | 3 | | 0 | 1 | | 0 | 2 | 8 | 16 | 0 | 0. | 0 | |
| ızuki, K | .258 | 106 | 345 | 34 | 89 | 24 | | 8 | 49 | | 4 | 5 | 18 | 48 | 0 | 0 | <u>5</u> . | |
| rgas, K Innesota | .230 .251 | 47 162 | 152 5618 | 27 722 | 35 1409 | 288 | 35 | 10 200 | 20 690 | 0 27 | 43 | 0 44 | 24 513 | 57 1426 | 91 | 32 | 126 | |
| TCHER ad, F | W L 1 4 | 2.65 | G 39 | GS 0 | CG SH 0 | SV | 34.0 | | H 7 | 11 | ER 10 | HR 2 | HB 0 | BB 14 | 29 | | P BK 0 1 | |
| bers. A | | 5.82 | 6 | 2 | | | 17.0 | | | 16 | 11 | <u>4</u> | | 14 | 16 | | 1 0 | |
| errios, J | | 8.02 | 11 | 14 | | | 58.1 | | í | 56 | 52 | 12 | | 6 35 | 49 | | 1 0 | |
| oshers, B | 2 0 | 4.25 | 14 37 | | ŏŏ | | 36.0 | | į | 21 | 17 | | j | 7 | 37 | | 1 0 | |
| nargois, J | | | | | | | | | | | | | | | | | 3 0 | |
| | 1 1 | 4 70 | 25 | 0 | 0 0 | 0 | 23.0 | | y 5 | 12 | 12 | 0 | 1 | | 17 | 7 | | |
| an. P | 11 1 6 | 4.70 6.28 | 25 19 | 0 | 0 0 | 0 | 23.0 67.1 | 2 8 | 5 5 8 | 12 47 | 12 47 | 13 | 1 | 12 | 17 | 7 | 1 0 | |
| ean, P uffev. T | 1 1 1 6 9 12 | 6.28 | 25 19 26 | 0 9 26 | | 0 | 67.1 | 2 8 | 5 8 | 12 47 | 47 95 | 13 | 1 0 6 | 12 23 32 | 17 | Ď | 1 0 9 1 | |
| ıffey, T | 9 12 0 0 | 6.28 6.43 0.00 | 26 | 9 26 0 | 0 0 0 0 0 0 | Ö | 67.1 133.0 1.0 | 2 8 16 | 5 8 7 1 | 12 47 103 0 | 47 95 | | 1 0 6 | 12 23 32 | 17 50 114 | 0 4 0 | 1 0 9 1 0 0 | |
| uffey, T cobar, E en, C | 9 12 | 6.28 6.43 0.00 7.90 | 26 1 14 | 9 26 0 0 | 0 0 0 0 0 0 | 0 0 0 0 | 67.1 133.0 1.0 13.2 | 2 8 16 | 5 8 7 1 | 12 47 103 0 12 | 47 95 0 12 | 13 25 0 5 | 1 0 6 0 | 12 23 32 | 17 50 114 0 | 0 4 0 2 | 1 0 9 1 0 0 1 0 | |
| uffey, T scobar, E en, C bson, K | 9 12 0 0 1 0 6 11 | 6.28 6.43 0.00 7.90 5.07 | 26 1 14 25 | 9 26 0 0 25 | 0 0 0 0 0 0 0 0 1 0 | 0 0 0 0 | 67.1 133.0 1.0 13.2 147.1 | 2 8 16 16 2 | 5 8 7 1 1 1 | 12 47 103 0 12 89 | 47 95 0 12 | 13 25 0 5 20 | 1 0 6 0 0 | 12 23 32 0 3 55 | 17 50 114 0 12 | 0 4 0 2 | 1 0 9 1 0 0 1 0 9 0 | |
| rffey, T cobar, E en, C bson, K aham, J | 9 12 0 0 | 6.28 6.43 0.00 7.90 5.07 10.80 | 26 1 14 25 | 9 26 0 0 25 | 0 0 0 0 0 0 0 0 1 0 0 0 | 0 0 0 0 0 | 67.1 133.0 1.0 13.2 147.1 1.2 | 2 8 16 2 17 | 5 8 7] 1 1 5 3 | 12 47 103 0 12 89 | 47 95 0 12 | 13 25 0 5 20 | 1 0 6 0 0 4 | 12 23 32 0 3 55 | 17 50 114 0 12 | 0 4 0 2 | 0 0 | |
| ffey, T cobar, E in, C bson, K aham, J ighes, P | 9 12 0 0 1 0 6 11 | 6.28 6.43 0.00 7.90 5.07 10.80 5.95 | 26 1 14 25 1 12 | 9 26 0 0 25 0 | 0 0 0 0 0 0 0 0 1 0 0 0 | 0 0 0 0 | 67.1 133.0 1.0 13.2 147.1 1.2 59.0 | 2 8 16 2 17 | 5 8 7 1 1 1 5 3 | 12 47 103 0 12 89 2 40 | 47 95 0 12 83 2 | 13 25 0 5 20 | 1 0 6 0 0 4 0 | 12 23 32 0 3 55 1 | 17 50 114 0 12 104 | 0 4 0 2 4 2 | 0 0 0 0 | |
| ffey, T cobar, E on, C oson, K aham, J ghes, P osen, K | 9 12 0 0 1 0 6 11 | 6.28 6.43 0.00 7.90 5.07 10.80 5.95 6.16 | 26 1 14 25 1 12 33 | 9 26 0 0 25 0 11 0 | 0 0 0 0 0 0 0 0 1 0 0 0 1 0 | 0 0 0 0 0 | 67.1 133.0 1.0 13.2 147.1 1.2 59.0 30.2 | 2 8 16 2 17 | 5 8 7 1 1 1 5 3 6 | 12 47 103 0 12 89 2 40 | 47 95 0 12 83 2 39 21 | 13 25 0 5 20 | 1 0 6 0 0 4 0 | 12 23 32 0 3 55 1 13 | 17 50 114 0 12 104 22 34 | 0 4 0 2 4 2 4 | 0 0 0 0 2 0 | |
| ffey, T cobar, E n, C sson, K aham, J ghes, P ssen, K tzler, B | 9 12 0 0 1 0 6 11 | 6.28 6.43 0.00 7.90 5.07 10.80 5.95 6.16 3.15 | 26 1 14 25 1 12 33 | 9 26 0 0 25 0 | 0 0 0 0 0 0 0 0 0 0 0 0 0 0 0 0 0 0 0 | 0 0 0 0 0 | 67.1 133.0 1.0 13.2 147.1 1.2 59.0 30.2 54.1 | 2 8 16 2 17 7 4 5 | 5 8 7 1 1 1 5 3 6 2 | 12 47 103 0 12 89 2 40 | 47 95 0 12 83 2 39 21 | 13 25 0 5 20 | 1 0 6 0 0 4 0 0 | 12 23 32 0 3 55 1 13 | 17 50 114 0 12 104 22 34 | 0 4 0 2 4 2 4 | 0 0 0 0 2 0 0 0 | |
| ffey, T cobar, E in, C sson, K aham, J ghes, P ssen, K ttzler, B itt, P | 9 12 0 0 1 0 6 11 | 6.28 6.43 0.00 7.90 5.07 10.80 5.95 6.16 3.15 9.00 | 26 1 14 25 1 12 33 54 15 | 9 26 0 0 25 0 11 0 0 | 0 0 0 0 0 0 0 0 0 0 0 0 0 0 0 0 0 0 0 | 0 0 0 0 0 0 0 7 17 | 67.1 133.0 1.0 13.2 147.1 1.2 59.0 30.2 54.1 14.0 | 2 8 16 2 17 7 4 5 | 5 8 7 1 1 5 3 6 2 9 | 12 47 103 0 12 89 2 40 22 22 14 | 47 95 0 12 83 2 39 21 19 | 13 25 0 5 20 | 1 0 6 0 0 4 0 0 | 12 23 32 0 3 55 1 13 12 8 | 17 50 114 0 12 104 2 2 22 35 | 0 4 0 2 4 2 2 4 2 5 | 0 0 0 0 2 0 0 0 5 0 | |
| ffey, T cobar, E n, C sson, K aham, J ghes, P ssen, K ttzler, B thi, P | 9 12 0 0 1 0 6 11 | 6.28 6.43 0.00 7.90 5.07 10.80 5.95 6.16 3.15 9.00 5.27 | 26 1 14 25 1 12 33 | 9 26 0 0 25 0 11 0 0 | 0 0 0 0 0 0 0 0 0 0 0 0 0 0 0 0 0 0 0 | 0 0 0 0 0 | 67.1 133.0 1.0 13.2 147.1 1.2 59.0 30.2 54.1 14.0 42.2 | 2 8 16 2 17 7 4 5 1 | 5 8 7 1 1 1 5 3 6 2 9 | 12 47 103 0 12 89 2 40 22 22 14 | 47 95 0 12 83 2 39 21 19 14 25 | 13 25 0 5 20 | 1 0 6 0 0 4 0 0 0 2 2 | 12 23 32 0 3 55 1 13 12 8 15 | 17 50 114 0 12 104 2 22 35 14 60 | 0 4 0 2 4 2 2 4 2 5 4 | 0 0 0 0 2 0 0 0 5 0 | |
| iffey, T cobar, E m, C oson, K aham, J ghes, P osen, K tizler, B tit, P y, T | 9 12 0 0 1 0 6 11 | 6.28 6.43 0.00 7.90 5.07 10.80 5.95 6.16 3.15 9.00 5.27 7.71 | 26 1 14 25 1 12 33 54 15 | 9 26 0 0 25 0 11 0 0 | 0 0 0 0 0 0 0 0 0 0 0 0 0 0 0 0 0 0 0 | 0 0 0 0 0 0 0 7 17 | 67.1 133.0 1.0 13.2 147.1 1.2 59.0 30.2 54.1 14.0 42.2 | 2 8 16 2 17 7 4 5 1 | 5 8 7 1 1 1 5 3 6 2 9 5 5 | 12 47 103 0 12 89 2 40 22 22 14 26 | 47 95 0 12 83 2 39 21 19 14 25 | 13 25 0 5 20 | 1 0 6 0 0 4 0 0 0 2 0 2 | 12 23 32 0 3 55 1 13 12 8 15 | 17 50 114 0 12 104 2 22 35 14 60 | 0 4 0 2 4 2 2 4 2 5 4 | 0 0 0 0 2 0 0 0 5 0 0 0 | |
| ffey, T zobar, E ,,, C sson, K sham, J ghes, P ssen, K ttzler, B tit, P yy, T | 9 12 0 0 1 0 6 11 | 6.28 6.43 0.00 7.90 5.07 10.80 5.95 6.16 3.15 9.00 5.27 7.71 | 26 1 14 25 1 12 33 54 15 44 1 | 9 26 0 0 25 0 11 0 0 0 0 | 0 0 0 0 0 0 0 0 0 0 0 0 0 0 0 0 0 0 0 | 0 0 0 0 0 0 0 7 17 0 0 | 67.1 133.0 1.0 13.2 147.1 1.2 59.0 30.2 54.1 14.0 42.2 2.1 3.2 | 2 8 16 2 17 7 4 5 1 | 5 8 7 1 1 1 5 3 6 2 9 5 5 | 12 47 103 0 12 89 2 40 22 22 14 26 | 47 95 0 12 83 2 39 21 19 14 25 | 13 25 0 5 20 0 11 7 5 2 7 0 | 1 0 6 0 0 4 0 0 0 2 0 2 | 12 23 32 0 3 55 1 13 12 8 15 | 17 50 114 (12 104 2 2 2 2 2 3 14 60 | 0 4 0 2 2 4 2 2 4 2 5 4 0 1 0 | 0 0 0 0 2 0 0 0 5 0 0 0 0 0 2 0 | |
| ffey, T cobar, E nn, C sson, K sham, J ghes, P ssen, K tzler, B thi, P y, T jia, A yer, A | 9 12 0 0 0 1 0 6 11 0 0 0 1 7 2 5 0 2 0 1 2 2 0 0 0 0 0 3 3 5 | 6.28 6.43 0.00 7.90 5.95 10.80 5.95 6.16 3.15 9.00 5.27 7.71 12.27 | 26 1 14 25 1 12 33 54 15 44 1 | 9 26 0 0 25 0 11 0 0 0 0 | 0 0 0 0 0 0 0 0 0 0 0 0 0 0 0 0 0 0 0 | 0 0 0 0 0 0 0 7 17 0 0 0 | 67.1 133.0 1.0 13.2 147.1 1.2 59.0 30.2 54.1 14.0 42.2 2.1 3.2 69.1 | 2 8 8 8 8 8 8 8 16 16 16 16 16 16 16 16 16 16 16 16 16 | 5 8 7 1 1 1 5 3 6 2 9 5 5 | 12 47 103 0 12 89 2 40 22 22 14 26 | 47 95 0 12 83 2 39 21 19 14 25 2 | 13 25 0 5 20 0 11 7 5 2 7 0 | 1 0 6 0 0 4 0 0 0 2 2 0 0 | 12 23 32 0 3 3 55 1 13 12 8 15 17 17 | 17 50 114 (12 104 2 22 35 14 60 (60 | 0 4 0 2 4 2 4 2 5 4 0 1 0 | 0 0 0 0 2 0 0 0 5 0 0 0 0 0 2 0 3 1 | |
| ffey, T sobar, E n, C sson, K sham, J ghes, P sen, K ttzler, B tht, P y, T jia, A yer, A one, T asson, R | 9 12 0 0 1 0 6 11 | 6.28 6.43 0.00 7.90 5.07 10.80 5.95 6.16 3.15 9.00 5.27 7.71 12.27 5.71 5.13 | 26 1 14 25 1 12 33 54 15 44 1 | 9 26 0 0 25 0 11 0 0 0 0 1 12 21 | 0 0 0 0 0 0 0 0 0 0 0 0 0 0 0 0 0 0 0 | 0 0 0 0 0 0 0 0 7 17 0 0 0 0 | 67.1 133.0 1.0 13.2 147.1 1.2 59.0 30.2 54.1 14.0 42.2 2.1 3.2 69.1 | 2 8 8 16 2 17 7 4 4 5 1 1 3 8 8 8 13 | 5 8 7 1 1 1 5 3 6 2 9 5 5 | 12 47 103 0 12 89 2 40 22 22 14 26 | 47 95 0 12 83 2 39 21 19 14 25 2 5 44 71 | 13 25 0 5 20 0 11 7 5 2 7 0 | 1 0 6 0 0 4 0 0 0 2 2 0 0 | 12 23 32 0 35 55 1 13 12 8 8 15 17 1 1 4 4 | 17 50 114 (12 104 2 22 35 14 60 (60 | 0 4 0 2 4 2 4 2 5 4 0 1 0 | 0 0 0 0 2 0 0 0 5 0 0 0 0 0 2 0 | |
| iffey, T cobar, E n, C sson, K sham, J ghes, P sssen, K ttzler, B tt, P sylla, A yy, T laaso, R dourke, R | 9 12 0 0 0 1 0 6 11 0 0 0 1 7 2 5 0 2 0 1 2 2 0 0 0 0 0 3 3 5 | 6.28 6.43 0.00 7.90 5.07 10.80 5.95 6.16 3.15 9.00 5.27 7.71 12.27 5.71 5.13 | 26 1 14 25 1 12 33 54 15 44 1 1 2 19 21 26 | 9 26 0 0 25 0 11 0 0 0 0 | 0 0 0 0 0 0 0 0 0 0 0 0 0 0 0 0 0 0 0 | 0 0 0 0 0 0 0 7 17 0 0 0 | 67.1 133.0 1.0 13.2 147.1 1.2 59.0 30.2 54.1 14.0 42.2 2.1 3.2 69.1 124.2 25.0 | 2 8 8 16 16 77 77 44 55 3 3 3 13 3 1 1 1 | 5 8 7 1 1 1 5 3 6 2 9 5 9 5 8 8 | 12 47 103 0 12 89 2 40 22 14 26 2 5 5 77 | 47 95 0 12 83 2 39 21 19 14 25 2 5 44 71 | 13 25 0 5 20 0 11 7 5 2 7 0 | 1 0 6 0 0 0 0 0 0 2 0 0 0 0 0 1 1 1 1 1 1 1 1 | 12 23 32 0 3 55 1 13 12 8 8 15 17 17 1 1 4 2 2 29 | 17 50 114 104 104 22 22 22 35 14 60 45 93 | 0 4 0 2 4 2 2 5 4 0 1 0 5 9 | 0 0 0 0 2 0 0 0 5 0 0 0 2 0 3 1 4 0 2 1 | |
| ffey, T zobar, E , n, C Soon, K sham, J ghes, P sen, K tttler, B ttler, B t | 9 12 0 0 0 1 0 6 11 0 0 0 1 7 2 5 0 2 0 1 2 2 0 0 0 0 0 3 3 5 | 6.28 6.43 0.00 7.90 5.07 10.80 5.95 6.16 3.15 9.00 5.27 7.71 12.27 5.71 5.13 3.96 9.00 | 26 1 14 25 1 12 33 54 15 44 1 2 19 21 26 2 | 9 26 0 0 25 0 11 0 0 0 0 1 12 21 | 0 0 0 0 0 0 0 0 0 0 0 0 0 0 0 0 0 0 0 | 0 0 0 0 0 0 0 7 17 0 0 0 0 | 67.1 133.0 1.0 13.2 147.1 1.2 59.0 30.2 54.1 14.0 42.2 2.1 3.2 69.1 124.2 25.0 2.0 | 2 8 16 2 17 7 4 5 1 1 3 3 8 8 8 13 | 5 8 7 1 1 5 5 3 3 6 2 9 5 5 9 5 9 5 8 | 12 47 103 0 12 89 2 40 22 22 14 26 5 5 77 77 13 | 47 95 0 12 83 2 39 21 19 14 25 2 5 44 71 11 | 13 25 0 5 20 0 11 7 5 2 7 0 | 1 0 6 0 0 4 0 0 0 2 0 2 0 0 1 3 1 3 | 12 23 32 0 3 3 55 1 13 12 8 15 17 17 1 4 22 29 29 | 17 50 114 104 104 22 22 35 14 60 49 93 | 0 4 0 2 4 2 4 2 5 5 9 3 3 | 0 0 0 0 2 0 0 0 5 0 0 0 0 0 2 0 3 1 | |
| ffey, T zober, E , n, C , Son, K haham, J ghes, P ssen, K traler, B htt, P , y, I jia, A zoyer, A soone, I soone, I soone, I soone, I soone, I soone, R string, G sssty, R | 9 12 0 0 0 1 0 6 11 0 0 0 1 7 2 5 0 2 0 1 2 2 0 0 0 0 0 3 3 5 | 6.28 6.43 0.00 7.90 5.07 10.80 5.95 6.16 3.15 9.00 5.27 7.71 12.27 5.71 5.13 3.96 9.00 3.70 | 26 1 14 25 1 12 33 54 15 44 1 2 19 21 26 2 | 9 26 0 25 0 11 0 0 0 0 1 12 21 0 | 0 0 0 0 0 0 0 0 0 0 0 0 0 0 0 0 0 0 0 | 0 0 0 0 0 0 0 7 17 0 0 0 0 | 67.1 133.0 1.0 13.2 147.1 1.2 59.0 30.2 54.1 14.0 42.2 2.1 3.2 69.1 124.2 25.0 | 2 8 8 16 16 17 77 44 55 13 13 13 17 77 77 77 77 77 77 77 77 77 77 77 77 | 5 8 7 1 1 5 3 3 6 2 2 9 5 5 9 5 8 4 9 8 8 | 12 47 103 0 12 89 2 40 22 22 14 26 5 5 77 77 13 | 47 95 0 12 83 2 39 21 19 14 25 5 44 71 11 2 | 13 25 0 5 20 0 11 7 5 2 7 0 | 1 0 6 0 0 4 0 0 0 2 0 0 2 0 0 1 1 3 1 | 12 23 32 0 3 3 55 1 13 12 8 15 17 17 1 4 22 29 29 | 17 50 114 104 104 22 22 22 35 14 60 45 93 | 0 4 0 2 4 2 2 4 2 5 4 0 0 1 0 5 5 9 9 3 3 | 0 0 0 0 2 0 0 0 5 0 0 0 2 0 3 1 4 0 2 1 | |
| rifey, I. cobar, E. n, G. ham, J. ghes, P. ssen, K. ham, J. ghes, P. ssen, K. hizler, B. dit, P. ay, I. jijia, A. hone, I. assoc, R. krins, G. sssly, R. miniez, N. | 9 12 0 0 0 1 0 6 11 0 0 0 1 7 2 5 0 2 0 1 2 2 0 0 0 0 0 3 3 5 | 6.28 6.43 0.00 7.90 5.07 10.80 5.95 6.16 3.15 9.00 5.27 7.71 12.27 5.71 5.13 3.96 9.00 | 26 1 14 25 1 12 33 54 15 44 1 1 2 19 21 26 | 9 26 0 0 25 0 11 0 0 0 0 1 12 21 0 0 | 0 0 0 0 0 0 0 0 0 0 0 0 0 0 0 0 0 0 0 | 0 0 0 0 0 0 0 7 17 0 0 0 0 0 0 0 | 67.1 133.0 1.0 13.2 147.1 12.5 59.0 30.2 54.1 14.0 42.2 2.1 3.2 69.1 124.2 25.0 75.1 | 2 8 8 16 16 17 77 77 1 1 1 1 1 1 1 1 1 1 1 1 | 5 8 7 1 1 1 5 3 6 2 9 9 5 9 5 8 8 4 9 9 8 8 | 12 47 103 0 12 89 2 40 22 22 14 5 5 5 77 77 13 2 34 10 | 47 95 0 12 83 2 39 21 19 14 25 2 5 44 71 11 | 13 25 0 5 20 0 11 7 5 2 7 0 | 1 0 0 0 0 0 0 0 0 2 0 0 2 0 0 1 1 3 1 0 0 0 0 0 0 0 0 0 0 0 0 0 0 | 12 23 32 0 3 55 1 13 12 8 15 17 1 1 4 22 29 10 10 11 | 17 50 114 0 12 104 104 22 22 22 35 60 60 60 24 93 92 60 60 | 0 4 0 2 4 4 2 5 5 4 0 1 0 1 0 3 3 4 3 | 0 0 0 0 2 0 0 0 5 0 0 0 2 0 3 1 4 0 2 1 | |
| uffey, I coobar, E coobar, E coobar, E coobar, K daham, J spen, K ntzler, B ghi, P ghi, P ghi | 9 12 0 0 0 1 0 6 11 0 0 0 1 7 2 5 0 2 0 1 2 2 0 0 0 0 0 3 3 5 | 6.28 6.43 0.00 7.90 5.07 10.80 5.95 6.16 3.15 9.00 5.27 7.71 12.27 5.71 5.13 3.96 9.00 3.70 6.14 | 26 1 14 25 1 12 33 54 15 44 1 2 19 21 26 2 72 8 57 30 30 30 30 40 40 40 40 40 40 40 40 40 4 | 9 26 0 0 25 0 11 0 0 0 0 1 12 21 0 0 | 0 0 0 0 0 0 0 0 0 0 0 0 0 0 0 0 0 0 0 | 0 0 0 0 0 0 0 7 17 0 0 0 0 0 | 67.1 133.0 1.0 13.2 147.1 1.2 559.0 30.2 54.1 14.0 42.2 2.1 3.2 69.1 124.0 2.0 75.1 14.2 | 2 8 8 16 16 17 17 14 4 5 13 13 11 11 11 11 11 11 11 11 11 11 11 | 5 8 7 1 1 1 5 3 3 6 2 9 9 5 5 8 8 9 9 9 9 9 9 9 9 8 8 8 9 9 9 9 | 12 47 103 0 12 89 2 40 22 22 22 14 26 5 5 3 77 13 2 3 4 10 | 47 95 0 12 83 2 39 21 19 14 25 5 44 71 11 2 31 10 27 | 13 25 0 5 20 11 7 5 2 7 0 1 15 18 3 0 8 5 7 | 1 0 6 0 0 0 0 0 2 0 0 2 0 0 1 1 3 1 0 0 0 0 0 0 0 0 0 0 0 0 0 0 | 12 23 32 0 3 55 1 13 12 8 15 17 1 1 4 22 29 10 10 11 | 177 55 55 114 110 100 100 100 100 100 100 100 100 | 0 4 5 2 4 2 2 5 4 4 1 0 5 5 9 9 3 4 3 7 1 | 0 0 0 0 0 2 0 0 0 0 0 0 0 0 0 0 0 0 0 0 | |
| uffey, I coobar, E coobar, E coobar, E coobar, E coobar, I coobar, | 9 12 0 0 0 1 0 6 11 0 0 0 1 7 2 5 0 2 0 1 2 2 0 0 0 0 0 3 3 5 | 6 28 6 43 0.00 7 90 5 07 10.80 5 .95 6 16 3 15 9 00 5 .77 12 .27 5 .71 12 .27 5 .71 3 .96 9 .00 3 .70 6 .14 3 .96 3 .39 6 .14 3 .96 | 26 1 14 25 1 12 33 54 15 44 1 2 19 21 26 2 72 8 57 30 30 30 30 40 40 40 40 40 40 40 40 40 4 | 9 26 0 0 25 0 11 0 0 0 0 1 12 21 0 0 0 0 | 0 0 0 0 0 0 0 0 0 0 0 0 0 0 0 0 0 0 0 | 0 0 0 0 0 0 0 0 7 17 0 0 0 0 0 0 0 0 0 0 | 67.1 133.0 1.0 13.0 147.1 1.2 59.0 30.2 54.1 14.0 42.2 2.1 3.2 25.0 2.0 75.1 14.2 69.1 14.2 14.2 14.2 14.2 14.2 14.2 14.2 14 | 2 8 8 16 16 17 77 4 4 13 3 3 1 1 1 1 1 1 1 1 1 1 1 1 1 1 | 5 8 7 1 1 1 1 5 5 3 6 6 2 9 9 5 9 9 9 9 9 9 9 9 9 9 9 9 9 9 9 9 | 12 47 103 0 12 89 2 40 22 22 11 4 26 2 25 553 77 13 2 34 10 29 78 39 | 47 95 0 12 83 2 39 21 19 14 25 5 44 71 11 2 2 31 10 10 10 10 10 10 10 10 10 1 | 13 25 0 5 20 0 0 11 7 5 2 7 0 0 1 15 18 3 3 0 0 8 5 7 19 19 19 19 19 19 19 19 19 19 19 19 19 | 1 0 6 0 0 0 0 0 0 2 0 0 0 0 0 0 1 1 3 0 0 0 0 0 0 0 0 0 0 0 | 12 23 32 0 3 55 1 13 12 8 15 17 1 1 4 22 29 10 10 11 | 177 56 56 67 114 115 125 127 127 127 127 127 127 127 127 127 127 | 0 4 4 0 2 2 4 2 2 5 5 9 3 4 4 3 3 7 | 0 0 0 0 0 0 0 0 0 0 0 0 0 0 0 0 0 0 0 | |
| aan, P uffey, T coobar, E en, C sham, J yghes, P gsen, K ntzler, B gst, P gst, A gst, P gst, A lasco, R Rourie, R sessiy, R sessiy, R sessiy, R sessiy, R | 9 12 9 0 0 1 0 0 1 0 0 0 0 1 0 0 0 1 2 5 0 2 2 2 2 2 0 0 1 0 1 0 0 0 0 0 1 0 0 0 0 1 0 0 0 0 1 0 0 0 0 1 0 | 6.28 6.43 0.00 7.90 5.07 10.80 5.95 6.16 3.15 9.00 5.27 7.71 12.27 5.71 5.13 3.96 9.00 3.78 9.00 3.78 9.00 9.00 9.00 9.00 9.00 9.00 9.00 9.0 | 26 1 14 25 1 12 33 54 15 44 1 2 2 19 21 26 2 72 8 57 30 11 65 | 9 26 0 25 0 11 0 0 0 0 0 1 12 21 0 0 0 0 0 0 0 0 | 0 0 0 0 0 0 0 0 0 0 0 0 0 0 0 0 0 0 0 | 0 0 0 0 0 0 0 7 7 17 0 0 0 0 0 0 0 0 0 0 | 67.1 133.0 13.2 147.1 1.2 590.2 54.1 14.0 42.2 2.1 3.2 69.1 124.2 25.0 75.1 14.2 61.1 181.1 61.1 71.2 | 2 8 8 16 17 7 4 4 3 3 3 1 1 1 1 6 6 6 8 8 8 | 5 8 8 7 1 1 1 1 1 1 1 1 1 1 1 1 1 1 1 1 1 | 12 47 103 0 12 89 2 40 22 22 14 26 5 5 3 7 7 13 2 2 34 10 29 7 8 9 9 12 14 26 27 27 27 27 27 27 27 27 27 27 27 27 27 | 47 95 0 12 83 2 2 39 21 19 14 25 5 44 71 10 27 68 88 40 | 13 25 0 5 20 0 0 11 7 7 0 15 18 3 3 0 8 8 8 5 7 7 | 1 0 0 0 0 0 4 0 0 0 0 0 2 0 0 0 0 0 0 0 0 | 12 23 32 0 3 3 55 1 13 12 2 8 15 17 17 4 4 2 2 2 2 2 2 10 10 11 11 12 12 12 12 12 12 12 12 12 12 12 | 177 55 56 66 66 66 66 66 66 66 66 66 66 66 | 0 4 4 0 0 0 0 0 0 0 0 0 0 0 0 0 0 0 0 0 | 0 0 0 0 0 0 0 0 0 0 0 0 0 0 0 0 0 0 0 | |
| uffey, I coobar, E coobar, | 9 12 9 10 10 10 10 10 10 10 10 10 10 10 10 10 | 6 28 6 43 0.00 7 90 5 07 10.80 5 .95 6 16 3 15 9 00 5 .77 12 .27 5 .71 12 .27 5 .71 3 .96 9 .00 3 .70 6 .14 3 .96 3 .39 6 .14 3 .96 | 26 1 14 25 1 12 33 54 15 44 1 2 19 21 26 2 72 8 57 30 30 30 30 40 40 40 40 40 40 40 40 40 4 | 9 26 0 0 25 0 11 0 0 0 0 1 12 21 0 0 0 0 | 0 0 0 0 0 0 0 0 0 0 0 0 0 0 0 0 0 0 0 | 0 0 0 0 0 0 0 0 7 17 0 0 0 0 0 0 0 0 0 0 | 67.1 133.0 1.0 13.0 147.1 1.2 59.0 30.2 54.1 14.0 42.2 2.1 3.2 25.0 2.0 75.1 14.2 69.1 14.2 14.2 14.2 14.2 14.2 14.2 14.2 14 | 2 8 8 16 16 17 7 4 4 1 3 3 13 1 1 1 1 1 1 1 1 1 1 1 1 1 | 5 8 8 7 1 1 1 1 5 5 5 5 5 5 5 5 5 5 5 5 5 5 5 | 12 47 103 0 12 89 2 40 22 22 11 4 26 2 25 553 77 13 2 34 10 29 78 39 | 47 95 0 12 83 2 39 21 19 14 25 5 44 71 11 2 2 31 10 10 10 10 10 10 10 10 10 1 | 13 25 0 5 20 0 0 11 7 5 2 7 0 0 1 15 18 3 3 0 0 8 5 7 19 19 19 19 19 19 19 19 19 19 19 19 19 | 1 0 6 0 0 0 0 0 0 0 0 0 0 0 0 0 0 0 0 0 | 12 23 32 0 3 55 1 13 12 8 15 17 1 1 4 22 29 10 10 11 | 177 56 56 67 114 115 125 127 127 127 127 127 127 127 127 127 127 | 0 4 4 0 0 1 4 4 0 0 0 1 0 0 0 0 0 0 0 0 | 0 0 0 0 0 0 0 0 0 0 0 0 0 0 0 0 0 0 0 | |

| | | | | 201 | 7 <u>T</u> | WIN: | 5 <u>S</u> | TATI: | STIC | S | | | | | | | |
|---|--|---|---|---|--|--|---|---|--|---|---------------------------------|---|--|---|--|---------------------------------------|--|
| Batting: (5th in A.L.) | | | | | | | | | | | | | | | | | |
| LAYER drianza, E | AVG | G 70 | AB 162 | R 20 | H 42 | 2B | 3B | HR RE | | SF | НВ | BB | SO | SB | CS | E 3 | .3 |
| Berríos, J | .265 .200 | 70 3 | 5 | 30 | 43 | 9 | 2 | | 0 0 | 6 | | 16 0 | 25 2 | 8 | 1 | 3 | .2 |
| Buxton, B | .253 | 140 | 462 | 69 | 117 | 14 | 6 | | 1 5 | 2 | 4 | 38 | 150 | 29 | 1 | 5 | .3 |
| astro, J olón, B | .242 | 110 | 356 4 | 49 0 | 86 0 | 22 | 0 | | 7 1 0 1 | <u>1</u> | 4 | 45 0 | 108 | 0 | 0 | 3 | .0 |
| ozier, B | .271 | 152 | 617 | 106 | 167 | 30 | | 34 9 | 3 0 | | 8 | 78 | 141 | 16 | | 5 | .3 |
| scobar, E arver, M | .254 | 129 23 | 457 46 | 62 5 | 116 | 16 | 5 | | 3 1 3 0 | 3 | 5 | 33 6 | 98 15 | 5 0 | 1 | 6 | 3 |
| imenez, C | .220 | 74 | 186 | 28 | 41 | | | | 6 2 | | 4 | 33 | 60 | j | | <u>′</u> | 3 |
| oodrum, N | .059 | 11 | 17 | 1 | 1 | 0 | 0 | | 0 0 | 0 | 0 | 1 | 10 | 0 | 0 | 4 | 1 |
| iranite, Z irossman, R | .237 | 40 119 | 93 | <u>14</u> | 22 94 | 2 | <u>V</u> | | 3 1 5 2 | | 03 | 12 67 | 9 79 | 2 | | 1 | 3 |
| epler, M | .243 | 147 | 511 | 67 | 124 | 32 | 2 | 19 6 | 9 1 | 3 | 6 | 47 | 114 | 6 | i | 2 | 3 |
| lauer, J olanco, J | .305 .256 | 141 | 525 488 | 69 60 | 160 125 | 36 30 | 1 | 7 7 | '1 0 '4 7 | 3 | 3 | 66 41 | 83 78 | 2 13 | 1 | 18 | 3 |
| osario, E | .290 | 151 | 542 | 79 | 157 | 33 | 2 | 27 7 | 8 4 | 8 | ····· | 35 | 106 | 9 | 8 | 4 | 3 |
| anó, M | .264 | 114 | 424 | 75 | 112 | 15 | 2 | 28 7 | 7 0 | 1 | 4 | 54 | 173 | 0 | 0 | | 3 |
| antana, D antana, E | .200 | 13 | 25 10 | 3 | 5 | ····· | 0 | | 5 0 | | 0 | 1 | 8 | 1 | 0 | 2 | :2 |
| argas, K | .253 | 78 | 241 | 33 | 61 | 13 | 0 | 11 4 | 1 0 | 1 | 2 | 20 | 77 | 0 | 0 | 2 | .3 |
| IINNESOTA | .260 | 162 | 5557 | 815 | 1444 | 286 | 31 | 206 78 | 11 26 | 39 | 46 | 593 | 1342 | 95 | 28 | 78 | .3 |
| itching: (9th in A.L.) | | | | | | | | | | | | | | | | | |
| ITCHER | W L | ERA | G | GS | CG SI | | IP CO.1 | <u>H</u> | R | ER | HR | HB | BB | <u>S0</u> | WP | BK | A |
| elisle, M erríos, J | 2 2 14 8 | 4.03 3.89 | 62 26 | 0 25 | | 0 9 0 0 | 60.1 145.2 | 48 131 | 31 71 | 27 63 | 7 15 | 2 13 | 22 48 | 54 139 | 27 | 1 | 2 |
| oshers, B | 1 0 | 4.89 | 38 | 0 | 0 | 0 0 | 35.0 | 37 | 20 | 19 | 7 | 2 | 10 | 28 | 2 | 1 | 2 |
| reslow, C | | 5.23 | 30 | 0 | | 0 0 | 31.0 31.2 | 38 | 19 | 18 | 4 | 2 | 12 | 18 | 1 | 0 | 3 |
| usenitz, A olón, B | <u>1</u> | 1.99 5.18 | 28 15 | 0 15 | 1 | 00 0 0 | 31.2 | 22 100 | 9 46 | / 46 | 4 17 | 0 | 9 15 | 23 47 | 2 | 0 | 2 |
| urtiss, J | 0 0 | 8.31 | 9 | 0 | 0 | 0 0 | 8.2 | 9 | 8 | 8 | 2 | Ĩ | 2 | 10 | 2 | 0 | .2 |
| uffey, T nns, D | 23 | 4.94 6.75 | 56 | 0 | | 0 1 0 0 | 71.0 | 79 | 41 | 39 | 9 | 1 | 18 | 67 | 4 | 0 | 2 |
| arcia, J | 1 0 | 4.05 | | ·····i··· | | 0 0 | 6.2 | 8 | 3 | 3 | | | | ······ ' . | | | 3 |
| ee, D | 3 2 | 3.22 | 14 | 3 | 0 | 0 1 | 36.1 | 37 | 14 | 13 | 4 | 2 | 9 | 31 | 0 | 0 | .2 |
| bson, K menez, C | 12 10 0 0 | 5.07 7.20 | 29 | 29 0 | | 00 0 0 | 158.0 5.0 | 182 | 93 | 89 4 | 24 | 6 | 60 | 121 | 4 | 0 | 2 |
| aley, J | 0 | 6.00 | 10 | | | 0 1 | 18.0 | 22 | 12 | 12 | 3 | 1 | 6 | 14 | 0 | | 3 |
| eston, C | 0 0 | 0.00 | 1 | 0 | | 0 0 | 1.0 42.0 | 1 | 0 | 0 | 0 | 0 | | . 0 | 0 | 0 | .2 |
| ildenberger, T ughes, P | 33 | 3.21 5.87 | 37 14 | 0 | 0 | 01 n n | 53.2 | 38 72 | 15 38 | 15 35 | 4 12 | 4 | 6 13 | 44 38 | 1 | 0 | 2 |
| rge, F | 1 0 | 10.57 | 2 | 2 | 0 | 0 0 | 7.2 | 14 | 9 | 9 | 4 | Ô | 2 | 4 | Ŏ | 0 | .4 |
| intzler, B | 22 | 2.78 4.50 | 45 21 | 0 21 | | 0 28 0 0 | 45.1 98.0 | 41 110 | 15 52 | 14 49 | 3 | 2 | 11 44 | 27 85 | 1 | 0 2 | .2 |
| lejía, A lelville, T | 0 1 | 13.50 | 41 | 4 <u>1</u> | | 0 0 | 3.1 | 110 | 92 | 49 | 13 | 3 1 | 44 | | | | <u>:</u> 2 |
| loya, G | 0 0 | 4.26 | 7 | 0 | | 0 1 | 6.1 | 5 | 3 | 3 | 2 | 0 | 2 | | 0 | 1 | 2 |
| erkins, G essly, R | 00 | 9.53 4.70 | | 0 | | 00 0 0 | 5.2 61.1 | 8 52 | 6 34 | <u>6</u> | <u>0</u> | 3 | 5 19 | 2 61 | 0 | 0 | 3 |
| ogers, T | 7 3 | 3.07 | 69 | | | öö | 55.2 | 52 | 20 | 19 | 6 | 3 | 21 | 49 | i | | 2 |
| osario, R | 0 0 | 30.86 | 2 | 0 | | 0 0 | 2.1 | 7 | 8 | 8 | 1 | 1 | 0 | 2 | 0 | 0 | 5 |
| ucinski, D antana, E | 0 0 16 8 | 10.38 | 2 | <u>0</u> | | 00 3 0 | 211.1 | 10 177 | 5 85 | 5 | 2 31 | <u>U</u> | 2 61 | 5 167 | 0 | 0 | 4 |
| intiago, H | 4 8 | 5.63 | 15 | 14 | 0 | 0 0 | 70.1 | 70 12 | 44 12 | 44 | 15 | 5 | 31 | 51 | 0 | 1 | 2 |
| egers, A | 0 1 | 6.46 5.40 | 4 | 3 | | 0 0 | 15.1 | 12 | 12 | 11 | 3 | 0 | 6 | 9 | 00 | | |
| pesch, N nkin, M | 0 1 | 5.40 | 16 | 1 | | 0 0 | 1.2 21.0 | 22 | 15 | 12 | <u>1</u> | <u>U</u> | 2 12 | 24 | 2 | 0 | 4 |
| ırley, N | 0 2 | 11.21 | 10 | 3 | 0 | 0 0 | 17.2 | 30 | 22 | 22 | 5 | 2 | 8 | 13 | 2 | 0 | .3 |
| heeler, J ilk, A | 0 0 | 9.00 7.84 | 2 | 0 | | 0 0 0 0 | 3.0 10.1 | 6 | 5 9 | 3 | 1 | 0 | 4 8 | 0 6 | 0 | 0 | 3 |
| immers, A | ö | 4.91 | | | | Ö | 7.1 | 16 | 4 | 3 | 3 | ö | | | | | 2 |
| INNESOTA | 85 77 | 4.59 | 162 | 162 | 6 1 | 1 42 | 1436.0 | 1487 | 788 | 732 | 224 | 69 | 483 | 1166 | 52 | 8 | .2 |
| | | | | 201 | 8 T | WIN: | S S' | TATI: | STIC | S | | | | | | | |
| atting: (7th in A.L.) | | | | | | | | | | | | | | | | | |
| AYER Irianza, E | .251 | 114 | AB 335 | R 42 | 84 | 2B 23 | 3B 1 | HR RE 6 3 | BI SH 19 4 | SF 2 | HB | 8B 24 | SO 82 | SB 5 | CS | E | .3 |
| studillo. W | .355 | 30 | 93 | 9 | 33 | 4 | <u>†</u> | | 1 0 | <u>′</u> | ······ 1 | 24 | 92 | 3 | | 3 | 3 |
| istin, T | .236 | 35 | 123 | 18 | 29 | 4 | 0 | 9 2 | 4 0 | 2 | 0 | 11 | 42 | 0 | | . 0 | .2 |
| (7)(17) to the contract of the | .156 | 28 19 | 90 | 8 | 14 | 4 | <u>0</u> | 0 | 4 1 | 0 | 0 | 3 | 28 26 | <u>5</u> | 0 | 0 | 1 |
| ıxton, B | .269 | 91 | 283 | 54 | 76 | 17 | 2 | | 5 U | 3 | 3 | 18 | 102 | 2 | 1 | 4 | .3 |
| ıxton, B əstro, J | | 104 | 410 | 65 | 93 | 21 | 2 | 16 5 | 2 0 | 2 | 3 | 46 | 96 | 8 | 3 | 8 | .3 |
| uxton, B astro, J ave, J uzier, B | .227 | | 368 | 45 8 | 101 | 37 | 3 | 156 | 3 0 7 0 | 5 | 2 | 34 | 91 14 | <u>1</u> | 1 | 4 | 3 |
| ixton, B astro, J ave, J ozier, B icobar, E | .274 | 97 21 | 52 | | | 6 | 0 | 0 1 | 4 0 | Ô | 3 | 24 29 | 40 | ĭ | | 3 | 3 |
| ixton, B sstro, J sve, J svier, B coobar, E eld, J rsythe, L | .274 .250 .258 | 21 50 | 52 178 | 19 | 46 | | 2 | 7 / | 5 1 | 1 | 2 | 29 | 72 | 0 | 0 | 4 | 3 |
| ixton, B sstro, J sve, J sve, J szier, B coobar, E eld, J srythe, L srythe, L | .274 .250 .258 .268 | 21 50 103 | 178 302 | 19 38 | 81 | 19 | ····· ' | | | | | | | | | 2 | 3 |
| uxton, B sstro, J ave, J azier, B ccobar, E eld, J rsythe, L arner, M menez, C | .274 .250 .258 .268 .276 | 21 50 | 178 | 19 38 6 2 | 81 81 | 19 1 | 20 | 2 | 6 0 | 1 | 1 | 31 | 9 | 0 | 0 | 0 | |
| xton, B stro, J ve, I zzier, B ccobar, E eldi, J rsythe, L rryre, M menez, C aterol, J sssman, R | .274 .250 .258 .268 .276 .143 .273 | 21 50 103 13 3 129 | 178 302 29 7 396 | 19 38 6 2 50 | 81 8 1 108 | 19 1 1 27 | 0 0 1 | 0 5 4 | 6 0 0 0 8 2 | 1 0 5 | 2 | 3 1 60 | 9 0 83 | 0 | 0 0 1 | 3 | 3 |
| xton, B stro, J sve, J sve, J sve, S sve, B eld, J svythe, L svythe, L svythe, C svyth | .274 .250 .258 .268 .276 .143 .273 .224 | 21 50 103 13 3 129 156 | 178 302 29 7 396 532 | 19 38 6 2 50 80 | 81 8 1 108 119 | 19 1 1 27 30 | 0 1 4 | 2 0 5 4 20 5 | 6 0 0 0 18 2 8 0 | 1 0 5 3 | | 3 1 60 71 | 9 0 83 96 | 0 | 0 0 1 5 | 3 | 3 |
| xton, B stro, J ve, J ve, J szier, B ccobar, E eld, J rsythe, L rsythe, L menez, C aterol, J ossman, R pler, M Marre, R | .274 .250 .258 .268 .276 .143 .273 .224 .263 | 21 50 103 13 3 129 156 43 | 178 302 29 7 396 532 99 | 19 38 6 2 50 80 7 | 81 8 1 108 119 26 | 19 1 1 27 30 | 0 1 | 2 0 5 4 20 5 | 6 0 0 0 8 2 8 0 8 0 | 1 0 5 3 1 | 2 | 3 1 60 71 8 | 9 0 83 96 33 | 0 | 0 1 5 1 | 3 1 0 | |
| axton, B sistro, J sye, I sye, I sed, J system, E system, I system, I system | 274 250 258 268 276 143 273 224 263 282 186 | 21 50 103 13 3 129 156 43 127 | 178 302 29 7 396 532 99 486 318 | 19 38 6 2 50 80 7 64 41 | 81 8 1 108 119 26 137 | 19 1 27 30 5 27 | 0 1 4 | 2 0 5 4 20 5 0 6 4 15 3 | 6 0 0 0 18 2 8 0 | 1 0 5 3 1 3 | 2 | 3 1 60 71 8 51 34 | 9 0 83 96 33 86 | 0 0 4 1 | 0 1 5 1 1 | 3 | 3 |
| uxton, B astro, J ave, J ave, J eld, J syrythe, L arver, M imener, C raterol, J rossman, R poler, M indurer, R aver, J | 274 250 258 268 276 143 273 224 263 282 186 053 | 21 50 103 13 3 129 156 43 127 95 | 178 302 29 7 396 532 99 486 318 | 19 38 6 2 50 80 7 64 | 81 8 1 108 119 26 137 59 | 19 1 27 30 5 27 | 0 1 4 0 | 2 0 5 4 20 5 0 6 4 15 3 | 6 0 0 0 8 2 8 0 8 0 8 1 9 0 1 0 | 1 0 5 3 1 3 | 2 5 1 2 6 0 | 3 1 60 71 8 51 34 | 9 0 83 96 33 86 80 | 0 0 4 1 | 0 0 1 5 1 0 | 3 1 0 3 3 | 3 |
| uxton, B sstro, J sve, I sve, I scober, E eld, J srythe, I strong, C strong, | 274 250 258 268 268 276 143 273 224 263 282 282 186 053 246 | 21 50 103 13 3 129 156 43 127 95 9 | 178 302 29 7 396 532 99 486 318 19 61 | 19 38 6 2 50 80 7 64 41 0 | 81 8 108 119 26 137 59 1 | 19 1 27 30 5 27 13 0 | 0 1 4 0 1 0 0 | 2 0 5 4 20 5 0 6 4 15 3 0 | 6 0 0 0 8 2 8 0 8 0 8 1 9 0 1 0 3 0 | 1 0 5 3 1 3 1 0 | 2 5 1 2 6 0 | 3 1 60 71 8 51 34 2 6 | 9 0 83 96 33 86 80 3 | 0 0 4 1 | 0 1 5 1 1 0 0 | 3 1 0 3 3 0 | 3 .3 .3 .2 .1 |
| uxton, B sstro, J ave, I cobac, E eld, J system, B eld, J system, M mence, G caterol, J sosman, R pulet, M Manra, R auer, J otter, I tit, G Janco, J ssario, E ssario, E | 274 250 258 268 276 143 273 224 263 282 282 282 246 053 246 288 288 288 | 21 50 103 13 3 129 156 43 127 95 9 26 77 138 | 178 302 29 7 396 532 99 486 318 19 61 302 559 | 19 38 6 2 50 80 7 64 41 0 7 38 | 81 8 1 108 119 26 137 59 1 15 87 | 19 1 27 30 5 27 13 0 2 18 | 0 1 4 0 1 0 0 0 0 3 2 | 2 0 5 4 20 5 0 6 4 15 3 0 0 0 6 4 24 7 | 6 0 0 0 8 2 8 0 8 0 1 0 1 0 3 0 12 3 | 1 0 5 3 1 3 1 0 0 | 2 5 1 2 6 0 0 | 3 1 60 71 8 51 34 2 6 25 30 | 9 0 83 96 33 86 80 3 14 62 104 | 0 0 4 1 0 1 1 3 7 | 0 1 5 1 1 0 0 1 7 | 3 1 0 3 3 0 3 13 | .3 .3 .3 .2 .1 .3 .3 |
| uxton, B sastro, J sve, J sve, J scobar, E eld, J sryshe, L sarver, M menez, C saterol, J sossman, R deer, J sorrison, L stitt, G slance, J slance, J | 274 250 258 268 276 143 273 224 263 282 186 053 246 288 | 21 50 103 13 3 129 156 43 127 95 9 26 | 178 302 29 7 396 532 99 486 318 19 61 | 19 38 6 2 50 80 7 64 41 0 | 81 8 108 119 26 137 59 1 15 | 19 1 27 30 5 27 13 0 2 | 0 1 4 0 1 0 0 | 2 0 5 4 20 5 0 6 4 15 3 0 0 6 4 24 7 | 6 0 0 0 8 2 8 0 8 0 1 0 3 0 12 3 | 1 0 5 3 1 0 0 0 1 2 2 | 2 5 1 2 6 0 0 | 3 1 60 71 8 51 34 2 6 | 9 0 83 96 33 86 80 3 14 | 0 0 4 1 0 1 1 3 7 | 0 0 1 5 1 1 0 0 0 1 7 2 | 3 1 0 3 3 0 3 | .3 .3 .3 .2 .1 .3 .3 .3 .2 .2 |

| tching: (9th in A | | | _ | 010 | TWINS | | | | | | | |
|--|---|--|--|--|--|--|---|--|---|---|--|---|
| TCHER | .L.) W | L ERA | G GS | CG SH | SV | IP H | R ER | IR HB | ВВ | SO 1 | WP BK | K AVG |
| ıdillo, W sle, M | 0 | 0 45.00 1 9.13 | 1 0 | 0 0 | | | | 2 0 | 0 10 | 0 21 | .00 | |
| ios, J | 12 | 11 3.84 | 25 0 32 32 23 0 | 2 2 | 0 192 0 25 | .2 40 2 .1 159 8 .1 37 2 | 3 82 | 25 13 | 61 14 | 202 | |) .301) .222) .339 |
| enitz, A iss, J | 4 0 | 1 7.82 1 5.68 | 23 0 8 0 | 0 0 | 0 25 0 6 0 17 | .1 3/ 2 .1 8 .2 18 | 5 22 4 4 | 8 2 0 0 | 14 4 | 26 7 | 3 0 | .308 |
| ong, C e, O | | 1 3.57 0 2.21 | 19 0 | 0 0 | 0 17 0 20 | .2 18 1 12 | 9 7 6 5 | 3 0 | 67 | 13 | 0 |) .265) .164 |
| ey, T , Z | | 2 7.20 4 3.62 | 19 0 19 1 45 0 | Ŏ Ŏ | 0 25 0 37 | .0 26 2 | 6 5 2 20 9 15 | 6 1 | 4 15 | 22 19 | | 260 |
| er, M | | 0.00 | 1 0 | 0 0 | 0 196 0 196 | .i 44i | 0 0 | 0 0 | 0 | 39 0 | 0 0 | .250 |
| on, K enez, C | 10 0 | 13 3.62 0 45.00 | 32 32 | 03 | 0 1 | .2 177 8 .0 6 | 8 79 5 5 | 234. | 79 | 179 1 | 0 | 241 |
| salves, \$, D | 2 | 2 6.57 0 12.00 | 7 4 | 0 0 | 0 24 | ý 7k ý | 2 18 4 4 | 2 1 | 22 | 16 2 | | 283 |
| enberger, T | | 6 5.42 | 73 0 | 0 3 | 0 3 7 73 | .0 75 4 | 6 44 | 12 2 | 26 | 70 | 2 0 | .263 |
| nes, P ey, T | | 0 6.75 0 24.30 | 72 | 00 | 0 12 0 3 0 0 | .0 14 .1 9 | 9 9 9 9 | .41 2 0 | 5 | 8 4 | 00 |) .292) .474 |
| arre, R II, Z | Ó | 0 13.50 2 6.20 | 1 0 | 0 0 | 0 0 0 20 | 2 | 1 1 7 14 | 1 0 | 0 | 0 14 | 0 0 | 333 |
| .1 | 9 | 8 5.10 | 20 20 | ğğ | 0 102 | .1 105 6 | 1 58 | 12 6 | 62 | 100 | 3 0 | .263 |
| ín, m T | 34 | 3 3.81 1 3.20 | 40 0 24 1 | 0 0 | 0 56 3 25 0 22 | .2 58 2 .1 21 .1 17 | 4 24 9 9 | 11 3 4 1 | 23 | 56 36 | 0 | 262 |
| a, A a, G | 2 | 0 2.01 1 4.71 | 5 4 35 6 | 0 0 | 0 22 0 36 | 1 17 | 5 5 9 19 | 1 2 | 9 | 13 31 | 2 0 | 215 |
| 1771 K | ······································ | 10 4.49 | 32 32 | | 0 164 | .1 151 8 | 9 82 | 20 8 | 70 | 162 | iŏ | .242 |
| sly, R 1, A | 11 | 1 3.40 6 4.50 | 51 0 55 0 | 00 | 0 47 0 56 | .2 46 1 .0 65 3 | 9 18 0 28 | 52. 11 3 | 19 15 | 69 44 | 60 |) .250) .298 |
| ney, F ers, T | 3 | 2 3.09 2 2.63 | 46 0 72 0 | 0 0 | 25 43 2 68 | .0 65 3 2 42 1 .1 49 2 | 8 15 | 5 2 | 19 16 | 50 | 2 0 | 249 |
| ero, F | 3 | 3 4.69 | ···11 | ğ . ğ | 0 55 | 2 60 3 | 1 29 | ğ | 19 | 75 45 | 7 0 | 279 |
| tana, E ers, A | 0 1 | 1 8.03 1 5.27 | 5 5 4 2 | 0 0 | 0 24 0 13 | .2 17 | 8 8 | 3 1 | 92 | 16 6 | | 310 |
| vart, K juez, A | <u>Ž</u> | 1 3.68 0 5.40 | 8 4 | Ŏ Ö | 0 36 | .2 34 1 .0 5 | 6 15 | 1 3 | 18 | 24 | 4 0 | 246 |
| NESOTA | 78 | 84 4.50 | 162 162 | 2 25 | | | 5 721 1 | 98 80 | 573 | 1377 | 59 O | |
| | | | 5 | 2019 | TWINS | STATIS | TICE | | | | | |
| ting: (2nd in A. | 1.) | | | .019 | I WIINS | JIAIIS | 1163 | | | | | |
| /ER | AVE | G G | AB R | н | 2B 3B | HR RBI | SH SF | IB BB | SO | SB C | S E | E OBP |
| anza, E | .272 | 2 83 | 202 34 | 55 109 | 8 3 20 1 | 5 22 | 2 4 | 6 20 | 40 | 0 | 28 | 3 .349 |
| ez, L dillo, W | .33 .268 | 492 8 58 | 326 54 190 28 | 51 | 9 0 | 4 28 4 21 | 0 4 | 1 36 5 5 | 29 | 2 | ź3 | .399 3 .299 |
| in, T ios, J | .25i .000 | n 2 | 4 1 | 1 | Î Ö | 0 0 | 0 0 | 0 1 | 3 | 0 |) | .400 1 .200 |
| on, B | .263 | 2 87 | 271 48 | 71 | 30 4 | 10 46 | ž į | 2 19 | 68 | 14 | ź | .314 |
| ro, J , J | .23 .250 .25 | 2 79 8 72 3 125 | 237 39 198 28 | 55 51 | 9 0 11 2 | 13 30 8 25 | 0 1 | 3 33 8 21 | 88 71 | | J1 | 1 .332 3 .351 |
| , Ć , N | .25 .31 | 3 125 1 120 | 198 28 458 51 454 81 | 116 141 | 24 0 26 0 | 8 25 25 78 41 108 | 0 2 | 10 29 7 56 | 107 131 | <u> </u> |) | 311 |
| rer, M | .31 .27 .000 | 1 120 3 93 | 311 70 | 85 | 16 1 | 31 67 | ğ | 5 41 | 87 | ğ | j 6 | .365 |
| on, K zalez, M | .26 | 4 114 | 1 0 425 52 | 0 112 | 0 0 19 0 | 0 0 15 55 | 2 0 0 1 | 0 1 6 31 | 1 | 0 | J2 | 2 .500 4 .322 |
| er, M | .252 | 2 134 7 14 | 524 98 23 3 17 2 | 132 | 32 0 | 36 90 | 0 4 | 8 60 | 99 | | ş , | 336 |
| arre, R er, I | .170 | 5 12 | | 3 | 0 0 1 0 | 0 1 | ŭ ŭ | 0 0 | 3 | ģ | ģ0 | .176 |
| rizzi, J z M | 000. 000. | 03 1 3 | 2 0 | 0 | 0 0 | 0 0 | 1 0 | 0 0 | 9 | 0 |)ò | 0000 |
| da, M | .000. | Ďž | 4 0 | | , Ö ğ | 0 0 | ğ ğ | Ŏ Ŏ | <u>†</u> | ŏ | ģ ģ | .000. |
| nco, J ario, E | .29 .27 | 5 153 6 137 | 631 107 562 91 | 186 155 94 | 40 7 28 1 | 22 79 32 109 | <u>2</u> 7 | 4 60 0 22 | 116 86 | 4 | 3 22 1 5 | .300 |
| o, M | .24 | 7 105 | 380 76 | | 19 2 | 34 79 | Į Į | 3 55 | 159 | Õ | į 19 | .346 |
| oop, J eyes, R | .25i .188 | | 433 61 16 3 | 111 | 23 1 0 0 | 23 59 0 1 | 0 0 | 10 20 1 0 | 116 3 | <u>†</u> | 1 14 0 1 | .235 |
| é Jr, L | .190 | 6 26 | 16 3 56 10 | 11 | 2 1 318 23 | 2 5 307 906 | 0 0 10 41 | 2 11 81 525 | 1224 | 0 | 1 0 | |
| UFCOTA | 07/ | | 5732 939 | 1547 | 318 23 | | | | 1334 | 28 2 | 1 111 | .338 |
| NESOTA | .270 | 0 102 | | | | 307 906 | 10 41 | 0.00 | | | | |
| NESOTA :hing: (5th in A | .L.) | | | 00 5 | | | | | | | up =:: | , |
| NESOTA Ching: (5th in A CHER | .L.) W | L ERA | G GS 2 0 | CG SH | | IP H | R ER | IR HB | BB 3 | | WP BK | |
| NESOTA ching: (5th in A cher ns, A enza, E | .L.) W | L ERA 0 16.88 0 27.00 | 2 0 1 0 | 00 | 0 2 0 1 | P H 2 4 .0 5 | R ER 5 5 3 3 | HR HB 2 0 0 | BB 3 0 | SO 5 | 0 0 | .333 .625 |
| HESOTA Ching: (5th in A HER ns, A Inza, E la, J | L.) W 0 0 0 | L ERA 0 16.88 0 27.00 0 0.00 | 2 0 1 0 2 0 | 0 0 0 0 0 0 | 0 2 0 1 0 1 | P H 2 4 .0 5 .2 1 | R ER 5 5 3 3 0 0 | HR HB 2 0 0 0 0 0 | 3 0 1 | 5 1 1 | 0 0 0 0 0 0 |) .333) .625) .167 |
| NESOTA Shing: (5th in A HER IS, A INZA, E IA, J OS, J ONG, C | .L.) W | L ERA 0 16.88 0 27.00 0 0.00 8 3.68 0 36.00 | 2 0 1 0 2 0 32 32 1 0 | 0 0 0 0 0 0 1 0 0 0 | 0 2 0 1 0 1 0 200 0 1 | P H 2 4 0 5 2 1 1 194 9 0 3 | R ER 5 5 3 3 0 0 4 82 4 4 | HR HB 2 0 0 | 3 0 1 51 3 | 5 1 1 1 195 0 | 0 0 0 0 0 0 8 1 0 0 |) .333) .625) .167 l .251) .500 |
| HESOTA HER IS, A INCA IS, A INCA IS, E IS, J INCA INCA INCA INCA INCA INCA INCA INCA | .L.) W 0 0 0 14 | L ERA 0 16.88 0 27.00 0 0.00 8 3.68 0 36.00 1 1.59 | 2 0 1 0 2 0 32 32 1 0 9 5 | 0 0 0 0 0 0 1 0 0 0 | 0 2 0 1 0 1 0 200 0 1 1 28 | P H 2 4 0 5 2 1 1 194 9 0 3 1 27 | R ER 5 5 3 3 3 0 0 4 82 4 4 9 5 | HR HB 2 0 0 0 0 0 0 0 26 9 1 0 1 3 | 3 0 1 51 3 5 | 5 1 1 195 0 23 | 0 0 0 0 0 0 8 1 | 0 .333 0 .625 0 .167 1 .251 0 .500 1 .245 |
| HESOTA HER INS. A I | L) W 0 0 0 0 0 0 14 0 0 0 0 0 0 0 0 0 0 0 0 | L ERA 0 16.88 0 27.00 0 0.00 8 3.68 0 36.00 1 1.59 1 2.50 0 7.15 | 2 0 1 0 2 0 32 32 1 0 9 5 58 0 12 0 | 0 0 0 0 1 0 0 0 0 0 0 0 0 0 | 0 2 0 1 0 1 0 200 0 1 1 28 0 57 0 11 | P H 2. 4 | R ER 5 5. 3 3. 0 0. 4 82. 4 4. 9 5. 3 16. 9 9. | HR HB 2 0 0 0 0 0 0 0 26 9 1 0 1 3 8 3 3 0 | 3 0 1 51 3 5 14 6 | 5 1 1 195 0 23 82 8 | 0 0 0 0 0 0 8 1 0 0 0 1 3 1 1 0 | 0 333 0 625 0 167 1 251 0 500 1 245 1 201 0 298 |
| HEROTA HER HIS, A HIS, | .L.) W 0 0 0 14 | L ERA 0 16.88 0 27.00 0 0.00 8 3.68 0 36.00 1 1.59 1 2.50 0 7.15 0 0.00 | 2 0 1 0 2 0 32 32 1 0 9 5 58 0 12 0 2 0 | 0 0 0 0 0 0 1 0 0 0 0 0 0 0 0 0 | 0 2 0 1 0 200 0 200 0 1 1 28 0 57 0 11 0 3 | 2 4 0 5 2 1 1 194 9 0 3 1 27 2 44 2 1 14 | R ER 5. 5. 3. 3. 0. 0. 0. 4. 82. 4. 4. 4. 9. 5. 3. 16. 9. 9. 0. 0. 0. 0. | HR HB 2 0 0 0 0 0 0 0 26 9 1 0 1 3 8 3 3 0 0 0 | 3 0 1 51 3 5 14 6 | 5 1 1 195 0 23 82 8 | 0 0 0 0 8 1 0 0 0 1 3 1 1 0 | 0 333 0 625 0 167 1 251 0 500 1 245 1 201 0 298 0 286 |
| HEROTA HER IS. A J. C. | L) W 0 0 0 0 0 0 14 0 0 0 0 0 0 0 0 0 0 0 0 | L ERA 0 16.88 0 27.00 0 0.00 8 3.68 0 36.00 1 1.59 1 2.50 0 7.15 0 0.00 7 4.84 1 4.66 | 2 0 1 0 2 0 32 32 1 0 9 5 58 0 2 0 34 29 10 0 | 0 0 0 0 1 0 0 0 0 0 0 0 0 0 0 0 0 0 0 0 | 0 2 0 1 0 1 0 200 0 1 1 28 0 57 0 11 0 3 0 160 0 9 | P H 2.2 4.0 5.1 1.1 1.1 1.1 1.1 1.1 1.1 1.1 1.1 1.1 | R ER 5.5.3 3 3 0 0 0 4 82 4 4 4 9 5 5 3 16 9 9 9 0 0 0 9 86 5 5 5 5 | HR HB 2 0 0 0 0 0 0 0 26 9 1 0 1 3 8 3 3 0 | 3 0 1 51 3 5 14 6 2 56 | 5 1 1 195 0 23 82 8 5 160 | 0 0 0 0 8 1 0 0 1 3 1 1 0 0 0 8 0 2 0 | 0 333 0 625 0 167 1 251 0 500 1 245 1 201 0 298 0 286 0 275 0 278 |
| HEROTA HER IS, A IS, | L) W 0 0 0 0 0 0 14 0 0 0 0 0 0 0 0 0 0 0 0 | L ERA 0 16.88 0 27.00 0 0.00 8 3.68 0 36.00 1 1.59 1 2.50 0 7.15 0 0.00 7 4.84 1 4.66 2 3.81 | 2 0 1 0 2 0 32 32 1 0 9 5 58 0 12 0 2 0 34 29 10 0 61 0 | 0 0 0 0 0 0 0 0 0 0 0 0 0 0 0 0 0 0 0 | 0 2 0 1 0 1 0 200 0 1 1 28 0 57 0 11 0 3 0 160 0 9 | P H 2.2 4.0 5.1 1.1 1.1 1.1 1.1 1.1 1.1 1.1 1.1 1.1 | R ER 5.5.3 3 3 0 0 0 4 82 4 4 4 9 5 5 3 16 9 9 9 0 0 0 9 86 5 5 5 5 | HR HB 2 0 0 0 0 0 0 0 26 9 1 0 1 3 8 3 3 0 0 0 | 3 0 1 51 3 5 14 6 2 56 | 5 1 1 195 0 23 82 8 5 160 | 0 0 0 0 0 0 8 1 0 0 1 1 1 0 0 0 8 0 2 0 5 0 | 0 333 0 625 0 167 1 251 0 500 1 245 2 201 0 298 0 286 0 275 0 278 |
| HEROTA Ching: (5th in A HER BIS, A | L) W 0 0 0 0 0 0 14 0 0 0 0 0 0 0 0 0 0 0 0 | L ERA 0 16.88 0 27.00 0 0.00 1 1.59 1 2.50 0 7.15 0 0.00 7 4.84 1 4.66 2 3.81 2 10.47 0 2.68 | 2 0 1 0 2 0 32 32 1 0 9 5 58 0 12 0 2 0 34 29 10 0 61 0 29 0 | 0 0 0 0 0 0 0 0 0 0 0 0 0 0 0 0 0 0 0 | 0 2 0 1 0 1 0 200 0 1 1 28 0 57 0 15 0 3 0 160 0 9 | P H 2. 4 0. 5 2. 1 1. 194 9 0. 3 1. 27 2. 44 2. 1 1. 14 2. 44 0. 175 9 2. 10 1. 54 2. 1 30 1 30 1 | R ER 5. 5. 3. 3. 3. 0. 0. 0. 4. 82. 4. 4. 4. 4. 99. 5. 3. 9. 9. 9. 0. 0. 9. 86. 9. 86. 9. 86. 5. 5. 5. 5. 5. 5. 23. 9. 19. 2. 11. | HR HB 2 0 0 0 0 0 0 0 26 9 1 0 1 3 8 3 3 0 0 0 | 3 0 1 51 3 5 14 6 2 56 | 5 1 1 195 0 23 82 8 5 160 | 0 0 0 0 0 0 8 1 0 0 1 3 1 1 0 0 8 0 2 0 5 0 1 0 0 | 0 333 0 625 1 267 1 251 0 500 1 245 1 201 0 298 0 286 0 275 0 278 0 257 0 395 0 395 0 395 |
| | .L.) W 0 0 0 0 14 0 2 5 11 0 13 13 14 4 2 6 2 2 | L ERA 0 16.88 0 27.00 0.00 8 3.68 0 36.00 1 1.59 1 2.50 0 0.00 7.15 0 0.00 7 4.84 1 4.66 2 3.81 2 10.47 0 2.68 0 4.45 | 2 0 1 0 2 0 32 32 1 0 9 5 58 0 12 0 2 0 34 29 10 0 61 0 22 0 22 0 61 0 22 0 | 0 0 0 0 0 0 0 0 0 0 0 0 0 0 0 0 0 0 0 | 0 2 0 1 0 2 0 2 0 2 0 1 1 28 0 57 0 11 0 3 0 160 0 9 1 54 1 16 | P H 2 4 0 5 1 194 1 194 1 27 2 14 2 14 2 14 2 17 2 17 3 194 2 17 3 194 2 17 3 194 3 194 3 194 3 194 4 194 5 194 6 | R ER 5 5 5 3 3 3 0 0 0 4 82 4 4 4 82 5 5 3 16 9 9 9 9 9 86 5 5 5 5 5 5 5 5 5 5 2 3 9 19 2 1 1 14 | R HB 2 0 0 0 0 0 0 0 0 0 0 0 0 1 3 8 3 0 0 0 0 0 0 0 0 0 0 0 0 0 0 0 0 0 | 3. 0 1 51. 3 5 5. 14. 6. 2 56. 2. 10. 7 9. 15 | 5. 1 1 1. 195 0 23 82 8 5 160 10 50 15 32 36 | 0 0 0 0 0 0 8 1 0 0 1 3 1 1 0 0 0 2 0 5 0 1 0 0 2 0 0 2 0 | 0 333 0 625 1 251 0 500 1 245 1 201 0 298 0 275 0 278 0 257 0 257 0 257 0 257 0 257 0 257 0 257 |
| VESOTA Ining: (5th in A HER INS. A. IND. A. | U 0 0 0 0 0 14 0 0 0 0 0 0 0 0 0 0 0 0 0 | L FRA 0 16.88 0 27.00 0 0.00 8 3.68 0 36.00 1 1.59 1 2.50 0 7.15 0 7.14 2 3.81 2 10.47 0 2.68 0 4.45 3 2.94 2 8.80 | 2 0 1 0 2 0 32 32 1 0 9 5 58 0 12 0 2 0 34 29 10 0 61 0 22 0 22 0 22 0 23 0 61 0 61 0 61 0 61 0 61 0 | 0 0 0 0 0 0 0 0 0 0 0 0 0 0 0 0 0 0 0 | 0 2 0 1 0 200 0 1 1 28 0 57 0 11 0 3 0 160 0 9 1 54 1 16 2 2 64 2 64 | P H 2 4 0 5 2 1 1 1 1944 9 0 3 1 27 2 444 2 1 144 2 2 44 2 2 10 75 9 2 10 3 1 54 2 1 30 34 1 1 30 2 1 43 2 | R ER 5 | HR HB 2 0 0 0 0 0 0 0 26 9 1 0 1 3 8 3 3 0 0 0 | 3 0 1 51 3 5 5 14 6 2 2 10 7 9 15 | 5 1 1 195 0 23 82 8 8 5 160 10 15 32 36 79 15 | 0 0 0 0 0 0 8 1 0 0 0 1 1 1 0 0 2 0 5 0 1 0 0 2 0 3 0 1 0 0 2 0 3 0 1 0 0 5 0 0 0 0 0 0 0 0 0 0 0 0 0 0 0 0 0 | 0 333 625 0 167 1 251 0 500 0 245 1 201 0 298 0 275 0 275 0 277 0 395 0 257 0 395 0 250 0 395 0 |
| NESOTA thing: (5th in A HER SIS, A SIZA, E | L) W 0 0 0 14 14 2 5 1 0 13 11 4 4 2 6 6 2 5 0 0 0 0 0 0 0 0 0 0 0 0 0 0 0 0 0 0 | L ERA 0 16.88 0 27.00 0 0.00 8 3.68 0 36.00 1 1.59 1 2.50 0 7.15 0 0.00 7 4.84 1 4.66 2 3.81 2 10.47 0 2.68 0 4.45 3 2.94 2 8.80 3 8.81 | 2 0 1 0 2 0 32 32 1 0 9 5 58 0 12 0 2 0 34 29 10 0 22 0 22 0 22 0 22 0 22 0 22 0 34 29 10 0 22 0 23 0 23 0 24 0 25 0 26 0 27 0 28 0 29 0 20 | 0 0 0 0 0 0 0 0 0 0 0 0 0 0 0 0 0 0 0 | 0 2 0 1 0 1 0 200 0 1 1 2 0 57 0 11 0 3 0 3 1 54 1 1 6 0 3 2 6 4 0 15 1 22 | P H 2.2 4 4.0.0 5 2.1 1 1.994 9 0.3 3 1.2 27 2.2 444 2 1.1 14 2.2 4 4.0 175 9 2.1 15 1.5 54 2 1.1 30 0.344 1 1.3 30 2 1.1 30 2 1.1 430 2 1.1 430 2 1.1 430 2 1.1 430 2 1.1 16 16 | R ER 5. 5. 3. 3. 0. 0. 0. 0. 0. 0. 0. 0. 0. 0. 0. 0. 0. | IR HB 2 | 3 0 1 5 5 14 6 6 6 2 2 10 7 7 9 15 15 15 12 2 2 15 15 15 15 15 15 15 15 15 15 15 15 15 | 5 1 1 195 0 23 82 8 8 5 160 10 50 15 32 36 79 15 | 0 0 0 0 0 0 0 0 0 0 0 0 0 0 0 0 0 0 0 |) 333) 625) 167 1 251) 500 245 1 201 1 201 2 298) 286) 286) 278) 257 3 35) 250 1 263) 263) 263) 263) 263) 263 |
| NESOTA ching: (5th in A HER THER | U 0 0 0 0 0 14 0 0 0 0 0 0 0 0 0 0 0 0 0 | L FRA 0 16.88 0 27.00 0 0.00 8 3.68 0 36.00 1 1.59 1 2.50 0 7.15 0 7.14 2 3.81 2 10.47 0 2.68 0 4.45 3 2.94 2 8.80 | 2 0 1 0 2 0 32 32 1 0 9 5 58 0 12 0 2 0 34 29 10 0 22 0 22 0 22 0 22 0 22 0 22 0 34 29 10 0 22 0 23 0 23 0 24 0 25 0 26 0 27 0 28 0 29 0 20 | 0 0 0 0 0 0 0 0 0 0 0 0 0 0 0 0 0 0 0 | 0 2 0 1 0 20 0 20 0 57 0 1 1 28 0 57 0 11 1 54 1 54 1 54 1 54 0 28 2 6 2 6 6 7 1 1 22 0 15 1 1 22 0 15 1 1 1 22 0 1 1 1 22 | P H 2 4 2 4 0 5 2 1 1 194 9 0 3 1 27 2 44 2 1 1 27 2 44 2 1 1 14 2 2 4 2 1 1 3 0 1 3 3 1 3 3 3 1 3 3 3 1 3 3 3 3 1 3 3 3 3 | R ER 5. 5. 3. 3. 0. 0. 0. 0. 0. 0. 0. 0. 0. 0. 0. 0. 0. | HB 2 0 0 0 0 0 0 0 0 0 | 3 0 1 51 3 5 5 14 6 2 2 56 2 10 7 7 7 9 15 15 10 10 10 10 10 10 10 10 10 10 10 10 10 | 5 1 1 195 0 23 82 8 5 160 10 50 15 32 79 15 11 | 0 0 0 0 0 0 8 1 0 0 0 1 1 1 0 0 2 0 5 0 1 0 0 2 0 3 0 1 0 0 2 0 3 0 1 0 0 5 0 0 0 0 0 0 0 0 0 0 0 0 0 0 0 0 0 |) 333) 625) 167 251) 500 245 1 201) 298) 285) 225) 278) 257) 257) 250) 263) 84) 263) 84) 263) 263) 84) 263) 263) 84) 263) 263) 84) 263) 26 |
| NESOTA ching: (5th in A HER ms, A anza, E la, J los, J nong, C nong | U 0 0 0 0 14 0 0 0 0 0 0 0 0 0 0 0 0 0 0 | L ERA 0. 16.8 3.68 0. 27.00 0. 0.00 8. 3.68 0. 36.00 1. 1.59 1. 2.50 0. 7.15 0. 7.15 0. 0.00 7. 4.84 1. 2.50 0. 2.68 2. 3.81 2. 10.47 0. 2.60 0. 2.68 0. 4.45 3. 3.294 2. 8.80 0. 3.81 2. 8.80 0. 9.80 0. 9. | 2 0 1 0 2 0 32 32 32 32 1 0 9 5 58 0 2 0 34 29 10 0 22 0 22 0 22 0 22 0 22 0 22 0 22 0 | 0 0 0 0 0 0 0 0 0 0 0 0 0 0 0 0 0 0 0 | 0 2 0 1 0 1 0 1 0 1 0 1 0 1 0 1 0 1 0 1 | P H 2 4 2 4 0 5 2 1 1 194 9 0 3 1 27 2 44 2 1 1 14 2 2 4 4 2 1 1 15 9 2 10 175 9 2 10 175 9 2 1 1 30 2 1 30 2 1 4 3 2 1 4 3 2 1 4 3 2 1 4 3 2 1 4 3 2 1 1 6 3 | R ER 55 5 5 3 3 3 3 3 0 0 0 6 4 8 2 4 4 4 9 4 9 9 5 6 5 5 5 6 2 8 8 17 4 4 9 4 9 4 9 4 9 4 6 17 4 17 4 17 4 17 4 17 4 17 4 17 4 | HR HB 2 0 0 0 0 0 0 0 0 0 0 0 0 0 0 0 0 0 0 | 3 0 1 51 3 3 5 14 6 2 2 10 7 7 9 15 26 2 2 10 2 2 15 15 10 10 10 10 10 10 10 10 10 10 10 10 10 | 5 1 1 195 0 23 82 8 8 5 160 10 15 32 36 79 15 36 79 11 11 178 34 111 | 0 0 0 0 0 0 0 0 0 0 0 0 3 1 1 0 0 0 8 0 2 0 0 5 0 1 0 0 2 0 3 1 0 0 0 0 4 0 4 0 3 1 | 333 333 167 167 251 500 500 167 245 1 245 1 201 298 1 298 1 298 1 275 1 395 1 250 1 395 1 260 1 395 1 260 1 395 1 260 1 275 1 |
| NESOTA shing: (5th in A HER HISS, A A A A A A A A A A A A A | L) W 0 0 0 14 14 22 55 1 0 13 14 4 26 6 0 15 15 10 11 | L ERA 0 16.88 0 27.00 0 .27.00 0 .0.00 8 36.00 1 1 .250 0 7,15 0 7,15 0 7,14 0 2.68 3 2.94 2 10.47 0 2.68 3 2.94 2 3.810 7 3.51 2 4.21 7 5.12 | 2 0 1 0 2 0 32 32 1 0 9 5 58 0 12 0 2 0 10 0 22 0 34 22 0 0 22 0 0 22 0 0 22 0 0 22 0 0 22 0 34 22 0 0 34 22 0 0 34 22 0 0 34 22 0 0 32 22 0 0 22 0 0 32 0 0 0 0 0 0 0 | 0 0 0 0 0 0 0 0 0 0 0 0 0 0 0 0 0 0 0 | 0 2 2 0 1 0 1 0 1 1 0 1 0 1 0 1 0 1 0 1 | P H 2 4 3 5 2 1 1 1 1 94 0 3 1 27 2 14 1 27 2 44 2 17 1 14 2 17 2 17 3 17 3 1 30 1 30 2 1 1 43 2 2 1 43 2 2 1 43 2 1 1 30 2 1 1 43 2 2 1 43 2 1 1 43 2 1 1 16 0 134 1 1 1 34 1 1 1 34 1 1 1 34 1 1 1 34 1 1 1 34 1 1 1 34 1 1 1 34 1 1 | R ER 55 5 3 3 3 3 4 82 4 4 4 92 1 1 1 1 1 1 1 1 1 1 1 1 1 1 1 1 1 1 | IR HB 2. 0 0 0 0 0 0 0 0 0 0 0 1 3 3 3 0 0 0 0 7 1 1 1 7 1 1 2 3 3 4 0 4 2 2 8 3 3 0 3 2 2 6 4 7 7 2 | 3 0 1 51 3 3 5 5 14 6 2 2 2 2 10 7 7 9 9 15 12 12 12 12 12 12 12 12 12 12 12 12 12 | 5 1 1 195 0 23 82 8 8 5 160 10 50 15 32 32 36 79 15 11 178 34 135 | 0 0 0 0 0 0 0 0 0 0 0 0 3 1 1 0 0 0 0 8 0 2 0 5 0 0 0 1 1 0 0 0 0 0 1 1 0 0 0 0 0 0 0 1 1 0 0 0 0 0 |) 333) 167) 167 1 251) 550 245 1 201 2 286) 275) 287) 287) 287) 287) 287) 287) 287) 297) 29 |
| NESOTA ching: (5th in A ching: (5th in A chins: A ch | L) W 0 0 0 114 0 2 5 1 1 1 1 4 2 2 6 2 1 1 1 1 1 1 1 1 1 1 1 1 1 1 1 1 | L ERA 0 16.88 0 27.00 0 .27.00 0 .0.00 8 3.68 0 36.00 1 1 .250 0 7.15 0 0 7.05 7 4.84 1 2.50 2 3.81 2 10.47 0 2.68 0 4.45 3 2.94 2 2 8.94 2 3.81 7 3.51 7 5.12 7 5.12 | 2 0 1 0 2 0 32 32 1 0 9 5 58 0 12 0 2 0 12 0 2 0 34 29 10 0 22 0 23 0 34 29 10 0 22 0 23 0 34 29 10 0 22 0 33 2 23 0 24 0 35 0 26 0 27 0 28 0 28 0 29 0 20 | 0 0 0 0 0 0 0 0 0 0 0 0 0 0 0 0 0 0 0 | 0 2 2 0 1 0 1 1 0 1 1 1 2 8 0 1 1 1 2 8 0 1 1 1 1 2 8 0 1 1 1 1 2 8 0 1 1 1 1 2 8 0 1 1 1 1 1 1 1 1 1 1 1 1 1 1 1 1 1 1 | P H 2. 4 4. 0.0 5 5. 2. 1 1. 194. 9 0. 3 1. 27 2. 444 2 2. 44 2. 14 2. 14 2. 14 2. 14 2. 14 2. 14 2. 14 2. 14 3. 0 3. 1 3. 0 3. 1 3. 0 3. 1 3. 0 3. 1 3. 0 3. 1 3. 0 3. 1 3. 0 3. 1 3. 0 3. 1 3. 1 3. 0 3. 1 3. 1 3. 0 3. 1 3. 1 3. 0 3. 1 3. 1 3. 0 3. 1 3. 1 3. 1 3. 1 3. 1 3. 1 3. 1 3. 1 | R ER 55 5 5 3 3 3 3 3 0 0 0 4 4 82 4 99 5 5 5 3 3 16 9 9 9 9 9 9 9 9 9 9 19 1 1 1 1 4 4 21 6 6 15 5 1 8 8 7 4 4 9 4 9 4 9 6 1 5 1 8 8 7 4 4 9 4 4 9 4 4 4 4 4 4 4 4 6 5 6 5 5 5 2 3 9 9 1 9 1 9 1 1 1 1 1 1 1 1 1 1 1 1 1 | HR HB 22 0 0 0 0 0 0 0 0 0 0 0 0 0 0 0 0 0 0 | 3 0 1 1 51 3 5 5 5 2 2 2 2 2 2 2 10 7 7 9 9 9 9 9 15 15 15 16 16 16 16 16 16 16 16 16 16 16 16 16 | 5 1 1 195 0 23 82 88 8 5 5 160 50 50 10 10 178 32 36 79 15 11 178 34 140 9 90 | 0 0 0 0 0 0 0 0 0 0 0 0 0 0 0 0 0 0 0 | 1 333 167 167 1 251 1 550 245 201 2 286 1 286 1 278 1 286 1 298 1 |
| NESOTA ching: (5th in A HER S, A anza, E, Ial, J. 10S, J. 00B, C. 10S, J. 00B, C. 10S, J. 1 | U 0 0 0 0 0 14 4 0 0 0 0 0 15 1 1 0 10 10 10 0 0 0 0 0 0 | L ERA 0 16.88 0 27.00 0 0.00 8 3.60 0 1. 1.50 0 7.05 0 0 7.05 0 0 7.05 0 0 7.15 0 0 0.00 3 2.80 0 3.60 0 3.60 0 3.60 0 3.60 0 3.60 0 3.60 0 3.60 0 3.60 0 3.60 0 3.18 2 4.21 2 4.21 2 5 4.21 5 4.01 0 7.56 4 2.61 1 7.07 | 2 0 2 0 32 32 31 32 9 5 58 0 12 0 34 29 34 29 34 29 22 0 22 0 22 0 22 0 34 29 36 5 56 0 61 0 37 30 38 0 39 5 58 0 61 0 61 0 62 0 63 0 65 0 65 0 65 0 66 | 0 0 0 0 0 0 0 0 0 0 0 0 0 0 0 0 0 0 0 | 0 2 0 1 0 200 0 1 1 280 0 5 0 1 1 1 28 0 5 0 5 0 1 1 5 0 5 1 1 5 1 1 6 0 3 1 1 5 1 1 6 0 3 1 1 5 1 1 6 0 3 1 1 5 1 1 6 0 3 1 5 0 3 1 1 5 0 3 0 3 0 3 0 3 0 3 0 3 0 3 0 3 0 3 0 3 | P H 2. 4 4. 0.0 5 5. 2. 1 1. 194. 9 0. 3 1. 27 2. 444 2 2. 44 2. 14 2. 14 2. 14 2. 14 2. 14 2. 14 2. 14 2. 14 3. 0 3. 1 3. 0 3. 1 3. 0 3. 1 3. 0 3. 1 3. 0 3. 1 3. 0 3. 1 3. 0 3. 1 3. 0 3. 1 3. 1 3. 0 3. 1 3. 1 3. 0 3. 1 3. 1 3. 0 3. 1 3. 1 3. 0 3. 1 3. 1 3. 1 3. 1 3. 1 3. 1 3. 1 3. 1 | R ER 5 5 5 3 3 3 4 82 4 4 4 82 6 9 9 5 5 5 2 9 9 9 9 8 6 6 6 7 5 5 5 5 5 5 5 5 5 5 5 5 5 5 5 5 | HR HB 22 0 0 0 0 0 0 0 0 0 0 0 0 0 0 0 0 0 0 | 3 0 1 51 3 3 3 5 14 4 6 6 6 6 2 2 10 7 7 7 9 9 9 12 2 2 2 12 12 12 12 12 12 12 12 12 13 14 14 15 16 16 16 17 17 18 18 18 18 18 18 18 18 18 18 18 18 18 | 5 1 1 195 0 23 82 8 8 5 160 10 50 15 32 36 79 15 11 11 178 34 135 140 9 9 90 | 0 0 0 0 0 0 0 0 0 0 0 0 0 0 0 0 0 0 0 |) 333) 625) 167 1 251) 500) 200) 225) 228) 227) 250) 250) 250) 260) 250) 260) 275) 395) 395) 260) 275) 395) 288) 275) 298) |
| NESOTA ching: (5th in A HER SS, A anza, E lai, J coon, C cond, C nak, R ey, I nak, R | L) W 0 0 0 14 14 0 2 5 1 1 0 13 13 14 2 2 5 5 10 10 11 10 11 10 2 0 0 2 2 | L ERA 0. 16.80 0. 27.00 0. 27.00 0. 27.00 0. 0.00 8. 3.60 0. 0. 36.00 0. 1 1. 2.50 0. 7.15 0. 0. 7.15 0. 0. 0. 0. 0. 0. 0. 0. 0. 0. 0. 0. 0. | 2 0 2 0 32 32 32 32 9 5 58 0 12 0 34 29 0 0 61 0 65 0 13 0 22 0 22 0 65 0 65 0 65 0 65 0 65 0 65 0 65 0 66 0 67 0 68 0 69 0 60 0 6 | 0 0 0 0 0 0 0 0 0 0 0 0 0 0 0 0 0 0 0 | 0 2 0 1 0 200 0 1 1 280 0 5 0 1 1 1 28 0 5 0 5 0 5 1 1 5 0 15 1 1 16 0 37 0 28 2 2 0 15 1 1 22 0 15 0 16 0 36 0 36 0 36 0 36 0 36 0 36 0 36 0 3 | P H 22 4 30 5 3 1 1 194 9 0 3 3 1 277 2 44 2 1 1 44 2 4 2 4 4 2 1 1 54 2 1 1 0 2 1 1 54 2 1 1 30 3 1 2 1 1 4 6 1 3 4 1 6 1 1 14 6 0 1 14 6 0 1 14 6 0 1 14 6 0 1 14 6 0 1 15 8 2 2 1 1 1 8 4 0 0 1 1 | R ER 5 5 5 3 3 3 4 82 4 4 4 82 9 9 5 5 5 2 9 9 9 9 6 6 6 1 1 1 1 1 1 1 1 1 1 1 1 1 | HR HB 22 0 0 0 0 0 0 0 0 0 0 0 0 0 0 0 0 0 0 | 3 0 1 1 51 3 5 5 5 2 2 2 2 2 2 2 10 7 7 9 9 9 9 9 15 15 15 16 16 16 16 16 16 16 16 16 16 16 16 16 | 5 1 1 195 0 23 82 8 8 5 160 10 15 32 36 79 11 11 11 11 11 11 11 11 11 11 11 11 11 | 0 0 0 0 0 0 0 0 0 0 0 0 0 0 0 0 0 0 0 | 1 333 1 67 1 67 1 67 1 67 1 67 1 67 1 67 |
| NESOTA ching: (5th in A HER HER nrs, A nra, E la, J nrs, C nrs | L) W 0 0 0 114 0 2 2 5 1 1 1 0 1 1 4 2 2 6 6 1 1 1 1 1 1 1 1 0 0 1 1 0 0 0 0 0 0 | L ERA 0 16.80 0 27.00 0 0.00 8 3.66.00 1 1 1.59 0 0 0.00 7 7 4.84 1 1 2.50 0 0 0.00 1 4.65 3 2.894 2 2 10.47 0 2.68 0 3.18 7 2.20 1 1 7 3.18 1 7 3.20 1 1 1 3.18 2 3.36 4 2 1 3.36 | 2 0 1 0 0 2 32 32 31 32 32 32 33 32 33 32 34 4 0 55 5 0 56 6 0 57 8 0 58 9 0 58 9 0 59 9 0 50 9 9 50 9 | 0 0 0 0 0 0 0 0 0 0 0 0 0 0 0 0 0 0 0 | 0 2 2 0 1 0 1 0 1 0 1 0 1 0 1 0 1 0 1 0 | P H 2 4 3 5 2 11 1 94 0 3 3 1 27 2 14 1 27 2 44 2 175 9 2 175 9 3 4 1 30 1 30 1 30 2 1 1 30 2 1 1 43 2 2 1 43 2 1 1 30 2 1 1 30 3 4 1 30 1 30 2 1 1 43 2 2 1 1 1 30 1 34 1 1 1 34 1 34 | R ER 55 5 5 3 3 3 3 3 3 3 3 3 3 3 3 3 3 3 3 | HR HB 22 0 0 0 0 0 0 0 0 0 0 0 0 0 0 0 0 0 0 | 3 0 1 51 3 3 5 14 6 6 2 2 10 7 7 9 15 12 2 2 2 10 10 10 10 10 10 10 10 10 10 10 10 10 | 5 195 0 23 82 82 85 160 100 150 152 36 79 15 178 178 178 140 90 18 19 19 19 19 19 19 19 19 19 19 19 19 19 | 0 0 0 0 0 0 0 0 0 0 0 0 0 0 0 0 0 0 0 | 1 333 333 1 67 625 1 625 1 625 1 625 1 627 6 625 1 627 6 627 |
| NESOTA shing: (5th in A HER SS, A SA, A SON, A S | L) W 0 0 0 14 14 0 2 5 1 1 0 13 13 14 2 2 5 5 10 10 11 10 11 10 2 0 0 2 2 | L ERA 0 16.80 0 27.00 0 0.00 0 0.00 0 36.00 0 1 1.59 0 0 7.15 0 0 7.15 0 0 7.15 0 0 0.00 0 0. | 2 0 2 0 32 32 32 32 9 5 58 0 12 0 34 29 0 0 61 0 65 0 13 0 22 0 22 0 65 0 65 0 65 0 65 0 65 0 65 0 65 0 66 0 67 0 68 0 69 0 60 0 6 | 0 0 0 0 0 0 0 0 0 0 0 0 0 0 0 0 0 0 0 | 0 2 0 1 0 200 0 200 0 1 1 280 0 57 0 11 1 54 0 57 0 11 54 0 15 1 55 0 15 1 1 22 0 15 1 22 0 15 1 22 0 15 1 22 0 15 1 22 0 15 1 22 0 15 1 22 0 15 1 22 1 43 0 33 0 69 30 69 30 69 31 44 0 14 1 3 22 1 49 1 1 49 | P H 2. 4 2. 4 3. 1 1. 194 9 0. 3 1 2. 2 44 2 1. 14 2 2. 44 0 0. 175 9 2. 10 34 1 1. 34 1 1. 34 1 1. 43 2 1. 16 1 1. 34 1 1. 16 1 1. 34 1 1. 16 1 1. 34 1 1. 16 1 1. 34 1 1. 16 1 1. 34 1 1. 16 1 1. 34 1 1. 16 1 1. 34 1 1. 16 1 1. 34 1 1. 16 1 1. 34 1 1. 16 1 1. 34 1 1. 16 1 1. 34 | R ER 55 5 3 3 6 6 9 9 9 9 0 0 0 0 0 0 0 0 0 0 0 0 0 0 | HR HB 22 0 0 0 0 0 0 0 0 0 0 0 0 0 0 0 0 0 0 | 3 0 1 51 1 3 5 14 6 2 2 10 7 9 15 15 12 2 2 2 10 10 10 16 16 16 16 16 16 16 16 16 16 16 16 16 | 5 1 195 0 23 82 8 8 5 160 10 10 15 32 36 79 15 11 11 11 11 11 140 90 18 27 19 19 19 19 19 19 19 19 19 19 19 19 19 | 0 0 0 0 0 0 0 0 0 0 0 0 0 0 0 0 0 0 0 | 1 333 1 67 1 67 1 67 1 67 1 67 1 67 1 67 |
| NESOTA ching: (5th in A HER SS, A SA SA SA SA SA SA SA SA SA | L) W 0 0 0 14 14 22 5 1 0 13 14 4 26 6 0 15 15 10 11 10 0 11 0 0 2 2 0 0 0 0 0 0 0 0 0 | L ERA 0 16.80 0 27.00 0 0.00 8 3.66.00 1 1 1.59 0 0 0.00 7 7 4.84 1 1 2.50 0 0 0.00 1 4.65 3 2.894 2 2 10.47 0 2.68 0 3.18 7 2.20 1 1 7 3.18 1 7 3.20 1 1 1 3.18 2 3.36 4 2 1 3.36 | 2 0 2 0 32 32 31 32 32 32 31 32 31 32 31 32 32 32 31 32 32 32 34 29 34 29 34 29 30 30 31 0 32 20 34 29 34 29 35 5 36 0 37 0 38 0 39 0 30 30 30 30 31 30 32 29 36 20 37 0 38 20 39 20 30 30 30 30 30 30 | | 0 2 2 0 0 1 0 0 1 1 1 2 8 0 1 1 1 5 4 1 1 2 8 0 1 1 1 1 5 4 1 1 1 1 1 1 1 1 1 1 1 1 1 1 | P H 2 4 4 2 4 9 0 5 5 2 1 1 1 94 9 0 3 3 1 1 4 2 2 4 4 2 2 4 4 2 2 10 0 75 9 2 10 1 54 2 1 30 1 34 1 1 30 2 1 1 30 1 34 1 1 30 2 1 1 30 1 34 1 1 1 30 0 34 1 1 1 30 0 34 1 1 1 30 0 34 1 1 1 30 0 1 34 1 1 1 30 0 1 34 1 1 1 30 0 1 34 1 1 1 30 0 1 34 1 1 30 0 1 34 1 1 30 0 1 34 1 1 30 0 1 34 1 1 30 0 1 34 1 1 30 0 1 34 1 1 30 0 1 34 1 1 34 | R ER 55 5 3 3 3 3 0 0 0 4 4 2 9 5 5 5 5 3 6 6 9 9 9 9 9 9 9 9 9 19 9 19 9 19 1 1 1 1 | HR HB 2 | 3 0 1 51 1 3 5 14 6 2 2 5 6 6 2 2 2 10 7 7 9 15 12 12 2 2 2 2 2 2 2 2 2 3 1 1 1 1 1 2 1 1 2 1 1 1 1 | 5 1 1 195 0 23 82 8 8 5 160 50 10 50 15 15 15 11 178 32 36 79 15 11 178 34 134 140 9 9 9 9 9 9 9 9 140 140 140 140 140 140 140 140 140 140 | 0 0 0 0 0 0 0 0 0 0 0 0 0 0 0 0 0 0 0 | 1 333 1 67 1 67 1 67 1 67 1 67 1 67 1 67 |

| | | | | 202 | 0 T | WINS | SI | ATIS | TICS | | | | | |
|--|--|---|--|--|---|---|---|---|---------------------------------------|---|---|--|---|---|
| atting: (9th in A.L.) | | | | _02 | U I | THE STATE OF | <i>,</i> 31 | | 1163 | | | | | |
| AYER | AVG | G | AB | R | u . | 2B 3B | HR | RBI S | H SF | нв вв | SO | SB (| CS E | OBP |
| rianza, E | .191 | 44 | 89 | | 17 | 7 0 | | | 0 0 | 1 11 | 23 | 1 | 0 1 | .287 |
| aez. L | .321 | 32 8 | 112 | | 36 | 9 0 | | 13 | 0 1 | 0 8 | 11 | Ô | 0 1 | .364 |
| udillo, W | .250 | 8 | 16 | 4 | 4 | 1 0 | 1 | 3 | 0 0 | 0 0 | 2 | 0 | 0 0 | .250 |
| la, A | .184 | 23 | 49 | 6 | 9 | 2 0 | 1 | 2 | 0 0 | 2 11 | 22 | 0 | 0 3 | .355 |
| nkenhorn, T | .333 | 39 | 3 | 0 | . 1 | 1 0 | 0 | 0 | 0 0 | 1 0 | 0 | 0 | 0 0 | .500 |
| xton, B | .254 .221 | 42 | 1130 | 19 17 | 33 25 | 30 | 13 | 27 15 | 0 2 | | 36 44 | 2 | 1 0 | .267 .285 |
| ve, J ız, N | .303 | 53 | 185 | | 25 56 | | 16 | 33 | 0 0 | 3 3 | 58 | | Ž | .397 |
| naldson, J | .222 | 28 | 81 | 14 | 18 | 2 0 | 6 | jj | 0 1 | 2 18 | 24 | | Ö Ö | .373 |
| rver, M | .167 | 23 | 72 | | 12 | 1 0 | 2 | 5 | 0 1 | 1 7 | 37 | ŏ | 0 0 | .247 |
| nzalez, M | .211 | 53 | 175 | 15 | 37 | 4 0 | 5 | 22 | 0 4 | 3 17 | 41 | 0 | 0 2 | .286 |
| fers, R | .273 | 26 | 55 | 5 | 15 | 0 0 | 3 | 7 | 0 0 | 2 5 | 19 | 0 | 0 0 | .355 |
| oler, M | .228 | 48 | 171 | 27 | 39 | 9 0 | 9 | 23 | 0 1 | 2 22 | 36 | 3 | 0 1 | .321 |
| anco, J | .258 | 55 | 209 | | 54 | 0 | 4 | 19 | 21 | 1 13 | 35 | 4 | .22 | .304 |
| oker, B sario, E | .316 .257 | / 57 | 19 210 | 31 | 6 54 | | 13 | <u>5</u> 42 | 0 2 | 2 0 0 19 | 5 34 | 3 | 1 2 | .381 |
| sario, c nó, M | .204 | 53 | 186 | 31 | 38 | 12 0 | 13 | 25 | 0 0 | 1 18 | 90 | 3 | 0 4 | .278 |
| rgas, I | .227 | 53 10 | 22 | 3 | 5 | 1 1 | 13 | 2 | 0 1 | 0 1 | 2 | | 0 1 | .250 |
| de Jr., L | .231 | 16 | 39 | 3 | 9 | 3 0 | | <u>î</u> | 0 0 | 1 4 | 9 | ···i | i i | .318 |
| itefield, A | .000 | 3 | 1 | 1 | 0 | 0 0 | | 0 | 0 0 | 0 0 | 0 | 0 | 0 0 | .000 |
| NNESOTA | .242 | 60 1 | 1937 2 | 269 4 | 68 | 81 3 | 91 | 258 | 2 14 | 29 186 | 528 | 14 | 7 20 | .315 |
| | | | | | | | | | | | | | | |
| tching: (3rd in A.L.) | | | | | | | | | | | | | | |
| CHER | W L | ERA | G | GS CG | SH SI | | IP . | H R | ER | HR HB | BB | SO | WP BK | AVG |
| ianza, E | 0 0 | 9.00 | 1 | 0 0 | 0(| | .0 | .11 | 1 | | 0 | 0 | 0 0 | .250 |
| ala, j | 21 | 2.63 3.38 | 16 2 12 | . 0 0 . | 0(| | .0 | 21 8 | | 30 | 8 | 27 7 | 1 0 | .244 |
| ley, H rios, J | 1 U | 4.00 | 12 | 12 0 | |) | | 63 57 28 | 3 | 8 j | 3 | / 68 | 00 5 0 | 207 |
| ppard, T | | 2.77 | 26 | 2 0 | | 0 26 | | 19 9 | | <u>2</u> | 4 | 26 | 2 0 | .202 |
| ina, E | | 81.00 | 1 | | | 0 0 | .1 | 4 3 | 3 | | 2 | 0 | | .800 |
| ulombe, D | 0 0 | 0.00 | 2 | 0 0 | 0 0 | | .2 | 2 0 | 0 | 0 0 | 3 | 3 | 0 0 | .200 |
| nak, R | 6 4 | 4.05 | 10 | 10 0 | 0 (|) 46 | | 50 21 | 21 | 3 4 | 13 | 27 | 0 0 | .278 |
| fey, T | | 1.88 | 22 | . 0 0 | 0(|) 24 | .0 | 13 6 | 5 | 21 | 6 | 31 | 0 0 | .153 |
| arrin, C | 0 0 | 0.00 | 1 | 0 0 | 0 (| | .0 | 0 0 | | 00 | 2 | 1 | 0 0 | .000 |
| l, R tell, Z | 22 | 3.03 9.95 | 8 6 | | 0(| | | 2813 127 | 13 | 31 | 17 | 31 | 1 0 | .204 .444 |
| eta, K | 6 | 2.70 | 11 | 11 0 | | | | 10 20 | 20 | | 3 10 | 3 80 | | .168 |
| y, T | | 3.86 | 24 | 0 0 | 0 2 | 2 23 | | 20 11 | 10 | 5 0 | 7 | | 2 0 | .227 |
| orizzi, J | | 6.59 | 4 | 4 0 | öi | 13 | .2 | 16 10 | | 4 1 | 3 | 38 12 | | .291 |
| ieda, M | 2 0 | 3.38 | 5 | 5 0 | 0 0 | 26 | .2 | 25 10 | 10 | 0 1 | 7 | 25 | 0 0 | .248 |
| ppen, S | 0 0 | 4.70 | 6 | 0 0 | 0 (| 7 | .2 | 9 4 | | 0 0 | 4 | 10 | 3 0 | .290 |
| gers, T | 2 4 | 4.05 | 21 | 0 0 | 0 9 | 9 20 | | 26 14 | 9 | 2 1 | 4 | 24 | 1 0 | .302 |
| mo, S | 2 | 4.05 | 24 | 0 0 | 0 . | 5 20 | | 16 9 | 9 | | | 23 | 0 0 | .211 |
| ieltzer, D | 20 1 0 | 6.75 3.00 | 7 11 | 0 0 | 09 | 0 16 | | 19 12 11 5 | 12 | 21 | 5 | 15 17 | 0 0 | .292 .204 |
| ashak, C ielbar, C | | 2.25 | 17 | 0 0 | 0(| 0 15 0 20 | .0 | 11 5 14 6 | 5 | | | 22 | 2 0 | .192 |
| orpe, L | | 6.06 | | 1 0 | | 0 16 | | 24 12 | 11 | 4 0 | 10 | 10 | 0 0 | .358 |
| sler, M | ŏi | 1.07 | 18 | 4 0 | ŏ | 1 25 | ii. | 15 3 | 3 | 2 2 | 14 | 35 | i i | .165 |
| NNESOTA | 36 24 | 3.58 | 60 | 60 0 | 0 17 | 7 513 | .1 4 | 18 215 | 204 | 62 21 | 170 | 535 | 20 1 | .232 |
| | | | | | - | | | | | | | | | |
| | | | | 202 | 21 T\ | NINS | S ST | ATIS | TICS | | | | | |
| ntting: (9th in A.L.) | | | | | | | | | | | | | | |
| AYER | AVG | G | AB | R | н | 2B 3B | HR | RBI S | H SF | нв вв | SO | SB (| CS E | OBP |
| aez, L | .294 | 121 | 428 | | | 17 6 | | | 0 6 | 2 43 | | 2 | 2 9 | .357 |
| udillo, W | .236 | 72 | 208 | 17 | 49 | 8 0 | | 21 | 0 1 | 4 3 | 12 | ō | 0 12 | .259 |
| | .000 | Ī | 1 | 0 | 0 | 0 0 | 0 | 0 | 0 0 | 0 0 | 1 | 0 | 0 0 | .000 |
| nes, C | | | 2 | 0 | 0 | 0 0 | 0 | 0 | 0 0 | 0 0 | 2 | 0 | 0 0 | .000 |
| nes, C ríos, J | .000 | | | | | | | | × | | | 0 | | .000 |
| nes, C ríos, J nkenhorn, T | .000 .000 | 1 | 1 2 0 | 1 | 0 | 0 0 | 0 | 0 | 0 0 | 0 0 | 0 | | 0 0 | |
| nes, C ríos, J nkenhorn, T ton, B | .000 .000 .306 | 1 1 61 | 235 | 1 50 | 72 | 23 0 | 19 | 0 | 0 0 | 6 13 | 0 62 | 9 | 1 0 | .358 |
| nes, C ríos, J nkenhorn, T ton, B e, J | .000 .000 .306 .189 | 61 76 | .235 | 1 50 14 | 72 31 | 23 0 6 1 | | 0 32 13 | 0 0 1 0 | 6 13 3 10 | 0 62 62 | 9 | 10 1 0 | .358 .249 |
| nes, C ríos, J nkenhorn, T ton, B re, J estino, G | .000 .000 .306 .189 .136 | 61 76 23 | 235 164 59 | 1 50 14 7 | 72 31 8 | 23 0 6 1 3 0 | 19 3 2 | 0 32 13 3 | 0 0 | 6 13 | 0 62 62 14 | 9 1 0 | 1 0 1 0 0 2 | .358 .249 .177 |
| nes, C ríos, J thenhorn, T ton, B re, J estino, G Ilombe, D z, N | .000 .000 .306 .189 .136 .000 | 61 76 | .235 | 1 50 14 7 0 44 | 72 31 8 0 87 | 23 0 6 1 3 0 0 0 13 1 | 19 3 2 0 19 | 0 32 13 3 0 50 | 0 0 1 0 | 6 13 3 10 0 3 | 0 62 62 14 1 63 | 9 | 1 0 1 0 0 2 0 0 0 10 | .358 .249 .177 .000 .370 |
| nes, C ríos, J ton, B e, J estino, G lombe, D z, N | .000 .000 .306 .189 .136 .000 .294 .247 | 61 76 23 5 85 | 235 164 59 1 296 457 | 1 50 14 7 0 44 | 72 31 8 0 87 13 | 23 0 6 1 3 0 0 0 13 1 26 0 | 19 3 2 0 19 26 | 0 32 13 3 0 50 72 | 0 0 1 0 | 6 13 3 10 0 3 0 0 5 35 4 74 | 0 62 62 14 1 63 114 | 9 | 1 0 1 0 0 2 0 0 0 10 0 22 | .358 .249 .177 .000 .370 .352 |
| nes, C ríos, J ton, B e, J sstino, G lombe, D z, N aladson, J fey, T | .000 .000 .306 .189 .136 .000 .294 .247 | 61 76 23 5 85 | 235 164 59 1 296 457 | 1 50 14 7 0 44 | 72 31 8 0 87 13 | 23 0 6 1 3 0 0 0 13 1 26 0 | 19 3 2 0 19 26 | 0 32 13 3 0 50 72 0 | 0 0 1 0 | 6 13 3 10 0 3 0 0 5 35 4 74 0 0 | 0 62 62 14 1 63 114 | 9 | 1 0 1 0 0 2 0 0 0 10 0 22 0 0 | .358 .249 .177 .000 .370 .352 |
| nes, C fos, J fon, B e, J stino, G lombe, D ç, N aldson, J ley, I lick, K | 000 000 306 189 136 000 294 247 000 232 | 61 76 23 5 85 135 5 | 235 164 59 1 296 457 0 | 1 50 14 7 0 44 73 1 0 | 72 31 8 0 87 13 0 23 | 23 0 6 1 3 0 0 0 13 1 26 0 0 0 | 19 3 2 0 19 26 0 | 0 32 13 3 0 50 72 0 | 0 0 1 0 | 6 13 3 10 0 3 0 0 5 35 4 74 0 0 | 0 62 62 14 1 63 114 0 | 9 | 1 0 1 0 0 2 0 0 0 10 0 22 0 0 0 22 | .358 .249 .177 .000 .370 .352 .000 .280 |
| nes, C ríos, J ton, B e, J sstino, G lombe, D z, A aldson, J fey, T lick, K | .000 .000 .306 .189 .136 .000 .294 .247 .000 .232 .256 | 61 76 23 5 85 135 5 36 | 235 164 59 1 296 457 0 99 207 | 1 50 14 7 0 44 73 1 0 17 29 | 72 31 8 0 87 13 0 23 53 | 23 0 6 1 3 0 0 0 13 1 26 0 0 0 8 0 15 0 | 19 3 2 0 19 26 0 5 | 0 32 13 3 0 50 72 0 10 | 0 0 1 0 | 6 13 3 10 0 3 0 0 5 35 4 74 0 0 1 6 3 31 | 0 62 62 14 1 63 114 0 32 71 | 9 1 0 0 3 0 0 | 1 0 1 0 0 2 0 0 0 10 0 22 0 0 | 358 249 177 000 370 352 000 280 358 |
| nes, C rios, J nkenhorn, T ton, B e, e, J e, E, S estino, G lombe, D z, N aldison, J fey, T lick, K ver, M | 000 000 306 189 136 000 294 247 000 232 232 256 240 | 61 76 23 5 85 135 5 36 | 235 164 59 1 296 457 0 | 1 | 72 31 8 0 87 13 0 23 53 | 23 0 6 1 3 0 0 0 13 1 26 0 0 0 8 0 15 0 9 1 | 19 3 2 0 19 26 0 5 13 4 | 0 32 13 3 0 50 72 0 10 34 | 0 0 1 0 | 6 13 3 10 0 3 0 0 5 35 4 74 0 0 1 6 3 31 3 12 | 0 62 62 14 1 63 114 0 | 9 1 0 0 3 0 0 1 1 10 | 1 0 1 0 0 2 0 0 0 10 0 22 0 0 0 22 | 358 249 177 000 370 352 000 280 358 292 |
| nes, C rios, J nkenhorn, T ton, B e, J estino, G lolombe, D z, N z, N alaldson, J fey, T vey, M don, N G | 000 000 306 189 136 000 294 247 000 232 256 240 000 | 61 76 23 5 85 135 5 36 68 73 | 235 164 59 1 296 457 0 99 207 200 3 | 1 | 72 31 8 0 87 13 0 23 53 48 | 23 0 6 1 3 0 0 0 13 1 26 0 8 0 15 0 9 1 0 0 | 19 3 2 0 19 26 0 5 13 4 | 0 32 13 0 50 72 0 10 34 23 | 0 0 1 0 | 6 13 3 10 0 3 0 0 0 5 35 4 74 0 0 1 1 6 3 31 3 12 0 0 | 0 62 62 14 1 63 114 0 32 71 55 | 9 1 0 0 3 0 0 1 1 10 | 1 0 1 0 0 2 0 0 0 10 0 22 0 0 0 22 1 4 1 7 | 358 249 177 000 370 352 000 280 358 292 000 |
| nes, C. rios, J. nkenborn, T. ton, B. e, J. e, J. g, N. audison, J. tey, T. tey, T. tick, K. Gon, N. G. ers, R. | 000 000 306 189 136 000 294 247 000 232 256 240 000 199 | 61 76 23 5 85 135 5 36 68 73 2 | 235 164 59 1 296 457 0 99 207 200 3 267 | 1 50 14 7 0 44 73 1 0 17 29 19 0 28 | 72 31 8 0 87 13 0 23 53 48 0 | 23 0 6 1 3 0 0 0 13 1 26 0 8 0 15 0 9 1 0 0 | 19 3 2 0 19 26 0 5 13 4 0 | 0 32 13 3 0 50 72 0 10 34 23 0 | 0 0 1 0 | 6 13 3 10 0 3 0 0 5 5 35 4 74 0 0 0 1 6 3 31 3 12 0 0 | 0 62 62 14 1 63 114 0 32 71 55 2 | 9 1 0 0 3 0 0 1 1 10 0 | 1 0 1 0 0 2 0 0 0 10 0 22 0 0 0 22 | 358 249 177 000 370 352 000 280 358 292 000 270 |
| nes, C rios, J nkenhorn, T ton, B estino, G loimbe, D z, N alaldson, J fey, T ick, K ver, M don, N G G ers, R | 000 000 306 189 136 000 294 247 000 232 256 240 000 | 61 76 23 5 85 135 5 68 73 2 85 121 59 | 235 164 59 1 296 457 0 99 207 200 3 | 1 50 14 7 0 44 73 1 0 17 29 19 0 28 61 23 | 72 31 8 0 87 13 0 23 553 48 0 53 | 23 0 6 1 3 0 0 0 13 1 26 0 8 0 15 0 9 1 0 0 | 19 3 2 0 19 26 0 5 13 4 | 0 32 13 0 50 72 0 10 34 23 0 35 50 | 0 0 1 0 | 6 13 3 10 0 3 0 0 0 5 35 4 74 0 0 1 6 3 31 3 12 0 0 | 0 62 62 14 1 63 114 0 32 71 55 2 | 9 1 0 0 3 0 0 1 1 10 | 1 0 1 0 0 2 0 0 0 10 0 22 0 0 2 1 4 1 7 0 0 1 6 | 358 249 177 000 370 352 000 280 358 292 000 270 306 299 |
| nes, C. rios, J. nkenhorn, T. fon, B. re, J. sestino, G. londbe, D. g., N. londbe, D. g., N. londson, J. fey, T. lock, N. G. G. ers, R. ler, M. lolf, A. | 000 000 306 189 136 000 294 247 000 232 256 240 000 | 61 76 23 5 85 135 5 36 68 73 2 | 235 164 59 1 296 457 0 99 207 200 3 267 426 | 1 50 14 7 0 44 73 1 0 17 29 19 0 28 661 23 | 72 31 8 0 87 13 0 23 53 48 0 53 90 | 23 0 6 1 3 0 0 0 13 1 26 0 0 0 15 0 15 0 15 0 10 1 21 4 | 19 3 2 0 19 26 0 5 13 4 0 14 | 0 32 13 3 0 50 72 0 10 34 23 0 35 | 0 0 1 0 | 6 13 3 10 0 3 0 0 5 5 35 4 74 0 0 1 6 3 31 3 12 0 0 4 22 6 54 | 0 62 62 14 1 63 114 0 32 71 55 | 9 1 0 0 3 0 0 1 1 10 0 | 1 0 1 0 0 2 0 0 0 10 0 22 0 0 2 1 4 1 7 0 0 1 6 | 358 249 177 000 370 352 000 280 358 292 000 270 306 |
| ries, C. rios, J. rikenhorn, T. roton, B. e., J. estino, G. Jolombe, D. et, N. analdson, J. ries, T. rick, K. ver, M. don, N. G. ers, R. Joler, M. Joler, J. J | 000 000 306 189 136 000 294 247 000 232 256 240 000 000 291 211 251 223 000 | 61 76 23 5 85 135 5 68 73 2 85 121 59 | 235 164 59 1 296 457 0 99 207 200 3 267 426 215 | 1 50 14 7 0 44 73 1 0 17 29 19 0 28 661 23 | 72 31 8 0 87 13 0 23 53 48 0 53 90 | 23 0 6 1 3 0 0 0 0 13 1 13 1 26 0 0 0 8 0 15 0 9 1 0 0 10 1 10 1 21 4 11 1 | 19 3 2 0 19 26 0 5 13 4 0 14 | 0 32 13 3 0 50 72 0 10 34 23 0 0 35 54 34 | 0 0 0 0 0 0 0 0 0 0 0 0 0 0 0 0 0 0 0 | 6 13 3 10 0 3 0 0 0 5 35 4 74 0 0 0 1 6 3 3 12 0 0 0 4 22 6 54 1 14 | 0 62 62 14 1 1 63 31 114 0 32 71 55 2 108 96 52 | 9 1 0 0 3 3 0 0 1 1 1 10 0 0 0 1 1 1 1 1 | 1 0 0 2 0 0 0 0 0 10 0 0 2 0 0 0 0 10 0 0 0 | 358 249 177 000 370 352 000 280 358 292 270 306 299 302 |
| rines, C. rins, J. inkenhorn, T. rton, B. sestino, G. ulombe, D. IX, N. Inaldson, J. rfey, T. ricick, K. viver, M. doon, N. G. G. R. Indier, A. Inach, T. T. L. | | 61 76 23 5 85 135 5 68 73 2 85 121 59 | 235 164 59 1 296 457 0 99 207 200 3 267 426 215 | 1 50 14 7 0 44 73 1 0 17 29 19 0 28 61 23 29 | 72 31 8 0 87 13 0 23 53 48 0 53 90 | 23 0 6 1 3 0 0 0 0 13 1 1 26 0 0 0 0 10 1 1 1 1 1 1 1 1 1 1 1 1 1 1 | 19 3 2 0 19 26 0 5 13 4 4 0 14 19 8 8 | 0 32 13 3 0 50 72 0 10 34 23 0 35 54 34 28 | 0 0 0 0 0 0 0 0 0 0 0 0 0 0 0 0 0 0 0 | 6 13 3 10 0 3 0 0 0 5 35 4 74 0 0 0 1 1 6 3 3 31 3 12 6 54 1 1 14 8 31 0 0 0 | 0 62 62 14 1 63 114 0 32 71 5 5 5 2 108 96 6 52 104 0 | 9 0 0 0 3 0 0 0 1 1 1 0 0 0 1 1 1 1 0 0 0 1 1 1 1 1 0 | 1 0 0 1 0 0 0 0 0 0 0 0 0 0 0 0 0 | 358 249 177 000 370 352 000 280 358 292 000 270 306 299 322 000 333 |
| nes, C. Trios, J. nkenhorn, T. ton, B. e., J. estino, G. Joimbe, D. F., N. haldson, J. fley, T. fley, T. don, N. G. G. ers, R. haldson, J. ers, R. haldson, J. don, N. G. don, N. G. don, N. G. don, N. don, N | .000 .000 .306 .189 .136 .000 .294 .247 .000 .232 .256 .240 .000 .199 .211 .251 .223 .000 .333 .333 .500 | 61 76 23 5 85 135 5 36 68 73 2 85 121 5 9 9 14 4 | 235 164 59 1 296 457 0 99 207 200 3 267 426 215 260 0 3 | 1 50 14 7 0 44 73 1 0 17 29 19 0 28 61 23 29 0 | 72 31 8 0 887 13 0 23 53 53 90 54 58 0 | 23 0 6 1 3 0 0 0 13 1 26 0 0 0 0 0 15 0 9 1 0 0 10 0 11 0 12 1 14 1 17 1 18 0 0 0 0 0 0 0 0 0 0 0 18 8 0 0 0 15 0 16 0 17 0 18 0 | 19 3 2 0 19 26 0 5 13 4 4 19 8 7 7 | 0 32 13 3 0 50 72 0 10 34 23 0 35 54 34 28 0 | 0 0 0 0 0 0 0 0 0 0 0 0 0 0 0 0 0 0 0 | 6 13 3 10 0 3 0 0 0 5 35 4 74 0 0 0 1 6 3 3 12 0 0 0 4 22 6 54 1 14 8 31 0 0 0 0 0 | 0 62 14 1 1 63 31 71 55 2 2 108 96 104 | 9 1 0 0 3 3 0 0 0 1 1 1 1 10 0 0 0 1 1 1 1 | 1 0 1 0 0 0 0 0 0 0 0 0 0 0 0 0 0 0 0 0 | 358 249 177 000 370 352 000 280 358 292 000 270 306 299 322 000 303 358 |
| nes, C. rios, J. rikenborn, T. ton, B. e., J. e., J | 000 000 306 189 136 000 294 247 000 232 256 240 000 199 211 223 251 223 333 500 | 61 76 23 5 85 135 5 36 68 73 2 85 121 5 9 9 14 4 | 235 164 59 1 296 457 0 99 207 200 3 267 426 215 260 0 3 | 1 50 14 7 0 44 43 1 0 17 29 19 0 28 61 23 29 0 0 | 72 31 8 0 87 13 0 23 53 48 0 0 53 59 90 54 58 | 23 0 6 1 3 0 0 0 0 13 1 26 0 8 0 8 0 15 0 9 1 0 0 0 10 1 11 1 12 0 0 0 0 0 0 0 0 0 0 0 0 0 0 0 | 19 3 2 0 19 26 0 5 13 4 0 14 19 19 0 0 14 19 0 0 0 0 0 0 0 0 0 0 0 0 0 0 0 0 0 0 | 0 32 33 3 0 50 72 0 10 34 23 0 35 54 34 28 0 0 | 0 0 0 0 0 0 0 0 0 0 0 0 0 0 0 0 0 0 0 | 6 13 3 10 0 0 3 0 0 0 5 35 4 74 0 0 1 6 3 3 3 12 0 0 0 4 22 6 54 1 1 14 8 31 0 1 0 0 0 1 0 0 0 0 0 0 0 0 0 0 0 0 0 0 | 0 62 62 14 163 114 0 32 71 55 55 108 96 52 104 0 | 9 1 0 0 3 3 0 0 0 1 1 10 0 0 0 1 1 1 1 0 0 0 0 | 1 0 0 1 0 0 0 0 0 0 0 0 0 0 0 0 0 0 0 0 | 358 249 177 000 370 370 350 000 280 358 299 000 270 306 290 302 000 333 352 000 300 000 |
| rnes, G. rrios, J. nokenharn, T. rton, B. ve, J. sestina, G. uloumbe, D. J., N. Haldson, J. fley, T. fley, T. flock, K. vers, M. don, N. G. G. fers, R. lolef, M. lolef, A. mach, T. J. ded, K. et al. edd, K. et, B. edd, M. ano, J. | .000 .000 .000 .306 .189 .136 .000 .247 .000 .247 .000 .256 .256 .294 .240 .000 .199 .211 .251 .223 .000 .000 .000 .000 .000 .000 .000 | 61 76 23 5 85 135 5 36 68 73 2 85 121 59 79 4 4 1 | 235 164 59 1 296 457 0 99 207 200 3 267 426 215 260 0 3 3 | 1 50 50 14 77 0 0 17 7 17 19 19 19 19 19 19 19 19 19 19 19 19 19 | 72 31 8 0 87 13 0 223 553 48 0 0 553 90 554 0 1 | 23 0 6 1 3 0 0 0 0 0 13 1 26 0 0 0 0 0 15 0 15 0 0 0 10 1 11 1 11 1 12 1 0 0 0 0 0 0 0 0 0 0 0 0 0 0 0 | 19 3 2 0 19 26 0 5 13 14 14 19 8 8 7 0 0 | 0 32 32 3 0 0 72 0 10 34 23 0 0 35 54 34 28 0 0 | 0 0 0 0 0 0 0 0 0 0 0 0 0 0 0 0 0 0 0 | 6 13 3 10 0 3 0 0 0 5 35 4 74 0 0 0 1 6 3 3 11 0 0 0 4 22 6 5 6 54 1 14 8 31 0 | 0 62 62 14 14 13 63 114 0 32 71 71 55 55 52 108 96 52 52 104 0 0 | 9 1 0 0 3 3 0 0 1 1 1 10 0 0 0 10 1 1 1 0 0 0 0 | 1 0 0 2 0 0 0 0 2 0 0 0 0 2 0 0 0 0 2 1 7 0 0 0 1 7 0 | 358 249 177 |
| rines, C. rins, J. inkenhorn, T. rton, B. estino, G. estino, G. ulombe, D. z, N. analdson, J. rfey, T. ricick, K. ver, M. don, N. G. ers, R. eler, N. lolor, A. eler, N. eler, M. anach, T T. eda, K. er, B. eda, M. anaco, J. smyder, R. | .000 .000 .000 .306 .136 .000 .294 .247 .000 .232 .256 .240 .000 .000 .232 .245 .240 .000 .000 .000 .000 .000 .000 .000 | 61 76 23 5 85 135 5 5 5 68 73 2 85 121 1 1 4 1 2 5 5 5 5 5 5 6 6 8 7 7 8 6 6 8 7 7 8 6 8 7 8 8 8 8 8 8 8 8 8 8 8 8 8 | 235 164 59 1 296 457 0 99 207 200 3 267 426 215 260 3 2 3 3 2 3 3 5 8 8 139 | 1 50 14 7 0 0 444 44 44 44 17 0 0 17 17 19 19 0 0 28 61 23 29 0 0 0 0 0 0 0 1 1 21 1 21 | 72 31 8 0 87 13 0 223 53 48 90 553 90 1 1 1 0 0 23 53 | 23 0 6 1 3 0 0 0 0 0 13 1 26 0 0 0 8 0 15 0 10 1 10 1 11 1 12 0 0 0 0 0 0 0 0 0 0 0 0 0 0 0 | 19 3 2 0 19 26 0 5 13 4 14 19 8 8 7 7 0 0 0 0 0 5 3 19 0 0 0 0 0 0 0 0 0 0 0 0 0 0 0 0 0 0 | 0 32 33 3 0 72 0 10 34 23 35 54 34 28 0 0 0 | 0 0 0 0 0 0 0 0 0 0 0 0 0 0 0 0 0 0 0 | 6 13 3 10 0 3 0 0 0 5 35 4 74 0 0 0 1 6 3 3 11 2 0 0 0 4 22 6 54 1 1 14 8 31 0 | 0 62 62 14 1 1 63 114 0 0 32 71 55 2 2 108 96 52 104 0 0 1 1 0 0 | 9 1 0 0 0 0 3 3 0 0 0 1 1 1 1 0 0 0 0 0 0 | 1 0 0 0 0 0 0 0 0 0 0 0 0 0 0 0 0 0 0 0 | 358 249 177 000 370 352 000 280 292 000 270 306 299 200 306 299 322 000 333 500 000 332 352 |
| nes, C rios, J nkenhorn, T rton, B ex, J sestino, G loimbe, D z, N laldson, J fey, I fey, I fey, I fey, I loick, K ver, M don, N G G ers, R loler, M lloff, A nanch, T J eda, M since, J sinder, R dea, M | 000 000 306 189 139 136 000 204 247 247 000 232 240 000 199 199 199 223 333 333 333 333 333 | 61 76 23 5 85 135 5 36 68 73 2 85 121 121 4 4 1 2 152 5 5 4 | 235 164 59 1 296 457 0 99 207 200 3 267 426 215 260 0 3 2 3 5 3 5 6 | 1 50 14 7 7 0 0 444 73 1 1 7 29 19 0 28 61 23 29 0 0 2 2 0 0 0 97 1 21 1 | 72 31 8 0 87 13 0 223 553 48 0 553 90 54 58 0 1 1 | 23 0 6 1 3 0 0 0 0 0 13 1 26 0 0 0 8 0 9 1 15 0 0 0 9 1 10 1 11 1 12 1 4 11 1 12 1 0 0 0 0 0 0 0 0 0 0 0 0 0 0 0 | 19 3 2 0 19 26 0 5 13 4 0 0 14 19 8 7 7 0 0 0 0 0 0 0 0 0 0 0 0 0 0 0 0 0 | 0 32 33 3 0 0 72 0 10 10 10 10 10 10 10 10 10 10 10 10 1 | 0 0 0 0 0 0 0 0 0 0 0 0 0 0 0 0 0 0 0 | 6 13 3 10 0 3 3 0 0 0 5 35 4 74 0 0 0 1 1 6 3 3 11 3 12 6 54 1 1 14 8 31 0 0 0 0 0 0 0 0 0 0 0 0 0 0 0 0 0 0 0 | 0 62 62 14 13 63 114 0 32 71 71 55 55 52 108 96 0 0 0 0 | 9 1 0 0 0 3 0 0 1 1 1 1 0 0 0 0 0 0 0 1 1 1 1 | 1 0 0 2 0 2 0 0 0 0 2 0 0 0 0 22 0 0 0 0 2 1 4 1 7 0 0 2 1 3 0 0 2 1 3 0 0 0 0 2 0 0 0 0 0 2 0 | 358 249 177 000 370 352 000 280 358 292 000 306 299 306 299 300 333 500 000 323 323 323 323 |
| rines, C. rins, J. nkenhorn, T. tton, B. estino, G. olimbee, D. zz, N. zz, N. zz, N. zz, N. don, N. G. eters, R. oliert, M. oliert, A. nach, T. zz, G. smyler, R. dde, J. smyler, R. dde, J. de, G. de, | 000 000 306 139 139 136 000 139 136 000 294 247 000 232 246 240 000 255 256 240 000 333 333 530 000 269 245 333 | 61 76 23 5 85 135 5 36 68 73 2 85 121 121 59 79 1 4 1 1 2 15 5 5 5 5 6 8 6 8 7 7 8 5 1 1 1 1 1 1 1 1 1 1 1 1 1 | 235 164 59 1 296 457 0 99 207 200 3 267 426 215 260 0 3 2 3 3 588 139 6 189 | 1 50 14 7 7 0 0 444 73 1 1 7 29 19 0 28 61 23 29 0 0 2 2 0 0 0 97 1 21 1 | 72 31 8 0 87 13 0 223 553 48 0 553 90 54 58 0 1 1 | 23 0 6 1 3 0 0 0 0 0 13 1 26 0 8 0 8 0 15 0 10 1 21 4 411 1 12 0 0 0 0 0 0 0 0 0 0 0 0 0 0 0 | 19 3 2 0 19 26 0 0 5 13 4 0 14 19 8 8 7 0 0 0 0 0 5 0 0 0 0 0 0 0 0 0 0 0 0 0 | 0 32 13 3 0 50 72 0 0 10 34 23 0 0 55 54 34 28 0 0 0 0 0 0 0 0 0 0 0 0 0 0 0 0 0 0 | 0 0 0 0 0 0 0 0 0 0 0 0 0 0 0 0 0 0 0 | 6 13 3 10 0 3 3 0 0 0 5 35 5 35 4 74 0 0 0 1 1 6 3 3 11 1 6 6 54 1 1 44 8 31 0 0 0 0 0 0 0 0 0 0 0 1 1 6 1 1 1 1 1 1 1 1 1 1 1 1 1 1 1 1 1 | 0 62 62 14 1 63 114 0 32 32 32 77 108 96 96 96 96 97 104 0 1 1 1 1 1 1 1 1 1 1 1 1 1 1 1 1 1 | 9 1 0 0 0 0 0 0 1 1 1 10 0 0 0 0 0 0 0 0 | 1 0 0 2 0 0 2 0 0 0 0 0 0 0 0 2 1 4 1 7 0 0 0 1 0 0 2 2 1 4 1 7 0 0 0 1 0 0 2 2 1 4 1 5 0 0 0 0 0 0 0 0 0 0 0 0 0 0 0 0 0 0 0 | 358 249 177 .000 370 352 .000 280 280 290 270 306 299 322 000 270 306 299 322 000 333 333 500 000 333 323 333 323 323 323 323 323 3 |
| nnes, C. rios, J. nikenhom, T. rios, J. nikenhom, T. rios, B. estino, G. Julombe, D. J., N. J. | 000 000 306 188 1195 1096 000 000 000 000 000 000 294 247 000 225 240 000 000 199 121 251 223 000 000 000 000 000 000 000 000 000 | 61 76 23 5 85 135 5 36 68 73 2 85 121 159 79 1 4 4 1 5 5 5 5 6 8 7 3 6 8 6 8 7 3 6 6 8 7 3 6 6 8 5 5 5 5 5 6 8 7 7 8 7 8 7 8 7 8 8 8 8 8 8 8 8 8 8 8 8 8 | 235 164 59 1 296 457 0 99 207 200 3 247 260 215 260 0 0 3 25 25 260 3 3 27 28 28 28 28 28 28 28 28 28 28 28 28 28 | 1 50 14 7 7 0 444 7 3 1 1 7 2 9 1 9 1 9 0 2 8 6 1 2 2 3 2 9 0 0 0 0 0 0 0 0 0 0 0 0 1 1 1 2 5 5 8 8 | 72 31 8 0 87 13 0 223 448 0 553 448 0 0 1 1 1 0 5 3 4 1 1 0 0 5 3 3 3 4 4 8 7 1 1 1 1 1 1 1 1 1 1 1 1 1 1 1 1 1 1 | 23 0 0 0 0 0 0 0 0 0 0 0 0 0 0 0 0 0 0 0 | 19 3 2 0 19 26 0 5 13 14 14 19 8 8 7 0 0 0 0 14 19 0 0 0 0 0 0 0 0 0 0 0 0 0 0 0 0 0 0 | 0 32 13 3 0 50 72 0 10 34 23 0 35 54 34 28 0 0 0 0 | 0 0 0 0 0 0 0 0 0 0 0 0 0 0 0 0 0 0 0 | 6 13 3 10 0 3 3 10 0 0 0 0 0 0 0 0 0 0 0 | 0 62 62 14 1 163 113 103 32 77 71 55 2 2 108 96 55 52 104 0 0 1 118 4 0 0 0 0 0 119 119 119 119 119 119 119 1 | 9 1 0 0 0 3 3 0 0 0 1 1 1 1 0 0 0 0 0 0 0 | 1 0 0 2 0 0 0 0 0 0 0 0 0 0 0 0 0 0 0 0 | 358 249 177 000 370 352 000 280 280 292 292 200 270 306 299 322 299 322 333 333 500 000 323 325 333 323 |
| ness, C. rios, J. nkenhorn, T. don, B. ed, J. ed, J | 000 000 306 188 1189 1196 000 000 294 247 247 247 240 000 199 191 251 263 000 000 000 293 293 293 293 293 293 293 293 293 293 | 61 76 23 5 85 135 36 68 73 2 85 121 59 1 4 1 1 2 152 5 5 5 6 8 8 8 8 135 135 135 135 135 135 135 135 | 235 164 59 1 1 207 207 200 3 27 426 215 260 3 2 3 2 3 2 3 4 4 5 6 6 7 8 9 9 9 9 9 9 9 9 9 9 9 9 9 | 1 1 1 1 1 1 1 1 1 1 1 1 1 1 1 1 1 1 1 | 72 31 8 0 87 13 0 0 223 53 48 0 553 90 1 1 0 0 553 90 1 1 1 0 0 0 0 0 0 0 0 0 0 0 0 0 0 0 | 23 | 19 3 2 0 19 26 0 5 5 13 14 0 14 19 19 8 7 7 0 0 0 0 19 19 19 0 0 0 0 0 0 0 0 0 0 0 | 0 32 13 3 0 0 50 72 0 10 34 23 30 35 54 28 0 0 0 0 10 10 35 50 72 0 10 10 10 10 10 10 10 10 10 10 10 10 1 | 0 0 0 0 0 0 0 0 0 0 0 0 0 0 0 0 0 0 0 | 6 3 3 3 10 0 0 3 3 10 0 0 0 0 0 0 0 0 0 0 | 0 62 62 14 1 163 114 10 3 3 2 108 96 55 52 104 0 0 1 1 148 0 0 7 1 189 199 199 199 199 199 199 199 199 1 | 9 1 0 0 0 3 3 0 0 0 1 1 1 1 0 0 0 0 0 0 0 | 1 0 0 1 0 0 0 0 0 0 0 0 0 0 0 0 0 0 0 0 | 358 249 177 .000 370 352 .000 280 280 290 270 306 299 322 000 270 306 299 322 000 333 333 500 000 333 323 333 323 323 323 323 323 3 |
| nes, C. ios, J. kenhorn, T. toe, B. e, J. | 000 000 306 316 307 318 318 308 319 318 329 321 321 321 321 321 321 321 321 320 300 | 61 76 23 5 88 135 5 5 5 5 5 68 68 73 2 2 121 5 79 1 4 1 1 2 1 5 5 5 5 6 8 8 7 3 2 2 1 3 4 4 4 4 4 4 4 4 5 5 5 5 5 5 5 5 6 6 8 8 5 5 5 5 5 5 5 5 5 5 5 5 5 | 235 164 59 1 1 296 457 0 9 9 207 200 3 267 426 215 260 0 3 2 3 2 6 3 2 8 8 8 8 8 8 8 8 8 8 8 8 8 8 8 8 8 8 | 1 1 1 1 1 1 1 1 1 1 1 1 1 1 1 1 1 1 1 | 72 31 8 0 87 13 0 23 553 48 0 553 90 1 1 1 0 23 553 48 0 553 90 1 1 1 0 0 1 1 0 0 1 0 0 0 1 0 0 0 0 | 23 0 6 1 3 0 0 0 0 0 13 1 26 0 0 0 0 0 15 0 9 1 0 0 0 10 1 11 1 12 2 0 0 0 0 0 0 0 0 0 0 0 0 0 0 0 | 19 3 2 0 19 26 0 5 13 4 0 0 14 14 19 8 8 7 0 0 0 0 0 0 0 0 0 0 0 0 0 0 0 0 0 | 0 32 13 3 0 0 50 72 0 0 34 23 35 54 34 28 0 0 0 0 0 0 0 0 1 0 0 0 0 0 0 0 0 0 0 | 0 0 0 0 0 0 0 0 0 0 0 0 0 0 0 0 0 0 0 | 6 13 3 10 0 3 3 0 0 3 5 35 4 74 4 74 0 0 0 0 1 1 6 6 3 3 31 3 12 0 0 0 0 4 22 6 54 1 14 8 31 0 0 0 0 0 0 0 0 0 1 1 6 1 7 0 | 0 62 62 14 163 1114 0 32 771 55 55 2 108 96 52 104 0 0 1 1 1 1 1 1 1 1 1 1 1 1 1 1 1 1 | 9 0 0 0 1 1 1 0 0 0 0 0 0 0 0 0 0 0 0 0 | 1 0 0 2 0 0 2 0 0 0 0 2 0 0 0 0 2 1 4 1 7 0 0 0 0 0 0 0 0 0 0 0 0 0 0 0 0 0 0 0 | 358 249 177 000 370 352 000 280 358 292 000 270 306 299 302 000 306 299 322 000 333 352 000 300 300 300 300 300 300 300 300 30 |

| | | | | | 2 | 202 | i I | ΓW | NS | STA | TIS | TIC: | S | | | | | |
|-------------------------------|--|----------|-------|----------|------------|----------|------------|-----|--------|-----------|--|----------------------|-------|-----------|----------|----------|--------------|--------|
| Pitching: (14th in A. | .L.) | | | | | | | | | | | | | | | | | |
| PITCHER | W | L | ERA | G | GS | CG | SH | SV | IP | H | | | | R HB | BB | SO | WP B | K AVG |
| lbers, A | 1 | 2 | 7.58 | 5 | 3 | 0 | 0 | 0 | 19.0 | 24 | - 10 | | 6 9 |) 1 | 9 | 12 | 0 | 1 .304 |
| cala. J | 3 | 6 | 3.92 | 59 | 0 | 0 | 0 | 1 | 59.2 | 45 | | 9 26 | 10 | | 13 | 61 | 1 | 1 .214 |
| tudillo. W | 0 | | 2.25 | Δ. | Ó | 0 | 0 | 0 | 4.0 | | | | 1 | 0 | 2 | 0 | 0 | 0 .071 |
| irnes, C | Ö | 3 | 5.92 | 9 | 8 | | | 0 | 38.0 | 46 | 2 | 25 | | 1 4 | 16 | 20 | ō | 0 .303 |
| rraclough, K | | <u>n</u> | 5.54 | 10 | ŏ. | | | 0 | 13.0 | 12 | | | | | 8 | 18 | | 0 .245 |
| | | ~ | 3.48 | 10 20 | 20 | | | | 121.2 | 95 | | 3 47 | | 12 1 8 | 32 | 126 | | 0 .213 |
| rríos, J | | | 12.54 | 5 | 40 | | | | 9.1 | | | 13 | | | | | | |
| ırrows, B | <u>Ų</u> | | | | <u>‡</u> . | | 0 | 0 | | 14 | | | | 0 | 8 | 5 | | |
| lomé, A | 4 | 4 | 4.15 | 67 | 0 | 0 | 0 | 17 | 65.0 | 68 | | 30 |)8 | | 23 | 58 | | 0 .264 |
| ulombe, D | 3 | 2 | 3.67 | 29 | 1 | 0 | 0 | 0 | 34.1 | 35 | 1 | 1 14 | | 0 | 7 | 33 | 0 | 0 .267 |
| bnak, R | 1 | 7 | 7.64 | 14 | 6 | 0 | . 0 | 1 | 50.2 | 66 | 4 | 1 43 5 22 | 3 11 | 11 | 12 | 27 | 2 | 0 .310 |
| ffey, T | 3 | 3 | 3.18 | 64 | 0 | 0 | 0 | 3 | 62.1 | 48 | 2 | 22 | 2 4 | 1 2 | 28 | 61 | 5 | 0 .216 |
| rrell, L | î | î | 4.74 | 20 | 1 | 0 | 0 | 0 | 24.2 | 28 | 13 | 13 | 3 4 | 1 0 | 13 | 25 | 0 | 0 .280 |
| nt, J | ······i | 5 | 5.61 | 20 14 | | | | 0 | 33.2 | 28 | 2 | 1 21 | | i | 13 15 | 36 | | 0 .242 |
| rcía, E | ñ | | 10.45 | | ····· | | | 0 | 10.1 | | ······································ | 3 13 1 21 2 12 | | i | | 8 | | 0 .225 |
| ırza Jr., R | ····· | | 3.26 | 6 18 | ŏ | | | | 19.1 | 13 | | | | ;·····- | | 15 | | 0 .186 |
| 124.71., N. 18ut. I | | | 2.70 | 10 | ö | | | | 6.2 | 13 | | ;·····; | | ····‡ | | 4 | | |
| | | 0 | | | | <u>v</u> | | | | ! | | | | įi | | | | |
| pp, J | 5 | <u>6</u> | 6.77 | 19 | 19 | | | 0 | 98.1 | 125 | 7 | 5 74 2 58 | 21 | | 31 | | | 0 .306 |
| , G | 4 | 5 | 6.37 | 18 | 14 | 0 | . 0 | 0 | 82.0 | 82 | 6 | 2 58 | 3 23 | 5 5 | 29 | 65 | 6 | 0 .256 |
| w, D | 0 | 0 | 4.20 | 9 | 0 | 0 | 0 | 0 | 15.0 | 16 | | 7 | 1 2 | 2 0 | 8 | 14 | 1 | 0 .276 |
| eda, K | 6 | 5 | 4.66 | 21 | 21 | 0 | 0 | 0 | 106.1 | 106 | 6 | 55 | 16 | 7 | 32 | 113 | 3 | 0 .258 |
| naya, J | 2 | î | 2.48 | 29 | | 0 | 0 | 0 | 40.0 | 27 | 12 | 1 | | 1 2 | 20 | 43 | 3 | 0 .189 |
| ran, J | | | 7.88 | 29 5 | 0 | | | 0 | 8.0 | | | , | , | 0 0 | 7 | 10 96 | | 0 .290 |
| er, B | | | 4.19 | 20 | 20 | | | 0 | 92.1 | | A | 43 | 2 20 | i | 19 | | | 0 .258 |
| eda, M | | g | 3.62 | 20 22 | 21 | | | | 109.1 | 92 114 | 4 | ······; | 20 | ;···· | 21 | 88 | | 0 .265 |
| | | º | | 45 | | | | | 44.0 | 37 | 2 | 3 24 | | | 21 | | | |
| bles, H | | 4 | 4.91 | | 0 | 0 | 0 | .10 | | | | S | | | 24 | 43 | | 0 .231 |
| gers, T | 22 | 4 | 3.35 | 40 | 0 | 0 | 0 | 9 | 40.1 | 38 | 1 | 15 | 4 | 1 0 | 8 | 59 | | 0 .247 |
| an, J | 2 | 1 | 4.05 | 5 | 5 | 0 | 0 | 0 | 26.2 | 16 | 12 | 2 12 | 2 4 | 1 0 | 5 | 30 | 1 | 0 .168 |
| oemaker, M | 3 | 8 | 8.06 | 16 | 11 | 0 | 0 | 0 | 60.1 | 73 | | 54 | 1 15 | 5 3 | 27 | 40 | 1 | 0 .297 |
| ieltzer, D | 0 | 0 | 0.00 | 1 | 0 | 0 | 0 | 0 | 4.2 | 1 | | |) (|) 2 | 1 | 3 | 0 | 0 .077 |
| shak, C | Ö | Ö | | 15 | Ö | 0 | 0 | 0 | 15.2 | 16 | 1 | 12 | , | ·····ī | 10 | 26 | | 0 .258 |
| elbar, C | ······································ | | 3.23 | 15 59 | ·····ō | | | 0 | 64.0 | 55 | 1 2 1 | 23 | 3 | 3 | 10 20 | 77 | | 0 .232 |
| orpe, L | ····· | 2 | 4.70 | 5 | 4 | | | 0 | 15.1 | 14 | | | | ö | | | | 0 .237 |
| orpe, c ncent. N | ····· | | 0.71 | | | | | | 12.2 | | | | | ······ | | 9 | | 1 .146 |
| icent, N iddell. B | | 0 | 11.25 | | | | | | 4.0 | 6 | | ·····; | | ; | 3 | | | |
| | | | | 4 | | U | | | | | | | | | | 1 | | 0 .455 |
| NNESOTA | 73 | 89 | 4.83 | 162 | 162 | 1 | 9 | 42 | 1419.1 | 1392 | 834 | 762 | 2 239 | 62 | 484 | 1317 | 48 | 3 .255 |
| atting: (6th in A.L.) | \ | | | | 2 | 02 | 2 ' | TW | INS | ST | ATIS | TIC | S | | | | | |
| ITTING: (6TN IN A.L.) Ayer | | AVG | G | AB | R | | н | 2B | 3B | HR | RBI | SH SI | - не | B BB | SO | SB | CS | E OBP |
| raez. L | | 316 | 144 | 547 | 88 | - 1 | 73 | 31 | 1 | 8 | 49 | 0 3 | | | 43 | 4 | | 2 .375 |
| ckham, T | | 080 | | 25 | 00 | | 2 | 31 | ·····- | | | | | | 9 | | | |
| rton D | | 10U | 12 | 20 | | | <u>.</u> £ | | 0 | | <u>.</u> | .00 | | , | | | ^y | 0 .080 |

| LAYER | AVG | G | AB | R | H 2B | 3B | HR | RBI | SH | SF H | В ВВ | SO | SB C | s = | OBP |
|------------------------|--------------|-----------|-------------------|-------------|----------------|-----|-----|-----------|----------|-----------|---------------|------------|-------|-------------|------|
| rraez, L | .316 | 144 | 547 | 88 17 | | 1 | 8 | 49 | 0 | | 3 50 | 43 | Δ | 4 2 | |
| eckham. T | .080 | 12 | 25 | 1 | 2 0 | | | <u>.</u> | ŏ | ŏ | 0 0 | 9 | 0 | | .080 |
| uxton, B | .224 | 92 | 340 | 61 | 6 13 | | 28 | 51 | ŏ | <u>ĭ</u> | 7 34 | 116 | ğ | ō | .306 |
| ave. J | .213 | 54 | 164 | 17 | 35 7 | 3 | 5 | 20 | <u>ö</u> | 2 | 0 11 | 49 | 2 | 0 1 | .260 |
| elestino, G | | 122 | 311 | | 4 12 | 1 | 2 | 24 | 2 | 0 | 2 32 | 77 | 4 | 1 4 | 313 |
| ontreras. M | .238 .121 | 28 | 58 | 9 | 7 1 | ô | 3 | 6 | <u>ō</u> | <u>î</u> | ī ī | 21 | ····i | ōi | .313 |
| orrea, C | .291 | 136 | 522 | | 2 24 | 1 | 22 | 64 | 0 | 4 | 3 61 | 121 | 0 | 1 8 | .366 |
| arlick, K | .233 | 66 | 150 | 23 | 35 3 | 0 | 9 | 18 | 0 | 1 | 3 8 | 48 | 0 | 0 1 | .284 |
| odoy, J | .000 | 2 | 3 | 2 | 0 0 | 0 | 0 | 0 | 0 | 0 | 0 2 | 2 | 0 | Ö Ö | .400 |
| ordon, N | .272 | 138 | 405 | 45 1 | 0 28 | 4 | 9 | 50 | 3 | 6 1 | 0 19 | 105 | 6 | 4 9 | .316 |
| amilton. B | .000 | 17 | 7 | 4 | 0 0 | 0 | 0 | 0 | 0 | 0 | 0 1 | 4 | 3 | 1 0 | .125 |
| amilton, C ffers, R | .056 | 22 | 18 | 5 | 1 0 | 0 | 1 | 1 | 1 | 0 | 0 4 | 14 | 0 | 0 0 | .227 |
| | .208 | 67 | 212 | | 14 10 | 1 | 7 | 27 | 1 | 0 | 0 23 | 62 | 0 | 0 3 | .285 |
| epler, M | .227 | 115 | 388 | | 38 18 | 1 | 9 | 43 | 0 | 4 | 5 49 | 66 | 3 | 2 2 | .318 |
| irilloff, A | .250 | 45 | 144 | 14 | 36 7 | 0 | 3 | 21 | 0 | 2 | 4 5 | 36 | 0 | 0 1 | .290 |
| arnach, T | .231 | 51 | 160 | 22 | 37 13 | 0 | 5 | 18 | 0 | 2 | 0 18 | 57 | 0 | 0 0 | .306 |
| eon, S | .169 | 34 | 71 | 6 | 12 3 | 0 | 0 | 4 | 2 | 0 | 0 13 | 27 | 0 | 0 2 | .298 |
| ewis, R | .300 | 12 | 40 | 5 | 2 4 | 0 | 2 | 5 | 0 | 0 | 0 1 | 5 | 0 | 0 2 | .317 |
| iranda, J | .268 | 125 | 444 | 45 1 | 19 25 | 0 | 15 | 66 | 0 | 1 1 | 0 28 | 91 | 1 | 1 6 | |
| alacios, J | .143 | 30 | 70 | | 0 0 | . 0 | 2 | 6 | 1 | 2 | 0 4 | 27 95 | 0 | 0 E | .184 |
| olanco, J | | 104 | 375 | 54 8 | 38 16 | 0 | 16 | 56 | 0 | 4 | 2 64 | | 3 | 38 | |
| anchez, G | .205 | 128 | 419 | 42 | 36 24 | 0 | 16 | 61 | 0 | 5 | 7 40 | 136 | 2 | 04 | .282 |
| anó, M | .083 | 20 | 60 | 1 | 5 0 | . 0 | 1 | 3 | 0 | 1 | 1 9 | 25 | 1 | 0 2 | .211 |
| rshela, G | .285 | 144 | 501 | 61 14 | | 3 | 13 | 64 | 0 | 7 | 2 41 | 96 | 1 | Q6 | .338 |
| allner, M INNESOTA | .228 | 18 162 | 57 5476 | 4 696 13 | 13 3 16 269 | 18 | 178 | 10 668 | 10 | 0 46 6 | 2 6 32 518 | 25 1353 | 38 1 | 0 2 7 83 | .323 |

| МС | ST YEARS PLAY | ED AT A POSITION |
|---------------------------------|---------------|--|
| C 1B 2B SS 3B OF | Joe Mauer | 2004-13 (10) 1982-94 (13) 1967-69, '71-75 (8) 1985-92 (8) 1982-90 (9) 1984-95 (12) 1998-2007, '15 (11) |
| OF | Tony Oliva | |

| 2022 TWINS STATISTICS | | | | | | | | | | | | | | | | | |
|--------------------------|------|---------|----------|---------|----|------|------------------|----------------|--------------------|---------------------|---------|---------|----------|----------|------|------------------|--------|
| Pitching: (10th in A.L.) | | | | | | | | | | | | | | | | | |
| PITCHER V | V | L ERA | G | GS | CG | SH S | V IP | | H R | ER | HR | HB | BB | SO | WP I | SK AVE | |
| Alcala, J (| 0 (| 000 | 2 | 0 | 0 | 0 | 0 2.1 | | 2 0 | 0 | 0 | 0 | 2 | 2 | 0 | 0 .250 | |
| Archer, C | 2 8 | 8 4.56 | 25 | 25 | 0 | 0 | 0 102.2 | | 7 56 | 52 | 12 | 3 | 48 | 84 | 3 | 0 .228 | 3 |
| Bundy, D 8 | B 8 | 8 4.89 | 29 | 29 0 | 0 | 0 | 0 140.0 | 15 | 1 79 | 76 | 24 | 3 | 28 11 | 94 | 3 | 0 .271 | [|
| Cano, Y | 1 (| 0 9.22 | 29 10 | 0 | 0 | 0 | 0 13.2 | | 1 79 7 14 | 76 14 | 24 3 | 1 | 11 | 14 | 2 | 0 .304 | |
| Cotton, J | 2 : | | 25 | 0 | 0 | 0 | 0 35.0 | 2 | 3 13 | - 11 | 7 | 2 | 16 | 31 | 2 | 0 .185 | |
| Coulombe, D (| 0 (| 0 1.46 | 10 2 | 0 | 0 | 0 | 0 12.1 | | 7 3 | 2 | 0 | 0 | 9 | 9 | 1 | 0 .163 | } |
| Davis, A (| 0 (| 0 16.2 | 2 | 0 | 0 | 0 | 0 1.2 2 44.0 | | 1 3 | 3 | 0 | 0 | 4 | 3 | 0 | 0 .167 | |
| Duffey, T | 2 4 | 4 4.91 | 40 | 0 | 0 | 0 | 2 44.0 | 4 | 5 24 | 24 | 8 | 1 | 15 16 | 39 | 2 | 0 .268 | 3 |
| Duran, J | 2 4 | | 57 | 0 | 0 | 0 | 8 67.2 | 50 30 | 0 15 | 14 10 | 6 | 4 | 16 | 89 | 6 | 0 .207 | 1 |
| Fulmer, M | 2 | 2 3.70 | 26 | 0 | 0 | 0 | 1 24.1 | | | | 3 | 2 | 8 | 22 | 2 | 0 .313 | |
| González, C (| 0 (| 0 7.71 | 2 | 2 | 0 | 0 | 0 7.0 | 1: | | 6 9 | 2 | 0 | 0 | 4 | 0 | 0 .387 | 1 |
| Gordon, N (| 0 (| 0 22.09 | 4 | 0 | 0 | 0 | 0 3.2 | | 0 9 | 9 | 2 | 0 | 4 | 0 | 0 | 0 .476 | |
| Gray, S | В : | 5 3.08 | 24 | 24 | 0 | 0 | 0 119.2 | 9 | 9 44 | 41 | 11 | 6 | 36 | 117 | 3 | 0 .224 | |
| Hamilton, I | 0 (| 0 6.75 | 1 | 0 | 0 | 0 | 0 2.2 0 11.2 | | 3 2 | 2 | 1 | 0 | 1 | 0 | 0 | 0 .300 | |
| Henriquez, R (| 0 | 1 2.31 | 3 | 0 | 0 | 0 | 0 11.2 | | | | 1 | 2 | 3 | 9 | 0 | 0 .178 | } |
| Jax, G | 7 | 4 3.36 | 65 | 0 | 0 | 0 | 1 72.1 | . 51 | 6 29 | 27 11 | 7 | 3 | 20 | 78 | 2 | 0 .212 | 2 |
| López, J (| 0 | 1 4.37 | 65 23 | 0 | 0 | 0 | 1 72.1 4 22.2 | 50 2. 1. | 3 11 3 8 | 11 | 1 | 3 | 20 14 | 78 18 | 3 | 0 .212 0 .271 | [|
| Mahle, T | 1 | 1 4.41 | 4 | 4 | 0 | 0 | 0 16.1 | 1 | 3 8 | 8 | 4 | 0 | 4 | 12 | 0 | 0 .220 |) |
| Megill, T | 4 : | 3 4.80 | 39 | 0 | 0 | 0 | 0 45.0 | 51 | 0 29 | 24 | 4 | 1 | 17 | 49 | 2 | 0 .282 | 2 |
| Minaya, J | 1 (| 0 5.59 | 6 31 | 0 | 0 | 0 | 0 9.2 | | 86 | 6 | 0 | 3 | 5 | 11 | 2 | 0 .216 | 3 |
| Moran, J (| 0 | 1 2.21 | 31 | 0 | 0 | 0 | 1 40.2 | 2 | 5 11 | 10 | 0 | 0 2 | 18 | 54 | 2 | 0 .172 | |
| Ober, B | 2 : | 3 3.21 | 11 | 11 | 0 | 0 | 0 56.0 | 2: 4: | 5 11 8 22 | 20 | 4 | 2 | 11 | 51 | ō | 1 .227 | , |
| Paddack, C | 1 2 | 2 4.03 | 5 | 5 | 0 | 0 | 0 22.1 | . 2 | 5 10 | 10 | 0 | 1 | 2 | 20 | 1 | 0 .284 | |
| Pagán, É | 4 (| | 5 59 | 0 | 0 | 0 | 9 63.0 | 61 | 0 36 1 0 | 31 | 12 0 | 1 | 26 | 84 | 3 | 0 .245 | j |
| Palacios, J (| Ď (| 0.00 | 2 | 0 | 0 | 0 | 0 0.2 | | 1 0 | 0 | 0 | 0 | | 1 | 0 | 0 .333 | 3 |
| Rodríguez, D (| 0 | 1 3.52 | 2 | 0 | 0 | 0 | 0 7.2 0 5.0 | | 7 5 | 3 | 3 | 0 | 4 | 4 | 0 | 0 .250 |) |
| Romero, J (| 0 (| 0 3.60 | 4 | 0 | Ô | 0 | |) | 7 5 9 2 5 60 | 3 2 58 | 0 | 0 10 | 1 | 6 | Ó | 0 .391 | [|
| Ryan, J 13 | 3 8 | 8 3.55 | 27 | 27 | 0 | 0 | 0 147.0 | 11: | 5 60 | 58 | 20 | 10 | 47 | 151 | 2 | 0 .211 | [|
| Sanchez, A (| 0 | 1 4.71 | 8 | 3 | 0 | 0 | 0 28.2 | 3 3 6 | 1 16 | 15 | 2 | 4 | 7 | 25 | 1 | 0 .274 | |
| Sands, C (| 0 : | 3 5.87 | 8 11 | 3 | 0 | 0 | 1 30.2 | 3 | 5 21 7 30 | 20 29 14 7 | 4 | 5 | 13 | 28 | 1 | 0 .276 | |
| Smeltzer, D | 5 2 | 2 3.71 | 15 | 12 | 0 | 0 | 0 70.1 | 6 | 7 30 | 29 | 13 | 1 | 19 | 40 | 2 | 0 .253 | |
| Smith, J | 1 | 1 4.61 | 34 | 0 | 0 | 0 | 0 27.1 | 3 | 3 18 6 7 | 14 | 7 | 1 | 9 | 17 | 0 | 1 .297 | , |
| Stashak, C | 3 (| 0 3.86 | 11 | 0 | Ô | 0 | 0 16.1 | 3; 1(5 | | | 1 | 0 | 0 | 15 | Ó | 0 .250 |) |
| Thielbar, C | 4 : | 3 3.49 | 67 | 0 | 0 | 0 | 1 59.1 | 5 | 1 26 | 23 | 5 | 0 | 18 | 80 | 1 | 2 .226 | ······ |
| Thornburg, T | 0 | 1 2.79 | 5 | 0 | 0 | 0 | 0 9.2 | | 4 4 | 23 | 1 | 1 | 6 | 4 | 0 | 0 .121 | [|
| Varland, L | 1 | 2 3.81 | 5 | 5 | Ô | 0 | 0 26.0 | | 6 11 | 11 | 4 | 1 | 6 | 21 | 1 | 0 .263 | |
| Winder, J | 4 (| 6 4.70 | 5 15 | 11 | 0 | 0 | 0 67.0 | 6 | 9 37 | 35 | 11 | 5 | 18 | 47 | 2 | 0 .264 | ı |
| | 0 | 1 3.60 | 1 | 1 | 0 | 0 | 0 5.0 |) | | 2 | 1 | 0 | 2 | 3 | 1 | 0 .167 | |
| 70 | B 84 | 4 3.98 | 162 | 162 | 0 | 17 2 | 8 1437.0 | 132 | 0 684 | 636 | 184 | 66 | 468 | 1336 | 50 | 4 .242 | 2 |

HOME RUNS HIT INTO THE CENTERFIELD DELTASKY360° SUITE

Since 2016, just eight batters have homered into the suite in centerfield at Target Field - all Twins. Below are those homers, in chronological order.

| | ESTIMATED | | |
|----------------|-----------|------------------------|-----|
| | | DATE | |
| | | April 16, 2016 | |
| Miguel Sanó | 466 ft | May 2, 2017 | MIN |
| Jake Cave | 457 ft | August 19, 2018 | MIN |
| Tyler Austin | 451 ft | August 26, 2018 | MIN |
| Nelson Cruz | 454 ft | September 12, 2019 | MIN |
| Josh Donaldson | 441 ft | September 4, 2020 (G1) | MIN |
| Trevor Larnach | 461 ft | May 26, 2021 | MIN |
| Jorge Polanco | 451 ft | May 7, 2022 | MIN |

DID YOU Know?

...that Harmon Killebrew is the only Twin to lead the American League in home runs. "Killer" led the league in 1962, '63, '64, '67 and '69.





1965 WORLD SERIES

Twins vs. Los Angeles Dodgers

| ODDGERS: | AVG | G | AB | R | Н | 2B | 3B | HR | RBI | BB | SO | SI |
|-----------------------------|-------------|-----------------------|-------------------|---------------------|-------------------|----------|----------|--------------|------------|--------------|----------|-----|
| Crawford, ph | .500 | 2 | 2 | 0 | 1 | 0 | 0 | 0 | 0 | 0 | 1 | |
| efebvre, 2b | .400 | 3 | 2 10 | 2 | 4 | 0 | 0 | 0 | 0 | Ö | 0 | |
| airly, rf | .379 | 7 | 29 30 | 7 | 11 | 3 | 0 | 2 | 6 | 0 | ·····i | |
| Vills, ss | .367 | 7 | 30 | | 11 | 3 | 0 | 2 0 | 3 | <u>ў</u> | 3 | |
|)steen, p | .333 | 3 | 3 | 0 | 1 | 0 | 0 | 0 | 0 | Ō | 0 | |
| arker, 1b | .304 | 7 | 23 | 3 | ······ 7 | 0 | | 1 | 2 | 3 | 3 | |
| ohnson, If | .296 | , | 27 | | 8 | <u>0</u> | | 2 | | i | 3 | |
| Roseboro, c | .286 | | 21 | | 6 | | 0 | 0 | | 1 | 3 | |
| V. Davis, cf | .231 | | 26 | ·····- j | 6 | | 0 | 0 | | 0 | 2 | |
| v. Davis, ci Gilliam, 3b | .214 | ! | 26 28 17 | <u>ə</u> | | | | 0 | <u>V</u> | | ≙ | |
| illialli, ou | .118 | 6 | 20 | | | <u>1</u> | 0 | 0 | | | <u>u</u> | |
| racewski, ph-2b | | | | <u>v</u> | 4 | <u>v</u> | | | <u>V</u> | | | |
| Coufax, p | .111 | 3 | 9 | 0 | <u>†</u> | 0 | 0 | 0 | i | | 5 | |
| rysdale, p-ph | .000 | 3 | 5 | 0 | 0 | 0 | 0 | 0 | 0 | 0 | 4 | |
| Aoon, ph | .000 | 2 | 2 | 0 | 0 | 0 | 0 | 0 | 0 | 0 | 0 | |
| Kennedy, 3b-pr | .000 | 4 | 1 | 0 | 0 | 0 | 0 | 0 | 0 | 0 | 0 | |
| eJohn, ph | .000 | 1 | 1 | 0 | 0 | 0 | 0 | 0 | 0 | 0 | 1 | |
| Ailler, p | | 2 | 0 | 0 | 0 | 0 | 0 | 0 | 0 | 0 | 0 | |
| Perranoski, p | | 2 | 0 | 0 | 0 | 0 | 0 | 0 | 0 | 0 | 0 | |
| leed, p | | 2 | 0 | 0 | 0 | 0 | 0 | 0 | 0 | 0 | 0 | |
| Brewer, p | | <u>ī</u> | 0 | 0 | 0 | 0 | 0 | 0 | 0 | 0 | 0 | |
| otals | .274 | 7 | 234 | 24 | 64 | 10 | 1 | 5 | 21 | 13 | 31 | |
| Pitchers: | W | | RA | | GS CG | SHO | SV | IP | Н | R ER | ВВ | SI |
| Miller | 0 | | .00 | 2 | 0 0 | | 0 | 1.1 | 0 | 0 0 | 0 | 3 |
| Koufax | ····· | | .38 | 2 | 3 2 | | 0 | 24.0 | 13 | 2 1 | 5 | 2 |
| outax Osteen | 4 | | .50 .64 | 3 2 | 2 1 | <u>4</u> | | 24.0 14.0 | 13 | .41 | | 4 |
| | | | .04 | | | <u>1</u> | 0 | 14.0 | 9 12 | · | 5 | |
|)rysdale | <u>İ</u> | | .86 | 2 | 2 1 | 0 | | 11.2 | 12 | 9 5 | 3 | 1 |
| Brewer | 0 | | .50 |] | 0 0 | | 0 | 2.0 | 3 | .] | 0 | |
| Perranoski | 0 | 0 7 | .36 | 2 | 0 0 | | 0 | 3.2 | 3 | 3 3 | 4 | |
| Reed | 0 | | .10 | 2 | 0 0 | 0 | 0 | 3.1 | 2 | 3 3 | 2 | |
| Totals | 4 | 3 2 | .10 | 14 | 7 4 | 3 | 0 | 60.0 | 42 | 20 14 | 19 | 5 |
| WINS: | AVG | G | AB | R | Н | 2B | 3B | HR | RBI | BB | SO | S |
| (illebrew, 3b | .286 | 7 | | | 6 | 0 | 0 | 1 | 2 | 6 | 4 | |
| ersalles, ss | .286 | ·····′ ' 7 | 21 28 11 | 23 | 8 | ······i | | ·····i | | | 7 | |
| /aldespino, lf-ph | .273 | 5 | 11 | | 3 | ······i | | ····· | | 2 0 | ·····′ | |
| Grant, p | .250 | 3 | 8 | | | | 0 | | | 0 | ·····- | |
| | .200 | 5 6 | 20 | | | <u>†</u> | 0 | 0 | | Ö | | |
| lossek, cf-ph | | <u>o</u> | 20 | <u>V</u> | | <u>V</u> | | | <u>ų</u> | | ····· | |
| Quilici, 2b | .200 | <u>/</u> | 20 | <u>Z</u> | 4 | 2 | 0 | 0 | <u>†</u> | 4 | 3 | |
| liva, rf | .192 | 7 | 26 | 2 | 5 | 1 | 0 | 1 | 2 | 1 | 6 | |
| laat, p | .167 | 3 | 6 | 0 | 1 | 0 | 0 | 0 | 2 | 0 | 5 | |
| lall, cf | .143 | 2 | 7 | 0 | 1 | 0 | 0 | 0 | 0 | 1 | 5 | |
| Mincher, 1b | .130 | 7 | 23 | 3 | 3 | 0 | 0 | 1 | 1 | 2 | 7 | |
| Illison, If | .125 | 5 | 16 | 3 | 2 | ·····i | 0 | ·····i | 2 | 2 | 9 | |
| Battey, c | .120 | ······ÿ | 25 | ĭ | 3 | <u>†</u> | ĭ | 0 | | 2 0 | 5 | |
| Rollins, ph | .000 | / 3 | 2 | 0 | 0 | 0 | | 0 | <u>4</u> | <u>v</u> | 0 | |
| | .000 | <u>ə</u> | 4 | | 0 | 0 | | 0 | u | 0 | 0 | |
| immerman, c | | 4 | | U | | | <u>V</u> | | U | 0 | | |
| ascual, p | .000 | <u>†</u> | ····· | <u>v</u> | 0 | 0 | ñ | 0 | ñ | | 0 | |
| lippstein, p | | 2 | | 0 | 0 | 0 | 0 | 0 | | 0 | 0 | |
| lerritt, p | | 2 | 0 | 0 | Q | 0 | 0 | 0 | 0 | Q | 0 | |
| erry, p | | 2 | 0 | 0 | 0 | 0 | 0 | 0 | 0 | 0 | 0 | |
| Vorthington, p | | 2 | 0 | 0 | 0 | 0 | 0 | 0 | 0 | 0 | 0 | |
| loswell, p | | 1 | 0 | 0 | 0 | 0 | 0 | 0 | 0 | 0 | 0 | |
| leis, p | | 1 | 0 | 0 | 0 | 0 | 0 | 0 | 0 | 0 | 0 | |
| otals | .195 | 7 | 215 | 20 | 42 | 7 | 2 | 6 | 19 | 19 | 54 | |
| | W | - | | | GS CG | SHO | SV | - | | R ER | BB | S |
| Pitchers: | 0 | 0 0 | .00 | G 2 | 0 0 | | 0 2V | 1P 4.0 | H 2 | 1 0 | | - 3 |
| Vorthington | | | | | | | | | | | 2 | |
| lippstein | 0 | | .00 | 2 | 0 0 | | 0 | 2.2 | <u>2</u> | 0 0 | 2 | |
| Merritt | 0 | 0 2 | .70 | 2 | 0 0 | 0 | 0 | 3.1 | 2 | .11. | 0 | |
| irant | 2 | 1 2 | .74 | 3 | 3 2 | 0 | 0 | 23.0 | 22 | 8 7 | 2 | 1 |
| loswell | 0 | 0 3 | .38 | 1 | 0 0 | 0 | 0 | 2.2 | 3 | 1 1 | 2 | |
| aat | j | | .77 | 3 | 3 1 | 0 | 0 | 14.1 | 18 | 7 6 | 2 | |
| | | | | | | | | 4.0 | | | ····- | |
| | 0 | 0 4 | 50 | 2 | () (1 | (1 | () | | | | | |
| erry | 0 | | .50 40 | <u>2</u> | 0 0 | | 0 | 5.0 | 5 | .22. | <u>4</u> | |
| erry Pascual Pleis | 0 0 0 | 1 5 | .50 .40 .00 | 2 1 | 0 0 1 0 0 0 | 0 | 0 | 5.0 1.0 | 8 | 3 3 | 1 0 | |

1965 WORLD SERIES CONTINUED

| GAME 1 Wednesday, October 6 at Minnesota | GAME 5 Monday, October 11 at Los Angeles |
|---|---|
| Los Angeles 0 1 0 0 0 0 0 0 1 — 2 10 1 | Minnesota 0 0 0 0 0 0 0 0 0 0 4 1 |
| Minnesota 0 1 6 0 0 1 0 0 x — 8 10 0 | I Los Angeles 2 0 2 1 0 0 2 0 x — 7 14 0 |
| WP — Grant. LP — Drysdale. | WP — Koufax. LP — Kaat. |
| Drysdale, Reed (3), Brewer (5), Perranoski (7) and Roseboro. | Kaat, Boswell (3), Perry (6) and Battey. |
| Grant and Battey. | Koufax and Roseboro. |
| HR — Fairly, Mincher, Versalles. T — 2:29. A — 47,797. | T — 2:34. A — 55,801. |
| GAME 2 Thursday, October 7 at Minnesota | GAME 6 Wednesday, October 13 at Minnesota |
| Los Angeles 0 0 0 0 0 0 1 0 0 — 1 7 3 | Los Angeles 0 0 0 0 0 0 1 0 0 — 1 6 1 |
| Minnesota 0 0 0 0 0 2 1 2 x — 5 9 0 | Minnesota 00020300x — 561 |
| WP — Kaat. LP — Koufax. | WP — Grant. LP — Osteen. |
| Koufax, Perranoski (7), Miller (8) and Roseboro. | Osteen, Reed (6), Miller (8) and Roseboro. |
| Kaat and Battey. | Grant and Battey. |
| T — 2:13. A — 48,700. | HR — Fairly, Allison, Grant. T — 2:16. A — 49,578. |
| GAME 3 Saturday, October 9 at Los Angeles | GAME 7 Thursday, October 14 at Minnesota |
| Minnesota 0 0 0 0 0 0 0 0 0 0 5 0 | Los Angeles 0 0 0 2 0 0 0 0 0 — 2 7 0 |
| Los Angeles 0 0 0 2 1 1 0 0 x — 4 10 1 | . Minnesota 00000000—031 |
| WP — Osteen. LP — Pascual. | WP — Koufax. LP — Kaat. |
| Pascual, Merritt (6), Klippstein (8) and Battey, Zimmerman (7). | Koufax and Roseboro. |
| Osteen and Roseboro. | Kaat, Worthington (4), Klippstein (6), Merritt (7), Perry (9) and Battey. |
| T — 2:06. A — 55,934. | HR — Johnson. T — 2:27. A — 50,596. |
| GAME 4 Sunday, October 10 at Los Angeles | |
| Minnesota 0 0 0 1 0 1 0 0 0 — 2 5 2 | |



WP — Drysdale. LP — Grant.

Drysdale and Roseboro.

1 1 0

Grant, Worthington (6), Pleis (8) and Battey, Zimmerman (7).

HR — Killebrew, Parker, Oliva, Johnson. T — 2:15. A — 55,920.

1 0 3

Los Angeles

1969 AMERICAN LEAGUE CHAMPIONSHIP SERIES

Twins vs. Baltimore Orioles

0 1 x —

| DRIOLES: | AVG | G | AB | R | H | 2B | 3B | HR | RBI | BB | SO | SB |
|-----------------|------|---|----------|-----|-------|-----|----|------|-----|------|----|----|
| 3. Robinson, 3b | .500 | 3 | 14 | 1 | 7 | 1 | 0 | 0 | 0 | 0 | 0 | 0 |
| Notton, ph | .500 | 2 | 2 | 0 | 1 | 0 | 0 | 0 | 1 | 0 | 0 | 0 |
| Blair, cf | .400 | 3 | 15 | 1 | 6 | 2 | 0 | 1 | 6 | 2 | 2 | 0 |
| owell, 1b | .385 | 3 | 13 | 2 | 5 | 0 | 0 | 1 | 1 | 2 | 0 | 0 |
| . Robinson, rf | .333 | 3 | 12 | 1 | 4 | 2 | 0 | 1 | 2 | 3 | 3 | 0 |
| Buford, If | .286 | 3 | 12 14 | 3 | 4 | 1 | 0 | 0 | 1 | 3 | 0 | 0 |
| Belanger, ss | .267 | 3 | 15 | 4 | 4 | 0 | 1 | 1 | 1 | 0 | 0 | 0 |
| lendricks, ph-c | .250 | 3 | 8 | 2 | 2 | 2 | 0 | 0 | 3 | 1 | 2 | 0 |
| ohnson, 2b | .231 | 3 | 13 | 2 | 3 | 0 | 0 | 0 | 0 | 2 | 1 | 0 |
| Palmer, p | .000 | 1 | 5 | 0 | 0 | 0 | 0 | 0 | 0 | 0 | 3 | 0 |
| tchebarren, c | .000 | 2 | 4 | 0 | 0 | 0 | 0 | 0 | 0 | 0 | 0 | C |
| IcNally, p | .000 | 1 | 4 | 0 | 0 | 0 | 0 | 0 | 0 | 0 | 2 | C |
| uellar, p | .000 | 1 | 2 | 0 | 0 | 0 | 0 | 0 | 0 | 0 | 1 | C |
| lay, ph | .000 | 1 | 1 | 0 | 0 | 0 | 0 | 0 | 0 | 0 | 0 | C |
| almon, ph | .000 | 1 | 1 | 0 | 0 | 0 | 0 | 0 | 0 | 0 | 0 | C |
| R. Hall, p | | 1 | 0 | 0 | 0 | 0 | 0 | 0 | 0 | 0 | 0 | 0 |
| opez, p | | 1 | 0 | 0 | 0 | 0 | 0 | 0 | 0 | 0 | 0 | (|
| ettenmund, ph | | 1 | 0 | 0 | 0 | 0 | 0 | 0 | 0 | 0 | 0 | (|
| lichert, p | | 1 | 0 | 0 | 0 | 0 | 0 | 0 | 0 | 0 | 0 | (|
| Vatt, p | | 1 | 0 | 0 | 0 | 0 | 0 | 0 | 0 | 0 | 0 | 0 |
| otals | .293 | 3 | 123 | 16 | 36 | 8 | 1 | 4 | 15 | 13 | 14 | 0 |
| itchers: | W | L | ERA | G (| GS CG | SHO | SV | IP | Н | R ER | ВВ | SO |
| lcNally | 1 | 0 | 0.00 | 1 | 1 1 | 1 | 0 | 11.0 | 3 | 0 0 | 5 | 11 |
| Vatt | 0 | 0 | 0.00 | 1 | 0 0 | 0 | 0 | 2.0 | 0 | 0 0 | 0 | 2 |
| lichert | 0 | 0 | 0.00 | 1 | 0 0 | 0 | 0 | 1.0 | 0 | 0 0 | 2 | 2 |
| . Hall | 1 | 0 | 0.00 | 1 | 0 0 | 0 | 0 | 0.2 | 0 | 0 0 | 0 | 1 |
| opez | 0 | 0 | 0.00 | 1 | 0 0 | 0 | 0 | 0.1 | 1 | 0 0 | 2 | C |
| almer | 1 | 0 | 2.00 | 1 | 1 1 | 0 | 0 | 9.0 | 10 | 2 2 | 2 | |
| uellar | 0 | 0 | 2.25 | 1 | 1 0 | | 0 | 8.0 | 3 | 3 2 | 1 | Ī |
| otals | 3 | n | 1.13 | 7 | 3 2 | 1 | n | 32.0 | 17 | 5 4 | 12 | 27 |

DID YOU Know?

...that when Rick Aguilera pinch-hit for Mark Guthrie in Game 3 of the 1991 World Series, he became the first pitcher to be used in that role since Don Drysdale did so for the Dodgers in Game 2 of the 1965 Series vs. Minnesota.

1969 ALCS CONTINUED

| TWINS: | AVG | G | AB | R | Н | 2B | 3B | HR | RBI | BB | SO | SB |
|----------------|-------|---|---------|-------------|-------|-----|-------------|------------------|--------|-------|-------------|----|
| Nettles, ph | 1.000 | 1 | 1 | 0 | 1 | 0 | 0 | 0 | 0 | 0 | 0 | 0 |
| Woodson, p | 1.000 | 1 | 1 | 0 | 1 | 0 | 0 | 0 | 0 | 0 | 0 | 0 |
| Oliva, rf | .385 | 3 | 13 | 3 | 5 | 2 | 0 | 1 | 2 | 1 | 3 | 1 |
| Roseboro, c | .200 | 2 | 5 | 0 | 1 | 0 | 0 | 0 | 0 | 0 | 0 | 0 |
| Reese, 1b | .167 | 3 | 12 | 0 | 2 | 0 | 0 | 0 | 2 | 1 | 1 | 0 |
| Uhlaender, If | .167 | 2 | 6 | 0 | 1 | 0 | 0 | 0 | 0 | 0 | 0 | 0 |
| Cardenas, ss | .154 | 3 | 13 | 0 | 2 | 0 | 1 | 0 | 0 | 0 | 7 | 0 |
| Mitterwald, c | .143 | 2 | 7 | | 1 | 0 | 0 | 0 | 0 | 1 | 3 | 0 |
| Killebrew, 3b | .125 | 3 | 8 13 | 0 2 0 | 1 | 1 | 0 0 0 | 0 | | 6 | 3 2 2 | 0 |
| Tovar, cf | .077 | 3 | 13 | 0 | 1 | 0 | 0 | 0 | 0 0 | 1 | 2 | 1 |
| Carew, 2b | .071 | 3 | 14 | 0 | 1 | 0 | 0 | 0 0 0 0 | 0 | 1 | 4 | 0 |
| Allison, If | .000 | 2 | 8 | 0 | 0 | 0 | 0 | 0 | 1 | 0 | 0 | 0 |
| Boswell, p | .000 | 1 | 4 | 0 | 0 | 0 | 0 | 0 | 0 | 0 | 4 | 0 |
| Perry, p | .000 | 1 | 3 | 0 | 0 | 0 | 0 | 0 | 0 | 0 | 1 | 0 |
| Perranoski, p | .000 | 3 | 1 | 0 | 0 | 0 | 0 | 0 | 0 | 0 | 0 | 0 |
| Renick, ph | .000 | 1 | 1 | 0 | 0 | 0 | 0 | 0 | 0 | 0 | 0 | 0 |
| Chance, p | | 1 | 0 | 0 | 0 | 0 | 0 | 0 | 0 | 0 | 0 | 0 |
| Grzenda, p | | 1 | 0 | 0 | 0 | 0 | 0 | 0 | 0 | 0 | 0 | 0 |
| T. Hall, p | | 1 | 0 | 0 | 0 | 0 | 0 | 0 | 0 | 0 | 0 | 0 |
| Manuel, ph | | 1 | 0 | 0 | 0 | 0 | 0 | 0 | 0 | 1 | 0 | 0 |
| Miller, p | | 1 | 0 | 0 | 0 | 0 | 0 | 0 | 0 | 0 | 0 | 0 |
| Worthington, p | | 1 | 0 | 0 | 0 | 0 | 0 | 0 | 0 | 0 | 0 | 0 |
| Totals | .155 | 3 | 110 | 5 | 17 | 3 | 1 | 1 | 5 | 12 | 27 | 2 |
| Pitchers: | W | L | ERA | G (| GS CG | SHO | SV | IP | Н | R ER | BB | SO |
| Grzenda | 0 | 0 | 0.00 | 1 | 0 0 | 0 | 0 | 0.2 | 0 | 0 0 | 0 | 0 |
| T. Hall | 0 | 0 | 0.00 | 1 | 0 0 | 0 | 0 | 0.2 | 0 | 0 0 | 0 | 0 |
| Boswell | 0 | 1 | 0.84 | 1 | 1 0 | 0 | 0 | 10.2 | 7 | 1 1 | 7 | 4 |
| Perry | 0 | 0 | 3.38 | 1 | 1 0 | 0 | 0 | 8.0 | 6 | 3 3 | 3 | 3 |
| Miller | 0 | 1 | 5.40 | 1 | 1 0 | 0 | 0 | 1.2 | 5 | 3 1 | 0 | 0 |
| Perranoski | 0 | 1 | 5.79 | 3 | 0 0 | 0 | 0 | 4.2 | 8 | 3 3 | 0 | 2 |
| Worthington | 0 | 0 | 6.75 | 1 | 0 0 | 0 | 0 | 1.1 | 3 | 1 1 | 0 | 1 |
| Woodson | 0 | 0 | 10.80 | 1 | 0 0 | 0 | 0 | 1.2 | 3 | 2 2 | 3 | 2 |
| Chance | 0 | | 13.50 | 1 | 0 0 | | 0 | 2.0 | 4 | 3 3 | 0 | 2 |
| Totals | 0 | 3 | 4.02 | 11 | 3 0 | 0 | 0 | 31.1 | 36 | 16 14 | 13 | 14 |

GAME 1 Saturday, October 4 at Baltimore

Minnesota
 0
 0
 0
 0
 1
 0
 2
 0
 0

 0
 0
 0
 1
 1
 0
 0
 0
 1
 0 0 0 — 3 4 0 0 1 — 4 10 Baltimore

WP — Hall. LP — Perranoski.

Perry, Perranoski (9) and Mitterwald, Roseboro (12).

Cuellar, Richert (9), Watt (10), Lopez (12), R. Hall (12) and Hendricks, Etchebarren (10).

HR — F. Robinson, Belanger, Oliva, Powell.

T — 3:29. A — 39,324.

GAME 2 Minnesota

 Sunday, October 5 at Baltimore

 0
 0
 0
 0
 0
 0
 0
 0
 0
 0
 0
 0
 0
 0
 0
 0
 0
 0
 0
 0
 0
 0
 0
 0
 0
 0
 0
 0
 0
 0
 0
 0
 0
 0
 0
 0
 0
 0
 0
 0
 0
 0
 0
 0
 0
 0
 0
 0
 0
 0
 0
 0
 0
 0
 0
 0
 0
 0
 0
 0
 0
 0
 0
 0
 0
 0
 0
 0
 0
 0
 0
 0
 0
 0
 0
 0
 0
 0
 0
 0
 0
 0
 0
 0
 0
 0
 0
 0
 0
 0
 0
 0
 0
 0
 0
 0
 0
 0
 0
 0
 0
 0
 0 Baltimore

WP — McNally. LP —Boswell. Boswell, Perranoski (11) and Mitterwald.

McNally and Etchebarren, Hendricks (10).

- 3:17. A — 41,704.

GAME 3 Monday, October 6 at Minnesota


0 3 0 2 0 1 0 2 3 — 1 0 0 0 1 0 0 0 0 — Baltimore Minnesota WP — Palmer. LP — Miller.

Palmer and Hendricks.

Miller, Woodson (2), T. Hall (4), Worthington (5), Grzenda (6), Chance (7),

Perranoski (9) and Roseboro.

HR — Blair, T — 2:48, A — 32.735.





1970 AMERICAN LEAGUE CHAMPIONSHIP SERIES

Twins vs. Baltimore Orioles

| RIOLES: | AVG | G AB | R | H 2B | 3B | HR RBI | BB SO | S |
|-----------------|--------------|----------------------------|--------------|--|---------|------------------|------------|---|
| Robinson, 3b | .583 | | 3 | 7 2 | 0 | 0 1 | 0 1 | _ |
| iellar, p | .500 | 3 12 1 2 1 2 3 14 | | 7 2 1 0 | 0 | 1 4 | 0 1 | |
| | | | | 1 0 | | 0 0 | | |
| Hall, p | .500 | | <u>†</u> | | 0 | | 0 1 | |
| well, 1b | .429 | 3 14 | 2 | 6 2 | 0 | 1 6 | 0 3 | |
| ıford, If | .429 | 2 7 | 2 | 3 1 | 0 | 1 3 | 2 0 0 1 | |
| ndricks, c | .400 | 1 5 | 2 | 2 0 | 0 | 0 0 | 0 1 | |
| Nally, p | .400 | 1 5 | ·····i | 2 1 | n | 0 1 | 0 1 | |
| hnson, 2b | .364 | 3 11 | ······ | ···· | o | 2 4 | | |
| | .333 | 3 12 | | 4 0 | 0 | 0 1 | | |
| langer, ss | | | 5 | | | ī | i i | |
| ttenmund, If | .333 | 1 3 | 1 | 1 0 | 0 | 0 1 | 21 | |
| lmer, p | .250 | 1 4 | 1 | 1 1 | 0 | 0 1 | 0 0 | |
| Robinson, rf | .200 | 3 10 | 3 | 2 0 | 0 | 1 2 | 5 2 | |
| chebarren, c | .111 | 2 9 | ·····i | 1 0 | 0 | 0 0 | 0 3 | |
| air, cf | .077 | | | 1 0 | 0 | 0 0 | | |
| | | 3 13 3 109 | 0 | | | | 1 4 | _ |
| tals | .330 | 3 109 | 27 | 36 7 | 0 | 6 24 | 12 19 | |
| tchers: | W | L ERA | G GS | CG SHO | SV I | Р Н Б | R ER BB | 9 |
| Hall | 1 | 0 0.00 | 1 0 | 0 0 | 0 4. | | | |
| | | | | | | · | 1 2 | |
| lmer | . | 0 1.00 | | 1 0 | 0 9. | .v | j | |
| Nally | 1 | 0 3.00 | <u>ļ</u> | 1 0 | 0 9. | | | |
| ellar | 0 | 0 12.46 | 1 1 | 0 0 | 0 4. | .1 10 6 | | |
| tals | 3 | 0 3.33 | 4 3 | 2 0 | 0 27. | .0 24 10 | 10 9 | |
| | | | | | | | | |
| VINS: | AVG | G AB | R | H 2B | | HR RBI | BB SO | |
| iva, rf | .500 | 3 12 2 8 3 13 | 2 | 6 2 | 0 | 1 1 | 0 1 | |
| tterwald, c | .500 | 2 8 | 2 | 4 1 | 0 | 0 2 | 0 2 | |
| var, cf-2b-lf | .385 | 2 8 3 13 | | 5 0 | ······i | 0 1 | 0 0 | |
| /dl, UI-ZU-II | | <u>3</u> 13 | | 3 0 | | | | |
| lebrew, 3b-1b | | | 2 | | | 2 4 0 0 | 0 1 | |
| tliff, c | .250 | 1 4 | 0 | 1 0 | 0 | | | |
| nick, 3b-ph | .200 | 2 5 | 0 | 1 0 | 0 | 0 0 | 0 1 | |
| rdenas, ss | .182 | 3 11 | 1 | 2 0 | 0 | 0 1 | 1 1 | |
| ese, 1b | .143 | 2 7 | 0 | 1 0 | 0 | 0 0 | 1 1 | |
| ompson, 2b | .125 | 3 8 | | | 0 | 0 0 | ······ | |
| | | | | ····· j ······· j ···· | | | <u>†</u> | |
| yea, lf-ph | .000 | 3 7 | <u>ļ</u> | 0 0 | 0 | 0 0 | | |
| lt, ph-cf-pr | .000 | 3 5 | 0 | 0 0 | 0 | 0 0 | 0 2 | |
| ison, ph | .000 | 3 2 | 0 | 0 0 | 0 | 0 0 | 1 1 | |
| ilici, 2b-ph | .000 | 3 2 | 0 | 0 0 | 0 | 0 0 | 0 1 | |
| rew, ph | .000 | | o | 0 0 | 0 | 0 0 | 0 1 | |
| | | | | | | | | |
| Hall, p | .000 | <u>Z</u> <u>I</u> | 0 | 0 0 | 0 | 0 0 | 0 1 | |
| rry, p | .000 | 2 1 | 0 | 0 0 | 0 | 0 1 | 0 0 | |
| at, p | .000 | 1 1 | 0 | 0 0 | 0 | 0 0 | 0 1 | |
| nuel, ph | .000 | 1 1 | 0 | 0 0 | 0 | 0 0 | 0 1 | |
| rranoski, p | | ····· i | 0 | 0 0 | 0 | 0 0 | 0 0 | |
| | | <u>4</u> | 0 | 0 0 | 0 0 | 0 0 | 0 0 | |
| nt, p-pr | | 2 0 | | n ñ | | <u>n</u> | n ñ | |
| lliams, p | | 2 0 | 0 | 0 0 | 0 | 0 0 | 1 0 | |
| pp, p | | 2 0 | 0 | 0 0 | 0 | 0 0 | 0 0 | |
| /leven, p | | 1 0 | 0 | 0 0 | 0 | 0 0 | 0 0 | |
| odson, p | | 1 0 | 0 | 0 0 | 0 | 0 0 | 0 0 | |
| tals | .238 | 3 101 | 10 | 24 4 | 1 | 0 0 3 10 | 9 22 | _ |
| | | 0 101 | .0 | | | 5 10 | | |
| tchers: | W | L ERA | G GS | CH SHO | | P H F | R ER BB | |
| lliams | 0 | 0 0.00 | 2 0 | 0 0 | 0 6. | | | |
| leven | 0 | 0 0.00 | 1 0 | 0 0 | 0 2. | | 0 0 | |
| Hall | 0 | 1 6.75 | ·····j | 0 0 | 0 5. | .0 2 1 .1 6 4 | i | |
| | | | | ññ. | | | 44 | |
| pp. | 0 | 0 6.75 | 2 0 | 0 0 | 0 1. | | <u></u> | |
| at | 0 | 1 9.00 | 1 1 | 0 0 | 0 2. | .0 6 4 | 2 2 | |
| odson | 0 | 0 9.00 | 1 0 | 0 0 | 0 1. | .0 2 1 | 1 1 | |
| rry | 0 | 1 13.50 | 2 1 | 0 0 | 0 5. | | 8 1 | |
| | 0 | 0 13.50 | 1 0 | 0 0 | 0 0. | 2 1 | , i i | |
| int | | | | U U | υ 0. | | | |
| ınt rranoski | 0 | 0 19.29 | 2 0 | 0 0 | 0 2. | | 5 5 1 | |

DID YOU Know?

...that the last time the Twins/Senators won a World Series road game was on October 7, 1925. Starting pitcher Walter Johnson allowed one run on five hits in 9.0 innings pitched to go along with 10 strikeouts in Game 1 vs. Pittsburgh. Since that game, the Twins/Senators have 14-straight losses (three-straight losses in '25, two straight in '33, three straight in '65, three straight in '87 and three more in '91).

1970 ALCS CONTINUED

10 13 0

6 11 2

GAME 1 Saturday, October 3 at Minnesota 7 0 1 0 0 0 — 1 3 0 0 0 0 — Baltimore 0 2 0 **1 1 0** Minnesota

WP — Hall. LP — Perry.

Cuellar, R. Hall (5) and Hendricks.

Perry, Zepp (4), Woodson (5), Williams (6), Perranoski (9) and Mitterwald. HR — Cuellar, Buford, Powell, Killebrew. T — 2:36. A — 26,847.

Sunday, October 4 at Minnesota 1 0 2 1 0 0 GAME 2 Baltimore

0 0 7 — 11 13 0 0 0 3 0 0 0 0 0 0 - 3 6 2 Minnesota

WP - McNally. LP - Hall.

McNally and Etchebarren.

T. Hall, Zepp (4), Williams (5), Perranoski (8), Tiant (9) and Mitterwald. HR — F. Robinson, Killebrew, Oliva, Johnson. T — 2:59. A — 27,490.

Monday, October 5 at Baltimore GAME 3

Minnesota
 0
 0
 0
 1
 0
 0
 0
 0
 0
 0
 0
 0
 0
 0
 0
 0
 0
 0
 0
 0
 0
 0
 0
 0
 0
 0
 0
 0
 0
 0
 0
 0
 0
 0
 0
 0
 0
 0
 0
 0
 0
 0
 0
 0
 0
 0
 0
 0
 0
 0
 0
 0
 0
 0
 0
 0
 0
 0
 0
 0
 0
 0
 0
 0
 0
 0
 0
 0
 0
 0
 0
 0
 0
 0
 0
 0
 0
 0
 0
 0
 0
 0
 0
 0
 0
 0
 0
 0
 0
 0
 0
 0
 0
 0
 0
 0
 0
 0
 0
 0
 0
 0
 0
 0
 0
 0
 0
 Baltimore

WP — Palmer. LP — Kaat.

Kaat, Blyleven (3), T. Hall (5), Perry (7) and Ratliff.

Palmer and Etchebarren.

HR — Johnson. T — 2:20. A — 27,608.



1987 AMERICAN LEAGUE CHAMPIONSHIP SERIES

Twins vs. Detroit Tigers

| TIGERS: | AVG | G | AB | R | Н | 2B | 3B | HR | RBI | BB | SO | SB |
|-----------------------------|-------|---------------|---------------|--|-------------|--|------------|------------------------|----------|------------|----------|--------------|
| Grubb, ph-dh | .571 | 4 | 7 | 0 | 4 | 0 | 0 | 0 | 0 | 0 | 1 | 0 |
| Morrison, dh-3b | .400 | 4 2 3 | | ·····i | 4 2 3 | Ö | 0 | 0 | 0 | 0 | <u>-</u> | Ö |
| lerndon, rf-ph-dh | .333 | | 5 9 | ·····i | | ř. | 0 | 0 | 2 | ·····i | ······ | Ĭ |
| Sheridan, rf-pr | .300 | 5 | 10 | | 3 | ·····† | 0 | 1 | | | 2 | |
| Evans, 1b-3b | .294 | 5 5 | 17 | 0 | 5 | | 0 | | 0 | 4 | 2 | 0 |
| | .286 | 5 5 | 21 | V | 6 | | 0 | | 4 | 3 | 2 8 | ⁰ |
| Gibson, If | | | 41 | 4 | | | | | 4 | | | 3 |
| Heath, c | .286 | 3 | 7 18 | . | 2 | ŭ | 0 | <u>†</u> | | <u>Ų</u> | 0 | 0 |
| _emon, cf | .278 | 5 | | 4 | 5 | 0 | 0 | 2 | 4 | <u>ļ</u> | 4 | 0 |
| Bergman, ph-dh-1b | .250 | 4 5 | 4 | 0 | 1 | 0 | 0 | 0 | 2 | 0 | <u>l</u> | 0 |
| Frammell, ss | .200 | 5 | 20 | 3 | 4 | 1 | 0 | 0 | 2 | 1 | 2 | 0 |
| Whitaker, 2b | .176 | 5 5 | 17 | 4 | 3 | 0 | 0 | 1 | 1 | 7 | 3 | 1 |
| Nokes, ph-dh-c | .143 | 5 | 14 | 2 | 2 | 0 | 0 | 1 | 2 | 1 | 4 | 0 |
| Brookens, 3b | .000 | 5 1 | 13 | 0 | 0 | 0 | 0 | 0 | 0 | 0 | 3 | 0 |
| Madlock, dh | .000 | 1 | 5 | 0 | 0 | 0 | 0 | 0 | 0 | 0 | <u>3</u> | 0 |
| Totals | .240 | 5 | 167 | 23 | 40 | 4 | 0 | 7 | 21 | 18 | 35 | 5 |
| Pitchers: | w | 100 | ERA | G | GS | CG SH | O SV | IP | н | R ER | ВВ | SO |
| Petry | 0 | 0 | 0.00 | 1 | 0 | | 0 0 | 3.1 | 1 | 1 0 | | 1 |
| Hernandez | 0 | 0 | 0.00 | ····†····· | 0 | | 0 0 | 0.1 | 2 | 0 0 | | . |
| Robinson | | 0 | 0.00 | | 0 | | 0 0 | 0.1 | 4 | 0 0 | | 0 0 |
| | | | | | | | | | <u>†</u> | | ñ | |
| Thurmond | 0 | 0 | 0.00 | <u>†</u> | 0 | | 0 0 | 0.1 | 0 | 0 0 | | 0 |
| King | 0 | 0 | 1.69 | 2 | 0 | | 0 0 | 5.1 | 3 | <u>†</u> | 2 | 4 |
| Tanana | 0 | 1 | 5.06 | 1 | 1 | | 0 0 | 5.1 | 6 | 4 3 | | 1 |
| Morris | 0 | 1 | 6.75 | 1 | 1 | | 0 0 | 8.0 | 6 | 6 6 | 3 | 7 |
| Terrell | 0 | 0 | 9.00 | 1 | 1 | | 0 0 | 6.0 | 7 | 6 6 | 4 | 4 |
| Alexander | 0 | 2 | 0.00 | 2 | 2 | 0 | 0 0 | 9.0 | 14 | 10 10 | 1 | 4 5 |
| Henneman | 1 | 0 | 0.80 | 1 | 0 | 0 | 0 0 | 5.0 | 6 | 6 6 | 1 6 | 3 |
| Totals | 1 | 4 | 6.70 | 12 | 5 | 1 | 0 0 | 43.0 | 46 | 34 32 | 20 | 25 |
| TWINS: | AVG | G | AB | R | Н | 2B | 3B | HR | RBI | ВВ | SO | SB |
| | 1.000 | | | | | | | | NDI | | | |
| Larkin, ph | | | 1 3 | 0 | 1 | 1 | 0 | 0 | <u>Ť</u> | 0 0 | 0 | 0 |
| Butera, c | .667 | <u>l</u> | 3 | 0 | 2 | 0 | 0 | 0 | 0 | | 0 | 0 |
| Brunansky, rf | .412 | 5 | 17 | 5 | | 4 | 0 | 2 | 9 | 4 | 3 | 0 |
| Baylor, ph-dh | .400 | <u>2</u> 5 | 5 20 | 0 | 2 | 0 | 0 | 0 | 1 | 0 | 0 | 0 |
| Gladden, If | .350 | | 20 | 5 | 7 | 2 | 0 | | 5 | 2 | 1 | 0 |
| Gaetti, 3b | .300 | 5 | 20 | 5 | 6 | 1 | 0 | 2 | 5 | 1 | 3 | 0 |
| Gagne, ss | .278 | 5 | 18 | 5 | 5 | 3 | 0 | 2 | 3 | 3 | 4 | 0 |
| Lombardozzi, 2b-pr | .267 | 5 | 15 | 2 | 4 | 0 | 0 | 0 | ······i | 2 | 2 | 0 |
| Bush, dh | .250 | 4 | 12 | ······································ | 3 | | | 0 | | | 2 | 3 |
| Puckett, cf | .208 | 5 | 24 | 3 | 5 | | | 1 | | <u>J</u> | 5 | j |
| Hrbek, 1b | .150 | | 20 | 4 | 3 | | 0 | ······ i ·· | | 3 | 0 | |
| | .071 | 5 5 | 14 | 4 | | | 0 | 0 | | | 5 | 0 |
| audner, c | | 5 | | ·····i | <u>†</u> | ······································ | | | 2 | 2 | | |
| Newman, 2b | .000 | <u>ļ</u> | 2 | 0 | 0 | 0 | 0 | 0 | 0 | 0 | 0 | 0 |
| Davidson, pr | .000 | 1 | 0 | 0 | 0 | 0 | 0 | 0 | 0 | 0 | 0 | 0 |
| Totals | .269 | 5 | 171 | 34 | 46 | 13 | 1 | 8 | 33 | 20 | 25 | 4 |
| Pitchers: | W | L | ERA | G | | CG SH | | IP | Н | R ER | | SO |
| Schatzeder | 0 | 0 | 0.00 | 2 | 0 | 0 | 0 0 | 4.1 | 2 | 0 0 | 0 | 5 |
| Atherton | 0 | | 0.00 | 1 | 0 | | 0 0 | 0.1 | 1 | 0 0 | | 0 |
| Berenguer | 0 | 0 | 1.50 | 4 | 0 | 0 | 0 1 | 6.0 | ·····ī | i i | 0 3 | 6 |
| Blyleven | ····· | 0 | 4.05 | 4 2 | 2 | | 0 0 | 13.1 | 1 12 | 6 6 | 3 | 9 |
| JIYICVCII | 4 | ^V | 5.06 | 4 | 0 | | 0 2 | 5.1 | 7 | 3 3 | 3 | 5 5 |
| Poardon | | | | | | | | | | | | |
| | ···· | <u>†</u> | | | | | | | | | | |
| Reardon Viola Straker | 1 0 | 0 | 5.25 16.88 | 2 | 2 | 0 | 0 0 0 0 | 12.0 2.2 | 14 3 | 8 7 5 5 | 5 | 9 |

1987 ALCS CONTINUED

| GAME I Wedi | nesday, Uct | ober <i>i a</i> | it Minne | sota | | | | | | | |
|---|--------------|-----------------|----------------------|----------|--------|---|----|---|--|--|--|
| Detroit | 0 0 | 1 0 | 0 1 | 1 2 | 0 — | 5 | 10 | 0 | | | |
| Minnesota | 0 1 | 0 0 | 3 0 | 0 4 | x — | 8 | 10 | 0 | | | |
| WP - Reardon. LP | - Alexand | er. | | | | | | | | | |
| Alexander, Hennema | n (8), Herna | ndez (8) |), King (8 | 3) and I | Heath. | | | | | | |
| Viola, Reardon (8) a | nd Laudner. | | _ | | | | | | | | |
| HR — Gaetti 2, Heath, Gibson. T — 2:46. A — 53,269. | | | | | | | | | | | |
| | | | | | | | | | | | |
| GAME 2 Thur | sday, Octob | er 8 at I | Minneso [*] | ta | | | | | | | |
| Detroit | 0 2 | 0 0 | 0 0 | 0 1 | 0 — | 3 | 7 | 1 | | | |
| Minnesota | 0 3 | 0 2 | 1 0 | 0 0 | x — | 6 | 6 | 0 | | | |
| WP - Blyleven. LP | - Morris. | Save — | Bereng | uer. | | | | | | | |

GAME 3

Blyleven, Berenguer (8) and Laudner. HR — Lemon, Hrbek, Whitaker. T — 2:54. A — 55,245.

Minnesota 2 0 0 — Detroit WP — Henneman. LP — Reardon.

Straker, Schatzeder (3), Berenguer (7), Reardon (8) and Butera, Laudner (7). Terrell, Henneman (7) and Nokes.

Morris and Heath, Nokes (8).

HR — Gagne, Brunansky, Sheridan. T — 3:29. A — 49,730.

Sunday, October 11 at Detroit 0 0 1 1 1 1

Minnesota 0 1 0 — 1 0 0 0 1 1 WP — Viola. LP — Tanana. Save — Reardon.

Viola, Atherton (6), Berenguer (6), Reardon (9) and Laudner. Tanana, Petry (6), Thurmond (9) and Heath HR — Puckett, Gagne. T — 3:24. A — 51,939.

Monday, October 12 at Detroit

0 4 0 0 0 0 1 1 3 —
0 0 0 0 3 0 0 1 1 ... GAME 5 Minnesota Detroit 5

WP — Blyleven. LP — Alexander. Save — Reardon.

Blyleven, Schatzeder (7), Berenguer (8), Reardon (8) and Laudner. Alexander, King (2), Henneman (7), Robinson (9) and Nokes. HR — Nokes, Lemon, Brunansky. T — 3:14. A — 47,448.



1987 WORLD SERIES

Twins vs. St. Louis Cardinals

| CARDINALS: | AVG | G | AB | R | | Н | 2B | 3B | HR | RBI | ВВ | SO | SB |
|--------------------|------|---|----------|----|----|-------------|-----|----|------------------|-----|-------|-------------|--------|
| Pendleton, dh-ph | .429 | 3 | 7 | 2 | | 3 | 0 | 0 | 0 | 1 | 1 | 1 | 2 |
| Peña, c-dh | .409 | 7 | 22 | 2 | | 9 | 1 | 0 | 0 | 4 | 3 | 2 | 1 |
| McGee, cf | .370 | 7 | 27 | 2 | | 10 | 2 | 0 | 0 | 4 | 0 | 9 | 0 |
| Lindeman, 1b-ph-rf | .333 | 6 | 15 | 3 | | 5 | 1 | 0 | 0 | 2 | 0 | 3 | 0 |
| Lake, c | .333 | 3 | 3 | 0 | | 1 | 0 | 0 | 0 | 1 | 0 | 0 | 0 |
| Ford, rf-ph | .308 | 5 | 13 | 1 | | 4 | 0 | 0 | 0 | 2 | 1 | 1 | 0 |
| Herr, 2b | .250 | 7 | 28 | 2 | | 7 | 0 | 0 | 1 | 1 | 2 | 2 | 0 |
| Oquendo, rf-3b | .250 | 7 | 24 | 2 | | 6 | 0 | 0 | 0 | 2 | 1 | | 0 |
| Pagnozzi, dh-ph | .250 | 2 | 4 | 0 | | 1 | | 0 | 0 | 0 | 0 | 4 0 | 0 |
| Driessen, 1b | .231 | 4 | 13 28 | 3 | | 3 | 2 | 0 | 0 0 0 0 | 1 | 1 | 1 | 0 |
| Smith, ss | .214 | 7 | 28 | 3 | | 6 | 0 | 0 | 0 | 2 | 2 | 3 | 0 2 |
| Coleman, If | .143 | 7 | 28 | 5 | | 4 | 2 | 0 | 0 | 2 | 2 | 10 | 6 |
| _awless, 3b | .100 | 3 | 10 | 1 | | 1 | 0 | 0 | 1 | 3 | 0 | 4 | 0 |
| Cox, p | .000 | 3 | 2 | 0 | | 0 | 0 | 0 | 0 | 0 | 0 | 1 | 0 |
| orsch, p | .000 | 3 | 2 | 0 | | 0 | 0 | 0 | 0 | 0 | 0 | 0 | 0 |
| Tudor, p | .000 | 2 | 2 | 0 | | 0 | 0 | 0 | 0 | 0 | 0 | 2 | 0 |
| Morris, rf | .000 | 1 | 2 | Ó | | 0 | 0 | 0 | 0 | 0 | 0 | 0 | 0 |
| Dayley, p | .000 | 4 | 1 | 0 | | 0 | 0 | 0 | 0 | 0 | 0 | 1 | 0 |
| Mathews, p | .000 | 1 | 1 | 0 | | 0 | 0 | 0 | 0 | 0 | 0 | 0 | 0 |
| Worrell, p | | 4 | 0 | 0 | | | 0 | 0 | 0 | 0 | 0 | | 0 |
| Horton, p | | 2 | 0 | 0 | | 0 0 0 | 0 | 0 | 0 | 0 | 0 | 0 0 0 | 0 |
| Magrane, p | | 2 | 0 | 0 | | 0 | 0 | 0 | 0 0 | 0 | 0 | 0 | 0 |
| funnell, p | | 2 | 0 | Ó | | 0 | 0 | 0 | 0 | 0 | 0 | 0 | 0 |
| lohnson, pr | | 1 | 0 | 0 | | 0 | 0 | 0 | 0 | 0 | 0 | 0 | 1 |
| Totals | .259 | 7 | 232 | 26 | | 60 | 8 | 0 | 2 | 25 | 13 | 44 | 12 |
| Pitchers: | W | L | ERA | G | GS | CG | SHO | SV | IP | Н | R EF | R BB | SO |
| Vorrell | 0 | 0 | 1.29 | 4 | 0 | 0 | 0 | 2 | 7.0 | 6 | 1 1 | 4 | 3 |
| Dayley | 0 | 0 | 1.93 | 4 | 0 | 0 | 0 | 1 | 4.2 | 2 | 1 1 | 0 | 3 |
| Tunnell | 0 | 0 | 2.08 | 2 | 0 | 0 | 0 | 0 | 4.1 | 4 | 2 1 | 2 | 1 |
| Mathews | 0 | 0 | 2.45 | 1 | 1 | 0 | 0 | 0 | 3.2 | 2 | 1 1 | 2 | 3 |
| Tudor | 1 | 1 | 5.73 | 2 | 2 | 0 | 0 | 0 | 11.0 | 15 | 7 7 | 3 | 8 |
| Horton | 0 | 0 | 6.00 | 2 | 0 | 0 | 0 | 0 | 3.0 | 5 | 2 2 | 2 0 | 1 |
| Cox | 1 | 2 | 7.71 | 3 | 2 | 0 | 0 | 0 | 11.2 | 13 | 10 10 | | 9 |
| Magrane | 0 | 1 | 8.59 | 2 | 2 | 0 | 0 | 0 | 7.1 | 9 | 7 7 | 5 | 5 |
| orsch | 1 | 0 | 9.95 | 3 | 0 | 0 | 0 | 0 | 6.1 | 8 | 7 7 | 5 | 3 |
| Totals | 3 | 4 | 5.64 | 23 | 7 | 0 | 0 | 3 | 59.0 | 64 | 38 37 | 29 | 36 |

DID YOU Know?

...that the 1987 World Series was the first in which games were played indoors.

1987 WORLD SERIES CONTINUED

| TWINS: | AVG | G | AB | R | Н | 2 | 2B | 3B | HR | RBI | ВВ | SO | SB |
|------------------|--------------|-----|----------------------|-------------|-------------|---|-----|-------------|--------|--------|-------------|-------------|-------------|
| Smalley, ph | .500 | 4 | 2 | 0 | 1 | | 1 | 0 | 0 | 0 | 2 | 0 | 0 |
| Lombardozzi, 2b | .412 | 6 | 17 | 3 | 7 | | 1 | 0 | 1 | 4 | 2 | 2 | 0 |
| Baylor, dh-ph | .385 .357 | 5 | 13 | 3 | 5 | | 0 | 0 | 1 | 3 | 1 | 1 | 0 |
| Puckett, cf | .357 | 7 | 13 28 22 31 | 5 | 5 10 | | 1 | 1 | 0 | 3 | 2 5 | 1 | 1 |
| Laudner, c | .318 | . 7 | 22 | 4 | <u>/</u> . | | 1 | Ô | 1 | 4 | | 4 | 0 |
| Gladden, If | .290 | 7 | | 3 | 9 | | 2 | 1 | 1 | 7 | 3 | 4 | 0 2 |
| Gaetti, 3b | .259 | 7 | 27 | 4 | 7 | | 2 | 1 | 1 | 4 | 2 | 5 | 2 |
| Hrbek, 1b | .208 | . 7 | 24 | 4 | 5 | | 0 | 0 | 1 | 6 | 5 | 3 | 0 |
| Gagne, ss | .200 | 7 | 30 | 5 | 6 | | 1 | 0 | 1 | 3 | 1 | 6 | 0 |
| Brunansky, rf | .200 | 7 | 25 | 5 | 5 | | 0 | 0 | 0 | 2 | 4 | 4 | 1 |
| Newman, pr-2b-ph | .200 | 4 | 5 | 0 | 1 | | 0 | 0 | 0 | 0 | 1 | 1 | 0 |
| Bush, dh-ph | .167 | 4 | 6 | 1 | 1 | | 1 | 0 | 0 | 2 | 0 | 1 | 0 |
| Larkin, 1b-ph | .000 | 5 | 3 | 1 | 0 | | 0 | 0 | 0 | 0 | 1 | 0 | 0 |
| Straker, p | .000 | 2 | 2 | 0 | 0 | | 0 | 0 | 0 | 0 | 0 | 2 | 0 |
| Viola, p | .000 | 3 | 1 | 0 | 0 | | 0 | 0 | 0 | 0 | 0 | 1 | 0 |
| Blyleven, p | .000 | 2 | 1 | 0 | 0 | | 0 | 0 | 0 | 0 | 0 | 1 | 0 |
| Davidson, rf-ph | .000 | 2 | 1 | 0 | 0 | | 0 | 0 | 0 | 0 | 0 | 0 | 0 |
| Reardon, p | | 4 | 0 | 0 | 0 | | 0 | 0 | 0 | 0 | 0 | 0 | 0 |
| Berenguer, p | | 3 | 0 | 0 | 0 | | 0 | 0 | 0 | 0 | 0 | 0 | 0 |
| Schatzeder, p | | 3 | 0 | 0 | 0 | | 0 | 0 | 0 | 0 | 0 | 0 | 0 |
| Atherton, p | | 2 | 0 | 0 | 0 | | 0 | 0 | 0 0 | 0 0 | 0 | 0 | 0 |
| Butera, c | | 1 | 0 0 | 0 0 0 | 0 0 0 | | 0 | 0 0 0 | 0 | 0 | 0 0 0 | 0 0 0 | 0 0 0 |
| Frazier, p | | 1 | 0 | 0 | 0 | | 0 | 0 | 0 | 0 | 0 | 0 | 0 |
| Niekro, p | | 1 | 0 | 0 | 0 | | 0 | 0 | 0 | 0 | 0 | 0 | 0 |
| Totals | .269 | 7 | 238 | 38 | 64 | 1 | 10 | 3 | 7 | 38 | 29 | 36 | 6 |
| Pitchers: | W | L | ERA | G | GS | | OHS | SV | IP | Н | R EF | | SO |
| Reardon | 0 | 0 | 0.00 | 4 | 0 | 0 | 0 | 1 | 4.2 | 5 | 0 (| | 3 |
| Frazier | 0 | 0 | 0.00 | 1 | 0 | 0 | 0 | 0 | 2.0 | 1 | | 0 | 2 |
| Niekro | 0 | 0 | 0.00 | 1 | 0 2 | 0 | 0 | 0 | 2.0 | 1 | | | 1 |
| Blyleven | 1 | . 1 | 2.77 | 2 | 2 | 0 | 0 | 0 | 13.0 | 13 | 5 4 | 1 2 | 1 12 |
| Viola | 2 | 1 | 3.72 | 3 | 3 | 0 | 0 | 0 | 19.1 | 17 | 8 | | 16 |
| Straker | 0 | . 0 | 4.00 | 2 | 2 | 0 | 0 | 0 | 9.0 | 9 | 4 4 | 1 3 | 6 |
| Schatzeder | 1 | 0 | 6.23 | 3 | 0 | 0 | 0 | 0 | 4.1 | 4 | | 3 3 | 3 |
| Atherton | 0 | 0 | 6.75 | 2 | 0 | 0 | 0 | 0 | 1.1 | 0 | 1 | 1 1 | 0 |
| Berenguer | 0 | 1 | 10.38 | 3 | 0 | 0 | 0 | 0 | 4.1 | 10 | 5 5 | | 11 |
| Totals | 4 | 3 | 3.75 | 21 | 7 | 0 | 0 | 1 | 60.0 | 60 | 26 2 | 5 13 | 44 |

GAME 5

T - 3:04. A - 55,376.

| UMIL I SALUIU | ay, octo | nci i | <i>i</i> at | | | ıta | | | | | | | UMIL 0 THE | ur suay, oc | เบม | <u> </u> | <u> 2 at</u> | JL. | LUU |
|-------------------------|-----------|---------|-------------|-------|--------|------|----|---|---|-----|----|---------------------------------|----------------------|--------------|------|------------------|--------------|------------|------|
| St. Louis | 0 1 | l 0 | | | | 0 | 0 | 0 | _ | 1 | 5 | 1 | Minnesota | 0 | 0 | 0 | 0 | 0 | 0 |
| Minnesota | 0 (| 0 (| 7 | 2 | 0 | 1 | 0 | X | _ | 10 | 11 | 0 | St. Louis | 0 | 0 | 0 | 0 | 0 | 3 |
| WP — Viola. LP — M | agrane. | | | | | | | | | | | | WP — Cox. LP — | - Blyleven. | Sa | ve – | — W | orrel | l. |
| Magrane, Forsch (4), F | lorton (7 |) and | Peñ | a, L | ake (| 8). | | | | | | | Blyleven, Atherton | (7), Reard | on | (7) a | and L | aud | lner |
| Viola, Atherton (9) and | l Laudne | r. | | | | | | | | | | | Cox, Dayley (8), Wo | orrell (8) a | nd F | ^o eña | ı, Lal | ke (9 | 9). |
| HR — Gladden, Lomb | ardozzi. | Γ — 2 | 2:39 | . A - | — 55 | 5,17 | 1. | | | | | | T — 3:21. A — 55 | 5,347. | | | | | |
| | | | | | | | | | | | | | | | | | | | |
| | , Octob | | | lınn | esota | 1 | _ | _ | | | | | | turday, Oc | | | | | |
| St. Louis | | 0 (| 0 | 1 | 0 | 1 | _ | 0 | _ | 4 | 9 | 0 | St. Louis | 1 | 1 | | | 1 | |
| Minnesota | | 0 | 6 | 0 | 1 | 0 | 0 | X | _ | 8 | 10 | 0 | Minnesota | _ | 0 | • | 0 | 4 | 4 |
| WP — Blyleven. LP — | – Cox. | | | | | | | | | | | | WP — Schatzeder | : LP — Tu | dor. | | | | |
| Cox, Tunnell (4), Dayle | y (7), Wo | rrell (| 8) a | nd I | Peña. | | | | | | | | Tudor, Horton (5), I | Forsch (6), | Da | yley | (6), | Tuni | nell |
| Blyleven, Berenguer (8 |), Reard | on (9) | and | d La | udne | r. | | | | | | | Straker, Schatzede | er (4), Bere | ngu | ier (| 6), R | eard | lon |
| HR — Gaetti, Laudner | T — 2 | 42. A | _ ! | 55,2 | 257. | | | | | | | | HR — Herr, Baylor | r, Hrbek. T | | 3:22 | . A - | — 5 | 5,2 |
| | | | | | | | | | | | | | · · · | | | | | | |
| | ıy, Octob | | | | ouis. | | | | | | | | | nday, Octo | | | | | |
| Minnesota | 0 (| | | 0 | 1 | 0 | 0 | 0 | _ | - 1 | 5 | 1 | St. Louis | 0 | 2 | 0 | 0 | 0 | 0 |
| St. Louis | 0 (| 0 (| 0 | 0 | 0 | 3 | 0 | Χ | _ | 3 | 9 | 1 | Minnesota | 0 | 1 | 0 | 0 | 1 | 1 |
| WP — Tudor. LP — B | erengue | r. Sav | /e — | – W | orrell | | | | | | | | WP — Viola. LP – | — Cox. Sa | ve - | — R | leard | lon. | |
| Straker, Berenguer (7) | , Schatze | eder (| 7) ar | nd L | .audr | er. | | | | | | | Magrane, Cox (5), | Worrell (6) | an | d La | ke. | | |
| Tudor, Worrell (8) and | Peña. | | | | | | | | | | | Viola, Reardon (9) and Laudner. | | | | | | | |
| T 0.45 A 55.04 | | | | | | | | | | | | | T 204 A FI | | | | | | |

Saturday, October 17 at Minnesota

| T — 3:21. A — 55,347. GAME 6 Saturday, October 24 at Minnesota St. Louis 1 1 0 2 1 0 0 0 0 5 11 2 Minnesota 2 0 0 0 4 4 0 1 x — 11 15 0 WP — Schatzeder. LP — Tudor. Tudor, Horton (5), Forsch (6), Dayley (6), Tunnell (7) and Peña. Straker, Schatzeder (4), Berenguer (6), Reardon (9) and Laudner. HR — Herr, Baylor, Hrbek. T — 3:22. A — 55,293. GAME 7 Sunday, October 25 at Minnesota St. Louis 0 2 0 0 0 0 0 0 0 0 2 6 1 Minnesota 0 1 0 0 1 1 0 1 x — 4 10 0 |
|---|
| Minnesota 2 0 0 4 4 0 1 x 11 15 0 WP — Schatzeder. LP — Tudor. Tudor, Horton (5), Forsch (6), Dayley (6), Tunnell (7) and Peña. Straker, Schatzeder (4), Berenguer (6), Reardon (9) and Laudner. HR — Herr, Baylor, Hrbek. T — 3:22. A — 55,293. GAME 7 Sunday, October 25 at Minnesota St. Louis 0 2 0 |
| WP — Schatzeder. LP — Tudor. Tudor, Horton (5), Forsch (6), Dayley (6), Tunnell (7) and Peña. Straker, Schatzeder (4), Berenguer (6), Reardon (9) and Laudner. HR — Herr, Baylor, Hrbek. T — 3:22. A — 55,293. GAME 7 Sunday, October 25 at Minnesota St. Louis 0 2 0 0 0 0 0 0 0 0 2 6 1 |
| Tudor, Horton (5), Forsch (6), Dayley (6), Tunnell (7) and Peña. Straker, Schatzeder (4), Berenguer (6), Reardon (9) and Laudner. HR.— Herr, Baylor, Hrbek. T.— 3:22. A.— 55,293. GAME 7 Sunday, October 25 at Minnesota St. Louis 0 2 0 0 0 0 0 0 0 0 0 2 6 1 |
| Straker, Schatzeder (4), Berenguer (6), Reardon (9) and Laudner. HR — Herr, Baylor, Hrbek. T — 3:22. A — 55,293. GAME 7 St. Louis 0 2 0 0 0 0 0 0 0 0 0 0 0 0 0 2 6 1 |
| HR — Herr, Baylor, Hrbek. T — 3:22. Å — 55,293. EAME 7 Sunday, October 25 at Minnesota St. Louis 0 2 0 0 0 0 0 0 0 0 0 0 2 6 1 |
| GAME 7 Sunday, October 25 at Minnesota St. Louis 0 2 0 0 0 0 0 0 0 0 0 0 0 0 0 0 0 0 0 0 |
| St. Louis 0 2 0 0 0 0 0 0 0 0 0 0 1 |
| St. Louis 0 2 0 0 0 0 0 0 0 0 0 0 1 |
| |
| Minnesota 0 1 0 0 1 1 0 1 x — 4 10 0 |
| |
| WP — Viola. LP — Cox. Save — Reardon. |
| Magrane, Cox (5), Worrell (6) and Lake. |
| Viola, Reardon (9) and Laudner. |

0 0 0 0 0 0 0 0 2 0 — 0 0 0 0 0 0 3 1 0 x —

2

4 10

Thursday, October 22 at St. Louis

| T — 2:45. A | — 55,347. | | | | | | | | | | | |
|---------------|--|-----|------|-------------|------|------------|------|---|-----|-----|----|---|
| GAME 4 | Wednesday, | 0ct | ober | r 21 | at S | it. Lo | ouis | | | | | |
| Minnesota | 0 | 0 | 1 | 0 | 1 | 0 | 0 | 0 | 0 – | - 2 | 7 | 1 |
| St. Louis | 0 | 0 | 1 | 6 | 0 | 0 | 0 | 0 | х — | - 7 | 10 | 1 |
| WP - Forscl | LP — Viola. | Sa | ve - | – Da | yley | <i>l</i> . | | | | | | |
| Viola, Schatz | WP — Forsch. LP — Viola. Save — Dayley. Viola, Schatzeder (4), Niekro (5), Frazier (7) and Laudner, Butera (8). | | | | | | | | | | | |
| Mathews, For | sch (4), Dayley | (7) | and | Peñ | a. | | | | | | | |

HR — Gagne, Lawless. T — 3:11. A — 55,347.

DID YOU Know?

...that in 1991, the Twins became the first team in major league history to go from last place the previous season to World Champions the next.

GAME 1



1991 AMERICAN LEAGUE CHAMPIONSHIP SERIES

Twins vs. Toronto Blue Jays

| BLUE JAYS: | AVG | G | AB | R | Н | 2B | 3B | HR | RBI | ВВ | SO | SB |
|---|----------------------------|-----------------------|--|--|--|-----------------------|-----------------------|---------------------------|------------------------------|--|----------------------------|---------------------------------|
| Alomar, 2b | .474 | 5 | | 3 | | 0 | 0 | 0 | 4 | 2 | 3 | 2 |
| MIUIIIdi, ZU | | <u>5</u> | 19 22 | <u>2</u> | 9 8 | | | | | | | |
| White, cf | .364 | 5 | | 5 | | <u>ļ</u> | 0 | 0 | <u>Ų</u> | | 3 | 3 |
| Gruber, 3b | .286 | 5 | 21 | 1 | 6 | l | 0 | 0 | 4 | 0 | 4 | 1 |
| Borders, c | .263 | 5 | 19 | 0 | 5 | 1 | 0 | 0 | 2 | 0 | 0 | 0 |
| Carter, rf-dh | .263 | 5 | 19 | 3 | 5 | 2 | 0 | 1 | 4 | 1 | 5 | 0 |
| Wilson, pr-If | .250 | 3 | 8 19 | 1 | 2 | 0 | 0 | 0 | n | 1 | 3 | ····i |
| Olerud, 1b | .158 | 5 | 10 | ·····i | 3 | 0 | 0 | Ö | | | | 0 |
| | .125 | 5 5 | 16 | ····- ; | | 0 | | 0 | | | ···· | 0 |
| Lee, ss | | | 10 | | 2 | | 0 | <u>V</u> | 0 | <u>1</u> | 5 | |
| Mulliniks, dh-ph | .125 | 5 | 8 | <u>l</u> | <u>l</u> | 0 | 0 | 0 | 0 | 3 | 0 | 0 |
| Maldonado, If-rf | .100 | 5 | 20 | 1 | 2 | 1 | 0 | 0 | 1 | 1 | 6 0 | 0 |
| Ducey, pr-rf | .000 | 1 | 1 | 0 | 0 | 0 | 0 | 0 | 0 | 0 | 0 | 0 |
| Tabler, ph-dh | .000 | 2 | 1 | 0 | 0 | 0 | 0 | 0 | 0 | 1 | 0 0 | 0 |
| Gonzales, pr-ss | | 2 | 0 | 0 | 0 | 0 | 0 | 0 | 0 | 0 | | 0 |
| Totals | .249 | 5 | 173 | 19 | 43 | 6 | Ö | 1 | 18 | 15 | 30 | 7 |
| | | | | | | | | | | | | |
| Pitchers: | W | L | ERA | | S CG | SHO | SV | IP | H | R ER | BB | SO |
| Henke | 0 | 0 | 0.00 | 2 | 0 0 | 0 | 0 | 2.2 | 0 | 0 0 | 1 | 5 |
| Acker | 0 | 0 | 0.00 | 1 | 0 0 | 0 | 0 | 0.2 | 1 | 0 0 | 0 | 1 |
| Wells | 0 | 0 | 2.35 | 4 | 0 0 | 0 | 0 | 7.2 | 6 | 2 2 | 2 | q |
| Key | 0 | 0 | 3.00 | 1 | 1 0 | 0 | 0 | 6.0 | 5 | 2 2 | ······ī | ······j |
| Cuzmán | | ÿ | 3.18 | ····• | 1 0 | 0 | | 5.2 | y | · | ······ | |
| Guzmán | <u>†</u> | V | 3.18 | | Ť | | | 5.2 | 4 | .4 | | <u>'</u> |
| Timlin | 0 | | 3.18 | 4 | 0 0 | 0 | <u>V</u> | 5.4 | <u>ə</u> | .4 | | |
| Ward | 0 | <u>l</u> | 6.23 | 2 | 0 0 | 0 | I | 4.1 | 4 | 3 3 | <u>l</u> | 6 |
| Candiotti | 0 | 1 | 8.22 | 2 | 2 0 | 0 | 0 | 7.2 | 17 | 9 7 | 2 | 5 |
| MacDonald | 0 | 0 | 9.00 | 1 | 0 0 | 0 | 0 | 1.0 | 1 | 1 1 | 1 | 0 |
| Stottlemyre | 0 | 1 | 9.82 | 1 | 1 0 | 0 | 0 | 3.2 | 7 | 4 4 | 1 | 3 |
| Totals | 1 | 4 | 4.60 | 5 | 5 0 | Ŏ | 1 | 45.0 | 50 | 27 23 | 15 | 37 |
| iotais | ' | 7 | 4.00 | 3 | 5 0 | U | ' | 40.0 | 30 . | 20 | 10 | 01 |
| TWINS: | AVG | G | AB | R | Н | 2B | 3B | HR | RBI | BB | SO | SB |
| Puckett, cf | .429 | 5 | 21 | 4 | 9 7 | 1 | 0 | 2 | 6 | 1 | 4 | 0 |
| Knoblauch, 2b | .350 | 5 | 20 | 5 | 7 | 2 | 0 | 0 | 3 | 3 | 4 3 | 2 |
| | .333 | 5 5 | 20 18 | J | 6 | 4 | | 0 | | 2 | 4 | 2 |
| Mack, rf | | | 10 | 4 | | ļ | i | | | | | |
| Pagliarulo, 3b-ph | .333 | 5 | 15 17 | 4 | 5 | <u>l</u> | 0 | 1 | 3 | 0 | 2 | 0 |
| Davis, dh | .294 | 5 | 17 | 3 | 5 | 2 | 0 | 0 | 2 | 5 | 8 | 1 |
| Harper, c | .278 | 5 | 18 | 1 | 5 | 2 | 0 | 0 | 1 | 0 | 2 | 0 |
| Gladden, If | .261 | 5 | 23 | 4 | 6 | 0 | 0 | 0 | 3 | 1 | 3 | 3 |
| Gagne, ss | .235 | 5 | 17 | ······································ | 4 | 0 | 0 | Ö | i | ······i | 5 5 | ŏ |
| Hrbek, 1b | .143 | 5 | 21 | | 3 | 0 | 0 | 0 | | | | 0 |
| nibek, ib | 143 | | 41 | | | | ñ | <u>v</u> | | | | |
| Leius, 3b | .000 | 3 | 4 | 0 | 0 | 0 | 0 | 0 | <u>Q</u> | <u>ļ</u> | j | 0 |
| Larkin, ph | .000 | 3 | 3 | 0 | 0 | 0 | 0 | 0 | 0 | 0 | 1 | 0 |
| Ortiz, c | .000 | 3 | 3 | 0 | 0 | 0 | 0 | 0 | 0 | 0 | 0 | 0 |
| Sorrento, ph | .000 | 1 | 1 | 0 | 0 | 0 | 0 | 0 | 0 | 0 | 1 | 0 |
| Newman, 3b-ss | | 2 | <u>.</u> | 0 | 0 | 0 | | 0 | 0 | 0 | <u>.</u> | 0 |
| Brown, pr | | ·····- <u>†</u> ···· | 0 | ĭ | 0 | 0 | 0 | 0 | 0 | 0 | 0 0 | 0 |
| | .276 | 5 | 181 | 27 | 50 | 9 | 1 | 3 | 25 | 15 | 37 | 8 |
| Totals | .2.10 | • | | | | - | | - | | | | - |
| | | | ERA | G (| S CG | SHO | SV | IP | H | R ER | BB | SO |
| Pitchers: | W | L | | | | 0 | 0 | 5.2 | 1 | 0 0 | 4 | 4 |
| Pitchers: | W 1 | 0 | 0.00 | 2 | 0 0 | 0 | | | | | | |
| Pitchers: West | 1 0 | 0 | | | | 0 | | 5.1 | 2 | | 0 | 3 |
| Pitchers: West Willis | 1 0 | 0 | 0.00 | | | 0 | | 5.1 3.1 | 2 | | 0 | 3 |
| Pitchers: West Willis Aguilera | 1 | 0 | 0.00 0.00 0.00 | 3 | 0 0 0 0 | 0 0 | 0 | 5.1 3.1 | 1 | 0 0 0 0 | 0 0 | |
| Pitchers: West Willis Aguilera Guthrie | 1 0 0 1 | 0 | 0.00 0.00 0.00 0.00 | 3 | 0 0 0 0 | 0 0 0 | | 2.2 | 1 | 0 0 0 0 0 0 | 0 0 0 | C |
| Pitchers: Nest Willis Aguilera Juthrie Bedrosian | 1 0 0 1 | 0 | 0.00 0.00 0.00 0.00 0.00 | 3 3 2 2 | 0 0 0 0 0 0 0 0 | 0 0 0 0 | 0 3 0 | 2.2 1.1 | 1 | 0 0 0 0 0 0 2 0 | 0 0 | (|
| Pitchers: West West Willis Aguilera Guthrie Bedrosian | 1 0 0 1 0 2 | 0 | 0.00 0.00 0.00 0.00 0.00 4.05 | 3 | 0 0 0 0 0 0 0 0 2 0 | 0 0 0 0 0 | 0 3 0 0 | 2.2 1.1 13.1 | 1 0 3 17 | 0 0 0 0 0 0 2 0 6 6 | 0 0 0 | 0 2 7 |
| Pitchers: West Willis Aguilera Guthrie Bedrosian Morris | 1 0 0 1 | 0 | 0.00 0.00 0.00 0.00 0.00 4.05 | 3 3 2 2 | 0 0 0 0 0 0 0 0 2 0 | 0 0 0 0 | 0 3 0 | 2.2 1.1 | 1 0 3 17 | 0 0 0 0 0 0 2 0 | 0 0 0 | 0 2 7 |
| Pitchers: West Willis Aguilera Guthrie Bedrosian Morris Erickson | 1 0 0 1 0 2 | 0 0 0 0 0 | 0.00 0.00 0.00 0.00 0.00 4.05 4.50 | 3 3 2 2 2 2 | 0 0 0 0 0 0 0 0 2 0 1 0 | 0 0 0 0 0 | 0 3 0 0 0 | 2.2 1.1 13.1 4.0 | 1 0 3 17 3 | 0 0 0 0 0 0 2 0 6 6 2 2 | 0 0 0 2 1 5 | 7 2 2 2 |
| Totals Pitchers: West Willis Aguilera Guthrie Bedrosian Morris Erickson Japanii | 1 0 0 1 0 2 | 0 0 0 0 0 | 0.00 0.00 0.00 0.00 0.00 4.05 | 3 3 2 2 | 0 0 0 0 0 0 0 0 2 0 | 0 0 0 0 0 | 0 3 0 0 | 2.2 1.1 13.1 | 1 0 3 17 3 16 | 0 0 0 0 0 0 2 0 6 6 | 0 0 0 | 3 3 0 2 7 2 9 |

| | | TWINS POSTS | SEASON CLINCHING DATES |
|------|------|--------------|--|
| YEAR | GAME | DATE | DETAILS |
| 1965 | 157 | September 26 | Twins defeated Washington 2-1 at Washington |
| 1969 | 153 | September 22 | Twins defeated Kansas City 4-3 at Kansas City |
| 1970 | 154 | September 22 | Twins defeated Oakland 5-3 at Oakland |
| 1987 | 157 | September 28 | Twins defeated Texas 5-3 at Texas |
| 1991 | 155 | September 29 | Twins lost 2-1 at Toronto while Chicago lost 2-1 to Seattle |
| 2002 | 150 | September 15 | Twins won 5-0 at Cleveland while Chicago lost 8-4 to New York |
| 2003 | 157 | September 23 | Twins won 4-1 vs. Cleveland while Chicago and Kansas City lost |
| 2004 | 150 | September 20 | Twins defeated Chicago 8-2 at Chicago |
| 2006 | 156 | September 25 | Twins defeated Kansas City 3-2 to clinch a playoff spot, eventually Division title on 10/1 |
| 2009 | 163 | October 6 | Twins defeated Detroit 6-5 in 12 innings in Central Division Tiebreaker game |
| 2010 | 151 | September 21 | Twins defeated Cleveland 6-4, 91st win of season, Gardenhire's 800th career win |
| 2017 | 158 | September 27 | Twins lost to Cleveland 2-4 while White Sox defeated Angels 6-4 |
| 2019 | 158 | September 25 | Twins defeated Detroit 5-1 while White Sox defeated Indians 8-3 |
| 2020 | 60 | September 27 | Twins lost to Cincinnati 3-5 but the White Sox also lost to the Cubs 8-10 |

1991 ALCS CONTINUED

GAME 1 Tuesday, October 8 at Minnesota 0 0 0 1 0 3 0 0 0 — 2 2 1 0 0 0 0 0 x — Toronto Minnesota 5 11 WP - Morris. LP - Candiotti. Save - Aguilera.

Candiotti, Wells (3), Timlin (6) and Borders. Morris, Willis (6), Aguilera (8) and Harper, Ortiz (8).

T — 3:17. A — 54,766.

GAME 2

 Wednesday, October 9 at Minnesota

 1
 0
 2
 0
 0
 2
 0
 0
 —

 0
 0
 1
 0
 0
 1
 0
 0
 0
 —
 Toronto Minnesota 2 5

WP — Guzmán. LP — Tapani. Save — Ward. Guzmán, Henke (6), Ward (8) and Borders. Tapani, Bedrosian (7), Guthrie (7) and Harper. T — 3:02. A — 54,816.

GAME 3 Minnesota Toronto

WP — Guthrie. LP — Timlin. Save — Aguilera.

Erickson, West (5), Willis (7), Guthrie (9), Aguilera (10) and Ortiz, Harper (10).

Key, Wells (7), Henke (8), Timlin (10) and Borders. HR — Carter, Pagliarulo. T — 3:36. A — 51,454.

GAME 4 Saturday, October 12 at Toronto

Minnesota 0 0 0 4 0 2 111— 0 1 0 0 0 1 0 0 1 — Toronto

WP — Morris. LP — Stottlemyre.

Morris, Bedrosian (9) and Harper. Stottlemyre, Wells (4), Acker (6), Timlin (7), MacDonald (9) and Borders.

HR - Puckett. T - 3:15. A - 51,526.

 Sunday, October 13 at Toronto

 1
 1
 0
 0
 0
 3
 0
 3
 0
 ...

 0
 0
 3
 2
 0
 0
 0
 0
 0
 ...
 Minnesota 0 3 0 — 8 5

Toronto

9 WP — West. LP — Ward. Save — Aguilera. Tapani, West (5), Willis (8), Aguilera (9) and Harper, Ortiz (9).

Candiotti, Timlin (6), Ward (6), Wells (8) and Borders. HR — Puckett. T — 3:29. A — 51,425.



1991 WORLD SERIES

Twins vs. Atlanta Braves

| RAVES: | AVG | G | AB | R | Н | 2B | | | R RBI | BB | SO | SB |
|-----------------|--------------|-----------|----------|------------------|------------------|-------------|------------|----------------------|------------|-------------|--|----------|
| emke, 2b | .417 | 6 | 24 | 4 | 10 6 | 1 | 3 | 0 |) 4 | 2 | 4 | 0 |
| lelliard, ss | .375 | 7 | 16 | 0 | 6 | 1 | 0 | 0 0 |) 4 | 1 | 2 | 0 |
| endleton, 3b | .367 | 7 | 30 | 6 | 11 | 3 | 0 | 2 | 2 3 | 3 | 1 | 0 |
| lant, cf | .267 | 7 | 30 | 3 | 8 | 0 | 1 | 0 |) 4 | 2 | 3 | 1 |
| ustice, rf | .259 | 7 | 27 | 5 | 7 | 0 | 0 |) 2 | 2 6 | 5 | 5 | 2 |
| readway, 2b-ph | .250 | 3 | 4 26 | 1 | 1 | 0 | 0 0 | 0 | 0 3 | 1 | 5 2 | 0 |
| mith, dh-lf | .231 | 7 | 26 | 5 | 6 | 0 | 0 | 3 | 3 | 3 | 4 | 1 |
| llson, c | .222 .190 | 7 | 27 21 | 3 | 6 | 2 | 0 | 0 |) 1 | 5 | 4 | 1 |
| lunter, lf-1b | .190 | 7 | 21 | 2 | 4 | 1 | 0 | 1 | 3 | 0 | 2 | 0 |
| llauser, ss-ph | .167 | 5 | 6 | 0 | 1 | 0 | 0 | 0 |) 0 | 1 | 1 | 0 |
| ream, 1b | .125 | | 24 | 0 | 3 | 0 2 0 | | |) 0 | 3 0 | 4 | 0 0 |
| very, p | .000 | 7 2 | 3 | 0 | 3 0 | 0 | 0 | 0 |) 0) 0 | 0 | 4 2 | 0 |
| iregg, ph | .000 | 4 | 3 | 0 | 0 | 0 | | | | 0 | 2 | 0 |
| llavine, p | .000 | 2 | 2 | 0 | 0 | 0 | | | | 0 | 0 | 0 |
| litchell, lf-pr | .000 | 3 | 2 | 0 | 0 | 0 | | 0 | | 0 | 1 | 0 |
| moltz, p | .000 | 2 | 2 2 | 0 | 0 | 0 | 0 | 0 |) 0 | 0 | 1 | 0 |
| abrera, ph-c | .000 | 2 | 1 | 0 0 | 0 0 | 0 | 0 |) 0) 0 |) 0) 0 | 0 0 0 | 0 | 0 0 |
| lancy, p | .000 | 3 | 1 | 0 | 0 | 0 | 0 | 0 |) 0 | 0 | 1 | 0 |
| eibrandt, p | | 2 | 0 | 0 | 0 | 0 | 0 | | | 0 | 0 | 0 |
| Mercker, p | | 2 | 0 | 0 | 0 | 0 | | |) 0 | | 0 | 0 |
| eña, p | | 3 | 0 | 0 0 | 0 | 0 | 0 | 0 |) 0) 0 | 0 | 0 | 0 |
| t. Claire, p | | 1 | 0 | 0 | 0 0 0 | 0 | 0 0 |) ()) ()) () |) 0 | 0 0 0 | 0 0 0 | 0 |
| tanton, p | | 5 | | 0 | 0 | | | |) 0 | | | 0 |
| Villard, ph | .000 | 1 | 0 0 | 0 | 0 | 0 | 0 |) C |) 1 | 0 | 0 0 | 0 |
| Vohlers, p | | 3 | 0 | 0 | 0 | ō | | | | 0 | 0 | 0 |
| otals | .253 | 7 | 249 | 29 | 63 | 10 | | . 8 | | | 39 | 5 |
| itchers: | w | 1 | ERA | G | GS | CG SH | IO SV | IP. | н | R ER | ВВ | SO |
| tanton | 1 | 0 | 0.00 | 5 | 0 | 0 | 0 0 | | 5 | 0 0 | | 7 |
| Vohlers | Ö | | 0.00 | 3 | 0 | Ö | 0 0 | | 2 | 0 0 | | ······ |
| lercker | Ö | 0 | 0.00 | | | 0 | 0 0 | | | 0 0 | | ······i |
| moltz | 0 | 0 | 1.26 | 2 2 2 3 | 0 2 2 0 | 0 | 0 0 | | 0 13 | | | 11 |
| lavine | i | <u>v</u> | 2.70 | 5 | | 1 | 0 0 | | 8 | 2 2 6 4 | | ž |
| eña | Ö | ···†····· | 3.38 | 5 | . | 0 | 0 0 | | 6 | 2 2 | 3 | 8 7 |
| very | | 0 | 3.46 | | 2 | | | | 10 | 6 5 | | |
| Slancy | <u>V</u> | | 4.15 | 2 3 | 0 | 0 | 0 0 0 0 | | 3 | | ······································ | 8 2 |
| t. Claire | 0 | | 9.00 | | V | 0 | 0 0 | | J | 44 | 0 | |
| eibrandt | 0 | | 1.25 | 1 | 0 | 0 | 0 0 | | 1 8 | 5 5 | 1 | 0 |
| otals | 3 | | 2.89 | 7 | 7 | 1 | 0 0 | | 56 | 24 21 | 21 | <u>ع</u> |



Members of the 1991 World Series Champion Twins gathered for a 30th reunion at Target Field on August 14, 2021.

1991 WORLD SERIES CONTINUED

| TWINS: | AVG | G | AB | R | Н | 1 2 | B | 3B | HR | RBI | BB | SO | SB |
|--------------------|--------------|---|------|--------|----|------|--------|-----|------|--------|--------|--------|----|
| Larkin ph | .500 | 4 | 4 | 0 | 2 | | 0 | 0 | 0 | 1 | 0 | 0 | 0 |
| Newman ph-3b-2b-pr | .500 | 4 | 2 | 0 | 1 | | | 1 | 0 | 1 | | | 0 |
| Harper c-ph | .381 | 7 | 21 | 2 | 8 | | 0 2 | 0 | 0 | 1 | 0 2 | 0 2 | 0 |
| Leius 3b-ph-ss | .357 | 7 | 14 | 2 | 5 | | 0 | 0 | 1 | 2 | 1 | 2 | 0 |
| Knoblauch 2b | .308 | 7 | 26 | 3 | 8 | | 1 | 0 | 0 | 2 | 4 | 2 | 4 |
| Pagliarulo ph-3b | .273 | 6 | 11 | 1 | 3 | | 0 | 0 | 1 | 2 | 1 | 2 | 0 |
| Puckett cf | .250 | 7 | 24 | 4 | 6 | | 0 | 1 | 2 | 4 | 5 | 7 | 1 |
| Bush ph-rf | .250 | 3 | 4 | 0 | 1 | | 0 | 0 | 0 | 0 | 0 | 1 | 0 |
| Gladden If | .233 | 7 | 30 | 5 | 7 | | 2 | 2 | 0 | 0 | 3 | 4 | 2 |
| Davis dh-ph-rf | .222 .200 | 6 | 18 | 4 | 4 | | 0 | 0 | 2 | 4 | 3 2 | 3 | 0 |
| Ortiz c | .200 | 3 | 5 | 0 | 1 | | 0 | 0 | 0 | 1 | 0 | 1 | 0 |
| Gagne ss | .167 | 7 | 24 | 1 | 4 | | 1 | 0 | 1 | 3 | 0 | 7 | 0 |
| Mack rf | .130 | 6 | 23 | 0 | 3 | | 1 | 0 | 0 | 1 | 0 | 7 | 0 |
| Hrbek 1b | .115 | 7 | 26 | 2 | 3 | | 1 | 0 | 1 | 2 | 2 | 6 | 0 |
| Brown pr-rf-cf | .000 | 3 | 2 | 0 | C | | 0 | 0 | 0 | 0 | 0 | 0 | 0 |
| Morris p | .000 | 3 | 2 | 0 | C |) | 0 | 0 | 0 | 0 | 0 | 1 | 0 |
| Sorrento ph-1b | .000 | 3 | 2 | 0 | C | | 0 | 0 | 0 | 0 | 1 | 2 | 0 |
| Aguilera p-ph | .000 | 4 | 1 | 0 | | | 0 | 0 | 0 | 0 | 0 | 0 | 0 |
| Erickson p | .000 | 2 | 1 | 0 | |) | 0 | 0 | 0 | 0 | 0 | 1 | 0 |
| Tapani p | .000 | 2 | 1 | 0 | C | | 0 | 0 | 0 | 0 | 0 | 0 | 0 |
| Bedrosian p | | 3 | 0 | 0 | C | | 0 | 0 | 0 | 0 | 0 | 0 | 0 |
| Guthrie p | | 4 | 0 | 0 | C |) | 0 | 0 | 0 | 0 | 0 | 0 | 0 |
| Leach p | | 2 | 0 | 0 | C | | 0 | 0 | 0 | 0 | 0 | 0 | 0 |
| West p | | 2 | 0 | 0 | C | | 0 | 0 | 0 | 0 | 0 | 0 | 0 |
| Willis p | | 4 | 0 | 0 | C | | 0 | 0 | 0 | 0 | 0 | 0 | 0 |
| Totals | .232 | 7 | 241 | 24 | 56 | i | 8 | 4 | 8 | 24 | 21 | 48 | 7 |
| Pitchers: | W | L | ERA | G | GS | CG S | НО | SV | IP | Н | R ER | | SO |
| Morris | 2 | 0 | 1.17 | 3 | 3 | 1 | . 1 | 0 : | 23.0 | 18 | 3 3 | 9 | 15 |
| Aguilera | 1 | 1 | 1.80 | 4 | 0 | 0 | 0 | 2 | 5.0 | 6 | 1 1 | 1 | 3 |
| Guthrie | 0 | 1 | 2.25 | | 0 | 0 | 0 | 0 | 4.0 | 6 3 | 1 1 | 4 | 3 |
| Leach | 0 | 0 | 3.86 | 4 2 | 0 | 0 | 0 | 0 | 2.1 | 2 | 1 1 | 0 | 2 |
| Tapani | 1 | 1 | 4.50 | 2 | 2 | 0 | 0 | 0 | 12.0 | 13 | 6 6 | 2 | 7 |
| Erickson | 0 | 0 | 5.06 | 2 | 2 | 0 | 0 | 0 | 10.2 | 10 | 7 6 | 4 | 5 |
| Willis | 0 | 0 | 5.14 | 4 | 0 | 0 | 0 | 0 | 7.0 | 6 | 4 4 | 2 | 2 |
| Bedrosian | 0 | 0 | 5.40 | 3 | 0 | 0 | 0 | 0 | 3.1 | 3 | 2 2 | 0 | 2 |
| West | 0 | 0 | INF | 2 | 0 | 0 | 0 | 0 | 0.0 | 2 | 4 4 | | 0 |
| Totals | 4 | 3 | 3.74 | 7 | 7 | 1 | 1 | 2 | 67.1 | 63 | 29 28 | 26 | 39 |

| GAME 1 | Saturday, | Oct | tob | er 1 | 9 at | Min | nes | ota | | |
|-----------|-----------|-----|-----|------|------|-----|-----|-----|---|---|
| Atlanta | | 0 | 0 | 0 | 0 | 0 | 1 | 0 | 1 | Ī |
| Minnesota | | 0 | 0 | 1 | 0 | 3 | 1 | 0 | 0 | |

WP - Morris. LP - Leibrandt. Save - Aguilera. Leibrandt, Clancy (5), Wohlers (7), Stanton (8) and Olson. Morris, Guthrie (8), Aguilera (8) and Harper. HR — Gagne, Hrbek. T — 3:00. A — 55,108.

| GAME 2 | Sunday, Oct | obe | r 20 | at M | inn | esot | a | | | | | | |
|-------------|-------------|-----|------|------|-----|--------|----|---|---|---|---|---|-----|
| Atlanta | 0 | 1 | 0 | 0 | 1 | 0 | 0 | 0 | 0 | _ | 2 | 8 | 1 |
| Minnesota | 2 | . 0 | 0 | 0 | 0 | 0 | 0 | 1 | X | _ | 3 | 4 | - 1 |
| WP — Tapani | | ne. | Sav | re — | Agı | uilera | а. | | | | | | |

0 —

Glavine and Olson Tapani, Aguilera (9) and Harper. HR — Davis, Leius. T — 2:37. A — 55,145.

| GAME 3 | Tu | esd | ay, O | ctol | oer | 22 a | it Atl | ant | a | | | | | | | |
|--------------|----|-----|-------|-------|-----|------|--------|-----|---|---|---|---|---|---|----|---|
| Minnesota | 1 | 0 | 0 | 0 | 0 | 0 | - 1 | 2 | 0 | 0 | 0 | 0 | _ | 4 | 10 | 1 |
| Atlanta | 0 | 1 | 0 | 1 | 2 | 0 | 0 | 0 | 0 | 0 | 0 | 1 | _ | 5 | 8 | 2 |
| WP — Clancy. | LP | _ | Agu | ilera | ١. | | | | | | | | | | | |

Erickson, West (5), Leach (5), Bedrosian (6), Willis (8), Guthrie (10), Aguilera (12) and Ortiz, Harper (8).

Avery, Peña (8), Stanton (10), Wohlers (12), Mercker (12), Clancy (12) and Olson.

HR - Justice, Smith, Puckett, Davis. T - 4:04. A - 50,878.

| GAME 4 | Vednesc | lay, | Oct: | ober | 23 a | at A | tlant | a |
|--------|-------------|------|------|------|------|------|-------|---|
| | | | | | | | | |

| Minnesota | 0 | 1 | 0 | 0 | 0 | 0 | 1 | 0 | 0 | _ | 2 | 7 | 0 |
|-----------|------|---|---|---|---|---|---|---|---|---|---|---|---|
| Atlanta | 0 | 0 | 1 | 0 | 0 | 0 | 1 | 0 | 1 | _ | 3 | 8 | 0 |
| | | | | | | | | | | | | | |

WP — Stanton. LP — Guthrie.

Morris, Willis (7), Guthrie (8), Bedrosian (9) and Harper. Smoltz, Wohlers (8), Stanton (8) and Olson.

HR — Pendleton, Pagliarulo. T — 2:57. A — 50,878.

Thursday, October 24 at Atlanta GAME 5

0 0 0 0 0 3 Minnesota 0 0 0 0 4 1 0 6 3 x — 14 17 WP - Glavine. LP - Tapani.

Tapani, Leach (5), West (7), Bedrosian (7), Willis (8) and Harper, Ortiz (8). Glavine, Mercker (6), Clancy (7), St. Claire (9) and Olson, Cabrera (9).

HR — Justice, Smith, Hunter. T — 2:59. A — 50,878.

GAME 6
 Saturday, October 26 at Minnesota

 0
 0
 0
 2
 0
 1
 0
 0

 2
 0
 0
 0
 1
 0
 0
 0
 0 0 — Atlanta Minnesota 01—

WP - Aguilera. LP - Leibrandt. Avery, Stanton (7), Peña (9), Leibrandt (11) and Olson. Erickson, Guthrie (7), Willis (7), Aguilera (10) and Ortiz, Harper (7).

HR — Pendleton, Puckett. T — 3:36. A — 55,155.

GAME 7

Sunday, October 27 at Minnesota 0 0 0 0 0 0 0 0 0 0 0 Atlanta 0 — 0 0 0 0 0 0 0 1 — 1 10 Minnesota 0 0 0 WP - Morris. LP - Peña.

Smoltz, Stanton (8), Peña (9) and Olson. Morris and Harper.

T — 3:23. A — 55,118.





2002 AMERICAN LEAGUE DIVISION SERIES

Twins vs. Oakland Athletics

| ATHLETICS: | AVG | G | AB | R | Н | 2B | 3B | HR | RBI | BB | SO | SB |
|---------------|------|---|----------|-----|------|-----|----|------|-----|-------|----|----|
| Byrnes | .000 | 2 | 1 | 0 | 0 | 0 | 0 | 0 | 0 | 0 | 1 | 0 |
| Chavez | .381 | 5 | 21 | 3 | 8 | 0 | 0 | 1 | 5 | 2 | 1 | 0 |
| Durham | .333 | 5 | 21 | 7 | 7 | 3 | 0 | 2 | 2 | 2 | 4 | 1 |
| Dye | .400 | 5 | 20 19 | 3 | 8 | 2 | 0 | 1 | 1 | 1 | 5 | 0 |
| llis | .368 | 5 | 19 | 1 | 7 | 2 | 0 | 1 | 4 | 1 | 2 | 0 |
| latteberg | .500 | 5 | 14 | 5 | 7 | 2 | 0 | 1 | 3 | 3 | 0 | 0 |
| Hernandez | .059 | 5 | 17 | 0 | 1 | 0 | 0 | 0 | 0 | 0 | 4 | 0 |
| ustice | .238 | 5 | 21 | 2 | 5 | 1 | 1 | 0 | 4 | 0 | 4 | 0 |
| .ong | .167 | 5 | 18 | 1 | 3 | 0 | 0 | 1 | 1 | 1 | 2 | 0 |
| Mabry | .000 | 2 | 2 | 0 | 0 | 0 | 0 | 0 | 0 | 0 | 1 | 0 |
| Nyers | .000 | 2 | 1 | 0 | 0 | 0 | 0 | 0 | 0 | 0 | 1 | 0 |
| Piatt | .333 | 3 | 3 | 0 | 1 | 1 | 0 | 0 | 0 | 0 | 1 | 0 |
| Saenz | .000 | 1 | 0 | 0 | 0 | 0 | 0 | 0 | 0 | 1 | 0 | 0 |
| lejada 💮 💮 | .143 | 5 | 21 | 3 | 3 | 1 | 0 | 1 | 4 | 1 | 7 | 0 |
| /elarde | .600 | 4 | 5 | 1 | 3 | 1 | 0 | 0 | 1 | 0 | 1 | 0 |
| Totals | .288 | 5 | 184 | 26 | 53 | 13 | 1 | 8 | 25 | 12 | 34 | 1 |
| Pitchers: | W | L | ERA | G (| S CG | SHO | SV | IP | Н | R ER | BB | SO |
| Bowie | 0 | 0 | 0.00 | 1 | 0 0 | 0 | 0 | 1.1 | 0 | 0 0 | 0 | 3 |
| Bradford | 0 | 0 | 0.00 | 2 | 0 0 | 0 | 0 | 3.0 | 1 | 0 0 | 0 | 1 |
| Hudson | 0 | 1 | 6.23 | 2 | 2 0 | 0 | 0 | 8.2 | 13 | 11 6 | 4 | 8 |
| (och | 0 | 0 | 9.00 | 3 | 0 0 | 0 | 1 | 3.0 | 5 | 3 3 | 2 | 3 |
| idle | 0 | 0 | 9.00 | 1 | 0 0 | 0 | 0 | 1.0 | 2 | 1 1 | 0 | 0 |
| illy | 0 | 1 | 13.50 | 2 | 0 0 | 0 | 0 | 4.0 | 10 | 6 6 | 1 | 3 |
| Mecir | 0 | 0 | 0.00 | 1 | 0 0 | 0 | 0 | 1.0 | 0 | 0 0 | 0 | 2 |
| Mulder | 1 | 1 | 2.08 | 2 | 2 0 | 0 | 0 | 13.0 | 14 | 3 3 | 3 | 12 |
| Rincón | 0 | 0 | 0.00 | 2 | 0 0 | 0 | 0 | 3.0 | 2 | 0 0 | 0 | 2 |
| ito. | 1 | 0 | 4.50 | 1 | 1 0 | 0 | 0 | 6.0 | 5 | 3 3 | 4 | 8 |
| Totals . | 2 | 3 | 4.09 | 5 | 5 0 | 0 | 1 | 44.0 | 52 | 27 22 | 14 | 42 |

| TWINS: | AVG | G | AB | R | Н | 2B | 3B | HR | RBI | BB | SO | SB |
|---------------|-------|---|-------|-----|-------|-----|----|------|-----|-------|----|----|
| Cuddyer | .385 | 5 | 13 | 1 | 5 | 1 | 0 | 0 | 1 | 3 | 3 | 0 |
| Guzmán | .286 | 5 | 21 | 5 | 6 | 2 | 0 | 1 | 2 | 2 | 4 | 2 |
| Hocking | .500 | 3 | 6 | 0 | 3 | 1 | 0 | 0 | 1 | 0 | 1 | 0 |
| Hunter | .300 | 5 | 20 | 4 | 6 | 4 | 0 | 0 | 2 | 1 | 4 | 0 |
| lones | .250 | 5 | 20 | 3 | 5 | 3 | 0 | 0 | 1 | 1 | 8 | 0 |
| Kielty | .000 | 3 | 4 | 0 | 0 | 0 | 0 | 0 | 0 | 0 | 1 | 0 |
| Koskie | .143 | 5 | 21 | 3 | 3 | 0 | 1 | 1 | 5 | 2 | 6 | 0 |
| _eCroy | .444 | 3 | 9 | 1 | 4 | 0 | 0 | 0 | 1 | 0 | 3 | 0 |
| Mientkiewicz | .250 | 5 | 20 | 3 | 5 | 0 | 0 | 2 | 4 | 1 | 1 | 0 |
| Mohr | 1.000 | 4 | 2 | 1 | 2 | 1 | 0 | 0 | 0 | 1 | 0 | 0 |
| Ortiz | .231 | 4 | 13 | 0 | 3 | 2 | 0 | 0 | 2 | 0 | 5 | 0 |
| Pierzynski | .438 | 5 | 16 | 4 | 7 | 0 | 1 | 1 | 4 | 2 | 2 | 0 |
| Prince | .000 | 1 | 2 | 0 | 0 | 0 | 0 | 0 | 0 | 0 | 2 | 0 |
| Rivas | .250 | 4 | 12 | 2 | 3 | 1 | 0 | 0 | 0 | 1 | 2 | 0 |
| Totals | .291 | 5 | 179 | 27 | 52 | 15 | 2 | 5 | 23 | 14 | 42 | 2 |
| Pitchers: | W | L | ERA | G 6 | is ce | SHO | SV | IP | Н | R ER | BB | SO |
| Fiore | 0 | 0 | 20.25 | 1 | 0 (| 0 | 0 | 1.1 | 4 | 3 3 | 2 | 0 |
| Guardado | 0 | 0 | 13.50 | 2 | 0 (| 0 | 1 | 2.0 | 5 | 3 3 | 1 | 1 |
| Hawkins | 0 | 0 | 0.00 | 3 | 0 (|) 0 | 0 | 2.1 | 0 | 0 0 | 0 | 5 |
| lackson | 0 | 0 | 0.00 | 1 | 0 (|) 0 | 0 | 0.2 | 1 | 0 0 | 0 | 0 |
| ohse. | 0 | 0 | 0.00 | 2 | 0 (| 0 | 0 | 4.0 | 2 | 0 0 | 0 | 5 |
| Mays | 0 | 1 | 14.73 | 1 | 1 (|) 0 | 0 | 3.2 | 9 | 6 6 | 2 | 1 |
| Milton | 1 | 0 | 2.57 | 1 | 1 (|) 0 | 0 | 7.0 | 6 | 2 2 | 1 | 3 |
| Radke | 2 | 0 | 1.54 | 2 | 2 (| 0 (| 0 | 11.2 | 14 | 6 2 | 1 | 7 |
| Reed | 0 | 1 | 7.20 | 1 | 1 (| | 0 | 5.0 | 6 | 4 4 | 2 | 8 |
| Romero | 0 | 0 | 0.00 | 3 | 0 (|) 0 | 0 | 3.1 | 3 | 0 0 | 1 | 2 |
| Santana | 0 | 0 | 6.00 | 2 | 0 (| 0 | 0 | 3.0 | 3 | 2 2 | 2 | 2 |
| | | | | 5 | 5 (| | | | 53 | 26 22 | 12 | 34 |

2002 DIVISION SERIES CONTINUED

Tuesday, October 1 at Oakland 0 1 2 0 0 3 GAME 1 Minnesota 0 3 2 0 0 0 0 Oakland (0 0 0 — WP - Radke. LP - Lilly. Save - Guardado.

0 0 0 —

0 0 x —

9

Radke, Santana (6), Romero (7), Guardado (9) and Pierzynski. Hudson, Lilly (6), Lidle (7), Rincón (8), Mecir (9) and Hernandez. HR-Koskie, Mientkiewicz. T-3:44. A-34,853.

 Wednesday, October 2 at Oakland

 0
 0
 0
 0
 1

 3
 0
 0
 5
 1
 0
 Oakland (

Minnesota

WP - Mulder. LP - Mays. Mays, Fiore (4), Lohse (6), Hawkins (9) and Pierzynski, Prince (6).

Mulder, Bradford (7), Koch (9) and Hernandez. HR-Chavez, Guzmán. T-3:04. A-31,953.

Friday, October 4 at Minnesota

Oakland 0 0 2 0 0 0 0 0 1 2 0 0 0 0 — Minnesota

WP — Zito. LP — Reed. Save — Koch. Zito, Rincón (7), Koch (9) and Hernandez

Reed, Santana (6), Jackson (7), Romero (8), Hawkins (9) and Pierzynski.

HR-Durham, Hatteberg, Long, Dye. T-3:26. A-55,932.



WP - Milton. LP - Hudson. Hudson, Lilly (4), Bowie (7) and Hernandez, Myers (8).

Milton, Lohse (8) and Pierzynski. HR—Tejada, Mientkiewicz. T—3:20. A—55,960.

GAME 5 Minnesota Sunday, October 6 at Oakland 0 1 1 0 0 1 0 0 0 0 0 3 0 0 0 Oakland 0 4 1 0 0 3

WP - Radke, LP - Mulder, Radke, Romero (5), Hawkins (8), Guardado (9) and Pierzynski. Mulder, Bradford (6), Koch (6) and Hernandez, Myers (9). HR-Durham, Ellis, Pierzynski. T-3:23. A-32,146.





2002 AMERICAN LEAGUE CHAMPIONSHIP SERIES

Twins vs. Anaheim Angels

| ANGELS: | AVG | G | AB | R | | H | 2B | 3B | HR | RBI | BB | | SO | SB |
|-----------------|-------|---|----------|----|----|----|-----|----|------|-----|----|----|----|----|
| Anderson | .250 | 5 | 20 | 3 | | 5 | 1 | 0 | 1 | 3 | 1 | | 0 | 0 |
| Eckstein | .286 | 5 | 21 22 | 1 | | 6 | 0 | 0 | 0 | 2 | 0 | | 2 | 0 |
| rstad | .364 | 5 | 22 | 4 | | 8 | 0 | 0 | 1 | 2 | 0 | | 3 | 1 |
| iggins | 1.000 | 3 | 1 | 2 | | 1 | 0 | 0 | 0 | 0 | 0 | | 0 | 0 |
| ullmer | .333 | 4 | 12 | 2 | | 4 | 2 | 0 | 1 | 4 | 0 | | 2 | 0 |
| il Blaus | .000 | 1 | 2 | 0 | | 0 | 0 | 0 | 0 | 0 | 0 | | 1 | C |
| alaus | .316 | 5 | 19 | 4 | | 6 | 0 | 1 | 1 | 2 | 2 | | 5 | 0 |
| (ennedy | .357 | 4 | 14 | 5 | | 5 | 0 | 0 | 3 | 5 | 0 | | 2 | 1 |
| 3. Molina | .214 | 5 | 14 | 0 | | 3 | 0 | 1 | 0 | 2 | 1 | | 2 | (|
| . Molina | .000 | 3 | 1 | 0 | | 0 | 0 | 0 | 0 | 0 | 0 | | 0 | (|
|)choa | .000 | 4 | 4 | 2 | | 0 | 0 | 0 | 0 | 0 | 0 | | 3 | (|
| almeiro almeiro | .000 | 2 | 2 | 0 | | 0 | 0 | 0 | 0 | 0 | 0 | | 1 | (|
| almon | .214 | 5 | 14 | 0 | | 3 | 0 | 0 | 0 | 0 | 3 | | 1 | (|
| piezio | .353 | 5 | 17 | 5 | | 6 | 2 | 0 | 1 | 5 | 2 | | 1 | |
| Vooten | .250 | 3 | 8 | 1 | | 2 | 0 | 0 | 0 | 1 | 0 | | 3 | (|
| otals | .287 | 5 | 171 | 29 | 4 | 9 | 5 | 2 | 8 | 26 | 9 | | 26 | : |
| Pitchers: | W | L | ERA | G | GS | CG | SHO | SV | IP | Н | R | ER | BB | SC |
| ppier | 0 | 1 | 3.48 | 2 | 2 | 0 | 0 | 0 | 10.1 | 10 | 4 | 4 | 4 | |
| Onnelly | 0 | 0 | 8.10 | 3 | 0 | 0 | 0 | 0 | 3.1 | 3 | 3 | 3 | 0 | |
| ackey | 1 | 0 | 0.00 | 1 | 1 | 0 | 0 | 0 | 7.0 | 3 | 0 | 0 | 0 | 7 |
|)rtiz | 1 | 0 | 5.06 | 1 | 1 | 0 | 0 | 0 | 5.1 | 10 | 3 | 3 | 1 | |
| ercival ercival | 0 | 0 | 0.00 | 3 | 0 | 0 | 0 | 2 | 3.1 | 0 | 0 | 0 | 0 | 3 |
| Rodríguez | 2 | 0 | 0.00 | 4 | 0 | 0 | 0 | 0 | 4.1 | 2 | 0 | 0 | 2 | 7 |
| Schoeneweis | 0 | 0 | 0.00 | 1 | 0 | 0 | 0 | 0 | 0.2 | 0 | 0 | 0 | 0 | (|
| Vashburn | 0 | 0 | 1.29 | 1 | 1 | 0 | 0 | 0 | 7.0 | 6 | 1 | 1 | 0 | 1 |
| Veber | 0 | 0 | 3.38 | 3 | 0 | 0 | 0 | 0 | 2.2 | 3 | 1 | 1 | 0 | |
| lotals . | 4 | 1 | 2.45 | 5 | 5 | 0 | 0 | 2 | 44.0 | 37 | 12 | 12 | 7 | 38 |

2002 ALCS CONTINUED

| TWINS: | AVG | G | AB | R | l | 1 | 2B | 3B | HR | RBI | BE | } | SO | SB |
|--------------|--------------|-----|--------------|----|----|----|-----|----|------|-----|----|----|----|----|
| Cuddyer | .200 | 3 | 5 | 0 | | 1 | 0 | 0 | 0 | 0 |] | Į. | 1 | 0 |
| Guzmán | .167 .167 | 5 | 18 | 1 | | 3 | 1 | 0 | 0 | 0 | (|) | 3 | 0 |
| Hunter | .167 | 5 | 18 | 2 | | 3 | 2 | 0 | 0 | 0 | 1 | | 3 | 0 |
| Jones | .100 | 5 | 20 | 0 | | 2 | 1 | 0 | 0 | 2 | (|) | 4 | 0 |
| Kielty | | 4 | 3 | 0 | |) | 0 | 0 | 0 | 1 | 1 | | 2 | 0 |
| Koskie | .278 | 5 | 18 | 3 | | 5 | 2 | 0 | 0 | 2 | 2 |) | 8 | 0 |
| Lamb | .000 | 2 | 0 | 0 | (|) | 0 | 0 | 0 | 0 | (| | 0 | 0 |
| LeCroy | .333 | 1 | 3 | 0 | | 1 | 0 | 0 | 0 | 0 | (|) | 1 | 0 |
| Mientkiewicz | .278 | 5 | 18 | 1 | , | 5 | 1 | 0 | 0 | 2 | 1 | | 2 | 0 |
| Mohr | .417 | 5 | 12 | 3 | | 5 | 1 | 0 | 0 | 0 | (|) | 4 | 1 |
| Ortiz | .313 | 5 | 16 | 0 | | 5 | 1 | 0 | 0 | 2 | (|) | 5 | 0 |
| Pierzynski | .250 .000 | 5 | 16 | 1 | | 4 | 0 | 0 | 0 | 2 | (|) | 2 | 0 |
| Prince | | 1 | 1 | 0 | |) | 0 | 0 | 0 | 0 | (|) | 0 | 0 |
| Rivas | .250 | 5 | 12 | 1 | | 3 | 0 | 0 | 0 | 0 | 1 | | 3 | 0 |
| Totals | .231 | 5 | 160 | 12 | 3 | 7 | 9 | 0 | 0 | 11 | 7 | 1 | 38 | 1 |
| Pitchers: | W | L | ERA | G | GS | CG | SHO | SV | IP | Н | R | ER | BB | SO |
| Guardado | 0 | 0 | 0.00 | 1 | 0 | 0 | 0 | 1 | 1.0 | 0 | 0 | 0 | 1 | 2 |
| Hawkins | 0 | | 20.25 | 4 | 0 | 0 | 0 | 0 | 1.1 | 4 | 3 | 3 | 1 | 1 |
| Jackson | 0 | 0 | 27.00 | 3 | 0 | 0 | 0 | 0 | 1.0 | 5 | 3 | 3 | 2 | 2 |
| Lohse | 0 | 0 | 0.00 | 1 | 0 | 0 | 0 | 0 | 1.0 | 0 | 0 | 0 | 0 | 1 |
| Mays | 1 | 0 | 2.03 | 2 | 2 | 0 | 0 | 0 | 13.1 | 12 | 4 | 3 | 0 | 3 |
| Milton | 0 | 0 | 1.50 2.70 | 1 | 1 | 0 | 0 | 0 | 6.0 | 5 | 1 | 1 | 2 | 4 |
| Radke | 0 | 1 | | 1 | 1 | 0 | 0 | 0 | 6.2 | 5 | 2 | 2 | 1 | 4 |
| Reed | 0 | . 1 | 10.13 | 1 | 1 | 0 | 0 | 0 | 5.1 | 8 | 6 | 6 | 0 | 0 |
| Romero | 0 | 1 | 22.50 | 4 | 0 | 0 | 0 | 0 | 2.0 | 4 | 5 | 5 | 2 | 3 |
| Santana | 0 | 1 | 10.80 | 4 | 0 | 0 | 0 | 0 | 3.1 | 4 | 4 | 4 | 0 | 4 |
| Wells | 0 | 0 | 9.00 | 2 | 0 | 0 | 0 | 0 | 1.0 | 2 | 1 | 1 | 0 | 2 |
| Totals | 1 | 4 | 6.00 | 5 | 5 | 0 | 0 | 1 | 42.0 | 49 | 29 | 28 | 9 | 26 |

| | GAME 1 | Tuesday, O | otober 8 | at Minnesota |
|--|--------|------------|----------|--------------|
|--|--------|------------|----------|--------------|

| Anaheim | 0 | 0 | 1 | 0 | 0 | 0 | 0 | 0 | 0 | _ | 1 | 4 | 0 |
|------------|--------------|----|------|------|-----|------|---|---|---|---|---|---|-----|
| Minnesota | 0 | 1 | 0 | 0 | 1 | 0 | 0 | 0 | X | _ | 2 | 5 | - 1 |
| WP — Mays. | LP — Appier. | Sa | ve – | – Gu | ard | ado. | | | | | | | |

Appier, Donnelly (6), Schoenweis (7), Weber (8) and B. Molina, J. Molina (8). Mays, Guardado (9) and Pierzynski.

T — 2:58. A — 55.562.

Wednesday, October 9 at Minnesota

| Anaheim | 1 | 3 | 0 | 0 | 0 | 2 | 0 | 0 | 0 — | 6 | 10 | 0 |
|------------------------|--------|------|------|--------|-------|-------|------|----|------|---|----|-----|
| Minnesota | 0 | 0 | 0 | 0 | 0 | 3 | 0 | 0 | 0 — | 3 | 11 | - 1 |
| WP - Ortiz. LP - Re | ed. S | ave | _ | Perc | ival | | | | | | | |
| Ortiz Donnelly (6) Rod | rígue: | 7 (7 |) Pe | erciva | al (8 | R) ar | nd R | Mo | lina | | | |

Reed, Santana (6), Romero (7), Hawkins (7), Jackson (9) and Pierzynski. HR — Erstad, Fullmer. T — 3:13. A — 55,990.

Friday, October 11 at Anaheim

| Minnesota | 0 | 0 | 0 | 0 | 0 | 0 | - 1 | 0 | 0 | _ | - 1 | 6 | 0 |
|--------------|-------|-----|-----|-----|---|------|-------|---|---|---|-----|---|---|
| Anaheim | 0 | 1 | 0 | 0 | 0 | 0 | 0 | 1 | Х | _ | 2 | 7 | 0 |
| WD Podríguoz | ID Do | mor | n (| avo | | Doro | levie | | | | | | |

Milton, Hawkins (7), Santana (7), Jackson (7), Romero (7) and Pierzynski.

Washburn, Rodríguez (8), Percival (9) and B. Molina, J. Molina (8). HR — Anderson, Glaus. T — 3:13. A — 44,234.

Saturday, October 12 at Anaheim GAME 4

| Minnesota | U | U | U | U | U | U | U | U | -1 | _ | - 1 | 6 | - 2 |
|---------------------|--------|---|---|---|---|---|---|---|----|---|-----|----|-----|
| Anaheim | 0 | 0 | 0 | 0 | 0 | 0 | 2 | 5 | Х | _ | 7 | 10 | 0 |
| WP - Lackey. LP - I | Radke. | | | | | | | | | | | | |

Radke, Santana (7), Hawkins (8), Romero (8), Jackson (8), Wells (8) and

Lackey, Rodríguez (8), Weber (9) and B. Molina. T — 2:49. A — 44,830.

GAME 5 Sunday, October 13 at Anaheim

| Minnesota | 1 | 1 | 0 | 0 | 0 | 0 | 3 | 0 | 0 | _ | 5 | 9 | 0 |
|----------------------|------|------|-----|---|---|---|----|---|---|---|----|----|---|
| Anaheim | 0 | 0 | 1 | 0 | 2 | 0 | 10 | 0 | Х | _ | 13 | 18 | 0 |
| WP — Rodríguez. LP — | - Sa | ntaı | ıa. | | | | | | | | | | |

Mays, Santana (6), Hawkins (7), Romero (7), Wells (7), Lohse (8) and

Pierzynski, Prince (8). Appier, Donnelly (6), Rodríguez (7), Weber (8), Percival (9) and B. Molina, J. Molina (8).

HR — Kennedy (3), Spiezio. T — 3:30. A — 44,835.





YANKEES.

2003 AMERICAN LEAGUE DIVISION SERIES

Twins vs. New York Yankees

| | AVG | G AB | | | 2B | 3B H | | ВВ | SO | S |
|--|---|--|---------------------------------|---|----------------------------|---|----------------------------------|---------------------------------|-------------------|-----|
| oone | .200 | 4 15 | 1 | 3 | 1 | 0 | 0 0 | 0 | 3 | |
| ellucci | .000 | 1 0 4 16 | 0 | 0 | 0 | 0 | 0 0 | 0 2 | 0 | |
| iambi | .250 | 4 16 | 1 | 4 | 2 | 0 | 0 2 | 2 | <u>0</u> 5 | |
| eter | .429 | 4 14 | | | | | ĭ | | ···· | |
| | | 414 | | <u>p</u> | <u>y</u> | <u>V</u> | ļģ. | 4 | | |
| ohnson | .077 | 4 13 | 2 | <u>I</u> | <u>l</u> | 0 | 0 2 | 3 | 2 | |
| latsui | .267 | 4 15 | 2 | 4 | 1 | 0 | 1 3 | 2 | 3 | |
| osada | .176 | 4 17 | 1 | 3 | 1 | 0 | 0 0 | 0 | 6 | |
| | .333 | 4 12 | | | ····· | | 0 0 | | 0 | |
| ivera | | 412 | | | <u>v</u> | | | 1 | | |
| ierra | .000 | 1 2 | U | U | 0 | | 0 0 | 0 | 0 | |
| oriano | .368 | 4 19 | 2 | 7 | 1 | 0 | 0 4 | 0 | 6 | |
| lilliams | .400 | 4 15 | 3 | 6 | 2 | | 0 3 | 2 | 2 | |
| otals | .275 | 4 138 | 16 | 38 | 9 | Ö | 2 15 | 14 | 29 | |
| itchers: | W | L ERA | G G | | SHO | SV IP | | R ER | | S |
| lemens | | 0 1.29 | | 3 <u>66</u> 1 0 | 3 nu | 0 7.0 | <u>n</u> | 1 1 | | 3 |
| | | | ····· | | | | | | ···· | |
| eredia | 0 | 0 0.00 | 1 | 0 0 | 0 | 0 2.0 | 1 | 0 0 | I | |
| ussina | 0 | 1 3.86 | 1 | 1 0 | 0 | 0 7.0 | 7 | 3 3 | 3 | |
| elson | 0 | 0 | 1 | 0 0 | 0 | 0 0.0 | 0 | 0 0 | i | |
| | | 0 1.29 | | | v | | y | | | 1 |
| ettitte | | U 1.29 | <u>†</u> | 1 0 | <u>V</u> | 0 7.0 | 4 | | 5 | |
| vera | 0 | 0 0.00 | 2 | 0 0 | 0 | 2 4.0 | 0 | . 0 0 | 0 | |
| ells | 1 | 0 1.17 | 1 | 1 0 | 0 | 0 7.2 | 8 | 1 1 | 0 | |
| hite | 0 | 0 0.00 | 1 | 0 0 | 0 | 0 1.1 | 1 | 0 0 | 0 | |
| itals | 3 | 1 1.50 | | 4 O | 0 | 2 36.0 | 26 | 6 6 | | 3 |
| | | | - | | | | | | | |
| WINS: | AVG | G AB | R | Н | 2B | 3B H | | BB | SO | S |
| ıddyer | .250 | 1 4 | 0 | 1 | 0 | 0 | 0 1 | 0 | 3 | |
| ird | .000 | 1 1 | 0 | 1 0 | 0 | 0 | 0 1 0 0 | 0 | 1 | |
| | | | o | | 0 | | 0 0 | | ·····- | |
| ómez | .000 | 1 0 | U | 0 | | U | V | 0 | 0 | |
| uzmán | .154 | 4 13 | 1 | 2 | 0 | 0 | 0 0 | 1 | 2 | |
| ocking | .000 | 1 0 | 0 | 0 | 0 | 0 | 0 0 | 0 | 0 | |
| unter | .429 | 4 14 | | 6 | 0 | ····· | 1 2 | | 2 | |
| | | | | <u>%</u> | | | <u> </u> | | | |
| nes | .125 | 4 16 | 0 | 2 | 0 | | 0 0 | 0 | 5 | |
| oskie | .200 | 4 15 | 0 | 3 | 1 | 0 | 0 0 | 0 | 5 | |
| Croy | .091 | 3 11 | 1 | 1 | 0 | 0 | 0 0 | 1 | 4 | |
| | .133 | 4 15 | | ·····- | | | 0 0 | | | |
| ientkiewicz | | 4 15 | Ų | | <u>V</u> | <u>U</u> | ŲŲ. | <u>†</u> | | |
| erzynski | .231 | 4 13 | 1 | 3 | 0 | 0 | 1 1 | 2 | 0 | |
| vas | .000 | 4 13 | 0 | 0 | 0 | 0 | 0 1 | 0 | 4 | |
| | | | 0 | | | | | | | |
| yan | .000 | | | 0 | 0 | | 0 0 | 0 2 | | |
| tewart | .400 | 4 15 | 0 | 6 | 2 | 0 | 0 0 | 2 | 4 | |
| otals | .198 | 4 131 | 6 | 26 | 3 | 1 | 2 5 | 9 | 33 | |
| tchers: | W | L ERA | G G | S CG | SHO | SV IP | Н | R ER | ВВ | S |
| | 0 | 0 9.00 | | 0 0 | 0 | 1 2.0 | 5 | 2 2 | | |
| | | 0 6.00 | 3 | 0 0 | 0 | 0 3.0 | 5 | 3 2 | 0 | |
| ıardado | 1 | | | | n | 0 5.0 | 6 | | | |
| ıardado ıwkins | 1 | 1 E 40 | 1 | 1 0 | | | | | | |
| ıardado awkins hse | 1 0 | 1 5.40 | 1 | 1 0 | | U. 5.U | | | | |
| ıardado awkins hse Ilton | 1 0 0 | 1 5.40 0 0.00 | 1 | 0 0 | 0 | 0 3.1 | 2 | 0 0 | 0 | |
| ıardado awkins hse Ilton | 1 0 0 0 | 1 5.40 0 0.00 | 1 1 | 0 0 | | 0 3.1 | 2 5 | 0 0 | 0 2 | |
| iardado wkins hse Iton idke | Ö | 1 5.40 0 0.00 1 2.84 | ī | 0 0 1 0 | 0 | 0 3.1 0 6.1 | 2 5 | 0 0 | 2 | |
| iardado wkins hse ilton idke eed | 1 0 0 0 0 | 1 5.40 0 0.00 1 2.84 0 0.00 | 1 1 | 0 0 1 0 0 0 | 0 0 0 | 0 3.1 0 6.1 0 0.2 | 2 5 | 0 0 2 2 0 0 | 0 2 0 | |
| ıardado wkins hse Ilton ddke eed ncón | Ö | 1 5.40 0 0.00 1 2.84 0 0.00 0 0.00 | 1 1 3 | 0 0 1 0 0 0 0 0 | 0 0 0 0 | 0 3.1 0 6.1 0 0.2 0 2.1 | 2 5 1 | 0 0 2 2 0 0 0 0 | 0 2 0 4 | |
| ıardado awkins hse ilton adke eed noon | Ö | 1 5.40 0 0.00 1 2.84 0 0.00 | 1 1 3 | 0 0 1 0 0 0 | 0 0 0 | 0 3.1 0 6.1 0 0.2 | 2 5 1 1 | 0 0 2 2 0 0 0 0 0 0 | 0 2 0 4 | |
| uardado wkins hise ilton adke sed incón gers | 0 0 0 0 | 1 5.40 0 0.00 1 2.84 0 0.00 0 0.00 0 0.00 | 1 1 3 1 | 0 0 1 0 0 0 0 0 | 0 0 0 0 0 | 0 3.1 0 6.1 0 0.2 0 2.1 0 1.1 | 2 5 1 1 1 | 0 0 | i | |
| iardado wkins hse lition adke eed ncón ogers mero | 0 0 0 0 | 1 5.40 0 0.00 1 2.84 0 0.00 0 0.00 0 0.00 0 0.00 | 1 1 3 1 3 | 0 0 1 0 0 0 0 0 0 0 | 0 0 0 0 0 | 0 3.1 0 6.1 0 0.2 0 2.1 0 1.1 0 3.1 | 2 5 1 1 1 3 | 0 0 | 1 2 | |
| aardado wkins ihse ilton dke eed ncón ogers mero nntana | 0 0 0 0 0 0 | 1 5.40 0 0.00 1 2.84 0 0.00 0 0.00 0 0.00 0 0.00 1 7.04 | 1 1 3 1 3 2 | 0 0 1 0 0 0 0 0 0 0 0 0 2 0 | 0 0 0 0 0 0 | 0 3.1 0 6.1 0 0.2 0 2.1 0 1.1 0 3.1 0 7.2 | 2 5 1 1 1 3 9 | 0 0 0 0 6 6 | 1 2 3 | |
| uardado awkins hhse lilton adke eed ncón ogers omero matana | 0 0 0 0 | 1 5.40 0 0.00 1 2.84 0 0.00 0 0.00 0 0.00 0 0.00 | 1 1 3 1 3 2 | 0 0 1 0 0 0 0 0 0 0 | 0 0 0 0 0 | 0 3.1 0 6.1 0 0.2 0 2.1 0 1.1 0 3.1 | 2 5 1 1 1 3 | 0 0 | 1 2 3 | 2 |
| uardado wkins hise ilton adke eed noon ogers omero antana | 0 0 0 0 0 0 | 1 5.40 0 0.00 1 2.84 0 0.00 0 0.00 0 0.00 0 0.00 1 7.04 | 1 1 3 1 3 2 | 0 0 1 0 0 0 0 0 0 0 0 0 2 0 | 0 0 0 0 0 0 | 0 3.1 0 6.1 0 0.2 0 2.1 0 1.1 0 3.1 0 7.2 | 2 5 1 1 1 3 9 | 0 0 0 0 6 6 | 1 2 3 | |
| uardado wkins hise iliton adke eed nocón ogers omero antana | 0 0 0 0 0 0 0 | 1 5.40 0 0.00 1 2.84 0 0.00 0 0.00 0 0.00 0 0.00 1 7.04 | 1 1 3 1 3 2 | 0 0 1 0 0 0 0 0 0 0 0 0 0 0 2 0 4 0 | 0 0 0 0 0 0 | 0 3.1 0 6.1 0 0.2 0 2.1 0 1.1 0 3.1 0 7.2 1 35.0 | 2 5 1 1 1 3 9 | 0 0 0 0 6 6 16 15 | 1 2 3 | 2 |
| ardado wkins hise Iton dide ed nción ggers mero ntana tals | 0 0 0 0 0 0 1 | 1 5.40 0 0.00 1 2.84 0 0.00 0 0.00 0 0.00 0 0.00 1 7.04 3 3.86 | 1 1 3 1 3 2 4 | 0 0 1 0 0 0 0 0 0 0 0 0 2 0 4 0 | 0 0 0 0 0 0 | 0 3.1 0 6.1 0 0.2 0 2.1 0 1.1 0 3.1 0 7.2 1 35.0 | 2 5 1 1 3 9 38 | 0 0 0 0 6 6 16 15 | 1 2 3 14 | |
| ardado wkins ise Iton dke ed icón gers mero ntana | 0 0 0 0 0 0 0 0 0 0 0 0 0 0 0 0 1 1 1 1 | 1 5.40 0 0.00 1 2.84 0 0.00 0 0.00 0 0.00 1 7.04 3 3.86 | 1 1 3 1 3 2 | 0 0 1 0 0 0 0 0 0 0 0 0 0 0 2 0 4 0 | 0 0 0 0 0 0 | 0 3.1 0 6.1 0 0.2 0 2.1 0 1.1 0 3.1 0 7.2 1 35.0 | 2 5 1 1 1 3 9 | 0 0 0 0 6 6 16 15 | 1 2 3 14 | 8 5 |

WP — Hawkins. LP — Mussina. Save — Guardado.
Santana, Reed (5), Romero (5), Hawkins (7), Guardado (9) and Pierzynski.
Mussina, Nelson (8), Heredia (8) and Posada.
T — 3:18. A — 56,292.

 GAME 2
 Thursday, October 2 at New York

 Minnesota
 0
 0
 0
 0
 0
 0
 0
 0
 0
 0
 0
 0
 0
 0
 0
 0
 0
 0
 0
 0
 0
 0
 0
 0
 0
 0
 0
 0
 0
 0
 0
 0
 0
 0
 0
 0
 0
 0
 0
 0
 0
 0
 0
 0
 0
 0
 0
 0
 0
 0
 0
 0
 0
 0
 0
 0
 0
 0
 0
 0
 0
 0
 0
 0
 0
 0
 0
 0
 0
 0
 0
 0
 0
 0
 0
 0
 0
 0
 0
 0
 0
 0
 0
 0
 0
 0
 0
 0
 0
 0
 0
 0
 0
 0
 0
 0
 0
 0
 0
 0
 0</t

Pettitte, Rivera (8) and Posada. HR — Hunter. T — 3:07. A — 56,479.
 GAME 4
 Sunday, October 5 at Minnesota

 New York
 0
 0
 0
 0
 0
 1
 1
 —
 8
 13

 Minnesota
 0
 0
 0
 1
 0
 0
 0
 0
 0
 0
 0
 0
 0
 0
 0
 0
 0
 0
 0
 0
 0
 0
 0
 0
 0
 0
 0
 0
 0
 0
 0
 0
 0
 0
 0
 0
 0
 0
 0
 0
 0
 0
 0
 0
 0
 0
 0
 0
 0
 0
 0
 0
 0
 0
 0
 0
 0
 0
 0
 0
 0
 0
 0
 0
 0
 0
 0
 0
 0
 0
 0
 0
 0
 0
 0
 0
 0
 0
 0
 0
 0
 0
 0
 0
 0
 0
 0
 0
 <

Lohse, Rogers (6), Romero (7), Rincón (8) and Pierzynski.

HR — Matsui, Pierzynski. T — 3:02. A — 55,915.

Clemens, Rivera (8) and Posada.

Santana, Rincón (4), Milton (4), Hawkins (8), Guardado (9) and Pierzynski. HR — Jeter. T — 2:49. A — 55,875.



2004 AMERICAN LEAGUE DIVISION SERIES

Twins vs. New York Yankees

| YANKEES: | AVG | G | AB | R | Н | 2B | 3B | HR | RBI | BB | SO | SB |
|---|-----------|--------------|---------------|--------------|---------------------------------|-----------------|----------|-------------|---------------|--|--------------------------|---------------------|
| Cairo | .214 | 4 | 14 | 3 | 3 | 1 | 0 | 0 | 1 | 2 | 5 | 0 |
| Clark | .000 | ·····i | 1 | 0 | 0 | <u>î</u> | 0 | 0 | | 2 0 | 1 | 0 |
| Crosby | .000 | 2 | ······ | 0 | 0 | 0 | | 0 | 0 | 0 | ····· | 0 |
| | .316 | 4 | 0 19 | 3 | 6 | 1 | 0 | 1 | 4 | 1 | 4 | |
| leter | | 4 | 19 | | <u>p</u> | | | | 4 | | 4 | 1 |
| Lofton | .250 | ļ | 4 17 | 0 | <u>†</u> | 0 | 0 | 0 | <u>†</u> | 0 | i | 0 |
| Matsui | .412 | 4 | 1/ | 3 | / | I | 0 | <u>l</u> | 3 | 3 | 4 | 0 |
| Olerud | .214 | 4 | 14 | 2 | 3 | 2 | 0 | 0 | 0 | 1 | 2 | 0 |
| Posada | .222 | 4 | 18 | 2 | 4 | 0 | 0 | 0 | 0 | 0 | 6 | 0 |
| Rodríguez | .421 | 4 | 19 | 3 | 8 | 3 | 0 | 1 | 3 | 2 | 1 | 2 |
| Sheffield | .222 | 4 | 18 | 2 | Δ | 1 | 0 | 1 | 2 | 3 | 1 | 0 |
| Sierra | .167 | 3 | 12 | ····· | 2 | 0 | | ·····i | | | 3 | ĭ |
| Williams | .278 | 4 | 18 | 2 | 5 | | 0 | ·····-†···· | 3 | ····· | 2 | 0 |
| Totals | .279 | 4 | 154 | 21 | 43 | 10 | 0 | 6 | 20 | 15 | 30 | 4 |
| | .273 W | . 7 | | | | | SV | - | | | | |
| Pitchers: Brown | | 0 | 1.50 | <u>G</u> G | | SHO 0 | 0 2V | 6.0 | <u>Н</u> 8 | R ER | BB | SO |
| | ······ | | | . | 1 0 | | | | | ······································ | 0 | ······ [×] |
| Gordon | 0 | 0 | 4.91 | 3 | 0 0 | 0 | 0 | 3.2 | 2 | .22 | 0 | 3 |
| Heredia | 0 | | 54.00 | 1 | 0 0 | 0 | 0 | 0.1 | 0 | 2 2 | 0 | 0 |
| Lieber | 0 | 0 | 4.05 | 1 | 1 0 | 0 | 0 | 6.2 | 7 | 3 3 | 1 | 4 |
| Loaiza | 0 | 0 | 0.00 | 1 | 0 0 | 0 | 0 | 2.0 | 4 | 0 0 | 0 | 0 |
| Mussina | 0 | 1 | 2.57 | 1 | 1 0 | 0 | 0 | 7.0 | 7 | 2 2 | 1 | 7 |
| Quantrill | ·····i | <u>î</u> | 0.00 | 2 | 0 0 | 0 | 0 | 2.0 | 2 | 0 0 | 0 | ····· |
| Rivera | | | 0.00 | | 0 0 | 0 | 0 | 5.2 | <u>2</u> | 0 0 | 0 | |
| | 1 | 0 | 6.75 | | | | | 2.2 | | 2 2 | | . |
| Sturtze | 0 | | 0.70 | | 0 0 | 0 | 0 | | 4 | | 3 | 4 |
| Vazquez | 0 | 0 | 9.00 | | 1 0 | 0 | 0 | 5.0 | 1 | 5 5 | 2 | 6 |
| Totals | 3 | 1 | 3.73 | 4 | 4 0 | 0 | 0 | 41.0 | 43 | 17 17 | 7 | 28 |
| TWINS: | AVG | G | AB | R | Н | 2B | 3B | HR | RBI | ВВ | SO | SB |
| Blanco | .250 | 4 | 8 | 1 | 2 | 0 | 0 | 1 | 2 | 0 | 2 | 0 |
| Borders | .000 | 2 | | <u>†</u> | 0 | 0 | 0 | 0 | 0 | 0 | | 0 |
| | | 4 | 4 | <u>V</u> | | 0 | <u>V</u> | | | | . | 0 |
| Cuddyer | .467 | | 2 15 11 | ļ | | Ų | 0 | 0 | 2 | 0 | 3 | |
| Ford | .273 | 3 | 11 | l | 3 | l | 0 | 0 | 2 | 0 | 2 | 1 |
| Guzmán | .333 | 4 | 15 17 | 2 | 5 | 0 | 0 | 0 | 0 | 2 | 3 | 1 |
| Hunter | .353 | 4 | 17 | 5 | 6 | 1 | 0 | 1 | 2 | 1 | 1 | 2 |
| Jones | .300 | 4 | 20 | 3 | 6 | 1 | 0 | 2 | 2 | 0 | 6 | 0 |
| Koskie | .308 | 4 | 13 | 2 | 4 | ·····i | | 0 | 2 | 3 | 2 | 0 |
| Kubel | .143 | ······ | 7 | 0 | ·····i | ·····i | 0 | 0 | ····· | 0 | | 0 |
| | .333 | 2 | | 0 | | | | 0 | 0 | | | 0 |
| LeCroy | | | 3 17 | <u>V</u> | | <u>V</u> | 0 | | <u>v</u> | j | | |
| Morneau | .235 | 4 | | <u>†</u> | 4 | 2 | 0 | 0 | | 0 | 3 | 0 |
| Offerman | .000 | 3 | 3 | 0 | 0 | 0 | 0 | 0 | <u>ļ</u> | 0 | 0 | 0 |
| Rivas | .000 | 3 | 1 | 0 | 0 | 0 | 0 | 0 | 0 | 0 | 0 | 0 |
| Stewart | .200 | 4 | 20 | 1 | 4 | 0 | 0 | 0 | 2 | 0 | 2 | 0 |
| Totals | .283 | 4 | 152 | 17 | 43 | 7 | 0 | 4 | 17 | 7 | 28 | 4 |
| Pitchers: | W | 1 | ERA | G G | s cg | SHO | SV | IP | н | R ER | ВВ | SO |
| Balfour | 0 | 0 | 0.00 | 2 | 0 0 | 0 | 0 | 2.2 | 0 | 0 0 | 0 | 2 |
| | 0 | 0 | 0.00 | | | | 0 | 0.1 | ^U | 0 0 | | |
| Crain | | | | | 0 0 0 0 | 0 | | U.1 | | | 0 | 0 |
| Lohse | 0 | | 4.50 | | 0 0 | 0 | 0 | 2.0 | <u>ļ</u> | <u>ļ</u> l. | 0 | 3 |
| Mulholland | 0 | 0 | 3.00 | | 0 0 | 0 | 0 | 3.0 | 3 | .11 | 0 | 0 |
| Nathan | 0 | 1 | 3.60 | 3 | 0 0 | 0 | 1 | 5.0 | 2 | 2 2 | 5 | 6 |
| | <u>.</u> | 0 | 7.11 | | 1 0 | 0 | 0 | 6.1 | 8 | 5 5 | 3 | 0 |
| Radke | | 0 | 10.80 | | | 0 | 0 | 3.1 | 4 | | | 5 |
| | n | | | | | U | U | 0.1 | | 7 4 | 4 | |
| Rincón | 0 | | | | n n | 0 | 0 | 1 / | Λ. | 1 1 | 1 | 1 |
| Rincón Romero | 0 | 0 | 9.00 | 2 | 0 0 0 0 | 0 | 0 | 1.0 | 0 | 1 1 | 1 | 1 |
| Rincón Romero Santana | 0 1 | 0 | 9.00 0.75 | 2 | 2 0 | 0 | 0 | 12.0 | 14 | 1 1 1 1 | 1 4 | |
| Radke Rincón Romero Santana Silva Totals | | 0 | 9.00 | 2 1 | 0 0 2 0 1 0 4 0 | | | | 14 10 | 1 1 1 1 6 6 21 21 | 1 4 0 15 | 12 12 30 |

| GAME 1 | Tuesday, | 0ct | obe | r 5 | at Ne | w' | York | | | | | | | |
|-------------|------------|-----|------|------|-------|----|------|-----|---|---|---|---|---|---|
| Minnesota | | 0 | 0 | 1 | 0 | 0 | 1 | 0 | 0 | 0 | _ | 2 | 7 | (|
| New York | | 0 | 0 | 0 | 0 | 0 | 0 | 0 | 0 | 0 | _ | 0 | 9 | (|
| WP - Santan | na. LP — N | Aus | sina | a. S | ave - | —1 | Nath | an. | | | | | | |

Santana, Rincón (8), Nathan (9) and Blanco. Mussina, Gordon (8), Rivera (9) and Posada. HR — Jones. T — 2:53. A — 55,749.

GAME 2 Minnesota New York WP — Quantrill. LP — Nathan.

Radke, Balfour (7), Rincón (8), Nathan (10), Romero (12) and Blanco, Borders

Lieber, Gordon (7), Rivera (8), Sturtze (10), Quantrill (12) and Posada. HR — Jeter, Sheffield, Rodríguez, Hunter. T — 4:19. A — 56,354.

GAME 3 Friday, October 8 at Minnesota

New York 0 3 0 0 0 4 0 0 Minnesota 1 0 0 0 0 0 0 0 3 — WP — Brown, LP — Silva,

Brown, Quantrill (7), Heredia (8), Sturtze (9), Rivera (9) and Posada.

Silva, Romero (6), Crain (6), Mulholland (7) and Blanco, LeCroy (8). HR — Jones, Williams, Matsui. T — 3:02. A — 54,803.

GAME 4 Saturday, October 9 at Minnesota

0 0 1 0 0 0 0 4 0 0 1 — 6 11 1 0 0 1 3 0 0 0 0 0 0 0 — 5 12 New York 0 Minnesota WP — Rivera. LP — Lohse.

Vazquez, Loaiza (6), Gordon (8), Rivera (10) and Posada. Santana, Balfour (4), Rincón (4), Nathan (8), Lohse (9) and Blanco, Borders

HR — Blanco, Sierra. T — 4:16. A — 52,498.



2006 American League Division Series

Twins vs. Oakland Athletics

| ATHLETICS: | AVG | G | AB | R | Н | 2B | 3B | HR | RBI | BB | SO | SB |
|---------------|-------------|-------------|---------|-------------|-------------------|-------------|----|----------|----------|----------|----------|------------|
| Bocachica | .000 | 0 | 0 13 | 0 | 0 | 0 | 0 | 0 | 0 | 0 | 0 | 0 |
| 3radley | .077 | 3 | 13 | 1 | 1 | 0 | 0 | 1 | 2 | 0 | 1 | 0 |
| Chavez | .200 | 3 | 10 | 2 | 2 | 1 | 0 | 1 | 1 | 2 | 4 | 0 |
| llis | .286 | 2 | 7 | 0 | 2 | 0 | 0 | 0 | 0 | 0 | 2 | 0 |
| imenez | .000 | 2 | 4 | 0 | 0 | 0 | 0 | 0 | 0 | 0 | 1 | 0 |
| ohnson | .000 | 0 | 0 | 0 | 0 | 0 | 0 | 0 | 0 | 0 | 0 | 0 |
| (endall | .214 | 3 | 14 | 1 | 3 | 1 | 0 | 0 | 1 | 0 | 4 | 0 |
| Kielty | .000 | 0 | 0 | 0 | 0 | 0 | 0 | 0 | 0 | 0 | 0 | 0 |
| Kotsay | .143 | 3 | 14 | 2 | 2 | 0 | 0 | 1 | 2 | 0 | 2 | 0 |
| Melhuse | .000 | 0 | 0 | 0 | 0 | 0 | 0 | 0 | 0 | 0 | 0 | 0 |
| Payton | .333 | 3 | 0 12 | 3 | 4 | 0 | 0 | 0 | 0 | 0 | 1 | 0 |
| Scutaro | .333 | 3 | 12 | 1 | 4 | 4 | 0 | 0 | 6 | 0 | 1 | 0 |
| Swisher | .300 | 3 | 10 | 3 | 3 | 2 | 0 | 0 | 1 | 0 2 | 2 | 0 |
| Thomas | .500 | 3 | 10 | 3 | 5 | 1 | 0 | 2 | 2 | 2 | 1 | 0 |
| Totals | .245 | 3 | 106 | 16 | 26 | 9 | 0 | 5 | 15 | 6 | 19 | 0 |
| Pitchers: | W | L | ERA | G (| GS CG | SHO | SV | IP | Н | R ER | BB | SO |
| Blanton | 0 | 0 | 0.00 | 0 | 0 0 | | 0 | 0.0 | 0 | 0 0 | 0 | 0 |
| Calero | | 0 | 0.00 | 1 | 0 0 | 0 | 0 | 1.0 | 0 | 0 0 | 1 | 1 |
| Duchscherer | 1 0 0 | 0 | 2.25 | 2 | 0 0 0 0 0 0 | 0 | 0 | 4.0 | 1 | 1 1 | 0 | 4 |
| Gaudin | 0 | 0 | 0.00 | 0 | 0 0 | 0 | 0 | 0.0 | 0 | 0 0 | 0 | 0 |
| Harden | 0 | | 0.00 | 0 | 0 0 | 0 | 0 | 0.0 | 0 | 0 0 | 0 | 0 |
| Haren | 1 | 0 | 3.00 | 1 | 1 0 | | 0 | 6.0 | 9 | 2 2 | 1 | 2 |
| Kennedy | 0 | | 0.00 | 0 | | | 0 | 0.0 | | 0 0 | 0 | 0 |
| _oaiza | 0 | 0 0 0 | 3.60 | 1 | 0 0 1 0 0 0 | 0 0 0 | 0 | 5.0 | 0 8 | 2 2 | 0 | 2 |
| Saarloos | 0 | 0 | 0.00 | 0 | 0 0 | 0 | 0 | 0.0 | 0 | 0 0 | 0 | 0 |
| Street | 0 | 0 | 3.00 | 3 | 0 0 | 0 | 2 | 3.0 | 4 | 1 1 | 1 | 1 |
| Zito | 1 | 0 | 1.13 | 1 | 1 0 | | 0 | 8.0 | 4 | 1 1 | 3 | 1 |
| Totals | 3 | 0 | 2.33 | 3 | 3 0 | 0 | 2 | 27.0 | 26 | 7 7 | 6 | 11 |
| TWINS: | AVG | G | AB | R | Н | 2B | 3B | HR | RBI | ВВ | SO | SB |
| Bartlett | .273 | 3 | 11 | 0 | 3 | 1 | 0 | 0 | 0 | 0 | 2 | 0 |
| Castillo | .273 | 3 | 11 | 0 | 3 | 0 | 0 | 0 | Ö | 3 | 3 | 0 |
| Cuddyer | .250 | 3 | 12 | 2 | 3 | 0 | | <u>1</u> | | 0 | 2 | |
| ord | .000 | 1 | 0 | 0 | 0 | 0 | 0 | 0 | 0 | 0 0 | 0 | 0 |
| Hunter | .273 | 3 | 0 11 | <u>ř</u> | 3 | <u>ў</u> | 0 | i | 2 | 0 | <u>ĭ</u> | 0 |
| Kubel | .000 | 0 | 0 | ····· | 0 | <u>.</u> | | 0 | 0 | <u>ö</u> | Ô | 0 |
| Vauer | .182 | 3 | 11 | 0 | 2 | 0 | | 0 | | 1 | 0 | 0 |
| Vorneau | .417 | 3 | 12 | 3 | <u>2</u> | <u>ў</u> | 0 | 2 | 2 | <u>†</u> | 0 | 0 |
| Vevin | .000 | i | 3 | | 0 | <u>.</u> | | 0 | 0 | 0 | 0 | 0 |
| Punto | .167 | 3 | 3 12 | | 2 | 0 | 0 | 0 | 0 | 0 | <u>š</u> | 0 |
| Redmond | .000 | 0 | 0 | | | <u>0</u> | 0 | 0 | 0 | 0 | 1 0 | 0 |
| Rodríguez | .000 | 0 | 0 | 0 0 0 | 0 | 0 | 0 | 0 | 0 | 0 | | 0 |
| lyner | .000 | 2 | 6 | 0 | 0 | 0 | 0 | 0 | 0 | 2 | 2 | ĭ |
| Vhite | .417 | 3 | 12 | <u>v</u> | 5 | <u>v</u> | 0 | 1 | 2 | 0 | | 0 |
| Totals | .257 | 3 | 101 | 7 | 26 | 4 | 1 | 5 | 7 | 6 | 11 | 1 |
| Pitchers: | W | 1 | ERA | G (| GS CG | SHO | SV | IP | Н | R ER | ВВ | SO |
| Bonser | 0 | 0 | 3.00 | 1 | | | 0 | 6.0 | 7 | 2 2 | 1 | 30 |
| Crain | 0 | 0 | 9.00 | 2 | 1 0 0 0 | | 0 | 1.0 | 3 | 3 1 | 1 | 1 |
| Guerrier | 0 | 0 | 0.00 | 1 | 0 0 | 0 | 0 | 1.0 | 0 | 0 0 | 0 | |
| Nathan | 0 | 0 | 0.00 | <u>†</u> | 0 0 | 0 | 0 | 0.2 | <u>ĭ</u> | 0 0 | 0 | <u>v</u> . |
| Neshek | 0 | <u>Ť</u> | 9.00 | 2 | 0 0 | 0 | | 1.0 | ·····i | 1 1 | 0 | ·····† |
| Daulina | | | 0.00 | | | | | | | | | |

| GAME 1 | Tuesday, | Oct | ober | . 3 | at | Mi | nne | sot | a |
|---------|----------|-----|------|-----|----|----|-----|-----|---|
| Oakland | | 0 | 2 | 0 | | n | 0 | 0 | |

0 0 Oakland 0 0 0 Minnesota $0 \ 0 \ 0 \ 0 \ 0$ 1 0 1

0.00

6.75

9.00

3.00

2.25

0.00

3.81

WP - Zito. LP - Santana. Save - Street.

Zito, Street (9) and Kendall.

Radke Reyes

Rincón

Santana

Silva

Totals

Santana, Crain (9), Neshek (9) and Mauer. HR — Thomas (2), White. T — 2:19. A — 55,542.

GAME 2

Wednesday, October 4 at Minnesota
0 0 0 0 2 0 2 Oakland 0 Minnesota $0 \ 0 \ 0 \ 0 \ 0 \ 2$ 0 0 0

WP - Calero. LP - Neshek. Save - Street.

Loaiza, Calero (6), Duchscherer (7), Street (9) and Kendall. Bonser, Neshek (7), Reyes (7), Rincón (8), Nathan (9) and Mauer.

HR — Kotsay, Morneau, Cuddyer. T — 3:02. A — 55,710.

GAME 3 Friday, October 6 at Oakland

Minnesota 0 0 0 1 0 1 0 10— 12 0 2 2 0 0 0 4 0 x — **Oakland**

WP - Haren. LP -- Radke.

0

0

Radke, Perkins (5), Rincón (5), Reyes (7), Crain (7), Guerrier and Mauer.

Haren, Duchscherer (7), Street (9) and Kendall.

HR — Hunter, Morneau, Chavez, Bradley. T — 2:55. A — 35,694.

0.1

1.0

3.0

8.0

26.0



2009 American League Division Series

Twins vs. New York Yankees

| YANKEES: | AVG | G | AB | R | Н | 2B | 3B | HR | RBI | BB | SO | SB |
|------------------|----------|--------------|--------------|--|-------------------|----------|--------|----------|---------------------------|-----------------------------|----------|------------|
| Cabrera | .167 | 3 | 12 | 1 | 2 | 0 | 0 | 0 | 0 | 0 | 5 | 0 |
| Cano | .167 | 3 | 12 | ······i | 2 | 0 | 0 | 0 | i | 0 | | 0 |
| Cervelli | .000 | | | . | 0 | 0 | 0 | 0 | ······ | 0 | Ô | 0 |
| | .083 | 3 | 0 12 | 0 | | 0 | 0 | 0 | 0 | 1 | 4 | 0 |
| Damon Gardner | .000 | | 12 | 0 | | 0 | 0 | 0 | 0 | 0 | 0 | |
| | .000 | | <u>V</u> | 0 | 0 | <u>v</u> | 0 | 0 | 0 | 0 | 0 | <u>i</u> . |
| Hairston | | <u>i</u> | 0 | | | | | | | | | |
| eter | .400 | 3 | 10 | 4 | 4 | 2 | 0 | | 2 | 3 | 0 | 0 |
| Matsui | .222 | 3 | 9 | <u>l</u> | 2 | 0 | 0 | <u>İ</u> | 2 | 3 | 3 | 0 |
| Molina | .000 | 1 | <u>l</u> | 0 | 0 | 0 | 0 | 0 | 0 | 0 | 0 | 0 |
| Posada | .365 | 3 | 11 | 1 | 4 | 0 | 0 | 1 | 2 | 0 | 2 | 0 |
| Rodríguez | .455 | 3 | 11 | 4 | 5 | 0 | 0 | 2 | 6 | 1 | 2 | 0 |
| Swisher | .083 | 3 | 12 | 0 | 1 | 1 | 0 | 0 | 1 | 0 | 4 | 0 |
| Teixeira | .167 | 3 | 12 | 3 | 2 | 0 | 0 | 1 | 1 | 1 | 1 | 0 |
| Totals | .225 | 3 | 102 | 15 | 23 | 3 | 0 | 6 | 15 | 9 | 22 | 1 |
| Pitchers: | W | 1 | ERA | G G | s cg | SHO | SV | IP | н | R ER | BB | SO |
| Aceves | 0 | 0 | 0.00 | | 0 0 | | 0 | 1.0 | 1 | 0 0 | 1 | 1 |
| Burnett | 0 | 0 | 1.50 | | | | 0 | 6.0 | ····· ³ ······ | 1 1 | 5 | 6 |
| Chamberlain | | 0 | 0.00 | 3 | 1 0 0 0 0 0 | 0 | 0 | 1.2 | 3 2 | 0 0 | 0 | |
| Coke | 0 | 0 | 0.00 | 2 | 0 0 | 0 | 0 | 0.2 | 0 | 0 0 | 0 | |
| | | | 9.00 | | | | | 2.0 | | | U | <u>†</u> . |
| Hughes | 0 | 0 | | 3 | | | 0 | | 5 | | <u>†</u> | 5 |
| Marte | Ō | 0 | 0.00 | | 0 0 1 0 0 0 | 0 | 0 | 0.0 | 2 | 0 0 | 0 | 0 |
| Pettitte | <u>l</u> | 0 | 1.42 | <u>İ</u> | 1 0 | 0 | 0 | 6.1 | 3 | .ļļ | <u>ļ</u> | |
| Rivera | Q | 0 | 0.00 | 3 | 0 0 | 0 | | 3.2 | 4 | 0 0 | | 7. |
| Robertson | l | 0 | 0.00 | 1 | 0 0 | | 0 | 1.0 | 1 | 0 0 | 0 | 0 |
| Sabathia | 1 | 0 | 1.35 | 1 | 1 0 | | 0 | 6.2 | 8 | 2 1 | 0 | 8 |
| Totals | 3 | 0 | 1.55 | 3 | 3 0 | 0 | 0 | 29.0 | 29 | 6 5 | 9 | 34 |
| TWINS: | AVG | G | AB | R | Н | 2B | 3B | HR | RBI | ВВ | SO | SB |
| Cabrera | .154 | 3 | 13 | 1 | 2 | 0 | 0 | 0 | 0 | 2 | 3 | 1 |
| Cuddyer | .429 | 3 3 | 14 | 0 | 2 6 | 0 0 | 0 0 | 0 | ······ī | 2 | 2 | 0 |
| Gómez | .000 | ĭ | 4 | ······································ | 0 | 0 | 0 | 0 | <u>.</u> | i | | 0 |
| larris | .250 | <u>+</u> | 12 | ······†····· | 3 | 0 | | 0 | 1 | 0 | | 0 |
| (ubel | .071 | 3 3 | 14 | | | 0 | | 0 | | 0 | g | 0 |
| | .417 | | 12 | | ···· | 0 | | | 1 | 2 | | |
| Mauer | .41/ | 3 | 12 | <u>1</u> | 5 | | 0 | 0 | <u>†</u> | | 4 | 0 |
| Morales | .000 | <u>l</u> | 3 9 15 | 0 | 0 | 0 | 0 | 0 | 0 | 0 | 2 | 0 |
| unto | .444 | 3 | 9 | 0 | 4 | | 0 | 0 | | | <u>†</u> | 0 |
| Span | .400 | 3 | 15 | l | 6 | 1 | 0 | 0 | 1 | 0 | 2 | 1 |
| lolbert | .200 | 2 | 5 12 | 0 | 1 | 0 | 0 | 0 | 0 | 0 | 1 | 0 |
| foung | .083 | 3 | | 1 | 1 | 1 | 0 | 0 | 0 | 1 | 5 | 1 |
| Totals | .257 | 3 | 113 | 6 | 29 | 4 | 1 | 0 | 5 | 9 | 34 | 3 |
| Pitchers: | W | L | ERA | G G | s cg | SHO | SV | IP | Н | R ER | BB | SO |
| Blackburn | 0 | 0 | 1.59 | 1 | 1 0 | | 0 | 5.2 | 3 | 1 1 | 2 | 3 |
| Duensing | 0 | 1 | 9.64 | 1 | 1 0 | 0 | 0 | 4.2 | 7 | 5 5 | 1 | 3 |
| Guerrier | 0 | 0 | 0.00 | 2 | 2 0 | 0 | 0 | 2.0 | 0 | 0 0 | | |
| iriano | 0 | | 4.50 | <u>†</u> | 2 0 0 0 | 0 | 0 | 2.0 | j | 2 1 | 1 | ····· |
| Mahay | 0 | 0 | 5.40 | 3 | 0 0 | | 0 | 1.2 | 0 | ÷ | | |
| | 0 | V | 13.50 | 32 | 0 0 | | 0 0 | 0.2 | U | - † † | | 2. |
| Mijares | 0 | 1 | 9.00 | 2 | 0 0 0 0 | 0 | | 2.0 | ····-‡····· | .jj | | |
| Vathan | | | 3.00 | | ŲŲ | | 0 | | 5 | · | 1 | 2 |
| Pavano | 0 | <u>i</u> | 2.57 | | 1 0 | | 0 | 7.0 | 5 | .42 | 0 | 9 |
| Rauch | 0 | 0 | 6.75 | | 0 0 | | 0 | 1.1 | 1 | 1 1 | 2 | 0 |
| intale | n | 3 | 4 G7 | 3 | 3 N | n | | 27 N | 23 | 15 1/ | 0 | 22 |

| GAME 1 Wedne | sday, | 0ct | obei | r 7 a' | t Ne | ew Y | ork | | | | | | | |
|---------------------|-----------------------|-----|------|--------|------|------|-----|---|---|---|---|---|---|--|
| Minnesota | 0 | 0 | 2 | 0 | 0 | 0 | 0 | 0 | 0 | _ | 2 | 9 | 1 | |
| New York | 0 | 0 | 2 | 1 | 3 | 0 | 1 | 0 | Χ | _ | 7 | 9 | 0 | |
| WP - Sabathia, LP - | Due | nsi | ng. | | | | | | | | | | | |

Sabathia, Hughes (7), Coke (8), Chamberlain (8), Rivera (9) and Posada. Duensing, Liriano (5), Rauch (7), Mahay (8) and Mauer. HR — Jeter, Matsui. T — 3:38. A — 49,464.

 Friday, October 9 at New York

 0
 0
 0
 0
 1
 0
 2
 0
 0
 0

 0
 0
 0
 0
 1
 0
 0
 2
 0
 1
 GAME 2 Minnesota New York — 4 7

WP — Robertson. LP — Mijares.

Burnett, Chamberlain (7), Coke (7), Hughes (8), Rivera (9), Aceves (10), Marte

(11), Robertson (11) and Molina, Posada (7).

Blackburn, Mahay (6), Rauch (7), Guerrier (8), Nathan (9), Mijares (10) and Mauer. HR — Rodríguez, Teixeira, T — 4:22, A — 50.006.

GAME 3 Sunday, October 11 at Minnesota

2 0 2 New York 0 0 0 0 0 0 Minnesota 0 0 0 0 0 1 0 0 0 — WP - Pettitte. LP - Pavano. Save - Rivera.

Pettitte, Chamberlain (7), Hughes (8), Rivera (8) and Posada.

Pavano, Guerrier (8), Mahay (9), Rauch (9), Mijares (9), Nathan (9) and Mauer. HR — Rodríguez, Posada. T — 3:45. A — 54,735.

Totals



2010 AMERICAN LEAGUE DIVISION SERIES

Twins vs. New York Yankees

| ANKEES: | AVG | G | AB | R | Н | 2B | 3B | HR | RBI | BI | 3 | SO | S |
|--|--|--|---|---|---|--|--|--|--|-----------------------|---|---|----------|
| erkman | .500 | 1 | 4 12 | 2 | 2 | 1 | 0 | 1 | 2 | | 0 | 1 | |
| ano | .333 | 3 | 12 | 3 | 4 | 0 | 1 | 0 | 1 | | 0 | 0 | |
| ardner | .200 | 3 | 10 | 1 | | 0 | 0 | 0 0 0 0 0 | 1 | | 1 | 0 3 | |
| olson | .000 | 2 | 0 | 0 | 2 0 5 | 0 | 0 | | 0 | | j | 0 | |
| randerson | .455 | 3 | 0 11 | | 5 | 1 | 1 | | 3 | | ĭ 1 | 1 | |
| ter | .286 | 3 3 | 14 | 0 | 4 | <u>.</u> | ····· | | ĭ | | D | 1 3 | |
| sada | .273 | 3 | 11 | 2 | | 0 | 0 | | | | ĭ | 4 | |
| odríguez | .273 | | | | 3 | 0 | 0 | 0 | | | ‡ | 2 | |
| visher | .333 | 3 3 | 11 12 | 3 | 3 4 | 2 | 0 | | | | 1 | 4 | |
| | | 3 3 | 13 | | | 4 | <u>v</u> | ···· | | | ! | <u>†</u> | |
| ixeira | .308 | | | 2 | 4 | <u>†</u> | 0 | | | | ļ | 2 | |
| names | .286 | 2 | 105 | 17 | 2 | 5 | 0 2 | 4 | 17 | | 1 | 18 | |
| itals | .314 | 3 | 105 | 17 | 33 | 5 | 2 | 4 | 17 | | I | 18 | |
| tchers: | W | L EF | RA G | G GS | CG | SHO | SV | IP | Н | R | ER | BB | S |
| ighes | 1 | 0 0.0 | 00 | 1 1 | 0 | 0 | 0 | 7.0 | 4 | 0 | 0 | 1 | |
| gan | 0 | 0 0.0 | 00 2 | 1 1 2 0 | | 0 | 0 0 | 1.0 | 1 | | 0 | 0 | |
| ettitte | <u>1</u> | 0 2. | 57 1 | 1 1 | 0 0 0 0 | 0 | 0 | 7.0 | 5 | 0 2 | 2 | 1 | |
| vera | | 0 0.0 | 00 | 3 0 | 0 | 0 | 2 | 3.1 | 2 | 0 | 0 | 0 | |
| bertson | 0 | 0 0.0 | 00 2 | 3 0 | | 0 | | 0.2 | 0 | 0 | ö | j | |
| bathia | | 0 4. | | ī | | 0 | 0 | 6.0 | 5 | 4 | 3 | 3 | |
| ood | | 0 4. | | 3 0 | 0 | 0 | 0 | 2.0 | 4 | ····7 | 1 | 2 | |
| tals | 3 | 0 4. | | 3 3 | 0 | 0 | 2 | 27.0 | 21 | 7 | 6 | 8 | - 1 |
| | | | | | | | | | | | | | |
| VINS: | AVG | G | AB | R | Н | 2B | 3B | HR | RBI | В | | SO | 5 |
| ıddyer | .182 | 3 | 11 | 1 | 2 | 1 | 0 | 1 | 2 | | 0 | 4 | |
| | | | | | | | | | | | | | |
| | .100 | 3 | 10 | 0 | 1 | 1 | 0 | 0 | 0 | | 0 | 2 | |
| irdy | .100 .333 | 3 3 3 | 10 12 | 0 2 | <u>1</u> | 1 0 | 0 0 0 | 1 0 1 | 0 2 | | D D | 2 | |
| ardy udson | .100 | 3 3 3 | 10 12 8 | 0 2 0 | 1 | 1 0 0 | 0 0 0 | 0 1 0 | | | 0 | 2 2 2 | |
| ardy idson ibel | .100 .333 .000 | 3 3 3 | 10 12 8 12 | 2 0 | 1 4 0 | 0 | 0 0 0 | 0 | 2 | | D D | 2 2 2 3 | |
| ardy idson ibel auer | .100 .333 .000 .250 | 3 3 3 3 | 12 | 2 0 0 | 1 4 0 3 | 0 | 0 0 0 | 0 | 2 0 0 | | 0 0 3 1 | 2 2 2 3 | |
| ardy idson ibel auer epko | .100 .333 .000 .250 .000 | 3 3 3 3 1 | 12 0 | 2 0 0 0 | 1 4 0 3 0 | 0 0 0 | 0 0 0 0 | 0 0 0 | 2 0 | | 0 0 3 1 | | |
| ardy idson ibel auer epko aan | 100 333 000 250 000 308 | 3 3 1 3 | 12 0 13 | 2 0 0 0 0 | 1 4 0 3 | 0 0 0 0 | 0 0 0 0 | 0 0 0 | 2 0 0 0 0 | | 0 0 3 1 0 | | |
| ardy udson ibel auer epko oan iome | 100 .333 .000 .250 .000 .308 .100 | 3 3 1 | 12 0 13 10 | 2 0 0 0 0 2 | 1 4 0 3 0 4 | 0 0 0 0 | 0 0 0 0 0 | 0 0 0 0 | 2 0 0 0 0 | | 0 0 3 1 0 0 | 0 0 3 | |
| ardy udson ibel auer epko wan iome lbert | .100 .333 .000 .250 .000 .308 .100 | 3 3 1 3 | 12 0 13 10 0 | 2 0 0 0 0 | 1 4 0 3 0 4 1 | 0 0 0 0 | 0 0 0 0 0 0 | 0 0 0 0 0 | 2 0 0 0 0 | | 0 0 3 1 0 | 0 0 3 0 | |
| ordy dson bel guer epko an ome lbert lencia | .100 .333 .000 .250 .000 .308 .100 .000 .222 | 3 3 1 3 3 1 3 | 12 0 13 10 0 | 2 0 0 0 0 2 | 1 4 0 3 0 4 1 0 2 | 0 0 0 0 0 0 | 0 0 0 0 0 | 0 0 0 0 0 0 | 2 0 0 0 0 0 0 | | 0 0 3 1 0 0 | 0 0 3 | |
| ardy dson ibel auer pko aan ome ibert ilencia uung | 100 333 000 250 000 308 100 000 222 333 | 3 3 1 3 3 1 3 | 12 0 13 10 0 9 | 2 0 0 0 0 2 | 1 4 0 3 0 4 1 0 2 | 0 0 0 0 0 0 0 | 0 0 0 0 0 0 0 | 0 0 0 0 0 0 | 2 0 0 0 0 0 0 2 | | 0 0 3 1 0 0 2 0 1 | 0 0 3 0 3 1 | |
| ardy udson bel auer pko ann ome bert lencia ung tals | .100 .333 .000 .250 .000 .308 .100 .000 .222 .333 .216 | 3 3 1 3 3 1 3 3 3 | 12 0 13 10 0 9 12 97 | 2 0 0 0 0 2 0 1 1 | 1 4 0 3 0 4 1 0 2 4 21 | 0 0 0 0 0 0 0 1 0 3 | 0 0 0 0 0 0 0 0 | 0 0 0 0 0 0 0 0 | 2 0 0 0 0 0 0 2 0 | | 0 0 3 1 0 0 2 0 1 1 | 0 0 3 0 3 1 20 | |
| ordy dson bel suer suer ome ber lencia ung tals tals tchers: | | 3 3 1 3 3 1 3 3 3 L EI | 12 0 13 10 0 9 12 97 | 2 0 0 0 0 2 0 1 1 7 | 1 4 0 3 0 4 1 0 2 4 21 | 0 0 0 0 0 0 1 0 3 SHO | 0 0 0 0 0 0 0 0 0 | 0 0 0 0 0 0 0 0 2 | 2 0 0 0 0 0 0 2 0 6 | | 0 0 3 1 0 0 2 0 1 | 0 0 3 0 3 1 20 BB | |
| ardy dson dson biel auer pko an ome libert lencia ung tals tchers: | 100 333 .000 .250 .000 .308 .100 .000 .222 .333 .216 | 3 3 1 3 3 3 3 4 EI 0 3 3 5 | 12 0 13 10 0 9 12 97 | 2 0 0 0 0 2 0 1 1 7 6 6 8 1 | 1 4 0 3 0 4 1 0 2 4 21 CG | 0 0 0 0 0 0 1 0 3 SHO | 0 0 0 0 0 0 0 0 1 1 SV | 0 0 0 0 0 0 0 0 2 IP | 2 0 0 0 0 0 0 2 0 6 H | | 0 0 3 1 0 0 2 0 1 1 | 0 0 3 0 3 1 20 BB | |
| ardy udson biel auer pko ann ome biert lelencia ung tals tchers: | .100 .333 .000 .250 .000 .308 .100 .000 .222 .333 .216 | 3 3 1 3 3 3 3 3 3 4 E Ef 0 3.4 0 9.1 | 12 0 13 10 0 9 12 97 RA 6 86 | 2 0 0 0 0 2 0 1 1 7 6 6 8 1 | 1 4 0 3 0 4 1 0 2 4 21 CG | 0 0 0 0 0 0 1 0 3 3 SHO | 0 0 0 0 0 0 0 0 1 1 1 SV | 0 0 0 0 0 0 0 0 0 2 IP | 2 0 0 0 0 0 0 2 0 6 H | | 0 0 3 1 0 0 2 0 1 1 | 0 0 3 0 3 1 20 BB 0 | |
| ardy udson ubel auer auer an ome ble lencia ung tatals tchers: aker | | 3 3 1 3 3 1 3 3 3 3 4 EI 0 3.4 0 9.0 1 54.0 | 12 0 13 10 0 9 12 97 RA 6 36 10 10 10 10 10 10 10 10 10 10 | 2 0 0 0 0 2 0 1 1 7 | 1 4 0 3 0 4 1 0 2 4 21 CG 0 0 | 0 0 0 0 0 0 0 1 0 3 SHO 0 | 0 0 0 0 0 0 0 0 1 1 1 SV | 0 0 0 0 0 0 0 0 2 IP 2.1 1.0 | 2 0 0 0 0 0 0 2 0 6 | R 1 1 2 | 0 0 3 1 0 0 2 0 1 1 | 0 0 3 0 3 1 20 BB | |
| ardy dson dson biel auer pko an ome bert lencia ung tals tchers: ker | 100 333 .000 .250 .000 .308 .100 .000 .227 .333 .216 | 3 3 1 1 3 3 1 1 3 3 3 4 1 5 4 6 1 1 1 3 3 1 5 4 6 1 1 1 3 3 1 5 4 6 1 1 1 3 3 1 5 4 6 1 1 1 3 3 1 5 4 6 1 1 1 3 3 1 5 4 6 1 1 1 3 3 1 5 4 6 1 1 1 3 3 1 5 4 6 1 1 1 3 3 1 5 4 6 1 1 1 3 3 1 5 4 6 1 1 1 3 3 1 5 4 6 1 1 1 3 3 1 5 4 6 1 1 1 3 3 1 5 4 6 1 1 1 3 3 1 5 4 6 1 1 1 3 3 1 1 1 3 3 1 1 1 3 3 1 1 1 3 3 1 1 1 3 3 1 1 1 3 3 1 1 1 1 1 3 3 1 1 1 1 1 3 3 1 1 1 1 1 3 3 1 1 1 1 1 3 3 1 1 1 1 1 3 3 1 1 1 1 1 3 3 1 | 12 0 13 10 0 9 12 97 RA 66 100 100 100 100 100 100 100 100 100 | 2 0 0 0 0 2 0 1 1 7 7 3 GS 1 0 0 1 0 0 1 1 1 7 0 1 0 1 0 1 0 1 0 1 | 1 4 0 3 0 4 1 1 0 2 4 21 CG 0 0 | 0 0 0 0 0 0 0 1 0 3 SHO 0 | 0 0 0 0 0 0 0 0 1 1 SV 0 | 0 0 0 0 0 0 0 0 2 IP 2.1 1.0 0.1 3.1 | 2 0 0 0 0 0 0 2 0 6 H | R 1 1 2 5 5 | 0 0 3 1 0 0 0 2 0 1 1 1 8 ER 1 2 | 0 0 3 0 3 1 20 BB 0 0 | |
| ardy ddson bel auer pipko an ome bleet lencia ung tatals tchers: keer ain ensing ensing ensing ensing ensing | | 3 3 3 1 3 3 3 3 3 4 EF 0 3 3 4 0 9.0 1 54.0 1 1 3.0 0 0 0.0 0 0.0 0 0 0.0 0 0 0.0 0 0 0.0 0 0 0.0 0 0 0.0 0 0.0 0 0.0 0 0.0 0 0.0 0 0.0 0 0.0 0 0.0 0 0.0 0 0.0 0 0.0 0 0.0 0 0.0 0 0.0 0 0.0 0.0 0 0.0 0 0.0 0 0.0 0 0.0 0 0.0 0 0.0 0 0.0 0 0.0 0 0.0 0 0.0 0.0 0 0.0 0 0.0 0 0.0 0 0.0 0 0.0 0 0.0 0 0.0 0 0.0 0 0.0 0 0.0 0.0 0 0.0 0 0.0 0 0.0 0 0.0 0 0.0 0 0.0 0 0.0 0 0.0 0 0.0 0 0.0 0.0 0 0.0 0 0.0 0 0.0 0 0.0 0 0.0 0 0.0 0 0.0 0 0.0 0 0.0 0 0.0 0.0 0 0.0 0 0.0 0 0.0 0 0.0 0 0.0 0 0.0 0 0.0 0 0.0 0 0.0 0 0.0 0.0 0 0.0 0 0.0 0 0.0 0 0.0 0 0.0 0 0.0 0 0.0 0 0.0 0 0.0 0 0.0 0.0 0 0.0 0 0.0 0 0.0 0 0.0 0 0.0 0 0.0 0 0.0 0 0.0 0 0.0 0 0.0 0.0 0 0.0 0 0.0 0 0.0 0 0.0 0 0.0 0 0.0 0 0.0 0 0.0 0 0.0 0 0.0 0.0 0 0.0 0 0.0 0 0.0 0 0.0 0 0.0 0 0.0 0 0.0 0 0.0 0 0.0 0 0.0 0.0 0 0.0 0 0.0 0 0.0 0 0.0 0 0.0 0 0.0 0 0.0 0 0.0 0 0.0 0 0.0 0.0 0 0.0 0 0.0 0 0.0 0 0.0 0 0.0 0 0.0 0 0.0 0 0.0 0 0.0 0 0.0 0.0 0 0.0 0 0.0 0 0.0 0 0.0 0 0.0 0 0.0 0 0.0 0 0.0 0 0.0 0 0.0 0.0 0 0.0 0 0.0 0 0.0 0 0.0 0 0.0 0 0.0 0 0.0 0 0.0 0 0.0 0 0.0 0.0 0 0.0 0 0.0 0 0.0 0 0.0 0 0.0 0 0.0 0 0.0 0 0.0 0 0.0 0 0.0 0.0 0 0.0 0 0.0 0 0.0 0 0.0 0 0.0 0 0.0 0 0.0 0 0.0 0 0.0 0 0.0 0.0 0 0.0 0 0.0 0 0.0 0 0.0 0 0.0 0 0.0 0 0.0 0 0.0 0 0.0 0 0.0 0.0 0.0 0 0.0 0 0.0 0 0.0 0 0.0 0 0.0 0 0.0 0 0.0 0 0.0 0 0.0 0 0.0 0.0 0 0.0 0 0.0 0 0.0 0 0.0 0 0.0 0 0.0 0 0.0 0 0.0 0 0.0 0 0.0 0.0 0 0.0 0 0.0 0 0.0 0 0.0 0 0.0 0 0.0 0 0.0 0 0.0 0 0.0 0 0.0 0.0 0 0.0 0 0.0 0 0.0 0 0.0 0 0.0 0 0.0 0 0.0 0 0.0 0 0.0 0 0.0 0.0 0 0.0 0 0.0 0 0.0 0 0.0 0 0.0 0 0.0 0 0.0 0 0.0 0 0.0 0 0.0 0.0 0 0.0 0 0.0 0 0.0 0 0.0 0 0.0 0 0.0 0 0.0 0 0.0 0 0.0 0 0.0 0.0 0 0.0 0 0.0 0 0.0 0 0.0 0 0.0 0 0.0 0 0.0 0 0.0 0 0.0 0 0.0 0.0 0 0.0 0 0.0 0 0.0 0 0.0 0 0.0 0 0.0 0 0.0 0 0.0 0 0.0 0 0.0 0.0 0 0.0 0 0.0 0 0.0 0 0.0 0 0.0 0 0.0 0 0.0 0 0.0 0 0.0 0 0.0 0.0 0 0.0 0 0.0 0 0.0 0 0.0 0 0.0 0 0.0 0 0.0 0 0.0 0 0.0 0 0.0 0. | 12 0 13 10 0 9 12 97 RA E 86 10 10 10 10 10 10 10 10 10 10 10 10 10 | 2 0 0 0 0 2 0 1 1 7 7 3 GS 1 0 0 1 0 0 1 1 1 7 0 1 0 1 0 1 0 1 0 1 | 1 4 0 3 0 4 1 1 0 2 4 21 CG 0 0 | 0 0 0 0 0 0 0 0 1 1 0 3 SHO 0 0 | 0 0 0 0 0 0 0 0 1 1 5V 0 0 0 | 0 0 0 0 0 0 0 0 0 2 IP 2.1 1.0 0.1 3.1 2.2 | 2 0 0 0 0 0 0 2 0 6 H | R 1 2 5 0 | 0 0 0 3 1 0 0 0 2 0 1 1 1 B ER 1 2 5 | 0 0 3 0 3 1 20 BB 0 | |
| ardy ddson bel auer pipko an ome bleet lencia ung tatals tchers: keer ain ensing ensing ensing ensing ensing | 100 333 .000 .250 .000 .308 .100 .000 .222 .333 .216 | 3 3 3 1 1 3 3 3 3 4 E EI 1 54 1 1 1 3 1 5 4 1 1 1 3 1 5 4 1 1 1 1 3 1 0 0 0 0 0 0 0 0 0 0 0 0 0 0 | 12 0 13 10 0 9 12 97 RA § 686 100 100 100 100 100 100 100 10 | 2 0 0 0 0 2 0 1 1 7 6 6 8 1 | 1 4 0 0 3 0 4 1 1 0 2 2 4 21 CG 0 0 0 | 0 0 0 0 0 0 0 1 0 3 SHO 0 | 0 0 0 0 0 0 0 0 1 1 SV 0 | 0 0 0 0 0 0 0 0 2 IP 2.1 1.0 0.1 3.1 2.2 1.2 | 2 0 0 0 0 0 0 2 0 6 H | R 1 1 2 5 5 | 0 0 3 1 0 0 0 2 0 1 1 1 8 ER 1 2 | 0 0 3 0 3 1 20 BB 0 0 | |
| ardy udson bbel auer auer an ome ble lencia lencia ung tatals tchers: aker appps ain eensing eenste | | 3 3 1 1 3 3 3 3 3 3 3 3 3 4 E EI 1 1 3 3 0 0 9 4 1 1 1 3 3 0 0 0 0 0 0 0 0 0 0 0 0 0 0 0 | 12 0 13 10 0 9 12 97 RA 6 86 10 10 10 10 10 10 10 10 10 10 | 2 0 0 0 0 2 0 1 1 7 7 3 GS 1 0 0 1 0 0 1 1 1 7 0 1 0 1 0 1 0 1 0 1 | 1 4 0 0 3 0 4 1 1 0 2 4 21 CG 0 0 0 0 | 0 0 0 0 0 0 0 0 1 1 0 3 SHO 0 0 | 0 0 0 0 0 0 0 0 1 1 5V 0 0 0 | 0 0 0 0 0 0 0 0 0 2 IP 2.1 1.0 0.1 3.1 2.2 | 2 0 0 0 0 0 0 2 0 6 H | R 1 2 5 0 | 0 0 0 3 1 0 0 0 2 0 1 1 1 B ER 1 2 5 | 0 0 3 0 3 1 20 BB 0 0 | |
| ardy udson udson ubel auer pko an an nome lbert leincia ung tals tals tehers: aker apps ain enrising eneries eneries | 100 333 .000 .250 .000 .308 .100 .000 .222 .333 .216 | 3 3 3 1 1 3 3 3 3 4 E EI 1 54 1 1 1 3 1 5 4 1 1 1 3 1 5 4 1 1 1 1 3 1 0 0 0 0 0 0 0 0 0 0 0 0 0 0 | 12 0 13 10 0 9 12 97 RA 6 86 10 10 10 10 10 10 10 10 10 10 | 2 0 0 0 0 2 0 1 1 7 7 3 GS 1 0 0 1 0 0 1 1 1 7 0 1 0 1 0 1 0 1 0 1 | 1 4 0 0 3 0 4 1 1 0 2 2 4 21 CG 0 0 0 | 0 0 0 0 0 0 0 0 1 1 0 3 SHO 0 0 0 | 0 0 0 0 0 0 0 0 1 1 5V 0 0 0 0 0 0 0 0 0 0 0 0 0 0 0 0 0 0 | 0 0 0 0 0 0 0 0 2 IP 2.1 1.0 0.1 3.1 2.2 1.2 | 2 0 0 0 0 0 0 0 0 0 6 H 3 3 7 1 | R 1 1 2 5 0 0 0 | 0 0 0 3 1 0 0 0 2 0 1 1 1 B ER 1 2 5 | 0 0 3 0 3 1 20 BB 0 0 | |
| ardy ddson bbel auer piko an ome bbert liencia ung talis tchers: aker appps ain emsing emsing emsing emites enrier | | 3 3 1 1 3 3 3 3 3 3 3 3 3 4 E EI 1 1 3 3 0 0 9 4 1 1 1 3 3 0 0 0 0 0 0 0 0 0 0 0 0 0 0 0 | 12 0 13 10 0 9 12 97 RA (86 100 100 100 100 100 100 100 10 | 2 0 0 0 0 2 2 0 1 1 7 3 3 GS 1 0 1 0 1 1 1 7 2 2 0 1 1 1 1 0 1 1 1 0 1 1 1 1 0 1 1 1 1 | 1 4 0 0 3 0 4 1 1 0 2 4 21 CG 0 0 0 0 | 0 0 0 0 0 0 0 1 0 3 3 SHO 0 0 0 0 0 0 0 0 0 0 0 0 0 0 0 0 0 0 0 | 0 0 0 0 0 0 0 0 0 1 1 1 5V 0 0 0 0 0 0 0 0 0 0 0 0 0 0 0 0 0 0 | 0 0 0 0 0 0 0 0 2 IP 2.1 1.0 0.1 2.1 2.1 2.1 2.1 2.1 2.1 2.1 5.2 | 2 0 0 0 0 0 0 2 0 6 H 3 2 2 3 7 | R 1 1 2 5 5 0 0 0 4 | 0 0 0 3 1 0 0 0 2 0 1 1 1 B ER 1 2 5 | 0 0 3 0 3 1 20 BB 0 0 | |
| ardy udson udson ubel auer auer appko ann ome bibert alencia uung tatals tchers: aker appps anin emsing emsing emsing emites euerrier riano jares vano | 100 333 .000 .250 .000 .308 .100 .000 .225 .308 .100 .000 .000 .227 .333 .216 .00 .00 .00 .00 .00 .00 .00 .00 .00 .0 | 3 3 3 3 3 3 3 4 EI 1 3 3 3 3 3 4 E 1 1 3 3 3 3 3 4 5 1 1 1 3 3 3 3 5 1 1 1 3 3 3 3 5 1 1 1 1 | 12 0 13 13 10 0 9 112 97 RA 6 86 10 10 10 10 10 10 10 10 10 10 10 10 10 | 2 0 0 0 0 2 2 0 1 1 7 3 6 8 1 0 1 0 1 0 1 2 2 0 0 1 1 1 7 2 1 0 1 0 1 0 1 0 1 0 1 0 1 0 1 0 1 0 1 | 1 4 0 0 0 3 3 0 0 4 4 1 1 0 0 0 2 2 4 4 21 C6 0 0 0 0 0 0 0 0 0 0 0 0 0 0 0 0 0 0 | 0 0 0 0 0 0 0 0 0 0 3 3 SHO 0 0 0 0 0 0 0 0 0 0 0 0 0 0 0 0 0 0 0 | 0 0 0 0 0 0 0 0 0 1 1 1 SV 0 0 0 0 0 0 0 0 0 0 0 0 0 0 0 0 0 0 | 0 0 0 0 0 0 0 0 2 IP 2.1 1.0 0.1 3.1 2.2 1.2 5.2 | 2 0 0 0 0 0 0 2 0 6 H 3 2 2 3 7 1 1 | R 1 1 2 5 0 0 4 4 0 0 | 0 0 0 3 1 0 0 0 2 0 1 1 1 B ER 1 2 5 | 0 0 3 0 3 1 20 BB 0 0 | <u>S</u> |

| GAME 1 | Wednesday, | 0ct | ober | · 6 at | Mi | nne | sota |
|--------|------------|-----|------|--------|----|-----|------|
| | | | | | | | |

0 0 4 New York 0 0 0 0 0 4 **0 2 1 0 0 1** Minnesota 0 0 0 — WP — Sabathia. LP — Crain. Save — Rivera. Sabathia, Logan (7), Robertson (7), Wood (8), Rivera (8) and Posada.

Liriano, Mijares (6), Crain (7), Fuentes (7), Rauch (9) and Mauer. HR — Cuddyer, Teixeira. T — 3:47. A — 42,032.

GAME 2 New York

Thursday, October 7 at Minnesota
0 0 0 1 1 0
0 1 0 0 1 0 0 0 — Minnesota

WP — Pettitte. LP — Pavano. Save — Rivera. Pettitte, Wood (8), Rivera (9) and Posada.

Pavano, Mijares (7), Rauch (7), Guerrier (8), Capps (9) and Mauer.

HR — Berkman, Hudson. T — 2:59. A — 42,035.

AME 3

 Saturday, October 9 at New York

 0
 0
 0
 0
 0
 0
 1
 0
 —

 0
 1
 1
 3
 0
 0
 1
 0
 x
 —
 Minnesota New York

WP — Hughes. LP — Duensing.

Hughes, Wood (8), Logan (8), Robertson (8), Rivera (9) and Posada. Duensing, Guerrier (4), Baker (5), Mijares (7), Fuentes (8) and Mauer. HR — Thames, Swisher. T — 3:06. A — 50,840.

AMERICAN LEAGUE WILD CARD GAME

WILD CARD Twins vs. New York Yankees

| Twins | | 00 0 00 | .0 — | 4 | 9 | 1 |
|-----------------------|------------|---------------------|------|---|---|-----|
| Yankees | 3 11 | 2 0 1 1 | .Х — | 8 | 9 | 0 |
| Twins | AB R H RBI | Yankees | AB | R | Н | RBI |
| Brian Dozier, 2b | 21 | Brett Gardner, If | 4 | 3 | 2 | 1 |
| Joe Mauer, 1b | 1 0 | Aaron Judge, rf | 4 | 3 | 2 | 2 |
| Jorge Polanco, ss | 1 0 | Gary Sánchez, c | 4 | 1 | 2 | 0 |
| Eddie Rosario, If-cf | 1 | Didi Gregorius, ss | 3 | 1 | 1 | 3 |
| Eduardo Escobar, 3b | 4 2 0 | Starlin Castro, 2b | 4 | 0 | 0 | 0 |
| Max Kepler, rf | | Greg Bird, 1b | 3 | 0 | 1 | 1 |
| Byron Buxton, cf | 0 1 | Aaron Hicks, cf | 3 | 0 | 1 | 1 |
| Zack Granite, cf | 2 1 0 | Jacoby Ellsbury, dh | 4 | 0 | 0 | 0 |
| Chris Gimenez, c | 0 | Todd Frazier, 3b | 4 | 0 | 0 | 0 |
| Jason Castro, c | 00 | Totals | 33 | 8 | 9 | 8 |
| Ehire Adrianza, ph-If | 1 0 0 0 | | | | | |
| | 4 0 0 0 | | | | | |
| Totals | 94 | | | | | |

E — Rosario. LOB — Twins 8, Yankees 6. 2B — Kepler, Sanchez. HR — Dozier, Rosario, Gregorius, Gardner, Judge. IBB — Gregorius. GIDP — Mauer. SB — Buxton.

PITCHING

| Twins | IP | Н | R | ER | BB | SO | Yankees | IP | Н | R | ER | BB | SO |
|---------------------|-----|---|---|----|----|----|---------------------|-----|---|---|----|----|----|
| Ervin Santana | 2.0 | 3 | 4 | 4 | 2 | 0 | Luis Severino | 0.1 | 4 | 3 | 3 | 1 | 0 |
| José Berríos (L) | 3.0 | 5 | 3 | 3 | 0 | 4 | Chad Green | 2.0 | 1 | 1 | 1 | 2 | 4 |
| Trevor Hildenberger | 1.1 | 1 | 1 | 1 | 2 | 0 | David Robertson (W) | 3.1 | 3 | 0 | 0 | 1 | 5 |
| Taylor Rogers | 0.1 | 0 | 0 | 0 | 0 | 1 | Tommy Kahnle | 2.1 | 0 | 0 | 0 | 0 | 1 |
| Alan Busenitz | 0.1 | 0 | 0 | 0 | 1 | 0 | Aroldis Chapman | 1.0 | 1 | 0 | 0 | 0 | 3 |
| Matt Belisle | 1.0 | 0 | 0 | 0 | 0 | 0 | Totals | 9.0 | 9 | 4 | 4 | 4 | 13 |
| Totals | 8.0 | 9 | 8 | 8 | 5 | 5 | | | | | | | |

WP — Robertson. IBB — Hildenberger. Umpires — Marquez, Winters, Cooper, Barksdale, Gibson, Tumpane. T — 3:51. A — 49,280. Weather — 62 degrees.



DID YOU Know?

...that Brian Dozier's leadoff home run in the 2017 AL Wild Card game marked the first time in baseball history that a given year's slate of Postseason games began with a home run.



2019 AMERICAN LEAGUE DIVISION SERIES

Twins vs. New York Yankees

| ANKEES: | AVG | G AB | R | Н | | 3B H | R RBI | BB | SO | |
|---|---|---|---|---|--------------------------------------|---|--------------------------------------|---|--------------------------------------|-----------|
| rres | .417 | 3 12 | 5 | 5 | 3 | 0 | 1 4 | 1 | 2 | |
| gorius | .400 | 3 12 3 10 | 2 | 4 | 3 0 | 0 | 1 6 | 2 | 3 | |
| | .333 | | | | 0 | | | | | |
| lge | | 3 9 | 3 | 3 | | | 0 0 | 4 | | |
| aybin | .333 | 3 3 3 13 | 2 | 1 | 0 | 0 | 11 | 0 | 2 | |
| carnacion | .308 | 3 13 | 2 | 4 | 2 | 0 | 0 2 | 1 | 2 | |
| Mahieu | .286 | 3 14 | 4 | 4 | 2 | | 1 4 | 1 | 4 | |
| irdner | .250 | 3 12 | 3 | 3 | 0 | 0 | 1 2 | ······i | 5 | • • • • • |
| | | 3 12 | | | | | .i | | | |
| shela | .250 | 3 12 | <u>ļ</u> | 3 | <u>‡</u> | <u></u> | 0 0 | 0 | 2 | |
| anton | .167 | 3 6 | 0 | 1 | 0 | | 0 1 | 4 | 2 | |
| anchez | .125 | 3 8 | 1 | 1 | 0 | 0 | 0 0 | 3 | 4 | |
| tals | .293 | 3 99 | 23 | 29 | 8 | 0 | 5 21 | 17 | 27 | |
| tchers: | w | L ERA | G GS | CG | SHO | SV IP | Н | R ER | ВВ | |
| | | | | | | | 1 1 | 1 1 | | - |
| itton | 0 | | | 0 | 0 | | <u>ļ</u> |] | <u>.</u> | |
| apman | 0 | 0 0.00 | 2 0 | 0 | 0 | 1 2.2 | 1 | 0 0 | 2 | |
| een | 1 | 0 0.00 | 2 0 | 0 | 0 | 0 2.0 | 2 | 0 0 | 0 | |
| ipp | 0 | 0 0.00 | 1 0 | 0 | 0 | 0 1.0 | 1 | 0 0 | 1 | |
| hnle | 1 | 0 3.86 | 3 0 | <u>0</u> | 0 | 0 2.1 | ············· | 1 1 | ······†···· | • • • • |
| | ····· j ····· | | | | | | 4 | ‡ | <u>†</u> | |
| aisiga | 0 | 0 9.00 | 1 0 | 0 | 0 | 0 1.0 | Z | <u>‡</u> | 0 | |
| ons | 0 | 0 0.00 | 1 0 | 0 | 0 | 0 1.0 | 0 | 0 0 | 0 | |
| tavino | 0 | 0 0.00 | 3 0 | 0 | 0 | 0 1.0 | 1 | 0 0 | 2 | |
| xton | 0 | 0 5.79 | 1 1 | 0 | 0 | 0 4.2 | 5 | 3 3 | 1 | |
| | 0 | 0 0.00 | | 0 | 0 | 0 4.0 | | 0 0 | 2 | • • • • |
| verino | | 0 0.00 | | | | . u 4.0 | | <u>ų</u> | 4 | |
| naka | 1 | 0 1.80 | 1 1 | 0 | 0 | 0 5.0 | 3 | 1 1 | 1 | |
| tals | 3 | 0 2.33 | 3 3 | 0 | 0 | 1 27.0 | 22 | 7 7 | 11 | |
| VINS: | AVG | G AB | R | Н | 2B | 3B H | R RBI | BB | SO | |
| raez | .455 | 3 11 | 1 | 5 | 4 | | 0 1 | 0 | 2 | |
| osario | .308 | 3 13 | ·····i | 4 | ···i····· | 0 | į | 0 | 4 | • • • • • |
| | | 3 13 3 11 | | 3 | | | . | | | |
| nzalez | .273 | 3 11 | 0 | | 1 | | 0 0 | 0 | 4 | |
| lanco | .273 | 3 11 | 1 | 3 | 0 | 0 | 1 2 | 2 | 1 | |
| ive | .250 | 2 4 | 0 | 1 | 0 | 0 | 0 0 | 0 | 2 | |
| on | .200 | | 0 | ·····ī | 0 | | 0 0 | ·····i | ····· | |
| | .200 | 2 5 3 10 | 2 | ····· † ······ | 0 | 0 | 1 1 | <u>1</u> | | |
| UZ | | 3 10 | 4 | 4 | | | | 4 | 3 | |
| irver | .167 | 3 12 3 12 | 1 | 2 | 0 | | 0 1 | 11 | 5 8 | |
| ınó | .083 | 3 12 | 1 | 1 | 0 | 0 | 1 1 | 0 | 8 | |
| pler | .000 | 3 10 | 0 | 0 | 0 | | 0 0 | 3 | 3 | |
| | .000 | 2 2 | 0 | 0 | 0 | | 0 0 | 0 | 2 | • • • • • |
| | .218 | 3 101 | 7 | 22 | 6 | | 4 7 | 11 | 35 | _ |
| | | 3 101 | • | | - | - | ч , | | | |
| tals | | I EDA | | | | | | R ER | BB | |
| tals chers: | W | L ERA | G GS | CG | | SV IP | | 2 1 | 2 | |
| tals tchers: rríos | W 0 | 0 2.25 | G GS | 0 | 0 | 0 4.0 | 4 | 3 1 | 3 | |
| tals tchers: rríos bnak | W 0 0 | 0 2.25 1 18.00 | 1 1 1 1 | 0 | 0 | 0 4.0 0 2.0 | 4 6 | 4 4 | 3 2 | |
| tals tchers: rríos bnak | W 0 | 0 2.25 1 18.00 0 21.6 | G GS 1 1 1 1 2 0 | 0 | 0 | 0 4.0 | 4 | | | |
| tals tchers: rrfos bnak ffey | W 0 0 | 0 2.25 1 18.00 0 21.6 | 1 1 1 1 2 0 | 0 0 0 | 0 0 0 | 0 4.0 0 2.0 0 1.2 | 4 6 | 4 4 4 4 | | |
| tals tchers: rrfos bnak ffey bson | W 0 0 0 0 | 0 2.25 1 18.00 0 21.6 0 27.00 | 1 1 1 1 2 0 1 0 | 0 0 0 | 0 0 0 0 | 0 4.0 0 2.0 0 1.2 0 1.0 | 4 6 3 1 | 4 4 4 4 3 3 | 2 2 3 | |
| tals tchers: rrfos bnak ffey oson | 0 0 0 0 0 | 0 2.25 1 18.00 0 21.6 0 27.00 0 0.00 | 1 1 1 1 2 0 1 0 1 0 | 0 0 0 0 0 | 0 0 0 0 | 0 4.0 0 2.0 0 1.2 0 1.0 0 1.0 | 4 6 3 1 0 | 4 4 4 4 3 3 0 0 | | |
| tals tchers: rrios bnak ffey bson aterol | W 0 0 0 0 0 0 | 0 2.25 1 18.00 0 21.6 0 27.00 0 0.00 1 54.00 | 1 1 1 1 2 0 1 0 1 0 2 0 | 0 0 0 0 0 | 0 0 0 0 0 | 0 4.0 0 2.0 0 1.2 0 1.0 0 1.0 0 0.1 | 4 6 3 1 | 4 4 4 4 3 3 0 0 2 2 | 2 2 3 0 | |
| tals tchers: rrios bnak ffey bson aterol | W 0 0 0 0 0 | 0 2.25 1 18.00 0 21.6 0 27.00 0 0.00 1 54.00 0 0.00 | 1 1 1 1 2 0 1 0 1 0 | 0 0 0 0 0 0 | 0 0 0 0 | 0 4.0 0 2.0 0 1.2 0 1.0 0 1.0 0 0.1 0 1.0 | 4 6 3 1 0 0 | 4 4 4 4 3 3 0 0 | 2 2 3 | |
| tals tchers: trifos briak tiffey bson aterol ttell yy | W 0 0 0 0 0 | 0 2.25 1 18.00 0 21.6 0 27.00 0 0.00 1 54.00 0 0.00 | 1 1 1 1 2 0 1 0 1 0 2 0 | 0 0 0 0 0 0 | 0 0 0 0 0 0 | 0 4.0 0 2.0 0 1.2 0 1.0 0 1.0 0 0.1 0 1.0 | 4 6 3 1 0 0 | 4 4 4 4 3 3 0 0 2 2 | 2 2 3 0 1 | |
| tals tchers: springs binak iffey bson aterol tell 2y, onizzi | W 0 0 0 0 0 0 0 | 0 2.25 1 18.00 0 21.6 0 27.00 0 0.00 1 54.00 0 0.00 1 3.60 | 1 1 1 1 2 0 1 0 1 0 2 0 2 0 1 1 | 0 0 0 0 0 0 0 | 0 0 0 0 0 0 0 | 0 4.0 0 2.0 0 1.2 0 1.0 0 1.0 0 0.1 0 1.0 0 5.0 | 4 6 3 1 0 0 | 4 4 4 4 3 3 0 0 2 2 0 0 | 2 2 3 0 1 0 | |
| tals tchers: trios briak tiffey bson ateriol tetel ay orizzi gers | W 0 0 0 0 0 0 0 | 0 2.25 1 18.00 0 21.6 0 27.00 0 0.00 1 54.00 0 0.00 1 3.60 0 4.50 | 1 1 1 1 2 0 1 0 1 0 2 0 2 0 1 1 1 0 | 0 0 0 0 0 0 0 | 0 0 0 0 0 0 0 | 0 4.0 0 2.0 0 1.2 0 1.0 0 1.0 0 0.1 0 1.0 0 5.0 0 2.0 | 4 6 3 1 0 0 1 5 | 4 4 4 4 3 3 3 0 0 0 2 2 2 0 0 2 2 1 1 1 | 2 2 3 0 1 0 0 | |
| tals tchers: errics broak iffey bson aterol tetil ay uorizzi gers mno | W 0 0 0 0 0 0 0 0 0 0 0 0 0 0 0 0 0 0 0 | 0 2.25 1 18.00 0 21.6 0 27.00 0 0.00 1 54.00 0 0.00 1 3.60 0 4.50 0 9.00 | 1 1 1 1 1 2 0 0 1 0 0 1 1 0 0 0 0 0 0 0 | 0 0 0 0 0 0 0 0 0 | 0 0 0 0 0 0 0 0 | 0 4.0 0 2.0 0 1.2 0 1.0 0 1.0 0 0.1 0 1.0 0 5.0 0 2.0 | 4. 6. 3. 1. 0. 0. 1. 1. 5. 2. 2. 2. | 4 4 4 4 3 3 0 0 2 2 0 0 2 2 1 1 2 2 | 2 2 3 0 1 0 0 0 | |
| hoop tals tchers: errios brak fifey bson aterol tetel yy oroizzi ggers mo | W 0 0 0 0 0 0 0 | 0 2.25 1 18.00 0 21.6 0 27.00 0 0.00 1 54.00 0 0.00 1 3.60 0 4.50 | 1 1 1 1 2 0 0 1 0 0 1 1 0 0 1 1 1 0 0 1 1 1 1 | 0 0 0 0 0 0 0 | 0 0 0 0 0 0 0 | 0 4.0 0 2.0 0 1.2 0 1.0 0 1.0 0 0.1 0 1.0 0 5.0 0 2.0 | 4 6 3 1 0 0 1 5 | 4 4 4 4 3 3 3 0 0 0 2 2 2 0 0 2 2 1 1 1 | 2 2 3 0 1 0 0 | |
| tals tchers: errics broak iffey bson aterol tetil ay uorizzi gers mno | W 0 0 0 0 0 0 0 0 0 0 0 0 0 0 0 0 0 0 0 | 0 2.25 1 18.00 0 21.6 0 27.00 0 0.00 1 54.00 0 0.00 1 3.60 0 4.50 0 9.00 | 1 1 1 1 1 2 0 0 1 0 0 1 1 0 0 0 0 0 0 0 | 0 0 0 0 0 0 0 0 0 | 0 0 0 0 0 0 0 0 | 0 4.0 0 2.0 0 1.2 0 1.0 0 1.0 0 0.1 0 1.0 0 5.0 0 2.0 | 4. 6. 3. 1. 0. 0. 1. 1. 5. 2. 2. 2. | 4 4 4 4 3 3 0 0 2 2 0 0 2 2 1 1 2 2 | 2 2 3 0 1 0 0 0 | |

| GAME 1 Friday, | October 4 at New York |
|----------------|-----------------------|
|----------------|-----------------------|

1 0 1 0 1 1 0 0 0 — Minnesota New York 0 0 3 0 2 2 3 0 x — 10 WP — Kahnle. LP — Littell.

Paxton, Ottavino (5), Kahnle (5), Green (6), Britton (7), Happ (8), Chapman (9) and Sánchez.

Berríos, Littell (5), Duffey (5), Stashak (6), Gibson (7), Graterol (8) and Garver. HR — Polanco, Cruz, Sanó, LeMahieu, Gardner. T — 4:15. A — 49,233.

GAME 2 Minnesota
 Saturday, October 5 at New York

 0
 0
 1
 0
 0
 0
 0
 1
 —

 1
 0
 7
 0
 0
 0
 0
 0
 x
 —
 8 11 0

WP - Tanaka. LP - Dobnak.

Tanaka, Kahnle (6), Ottavino (7), Lyons (8), Loaisiga (9) and Sánchez. Dobnak, Duffey (3), Smeltzer (3), Stashak (7), May (7), Romo (8), Littell (8) and Garver.

HR — Gregorius. T — 3:34. A — 49,277.

Monday, October 7 at Minnesota 0 1 1 0 0 0

New York 1 0 2 — 10 00000000000 Minnesota WP — Green. LP — Odorizzi.

Severino, Kahnle (5), Ottavino (5), Green (5), Britton (7), Chapman (8) and Sánchez.

Odorizzi, Rogers (6), Romo (8), May (9) and Garver. HR — Torres, Maybin, Rosario. T — 4:02. A — 41,121



2020 AMERICAN LEAGUE WILD CARD SERIES

Twins vs. houston astros

| ASTROS: | AVG | G AB | R | Н | 2B | 3B | HR | RBI | ВВ | SO | SE |
|--|------------------|---------------------------------|-------------|--------------------------|-------------|-------------|-------------------|-------------|------------------|-------------|----|
| Correa | .500 | | 2 | 3 | 0 | 0 | 1 | 1 | 2 | 1 | (|
| ucker | .375 | 2 6 2 8 2 7 2 7 2 7 | 0 | 3 | 0 | | 0 | 2 | 0 | 1 | (|
| Brantley | .286 | 2 7 | 2 0 0 | 2 | 1 | 0 | 0 | 2 | 0 2 2 0 | 1 | (|
| regman | .143 | 2 7 | 0 | 1 | 0 | | 0 | 0 | 2 | 0 | (|
| Maldonado | .143 | 2 7 | 0 | 1 | 0 | 0 | 0 | 0 | 0 | 3 | (|
| Gurriel | .125 | 2 8 | 1 | 1 | 0 | 0 | 0 | 0 | 0 | 1 | (|
| Reddick | .125 | 2 8 | ·····i | ······i | 0 | | 0 | 0 | 0 | 4 | |
| pringer | .111 | 2 8 2 9 2 7 | ·····i | 1 | 0 | 0 0 0 | 0 0 0 | | 0 | 1 |) |
| Iltuve | .000 | 2 7 | 0 | 0 | 0 | 0 | 0 | 1 | 2 | 0 | |
| Straw | - | 1 0 | 0 | ö | 0 | | 0 | | 0 2 0 | 0 | |
| otals | .194 | 2 67 | 7 | 13 | 1 | Ō | 1 | 7 | 8 | 13 | i |
| Pitchers: | w | L ERA | G G | s cg | SHO | SV | IP | Н | R ER | ВВ | SI |
| avier | 1 | 0 0.00 | | | 0 | 0 | 0.3 | 0 | 0 0 | 2 | 2 |
| ressly | 0 | 0 0.00 | | 0 0 0 0 | 0 | <u>ĭ</u> | 0.1 | 0 | 0 0 | | |
| Raley | 0 | 0 0.00 | | | 0 | 0 | 0.2 | 1 | 0 0 | 1 | |
| /aldez | 1 | 0 0.00 | ····†····· | 0 0 0 0 1 0 1 0 | 0 | 0 | 0.5 | 2 | 0 0 | 2 | |
| Irquidy | | 0 2.08 | | 1 0 | 0 | 0 | 4.1 | | 1 1 | | |
| | 0 | 0 2.25 | | 1 | | | 0.4 | 2 | | 2 | |
| Greinke Totals | 2 | 0 2.25 | 2 | 2 0 | <u>0</u> | <u>0</u> | 18 | 7 | 2 2 | 3 10 | 14 |
| TWINS: | AVG | G AB | R | Н | 2B | 3B | HR | RBI | ВВ | SO | SE |
| | | | | | | | | | | | |
| Cruz | .333 | 2 6 | 0 | 2 | 2 | 0 | 0 | 2 | 2 | 1 | |
| Buxton | | 2 4 | 0 | | 0 | 0 | 0 | 0 | 0 | | |
| (irilloff | .250 | 4. | 0 | | 0 | 0 | 0 | 0 | 0 | 0 | |
| Gonzalez | .200 | 2 5 2 7 2 7 | <u>l</u> | ······ أ | 0 | 0 | 0 0 | 0 | <u>ļ</u> | 0 | ! |
| Polanco | .143 | 2 | 0 | <u>†</u> | 0 | | | 0 | <u>ļ</u> | 2 | (|
| Sanó | .143 | | 0 | 1 | 0 | 0 | 0 | 0 | 1 | 1 | ! |
| Arraez | .000 | 2 6 | 0 | 0 | 0 | 0 | 0 | 0 | 2 | 1 | ! |
| Astudillo | .000 | 1 1 | 0 | 0 | 0 | 0 | 0 | 0 | 0 0 0 | 0 | ! |
| Cave | .000 | 1 1 | 0 0 | 0 | 0 | 0 | 0 0 | 0 | 0 | 1 | ! |
| Garver | .000 | 1 1 | | 0 | 0 | 0 | | 0 | | 1 | |
| leffers | .000 | 2 5 | 0 | 0 | 0 | 0 | 0 | 0 | 0 | 2 | |
| (epler | .000 | 2 5 2 5 | 1 | 0 | 0 | 0 | 0 | 0 | 3 | 1 | |
| Rosario | .000 | 2 7 | 0 | 0 | 0 | 0 | 0 | 0 | 0 | 1 | |
| \vila | - | 1 0 | 0 | 0 | 0 | 0 | 0 | 0 | 0 | 0 | (|
| otals | .119 | 2 59 | 2 | 7 | 2 | 0 | 0 | 2 | 10 | 14 | 1 |
| | W | L ERA | G G | s cg | SHO | SV | IP | Н | R ER | BB | SC |
| itchers: | | | | ^ | 0 | n | 5.0 | 2 | 0 0 | 3 | 5 |
| | 0 | 0 0.00 | 1 1 | . 0 | | | | | | J | |
| <mark>Pitchers:</mark> Maeda Mav | 0 | 0 0.00 | 1 1 2 (| | 0 | 0 | | 0 | | | |
| Maeda May | 0 0 | 0 0.00 | 1 1 2 (| 0 | 0 | 0 0 0 | 2.0 | 0 | 0 0 | 0 | 0 |
| Maeda May Romo | 0 0 0 | 0 0.00 1 0.00 | 1 (| 0 | 0 0 | 0 | 2.0 0.2 | 0 2 | 0 0 3 0 | 0 1 | 0 |
| Aaeda Aay Romo hielbar | 0 0 0 0 | 0 0.00 1 0.00 0 0.00 | | 0 0 0 | 0 0 0 | 0 0 | 2.0 0.2 0.1 | 0 2 1 | 0 0 | 0 1 0 | 0 |
| Maeda | 0 0 0 | 0 0.00 1 0.00 | 1 (| 0 0 0 0 | 0 0 | 0 | 2.0 0.2 | 0 | 0 0 3 0 | 0 1 | 0 |

| GAME 1 | Tuesday, | September | 29 at | Minnesota |
|--------|----------|-----------|-------|-----------|
|--------|----------|-----------|-------|-----------|

Stashak

Houston 0 0 0 0 0 0 0 1 0 3 — 4 8 0 Minnesota 0 0 1 0 0 0 0 0 0 0 — 1 4 1

WP — Valdez. LP — Romo.

Greinke, Valdez (5) and Maldonado.

Maeda, May (6), Duffey (7), Rogers (8), Romo (9), Thielbar (9), Jeffers and Avila (8).

T — 3:49. A — None.

Rogers Totals

GAME 2 Wednesday, September 30 at Minnesota

Urquidy, Raley (5), Javier (6), Pressly (9) and Maldonado.

Berríos, Stashak (6), May (8), Rogers (9), Duffey (9) and Jeffers. HR — Correa T — 3:32. A — None.



TWINS POSTSEASON RECORDS




| ALL ROUNDS AL Wild Card Game AL Wild Card Series AL Division Series AL Championship Series | (0-1 in series, 1 game) (0-1 in series, 2 games) (1-6 in series, 25 games) s (2-3 in series, 21 games) | W 0 0 5 9 | 1 2 20 12 |
|--|---|------------------------------|--------------------|
| AL Championship Series | s (2-3 in series, 21 games) | 9 | 12 |
| World Series | (2-1 in series, 21 games) | 11 | 10 |
| TOTAL | (5-12 in series, 70 games) | 25 | 45 |

| RECORD BY OPPONENT | | | | | | | |
|--------------------|-----------|-----------|-----------------|-----------|-----------|------------|--|
| YEAR | ALWC | ALWCS | ALDS | ALCS | WS | TOTAL | |
| Atlanta | | | | | 4-3 (1-0) | 4-3 (1-0) | |
| Baltimore | | | | 0-6 (0-2) | | 0-6 (0-2) | |
| Detroit | | | | 4-1 (1-0) | | 4-1 (1-0) | |
| Houston | | 0-2 (0-1) | | ' | | 0-2 (0-1) | |
| Los Angeles-AL | | ' | | 1-4 (0-1) | | 1-4 (0-1) | |
| Los Angeles-NL | | | | | 3-4 (0-1) | 3-4 (0-1) | |
| New York-AL | 0-1 (0-1) | | 2-15 (0-5) | | | 2-16 (0-6) | |
| Oakland | | | 3-5 (1-1) | | | 3-5 (1-1) | |
| St. Louis | | | | | 4-3 (1-0) | 4-3 (1-0) | |
| Toronto | | | | 4-1 (1-0) | | 4-1 (1-0) | |
| | | Record | (Series Record) | | | | |

PUSTSEACUN VANDE

| | | I USISLASUN AWANDS | |
|------|--------|--|---------------|
| YEAR | SERIES | | PLAYER |
| 1965 | WS | World Series MVP | Sandy Koufax |
| 1987 | ALCS | Leland S. MacPhail, Jr. Award (ALCS MVP) | Gary Gaetti |
| | WS | World Series MVP | Frank Viola |
| 1991 | ALCS | Leland S. MacPhail, Jr. Award (ALCS MVP) | Kirby Puckett |
| | WS | World Series MVP | Jack Morris |
| 2002 | ALCS | Leland S. MacPhail, Jr. Award (ALCS MVP) | Adam Kennedy |



















🚧 TWINS POSTSEASON RECORDS 🛰



TEAM SINGLE-GAME RECORDS

| BALLING AND RASE-KUNNING | | | | | | |
|--------------------------|-----------|--|--|--|--|--|
| CATEGORY | RECORD | OPPONENT AND DATE | | | | |
| | | last, ALDS Game 4 vs. Oakland, October 5, 2002 | | | | |
| Fewest Runs | 4 times | last, ALCS Game 2 at Baltimore, October 5, 1969 | | | | |
| Runs, Inning | 7 2 times | | | | | |
| Hits | 2 times | last, WS Game 6 vs. St. Louis, October 24, 1987 | | | | |
| Fewest Hits | 3 3 times | last, ALWCS Game 2 vs. Houston, September 30, 2020 | | | | |
| Extra-Base Hits | 6 4 times | last, ALDS Game 5 at Oakland, October 6, 2002 | | | | |
| Singles | 12 | ALCS Game 5 at Toronto, October 13, 1991 | | | | |
| Doubles | 5 2 times | last, ALDS Game 5 at Toronto, October 13, 1991 | | | | |
| Triples | 2 | | | | | |
| Home runs | | | | | | |
| Walks | 7 2 times | last, ALDS Game 2 at New York, October 9, 2009 | | | | |
| | | ALDS Game 2 at New York, October 5, 2019 | | | | |
| Stolen Bases | 4 | ALCS Game 1 vs. Toronto, October 8, 1991 | | | | |
| Runs in Shutout | 2 | | | | | |
| Walk-off Wins | 2 times | last, WS Game 7 vs. Atlanta, October 27, 1991 | | | | |
| | | | | | | |

| | PITCHING | |
|-------------------------|-----------|--|
| CATEGORY | RECORD | OPPONENT AND DATE |
| Runs Allowed | 14 | WS Game 5 at Atlanta, October 24, 1991 |
| Fewest Runs Allowed | 2 times | last, ALDS Game 1 at New York, October 5, 2004 |
| Runs Allowed, Inning | 10 | ALCS Game 5 at Anaheim (7th), October 13, 2002 |
| Hits Allowed | 2 times | last, ALCS Game 5 at Anaheim, October 13, 2002 |
| Fewest Hits Allowed | 4 | ALCS Game 1 vs. Anaheim, October 8, 2002 |
| Extra-Base Hits Allowed | 8 2 times | last WS Game 5 at Atlanta October 24 1991 |
| Singles Allowed | 14 | ALCS Game 5 at Anaheim, October 13, 2002 ALCS Game 3 vs. Baltimore, October 6, 1969 WS Game 5 at Atlanta, October 24, 1991 |
| Doubles Allowed | 6 | ALCS Game 3 vs. Baltimore, October 6, 1969 |
| Triples Allowed | 3 | WS Game 5 at Atlanta, October 24, 1991 |
| Home Runs Allowed | 2 times | last, ALCS Game 5 at Anaheim, October 13, 2002 |
| Walks Allowed | 4 times | last, ALDS Game 2 at New York, October 5, 2019 |
| Strikeouts | 16 | ALDS Game 4 vs. New York, October 9, 2004 |
| Stolen Bases Allowed | 5 | |
| | | |
| | | , WS Game 7 vs. Atlanta (Morris - 10.0 IP), October 27, 1991 |
| Walk-off Losses | 6 times | last, ALDS Game 2 at New York, October 9, 2009 |

| | FIFTHING | |
|------------------------|------------|---|
| CATEGORY | RECORD | OPPONENT AND DATE |
| Double Plays | 2 times | last, ALDS Game 1 at New York, October 5, 2004 |
| Double Plays, Opponent | 2 11 times | last, ALDS Game 2 vs. New York, October 7, 2010 |
| Errors | 2 times | last, ALDS Game 3 at Oakland, October 6, 2006 |
| Errors, Opponent | 3 2 times | last, ALCS Game 4 at Detroit, October 11, 1987 |

| CATEGORY | | LLLAI | OPPONENT AND DATE | | | |
|---------------------------|--------|-------|---|--|--|--|
| Left on Base | 17 | | ALDS Game 2 at New York (11 inn.), October 9, 2009 | | | |
| Left on Base, Opponent | 12 2 | times | last, ALDS Game 1 at Oakland, October 1, 2002 | | | |
| Longest Game, Innings | 12 3 | times | last, ALDS Game 2 at New York, October 6, 2004 | | | |
| Longest Game, Time | 4:22 | | ALDS Game 2 at New York, October 9, 2009 | | | |
| Largest Margin of Victory | 92 | times | last, ALDS Game 4 vs. Oakland (11-2), October 5, 2002 | | | |
| Largest Margin of Defeat | 92 | times | last, WS Game 5 at Atlanta (14-5), October 24, 1991 | | | |
| | | | ALCS Game 2 vs. Anaheim, October 9, 2002 | | | |
| Largest Crowd, Away | 56,479 | | ALDS Game 2 at New York, October 2, 2003 | | | |



TWINS POSTSEASON RECORDS 👐

INDIVIDUAL SINGLE-GAME RECORDS

| BATTING AND BASERUNNING | | | | | | |
|------------------------------|-------------------------|--|--|--|--|--|
| CATEGORY | RECORD PLAYER | ΠΡΡΩΝΕΝΤ ΔΝΩ ΠΔΤΕ | | | | |
| At-Bats | 6 12. last Span/Kube | I/CuddyerALDS Game 2 at New York, October 9, 2009 | | | | |
| Runs | 4 Puckett | WS Game 6 vs. St. Louis, October 24, 1987 | | | | |
| Hits | 4 2, last Pierzynski | | | | | |
| Doubles | 8. last Arraez | ALDS Game 2 at New York, October 5, 2019 | | | | |
| Triples | 19, last Young | ALDS Game 2 vs. New York, October 7, 2010 ALCS Game 1 vs. Detroit, October 7, 1987 | | | | |
| Home Runs | 2 Gaetti | ALCS Game 1 vs. Detroit, October 7, 1987 | | | | |
| Grand Slams | | | | | | |
| RBI | 5 Gladden | | | | | |
| | | WS Game 7 vs. Atlanta, October 27, 1991 | | | | |
| Strikeouts | 4, last Sanó | ALDS Game 2 at New York, October 5, 2019 | | | | |
| Hitting Streak | 2, last Mauer | October 4, 2006-October 3, 2017 | | | | |
| | PITCHING — | | | | | |
| | | | | | | |
| Innings Pitched | Boswell | OPPONENT AND DATEALCS Game 2 at Baltimore, October 5, 1969ALDS Game 3 vs. New York, October 11, 2009 | | | | |
| Strikeouts | 9 Pavano | | | | | |
| Walks Allowed | 7 Boswell | ALCS Game 2 at Baltimore, October 5, 1969 | | | | |
| Earned Runs Allowed | | ALCS Game 1 vs. Baltimore, October 3, 1970 | | | | |
| Hits Allowed | 10 3, lást Pavano | ALDS Game 2 vs. New York, October 7, 2010 | | | | |
| | | ALDS Game 3 vs. Oakland, October 4, 2002 | | | | |
| Longest No-hit Bid (Innings) | Blackburn 4.2 Blackburn | ALDS Game 2 at New York, October 9, 2009 | | | | |

| LAST TIME IT | HAPPENED |
|---|--|
| TWINS BATTING: Grand Slam Hrbek, WS Game 6 vs. STL, 10/24/1987 | OPPONENT BATTING: Grand SlamGregorius, ALDS Game 2 at New York, 10/5/2019 |
| Inside-the-Park Home Run (2 all-time) never | |
| Pinch-hit Home RunDavis, WS Game 3 at ATL, 10/22/1991 (2 all-time) | Pinch-hit Home Runnever |
| Four-hit Game Pierzynski, ALDS Game 1 at OAK, 10/1/2002 (2 all-time) | Four-hit GameRodriguez, ALDS Game 2 at NYY, 10/6/2004 (7 all-time) |
| Five-hit Gamenever | Five-hit GameBlair, ALCS Game 3 vs. BAL, 10/6/1969 (1 all-time) |
| Two Hits, One InningMientkiewicz, ALDS Game 4 vs. OAK, 10/5/2002 (4th inning, 2 singles; 3 all-time) | Two Hits, One InningSpiezio/Kennedy, ALCS Game 5 at ANA, 10/13/2002 (2 singles/single and home run; 2 all-time) |
| Two-Homer Game | Judge, ALDS Game 2 at NYY (10/5/19 (3rd inning, 2 singles, 3 all-time) Two-Homer GameThomas, ALDS Game 1 vs. OAK, 10/3/2006 |
| Three-Homer Game | (2 all-time) Three-Homer GameKennedy, ALCS Game 5 at ANA, 10/13/2002 |
| Back-to-back Home Runs Cuddyer/Morneau, ALDS Game 2 vs. OAK 10/4/2006 (2 all-time) | (1 all-time) Back-to-back Home Runs Durham/Hatteberg, ALDS Game 3 vs. OAK |
| Three-Homer Inning | |
| Walk-off Home RunPuckett, WS Game 6 vs. ATL, 10/26/1991 (1 all-time) | |
| Leadoff Home Run Dozier, ALWC at NYY, 10/3/2017 (1 all-time) | (1 all-time) Leadoff Home RunJeter, ALDS Game 2 at NYY, 10/6/2004 |
| Consecutive HRs to Lead Off Game | (2 all-time) Consecutive HRs to Lead Off Game_Durham/Hatteberg,ALDSGame3vs,OAK |
| Pitcher Home RunGrant, WS Game 6 vs. LAD, 10/13/1965 (1 all-time) | |
| TWINS PITCHING: | (1 all-time) |
| One-Hitter never Two-Hitter never | OPPONENT PITCHING: One-Hitternever |
| 10+ Innings PitchedMorris (10.0 IP), WS Game 7 vs. ATL10/27/1991 (2 all-time) | Two-Hitternever 10+ Innings PitchedMcNally (11.0 IP), ALCS Game 2 at BAL |
| Complete Game | |
| Complete Game ShutoutMorris, WS Game 7 vs. ATL | |
| TWINS MISCELLANEOUS: | |
| Triple Playnever Position Player Pitchingnever | Triple Playnever |
| Three or more Stealsnever | Position Player Pitching |

TWINS POSTSEASON RECORDS



HOME RUN DATA

| | BACK-TO | D-BACK HOME RU | NS |
|---------------|--------------------------------|------------------|---|
| ROUND | PLAYERS | PITCHER(S) | OPPONENT AND DATE (INNING) |
| ALDS | Michael Cuddyer/Justin Morneau | Loaiza | OPPONENT AND DATE (INNING) Game 2 vs. Oakland, October 4, 2006 (6th) |
| ALCS | Harmon Killebrew/Iony Oliva | McNally | |
| | G | RAND SLAMS — | |
| ROUND | PLAYER | PITCHER | OPPONENT AND DATE (INNING) |
| WS | Dan Gladden | Forsch | |
| 110 | Kent Hrbek | Dayley | |
| | LEAD | UEE HUME DIING | |
| DOUND | | | |
| ROUND ALWC | PLAYER Drien Deview | PITCHER | OPPONENT AND DATE (INNING)at New York, October 3, 2017 (1st) |
| ALWG | Briaii Dozier | Severillo | at New York, October 3, 2017 (1st) |
| | MUL1 | I-HOMER GAMES | _ |
| ROUND | PLAYER | PITCHER(S) | OPPONENT AND DATE (# OF HOME RUNS) |
| ALCS | Gary Gaetti | Alexander | Game 1 vs. Detroit, October 7, 1987 (2) |
| | DINC | J UIT UOME DIING | S |
| ROUND | DIAVED | DITOUED | ODDONENT AND DATE (INNINO) |
| ALCS | Mike Pagliarulo | Timlin | Game 3 at Toronto, October 11, 1991 (10th) |
| WS | Chili Davis | Peña | |
| | | | |
| | FIRST P | OSTSEASON AT-B | AT |
| ROUND | PLAYER | PITCHER | OPPONENT AND DATE (INNING)at New York, October 3, 2017 (1st) |
| ALWC | Brian Dozier | Severino | at New York, October 3, 2017 (1st) |
| | Eddie Rosario | Severino | at New York, October 3, 2017 (1st) |
| ALCS | Gary Gaetti | Alexander | at New York, October 3, 2017 (1st) |
| WS | Don Mincher | Drysdale | Game 1 vs. Los Angeles, October 6, 1965 (2nd) |
| | WΔΙΚ | -OFF HOME RUNS | · |
| ROUND | | | OPPONENT AND DATE (INNING)Game 6 vs. Atlanta, October 26, 1991 (11th) |
| WS | Kirby Duokett | Laibrandt | Como E va Atlanta October 26, 1001 (11th) |

| DATE | SERIES | OPPONENT | W/L | FINAL | RUNS SCORED | NOTES |
|------------------|--------------|----------|-----|----------|---------------|--|
| October 4, 1969 | ALCS Game 1 | at BAL | L | 3-4 (12) | 1 in bot 12th | Blair bunt single off Perranoski |
| October 5, 1969 | ALCS Game 2 | at BAL | L | 0-1 (11) | 1 in bot 11th | Motton single off Perranoski |
| October 7, 1987 | ALCS Game 1 | vs. DET | W | 8-5 | 4 in bot 8th | Puckett 2B, Baylor 1B, Brunansky 2B |
| October 10, 1987 | ALCS Game 3 | at DET | L | 6-7 | 2 in bot 8th | Sheridan two-run homer off Reardon |
| October 11, 1991 | ALCS Game 3 | at TOR | W | 3-2 (10) | 1 in top 10th | Pagliarulo pinch-hit home run off Timl |
| October 20, 1991 | WS Game 2 | vs. ATL | W | 3-2 | 1 in bot 8th | Leius home run off Glavine |
| October 22, 1991 | WS Game 3 | at ATL | L | 4-5 (12) | 1 in bot 12th | Lemke single off Aguilera |
| October 23, 1991 | WS Game 4 | at ATL | L | 2-3 | 1 in bot 9th | Willard sac fly off Bedrosian |
| October 26, 1991 | WS Game 6 | vs. ATL | W | 4-3 (11) | 1 in bot 11th | Puckett home run off Leibrandt |
| October 27, 1991 | WS Game 7* | vs. ATL | W | 1-0 (10) | 1 in bot 10th | Larkin single off Peña |
| October 11, 2002 | ALCS Game 3 | at ANA | L | 1-2 | 1 in bot 8th | Glaus home run off Romero |
| October 6, 2004 | ALDS Game 2 | at NYY | L | 6-7 (12) | 2 in bot 12th | Rodriguez 2B off Nathan, Matsui sac |
| October 9, 2004 | ALDS Game 4* | vs. NYY | L | 5-6 (11) | 1 in top 11th | Rodriguez scores on Lohse wild pitch |
| October 9, 2009 | ALDS Game 2 | at NYY | L | 3-4 (11) | 2 in bot 11th | Teixeira two-run homer off Mijares |
| Sept. 29, 2020 | ALCWS Game 1 | vs. HOU | L | 1-4 | 3 in top 9th | Altuve bases loaded walk off Romo |

...that Gary Gaetti and Eddie Rosario are the only two players in baseball history to homer in both their first major league at-bat and first Postseason at-bat. Gaetti and Tampa Bay's Evan Longoria (2008) are the only two players to homer in each of their first two career Postseason at-bats.

TWINS POSTSEASON LEADERS 🤍



ALL-TIME TOP FIVE

| | | BAT | TING — | | |
|---------|---------------------------|--------------------------|--------|-----------------|--------------------------|
| BATTING | AVERAGE [min. 30 at-bats] | | GAMES | | |
| .344 | | 1987 | 24 | Greg Gagne | 1987, 91 |
| .338 | Michael Cuddyer | 2002, 03, 04, 06, 09, 10 | 2.7 | | |
| .333 | Prion Harner | 2002, 03, 04, 00, 03, 10 | | | |
| | | 1991 | | | |
| .326 | | 1991 | | | 1987, 91 |
| .314 | lony Oliva | 1965, 69, 70 | 22 | Michael Guddyer | 2002, 03, 04, 06, 09, 10 |
| AT-BATS | | | RUNS | | |
| 104 | Dan Gladden | 1987, 91 | 17 | Dan Gladden | |
| 97 | Kirby Puckett | 1987, 91 | 16 | Kirby Puckett | |
| 91 | | 1987, 91 | 15 | | 2002, 03, 04, 06 |
| 89 | | 1987, 91 | 12 | | |
| 80 | | 2002. 03. 04. 06 | 10 | | |
| 00 | Totti Hullter | 2002, 03, 04, 00 | 10 | | |
| | | | | | |
| HITS | Winter Developed | 1007 01 | DOUBLE | | 2002 02 04 00 |
| 30 | | 1987, 91 | 8 | | 2002, 03, 04, 06 |
| 29 | | 1987, 91 | 6 | | |
| 25 | | 2002, 03, 04, 06, 09, 10 | 5 | | 1987, 91 |
| 24 | Torii Hunter | 2002, 03, 04, 06 | | Jacque Jones | |
| 19 | Greg Gagne | 1987, 91 | | Tony Oliva | 1965, 69, 70 |
| HOME RI | INC | | DUNC D | ATTED IN | |
| | | 1007.01 | | ATTED IN | 1007.01 |
| 5 | | 1987, 91 | 16 | | 1987, 91 |
| 4 | | 1987, 91 | 15 | | 1987, 91 |
| 3 | Gary Gaetti | 1987 | 12 | Kent Hrbek | |
| | Kent Hrbek | 1987, 91 | 11 | Tom Brunansky | |
| | Torii Hunter | 2002. 03. 04. 06 | 10 | Greg Gagne | |
| | Harmon Killehrew | 1965, 69, 70 | | | ,. |
| | | 1965, 69, 70 | | | |
| WALKS | · | | STRIKE | OUTC | |
| | | 1005 00 70 | | | 0000 00 04 |
| 14 | | 1965, 69, 70 | 23 | | 2002, 03, 04 |
| 11 | | 1987, 91 | 22 | Greg Gagne | 1987, 91 |
| 9 | Dan Gladden | 1987, 91 | 21 | Corey Koskie | |
| 8 | Tom Brunansky | 1987 | 18 | Michael Cuddyer | |
| | Kirby Puckett | 1987, 91 | 17 | | 1987, 91 |
| | | PITC | HING — | | |
| WINS | | | | STARTED | |
| 4 | look Morris | 1991 | 6 | | 2002, 03, 04, 06 |
| | | | | | |
| 3 | | 1970, 87 | 5 | | 1991 |
| | | 1987 | | | 2002, 03, 04, 06 |
| 2 | | 1965 | | Frank Viola | 1987 |
| | Brad Radke | 2002. 03. 04. 06 | 4 | | |
| | | | - | | 1965, 69, 70 |
| | | | | | 1991 |
| | | | | · | |
| LOSSES | P W 1 | 1005 00 70 | | n. 10 innings] | |
| 3 | | 1965, 69, 70 | 1.35 | | 1965, 69 |
| | | 2002, 03, 04, 06 | 1.65 | Eric Milton | |
| | Johan Santana | 2002, 03, 04, 06 | 2.23 | Jack Morris | 1991 |
| 2 | | 2009, 10 | 2.70 | | |
| - | | 2002, 03, 04 | 2.74 | | 1965 |
| | | 2002, 03, 04 | 2.74 | | 1303 |

INNINGS PITCHED 36.1 Jack Morris ...

| 35.0 34.0 | | 2002, 03, 04, 06 |
|--------------|---------------|------------------|
| 31.1 | Frank Viola | 1987 |
| 28.1 | Bert Blyleven | 1970, 87 |
| WALKS | | |
| | | |

| WALKS | | |
|-------|----------------|------------------|
| 10 | Jack Morris | 1991 |
| | Johan Santana | 2002, 03, 04, 06 |
| 9 | Dave Boswell | 1965, 69 |
| | Scott Erickson | 1991 |
| 8 | Brad Radke | 2002, 03, 04, 06 |
| | Frank Viola | 1987 |
| | David West | 1991 |
| | | |

| SAVES | | |
|-------|----------------|--------------|
| 5 | Rick Aguilera | 1991 |
| 3 | Eddie Guardado | 2002, 03 |
| | Jeff Reardon | 1987 |
| 1 | Juan Berenguer | |
| | Joe Nathan | 2004, 06, 09 |
| | | |

STRIKEOUTS

| 32 | Johan Santana | |
|----|---------------|------------------|
| 25 | | |
| 23 | Bert Blyleven | |
| 22 | | 1991 |
| 17 | Brad Radke | 2002, 03, 04, 06 |
| | | |

🥶 SENATORS POSTSEASON INFO 👐



1924 WORLD SERIES

Washington Senators vs. New York Giants

| GIANTS: | AVG | G AB | R | H 2B | | | RBI BB | SO | |
|--|---|---|--|--|---|--|--|---|----------------------------|
| Heinie Groh | 1.000 | 1 1 | 0 | 1 0 | | 0 | 0 0 | 0 | |
| lugh McQuillan | 1.000 | 3 1 | 0 | 1 0 | | 0 | 1 1 | 0 | |
| Rosy Ryan | .500 | 2 2 | 1 | 1 0 | 0 | 1 | 1 0 | 0 | |
| Art Nehf | .429 | 3 7 | 1 | 3 0 | 0 | 0 | 0 0 | 0 | |
| Bill Terry | .429 | 5 14 | 3 | 6 0 | 1 | 1 | 1 3 | 1 | |
| rankie Frisch | .333 | 7 30 | i | 10 4 | ·····i | 0 | 0 4 | î | |
| reddie Lindstrom | .333 | 7 30 | ······i | 10 2 | <u>.</u> | 0 | 4 3 | 6 | |
| George Kelly | .290 | 7 31 | | 0 1 | | 1 | | 8 | |
| | | | | 9 1 2 0 | | | 4 | | |
| ack Bentley | .286 | 5 7 7 27 | ļ | <u>4</u> <u>V</u> | <u>V</u> | <u>†</u> | | | |
| lank Gowdy | .259 | | 4 | / | 0 | 0 | Z | | |
| lack Wilson | .233 | 7 30 7 27 | 1 | 7 | 0 | 0 | 31 | 9 | |
| loss Youngs | .185 | 7 27 | 3 | 5 1 | 0 | 0 | 1 5 | 6 | |
| rish Meusel | .154 | 4 13 | 0 | 2 0 | 0 | 0 | 1 2 | 0 | |
| ravis Jackson | .074 | 7 27 | 3 | 2 0 | 0 | 0 | 1 1 | 4 | |
| irgil Barnes | .000 | 2 4 | | 0 0 | 0 | 0 | 0 1 | 2 | |
| rank Snyder | .000 | ···· | 0 | 0 0 | | 0 | 0 0 | 0 | |
| illy Southworth | .000 | 5 1 | | 0 0 | | 0 | 0 0 | 0 | |
| ntals | .000 | 7 253 | 27 | 66 9 | | 4 | 21 25 | 40 | |
| | | | | | _ | - | | | |
| tchers: | W | L ERA | G GS | CG SH | | IP H | | R BB | |
| arry Baldwin | 0 | 0 0.00 | 1 0 | 0 | 0 0 | 2.0 1 | 0 | 0 0 | |
| ule Watson | 0 | 0 0.00 | 1 0 | 0 | 0 1 | 0.2 0 19.2 15 | 0 | 0 0 | |
| rt Nehf | 1 | 1 1.83 | 3 2 | 1 | 0 0 | 19.2 15 | 5 | 4 9 | |
| ugh McQuillan | 1 | 0 2.57 | 3 1 | 0 | 0 1 | 7.0 2 17.0 18 | 2 | 2 6 | |
| ick Bentley | ·····i | 2 3.18 | 3 2 | i | 0 0 | 17.0 18 | 7 | 6 8 | |
| osy Ryan | Ô | 0 3.18 | 2 0 | 0 | 0 0 | 5.2 7 | | 2 4 | |
| | | 0 4.50 | 1 0 | 0 | 0 0 | 2.0 3 | 2 | 1 0 | |
| ayland Dean | | | | | | | | Ĭ | |
| rgil Barnes | <u>0</u> | 1 5.68 | 2 2 1 0 | <u>0</u> | 0 0 | 12.2 15 | | 8 | |
| laude Jonnard | 0 | 0 INF | | 0 | 0 0 | 0.0 0 | | 0 1 | |
| otals | 3 | 4 3.11 | 7 7 | 2 | 0 2 | 66.2 61 | 26 2 | 23 29 | |
| ENATORS: | AVG | G AB | R | H 2B | | | RBI BB | SO | |
| ule Shirley | .500 | 3 2 4 12 | 1 | 1 0 | 0 | 0 | 1 0 | 0 | |
| oger Peckinpaugh | .417 | 4 12 | 1 | 5 2 10 1 | 0 | 0 | 2 1 | 0 | |
| | | <u></u> <u> </u> | | 10 1 | 0 | 0 | 0 5 | | |
| | 385 | 7 26 | | | | | | | |
| e Judge | .385 | 7 26 | 4 | | | | | 2 | |
| e Judge oose Goslin | .344 | 7 32 | 4 | 11 1 | 0 | 3 | 7 0 | | |
| e Judge oose Goslin ucky Harris | .344 | 7 32 | 4 4 5 | $\begin{array}{ccc} 11 & & 1 \\ 11 & & 0 \end{array}$ | 0 0 | 3 2 | 7 0 7 1 | 7 4 | · · · · · · · · · · · · |
| e Judge oose Goslin ucky Harris arl McNeely | 344 .333 .222 | 7 32 7 33 7 27 | 4 4 5 4 | 11 1 11 0 6 3 | 0 0 0 | 3 2 0 | 7 0 7 1 1 4 | 7 4 4 | |
| e Judge pose Goslin ucky Harris arl McNeely | .344 .333 .222 .207 | 7 32 7 33 7 27 7 29 | 4 4 5 4 2 | $\begin{array}{ccc} 11 & & 1 \\ 11 & & 0 \end{array}$ | 0 0 | 3 2 | 7 0 7 1 1 4 1 3 | 7 4 4 2 | |
| ie Judge oose Goslin ucky Harris arl McNeely am Rice | 344 .333 .222 | 7 32 7 33 7 27 7 29 | 4 4 5 4 2 | 11 1 11 0 6 3 | 0 0 0 | 3 2 0 | 7 0 7 1 1 4 1 3 2 3 | 7 4 4 | |
| ie Judge oose Goslin ucky Harris ard McNeely am Rice ssie Bluege | 344 .333 .222 .207 .192 | 7 32 7 33 7 27 7 29 7 26 | 4 4 5 4 2 2 | 11 1 11 0 6 3 6 0 | 0 0 0 | 3 2 0 0 0 | 7 0 7 1 1 4 1 3 2 3 | 7 4 4 | |
| ie Judge oose Goslin ucky Harris arl McNeely am Rice ssie Bluege alph Miller | 344 333 222 207 192 182 | 7 32 7 33 7 27 7 29 7 26 4 11 | 4 4 5 4 2 2 0 | 11 1 11 0 6 3 6 0 | 0 0 0 0 0 | 3 2 0 0 0 0 | 7 0 7 1 1 4 1 3 2 3 2 1 | 7 4 4 2 4 0 | |
| e Judge pose Goslin ucky Harris arf McNeely am Rice ssie Bluege alph Miller emo Leibold | .344 .333 .222 .207 .192 .182 .167 | 7 32 7 33 7 27 7 29 7 26 4 11 3 6 | 4 4 5 4 2 2 2 0 | 11 1 11 0 6 3 6 0 | 0 0 0 0 0 | 3 2 0 0 0 0 | 7 0 7 1 1 4 1 3 2 3 2 1 | 7 4 4 2 4 0 | |
| e Judge pose Goslin ucky Harris arf McNeely am Rice ssie Bluege alph Miller emo Leibold alter Johnson | 344 333 222 207 192 182 167 111 | 7 32 7 33 7 27 7 29 7 26 4 11 3 6 3 9 | 4 4 5 4 2 2 0 1 1 | 11 1 11 0 6 3 6 0 | 0 0 0 0 0 0 | 3 2 0 0 0 0 0 | 7 0 7 1 1 4 1 3 2 3 2 1 0 1 | 7 4 4 2 4 0 | |
| e Judge oose Goslin cky Harris arl McNeely mr Rice ssie Bluege alph Miller mo Leibold altonson uddy Ruel | 344 333 222 207 192 182 167 111 095 | 7 32 7 33 7 27 7 29 7 26 4 11 3 6 3 9 7 21 | 4 4 5 4 2 2 0 1 0 | 11 1 11 0 6 3 6 0 5 0 2 0 1 1 1 0 2 1 | 0 0 0 0 0 | 3 2 0 0 0 0 0 0 0 | 7 0 7 1 1 4 1 3 2 3 2 1 0 1 0 0 0 6 | 7 4 4 2 4 0 0 0 | |
| e Judge Jose Gosslin Jose Harris art McNeely am Rice Ssie Bluege alph Miller mon Leibold alter Johnson uddy Ruel ppo Marberry | 344 333 222 207 192 182 167 111 095 000 | 7 32 7 33 7 27 7 29 7 26 4 11 3 6 3 9 7 21 4 2 | 4 4 5 4 2 2 0 1 0 1 0 | 11 1 11 0 6 3 6 0 5 0 2 0 1 1 1 0 2 1 | 0 0 0 0 0 0 0 0 0 | 3 2 0 0 0 0 0 0 0 0 | 7 1 1 4 1 3 2 3 2 1 0 1 0 0 0 6 | 7 4 4 2 4 0 0 0 0 | |
| e Judge oosslin ucky Harris arl McNeely am Rice ssie Bluege alph Miller mon Leibold atter Johnson uddy Ruel rpo Marberry eorge Mogridge | 344 333 222 207 192 182 167 111 095 000 | 7 32 7 33 7 27 7 29 7 26 4 11 3 6 3 9 7 21 4 2 2 5 | 4 4 5 4 2 2 0 1 1 0 2 0 | 11 1 11 0 6 3 6 0 5 0 2 0 1 1 1 0 0 0 0 0 | 0 0 0 0 0 0 0 0 | 3 2 0 0 0 0 0 0 0 0 | 7 1 1 4 1 3 2 3 2 1 0 1 0 0 0 6 0 0 | 7. 4 4 2. 4 0 0 0 0 1 1 0 5 | |
| ie Judge oosslin ousky Harris arl McNeely am Rice ssise Bluege alph Miller emo Leibold alter Johnson uddy Ruel rpo Marberry eorge Mogridge mmy Taylor | 344 333 222 207 192 182 167 111 095 000 | 7 32 7 33 7 27 7 29 7 26 4 11 3 9 7 21 4 2 2 5 3 2 | Ö | 11 1 1 1 1 1 1 0 6 3 6 0 0 2 0 1 1 1 1 1 0 0 2 1 1 0 0 0 0 0 0 | 0 0 0 0 0 0 0 0 0 0 0 | 3 2 0 0 0 0 0 0 0 0 0 0 | 7 1 1 4 1 3 2 3 2 1 0 1 0 0 0 6 0 0 0 0 | 7 4 4 2 4 0 0 0 0 1 0 5 2 | |
| e Judge pose Goslin pucky Harris arl McNeely am Rice ssie Bluege alph Miller emo Leibold alter Johnson uddy Ruel rpo Marberry eorge Mogridge mmy Taylor | 344 333 222 207 192 182 167 111 095 000 | 7 32 7 33 7 27 7 29 7 26 4 11 3 6 3 9 7 21 4 2 2 5 3 2 2 5 | 0 0 | 11 1 1 1 1 1 1 1 1 0 0 6 3 3 6 0 0 0 0 0 0 0 0 0 0 0 0 0 0 | 0 0 0 0 0 0 0 0 0 0 0 | 3 2 0 0 0 0 0 0 0 0 0 0 0 0 | 7 1 1 4 1 3 2 3 2 1 0 1 0 0 0 6 0 0 0 0 0 0 | 7 4 4 2 2 4 0 0 0 0 1 0 5 5 5 2 3 | |
| ie Judge oose Goslin ucky Harris ard McNeely am Rice ssie Bluege | 344 333 222 207 192 182 167 111 095 000 | 7 32 7 33 7 27 7 29 7 26 4 11 3 9 7 21 4 2 2 5 3 2 | Ö | 11 1 1 1 1 1 1 1 1 1 0 0 6 3 3 6 0 0 0 0 0 0 0 0 0 0 0 0 0 0 | 0 0 0 0 0 0 0 0 0 0 0 0 | 3 2 0 0 0 0 0 0 0 0 0 0 | 7 1 1 4 1 3 2 3 2 1 0 1 0 0 0 0 0 0 0 0 0 0 0 0 | 7 4 4 2 4 0 0 0 0 1 0 5 2 | |
| e Judge oossiin ucky Harris arl McNeely am Rice ssie Bluege alph Miller emo Leibold aiter Johnson uddy Ruel rpo Marberry eorge Mogridge immy Taylor m Zachary ennie Tate | 344 333 222 207 192 182 167 111 095 000 000 | 7 32 7 33 7 27 7 29 7 26 4 11 3 6 3 9 7 21 4 2 2 5 3 2 2 5 | 0 0 | 11 1 1 1 1 1 1 1 1 0 0 6 3 3 6 0 0 0 0 0 0 0 0 0 0 0 0 0 0 | 0 0 0 0 0 0 0 0 0 0 0 0 | 3 2 0 0 0 0 0 0 0 0 0 0 0 0 | 7 1 1 4 1 3 2 3 2 1 0 1 0 0 0 6 0 0 0 0 0 0 | 7 4 4 2 2 4 0 0 0 0 1 0 5 5 5 2 3 | |
| e Judge osse Goslin cky Harris rid McNeely im Rice sise Bluege alph Miller mo Leibold atter Johnson uddy Ruel po Marberry oroge Mogridge mmy Taylor my e Tate tals | 344 333 222 207 192 182 167 111 095 000 000 000 | 7 32 7 33 7 27 7 29 7 26 4 11 3 6 3 9 7 21 4 2 2 5 3 2 2 5 3 0 7 248 | 0 0 0 25 | 11 1 1 1 1 1 1 1 1 1 0 0 0 0 0 0 0 0 0 | 0 0 0 0 0 0 0 0 0 0 0 0 0 0 0 0 0 0 0 | 3 2 0 0 0 0 0 0 0 0 0 0 0 0 0 0 0 0 0 0 | 7 1 1 4 1 3 2 3 2 1 0 1 0 0 0 6 0 0 0 0 0 0 0 0 0 0 1 1 3 2 3 2 1 0 0 1 0 0 0 0 0 0 0 0 0 0 0 0 0 0 0 0 | 7 4 2 4 0 0 0 1 0 5 5 2 3 0 3 4 3 0 3 5 5 5 5 7 7 8 7 8 8 8 9 9 9 9 9 9 9 9 9 9 9 9 9 | |
| e Judge soose Goslin ucky Harris arf McNeely am Rice ssie Bluege alph Miller mon Leibold alter Johnson uddy Ruel rgo Marberry eorge Mogridge mmy Taylor m Zachary ennie Tate tatals itchers: | 344 333 222 207 192 182 167 111 095 000 000 000 | 7 32 7 33 7 27 7 29 7 26 4 11 3 6 4 12 3 9 7 21 4 2 2 5 3 2 2 5 3 0 7 248 L ERA | 0 0 0 | 11 1 1 1 1 1 1 1 1 1 0 0 6 3 3 6 0 0 0 0 0 0 0 0 0 0 0 0 0 0 | 0 0 0 0 0 0 0 0 0 0 0 0 0 0 0 0 0 0 0 | 3 2 0 0 0 0 0 0 0 0 0 0 0 0 0 0 0 0 0 0 | 7 1 1 4 1 3 2 3 2 1 0 1 0 0 0 0 0 0 0 0 0 0 0 0 1 3 24 29 | 7 4 4 2 2 4 0 0 0 0 1 0 5 5 2 3 3 0 | |
| ie Judge joossin jook Harris arf McNeely am Rice ass Rice | 344 333 222 207 192 182 167 111 005 000 000 000 246 | 7 32 7 33 7 27 7 29 7 26 4 11 3 6 4 12 3 9 7 21 4 2 2 5 3 2 2 5 3 0 7 248 L ERA | 0 0 0 25 G GS | 11 1 1 1 1 1 1 1 1 0 0 0 0 0 0 0 0 0 0 | 0 0 0 0 0 0 0 0 0 0 0 0 0 0 0 0 0 0 0 | 3 2 2 0 0 0 0 0 0 0 0 0 0 0 0 0 0 0 0 0 | 7 1 4 3 2 3 2 1 1 0 0 0 0 0 0 0 0 0 0 0 0 0 0 0 1 1 3 3 2 4 29 8 E | 7 4 4 2 4 0 0 0 0 1 1 0 5 5 2 2 3 3 4 8 8 9 9 9 9 9 9 9 9 9 9 9 9 9 9 9 9 9 | |
| e Judge oossolin ucky Harris arl McNeely am Rice ssie Bluege alph Miller emo Leibold alter Johnson uddy Ruel rgo Marberry eorge Mogridge immy Taylor im Zachary ennie Tate stals tichers: e Martina urly Ogden | 344 333 222 207 192 182 167 111 095 000 000 000 000 | 7 32 7 33 7 27 7 29 7 26 4 11 3 6 2 2 5 3 2 2 5 3 0 7 248 L ERA 0 0.000 | 0 0 0 25 G GS 1 0 | 11 1 1 1 1 1 1 0 0 6 3 4 5 0 0 0 0 0 0 0 6 1 9 0 0 0 0 0 0 0 0 0 0 0 0 0 0 0 0 0 0 | 0 0 0 0 0 0 0 0 0 0 0 0 0 0 0 0 0 0 0 | 3 2 2 0 0 0 0 0 0 0 0 0 0 0 0 0 0 0 0 0 | 7 1 4 3 2 3 2 1 1 0 0 0 0 0 0 0 0 0 0 0 0 0 0 0 1 1 3 3 2 4 29 8 E | 7 4 2 2 4 0 0 0 0 0 1 1 0 5 5 2 2 3 3 0 3 8 8 8 8 8 8 8 8 8 8 8 8 8 8 8 8 | |
| le Judge loossin looky Harris arf McNeely am Rice ssie Bluege alph Miller emo Leibold alter Johnson luddy Ruel rpo Marberry eorge Mogridge mmy Taylor mm Zachary ennie Tate totals lichers: le Martina lurly Ogden rpo Marberry | 344 333 222 207 192 182 167 111 005 000 000 000 246 | 7 32 7 33 7 27 7 29 7 26 4 11 3 6 9 9 7 21 4 2 2 5 3 0 7 248 0 0 0 0 0 0 0 0 0 1 1 1 13 | 0 0 25 G GS 1 0 1 1 4 1 | 11 1 1 1 1 1 1 1 1 1 0 0 0 0 0 0 0 0 0 | 0 0 0 0 0 0 0 0 0 0 0 0 0 0 0 0 0 0 0 | 3 2 2 0 0 0 0 0 0 0 0 0 0 0 0 0 0 0 0 0 | 7 1 4 3 2 3 2 1 1 0 0 0 0 0 0 0 0 0 0 0 0 0 0 0 1 1 3 3 2 4 29 8 E | 7 4 4 2 4 0 0 0 0 1 1 0 5 2 2 3 3 0 0 3 4 8 8 8 9 9 9 9 9 9 9 9 9 9 9 9 9 9 9 9 | |
| e Judge judg | 344 333 222 207 192 182 167 111 095 000 000 000 000 | 7 32 7 33 7 27 7 29 7 26 4 11 3 6 9 9 7 21 4 2 2 5 3 0 7 248 0 0 0 0 0 0 0 0 0 1 1 1 13 | 0 0 25 G GS 1 0 1 1 4 1 2 2 | . 11 | 0 0 0 0 0 0 0 0 0 0 0 0 0 0 0 0 0 0 0 | 3 2 0 0 0 0 0 0 0 0 0 0 0 0 0 0 0 0 0 0 | 7 1 1 4 1 3 2 3 2 1 1 0 0 1 0 0 0 0 0 0 0 0 0 0 0 0 0 0 | 7 4 4 4 2 4 0 0 0 0 0 0 5 5 2 2 3 3 0 0 0 0 5 5 0 0 1 1 1 2 2 4 8 0 0 0 0 0 0 0 0 0 0 0 0 0 0 0 0 0 0 | |
| le Judge lossin | 344 333 222 207 192 182 167 111 095 000 000 000 000 | 7 32 7 33 7 27 7 27 7 29 7 26 4 11 3 6 3 9 7 21 4 2 2 5 3 2 2 5 3 2 2 5 3 0 7 248 L ERA 0 0.00 0.00 1 1.13 0 2.04 | 0 0 0 25 G GS 1 0 1 1 1 4 1 2 2 2 3 3 2 | 11 | 0 0 0 0 0 0 0 0 0 0 0 0 0 0 0 0 0 0 0 | 3 2 0 0 0 0 0 0 0 0 0 0 0 0 0 0 0 0 0 0 | 7 1 4 1 3 2 3 2 3 2 1 0 1 0 0 0 0 0 0 0 0 0 0 0 0 0 0 0 0 | 7 4 4 2 2 4 0 0 0 0 0 5 5 2 2 3 3 0 0 0 0 1 1 1 1 1 1 1 1 1 1 1 1 1 1 | |
| le Judge oossin ucky Harris arf McNeely am Rice ssie Bluege ajph Miller emo Leibold alter Johnson uddy Ruel rgo Marberry eorge Mogridge mmy Taylor mmy Taylor stals itchers: le Martina urly Ogden rgo Marberry eorge Mogridge atter stale tichers: le Martina urly Ogden rgo Marberry m Zachary atter Johnson eorge Mogridge | 344 333 222 207 192 182 167 111 095 000 000 000 000 | 7 32 7 33 7 27 7 33 7 27 7 29 7 7 26 4 11 3 6 9 7 7 21 4 2 2 5 3 2 2 5 3 0 7 248 0 0.00 0.00 0.00 0.00 1 1.13 0 2.04 2 2.25 | 0 0 0 25 6 6S 1 0 1 1 1 1 4 1 1 2 2 2 3 3 2 2 1 1 | 11 | 0 0 0 0 0 0 0 0 0 0 0 0 0 0 0 0 0 0 0 | 3 2 0 0 0 0 0 0 0 0 0 0 0 0 0 0 0 0 0 0 | 7 1 1 4 1 3 2 3 2 1 1 0 0 1 0 0 0 0 0 0 0 0 0 0 0 0 0 0 | 7 4 4 4 0 0 0 0 1 1 1 2 2 3 3 3 6 0 0 0 0 0 0 0 0 0 0 0 0 0 0 0 0 | |
| le Judge loossin looky Harris art McNeely am Rice art McNeely am Rice size Bluege alph Miller emo Leibold after Johnson uddy Ruel rryon Marberry eorge Mogridge mmy Taylor my Zachary ennie Tate tatals itchers: le Wartina urly Ogden ryon Marberry my Marberry ennie Tate tatals itchers: le Wartina urly Ogden ryon Marberry my Tachary alter Johnson loosse Mogridge ler Mussell | 344 333 222 207 192 182 167 1111 095 000 000 000 246 W 0 0 0 0 0 0 | 7 32 7 33 7 27 7 33 7 27 7 29 7 26 4 11 3 6 9 7 21 4 2 2 2 5 3 0 0 0.00 0 0.00 1 1.13 0 0.2.04 2 2.25 0 3.00 | 0 0 0 0 25 6 6S 1 0 1 1 1 1 2 2 2 3 2 1 1 0 0 | | 0 0 0 0 0 0 0 0 0 0 0 0 0 0 0 0 0 0 0 | 3 2 0 0 0 0 0 0 0 0 0 0 0 0 0 0 0 0 0 0 | 7 1 4 1 3 2 3 2 3 2 1 0 1 0 0 0 0 0 0 0 0 0 0 0 0 0 0 0 0 | 7 4 4 2 4 0 0 0 0 1 1 0 5 5 5 2 3 3 0 0 0 0 1 1 0 0 5 5 5 0 0 0 0 1 1 1 1 1 | |
| le Judge lossin | 344 333 222 207 192 182 167 111 095 000 000 000 000 | 7 32 7 33 7 27 7 33 7 27 7 29 7 7 26 4 11 3 6 9 7 7 21 4 2 2 5 3 2 2 5 3 0 7 248 0 0.00 0.00 0.00 0.00 1 1.13 0 2.04 2 2.25 | 0 0 0 25 6 6S 1 0 1 1 1 1 4 1 1 2 2 2 3 3 2 2 1 1 | 11 | 0 0 0 0 0 0 0 0 0 0 0 0 0 0 0 0 0 0 0 | 3 2 0 0 0 0 0 0 0 0 0 0 0 0 0 0 0 0 0 0 | 7 1 4 1 3 2 3 2 3 2 1 0 1 0 0 0 0 0 0 0 0 0 0 0 0 0 0 0 0 | 7 4 4 4 0 0 0 0 1 1 1 2 2 3 3 3 6 0 0 0 0 0 0 0 0 0 0 0 0 0 0 0 0 | |





1924 WORLD SERIES CONTINUED

Saturday, October 4 at Washington GAME 5 New York 0 1 0 1 0 0 0 0 0 0 0 0 0 1 0 0 0 0 0 2 4 14 Washington 1 0 0 1 3 10 WP — Nehf. LP — Johnson. Nehf and Gowdy. Johnson and Ruel. HR - Kelly, Terry. T - 3:07. A - 35,760. Sunday, October 5 at Washington
0 0 0 0 0 0 1 0 2 New York 20001000102 Washington WP — Zachary. LP — Bentley. Save — Marberry. Bentley and Gowdy. Zachary, Marberry (9) and Ruel. HR — Harris, Goslin. T — 1:58. A — 35,922. Monday, October 6 at New York

0 0 0 2 0 0 0 1 1 --0 2 1 1 0 1 0 1 x ---GAME 7 Washington 7 6 12 WP — McQuillan. LP — Marberry. Save — Watson. Marberry, Russell (4), Martina (7), Speece (8) and Ruel. McQuillan, Ryan (4), Jonnard (9), Watson (9) and Gowdy.

GAME 4

Tueesday, October 7 at New York

0 0 3 0 2 0 0 2 0 —
1 0 0 0 0 1 0 1 0 1 1 — Washington New York WP - Mogridge. LP - Barnes. Save - Marberry.

Mogridge, Marberry (8) and Ruel. Barnes, Baldwin (6), Dean (8) and Gowdy. HR — Goslin. T — 2:10. A — 49,243.

HR — Ryan. T — 2:25. A — 47,608.

Wednesday, October 8 at New York Washington 0 0 0 1 0 0 0 1 0 — 0 0 1 0 2 0 0 3 x — 2 New York 6 13

WP - Bentley. LP - Johnson. Save - McQuillan.

Johnson and Ruel. Bentley, McQuillan (8) and Gowdy.

HR — Goslin, Bentley. T — 2:30. A — 49,271.

GAME 6

Thursday, October 9 at Washington 0 0 0 — New York 0 0 0 0 2 0 0 0 x — Washington WP — Zachary. LP — Nehf.

Nehf, Ryan (8) and Gowdy. Zachary and Ruel. T — 1:57. A — 34,254.

Friday, October 10 at Washington New York 0 0 0 2 Λ 14 0 0 0 0 0 **0 0 0 0** Washington 1 0 0 1 0 0 1 3 10 WP - Johnson. LP - Bentley.

Barnes, Nehf (8), McQuillan (9), Bentley (11) and Gowdy. Ogden, Mogridge (1), Marberry (6), Johnson (9) and Ruel. HR — Harris. T — 3:00. A — 31,667.



1925 World Series

Washington Senators vs. Pittsburgh Pirates

| PIRATES: | AVG | G | AB | R | | H | 2B | 3B | HR | RBI | BB | SO | SB |
|---|----------------------|------------------|---------|------------------|----|-------------|-------------|----|-------------|------------------|-------------|--------|--------|
| lohnny Morrison | .500 | 3 | 2 | 1 | | 1 | 0 | 0 | 0 | 0 | 0 | 0 | 0 |
| Max Carey | .458 | 7 | 24 | 1 6 | i | 1 | 4 | 0 | 0 | 0 2 | 2 | | 0 3 |
| Earl Smith | .350 | 6 | 20 | 0 | | 7 | 1 | 0 | 0 | 0 | 1 | 3 2 | 0 |
| Pie Traynor | .346 | 7 | 26 | 2 | | 9 | 0 | 2 | 1 | 4 | 3 | 1 | 1 |
| Carson Bigbee | .333 | 4 | 3 14 | 1 | | 1 | 1 | 0 | 0 | 1 | 0 | 0 | 1 |
| Stuffy McInnis | .286 | 4 | 14 | 0 3 | | 4 | 0 | 0 | 0 | 1 | 0 0 | 0 2 | 0 |
| Kiki Cuyler | .269 | 7 | 26 | 3 | | 7 | 3 | 0 | 1 | 6 | 1 | 4 | 0 |
| Clyde Barnhart | .250 | 7 | 28 | 1 | | 7 | 1 | 0 | 0 | 5 | 3 | 5 | 1 |
| Eddie Moore | .231 | 7 | 26 | 7 | | 6 | 1 | 0 | 1 | 2 | 5 | 2 | 0 |
| Glenn Wright | .185 | 7 | 27 7 | 3 | | 5 | 1 | 0 | 1 | 3 | 1 | 4 | 0 |
| Ray Kremer | .143 | 3 | 7 | 0 | | 1 | 0 | 0 | 0 | 1 | 0 | 5 | 0 |
| George Grantham | .133 | 5 | 15 | 0 | | 2 | 0 | 0 | 0 | 0 | 0 | 3 | 1 |
| Vic Aldridge | .000 | 3 | 7 | 0 | | 0 | 0 | 0 | 0 | 0 | 0 | 0 | 0 |
| Johnny Gooch | .000 | 3 | 3 | 0 0 0 | | 0 | 0 | 0 | 0 | 0 | 0 | 0 | 0 |
| Lee Meadows | .000 | 1 | 1 | 0 | | 0 | 0 | 0 | 0 | 0 | 1 | 1 | 0 |
| Emil Yde | .000 | 2 | 1 | 1 | | 0 | 0 | 0 | 0 | 0 | 0 | 0 | 0 |
| Team Totals | .265 | 7 | 230 | 25 | 6 | 1 | 12 | 2 | 4 | 25 | 17 | 32 | 7 |
| Pitchers: | W | L | ERA | G | GS | CG | SHO | SV | IP | Н | R E | R BB | SO |
| Babe Adams | 0 | 0 | 0.00 | 1 | 0 | 0 | 0 | 0 | 1.0 | 2 0 11 | | 0 0 | 0 |
| Red Oldham | 0 | 0 | 0.00 | 1 | 0 | 0 | 0 0 0 | 1 | 1.0 | 0 | 0 | 0 0 | 2 |
| ohnny Morrison | 0 | 0 | 2.89 | 3 | 0 | 0 0 2 | 0 | 0 | 9.1 | 11 | 3 | 3 1 | 7 |
| Ray Kremer | 2 | . 1 | 3.00 | 3 | 2 | | 0 | 0 | 21.0 | 17 | 7 | 7 4 | 9 |
| _ee Meadows | 0 | 1 | 3.38 | 1 | 1 | 0 2 | 0 | 0 | 8.0 | 6 | 3 | 3 0 | 4 |
| Vic Aldridge | 2 | 0 | 4.42 | 3 | 3 | 2 | 0 0 | 0 | 18.1 | 18 | 9 | 9 9 | 9 |
| Emil Yde | 0 | | 11.57 | 1 | 11 | 0 | | 0 | 2.1 | 5 | | 3 3 | 1 |
| Team Totals | 4 | 3 | 3.69 | 7 | 7 | 4 | 0 | 1 | 61 | 59 | 26 2 | 5 17 | 32 |
| SENATORS: | AVG | G | AB | R | | Н | 2B | 3B | HR | RBI | BB | SO | SB |
| Nemo Leibold | .500 | 3 | 2 | 1 | | 1 | 1 | 0 | 0 | 0 | 1 | 0 | 0 |
| loe Harris | .440 | 7 | 25 | 1 5 | 1 | | 2 | 0 | 3 | 6 | 3 | 4 | 0 |
| Sam Rice | .364 | 7 | 33 | 5 | 1 | 2 | 0 | 0 | 0 | 3 | 0 | 1 | 0 |
| Hank Severeid | .333 | 1 | 3 19 | 0 | | 1 | 0 | 0 | 0 | 0 | 0 | 0 2 | 0 |
| Muddy Ruel | .316 | 7 | 19 | 0 0 | | 6 | 1 | 0 | | 1 | | | 0 |
| Goose Goslin | .308 | 7 | 26 | 6 | | 8 | 1 | 0 | 3 | 6 | 3 | 3 | 0 |
| Ossie Bluege | .278 | 5 | 18 | 2 | | 5 | 1 | 0 | 0 | 2 | 0 | 4 | 0 |
| Buddy Myer | .250 | 3 | 8 | 0 | | 2 | 0 | 0 | 0 | 0 | 1 | 2 | 0 |
| Roger Peckinpaugh | .250 | 7 | 24 | - 1 | | 6 | 1 | 0 | 1 | 3 | 1 | 2 | 1 |
| loe Judge | .174 | 7 | 00 | 2 | | 4 | 1 | 0 | 1 | 3 | 3 | 2 | 0 |
| oc Juuge | | / | 23 | | | | | | | | | | |
| | .091 | 3 | 11 | | | 1 | 0 | 0 | 0 | 0 | 0 | 3 | 0 |
| Walter Johnson Bucky Harris | .091 .087 | 7 3 7 | | | | 12 | 0 | 0 | | | 1 | 3 3 | 0 |
| Walter Johnson Bucky Harris | .091 .087 .000 | 3 7 2 | 11 | | | 1 | 0 0 0 | 0 | | | 0 1 0 | 3 | |
| Nalter Johnson Bucky Harris Spencer Adams Stan Coveleski | .091 .087 | 3 7 2 2 | 11 | 0 2 0 0 | | 1 | 0 0 0 | | 0 0 0 | 0 0 0 0 | 1 | | 0 |

1925 WORLD SERIES CONTINUED

| Outch Ruether | .000 | 1 | 1 | 0 | (| 0 | 0 | 0 | 0 | | 0 | 1 | 0 |
|----------------|------|---|-------|----|----|--------|----|------|----|----|----|----|----|
| Bobby Veach | .000 | 2 | 1 | 0 | (| 0 | 0 | 0 | 1 | | 0 | 0 | 0 |
| irpo Marberry | | 2 | 0 | 0 | (| 0 | 0 | 0 | 0 | | 0 | 0 | 0 |
| arl McNeely | | 4 | 0 | 2 | (| 0 | 0 | 0 | 0 | | 0 | 0 | 1 |
| otals | .262 | 7 | 225 | 26 | 59 | 8 | 0 | 8 | 25 | | 17 | 32 | 2 |
| Pitchers: | W | L | ERA | G | GS | CG SHO | SV | IP | Н | R | ER | BB | SO |
| Vin Ballou | 0 | 0 | 0.00 | 2 | 0 | 0 0 | 0 | 1.2 | 0 | 0 | 0 | 1 | 1 |
| irpo Marberry | 0 | 0 | 0.00 | 2 | 0 | 0 0 | 1 | 2.1 | 3 | 0 | 0 | 0 | 2 |
| lalter Johnson | 2 | 1 | 2.08 | 3 | 3 | 3 1 | 0 | 26.0 | 26 | 10 | 6 | 4 | 15 |
| lex Ferguson | 1 | 1 | 3.21 | 2 | 2 | 0 0 | 0 | 14.0 | 13 | 6 | 5 | 6 | 11 |
| tan Coveleski | 0 | 2 | 3.77 | 2 | 2 | 1 0 | 0 | 14.1 | 16 | 7 | 6 | 5 | 3 |
| om Zachary | 0 | 0 | 10.80 | 1 | 0 | 0 0 | 0 | 1.2 | 3 | 2 | 2 | 1 | 0 |
| otals | 3 | 4 | 2.85 | 7 | 7 | 4 1 | 1 | 60 | 61 | 25 | 19 | 17 | 32 |

| GAME I | wednesday, | UCI | obe | r / a | t Pi | ttsb | urgn | | | | | | |
|-------------|-------------|-----|-----|-------|------|------|------|---|---|---|---|---|-----|
| Washington | 0 | - 1 | 0 | 0 | 2 | 0 | 0 | 0 | 1 | _ | 4 | 8 | - 1 |
| Pittsburgh | 0 | 0 | 0 | 0 | 1 | 0 | 0 | 0 | 0 | _ | 1 | 5 | 0 |
| WP — Johnso | n. LP — Mea | dow | IS. | | | | | | | | | | |

Johnson and Ruel. Meadows, Morrison (9) and Smith/Gooch,

HR — Harris, Traynor. T — 1:57. A — 41,723.

HR — Judge, Cuyler, Wright. T — 2:04. A — 43,364.

Thursday, October 8 at Pittsburgh 0 1 0 0 0 0 0 1 — 0 0 0 1 0 0 0 2 x — Washington Pittsburgh WP - Aldridge. LP - Coveleski. Coveleski and Ruel. Aldridge and Smith.

 Saturday, October 10 at Washington

 0
 1
 0
 1
 0
 1
 0
 0
 0
 —

 0
 0
 1
 0
 0
 1
 2
 0
 x
 —
 GAME 3 Pittsburgh 4 10 Washington WP - Ferguson. LP - Kremer. Save - Marberry. Kremer and Smith.

Ferguson, Marberry (8) and Ruel. HR — Goslin. T — 2:10. A — 36,495.

 Sunday, October 11 at Washington

 0
 0
 0
 0
 0
 0
 0
 0
 0
 0
 0
 0
 0
 0
 0
 0
 0
 0
 0
 0
 0
 0
 x
 —
 Pittsburgh 0 0 0 — Washington WP — Johnson. LP — Yde.

Yde, Morrison (3), Adams (8) and Gooch. Johnson and Ruel. HR — Harris, Goslin. T — 2:00. A — 38,701.

Monday, October 12 at Washington GAME 5

Pittsburgh Washington 100100 1 0 0 — WP — Áldridge. LP — Coveleski.

Aldridge and Smith.

Coveleski, Ballou (7), Zachary (8), Marberry (9) and Ruel. HR — Harris. T — 2:26. A — 35,899.

Tuesday, October 13 at Pittsburgh 1 1 0 0 0 0 0 0 0 0 — 0 0 2 0 1 0 0 0 x — 000— Washington Pittsburgh WP - Kremer. LP - Ferguson.

Ferguson, Ballou (8) and Severeid/Ruel.

Kremer and Smith. HR — Goslin, Moore. T — 1:57. A — 43,810.

Thursday, October 15 at Pittsburgh

4 0 0 2 0 0 0 1 0 ...
0 0 0 3 0 1 2 3 0 ... GAME 7 Washington Pittsburgh WP - Kremer. LP - Jonhson. Save - Oldham.

Johnson and Ruel.

Aldridge, Morrison (1), Kremer (5), Oldham (9) and Smith/Gooch. HR — Peckinpaugh. T — 2:31. A — 42,856.



1933 WORLD SERIES

Washington Senators vs. new york giants

| GIANTS: | AVG | G | AB | R | Н | 2B | 3B | HR | RBI | BB | SO | SB |
|---------------------|-------|---|------|-----|------|-----|----|------|-----|------|----|----|
| Dolf Luque | 1.000 | 1 | 1 | 0 | 1 | 0 | 0 | 0 | 0 | 0 | 0 | 0 |
| Lefty O'Doul | 1.000 | 1 | 1 | 1 | 1 | 0 | 0 | 0 | 2 | 0 | 0 | 0 |
| Freddie Fitzsimmons | .500 | 1 | 2 | 0 | 1 | 0 | 0 | 0 | 0 | 0 | 0 | 0 |
| Homer Peel | .500 | 2 | 2 | 0 | 1 | 0 | 0 | 0 | 0 | 0 | 0 | 0 |
| Mel Ott | .389 | 5 | 18 | 3 | 7 | 0 | 0 | 2 | 4 | 4 | 4 | 0 |
| Kiddo Davis | .368 | 5 | 19 | 1 | 7 | 1 | 0 | 0 | 0 | 0 | 3 | 0 |
| Carl Hubbell | .286 | 2 | 7 | 0 | 2 | 0 | 0 | 0 | 0 | 0 | 0 | 0 |
| Hal Schumacher | .286 | 2 | 7 | 0 | 2 | 0 | 0 | 0 | 3 | 0 | 3 | 0 |
| Blondy Ryan | .278 | 5 | 18 | 0 | 5 | 0 | 0 | 0 | 1 | 1 | 5 | 0 |
| Bill Terry | .273 | 5 | 22 | 3 | 6 | 1 | 0 | 1 | 1 | 0 | 0 | 0 |
| Jo-Jo Moore | .227 | 5 | 22 | 1 | 5 | 1 | 0 | 0 | 1 | 1 | 3 | 0 |
| Travis Jackson | .222 | 5 | 18 | 3 | 4 | 1 | 0 | 0 | 2 | 1 | 3 | 0 |
| Hughie Critz | .136 | 5 | 22 | 2 | 3 | 0 | 0 | 0 | 0 | 1 | 0 | 0 |
| Gus Mancuso | .118 | 5 | 17 | 2 | 2 | 1 | 0 | 0 | 2 | 3 | 0 | 0 |
| Team Totals | .267 | 5 | 176 | 16 | 47 | 5 | 0 | 3 | 16 | 11 | 21 | 0 |
| Pitchers: | W | L | ERA | G 6 | S CG | SHO | SV | IP | H | R ER | BB | SO |
| Hi Bell | 0 | 0 | 0.00 | 1 | 0 0 | 0 | 0 | 1.0 | 0 | 0 0 | 0 | 0 |
| Carl Hubbell | 2 | 0 | 0.00 | 2 | 2 2 | 0 | 0 | 20.0 | 13 | 3 0 | 6 | 15 |
| Dolf Lugue | 1 | 0 | 0.00 | 1 | 0 0 | 0 | 0 | 4.1 | 2 | 0 0 | 2 | 5 |
| Hal Schumacher | 1 | 0 | 2.45 | 2 | 2 1 | 0 | 0 | 14.2 | 13 | 4 4 | 5 | 3 |
| Freddie Fitzsimmons | 0 | 1 | 5.14 | 1 | 1 0 | 0 | 0 | 7.0 | 9 | 4 4 | 0 | 2 |
| Team Totals | 4 | 1 | 1.53 | 5 | 5 3 | 0 | 0 | 47.0 | 37 | 11 8 | 13 | 25 |



1933 WORLD SERIES CONTINUED

| SENATORS: | AVG | G | AB | R | Н | 2B | 3B | HR | RBI | BB | SO | SB |
|-----------------|-------|---|-----|----|----|----|----|----|-----|----|----|----|
| Sam Rice | 1.000 | 1 | 1 | 0 | 1 | 0 | 0 | 0 | 0 | 0 | 0 | 0 |
| Fred Schulte | .333 | 5 | 21 | 1 | 7 | 1 | 0 | 1 | 4 | 1 | 1 | 0 |
| Joe Cronin | .318 | 5 | 22 | 1 | 7 | 0 | 0 | 0 | 2 | 0 | 2 | 0 |
| Buddy Myer | .300 | 5 | 20 | 2 | 6 | 1 | 0 | 0 | 2 | 2 | 3 | 0 |
| General Crowder | .250 | 2 | 4 | 0 | 1 | 0 | 0 | 0 | 0 | 0 | 0 | 0 |
| Goose Goslin | .250 | 5 | 20 | 2 | 5 | 1 | 0 | 1 | 1 | 1 | 3 | 0 |
| _uke Sewell | .176 | 5 | 17 | 1 | 3 | 0 | 0 | 0 | 1 | 2 | 0 | 1 |
| oe Kuhel | .150 | 5 | 20 | 1 | 3 | 0 | 0 | 0 | 1 | 1 | 4 | 0 |
| Ossie Bluege | .125 | 5 | 16 | 1 | 2 | 1 | 0 | 0 | 0 | 1 | 6 | 0 |
| łeinie Manush | .111 | 5 | 18 | 2 | 2 | 0 | 0 | 0 | 0 | 2 | 1 | 0 |
| Cliff Bolton | .000 | 2 | 2 | 0 | 0 | 0 | 0 | 0 | 0 | 0 | 0 | 0 |
| Dave Harris | .000 | 3 | 2 | 0 | 0 | 0 | 0 | 0 | 0 | 2 | 0 | 0 |
| ack Russell | .000 | 3 | 2 | 0 | 0 | 0 | 0 | 0 | 0 | 1 | 2 | 0 |
| _efty Stewart | .000 | 1 | 1 | 0 | 0 | 0 | 0 | 0 | 0 | 0 | 1 | 0 |
| Montie Weaver | .000 | 1 | 4 | 0 | 0 | 0 | 0 | 0 | 0 | 0 | 2 | 0 |
| arl Whitehill | .000 | 1 | 3 | 0 | 0 | 0 | 0 | 0 | 0 | 0 | 0 | 0 |
| lohn Kerr | | 1 | 0 | 0 | 0 | 0 | 0 | 0 | 0 | 0 | 0 | 0 |
| Team Totals | .214 | 5 | 173 | 11 | 37 | 4 | 0 | 2 | 11 | 13 | 25 | 1 |

| Pitchers: | W | L | ERA | G | GS | CG | SHO | SV | IP | Н | R | ER | BB | SO |
|-----------------|---|---|------|-----|-----|----|-----|----|------|----|----|----|----|----|
| Alex McColl | 0 | 0 | 0.00 | 1 | 0 | 0 | 0 | 0 | 2.0 | 0 | 0 | 0 | 0 | 0 |
| Tommy Thomas | 0 | 0 | 0.00 | 2 | 0 | 0 | 0 | 0 | 1.1 | 1 | 0 | 0 | 0 | 2 |
| Earl Whitehill | 1 | 0 | 0.00 | 1 | 1 | 1 | 1 | 0 | 9.0 | 5 | 0 | 0 | 2 | 2 |
| Jack Russell | 0 | 1 | 0.87 | 3 | 0 | 0 | 0 | 0 | 10.1 | 8 | 1 | 1 | 0 | 7 |
| Montie Weaver | 0 | 1 | 1.74 | 1 | 1 | 0 | 0 | 0 | 10.1 | 11 | 2 | 2 | 4 | 3 |
| General Crowder | 0 | 1 | 7.36 | 2 | 2 | 0 | 0 | 0 | 11.0 | 16 | 9 | 9 | 5 | 7 |
| Lefty Stewart | 0 | 1 | 9.00 | 1 | 1 | 0 | 0 | 0 | 2.0 | 6 | 4 | 2 | 0 | 0 |
| Team Totals | 1 | 4 | 2 74 | - 5 | - 5 | 1 | 1 | Π. | 46 N | 47 | 16 | 14 | 11 | 21 |

Tuesday, October 3 at New York

0 0 0 1 0 0 0 1 0 0 0 1 -- 2 5 3
2 0 2 0 0 0 0 0 0 0 x -- 4 10 2 Washington New York WP — Hubbell. LP — Stewart.

Stewart, Russell (3), Thomas (8) and Sewell.

Hubbell and Mancuso.

HR — Ott. T — 2:07. A — 46,672.

GAME 2 Wednesday, October 4 at New York

Washington 0 0 1 0 0 0 0 0 0 — 0 0 0 0 0 6 0 0 x — New York 6 10 WP - Schumacher. LP - Crowder.

Crowder, Thomas (6), McColl (7) and Sewell.

Schumacher and Mancuso.

HR - Goslin. T - 2:09. A - 35,461.

GAME 3

New York Washington

WP - Whitehill. LP - Fitzsimmons. Fitzsimmons, Bell (8) and Mancuso.

Whitehill and Sewell.

T — 1:55. A — 25,727.

GAME 4

Priday, October 6 at Washington
0 0 0 1 0 0 0 0 0 0 New York 0 1 — 2 11 0 0 0 0 0 0 1 0 0 0 0 - 1 Washington

WP — Hubbell. LP — Weaver. Hubbell and Mancuso.

Weaver, Russell (11) and Sewell.

HR — Terry. T — 2:59. A — 26,762.

GAME 5 New York Minnesota

WP - Luque. LP - Russell. Schumacher, Luque (6) and Mancuso. Crowder, Russell (6) and Sewell. HR — Ott, Schulte. T — 2:38. A — 28,454.





Enjoy an Island getaway without leaving Twins Territory! As the exclusive casino partner of the Minnesota Twins, a Founding Partner of Target Field, the title sponsor of the Treasure Island Baseball Network and a proud supporter of the Twins Community Fund, we are excited to continue our partnership and expand our presence across Twins Territory. When the team's away, spend a night in our luxurious hotel and get your game on with bingo, table games and slots. Visit Tlcasino.com to book your stay.

Tlcasino.com | 1-800-222-7077



MINOR LEAGUE INFORMATION

MINNESOTA TWINS - MINOR LEAGUE DEPT.

Target Field 1 Twins Way Minneapolis, MN 55403 P: (612) 659-3811 F: (612) 659-4026



MINNESOTA TWINS - SPRING TRAINING

Lee County Sports Complex 14110 Six Mile Cypress Parkway Fort Myers, FL 33912 P: (239) 479-6400

MINNESOTA TWINS PLAYER DEVELOPMENT STAFF

| Vice Dussident Assistant Consul Manager | Jana 7all |
|---|-------------------|
| Vice President, Assistant General Manager | |
| Vice President, Hitting Development & Acquisitions | |
| Director, Player Development | |
| Director, Minor League & High Performance Operations | |
| Assistant Director, Player Development | Tommy Bergjans |
| Assistant Director, Player Development | Frankie Padulo |
| Assistant Director, Player Development Research | Josh Ruffin |
| Analyst, Baseball Research | Grey Wilburn |
| Analyst, Baseball Research | Chad Raines |
| Assistant Director, Florida & Dominican Republic Operations | Victor Gonzalez |
| Manager, Minor League Operations | |
| Coordinator, Minor League Operations | |
| Director, Player Education | Amanda Dalev |
| Director, Performance Nutrition | |
| Performance Dietician | |
| Performance Nutrition Assistant | |
| Language and Culture Development Supervisor | |
| Assistant Director, Sports Science | Martiin Verhoeven |
| Manager, Baseball Technology | |
| Coordinator, Baseball Technology | |
| Director, Strength and Conditioning | |
| Minor League ATC Coordinator | Bryan Housand |
| Minor League Medical Administration Coordinator | Ćhad Jackson |
| Latin American Medical Coordinator | Axellonez |
| Minor League Strength and Conditioning Coordinator | David Rak |
| Florida Complex Strength and Conditioning Coordinator | Evan McDonald |
| Minor League Equipment Manager | watt Uneesman |
| Assistant Minor League Clubhouse Manager | Jimmy Couto |

MINOR LEAGUE INSTRUCTORS

| Minor League Field Coordinator | Kevin Morgan |
|--|----------------|
| Coordinator of Instruction | Edgar Varela |
| Minor League Field Coordinator | Julio Borbón |
| Pitching Coordinator | Justin Willard |
| Assistant Pitching Coordinator | Nat Ballenberg |
| Hitting Coordinator | Brvce Berg |
| Hitting Coordinator Assistant Hitting Coordinator Infield and Catching Coordinator | Rvan Smith |
| Infield and Catching Coordinator | Tucker Frawley |
| Outfield Coordinator | Mike Quadé |

TWINS 2022 ORGANIZATIONAL STANDINGS

| TEAM St. Paul | LEAGUE International | LEVEL Triple-A | WON-LOST 74-75 (West Division) | STANDINGS T-Fourth | GB/GA -17.0 |
|------------------|-------------------------|--------------------------|-----------------------------------|-----------------------|-----------------------|
| Wichita^ | Texas | Double-A | 78-59 (North Division) | First | +5.5 |
| Cedar Rapids# | Midwest | High-A | 73-58 (West Division) | T-First | +3.0 |
| Fort Myers% | Florida State | Low-A | 69-59 (West Division) | First | +2.5 |
| FCL Twins | Florida Complex | Rookie | 25-30 (South Division) | Fourth | -14.0 |
| DSL Twins | Dominican Summer | Rookie | 32-28 (South Division) | Sixth | -9.0 |

[%] Fort Myers lost to Dunedin in the West Division Championship Series

| 20 | 22 MLB ORGAN | ZATIONAL | STANDI | NGS | |
|------|---------------------|----------|--------|------|--|
| RANK | TEAM | WON | LOST | PCT. | |
| 1. | Tampa Bay Rays | 411 | 302 | .576 | |
| 2. | Colorado Rockies | 395 | 325 | .549 | |
| 3. | New York Yankees | 393 | 324 | .549 | |
| 4. | Los Angeles Dodgers | 393 | 328 | .545 | |
| 5. | Minnesota Twins | 351 | 309 | .532 | |
| 6. | Boston Red Sox | 381 | 339 | .529 | |
| 7. | Cleveland Guardians | 379 | 339 | .528 | |

[^] Wichita lost to Frisco in the Texas League Championship Series, 2 games to 0. # Cedar Rapids lost to South Bend in the Western Division Championship Series, 2 games to 1.

2022 MINOR LEAGUE RECAP

TRIPLE-A ST. PAUL (74-75, International League West Division) — The Saints went 74-75 in 2022, the club's second season of affiliated baseball following 28 seasons in the independent ranks. Similar to 2021, St. Paul saw a significant number of players cross the river between CHS Field and Target Field, as 13 players made their major league debuts for the Twins. St. Paul's offense proved to once again be a strength, as the club ranked

second in the International League in runs-per-game (5.45), third in home runs (194) and runs scored (812), fourth in RBI (758) and fifth in total bases (2143). However, St. Paul's pitching staff wasn't as sharp, posting a 4.96 ERA, fifth highest in the International League, and plunking 91 batters, tied for second most in the league. The Saints also finished 10th in all of Minor League Baseball in attendance, drawing 473,911 fans to CHS Field. Prior to joining the Twins for most of the second half of the season, Jake Cave thit. 273 (88-for-322) with 20 doubles, seven triples, 14 home runs and 57 RBI in 85 games for the Saints and posted a 49-game on-base streak from May 3-July 7, the fourth-longest such streak in the minors in 2022. Several of the Twins' top prospects shined for the Saints prior to debuting for the Twins; No. 2 prospect Royce Lewis hit .313 (41-for-131) with 12 doubles, one triple, five home runs, 14 RBI and a .405 on-base percentage in 34 games prior to debuting on May 6, while No. 10 prospect and St. Paul native Louie Varland went 1-1 with a 1.69 ERA (21.1 IP, 4 ER) with three walks and 27 strikeouts for St. Paul before debuting for Minnesota on September 17.

DOUBLE-A WICHITA (78-59, Texas League North Division) — The Wind Surge and manager Ramon Borrego made their second-straight Championship Series appearance, defeating Tulsa 2-0 in the Texas League North Division Championship Series before falling to Frisco, 0-2, in the Texas League Championship Series. After placing third in the North Division in the first half, the Wind Surge went 43-26 in the second half and finished first in the division in the regular season with a 78-59 final record. In fact, Wichita lost each of its first five games of the season but countered that with a subsequent seven-game winning streak, never falling below .500 after achieving the mark on April 19. Wichita's offense ranked second in the Texas League in stolen bases (170) and on-base percentage (.356), fourth in OPS (.783) and fifth in batting average (.261) and slugging percentage (.427). The Wind Surge's pitching staff held its own in the historically offense-heavy Texas League, leading the league in ERA (4.16) and ranking third in WHIP (1.41) and fourth in opponent batting average (.247). No. 10 prospect Louie Varland began his minor league Player of the Year campaign in Wichita, going 7-4 with a 3.34 ERA (105.0 IP, 39 ER), 39 walks and 119 strikeouts in 20 games (19 starts) for the Wind Surge before being promoted to Triple-A on August 8. No. 14 prospect Edouard Julien spent the entire season with the Wind Surge, hitting, 300 (120-for-400) with 19 doubles, three triples, 17 home runs, 67 RBI, 98 walks, 77 runs scored, a .441 on-base percentage and a .931 OPS, leading the Texas League in OBP and walks.

HIGH-A CEDAR RAPIDS (73-58, Midwest League West Division) — The Kernels matched South Bend for the best overall regular-



season record (73-58). Cedar Rapids also went 43-23 in the first half, clinching their ninth-consecutive Postseason berth and third under manager Brian Dinkelman, before falling to division rival South Bend, 1-2, in the West Division Championship Series. The Kernels' potent offense led the MWL in runs-per-game (5.19), runs scored (680) and RBI (629), while also ranking second in triples (38), home runs (150), slugging percentage (.403) and OPS (.732). Cedar Rapids' pitching staff also led the league in ERA (3.66) while ranking second in WHIP (1.24) and third in holds (48). Southpaw Brent Headrick emerged as one of the Kernels' best hurlers, going 8-2 with a 2.34 ERA (65.1 IP, 17 ER), 13

walks, 77 strikeouts and a .188 opponent batting average in 15 starts for Cedar Rapids prior to being promoted to Double-A on July 23. After beginning the season in Fort Myers, No. 11 prospect David Festa was promoted to the Kernels on May 16 and went 7-3 with a 2.71 ERA (79.2 FP, 24 ER), 28 walks and 75 strikeouts in 16 games (13 starts) for Cedar Rapids, including pitching 6.0 scoreless innings (2 H, 10 K) in the Kernels' playoff opener on September 13 in South Bend.

LOW-A FORT MYERS (69-59, Florida State League West Division) — The Mighty Mussels put together their ninth-straight



winning campaign, winning the Florida State League West Division by going 69-59 (.539) in the regular season. This included a 41-23 (.641) mark in the first half, which secured Fort Myers' fourth Postseason berth in the last five seasons. However, the Mighty Mussels were defeated in the first round of the playoffs, dropping the FSL West Division Championship Series, 1-2, to Dunedin. During the regular season, Fort Myers led the FSL in walks (574), on-base percentage (.343) and OPS (.720), while ranking second in slugging percentage (.377), third in doubles (196), home runs (101), stolen bases (179), total bases (1481) and runs-per-game (4.52), tied for third in runs

scored (579) and fourth in batting average (.236). Fort Myers' pitching staff also dominated, leading the league in ERA (3.52), runs-per-game (3.92) and shutouts (13), while ranking third in opponent batting average (.227). The staff shined on May 10, when David Festa (6.0 IP, 11 K), Jaylen Nowlin (2.0 IP, 3 K) and Hunter McMahon (1.0 IP) combined for the fifth no-hitter in Fort Myers history, in a 3-0 win over Palm Beach. Twins' No. 3 prospect Emmanuel Rodriguez put together a strong campaign for the Mighty Mussels in his second pro season, hitting .272 (37-for-136) with five doubles, three triples, nine home runs, 25 RBI, 57 walks, a .492 on-base percentage and a 1.043 OPS in 47 games. No. 16 prospect Noah Miller ranked second in the FSL in walks (76), third in runs scored (62), sixth in on-base percentage (.348) and ninth in stolen bases (23).

FCL TWINS (25-30, Rookie, Florida Complex League) — The FCL Twins improved upon last year's seventh-place finish to place fourth in the Florida Complex League's South Division, with a 25-30 record. Offensively, the Twins hit the third-most home runs (37) and fifthmost doubles (88) in the FCL, while also ranking sixth in walks (259), seventh in total bases (603), ninth in slugging percentage (.351) and 10th in OPS (.685). Pitching-wise, the Twins led the FCL in strikeout-to-walk ratio (2.77) and ranked third in strikeouts (540), third in walks allowed (195), third in strikeouts-per-nine (10.5), third in walks-per-nine (3.8) and ninth in ERA (4.22). 2022 first-round draft pick Brooks Lee made his professional debut with the Twins on August 4 and hir 335 (6-for-17) with two doubles, three RBI and two runs scored in four games for the club before being promoted and beginning an ascent that saw him finish his first pro season in Double-A.

TWINS MINOR LEAGUE STADIUMS PLAYING DIMENSIONS & ATTENDANCE FIGURES

| | | | DI | MENSION | S | 20 | 22 ATTENDA | NCE |
|-----------------------------|---------------------------------------|------------|------|---------|------|---------|------------|---------|
| CITY | NAME | SURFACE | LF | CF | RF | TOTAL | DATES | AVERAGE |
| St. Paul* | CHS Field | Natural | 330' | 402' | 320' | 473,911 | 72 | 6,582 |
| Wichita | Riverfront Stadium | Natural | 340' | 400' | 325' | 220,528 | 66 | 3,341 |
| Cedar Rapids | Veterans Memorial Stadium | Natural | 315' | 400' | 325' | 136,360 | 63 | 2,164 |
| Fort Myers** | William H. Hammond Stadium | Natural | 330' | 405' | 330' | 86,987 | 55 | 1,582 |
| Fort Myers (FCL Twins) | Lee County Sports Complex | Natural | 330' | 405' | 330' | | | |
| *St. Paul's home attendance | total ranked 10th among all minor lea | ague teams | | | | | | |

WINS MINOR LEAGUE COORDINATORS

KEVIN MORGAN

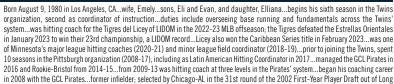
MINOR LEAGUE FIELD COORDINATOR



Born December 3, 1969 in Lafayette, LA...wife, Heidi...daughters, Alyssa and Kallee...son, Kamden...begins his fourth season in the Twins organization, after serving as the club's major league field coordinator in 2021...2023 also marks his 32nd season in professional baseball...prior to joining the Twins, spent 25 seasons in the Mets system; was New York's instruction and infield coordinator for 10 seasons (2006-15), while also serving as the club's director of minor league operations (2001-05), assistant to the director of minor league operations (1998-2000) and minor league field coordinator (2016-19)...was drafted twice while at Southeastern Louisiana University, first by St. Louis in the 36th round of the 1990 First-Year Player Draft, then again by Detroit in the 30th round in 1991...former infielder spent three seasons in the Tigers organization (1991-93), before being traded to the Mets...played four seasons in New York's system (1994-97), including his major league debut in 1997.

EDGAR VARELA

COORDINATOR OF INSTRUCTION



Beach State (CA)...played parts of five seasons in the minors with the White Sox (2002-03), Diamondbacks (2003-05) and Marlins (2006), reaching High-A.

JULIO BORBÓN

ASSISTANT COORDINATOR OF INSTRUCTION



Born February 20, 1986 in Starkville, MS...begins his second season with the Twins organization as assistant coordinator of instruction...prior to joining Minnesota, spent three years as a minor league coach in the New York Yankees organization...began as defensive and baserunning coach for Triple-A Scranton/Wilkes-Barre in 2019, then managed the FCL Yankees in 2021...former outfielder was selected by the Texas Rangers in the first round (35th overall) of the 2007 MLB First-Year Player Draft of the University of Tennessee...he played parts of five seasons in the majors with the Rangers (2009-13), Chicago Cubs (2013) and Baltimore Orioles (2016), finishing his MLB career with a .273 (219-for-802) batting average, 19 doubles, eight triples, eight home runs, 76 RBI and 47 stolen bases in 294 games...he also spent time with the Acereros de Monclova, Pericos de Puebla and Sultanes de Monterrey of the Mexican League, as well as the Somerset Patriots, then of the independent Atlantic League, before retiring from playing in 2019.

JUSTIN WILLARD

PITCHING COORDINATOR



Born September 9, 1990 in Brampton, Ontario, Canada...enters his sixth season with the Twins and third as minor league pitching coordinator...served as assistant minor league pitching coordinator in 2020...teamed with current Triple-A pitching coach Cibney Bello as co-pitching coaches twice, first at Low-A Cedar Rapids (2018) and then at Double-A Pensacola (2019)...spent five seasons (2013-17) with Radford University, including the final two as assistant coach/recruiting coordinator...assisted with all facets of player development for the Highlanders...his 2016 recruiting class ranked 73rd in the country...prior to Radford, served as graduate assistant and recruiting coordinator for his alma mater Concord University in Athens, WV...graduated with honors in business administration from Concord in 2013 after helping the program to a pair of West Virginia Intercollegiate Athletic Conference championships...played his first two collegiate seasons at Northern Oklahoma Junior College...earned his Master of Business Administration from Radford.

NAT BALLENBERG

ASSISTANT PITCHING COORDINATOR



Born November 29, 1984 in Long Valley, NJ., married his wife, Laura, during the 2020 baseball pause, the couple hiked to the top of a hill at Valley Forge Park near their home in Phoenixville, PA and had a ceremony at the top...enters his fourth full season in the Twins organization and first in his current role; served as special projects pitching coordinator (2021-22) and spent time with Fort Myers (2019)...was pitching coach for Milwaukee's 2017 Arizona Rookie League affiliate...also pitching coach for his alma mater, Haverford College, for nine seasons (2011-19)...oversaw the development of two MLB draft picks, while helping the Fords capture three Centennial Conference championships...also served as Haverford's Assistant Fitness Center Director and Strength and Conditioning Coach, coordinating the development and implementation of programs for all 23 varsity teams...earned a master's in sports leadership from Northeastern University...is involved with DiverseCITY, an organization that uses sports as a vehicle to create global citizens.

BRYCE BERG

HITTING COORDINATOR



Born January 28, 1993 in Carroll, IA...enters his fourth year in the Twins organization, second as minor league hitting coordinator... made his professional coaching debut in 2021, as hitting coach with High-A Cedar Rapids...the Kernels ranked fifth in High-A with 161 home runs...was slated to be Cedar Rapids' hitting coach in 2020 prior to the cancellation of the minor league season...during the 2020 baseball pause, joined other members of the Twins player development staff and Play Ball! Minnesota in putting on a series of Virtual Academy webinars on twinsbaseball.com, aimed at helping young athletes, coaches, parents and administrators with proper fundamentals and form...spent four years (2016-19) as an assistant coach at Concordia University, NE, working with the team's hitters and catchers...Bulldogs won a pair of Great Plains Athletic Conference titles (2017 and 2019), while also advancing to the NAIA tournament in both of those seasons...earned 2015 second team all-Northern Sun Intercollegiate Conference accolades

as a senior at Augustana College in Sioux Falls, SD., earned his master's in athletic administration from Concordia in 2017.

RYAN SMITH

ASSISTANT HITTING COORDINATOR



Born May 11, 1993 in Ocala, FL...enters his fifth year in the Twins organization, first as assistant hitting coordinator after serving as a hitting coach in the Twins system for the last few seasons...was hitting coach for Triple-A St. Paul in 2022; Saints ranked tied for ninth in Triple-A in home runs (194)...served as hitting coach for Double-A Wichita in 2021 (Wind Surge ranked third in Double-A with 636 runs scored) and Low-A Cedar Rapids in 2019...from 2016-18 was assistant coach and strength coach at the College of Central Florida in Ocala...helped develop one of the most potent offenses in school history; the 2018 Patriots ranked seventh nationally with a program-record 94 home runs (shattering the old mark by 38)...played two seasons at CCF, before earning 2016 Gulf South Conference All-Academic Team honors at Valdosta (GA) State University...son of NJCAA Hall of Fame baseball coach Marty Smith, who has served as head baseball coach at the College of Central Florida since 1994 and reached 800 career wins in 2021.

TWINS MINOR LEAGUE COORDINATORS

TUCKER FRAWLEY

INFIELD AND CATCHING COORDINATOR



Born May 8, 1984 in New Haven, CT...begins his fourth season with the Twins organization and his fourth in a coaching role with a major league club...spent 12 years (2008-19) on the staff at Yale University, including his last eight as associate head coach... was responsible for formulating the program's overall player development structure, coaching infielders and hitters, preparing team defense and assisting with national recruiting efforts...helped guide the Bulldogs to consecutive lyy League Regular Season Championships (2017-18), three-straight trips to the lyy League Championship Series (2016-18) and, in 2017, their first NCAA Tournament appearance since 1993...in 2018, Yale led the nation and tied an NCAA single-season record with a .985 team fielding percentage...during his tenure at Yale, 40 different positional players and 60 total players earned All-lyy recognition, while the 2019 club saw a school-record four players selected in the First-Year Player Draft...a 2006 graduate of the College of the Holy

Cross, where the three-time All-Patriot League selection departed as the school's leader in career hits...one of only two players in program history to earn three Hop Riopel Awards as team MVP...played two seasons of professional baseball in independent leagues, first with the Worcester Tornadoes (CanAm League) in 2006, then with the Evansville Otters (Frontier League) in 2007.

MIKE QUADE

OUTFIELD COORDINATOR



Gregory Mike Quade (KWAH-dee)...born March 12, 1957 in Evanston, IL...entering his sixth season as the Twins minor league outfield coordinator after three campaigns (2015-17) as the manager at Triple-A Rochester...spent 2014 as a roving outfield and baserunning instructor for the New York Yankees...prior to that, he served as Chicago Cubs manager from 2010-11, posting a record of 95-104 (.472)...won his first game as a major league manager on August 23, 2010 at Washington, a 9-3 victory...was a Cubs coach from 2007-10, Triple-A lowa (Cubs) manager from 2003-07, Oakland Athletics first base coach from 2000-02 and a minor league manager at various levels from 1985-99...owns a career minor league managerial record of 1,445-1,352 (.517) in 20 seasons, including a 238-192 (.553) mark at the helm of the Red Wings...was a two-time Manager of the Year award winner (1991 for Double-A Harrisburg and 1993 for Triple-A Ottawa)...in 1999 led Triple-A Vancouver (As) to the Pacific Coast League

championship and the Triple-A World Series championship...won the Midwest League title as West Michigan's (A's) manager in 1996...won his 1000th game as a minor league manager on April 18, 2004 with the lowa Cubs in New Orleans...drafted by Pittsburgh in the 22nd round of the 1979 First-Year Player Draft...played college baseball for the University of New Orleans...spent five seasons in Pittsburgh's minor league system and ended his playing career in 1982...had a career .264 average with 45 doubles, 12 triples, five home runs and 128 MB in 424 minor league games.

CHAD JACKSON MINOR LEAGUE MEDICAL ADMINISTRATION COORDINATOR

Born May 5, 1971...wife, Pauline...daughter, Payten...resides in Cape Coral, FL...begins his 22nd season in the Twins organization and second as the minor league administration coordinator...from 2012-21, held various minor league athletic training and administration roles...was the head trainer for Triple-A Rochester from 2010-11...prior to his time with the Red Wings, spent six seasons with Double-A New Britain (2005-10), one season with Low-A Quad Cities (2004) and two seasons with Rookie-Elizabethton (2002-03)...also served as the head athletic trainer for Navigantes de Magallanes from 2005-08...interned for the Chicago Cubs (1996) and the Cleveland Indians (2001)...earned a B.A. in Physical Education and Exercise Science with specialization in Athletic Training from John Carroll University (OH) in 1993...earned a Master's of Science in Physical Education with specialization in Athletic Training from Ohio University in 1995.



BRYAN HOUSAND

MINOR LEAGUE ATC COORDINATOR

Born July 3, 1974...daughter, Brinkley...resides in Fort Myers, FL...begins his second season in the Twins organization; joined the club in 2022 with over 25 years of experience in all areas of athletic training...was an athletic trainer at Atrium Health from 2021-22...prior to joining the Twins, spent 20 years with the Pittsburgh Pirates, including as the club's head major league athletic trainer from 2018-20...served as the Pirates' athletic training coordinator (2016-17) and as an athletic trainer for several of the team's minor league affiliates, including Triple-A Indianapolis (2011-15), Double-AAltoona (2010), High-ALynchburg (2006-09), Low-AHickory (2003-05) and Rookie-Williamsport (2001-02)... had three stints as an athletic trainer in the Arizona Fall League (Phoenix - 2007, Mesa - 2010, Scottsdale - 2012)...was the athletic trainer for Team Korea in the 2017 World Baseball Classic...also worked as an athletic trainer at the 1999 World Games Special Olympics in Durham, NC...earned his degree in physical education with a specialization in sports medicine from the University of North Carolina, Chapel Hill.



DAVID RAK MINOR LEAGUE STRENGTH AND CONDITIONING COORDINATOR

Born August 31, 1989...wife, Suzanne...resides in Fort Myers, FL...begins his seventh season in the Twins organization...prior to joining the Twins, spent four years at the University of Washington as an assistant strength and conditioning coach...earned a Masters in Education with a concentration in coaching from Boston University and a B.S. in Exercise Physiology from UMass Lowell.



AXEL LOPEZ

LATIN AMERICAN MEDICAL COORDINATOR

Born February 29, 1988 in Ponce, Puerto Rico...begins his 10th season with the Twins, fourth in his current role...as a member of the Twins, worked as a certified athletic trainer for the Criollos de Caguas (2016-17) and Cangrejeros de Santurce (2014-16) of the Puerto Rican Winter League...prior to joining Minnesota, he worked for the Boston Red Sox as an athletic training intern from 2012-13...earned a B.S. in athletic training from East Stroudsburg University of Pennsylvania and a B.S. in athletic therapy from the University of Puerto Rico.

| MINOR LEA | GUE ATHLETI | C TRAINERS |
|-----------|-------------|------------|
|-----------|-------------|------------|

| St. Paul Saints | Ben Myers, Taylor Carpenter |
|----------------------|-----------------------------|
| Wichita Wind Surge | Tyler Blair, Katie Lortie |
| Cedar Ranids Kernels | Matt Smith Randy Yang |



TRIPLE-A ST. PAUL

ST. PAUL SAINTS

International League (3rd year) 2022 Record: 74-75 (T-4th in West Division)

360 Broadway St. St. Paul. MN 55101 (651) 644-3517 FAX: (651) 644-1627

| Chairman & Co-Owner | |
|--|-----------------|
| Executive Vice President/General Manager | Derek Sharrer |
| Executive Vice President Executive Vice President/Sales & Operations | |
| Vice President/Assistant GM/Brand Marketing & Experience Vice President/Director of Broadcasting & Media Relations | e Sierra Bailey |
| Stadium | |

| Toby Gardenhire |
|-----------------------------|
| Nate Spears |
| Cibney Bello, Peter Larson |
| Tyler Smarslok |
| Ben Myers, Taylor Carpenter |
| Cody Drouin |
| ations Assistant Matt Tramp |
| Lincoln Ficek, Alek Hughe's |
| |



TOBY GARDENHIRE

MANAGER

Born Sept. 11, 1982 in Manhasset, NY... wife, Sara, and son, Bodie (6/8/22)...has a cat named Steven Tyler, whose meows sound like the rock singer...begins his seventh season as a coach in the Twins organization and his fifth as a manager (third in St. Paul)...has a 292-259 (.530) mark as a manager (2018-22)...guided

| Year | Club | League | W | L | Pct. | Finish |
|---------|--------------|---------------|-----|-----|------|-------------------|
| 2018 | Cedar Rapids | Midwest | 77 | 62 | .554 | 2nd in division |
| 2019 | Fort Myers | Florida State | 74 | 59 | .556 | 2nd in division |
| 2021 | St. Paul | Triple-A East | 67 | 63 | .515 | 3rd in division |
| 2022 | St. Paul | International | 74 | 75 | .497 | T-4th in division |
| Minor L | eague Totals | | 292 | 259 | .530 | |
| | | | | | | |

RECORD AS MANAGER

POSTSEASON PLAY

Club League Finish 2018 Cedar Rapids Midwest .500 Lost in Semis

Fort Myers to a 74-59 finish in 2019, including the first half South Division title, before the season was cut short due to Hurricane Dorian...led Cedar Rapids to a 77-62 record and first-round playoff series victory as a rookie manager in 2018...third base coach for Triple-A Rochester and hitting coach

for GCL Twins in 2017...head coach at UW-Stout from 2012-16; Stout earned 14 All-WIAC selections and three players were selected as WIAC Scholar-Athletes in span...worked with the GCL Twins in summer 2016...was a hitting and fielding instructor with the Twins Training Academy in Blaine (2009-11) and a defensive fielding instructor with LPA Baseball in Roseville (2005-09)...played with German National Baseball Team in attempt to qualify for World Baseball Classic... played college ball at University of Arkansas-Fort Smith Junior College, Southwest Missouri State and the University of Illinois...played summer ball for Rochester (Northwoods League); earned most inspirational player award in 2005...drafted by Twins in 2002 and 2005...played in the Twins organization from 2005-11...son of former Twins manager and Twins Hall of Famer Ron Gardenhire...participated in 2021 Virtual TwinsFest, for a segment called "A Gardy Party with Ron and Toby."



CIBNEY BELLO PITCHING COACH

Born September 10, 1982 in La Guaira, Venezuela...resides in Gilbert. AZ...begins his eighth year as a coach in the Twins organization, and third straight in Triple-A...teamed with Justin Willard as a pitching coach tandem in 2019 at Double-A Pensacola and 2018 at Low-A Cedar Rapids, and spent two seasons (2016-17) as rehab and pitching coach with the GCL Twins...was pitching coach for Low-A Clinton in

the Seattle organization (2014-15)...spent the 2011-13 seasons with the AZL Mariners, beginning as a pitching coach intern in 2011...originally signed with Seattle as an undrafted free agent in 2000, spending eight seasons in the Mariners minor league system...played in the Mexican League in 2008...in 2009 and 2010, he had various stints within the Can-Am and Golden Independent Leagues.



TYLER SMARSLOK DEFENSIVE COACH

Born February 7, 1992 and raised in Jackson, NJ...joined the Twins organization in 2020; 2023 will mark his third season in a professional coaching role, after serving as St. Paul's infield coach 2021 and defensive coach in 2022...was slated to be a coach for the GCL Twins in 2020 prior to the cancellation of the minor league season...spent five

seasons in the collegiate ranks, including 2019 at Seton Hall University... worked with the infielders and hitters, helping the Pirates improve their fielding percentage from .958 to .977 and produce multiple All-Big East selections... also worked as an assistant coach between 2015-18 at Heidelberg University (Tiffin, OH), Claremont-Mudd-Scripps (Claremont, CA) and his alma mater Kean University (Union, NJ)...was an All-Conference performer and National Rawlings Golden Glove recipient as a four-year starter at Kean (2011-14), helping the Cougars make three trips to the DIII College World Series.



PITCHING COACH

Born April 28, 1986 in Williamsburg, VA... enters his fifth year in the Twins organization and first in Triple-A...pitching coach for Double-A Wichita in 2022, spent 2021 as pitching coach for Low-A Fort Myers and 2019 as minor league rehab pitching coach...slated to be the pitching coach for Low-A Cedar Rapids in 2020, prior to the cancellation of the minor league season...

prior to joining the Twins, spent four seasons with Fordham University (2018), University at Albany (2017), Siena College (2016) and King University in Bristol, TN (2015)...spent 2015 as pitching coach for the Madison Mallards in the Northwoods League...his 2018 Fordham pitching staff set a school record with 536 strikeouts in 495.0 innings and posted a 3.36 team ERA... graduated from Ferrum (VA) College in 2009, where he helped the Panthers to USA South conference titles in 2005 and 2007...played a year of professional ball, pitching in the independent Can-Am League in 2011.



NATE SPEARS

HITTING COACH

Born May 3, 1985 in Fort Myers, FL...joins the Twins organization after spending the prior six seasons (2016-19, '21-22) as a coach in the Boston Red Sox system...was hitting coach for High-A Greenville from 2021-22; the Drive led the South Atlantic League with 165 home runs in 2022...also served as...hitting coach for Low-A Lowell

from 2017-19 and coaching assistant with Greenville in 2016...selected by the Orioles in the fifth round of the 2003 MLB First-Year Player Draft and played 12 seasons in the minors in the Baltimore, Chicago-NL, Boston, Cleveland and Philadelphia systems...former infielder made his major league debut for the Red Sox on September 6, 2011 and appeared in seven games for Boston from 2011-12.

| | | 202 | 22 | ST. | PA | UL E | INAL | . ST/ | ATIS | TIC | S | | | | |
|--|---|--|--|---|--|---|--|---|---|--|--|--|--|--|---|
| PLAYER | AVG | G | AB | R | Н | | 3B HR | | | НВР | ВВ | SO | SB | CS | E OE |
| Andreoli, J | .197 | 74 | 233 181 | 45 25 | | 8 | 1 13 | 32 | 1 1 | <u>1</u> | 49 | 101 | 13 | 2 | 33 |
| Bañuelos, D Bechtold, A Beckham, T Berman, S Bishop, B | 220 | 55 36 34 | 118 | | 46 37 26 52 | 3 | <u>8</u> . | 20 18 | .0j | <u>2</u> | 49 15 18 14 | 61 43 31 | Ŭ | | 3 3 6 2 2 3 7 4 0 2 1 2 2 3 |
| Jeckham, T | .413 | 34 | 118 126 | 18 | 52 | 6 | 0 5 | 31 0 | 0 0 | 3 | 14 | 31 | 2 | I | 7 .48 |
| ishoo, B | .229 | 41 | 118 | 17 | | 5 | 1 4 | 16 | 1 0 | <u>U</u> | 9 | 35 | <u>u</u> | V I | 1 .29 |
| ave, J elestino, Ç | 273 | 85 | 118 32 <u>2</u> | 63 | 88 | 20 | 7 14 | 57 | 1 0 | 7 | 43 | 93 | 10 | 0 | 23 |
| ontreras, M | 237 | 102 27 | 376 | 64 | 89 15 10 | 21 | 1 15 | 59 | .uu | 8 | ···37 | 125 | 23 | <u>9</u> | 3 .3 |
| ontreras, M isher, D arlick, K | .158 | 27 | 376 95 40 | 13 | 15 | 5 | 0 3 | ΙĮ | Q Q | | ĬŹ | | Ŏ | <u> </u> | 0 .25 |
| | 25U 197 | 43 | 137 | 5 | 10 | <u>l</u> | | 14 | 0 U | V | 6 13 | 16 41 | V | V | 0 .34 |
| amilton, B amilton, C elman, M ayier, W effers, R irilloff, A | 143 | | 7 | 2 | | Ĭ | Ŏ Ŏ | 0 | Ŏ Ŏ | Q | 1 | 4 | | Ŏ | 0 .2: 5 .30 |
| amilton, C | 233 | 62 96 | 206 368 | 34 | 48 92 | 10 | .011 | 43 40 | 10 | <u>3</u> | 43 | 67 80 | | <u>Q</u> | 5 .30 |
| avier, W | 100 | 7 | 20 | 1 | 2 | Ú | 0 1 | 3 | i ŏ | ĭ | 3 | 13 | 0 | Ŏ | 5 32 2 30 3 40 3 3 0 29 4 40 2 3 3 20 1 40 |
| ffers, R | 229 | 9 35 36 | 20 35 131 115 | ,5 | 2 8 47 | 1 | 03. | 7 | <u> </u> | Q | 4 | 26 46 | | <u>Q</u> | 230 |
| | .226 | 36 | 115 | 17 | 26 8 | / | 0 2 | 11 | ÖÖ | 2 | 17 | 46 | ģ | g | 3 .3 |
| arnach, T ewis, R errell, K iranda, J | .222 | 10 34 12 21 47 | 36 131 39 86 163 | 1 | 8 | 0 | Q Q | 2 14 | 1 0 | <u>0</u> | 4 | - 11 | 0 | <u> </u> | 0 .29 |
| errell K | 313 256 | 34 | 131 | 30 | 41 10 | 14 | 3. | 1 4 | | 3 | 18 3 | 32 6 | 14 | <u>ל</u> | 2 3 |
| iranda, J | 256 | 2] | 86 | 10 | 10 22 | 1Ď | Ď Ž | 12 | 3 Ď | Ţ | 5 | 6 14 | ğ | | 3 .29 |
| orales, R igro, F | 301 | 4/ | | 26 | 49 | ·····/ | 4 n n | 34 | 1 U | 4 n | 2b | 24 | ട്ട് | ļ | 1 .40 0 20 |
| alacios. J | 197 204 413 0000 227 0000 237 158 250 197 233 250 256 256 313 256 256 256 256 256 256 256 256 256 256 | 102 | 392 | 70 | 111 | 28 | Ŭ 14 | 6Q | į Ö | ĭ | 34 | 102 | 1ž | ğ 2 | 0 .20 0 .34 |
| erez, M olanco, J | 1.000 | | 1 | 1 | | <u>Q</u> | . 0 <u>1</u> | 3 | ŊŊ | <u>Q</u> | 0 | Q | Q | Q | 0 1.00 |
| amirez, J | .000 | 16 17 | í | Ŏ | Ö | ŏ | ğ ö | Ó | ŏ ŏ | Ŏ | | Ŏ | Ŏ | Ŏ | 0 .60 0 .00 |
| obertson, D | 183 | 17 | 60 | 8 | 11 | 2 | .0 | 10 | Q Q | | 7 | 13 | Q | 0 | 127 |
| ucker. J anó, M | .000 .183 .115 .348 | 9 | <u>2</u> 5 23. | 5 5 | <u>3</u> | <u>v</u> | .g3 | 3 | .gg | | <u>4</u> | 10 10 | | g | 1 2 1 2 1 4 2 3 |
| nuffield, D sco,_C | .271 .194 | 14 | 48 | 5 | 13 | 3 | 2 Ž | 9 | Q Ď | Ď | <u>.</u> | 14 | Ĭ | Q | 2 .3 |
| sco, C nto. E | .194 | 10 92 | 31 31 | 48 | 6 67 | 20 | 2 4 | 5 32 | .i | U | 40 | 10 77 | U | U 1 | 0 .29 5 .32 |
| oto, E eer, S urgeon, C | 223 242 247 250 000 247 192 267 | 92 48 48 | 301 198 174 | 48 39 20 | 48 43 | īğ | 1 12 | 32 | Ž 0 | | 28 15 | 43 29 | <u>Ž</u> | ĝ | 7 3/ 3 3 |
| urgeon, C rry, C | 24/ | 48 80 | 174 296 | 20 41 | 43 74 | 7 19 | .4l | 25 32 | Zl | 2 | 15 40 | 29 56 | / | 3 N | 3 .31 5 .34 |
| za. T | .000 | 15 50 | 1 | 0 | 0 | Ŏ | 0 0 | 0 | Ö Ö | Ŏ | Ŏ | 1 | Ŏ | Ŏ | 0 .00 |
| allner, M | 247 | 50 | 190 151 | 29 | 47 29 | 17 | .36. | 31 31 | <u>g</u> 0 | 4 | 0 35 21 | 63 54 | <u>1</u> | Q | 2 .3 5 .29 0 .29 |
| illiams, C ike, E | 267 | 42 6 | 131 | 43 | 43 | g | . 0 10 . | 3 | i 0 | | 4¦ | 94 I | g | g | 0 .29 |
| EAM TOTAL | .247 | 149 | 5015 | 812 | 1239 | 268 | 27 194 | 758 2 | 9 4 | 66 | 640 | 1405 | 136 | 29 11 | 9 .33 |
| | <i>N</i> I | L ERA | G | GS (| G SH | SV | IP . | H R | ER | HR | НВ | ВВ | SO | WP B | K B |
| costa, M | 00 | 0.00 | <u>1</u> | 0 | 0 0 | 0 | 2.0 70.2 10 | 1 0 02 66 | 0 58 | 20 | 9 | 35 | 1 | 0 | 0 .16 0 .33 0 .20 |
| alazovic, J ashlor, T | 0 7 2 1 | 7.39 1 3.86 | 44 | 21 | .gg | | 7.0 |)2 66 5 4 | 30 | <u>20</u> | <u>′</u> | 32 | 76 7 | | 0 .16 0 .33 0 .20 0 .33 |
| eck T | ŌÇ | 1688 | 2 | Ŏ | ğ Ö | Ĭ | 7.0 2.2 23.2 25.0 | | | <u>Ž</u> | Q | 4 | 4 | Ī | 0 .3 1 .2(0 .18 |
| ano, Y otton, J | <u>ا</u> ا | 1 1.90 1 2.88 0 9.00 2 5.40 | 20 22 | 0 | .00 | | 25.0 25.0 | 4 5 16 6 17 8 | | 4 | 3 | 10 | 25 39 | y | 0 .18 |
| oulombe, D | Q Ç | 9.00 2 5.40 | I | Ŏ | Ö Ö | | | 2 1 18 12 | 1 | ĺ | Ŏ | 0 | 1 | Ō | 0 40 |
| obnak, R | 1 2 | 2 5.40 7 / 8 | 8 12 | 3 | ŊŊ | 0 | 20.0 43.1 24.2 | 18 12 52 40 | 12 36 | 3 | 2 | 16 27 | 19 | I | 0 .2 ² 0 .2 ⁹ 0 .1 ² |
| aria, J eliz, M | <u></u> j | 2 7.48 1 2.19 2 3.44 | <u>†§</u> | Ŏ | Ŏ Ŏ | 2 | 24.2 | l') X | 6 | Ŭ | 4 | 27 10 | 39 24 | ĭ | ŭ :[1 |
| onzález, C ore, J | 22 n1 | 1 //// | 8 | 5 | 0 0 | 0 | 36.2 | 32 16 23 14 17 34 | | 3 | 9 | 14 13 | 35 10 | 0 | 0 .23 0 .35 |
| ossett, D | 22 | 8.63 | ····†3·· | 5 | .ğğ | <u>0</u> | 32.1 | 17 34 | 31 | <u>6</u> | Ξĭ | <u>2</u> ĭ | 23 | 6 | 0 .34 |
| amilton, l eller, B | 23 | 2 8.63 3 1.88 0 21.60 | 8 12 18 8 15 13 23 | <u>Q</u> | 00 | 1 | 36.2 15.2 32.1 28.2 1.2 | 16 9 | 6 | 3 | 2 | 8 | 23 36 3 | 3 | 0 .32 0 .15 0 .40 2 .26 0 .00 |
| enriquez, R | 34 | 5.66 | 24 | 14 | · 6 · · · 6 | | 451 1 | 4 5 9 60 | 60 | 15 | <u>5</u> | 33 | 106 | 5 | 2 .26 |
| x, G | 1 (| 0.00 | Ţ | Q | 0 0 | 0 | 2.0 | 0 0 | 0 | Q | Q | I | 2 | Q | 00 |
| | 9 (| 5.68 2 3.54 | 9 14 | Ų | . <u>V</u> V | | 12.2 | 12 11 | 8 | <u>l</u> | | 6 12 | 17 | 1 | 0 .2 0 .2 |
| ight N | | | 14 | / | | | 53 1 | 1023 | - 21 | / | | 12 | ΔΔ. | | |
| "b"9. [] | 2 2 0 0 | 9.00 | 14 <u>I</u> | ģ | 0 0 | 0 | 53.1 4 1.0 | 10 23 2 1 | 21 1 | <u>ó</u> | ij | 0 | 44 | 1 0 | 0 .4 |
| ason, K | Ö Ö Ö Ö | 9.00 3.18 3.18 | <u>I</u> | 0 0 | 0 0 | 0 0 2 | 53.1 1.0 5.2 | 2 1 3 3 | <u>1</u> 2 | 0 1 2 | i I | 0 6 | <u>0</u> | 1 0 1 2 | 0 .40 |
| egill, T naya, J | 0 0 0 0 0 2 1 5 | 9.00 3.18 3.18 | 1 5 10 | 0 0 0 1 | 0 0 0 0 0 0 | 4 4 | 53.1 1.0 5.2 | 2 1 3 3 | 1 2 4 | 7 0 1 2 6 | 1 0 10 | 0 6 4 | 0 9 16 | 1 0 1 2 3 | 0 .4 0 1 |
| ison, k Igill, T naya, J Iran, J | 0 0 0 2 1 5 | 9.00 3.18 3.18 | <u>I</u> | 0 0 0 1 | 0 0 0 0 0 0 0 0 | 4 | 53.1 1.0 5.2 12.0 40.0 | 2 1 3 3 11 6 11 33 25 16 | 1 2 4 | 7 0 1 2 6 2 | 1 0 10 2 | 0 6 | 0 9 16 36 43 | 1 0 1 2 3 5 | 0 .4 0 1 |
| ison, K ggill, T naya, J oran, J illenbach, M | 0 0 0 2 1 5 | 0 9.00 0 3.18 2 3.00 5 6.98 2 6.00 0 9.00 1 4.66 | 1 5 10 | 7 0 0 1 0 2 | 0 0 0 0 0 0 0 0 0 0 | 0 0 | 53.1 1.0 5.2 12.0 40.0 24.0 3.0 | 2 1 3 3 | 1 2 4 | 7 0 1 2 6 2 0 | 1 0 10 2 0 | 0 6 4 | 0 9 16 | 1 0 1 2 3 5 0 | 0 .4 0 .1 0 .2 0 .2 0 .2 0 .3 |
| son, k gill, T naya, J iran, J Illenbach, M er, B acock, B | 0 C 0 2 1 5 1 2 0 C | 0 9.00 0 3.18 2 3.00 5 6.98 2 6.00 0 9.00 1 4.66 | 1 5 10 29 20 20 2 | <u>6</u> | 0 0 0 0 | 0 0 | 53.1 4 1.0 5.2 12.0 40.0 4 24.0 3 | 2 1 3 3 11 6 11 33 25 16 5 3 5 6 | 1 2 4 31 16 3 5 | 7 0 1 2 6 2 0 2 | 0 1 0 | 0 6 4 20 14 1 2 | 0 9 16 36 43 3 13 | 1 0 1 2 3 5 0 | 0 .4 0 .1 0 .2 0 .2 0 .2 0 .3 0 .1 |
| son, k gill, T naya, J iran, J Illenbach, M er, B acock, B | 0 0 0 2 1 5 1 2 0 0 0 1 3 3 | 0 9.00 0 3.18 2 3.00 5 6.98 2 6.00 0 9.00 1 4.66 | 1 5 10 29 20 2 20 21 25 | 0 0 | 0 0 0 0 0 0 0 0 | 0 0 0 0 8 2 | 53.1 4 1.0 5.2 12.0 40.0 4 24.0 3.0 9.2 | 2 1 3 3 11 6 11 33 25 16 5 3 5 6 | 1 2 4 31 16 3 5 | 7 0 1 2 6 2 0 2 3 1 | 0 1 | 0 6 4 20 14 1 2 10 8 | 0 9 16 36 43 3 13 22 22 43 | 1 0 1 2 3 5 0 1 | 0 .4 0 .1 0 .2 0 .2 0 .2 0 .3 0 .1 0 .1 0 .2 |
| Son, K ggill, T naya, J ran, J illenbach, M er, B acock, B tricka, J to, W mirez, J | 0 0 0 2 1 5 1 2 0 0 0 1 3 3 3 4 | 9.00 3.18 2.3.00 5.6.98 2.6.00 9.00 1.4.66 3.3.38 1.4.18 4.2.08 0.5.66 | 1 5 10 29 20 2 20 21 25 | 0 0 | 0 0 0 0 0 0 0 0 0 0 | 0 0 0 8 2 | 53.1 1.0 5.2 12.0 40.0 24.0 3.0 9.2 21.1 23.2 34.2 | 2 1 3 3 11 6 11 33 25 16 5 3 5 6 14 10 24 12 6 17 | 1 2 4 31 16 3 5 8 11 8 | 2 2 3 1 3 | 0 1 0 | 0 6 4 20 14 1 2 10 8 | 0 9 16 36 43 13 22 22 43 28 | 1 0 1 2 3 5 0 1 0 1 5 | 0 .4 0 .1 0 .2 0 .2 0 .3 0 .1 0 .1 0 .2 2 .1 |
| ison, k ggill, T naya, J rran, J llenbach, M er, B acock, B fricka, J to, W mirez, J driguez, D | 0 0 0 1 1 1 2 0 0 0 1 3 3 3 0 1 3 4 3 0 8 4 | 9.00 9.00 3.18 2.3.00 5.6.98 2.6.00 9.00 1.4.66 3.3.88 1.4.18 4.2.08 1.5.66 4.75 1.00 | 1 5 10 29 20 2 20 21 25 | 0 | 0 0 0 0 0 0 0 0 | 0 0 0 8 2 | 53.1 1.0 5.2 12.0 40.0 24.0 3.0 9.2 21.1 23.2 34.2 | 2 1 3 3 11 6 11 33 25 16 5 3 5 6 14 10 24 12 26 17 34 22 | 1 2 31 31 16 3 5 8 11 8 22 | 2 0 2 3 1 3 6 | 2 0 1 0 2 0 4 3 | 0 6 4 20 14 1 2 10 8 27 21 | 0 9 16 36 43 13 22 22 43 28 92 | 1 0 1 2 3 5 0 1 0 1 5 3 6 | 0 4 0 1 0 2 0 2 0 2 0 3 0 1 0 1 0 2 2 1 1 2 0 2 |
| ison, k ggill, T naya, J irran, J illenbach, M er, B acock, B tricka, J ito, W mirez, J driguez, D | 0 C 0 Z 1 5 1 2 0 C 0 1 3 3 3 0 1 3 4 3 C 8 4 | 9.00 9.00 3.18 2.3.00 5.6.98 2.6.00 9.00 1.4.66 3.3.88 1.4.18 4.2.08 1.5.66 4.75 1.00 | 1 5 10 29 20 2 20 21 25 16 23 1 | 0 0 0 2 16 1 | 0 0 0 0 0 0 0 0 0 0 0 0 0 0 | 0 0 0 8 2 | 53.1 1.0 5.2 12.0 40.0 24.0 3.0 9.2 21.1 23.2 34.2 | 2 1 3 3 11 6 11 33 25 16 5 3 5 6 14 10 24 12 26 17 34 22 | 1 2 4 31 16 3 5 8 8 11 18 22 22 50 0 | 2 2 3 1 3 6 13 0 | 2 0 1 0 2 0 4 3 | 0 6 4 20 14 1 2 10 8 27 21 32 | 0 9 16 36 43 13 22 22 43 28 92 | 1 0 1 2 3 5 0 1 0 1 5 5 0 1 0 1 5 5 0 1 1 0 1 1 1 1 | 0 4 0 1 0 2 0 2 0 2 0 3 0 1 0 1 0 2 2 1 1 2 0 2 |
| isson, r ggill, T naya, J oran, J ullenbach, M eer, B acock, B fricka, J ito, W mirez, J driguez, D | 0 | 9.00 9.00 3.18 2.3.00 6.98 2.60 9.00 1.4.66 3.38 4.18 4.18 4.2.08 4.4.75 0.00 | 1 5 10 29 20 2 20 21 25 16 23 1 | 0 0 0 2 16 1 | 0 0 0 0 0 0 0 0 0 0 0 0 0 0 | 4 0 0 8 2 1 0 0 | 33 1 1 1 1 1 1 1 1 1 1 1 1 1 1 1 1 1 1 | 2 1 3 3 31 6 11 6 11 33 25 16 5 3 5 6 14 10 24 12 26 17 34 22 33 54 1 0 13 24 18 45 | 1 2 4 31 16 3 5 8 11 22 22 50 0 20 | 2 3 1 3 6 13 0 7 | 0 1 0 2 0 | 0 6 4 20 14 1 2 10 8 27 21 32 0 15 | 0 9 16 36 43 3 13 22 22 43 28 92 4 33 | 0 1 1 | 0 40 0 1: 0 2: 0 2: 0 2: 0 3: 0 1: 0 1: 0 2: 2 1: 1 2: 0 2: 1 2: 1 2: 2 2: |
| ison, r ggill. T naya, J rzan, J ullenbach, M ier, B acock, B tricka, J toto, W mirez, J driguez, D an, J nchez, A nochez, M nds, C | 0 C 0 Z 1 5 1 2 0 C 0 1 3 3 3 0 1 3 4 3 C 8 4 | 9.00 9.00 3.18 2.3.00 6.98 2.60 9.00 1.4.66 3.38 4.18 4.18 4.2.08 4.4.75 0.00 | 1 5 10 29 20 2 20 21 25 16 23 10 28 | 0 0 0 2 16 1 10 13 13 | 0 | 4 0 0 8 2 1 0 0 | 33 1 1 1 1 1 1 1 1 1 1 1 1 1 1 1 1 1 1 | 2 1 3 3 3 11 6 11 33 25 16 5 5 3 5 6 14 10 24 12 26 17 4 22 33 54 41 0 13 24 8 45 8 45 8 45 8 45 8 45 | 1 2 31 31 33 55 8 11 22 50 20 20 43 | 2 0 2 3 1 3 6 13 0 7 12 9 | 2 0 1 0 2 0 4 3 0 9 | 0 6 4 20 14 1 2 10 8 27 21 32 0 15 26 24 | 0 9 16 36 43 13 22 22 43 28 92 4 33 70 72 | 0 1 1 4 2 | 0 40 0 11 0 20 0 20 0 30 0 12 0 22 1 1 20 0 22 2 11 1 20 2 2 1 2 3 3 0 2 |
| ison, r ggill, T naya, J oran, J oran, J ullenbach, M ee, B acock, B tricka, J ito, W imirez, J dríguez, D an, J nchez, A nochez, M nds, G | 0 | 9.00 9.00 3.18 2.3.00 6.98 2.60 9.00 1.4.66 3.38 4.18 4.18 4.2.08 4.4.75 0.00 | 1 5 10 29 20 21 25 16 23 1 10 28 29 | 0 0 0 2 16 1 10 13 13 13 | 0 | 4 0 0 0 8 2 1 0 0 0 0 0 | 33 1 1 1 1 1 1 1 1 1 1 1 1 1 1 1 1 1 1 | 2 1 3 3 3 11 6 11 33 25 16 5 3 5 6 14 10 26 17 34 22 26 17 34 22 26 17 34 22 35 4 41 0 13 24 48 45 78 42 80 20 90 91 11 | 1 2 31 31 33 55 8 11 22 50 20 20 43 | 2 0 2 3 1 3 6 13 7 12 9 | 2 0 1 0 2 0 4 3 | 0 6 4 20 14 1 2 10 8 27 21 32 0 15 26 24 | 0 9 16 36 43 13 22 22 43 28 92 4 33 70 31 43 | 0 1 1 4 | 0 40 0 11 0 20 0 20 0 30 0 12 0 22 1 1 20 0 22 2 11 1 20 2 2 1 2 3 3 0 2 |
| ason, r ggill, T naya, J oran, J ullenbach, M er, B acock, B tricka, J nto, W imfrez, J driguez, D an, J nchez, A noncez, M nds, C | 0 | 0 9 00 0 3 18 2 3 00 5 6 98 2 6 00 1 4 66 3 3 3 38 1 4 18 4 2 08 4 4 25 2 3 80 4 4 24 5 5 5 5 5 3 3 5 2 3 1 2 08 4 7 56 6 7 7 7 7 7 7 7 7 7 7 7 7 7 7 7 7 7 7 7 | 1 5 10 29 20 21 25 16 23 1 10 28 19 29 31 15 | 0 0 0 2 16 1 10 13 13 | 0 | 0 0 0 0 0 0 0 0 0 0 0 0 0 0 0 0 0 0 0 | 33.1 | 2 1 3 3 3 3 3 3 3 3 3 3 3 3 3 3 3 3 3 3 | 1 2 31 16 33 55 11 8 22 50 20 20 43 38 19 | 2 0 2 3 1 3 6 13 0 7 12 9 4 0 | 2 0 1 0 2 0 4 3 0 9 | 0 6 4 20 14 1 2 10 8 27 21 32 0 15 26 24 | 0 9 16 36 43 13 22 22 43 28 28 33 70 72 31 47 | 0 1 1 4 2 | 0 40 0 11 0 20 0 20 0 30 0 12 0 22 1 1 20 0 22 2 11 1 20 2 2 1 2 3 3 0 2 |
| ison, r ggill, T naya, J oran, J ullenbach, M eer, B acock, B tricka, J tto, W imfrez, J driguez, D an, J nchez, A nchez, M nds, C hulfer, A k, E letzer, D | 0 | 0 9 00 0 3 18 2 3 00 5 6 98 2 6 00 1 4 66 3 3 3 38 1 4 18 4 2 08 4 4 25 2 3 80 4 4 24 5 5 5 5 5 3 3 5 2 3 1 2 08 4 7 56 6 7 7 7 7 7 7 7 7 7 7 7 7 7 7 7 7 7 7 7 | 1 5 10 29 20 21 21 25 16 23 1 10 28 19 29 31 15 7 | 10 10 10 11 10 13 13 1 0 9 | 0 0 0 0 0 0 0 0 0 0 0 0 0 0 0 0 0 0 0 | 0 0 0 0 0 0 0 0 0 0 0 0 0 0 0 0 0 0 0 | 33.1 | 2 1 1 3 3 3 3 3 3 3 3 3 4 3 3 4 3 3 3 4 1 5 5 16 6 17 1 2 1 2 1 2 1 2 1 2 1 2 1 2 1 2 1 2 | 1 2 2 3 1 1 6 3 3 1 1 6 8 2 2 5 0 2 0 2 0 4 3 3 1 1 9 8 4 2 5 3 3 6 3 3 6 | 2 0 2 3 1 3 6 13 0 7 12 9 4 0 10 | 2 0 1 0 2 0 4 3 0 9 3 3 3 4 2 1 6 | 0 6 4 20 14 1 10 8 27 21 32 0 15 26 13 18 18 16 | 0 9 16 36 43 13 22 22 22 43 28 92 4 33 70 72 31 43 | 0 1 4 2 2 2 2 1 6 | 0 40 0 11 0 20 0 20 0 30 0 12 0 22 1 1 20 0 22 2 11 1 20 2 2 1 2 3 3 0 2 |
| ason, r ggill, T naya, J oran, J oran, J ullenbach, M er, B acoock, B tricka, J nto, W mirez, J driguez, D an, J an, J nchez, A nochez, A nochez, M nds, C hulfer, A sk, E ewart, B ordman, D | 0 | 0 9 00 0 3 18 2 3 00 5 6 98 2 6 00 1 4 66 3 3 3 38 1 4 18 4 2 08 4 4 25 2 3 80 4 4 24 5 5 5 5 5 3 3 5 2 3 1 2 08 4 7 56 6 7 7 7 7 7 7 7 7 7 7 7 7 7 7 7 7 7 7 7 | 1 5 10 29 20 21 21 25 16 23 1 10 28 19 29 31 15 7 | 0 0 0 2 16 10 13 13 1 1 0 0 | 0 0 0 0 0 0 0 0 0 0 0 0 0 0 0 0 0 0 0 | 0 0 0 0 0 0 0 0 0 0 0 0 0 0 0 0 0 0 0 | 33.1 | 2 1 1 3 3 3 3 3 3 3 3 3 4 3 3 4 3 3 3 4 1 5 5 16 6 17 1 2 1 2 1 2 1 2 1 2 1 2 1 2 1 2 1 2 | 1 2 2 3 1 1 6 3 3 1 1 6 8 2 2 5 0 2 0 2 0 4 3 3 1 1 9 8 4 2 5 3 3 6 3 3 6 | 2 0 2 3 1 3 6 13 0 7 12 9 4 0 | 2 0 1 0 2 0 4 3 0 9 3 3 3 4 2 1 6 | 0 6 4 20 14 1 2 10 8 27 21 32 0 15 26 24 18 18 16 1 | 0 9 16 343 33 13 22 22 22 23 43 33 70 72 31 43 47 118 | 0 1 4 2 2 2 1 | 0 44 0 1: 0 2: 0 2: 0 2: 0 3: 0 1: 0 1: 0 2: 2 1: 1 2: 0 0: 1 2: 0 2: 0 3: 0 2: 0 3: 0 3: 0 1: 0 2: 0 3: 0 3: 0 3: 0 1: 0 2: 0 3: 0 3: 0 3: 0 1: 0 1: 0 2: 0 3: 0 3: 0 3: 0 3: 0 3: 0 3: 0 3: 0 3 |
| ason, k egill, T inaya, J oran, J ullenbach, M ber, B acock, B stricka, J nto, W amirez, J doriguez, D yan, J nichez, M nichez, C nichez, C nichez, C nichez, C | 0 | 0 9 00 0 3 18 2 3 00 5 6 98 2 6 00 1 4 66 3 3 3 38 1 4 18 4 2 08 4 4 25 2 3 80 4 4 24 5 5 5 5 5 3 3 5 2 3 1 2 08 4 7 56 6 7 7 7 7 7 7 7 7 7 7 7 7 7 7 7 7 7 7 7 | 1 5 29 20 20 2 2 20 21 25 16 23 1 10 28 19 29 29 21 25 16 23 1 10 31 31 11 10 28 11 10 10 10 10 10 10 10 10 10 10 10 10 | 0 0 0 16 1 10 13 13 1 0 9 0 0 | 0 0 0 0 0 0 0 0 0 0 0 0 0 0 0 0 0 0 0 | 0 0 0 0 0 0 0 0 0 0 0 0 0 0 0 0 0 0 0 | 33.1 | 2 1 3 3 3 3 1 1 6 1 1 1 1 1 1 1 1 1 1 1 1 | 1 2 2 3 1 1 6 3 3 1 1 6 8 2 2 5 0 2 0 2 0 4 3 3 1 1 9 8 4 2 5 3 3 6 3 3 6 | 2 0 2 3 1 3 6 13 0 7 12 9 4 0 10 | 2 0 1 0 2 0 4 3 0 9 3 3 3 4 2 1 6 | 0 6 4 20 14 1 2 10 8 27 21 32 0 15 26 24 18 18 16 1 | 0 9 36 43 3 13 22 222 43 28 292 43 33 702 31 43 43 47 1 58 15 | 0 1 4 2 2 2 2 1 6 | 0 44 0 1: 0 2: 0 2: 0 2: 0 3: 0 1: 0 1: 0 2: 2 1: 1 2: 0 0: 1 2: 0 2: 0 3: 0 2: 0 3: 0 3: 0 1: 0 2: 0 3: 0 3: 0 3: 0 1: 0 2: 0 3: 0 3: 0 3: 0 1: 0 1: 0 2: 0 3: 0 3: 0 3: 0 3: 0 3: 0 3: 0 3: 0 3 |
| ason, k egill, T inaya, J oran, J oran, J ullenbach, M oer, B acocck, B stricka, J nto, W amirez, J duriguez, D yan, J nchez, A nnchez, M ands, C hulfer, A sk, E neltzer, D ewart, B rotman, D nielbar, C lornburg, T | 0 | 0 9 00 0 3 188 2 3 3 188 2 3 3 188 2 6 98 8 2 6 90 0 1 4 4 666 3 3 3 3 3 8 8 1 4 4 18 4 2 0 8 2 3 8 0 5 2 3 2 3 2 3 2 3 2 3 2 3 2 3 2 3 2 3 2 | 1 5 10 29 20 2 2 20 21 25 16 23 1 10 28 31 19 29 31 15 7 7 39 31 13 14 | 0 0 0 16 10 13 13 13 0 0 0 0 0 | 0 0 0 0 0 0 0 0 0 0 0 0 0 0 0 0 0 0 0 | 0 0 0 0 0 0 0 0 0 0 0 0 0 0 0 0 0 0 0 | 33.1 | 2 1 3 3 3 3 3 1 1 6 1 1 1 1 3 3 1 1 1 6 1 1 1 1 | 1 44 31 16 55 55 22 20 20 20 20 433 36 42 55 50 99 | 2 0 2 3 1 3 6 13 0 7 12 9 4 0 10 | 2 0 1 0 2 0 4 3 0 9 3 3 3 4 2 | 0 6 4 20 14 1 10 8 27 21 32 0 15 26 13 18 18 16 | 0 9 36 43 3 13 22 222 43 28 292 43 33 702 31 43 43 47 1 58 15 | 0 1 4 2 2 2 2 1 6 0 2 | 0 4(0 11 0 12 0 12 0 12 0 12 0 12 0 12 0 12 |
| ason, k egill, T inaya, J oran, J ullenbach, M ber, B acock, B stricka, J nto, W amirez, J doriguez, D an, D an, C an, D an, C an, D an, C an, D an, C an, D an, C an, D an, C an, D an, C an, D an, C an, D an, C an, D an, C an, D an, C an, D an, C an, D an, D an, C an, D an, C an, D an, C an, D an, C an, D an, C an, D an, C | 0 | J 9,00 J 31822 3,00 J 31822 6,00 J 9,00 J 9,00 J 9,00 J 43,38 J 44 2,08 J 5,66 J 5,55 J 5,55 J 5,55 J 7,56 J 7,56 | 1 5 10 29 20 2 2 20 21 25 16 23 1 10 29 31 15 7 7 39 11 13 14 4 15 5 | 0 0 0 16 1 10 13 13 1 0 9 0 0 | 0 0 0 0 0 0 0 0 0 0 0 0 0 0 0 0 0 0 0 | 0 0 0 0 8 2 1 1 0 0 0 0 0 0 0 0 0 0 0 0 0 0 0 0 0 | 33.1 | 2 1 3 3 3 4 1 1 3 6 1 1 1 3 6 1 1 1 3 6 1 1 1 3 6 1 1 1 3 6 1 1 1 3 6 1 1 1 1 | 1 44 31 16 55 88 11 22 20 20 20 20 43 33 48 42 55 36 99 | 2 0 2 3 1 3 6 13 0 7 12 9 4 0 10 | 2 0 1 0 2 0 4 3 0 9 3 3 3 4 2 1 6 | 0 6 4 20 14 1 2 10 8 27 21 32 0 15 26 24 18 18 16 1 | 0 9 9 16 36 43 3 3 13 12 22 22 22 22 24 3 33 3 1 11 1 1 1 1 1 1 1 5 1 5 1 2 2 2 2 2 2 | 0 1 4 2 2 2 1 6 0 | 0 440 0 120 0 220 0 260 0 140 0 140 0 141 0 141 1 222 1 1 222 1 1 222 1 1 222 1 2 2 3 3 1 1 2 2 2 3 3 3 1 1 2 2 3 3 3 1 1 2 2 3 3 3 3 |
| ason, k egill, T inaya, J oran, J ullenbach, M per, B acocck, B stricka, J ntb, W amirez, J driguez, D ann, J anchez, A nichez, M inds, C hulfer, A sk, E nettzer, D ewart, B rotman, D nielbar, C ornburg, T orpe, L inder, J an, I | 0 | J 9,00 J 31822 3,00 J 31822 6,00 J 9,00 J 9,00 J 9,00 J 43,38 J 44 2,08 J 5,66 J 5,55 J 5,55 J 5,55 J 7,56 J 7,56 | 1 55 29 20 22 2 20 21 25 16 23 1 10 28 19 29 31 31 15 7 | 0 0 0 1 1 10 13 13 1 1 0 0 0 0 | 0 0 0 0 0 0 0 0 0 0 0 0 0 0 0 0 0 0 0 | 0 0 0 0 8 2 1 1 0 0 0 0 0 0 0 0 0 0 0 0 0 0 0 0 0 | 33.1 | 2 1 3 3 3 4 1 1 3 6 1 1 1 3 6 1 1 1 3 6 1 1 1 3 6 1 1 1 3 6 1 1 1 3 6 1 1 1 1 | 1 4 31 16 35 8 8 22 20 43 38 38 42 42 50 9 9 9 | 2 0 2 3 1 3 6 13 0 7 12 9 4 0 10 | 2 0 1 0 2 0 4 3 3 0 9 9 3 3 3 3 4 2 1 6 0 0 2 1 0 0 0 0 0 0 0 0 0 0 0 0 0 0 0 0 | 0 6 4 20 14 1 1 2 10 8 8 27 15 15 26 24 13 33 18 18 16 16 24 27 37 27 37 27 37 27 37 27 37 37 37 37 37 37 37 37 37 37 37 37 37 | 0 9 9 16 36 43 3 3 13 12 22 22 22 22 24 3 33 3 1 11 1 1 1 1 1 1 1 5 1 5 1 2 2 2 2 2 2 | 0 1 4 2 2 2 2 1 6 0 2 | 0 440 0 120 0 220 0 260 0 140 0 140 0 141 0 141 1 222 1 1 222 1 1 222 1 1 222 1 2 2 3 3 1 1 2 2 2 3 3 3 1 1 2 2 3 3 3 1 1 2 2 3 3 3 3 |
| ason, r ggill, T naya, J oran, J ullenbach, M ullenbach, M ullenbach, M ullenbach, M acock, B tricka, J tricka, J tricka, J tricka, J more, J driguez, D an, J an, | 0 | J 9,00 J 9,00 J 318 J 318 J 46,60 J 46,60 J 56,60 J 76,60 J 76,60 J 76,60 J 76,60 J 76,60 J 76,60 J 76,60 J 76,60 J 77,60 J 77 | 1 5 10 29 20 2 2 20 21 25 16 23 1 10 29 31 15 7 7 39 11 13 14 4 15 5 | 0 0 0 1 1 10 13 13 1 1 0 0 0 0 | 0 0 0 0 0 0 0 0 0 0 0 0 0 0 0 0 0 0 0 | 0 0 0 0 0 0 0 0 0 0 0 0 0 0 0 0 0 0 0 | 33.1 | 2 1 3 3 3 11 6 11 3 13 11 3 13 11 3 13 11 3 13 15 1 16 15 5 16 6 17 17 17 17 17 17 17 17 17 17 17 17 17 | 1 2 2 3 4 4 4 4 5 5 0 0 0 0 0 0 0 0 0 0 0 0 0 0 | 2 2 3 3 6 7 7 12 9 4 0 10 10 12 12 13 3 3 3 4 10 10 10 10 10 10 10 10 10 10 | 2 0 1 0 2 0 4 3 0 9 3 3 3 4 2 1 6 | 0 6 20 14 2 10 8 27 21 32 0 15 26 24 18 18 16 33 | 0 9 36 43 3 13 22 222 43 28 292 43 33 702 31 43 43 47 1 58 15 | 0 1 1 2 2 2 2 1 6 0 0 0 0 0 0 | 0 40 0 19 0 28 0 26 0 26 0 38 0 12 0 18 0 29 1 1 20 0 29 0 20 1 20 0 20 0 20 0 20 0 20 0 20 0 20 |



DOUBLE-A WICHITA

WICHITA WIND SURGE

Texas League (3rd year) 2022 Record: 78-59 (1st in North) 275 S. McLean Blvd. Wichita, KS 67213 (316) 221-8000

| President | TM | Jay Miller |
|-----------------------|-------------------------|----------------------|
| | | |
| Director of Corporate | Partnerships and Public | Relations Tim Grubbs |
| Stadium | | Riverfront Stadium |
| Capacity | | 10,005 |

| Manager | Ramon Borrego |
|----------------------------------|---------------------------|
| Hitting Coach | |
| Pitching Coaches | DJ Engle, Dan Urbina |
| Bench Coach | Takashi Miyoshi |
| Athletic Trainers | Tyler Blair, Katie Ĺortie |
| Strength and Conditioning Coach | Jacob Needham |
| Coordinator, Baseball Technology | Chase Carder |



RAMON BORREGO MANAGER

Born June 7, 1978 in Maracay, VZ... resides in Mariara, Carabobo, VZ...begins his 13th season as a manager in the Twins organization and fifth year at the Double-A level...has guided his last five clubs to the postseason (Wichita 2021-22, Pensacola 2019, Fort Myers 2018 and GCL Twins 2017)...named Double-A Central Manager of the Year in 2021: led

Wichita to a division-best 69-51 record in the club's inaugural season...led Pensacola to a 76-63 mark and playoff berth in 2019...his 2018 High-A Fort Myers team went 40-28 in the second half to clinch a playoff spot, then finished 5-1 in the postseason en route to the championship...managed the GCL Twins from 2011-17 (coached in 2010)...was the field manager of the Twins Dominican Republic Baseball Academy in 2009; led the DSL team to the championship series...coach of the Twins Venezuelan Academy from 2004-08...played in the Twins organization from 1996-2002...signed by Minnesota as an undrafted free agent October 9, 1995...served as bench coach for Team Venezuela at the WBSC Baseball Americas Olympic Qualifier in 2021 and third base coach for Venezuela in the 2023 World Baseball Classic...managed the Caribes de Anzoategui in 2019 (VEWL).

| | | RECORD AS | MANA | GER | | |
|-------|---------------|---------------|------|-----|------|-----------------|
| Year | Club | League | W | L | Pct. | Finish |
| 2009 | DSL Twins | DR Academy | 46 | 23 | .667 | 3rd in division |
| 2011 | GCL Twins | Gulf Coast | 31 | 29 | .517 | 2nd in division |
| 2012 | GCL Twins | Gulf Coast | 33 | 27 | .550 | 2nd in division |
| 2013 | GCL Twins | Gulf Coast | 28 | 32 | .467 | 3rd in division |
| 2014 | GCL Twins | Gulf Coast | 23 | 37 | .383 | 4th in division |
| 2015 | GCL Twins | Gulf Coast | 27 | 32 | .458 | 3rd in division |
| 2016 | GCL Twins | Gulf Coast | 32 | 28 | .533 | 2nd in division |
| 2017 | GCL Twins | Gulf Coast | 35 | 23 | .603 | 1st in division |
| 2018 | Fort Myers | Florida State | 68 | 69 | .496 | 4th in division |
| 2019 | Pensacola | Southern | 76 | 63 | .547 | 2nd in division |
| 2021 | Wichita | Double-A | 69 | 51 | .535 | 1st in division |
| 2022 | Wichita | Texas | 78 | 59 | .569 | 1st in division |
| Minor | League Totals | | 546 | 473 | .536 | |

POSTSEASON PLAY

| Year | Club | League | W | L | Pct. | Finish |
|--------|-------------|---------------|---|----|------|----------------------------|
| 2017 | GCL Twins | Gulf Coast | 0 | 1 | .000 | Lost in Semis to Nationals |
| 2018 | Fort Myers | Florida State | 5 | 1 | .833 | Won Championship |
| 2019 | Pensacola | Southern | 2 | 3 | .400 | Lost in Semis to Biloxi |
| 2021 | Wichita | Double-A | 0 | 3 | .000 | Lost Championship to NWA |
| 2022 | Wichita | Texas | 2 | 2 | .500 | Lost Championship to FRI |
| Postse | ason Totals | | 9 | 1N | 474 | |



DJ ENGLE PITCHING COACH

Born February 20, 1993,...native of Milwaukee. Wisconsin...enters his third season with the Twins organization and first at the Double-A level...previously served as pitching coach for the DSL Twins for the last two seasons...prior to joining the Twins, was a graduate assistant baseball coach at McPherson College in Kansas from 2018-21...was an assistant coach for the Northwoods League's Bismarck

Larks (2018-19) and as a volunteer assistant coach at Lakeland University in Wisconsin (2017-18)...earned his bachelor's degree in criminal justice and corrections from Chicago State University and his master's of liberal studies in health and human performance from Fort Hays State University.

TAKASHI MIYOSHI



DAN URBINA PITCHING COACH

Born November 13, 1974 in Caracas, VZ... wife, Alexay...five children (Dan Jr., Daneirys, Darién, Derek and Danna)...enters his fifth season in the Twins organization and second straight in Double-A, after serving as pitching coach for the club's FCL affiliate in 2021 and DSL affiliate in 2019...was slated to be part of the GCL Twins coaching staff in

2020 prior to the cancellation of the minor league season...was a pitching coach in the Pittsburgh organization for 18 seasons, first with the VSL Pirates (2001-11) and then with the DSL Pirates (2012-18)...also pitched three minor league seasons (1995-97) in the Los Angeles Dodgers organization.



BENCH COACH

Born June 8, 1978 in Sagamihara, Kanagawa Prefecture, Japan...enters his sixth year in the Twins organization, his first as bench coach with Wichita after serving in the same capacity for Low-A Fort Myers in 2022... managed the FCL Twins in 2021, leading the team to a 21-38 record...was slated to be the manager of the GCL Twins prior to the cancellation of the 2020 minor league

season...coached at rookie advance-level Elizabethton from 2018-19...spent eight seasons coaching in independent leagues, the last three (2015-17) as manager of the Pacific Association's Sonoma Stompers...became the first Japanese-born manager in U.S. professional baseball without previous MLB or NPB experience...two-time Pacific Association Manager of the Year (2016-17)...guided the 2016 Stompers to a league championship and the 2017 club to a Pacific Association all-time best 52-26 record...played four seasons of independent baseball.



SHAWN SCHLECHTER HITTING COACH

Is from Burnsville, MN, and grew up a Twins fan...enters his fourth year in the organization. first at the Double-A level after serving as hitting coach for High-A Cedar Rapids in 2022...prior to that, was hitting coach for the FCL Twins in 2021 and slated to be in the same role in 2020...spent eight years at North Iowa Community College, first as a player and then

as a coach...during his tenure working with NIACC hitters (2013-19), four of his players were picked in the First-Year Player Draft...during the 2020 baseball pause, joined members of the Twins' player development staff and Play Ball! Minnesota in a series of online Virtual Academy webinars, aimed at helping young athletes with proper fundamentals and form...the webinars were targeted to different age groups and covered a wide range of topics.

| | | 20 | 22 | WI | CHI. | TA F | FIN | AL S | TA | ΓIS | TIC | S | | | | | |
|--|--|---|--|---|---|--|--|--|---|---|---|--|---|--|--|---|--|
| PLAYER | AVG | G | AB | R | Н | 2B | 3B | HR RB | I SF | SH | НВР | ВВ | SO | SB | CS | Ε | OBP |
| Bechtold, A | .238 | 87 | 320 | 43 | 76 | 13 | 0 | 14 4 | | 0 | 0 | 45 | 93 | 2 | 1 | 9 | .331 |
| Cabrera, L | .223 | 83 | 256 | 35 | 57 | 11 | 1 | 7 2 | | 0 | 4 | 28 | 89 | <u>2</u> | 3 | 0 | .309 |
| Camargo, J | .239 | 46 | 176 | 24 | 42 | 5 | | 12 3 | | 0 | 2 | 16 | 66 | ΔΔ | 2 | <u>v</u> | .306 |
| Encarnacion-Strand, C | .333 | 13 | 54 | 11 | 18 | 2 | <u>V</u> | 5 1 | | 0 | | 10. | 14 | 7 | <u>4</u> | ט | .400 |
| Gray, S | .091 | <u>13</u> | 22 | | | | 1 | 1 | | 0 | <u>4</u> | 4 4 | 10 | 1 | <u>†</u> | <u>4</u> | .231 |
| | | | 144 | 2 | 2 40 | V | | | | 0 | 0 | | | 10 | | ਜੂ | |
| Helman, M | 278 | 39 | | 34 | | 0 | 2 | 620 | | | | 21. | 32 | | | …ວຼ… | .367 |
| Holland, W | 235 | 31 | 98 | 21 | 23 | <u>†</u> | 2 | 314 | | 0 | 2 | 17 | 39 | 11 | 2 | <u>ų</u> | .359 |
| sola, A | .286 | 58 | 210 | 33 | 60 | 9 | 0 | 10 4 | | 0 | ·····Ť·· | 32. | 45 | 0 | <u>†</u> | <u>5</u> | .377 |
| Julien, E | .300 | 113 | 400 | 77. | 120 | 19 | 3 | 17 6 | | 0 | <u>6</u> | 98 | 125 | 19 | <u>/</u> | 9 | .441 |
| Keirsey Jr. , D | 271 | 121 | 425 | 61 | 115 | 26 | 3 | 7 48 | | 0 | | 32 | 108 | 42 | | <u>ļ</u> | .329 |
| Knight, N | .275 | 13 | 51 | 8 | 14 | 3 | 1 | 1 | | 0 | 0 | 5 | 20 | 0 | 0 | 0 | 339 |
| Larnach, T | .125 | 2 | 8 | 1 | 1. | 0 | 0 | | 3 0 | 0 | 0 | 1 | 3 | 0 | 0 | 0 | .222 |
| Lee, B | .375 | 2 | 8 | 1 | 3 | 0 | 0 | 0 (| 0 0 | 0 | 0 | 0 | 2 | 0 | 0 | 0 | .375 |
| Martin, A | .241 | 90 | 336 | 59 | 81 | 13 | 3 | 2 3 | 2 2 | 0 | 21 | 47 | 54 | 34 | 5 | 19 | .367 |
| Merrell, K | .265 | 32 | 102 | 16 | 27 | 3 | 0 | 4 1 | 2 2 | 2 | 1 | 11 | 17 | 2 | 2 | 2 | .336 |
| Vlorales, R | .333 | 5 | 21 | 5 | 7 | 1 | 0 | 0 ; | 3 0 | 0 | 0 | 3 | 2 | 1 | 0 | 1 | .417 |
| Ortega, D | .238 | 43 | 168 | 17 | 40 | 8 | 1 | 2 2 | | 0 | 2 | 15 | 51 | Δ | 0 | Δ | .308 |
| Ozoria, D | .226 | 22 | 62 | 7 | 14 | 1 | 0 | | 6 0 | 3 | 0 | 3 | 20 | 3 | 9 | 7 | .262 |
| Prato, A | .294 | 87 | 296 | 51 | 87 | 22 | 3 | 3 3 | | J. | V | 45 | 71 | 10 | | 6 | .403 |
| | .179 | <u>07</u> | 230. | 13 | 15 | 4 | <u>ə</u> | 5 1 | | 1 | 11 | 10 | 31 | ŧń | <u>4</u> | ų | .283 |
| Sabato, A | | | 100 | | | 4 | | | | | | | 31 | 4 0 | U | <u>V</u> | |
| Schmidt, K | 180 | 27 | | 8 | 18 | | 0 | 1 1 | | 0 | 3 | 6 | | <u>ŏ</u> | Ų | <u>†</u> | .248 |
| Severino, Y | 273 | 37 | 143 | 19 | 39 | 8 | 0 | 8 2 | 22 | 0 | <u>ļ</u> | . 14 | 48 | <u>0</u> | ····Ť | 4 | 338 |
| Steer, S | .307 | 35 | 137 | 27 | 42 | 13 | 1 | 8 3 | | 0 | 4 | 14 | 23 | 1 | 3 | 4 | .385 |
| Sturgeon, C | .249 | 67 | 261 | 37 | 65 | 9 | 0 | 840 | | 0 | 3 | 26 | 45 | 4 | 2 | 1 | .322 |
| 「atum, D | .222 | 2 | 9 | 2 | 2 | 1 | 0 | 0 : | 2 0 | 0 | 0 | 0 | 3 | 0 | 0 | 0 | .222 |
| Taylor, K | .037 | 9 | 27 | 3 | 1 | 0 | 0 | 0 (| 0 0 | 0 | 0 | 5 | 14 | 0 | 0 | 0 | .188 |
| Wallner, M | .299 | 78 | 268 | 61 | 80 | 15 | 1 | 21 6 | 4 5 | 0 | 7 | 62 | 107 | 8 | 5 | 5 | .436 |
| Williams, C | .277 | 75 | 271 | 41 | 75 | 16 | 1 | 18 5 | 3 | 0 | 1 | 42 | 90 | 2 | 2 | 6 | .372 |
| Yake, E | .244 | 28 | 86 | 12 | 21 | 7 | 0 | 0 | | 0 | 1 | 7 | 9 | 4 | 2 | 0 | .309 |
| TEAM TOTAL | .261 | 137 | 4543 | 729 | 1185 | 216 | 23 | 164 682 | | 6 | 82 | 613 | 1265 | 170 | | 105 | .356 |
| DITALLER | | | | | 000116 | | | | | | | | | | | BI/ | |
| PITCHER Acosta, M | W L | | | GS 0 | CG SHO | | 22.0 | | R 15 | ER 14 | HR | HB | BB | SO | | BK 0 | .298 |
| Acusta, W Angulo, A | 2 2 | | | 0 | 0 0 | | 15.1 | | 14 | 13 | 2 3 | 1 | 15 | 24 | | 0 | .323 |
| | 6 3 | 3.79 | | | | | | | | | <u>Ş</u> | U. | | 47 | | | .229 |
| Bentley, D | | | ၁၁ | 0 | | | 38.0 | 32 | 19 | 16 | <u>4</u> | <u>۲</u> | 26 | | . 0 | 0 | |
| Boyle, M | | 16.20 | | 0 | 0 0 | | 5.0 | 10 | 9 | 9 | <u>\$</u> | 0 | 3 | 2 | | 0 | .400 |
| Brink, J | 1 0 | | | 0 | 0 0 | | 3.1 | 4 | <u>. l</u> | <u>.</u> ļ. | <u>0</u> | 0 | 3 | 3 | 2 | 0 | .308 |
| Cabezas, A | 2 0 | | | 0 | 00 | | 31.2 | 22 | 13 | 11 | 2 | 3 | 12 | 27 | 0 | <u>†</u> | .200 |
| Canterino, M | 0 1 | | | 10 | 0 0 | | 34.1 | 17 | 8 | 7 | 1 | 0 | 22 | 50 | | 0 | .142 |
| Coulombe, D | 0 0 | | | 1 | 0 0 | | 1.0 | 0 | 0 | 0 | 0 | 0 | 1 | 0 | | . 0 | .000 |
| Cruz, S | 1 4 | | 46 | 0 | 0 0 |) 4 | 56.0 | 54 | 35 | 32 | 4 | 3 | 35 | 72 | 8 | 1 | .252 |
| Enlow, B | 1 3 | 4.40 | 24 | 10 | 0 0 |) 3 | 57.1 | 60 | 33 | 28 | 4 | 1 | 30 | 64 | 4 | 3 | .270 |
| Featherstone, Z | 1 0 | | 7 | 0 | 0 0 | | 6.1 | | | | 2 | | | | | 0 | .485 |
| Funderburk, K | 10 5 | 2.94 | | | | | n ı | 16 | I h | 15 | / | U | 9 | | 4 | | |
| German, O | | | . 32 | 17 | | | 107.0 | 16 | 16 | 15 35 | | 0 | 9 44 | 6 | 4 | 3 | 244 |
| auriilaii, U | 3 3 | | | 17 | 0 0 | 0 (| 107.0 | 98 | 39 | 35 | 2 8 5 | 7 | 44 | 6 103 | 2 | 3 | .244 |
| Sincon Long C | 3 3 | 3.33 | 37 | 17 | 0 0 0 0 |) 0) 2 | 107.0 | 98 46 | 39 19 | 35 17 | 8 5 | 7 5 | 44 17 | 6 103 49 | 2 | 3 0 | .258 |
| | 3 3 | 3.33 7.17 | 37 8 | 1 | 0 0 0 0 0 0 |) 0) 2) 0 | 107.0 46.0 37.2 | 98 46 46 | 39 19 30 | 35 17 30 | | 7 | 44 17 6 | 6 103 49 35 | 2 4 4 | 3 0 1 | .258 |
| Gore, J | 3 4 2 1 | 3.33 7.17 4.50 | 37 8 27 | 1 7 0 | 0 0 0 0 0 0 |) 0) 2) 0) 2 | 107.0 46.0 37.2 30.0 | 98 46 46 26 | 39 19 30 17 | 35 17 30 15 | 8 5 5 2 | 7 5 3 2 | 44 17 6 25 | 6 103 49 35 31 | 2 4 4 3 | 3 0 1 0 | .258 .293 .226 |
| Gore, J Gossett, D | 3 4 2 1 3 1 | 3.33 7.17 4.50 2.26 | 37 8 27 14 | 1 7 0 11 | 0 0 0 0 0 0 0 0 1 1 |) 0) 2) 0) 2 L 0 | 107.0 46.0 37.2 30.0 67.2 | 98 46 46 26 44 | 39 19 30 17 22 | 35 17 30 15 17 | 8 5 5 2 4 | 7 5 3 2 2 | 44 17 6 25 | 6 103 49 35 31 71 | 2 4 4 3 | 3 0 1 0 3 | .258 .293 .226 .181 |
| Gore, J Gossett, D Gross, B | 3 4 2 1 3 1 3 1 | 3.33 7.17 4.50 2.26 4.03 | 37 8 27 14 10 | 1 7 0 11 3 | 0 0 0 0 0 0 0 0 1 1 0 0 | 0 0 0 2 0 0 0 2 1 0 | 107.0 46.0 37.2 30.0 67.2 22.1 | 98 46 46 26 44 22 | 39 19 30 17 22 17 | 35 17 30 15 17 10 | 8 5 5 2 4 2 | 7 5 3 2 2 | 44 17 6 25 29 | 6 103 49 35 31 71 23 | 2 4 4 3 6 | 3 0 1 0 3 | .258 .293 .226 .181 .262 |
| Gore, J Gossett, D Gross, B Headrick, B | 3 4 2 1 3 1 3 1 2 3 | 3.33 7.17 4.50 2.26 4.03 4.81 | 37 8 27 14 10 | 1 7 0 11 3 8 | 0 0 0 0 0 0 0 0 1 1 0 0 |) 0) 2) 0) 2 L 0) 0 | 107.0 46.0 37.2 30.0 67.2 22.1 43.0 | 98 46 46 26 44 22 47 | 39 19 30 17 22 17 24 | 35 17 30 15 17 10 23 | 8 5 2 4 2 | 7 5 3 2 2 2 3 | 44 17 6 25 29 15 | 6 103 49 35 31 71 23 59 | 2 4 4 3 6 1 | 3 0 1 0 3 1 | .258 .293 .226 .181 .262 .273 |
| Gore, J Gossett, D Gross, B Headrick, B Horstman, R | 3 4 2 1 3 1 3 1 2 3 | 3.33 7.17 4.50 2.26 4.03 4.81 0 6.75 | 37 8 27 14 10 10 | 1 7 0 11 3 8 | 0 0 0 0 0 0 0 0 1 1 0 0 0 0 |) 0) 2) 0) 2 L 0) 0) 0 | 107.0 46.0 37.2 30.0 67.2 22.1 43.0 2.2 | 98 46 46 26 44 22 47 | 39 19 30 17 22 17 24 2 | 35 17 30 15 17 10 23 2 | 8 5 2 4 2 11 0 | 7 5 3 2 2 3 0 | 44 17 6 25 29 15 12 | 6 103 49 35 31 71 23 59 | 2 4 3 6 1 0 | 3 0 1 0 3 1 1 | .258 .293 .226 .181 .262 .273 .300 |
| Gore, J Gossett, D Gross, B Headrick, B Horstman, R | 3 4 2 1 3 1 3 1 2 3 0 0 | 3.33 7.17 4.50 2.26 4.03 4.81 6.75 7.82 | 37 8 27 14 10 10 3 23 | 1 7 0 11 3 8 | 0 0 0 0 0 0 0 0 1 1 0 0 | 0 0 0 2 0 0 0 2 1 0 0 0 0 0 0 0 | 107.0 46.0 37.2 30.0 67.2 22.1 43.0 2.2 25.1 | 98 46 46 26 44 22 47 3 | 39 19 30 17 22 17 24 | 35 17 30 15 17 10 23 | 8 5 2 4 2 | 7 5 3 2 2 2 3 | 44 17 6 25 29 15 12 5 | 6 103 49 35 31 71 23 59 | 2 4 3 6 1 0 | 3 0 1 0 3 1 1 0 | .258 .293 .226 .181 .262 .273 |
| Gore, J Gossett, D Gross, B Headrick, B Horstman, R Klimek, S | 3 4 2 1 3 1 3 1 2 3 0 0 1 1 5 0 | 3.33 7.17 4.50 2.26 4.03 3.4.81 0.6.75 7.82 0.1.06 | 37 8 27 14 10 10 3 23 | 1 7 0 11 3 8 | 0 0 0 0 0 0 0 0 1 1 0 0 0 0 | 0 0 0 2 0 0 0 2 1 0 0 0 0 0 0 0 0 1 | 107.0 46.0 37.2 30.0 67.2 22.1 43.0 2.2 25.1 59.2 | 98 46 46 26 44 22 47 3 34 | 39 19 30 17 22 17 24 2 24 7 | 35 17 30 15 17 10 23 2 22 7 | 8 5 2 4 2 11 0 | 7 5 3 2 2 3 0 | 44 17 6 25 29 15 12 5 18 | 6 103 49 35 31 71 23 59 | 2 4 4 3 6 1 0 1 5 | 3 0 1 0 3 1 1 0 0 | .258 .293 .226 .181 .262 .273 .300 |
| Gore, J Gossett, D Gross, B Headrick, B Horstman, R Klimek, S Laweryson, C | 3 4 2 1 3 1 3 1 2 3 0 0 1 1 5 0 | 3.33 7.17 4.50 2.26 4.03 3.4.81 0.6.75 7.82 0.1.06 | 37 8 27 14 10 10 3 23 | 1 7 0 11 3 8 0 0 | 0 0 0 0 0 0 0 0 0 0 0 0 0 0 0 0 0 0 0 | 0 0 0 2 0 0 0 2 1 0 0 0 0 0 0 0 0 1 | 107.0 46.0 37.2 30.0 67.2 22.1 43.0 2.2 25.1 59.2 | 98 46 46 26 44 22 47 3 34 | 39 19 30 17 22 17 24 2 24 | 35 17 30 15 17 10 23 2 22 7 | 8 5 2 4 2 11 0 | 7 5 3 2 2 3 0 | 44 17 6 25 29 15 12 5 18 | 6 103 49 35 31 71 23 59 1 18 69 | 2 4 4 3 6 1 0 1 5 | 3 0 1 0 3 1 1 0 0 0 | .258 .293 .226 .181 .262 .273 .300 .324 |
| Gore, J Gossett, D Gross, B Headrick, B Horstman, R Klimek, S .aweryson, C .aweryson, C | 3 4 2 1 3 1 3 1 2 3 0 0 1 1 5 0 | 3.33 7.17 4.50 2.26 4.03 3.4.81 0.6.75 7.82 0.1.06 | 37 8 27 14 10 10 3 23 | 1 7 0 11 3 8 0 0 8 | 0 0 0 0 0 0 0 0 0 0 0 0 0 0 0 0 0 0 0 | 0 0 0 0 0 0 0 0 0 0 0 0 0 0 0 0 0 0 0 | 107.0 46.0 37.2 30.0 67.2 22.1 43.0 2.2 25.1 59.2 6.1 | 98 46 46 26 44 22 47 3 34 41 | 39 19 30 17 22 17 24 2 24 7 | 35 17 30 15 17 10 23 2 22 7 | 8 5 2 4 2 11 0 3 2 | 7 5 3 2 2 3 0 0 4 1 | 44 17 6 25 29 15 12 5 18 15 8 | 69 103 49 35 31 71 23 59 1 18 69 | 2 4 3 6 1 0 1 5 2 | 1 0 3 1 1 0 0 | .258 .293 .226 .181 .262 .273 .300 .324 .197 .487 |
| Gore, J Jossett, D Gross, B Headrick, B Horstman, R Klimek, S aweryson, C aweon, B egumina, C | 3 4 2 1 3 1 3 1 2 3 0 0 1 1 5 0 0 2 2 5 | 3.33 7.17 4.50 2.26 4.03 4.81 0.6.75 7.82 1.06 1.847 0.4.93 | 37 8 27 14 10 10 3 23 19 4 30 | 1 7 0 11 3 8 0 0 8 3 13 | 0 0 0 0 0 0 0 0 0 0 0 0 0 0 0 0 0 0 0 |) 0) 2) 0) 2 0) 0) 0) 0) 0) 1) 0) 0 | 107.0 46.0 37.2 30.0 67.2 22.1 43.0 2.2 25.1 59.2 6.1 73.0 | 98 46 46 26 44 22 47 3 34 41 19 | 39 19 30 17 22 17 24 2 24 7 15 43 | 35 17 30 15 17 10 23 2 22 7 13 40 | 8 5 2 4 2 11 0 3 2 2 | 7 5 3 2 2 3 0 0 4 1 0 4 | 44 17 6 25 29 15 12 5 18 15 8 32 | 6 103 49 35 31 71 23 59 1 18 69 3 | 2 4 4 3 6 1 0 1 5 2 2 | 1 0 3 1 1 0 0 0 | .258 .293 .226 .181 .262 .273 .300 .324 .197 .487 .265 |
| Gore, J Gossett, D Gross, B Headrick, B Horstman, R Klimek, S .aweryson, C .aweryson, B .egumina, C McMahon, H | 3 4 2 1 3 1 3 1 2 3 0 0 1 1 5 0 0 2 2 5 0 2 | 3.33 7.17 4.50 2.26 4.03 4.81 6.75 7.82 1.06 1.06 1.847 4.93 24.55 | 37 8 27 14 10 10 3 23 19 4 30 4 | 1 7 0 11 3 8 0 0 8 3 13 | 0 C C C C C C C C C C C C C C C C C C C |) 0) 2) 0) 2 0) 0) 0) 0) 0) 0) 3 | 107.0 46.0 37.2 30.0 67.2 22.1 43.0 2.2 25.1 59.2 6.1 73.0 3.2 | 98 46 46 26 44 22 47 3 34 41 19 | 39 19 30 17 22 17 24 2 24 7 15 43 | 35 17 30 15 17 10 23 2 22 7 13 40 10 | 8 5 2 4 2 11 0 3 2 2 11 | 7 5 3 2 2 3 0 0 4 1 0 4 | 44 17 6 25 29 15 12 5 18 15 8 32 4 | 6 103 49 35 31 71 23 59 1 18 69 3 76 | 2 4 4 3 6 1 0 1 5 2 2 | 1 0 3 1 1 0 0 0 1 | 258 .293 .226 .181 .262 .273 .300 .324 .197 .487 .265 .450 |
| Gore, J. Jossett, D. Jossett, D. Jossett, D. Jossett, B. Jorstman, R. Jorstman, R. Jorstman, R. Jorstman, R. Jorstman, R. Jorstman, R. Jorstman, C. Jorstman, C. Jorstman, C. Jorstman, C. Jorstman, C. Jorstman, C. Jorstman, C. Jorstman, J. | 3 4 2 1 3 1 3 1 2 3 0 0 1 1 5 0 0 2 2 5 0 2 | 3.33 7.17 4.50 2.26 4.03 4.81 6.75 7.82 1.06 1.06 1.8.47 3.4.93 2.24.55 | 37 8 27 14 10 10 3 23 19 4 30 4 | 1 7 0 11 3 8 0 0 0 8 3 13 | 0 0 0 0 0 0 0 0 0 0 0 0 0 0 0 0 0 0 0 |) 0) 2) 0) 2 0) 0) 0) 0) 0) 0) 3 | 107.0 46.0 37.2 30.0 67.2 22.1 43.0 2.2 25.1 59.2 6.1 73.0 3.2 1.0 | 98 46 46 26 44 22 47 3 3 41 19 78 9 | 39 19 30 17 22 17 24 2 24 7 15 43 11 | 35 17 30 15 17 10 23 2 2 22 7 13 40 10 | 8 5 2 4 2 11 0 3 2 2 11 2 | 7 5 3 2 2 3 0 0 4 1 0 4 0 0 | 44 17 6 25 29 15 12 5 18 15 8 32 4 | 69 103 49 35 31 71 23 59 1 18 69 76 4 | 2 4 4 3 6 1 0 1 5 2 2 1 1 | 1 0 3 1 1 0 0 0 0 0 | 258 .293 .226 .181 .262 .273 .300 .324 .197 .487 .265 .450 .000 |
| Gore, J Jossett, D Gorstt, D Gross, B Jeadrick, B Jorstman, R Jorstman, R Jorstman, R Jorstman, C Jors | 3 4 2 1 3 1 3 1 2 3 0 0 1 1 5 0 0 2 2 5 0 2 | 3.33 7.17 4.50 2.26 4.03 4.81 6.75 7.82 1.06 1.06 1.8.47 3.4.93 2.24.55 | 37 8 27 14 10 10 3 23 19 4 30 4 | 1 7 0 11 3 8 0 0 8 3 13 0 | 0 C C C C C C C C C C C C C C C C C C C | 0 0 0 0 0 0 0 0 0 0 0 0 0 0 0 0 0 0 0 | 107.0 46.0 37.2 30.0 67.2 22.1 43.0 2.2 25.1 59.2 6.1 73.0 3.2 1.0 | 98 46 46 26 44 22 47 3 3 41 19 78 9 | 39 19 30 17 22 17 24 2 24 7 15 43 11 0 | 35 17 30 15 17 10 23 2 22 22 7 13 40 10 0 | 8 5 2 4 2 11 0 3 2 2 11 2 0 | 7 5 3 2 2 3 0 0 4 1 0 4 0 0 | 44 17 6 25 29 15 12 5 18 15 8 32 4 | 69 103 49 35 31 71 23 59 1 18 69 76 4 2 | 2 4 4 3 6 1 0 1 5 2 2 1 1 0 | 1 0 3 1 1 0 0 0 1 | 258 293 226 181 262 273 300 324 197 487 265 450 000 282 |
| Gore, J Jossett, D Gorstt, D Gross, B Jeadrick, B Jorstman, R Klimek, S Laweryson, C Laweryson, C Lawson, B Legumina, C McMahon, H Palm, T Peguero, F Phillips, A | 3 4 2 1 3 1 3 1 2 3 0 0 0 1 1 1 5 0 2 2 5 0 2 0 0 0 3 0 0 | 3.33 7.17 4.50 2.26 4.03 4.81 6.75 7.82 1.06 1.847 4.93 24.55 0.00 0.530 | 37 8 27 14 10 10 3 23 19 4 30 4 11 17 | 1 7 0 11 3 8 0 0 0 8 3 13 0 0 | 0 0 0 0 0 0 0 0 0 0 0 0 0 0 0 0 0 0 0 | 0 0 0 0 0 0 0 0 0 0 0 0 0 0 0 0 0 0 0 | 107.0 46.0 37.2 30.0 67.2 22.1 43.0 2.2 25.1 59.2 6.1 73.0 3.2 1.0 | 98 46 46 26 44 22 47 3 34 41 19 78 9 | 39 19 30 17 22 17 24 2 24 7 15 43 11 0 | 35 17 30 15 17 10 23 2 22 7 13 40 10 0 | 8 5 5 2 4 2 11 0 3 2 2 11 2 0 0 3 | 7 5 3 2 2 3 0 0 4 1 0 4 0 0 | 44 17 6 25 29 15 12 5 18 15 8 32 4 0 | 6 103 49 35 31 71 23 59 1 18 69 3 76 4 2 | 2 4 4 3 6 1 0 1 5 2 2 1 1 0 | 1 0 3 1 1 0 0 0 1 0 0 0 0 4 1 | 258 293 226 181 262 273 300 324 197 487 265 450 000 282 205 |
| Gore, J. Jossett, D. Jossett, D. Jossett, D. Jorstman, R. Jorstman, R. Jorstman, R. Jorstman, R. Jorstman, R. Jorstman, R. Jorstman, C. | 3 4 2 1 3 1 3 1 2 3 0 0 0 1 1 5 0 2 2 5 0 0 2 2 5 0 2 0 3 0 2 2 5 0 2 0 2 2 5 0 2 0 2 2 5 0 2 0 2 0 2 0 2 0 2 0 2 0 2 0 2 0 2 0 2 | 3.333 7.17 4.50 2.26 4.03 4.81 6.75 7.82 1.06 2.18.47 4.93 2.24.55 0.00 5.30 2.42 5.82 | 37 8 27 14 10 10 3 23 19 4 30 4 17 18 | 1 7 0 11 3 8 0 0 8 3 13 0 | 0 0 0 0 0 0 0 0 0 0 0 0 0 0 0 0 0 0 0 | 0 0 0 0 0 0 0 0 0 0 0 0 0 0 0 0 0 0 0 | 107.0 46.0 37.2 30.0 67.2 22.1 43.0 25.1 59.2 6.1 73.0 3.2 1.0 18.2 22.1 17.0 | 98 46 46 46 44 22 47 3 34 41 19 78 9 0 20 20 | 39 19 30 17 22 17 24 2 24 7 15 43 11 0 11 8 | 35 17 30 15 17 10 23 22 7 13 40 10 0 11 | 8 5 5 2 4 2 11 0 3 2 2 11 2 0 0 3 3 | 7 5 3 2 2 2 3 0 0 0 4 1 0 0 0 0 0 | 44 17 6 25 29 15 12 5 18 15 32 4 0 3 11 | 69 103 49 49 35 35 59 18 69 44 22 35 35 14 | 2 4 4 3 6 1 0 1 5 2 2 2 1 1 0 0 3 1 0 3 1 0 3 1 0 3 1 0 0 0 0 0 | 1 0 3 1 1 0 0 0 0 0 0 0 4 1 | 258 293 226 181 262 273 300 324 197 487 265 450 000 282 205 319 |
| Gore, J Jossett, D Gorstt, D Gross, B Jeadrick, B Jorstman, R Jorstman, R Jorstman, R Jorstman, R Jorstman, R Jorstman, C Jors | 3 4 2 1 3 1 3 1 2 3 0 0 0 1 1 5 0 2 2 5 0 2 0 2 2 5 0 2 0 2 2 5 0 2 0 2 3 6 0 2 2 7 3 7 6 7 7 8 7 9 8 9 8 9 8 9 8 9 8 9 8 9 8 9 8 9 8 9 8 | 3.33 7.17 4.50 2.26 4.03 4.81 6.75 7.82 1.06 2.18.47 4.93 2.44.93 2.42 0.00 0.5.30 0.5.82 5.76 | 37 8 27 14 10 10 3 23 19 4 30 4 17 18 6 | 1 77 0 0 11 3 8 8 8 8 8 8 8 8 8 0 0 0 0 0 0 0 0 0 0 | 0 0 0 0 0 0 0 0 0 0 0 0 0 0 0 0 0 0 0 | 0 0 0 0 0 0 0 0 0 0 0 0 0 0 0 0 0 0 0 | 107.0 46.0 37.2 30.0 67.2 22.1 43.0 2.2 25.1 73.0 3.2 1.0 18.2 22.1 17.0 50.0 | 98 46 46 26 44 22 47 3 34 41 19 78 9 0 20 17 23 | 39 19 30 17 22 17 24 2 24 7 15 43 11 8 11 39 | 35 17 30 15 17 10 23 2 22 7 13 40 10 0 11 6 | 8 5 5 2 4 2 11 0 3 2 2 11 2 0 0 3 3 14 | 7 5 3 2 2 3 0 0 0 4 1 0 0 0 0 0 0 | 44 17 6 25 29 15 12 5 18 15 8 32 4 0 3 11 | 66 63 69 69 69 69 69 69 69 69 69 69 69 69 69 | 2 4 4 3 6 0 1 5 2 2 2 2 1 1 0 0 3 4 4 4 4 4 7 7 8 9 9 9 9 9 9 9 9 9 9 9 9 9 9 9 9 9 | 1 0 3 1 1 0 0 0 0 0 0 0 4 1 0 0 | 258 293 226 181 262 273 300 324 197 487 265 450 000 282 205 319 239 |
| Gore, J Jossett, D Gorst, D Jesett, D Jesett, D Jesett, D Jesett, D Jesett, B Jesett, | 3 4 2 1 3 1 3 1 2 3 0 0 0 1 5 0 0 2 2 5 0 0 2 0 0 2 2 5 0 0 2 0 0 0 0 0 0 0 0 0 0 0 0 0 0 0 0 0 | 3.33 7.17 4.50 2.26 4.03 4.81 6.75 7.82 1.06 18.47 4.93 2.45 2.40 0.00 0.5.30 0.5.82 5.76 5.27 | 37 8 27 14 10 10 3 23 19 4 30 4 17 18 6 37 25 | 1 77 0 111 3 3 8 8 0 0 0 0 0 0 0 0 0 0 0 0 0 0 0 0 | 0 0 0 0 0 0 0 0 0 0 0 0 0 0 0 0 0 0 0 | 0 0 0 0 0 0 0 0 0 0 0 0 0 0 0 0 0 0 0 | 107.00 46.00 37.2 30.00 67.2 22.1 43.0 2.2 25.1 73.0 3.2 1.0 18.2 22.1 17.0 50.0 27.1 | 98 46 46 26 44 22 47 3 34 41 19 78 9 0 20 17 23 | 39 19 30 17 22 17 24 2 24 7 15 43 11 0 11 8 11 39 24 | 35 17 30 15 17 10 23 2 22 7 7 13 40 0 11 6 6 11 32 16 | 8 5 5 2 4 4 2 2 11 0 0 3 3 2 2 11 2 2 0 0 3 3 3 14 5 5 | 7 5 3 2 2 2 3 0 0 4 1 0 4 0 0 0 0 | 44 17 6 25 29 15 12 5 18 15 32 4 0 3 11 7 | 66 66 103 35 35 35 36 36 36 36 36 36 36 36 36 36 36 36 36 | 2 4 4 3 6 0 1 5 2 2 2 2 1 1 0 0 3 4 4 4 4 4 7 7 8 9 9 9 9 9 9 9 9 9 9 9 9 9 9 9 9 9 | 1 0 3 1 1 0 0 0 0 0 0 4 1 0 0 0 | 258 293 226 181 262 273 300 324 197 265 450 000 282 205 319 239 250 |
| Gore, J Jossett, D Gorst, D Jesett, D Jesett, D Jesett, D Jesett, D Jesett, B Jesett, | 3 4 2 1 3 1 3 1 2 3 0 0 0 1 1 1 5 0 0 2 2 5 0 0 2 2 0 2 3 0 2 0 0 2 0 0 2 0 0 2 0 0 2 0 0 2 0 0 2 0 0 2 0 0 3 0 0 2 0 0 3 0 0 3 0 0 3 0 0 4 0 0 5 0 0 5 0 0 5 0 0 5 0 0 5 0 0 5 0 0 5 0 0 5 0 0 0 5 0 0 0 5 0 0 0 5 0 0 0 5 0 0 0 5 0 0 0 5 0 0 0 5 0 0 0 5 0 0 0 5 0 0 0 5 0 0 0 5 0 0 0 5 0 0 0 5 0 0 0 5 0 0 0 5 0 0 0 5 0 0 0 5 0 0 0 0 | 3.33 7.17 4.50 2.26 4.03 4.81 0.6,75 7.82 1.06 1.8,47 4.93 2.4,55 0.00 5.30 2.42 0.5,82 6.5,76 5.27 0.39 | 37 8 27 14 10 10 3 23 19 4 30 4 17 18 6 37 25 | 1 77 0 0 11 3 8 8 8 8 8 8 8 8 8 0 0 0 0 0 0 0 0 0 0 | 0 0 0 0 0 0 0 0 0 0 0 0 0 0 0 0 0 0 0 | 0 0 0 0 0 0 0 0 0 0 0 0 0 0 0 0 0 0 0 | 107.0 46.0 37.2 30.0 67.2 22.1 43.0 2.2 25.1 73.0 3.2 1.0 18.2 22.1 17.0 50.0 | 98 46 46 26 44 22 47 3 34 41 19 78 9 0 20 17 23 47 21 22 47 34 41 19 78 9 10 10 10 10 10 10 10 10 10 10 | 39 19 30 17 22 17 24 7 15 43 11 0 11 8 11 39 24 2 | 35 17 30 15 17 10 23 2 22 7 7 13 40 0 11 6 6 11 32 16 | 8 5 5 2 4 2 11 0 3 2 2 11 2 0 0 3 3 14 | 7 5 3 2 2 3 0 0 0 4 1 0 0 0 0 0 0 | 44 17 6 25 29 15 18 15 8 32 4 0 3 11 7 7 | 66 63 69 69 69 69 69 69 69 69 69 69 69 69 69 | 2 4 3 6 1 0 0 2 2 2 1 1 0 0 0 3 3 4 2 7 | 1 0 3 1 1 0 0 0 0 0 0 0 4 1 0 0 | 258 293 226 181 262 273 300 324 197 487 265 450 000 282 205 319 239 |
| Gore, J Jossett, D Gorsett, D Gross, B Jeadrick, B Jorstman, R Jorstman, R Jorstman, R Jorstman, R Jorstman, R Jorstman, R Jorstman, C Jor | 3 4 2 1 3 1 3 1 2 3 0 0 0 1 5 0 0 2 2 5 0 0 2 0 0 2 2 5 0 0 2 0 0 0 0 0 0 0 0 0 0 0 0 0 0 0 0 0 | 3.33 7.17 4.50 2.26 4.03 4.81 0.6,75 7.82 1.06 1.8,47 4.93 2.4,55 0.00 5.30 2.42 0.5,82 6.5,76 5.27 0.39 | 37 8 27 14 10 10 3 23 19 4 30 4 17 18 6 37 25 | 1 77 0 111 3 3 8 8 0 0 0 0 0 0 0 0 0 0 0 0 0 0 0 0 | 0 0 0 0 0 0 0 0 0 0 0 0 0 0 0 0 0 0 0 | 0 0 0 0 0 0 0 0 0 0 0 0 0 0 0 0 0 0 0 | 107.00 46.00 37.2 30.00 67.2 22.1 43.0 2.2 25.1 73.0 3.2 1.0 18.2 22.1 17.0 50.0 27.1 | 98 46 46 26 44 22 47 3 34 41 19 78 9 0 20 17 23 47 23 47 19 | 39 19 30 17 22 17 24 7 15 43 11 0 11 8 11 39 24 2 | 35 17 30 15 17 10 23 2 22 7 13 40 10 0 11 6 | 8 5 5 2 4 4 2 2 11 0 0 3 3 2 2 11 2 2 0 0 3 3 3 14 5 5 | 7 5 3 2 2 2 3 0 0 4 1 0 4 0 0 0 0 | 44 17 6 25 29 15 18 15 8 32 4 0 3 11 7 7 | 66 66 103 35 35 35 36 36 36 36 36 36 36 36 36 36 36 36 36 | 2 4 3 6 6 1 0 1 5 2 2 2 1 1 0 0 0 3 3 1 4 4 4 4 7 1 0 0 0 0 0 0 0 0 0 0 0 0 0 0 0 0 0 0 | 1 0 3 1 1 0 0 0 0 0 0 4 1 0 0 0 | 258 293 226 226 262 273 300 324 487 265 450 000 000 282 205 239 239 239 239 239 239 239 |
| Gore, J Jossett, D Gorsett, D Gross, B Jeadrick, B Jorstman, R Jorstman, R Jorstman, R Jorstman, R Jorstman, R Jorstman, R Jorstman, C Jor | 3 4 2 1 3 1 3 1 3 2 3 0 0 0 1 1 1 5 0 0 2 2 5 0 0 0 2 2 5 0 0 0 2 2 5 0 0 0 0 0 0 0 0 0 0 0 0 0 0 0 0 0 0 0 | 3.33 7.17 4.50 2.26 4.03 4.81 6.75 7.82 1.06 1.847 4.93 2.42 2.55 0.530 | 37 8 8 27 14 10 10 3 3 3 23 3 19 4 4 30 4 17 17 18 6 6 37 25 5 19 19 19 19 19 19 19 19 19 19 19 19 19 | 1 77 0 11 33 88 88 88 88 0 0 0 0 0 0 0 0 0 0 0 0 | 0 0 0 0 0 0 0 0 0 0 0 0 0 0 0 0 0 0 0 | 0 0 0 0 0 0 0 0 0 0 0 0 0 0 0 0 0 0 0 | 107.0 46.0 37.2 30.0 67.2 22.1 43.0 2.2 25.1 59.2 6.1 73.0 18.2 22.1 17.0 50.0 27.1 23.0 28.1 | 98 46 26 26 44 22 47 3 34 41 19 9 0 0 20 17 23 47 23 | 39 19 30 17 22 24 7 15 43 11 0 11 8 11 39 24 2 2 3 | 35 17 30 15 17 10 23 2 2 2 2 2 7 13 40 0 11 6 6 11 3 2 3 2 3 2 3 2 1 7 1 3 1 3 1 1 1 1 1 1 1 1 1 1 1 1 1 1 | 8 5 5 2 4 2 11 0 3 2 2 2 11 2 0 0 3 3 2 2 11 2 11 | 7 5 3 2 2 2 3 3 0 0 4 4 1 0 0 0 0 0 0 0 1 1 1 2 1 1 1 1 1 1 1 1 | 44 17 6 25 29 15 12 5 18 15 8 32 4 0 3 11 7 18 | 66 103 35 31 71 23 59 59 11 18 69 22 2 2 3 3 5 5 4 4 4 2 2 3 3 5 5 6 9 9 9 9 9 9 9 9 9 9 9 9 9 9 9 9 9 | 2 4 3 6 6 1 0 1 5 2 2 2 1 1 0 0 0 3 3 1 4 4 4 4 7 1 0 0 0 0 0 0 0 0 0 0 0 0 0 0 0 0 0 0 | 1 0 3 1 1 0 0 0 0 0 0 0 0 4 1 0 0 0 0 0 0 0 0 | 258 293 226 262 273 300 324 487 265 450 000 282 205 319 239 239 250 134 160 |
| Gore, J Gossett, D Gossett, D Gross, B Headrick, B Horstman, R Klimek, S Laweryson, C Lawson, B Legumina, C McMahon, H Palm, T Peguero, F Phillips, A Rozek, A Sammons, B Schuffer, A Schuffer, A Sisk, E Vallimont, C | 3 4 2 1 3 1 3 1 2 3 0 0 0 1 1 1 5 0 0 2 2 5 0 0 2 0 2 0 2 0 2 0 2 0 2 0 0 0 0 0 0 0 | 3.33 7.17 4.50 2.26 4.03 4.81 6.75 7.82 1.06 18.47 4.93 2.45 2.45 0.00 0.5,30 0.2,42 0.5,82 0.5,76 0.09 0.095 | 37 8 8 27 14 10 10 3 3 3 23 3 19 4 4 30 4 17 17 18 6 6 37 25 5 19 19 19 19 19 19 19 19 19 19 19 19 19 | 1 77 0 11 3 8 8 8 8 8 8 8 0 0 0 0 0 0 0 0 0 0 0 0 | 0 0 0 0 0 0 0 0 0 0 0 0 0 0 0 0 0 0 0 | 0 0 0 0 0 0 0 0 0 0 0 0 0 0 0 0 0 0 0 | 107.0 46.0 37.2 30.0 67.2 22.1 43.0 2.2 25.1 59.2 6.1 73.0 18.2 22.1 17.0 50.0 27.1 23.0 28.1 | 98 46 46 26 44 47 3 3 41 19 78 9 0 20 17 23 47 26 11 16 28 | 39 19 30 17 22 17 24 2 24 7 15 43 11 0 11 8 11 39 24 2 | 35 17 30 15 17 10 23 2 2 2 2 2 7 13 40 0 11 6 6 11 3 2 3 2 3 2 3 2 1 7 1 3 1 3 1 1 1 1 1 1 1 1 1 1 1 1 1 1 | 8 5 5 2 4 4 2 11 0 0 3 3 2 2 2 11 2 2 0 0 3 3 3 3 14 5 5 0 2 2 2 2 2 | 7 5 3 2 2 2 3 3 0 0 4 4 1 0 0 0 0 0 0 0 1 1 1 2 1 1 1 1 1 1 1 1 | 44 17 6 25 29 15 12 5 18 15 18 15 8 8 32 4 4 0 0 3 3 11 7 7 18 18 11 11 11 11 11 11 11 11 11 11 11 | 66 103 35 31 171 233 59 18 18 69 33 35 44 22 22 35 35 31 31 31 31 31 31 31 31 31 31 31 31 31 | 2 4 4 3 3 6 6 1 1 0 0 1 1 2 2 2 2 2 2 0 0 0 0 0 0 0 0 | 1 0 3 1 1 0 0 0 0 0 0 0 4 1 0 0 0 0 0 0 0 0 0 | 258 293 226 181 262 273 300 324 197 487 265 450 000 282 239 239 250 134 160 329 |
| Gore, J Gossett, D Gossett, D Gross, B Headrick, B Horstman, R Klimek, S Laweryson, C Lawson, B Legumina, C McMahon, H Palm, T Peguero, F Phillips, A Rozek, A Sammons, B Scherff, A Schulfer, A Sisk, E Vallimont, C | 3 4 2 1 3 1 3 1 2 3 0 0 0 1 1 1 5 0 0 2 2 5 0 2 0 0 2 0 0 3 3 0 0 0 0 0 0 0 0 0 0 0 0 0 0 0 0 | 3.33 7.17 4.50 2.26 4.03 4.81 1.66 7.82 1.106 1.18 4.93 2.4.55 0.000 5.30 5.20 5.27 0.39 0.95 0.95 3.34 | 37 8 27 14 10 10 3 3 23 39 4 4 30 4 1 1 7 18 6 6 3 7 2 5 19 19 19 19 19 19 19 19 19 19 19 19 19 | 1 77 0 11 33 88 88 88 83 33 0 0 0 0 0 0 0 0 0 0 0 | 0 | 0 0 0 0 0 0 0 0 0 0 0 0 0 0 0 0 0 0 0 | 107.00 46.00 37.23 30.00 67.22 22.11 59.23 6.1 73.00 18.2 22.1 17.00 28.1 17.00 28.1 19.00 10.00 | 98 46 46 26 44 22 47 3 34 41 19 78 9 0 0 17 23 47 26 11 16 28 | 39 19 30 17 22 17 24 2 24 7 15 43 11 0 11 8 11 39 24 2 2 3 3 2 2 2 3 4 3 4 3 4 3 4 3 4 4 4 4 | 35 17 30 15 17 10 23 2 2 2 2 2 7 13 40 0 11 6 6 11 3 2 3 2 3 2 3 2 1 7 1 3 1 3 1 1 1 1 1 1 1 1 1 1 1 1 1 1 | 8 5 5 5 2 4 4 2 2 11 0 0 3 3 2 2 2 11 1 5 0 0 0 0 3 3 3 14 5 5 0 2 2 2 14 | 7 5 3 2 2 2 3 0 0 4 4 1 0 4 0 0 0 0 0 0 0 0 0 0 0 0 0 | 444 177 66 225 299 155 18 18 15 8 8 32 4 0 0 3 3 11 7 7 18 18 15 4 11 12 12 14 15 16 16 16 17 17 18 18 18 18 18 18 18 18 18 18 18 18 18 | 66 103 35 31 71 11 18 69 3 3 766 4 4 2 2 2 3 3 5 9 9 1 1 3 5 9 9 9 9 9 9 9 9 9 9 9 9 9 9 9 9 9 9 | 2 4 4 3 3 6 6 1 1 0 0 1 1 2 2 2 2 2 2 0 0 0 0 0 0 0 0 | 1 0 3 1 1 0 0 0 0 0 0 0 0 0 0 0 0 0 0 0 | 258 293 226 181 262 273 300 324 487 265 450 000 282 205 319 239 250 160 329 251 |
| Gipson-Long, S Gore, J Gore, J Gossett, D Gross, B Headrick, B Horstman, R Klimek, S Laweryson, C Lawson, B Legumina, C McMahon, H Palm, T Peguero, F Phillips, A Rozek, A Sammons, B Scherff, A Schulfer, A Sichulfer, A Sichulfer, A Varland, L Viza, T | 3 4 2 1 3 1 3 1 2 3 0 0 0 1 1 1 5 0 2 2 5 0 2 2 5 0 2 2 0 0 2 2 0 0 2 2 0 0 0 0 0 0 0 0 0 | 3.33 7.17 4.50 2.26 4.03 4.81 1.06 6.75 7.82 1.06 18.47 4.93 2.45 5.20 2.45 5.76 5.27 0.09 0.39 0.95 0.33 0.95 0.95 0.95 0.95 0.95 0.95 0.95 0.95 | 37 8 8 8 27 14 100 100 100 100 100 100 100 100 100 | 1 7 7 0 111 3 8 8 8 8 8 8 8 8 3 0 0 0 0 0 0 0 0 0 0 | 0 C C C C C C C C C C C C C C C C C C C | 0 0 0 0 0 0 0 0 0 0 0 0 0 0 0 0 0 0 0 | 107 0 46 0 37 2 30 0 67 2 22 1 43 0 22 5 6.1 73 0 18 2 22 1 17 0 50 0 17 0 19 0 10 0 | 98 46 46 26 44 22 47 3 34 41 19 78 9 0 17 23 47 16 16 28 102 | 39 19 30 17 22 27 24 24 7 7 15 43 11 0 11 8 8 11 39 24 2 43 2 2 2 43 43 11 11 11 11 11 11 11 11 11 11 11 11 11 | 35 17 30 15 17 10 23 2 2 2 2 2 7 13 40 0 11 16 6 11 32 16 13 32 16 33 17 17 18 18 18 18 18 18 18 18 18 18 18 18 18 | 8 5 5 5 2 4 4 2 2 11 0 0 3 3 2 2 2 11 1 2 2 0 0 0 0 3 3 3 14 5 5 0 2 2 2 14 0 0 | 7 5 3 2 2 2 3 0 0 4 1 0 4 0 0 0 0 0 1 0 0 0 0 0 0 0 0 | 444 177 6.6 255 299 15.5 18.8 15.5 8.8 32.2 4 0.0 3.3 3.1 11.7 7 18.8 15.5 4.4 11.7 12.2 13.2 14.2 15.3 16.4 16.4 16.4 16.4 16.4 16.4 16.4 16.4 | 66 103 35 35 31 71 23 59 1 18 69 69 69 4 4 4 59 2 2 2 2 3 3 1 1 3 1 1 3 1 1 3 1 3 1 3 3 3 3 | 2 4 4 3 3 6 1 1 5 5 2 2 2 1 1 0 0 0 0 0 0 0 0 0 0 0 0 0 0 0 | 1 0 3 1 1 0 0 0 0 0 0 0 0 0 0 0 0 0 0 0 | 258, 293, 226, 181, 262, 273, 300, 324, 487, 265, 450, 000, 282, 205, 319, 239, 239, 251, 160, 329, 251, 172, 265, 271, 272, 273, 273, 273, 273, 273, 273, 273 |
| Gore, J Jossett, D Gorst, D Gross, B Jeadrick, B Jeadrick, B Jearner, R Jearner, R Jearner, C Jearn | 3 4 2 1 3 1 3 1 2 3 0 0 0 1 1 1 5 0 0 2 2 5 0 2 0 0 2 0 0 3 3 0 0 0 0 0 0 0 0 0 0 0 0 0 0 0 0 | 3.33 7.17 4.50 2.26 4.03 4.81 6.75 7.82 2.15 5.10 6.75 7.82 2.15 5.30 6.75 7.82 9.95 9.95 9.95 9.95 9.95 9.95 9.95 9.9 | 37 8 8 27 14 100 100 100 3 3 23 30 4 4 1 1 17 17 18 8 6 6 37 7 25 15 19 9 20 9 16 16 | 1 77 0 11 33 88 88 88 83 33 0 0 0 0 0 0 0 0 0 0 0 | 0 | | 107.00 46.00 37.23 30.00 67.22 22.11 59.23 6.1 73.00 18.2 22.1 17.00 28.1 17.00 28.1 19.00 10.00 | 98 46 46 26 44 47 3 3 34 41 19 0 20 17 23 47 26 11 16 28 102 | 39 19 30 17 22 17 24 2 24 7 15 43 11 0 11 8 11 39 24 2 2 3 3 2 2 2 3 4 3 4 3 4 3 4 3 4 4 4 4 | 35 17 30 15 17 10 23 2 2 2 2 2 7 13 40 0 11 6 6 11 3 2 3 2 3 2 3 2 1 7 1 3 1 3 1 1 1 1 1 1 1 1 1 1 1 1 1 1 | 8 5 5 5 2 4 4 2 2 11 0 0 3 3 2 2 2 11 1 5 0 0 0 0 3 3 3 14 5 5 0 2 2 2 14 | 7 5 3 2 2 2 3 0 0 4 4 1 0 4 0 0 0 0 0 0 0 0 0 0 0 0 0 | 444 177 66 225 299 155 18 18 15 8 8 32 4 0 0 3 3 11 7 7 18 18 15 4 11 12 12 14 15 16 16 16 17 17 18 18 18 18 18 18 18 18 18 18 18 18 18 | 66 103 35 31 71 11 18 69 3 3 766 4 4 2 2 2 3 3 5 9 9 1 1 3 1 3 5 5 9 9 9 9 9 9 9 9 9 9 9 9 9 9 9 9 9 | 2 4 4 3 6 1 1 5 2 2 2 1 1 1 0 0 0 0 0 0 0 0 0 0 0 0 0 0 | 1 0 3 1 1 0 0 0 0 0 0 0 0 0 0 0 0 0 0 0 | 258 293 226 181 262 273 300 324 487 265 450 000 282 205 319 239 250 160 329 251 |



HIGH-A CEDAR RAPIDS

CEDAR RAPIDS KERNELS

Midwest League (10th year / 3rd in High-A) 2022 Record: 78-58 (T-1st in West)

950 Rockford Rd. SW Cedar Rapids, IA 52404 (319) 363-3887 FAX: (319) 896-7631

| Manager | Brian Dinkelman |
|---------------------------------|-----------------------------------|
| | n Day, Yeison Perez (development) |
| Pitching Coaches | Carlos Hernandez, Jonas Lovin |
| Athletic Trainers | Matt Smith, Randy Yang |
| Strength and Conditioning Coac | h Blake Kretovics |
| Coordinator, Baseball Technolog | yJeremy Miranda |



BRIAN DINKELMAN

MANAGER

Born November 10, 1983 in Centralia IL...wife, Randi...daughter, Sydney... Year enters his ninth year in the Twins organization, eighth with Cedar Rapids and fifth as the Kernels' manager...led the Kernels to a 78-58 record in 2022: CR fell to South Rend in the first round of the playoffs...in 2021, Cedar Rapids made the postseason but fell in the

High-A Central Championship Series, 2-3, to Quad Cities...in 2019 guided Cedar Rapids to a 78-62 record, the second-half Midwest League Western Division title and a first-round playoff series victory

RECORD AS MANAGER Club League Pct Finish Cedar Rapids 2019 Midwest League .557 4th in division 558 Cedar Rapids High-A 2nd in division 2022 Cedar Rapids Midwest League 574 T-1st in division Minor League Totals 218 558

POSTSEASON PLAY

| Year | Club | League | W | L | Pct. | Finish |
|--------|--------------|---------|---|---|------|----------------------------|
| 2019 | Cedar Rapids | Midwest | 3 | 3 | .500 | Lost in Semis |
| 2021 | Cedar Rapids | High-A | 2 | 3 | .667 | Lost High-A Central champ. |
| 2022 | Cedar Rapids | Midwest | 1 | 2 | .333 | Lost in Semis |
| Postse | ason Totals | | 6 | 8 | .429 | |

(2-1 over Quad Cities)...Kernels fell in the semifinals, 2-1...served as the Cedar Rapids hitting coach from 2016-18...Kernels ranked in the top-half of the 16-team MWL in hitting those seasons...spent 2015 as a coach for the GCL Twins...drafted by the Twins in the eighth round of the 2006 First-Year Player Draft out of McKendree (IL) University...played eight seasons in the Twins organization from 2006-13, earning All-Star honors in 2007 (Midseason MWL), 2008 (Florida State League) and 2009 (Eastern League Postseason Team)...played in 23 games for Minnesota in 2011, hitting .301 (22-for-73) with a double and four RBL...was a three-time American Midwest Conference Player of the Year and left McKendree as the NAIA all-time leader in career hits (373), doubles (96), runs scored (303) and total bases (670).



CARLOS HERNANDEZ

PITCHING COACH

Born April 22, 1980 in Guacara, VZ...wife, Yobaisy...son, Carlos Enrique and daughter, Mariagracia...begins his sixth year in the Twins organization, first with Cedar Rapids after spending the last three years with Fort Myers...in 2021. Mighty Mussels pitchers ranked fourth in Low-A with a 3.96 ERA and tied for sixth with 1,228 strikeouts...due to

be the Mighty Mussels' pitching coach in 2020 prior to the cancellation of the minor league season...spent two years with rookie-level clubs, making his professional coaching debut as the DSL Twins pitching coach in 2018 before serving in the same role for the GCL Twins in 2019...originally signed by Houston as an amateur free agent in 1997, made 35 appearances (33 starts) for the Astros between 2001-04...missed the 2003 season due to injury...went 9-8 with a 4.54 ERA (170.2 IP, 86 ER)...also pitched in the Tampa Bay system from 2008-10.



CORRIN DAY HITTING COACH

Born November 18, 1996...is from Elv. Iowa. just southeast of Cedar Rapids...enters his first season in the Twins organization; also his first professional coaching post...prior to joining the Twins, spent three seasons as assistant hitting and catching coach at Kirkwood Community College...prior to becoming a coach, played two seasons for

Mount Mercy University in Cedar Rapids, where he earned his bachelor's degree in secondary education and was named to the 2019 Heart of America Conference Gold Glove Team...the former catcher also played two seasons at Kirkwood CC.



JONAS LOVIN PITCHING COACH

Born January 15, 1996...native of Minden. Nebraska...wife. Ali, married in July 2019...the couple has a daughter. Elle Katherine...enters his first season in the Twins organization: also his first professional coaching post... prior to joining the Twins was the pitching coach at Iowa Central Community College, where the pitching staff broke the school strikeout record in the 2021-22 season...

spent two seasons on the coaching staff at Concordia University (NE); during his tenure, the team won the 2021 GPAC regular season and postseason titles, set a single-season record with 42 wins, broke the school single-season record in strikeouts and made the first NAIA World Series appearance in program history...prior to becoming a coach, pitched collegiately at Division II Augustana University (SD), where he won a national championship in 2018...also pitched one season for Division I the University of Nebraska Omaha in 2019, where he earned his master's degree in organizational science and leadership.



YEISON PEREZ HITTING DEVELOPMENT COACH

Born April 9, 1996 in Santo Domingo. Dominican Republic...enters his sixth year in the Twins organization, first with Cedar Rapids...spent the last two seasons with the FCL Twins as hitting coach...served as a catcher for the DSL Twins in 2018 and transitioned to a coaching role with the club in 2019-20...was slated to be the

hitting coach for the DSL Twins in 2020 prior to the cancellation of the minor league season...signed with Seattle on July 2, 2014 and spent 2014-15 at the Mariners' Dominican facility...signed with the Twins on May 26, 2016 and played in the system from 2016-18 as a catcher and first baseman.

| | 20 | 22 | CEL | ΔΕ | 2 R A | РΙ | ns. | FIN | AL | S | TA | TIS | H | CS | | | | |
|---|---|---|---|---|--|---|---|---|--|---|--|---|--|---|--|--|---|--|
| PLAYER | AVG | G | AB | R | Н | 2B | 3B | HR | RBI | SF | | НВР | ВВ | SO | SB | CS | Е | OBP |
| | .296 | u | 115 | 16 | 0.4 | | 3B 0 | <u>нк</u> 6 | 16 | 0 | | | | | 3B | | E | |
| Camargo, J | 296 | 48 74 | 294 | 1b 52 | 34 87 | 5 23 | 3 | | 16 | <u>u</u> | _ | | 30 | 3/ 85 | u 7 | 0 1 | | .314 |
| | .231 | /4 84 | 320 | 54 | | 23. 16 | 3 | <u>4.</u> 8 | 38 | 2 | 0 | | 39 | 69 | 9 | 2 | 41 5 | |
| Fedko, K | .210 | 60 | 181 | 32 | 74 38 | | | | 14 | | | 5 | 31 | | 15 | | ວ | .322 |
| Garry Jr., W Gray, S | | 113 | 417 | 61 | 102 | 14 | 6 | | 67 | 1 | | 4 | 46 | 68 | 13 | 4 5 | ഉ 8 | 342 |
| Holland, W | .225 | 115 | 276 | 45 | 62 | 12 | 4 | | 35 | 4 | 1 | 10 | | 98 | 21 | <u>;</u> | Q | .331 |
| Javier, W | | 109 | 392 | 48 | | 14 | 1 | 12 | | | 0 | | | 129 | 41 5 | 3 | 17 | .273 |
| Lee, B | .289 | 25 | 97 | 14 | 28 | 4 | 0 | 4 | 12 | 0 | 0 | 0 | 16 | 125 | 9 | 2 | 47 | .395 |
| Mack, C | .166 | 57 | 193 | 20 | 32 | 4 . | 1 | | | 0 | 0 | 2 | 18 | 73 | V | <u>4</u> | .1 | .244 |
| Morales, J | | 69 | 241 | 33 | 50 | | 2 | | | _ | | 13 | 23 | 71 | 5 | | A.A | .305 |
| Neuse. D | 207 | 61 | 186 | 25 | 33 | 4 | 0 | 7 | 17 | 0 | 0 | 13 | 25 | 57 | 11 | l | | .285 |
| Nigro, F | | 4 | 7 | 0 | 2 | | 0 | 0 | 1 | 0 | | 0 | 2 | 2 | 0 | 0 | | .444 |
| Ozoria, D | .000 | 1 | | 0 | 0 | | 0 | | 0 | | 0 | 0 | 0 | 2 | 0 | 0 | o | .000 |
| Perez, M | .221 | 28 | 95 | 18 | 21 | 3 | 0 | 2 | 7 | 0 | 0 | 4 | 16 | 26 | 16 | 2 | 2 | .357 |
| Prato, A | .271 | 45 | 181 | 46 | 49 | 8 | 5 | 7 | | 4 | 0 | 2 | 22 | 59 | 12 | л | 6 | .349 |
| Rucker, J | .262 | 55 | 206 | 29 | | | 2 | | | 4 | 1 | | 22 | 52 | 5 | 5 | 3 | .345 |
| Sabato, A | .226 | 80 | 288 | 50 | 65 | 13 | | 17 | 57 | 3 | 0 | 8 | 49 | 111 | 9 | | Ş 5 | .351 |
| Schmidt, K | .000 | 1 | 3 | 0 | 0 | | 0 | 0 | 0 | 0 | 0 | 0 | 1 | 1 | <u>2</u> | 0 | o | .250 |
| Severino, Y | .283 | 46 | 159 | 30 | 45 | 9 | | | 40 | 1 | 0 | 6 | 25 | 43 | 0 | 0 | л | .398 |
| Shuffield, D | .292 | 8 | 24 | 3. | 7 | 0 | 0 | 1 | 2 | 0 | 0 | 0 | 4 | 10 | 9 | 0 | T | .393 |
| Soularie, A | .227 | 91 | 330 | 68 | 75 | 15 | 3 | | 39 | 4 | 0 | 7 | 48 | 106 | 18 | 5 | 9 | .334 |
| Taylor, K | .216 | 28 | 97 | 15 | 21 | 2 | 1 | 1 | 5 | 0 | 0 | 1 | 8 | 32 | 1 | 3 | / | .283 |
| Winkel, P | .254 | 20 | 197 | 21 | 50 | 2. | 0 | 6 | 30 | 1 | 0 | 0 | 23 | 62 | 1 | 9 | 7 | .330 |
| TEAM TOTAL | .235 | 131 | 4302 | 680 | 1011 | 197 | | 150 | 629 | 34 | 6 | 96 | 520 | 1366 | 143 | 44 | 124 | .329 |
| TEAM TOTAL | .200 | 101 | 1002 | 000 | 1011 | 107 | - 00 | 100 | 020 | 01 | | 30 | 020 | 1000 | 170 | -11 | 127 | .020 |
| PITCHER | W L | ERA | G | GS | CG SH | SV | IP | | H | R | ER | HR | HB | BB | SO | | BK | BAA |
| Acosta, M | 1 0 | | 13 | 0 | | 1 | 18.1 | | 3 | .5 | 3 | 0 | 0 | 9 | 12 | | | .213 |
| | .23 | 4.88 | 7 | 7 | | | 31.1 | | 34 | 20 | 17 | | 0 | 11 | 39 | | | .272 |
| Banks, P | 0 0 | | 1 | 1 | | 0 | 2.0 | | 5 | 4 | 3 | 2 | 0 | 3 | 2 | 0 | | .417 |
| Barrington, M | | 10.80 | 2 | 0 | 0 0 | 0 | 3.1 | | 5 | . 4 | 4 | 1 | 0 | 0 | 2 | 0 | | .385 |
| Bentley, D | | 3.06 | 13 | 0 | 0 0 | 2 | 17.2 | | 4 | 6 | 6 | 0 | 1 | 4 | 26 | 1 | 0 | .219 |
| Cabezas, A | 1 2 | 3.63 | 12 | 0 | 0 0 | 0 | 17.1 | | 4 | 11 | 7 | 3 | 1 | 3 | 26 | 0 | | .209 |
| Festa, D | .73 | 2.71 | 16 | 13 | 0 0 | 0 | 79.2 | 6 | | 29 | 24 | 5 | 5 | 28 | 75 | 5 | | .233 |
| German, O | | 1.17 | 6. | 0 | | 5 | 7.2 | | 6 | 1 | 1 | 0 | 0 | 0 | 10 | 0 | | .214 |
| Gipson-Long, S | | 1.99 | 10 | 10 | 0 0 | 0 | 49.2 | | 3 | 11 | . 11 | 4 | <u>l</u> . | 13 | 52 | 0 | | .185 |
| Grace, R | 0 0 | | 3 | 0 | 0 0 | 0 | 2.2 | | 6 | 5 | 4 | 0 | 0 | | | | | .462 |
| Hanner, B | | 4.60 | 39 15 | 1 | 0 0 | | | | | | | | | 3 | 3 | 0 | | |
| Headrick, B | 8 2 | 2.34 | | 4 5 | | 2 | 58.2 | 4 | | 35 | 30 | 4 | 7 | 27 | 65 | 12 | 0 | .216 |
| Laweryson, C | | | | 15 | 0 0 | 0 | 65.1 | 4 | 15 | 35 17 | 30 17 | . 7 | | 27 13 | 65 77 | 12 0 | 0 | .216 |
| | | 2.57 | 16 | 2 | 0 0 0 0 | 0 1 | 65.1 35.0 | 4 2 | 15 25 | 35 17 12 | 30 17 10 | 7 0 | 7 2 1 | 27 13 12 | 65 77 42 | 12 0 1 | 0 0 1 | .216 .188 .200 |
| Legumina, C | 0 1 | 2.57 4.05 | 16 3 | 2 | 0 0 0 0 0 0 | 0 1 0 | 65.1 35.0 13.1 | 4 2 1 | 15 25 .0 | 35 17 12 6 | 30 17 10 6 | 7 0 0 | 7 2 1 0 | 27 13 12 4 | 65 77 42 16 | 12 0 1 0 | 0 0 1 0 | .216 .188 .200 .204 |
| McMahon, H | 0 1 3 0 | 2.57 4.05 1.19 | 16 3 19 | 2 3 1 | 0 0 0 0 0 0 0 0 | 0 1 0 2 | 65.1 35.0 13.1 37.2 | 2 1 2 | 15 25 .0 21 | 35 17 12 6 8 | 30 17 10 6 5 | 7 0 0 | 7 2 1 0 2 | 27 13 12 4 4 | 65 77 42 16 36 | 12 0 1 0 0 | 0 0 1 0 | .216 .188 .200 .204 .162 |
| McMahon, H Milacki, B | 0 1 3 0 6 1 | 2.57 4.05 1.19 2.83 | 16 3 19 38 | 2 3 1 0 | 0 0 0 0 0 0 0 0 0 0 | 0 1 0 2 3 | 65.1 35.0 13.1 37.2 63.2 | 4 2 1 2 5 | 15 25 0 21 54 | 35 17 12 6 8 21 | 30 17 10 6 5 20 | 7 0 0 1 4 | 7 2 1 0 2 4 | 27 13 12 4 4 22 | 65 77 42 16 36 68 | 12 0 1 0 0 3 | 0 0 1 0 0 | .216 .188 .200 .204 .162 .227 |
| McMahon, H Milacki, B Molina, D | 0 1 3 0 6 1 2 2 | 2.57 4.05 1.19 2.83 3.57 | 16 3 19 38 37 | 2 3 1 0 | 0 0 0 0 0 0 0 0 0 0 | 0 1 0 2 3 5 | 65.1 35.0 13.1 37.2 63.2 53.0 | 4 2 1 2 5 4 | 15 25 0 21 54 | 35 17 12 6 8 21 24 | 30 17 10 6 5 20 21 | 7 0 0 | 7 2 1 0 2 4 3 | 27 13 12 4 4 22 22 | 65 77 42 16 36 68 54 | 12 0 1 0 0 3 7 | 0 0 1 0 0 0 | .216 .188 .200 .204 .162 .227 .235 |
| McMahon, H Milacki, B Molina, D Mooney, S | 0 1 3 0 6 1 2 2 2 3 | 2.57 4.05 1.19 2.83 3.57 3.30 | 16 3 19 38 37 18 | 2 3 1 0 0 | 0 0 0 0 0 0 0 0 0 0 0 0 | 0 1 0 2 3 5 | 65.1 35.0 13.1 37.2 63.2 53.0 60.0 | 4 2 1 2 5 4 | 15 25 0 21 54 16 | 35 17 12 6 8 21 24 29 | 30 17 10 6 5 20 21 22 | 7 0 0 1 4 6 7 | 7 2 1 0 2 4 | 27 13 12 4 4 22 22 22 30 | 65 77 42 16 36 68 54 | 12 0 1 0 0 3 | 0 0 1 0 0 0 | .216 .188 .200 .204 .162 .227 .235 .205 |
| McMahon, H Milacki, B Molina, D Mooney, S Mullenbach, M | 0 1 3 0 6 1 2 2 2 3 1 1 | 2.57 4.05 1.19 2.83 3.57 3.30 1.29 | 16 3 19 38 37 18 20 | 2 3 1 0 0 12 | 0 0 0 0 0 0 0 0 0 0 0 0 0 0 | 0 1 0 2 3 5 0 | 65.1 35.0 13.1 37.2 63.2 53.0 60.0 28.0 | 4 2 1 2 5 4 4 2 | 15 0 21 16 16 15 | 35 17 12 6 8 21 24 29 8 | 30 17 10 6 5 20 21 22 4 | 7 0 0 1 4 6 7 | 7 2 1 0 2 4 3 2 | 27 13 12 4 22 22 30 8 | 65 77 42 16 36 68 54 82 26 | 12 0 1 0 0 3 7 4 | 0 0 1 0 0 0 1 1 | .216 .188 .200 .204 .162 .227 .235 .205 .206 |
| McMahon, H Milacki, B Molina, D Mooney, S Mullenbach, M Nigro, F | 0 1 3 0 6 1 2 2 2 3 1 1 0 0 | 2.57 4.05 1.19 2.83 3.57 3.30 1.29 0.00 | 16 3 19 38 37 18 20 | 2 3 1 0 0 12 0 | 0 0 0 0 0 0 0 0 0 0 0 0 0 0 0 0 | 0 1 0 2 3 5 0 0 | 65.1 35.0 13.1 37.2 63.2 53.0 60.0 28.0 | 4 2 1 2 5 4 4 2 | 15 0 21 64 15 15 0 | 35 17 12 6 8 21 24 29 8 | 30 17 10 6 5 20 21 22 4 | 7 0 0 1 4 6 7 0 | 7 2 1 0 2 4 3 2 1 | 27 13 12 4 4 22 22 22 30 8 | 65 77 42 16 36 68 54 82 26 | 12 0 1 0 0 3 7 4 1 | 0 0 1 0 0 0 1 1 | .216 .188 .200 .204 .162 .227 .235 .205 .206 .000 |
| McMahon, H Milacki, B Molina, D Mooney, S Mullenbach, M Nigro, F Nowlin, J | 0 1 3 0 6 1 2 2 2 3 1 1 0 0 | 2.57 4.05 1.19 2.83 3.57 3.30 1.29 0.00 4.40 | 16 3 19 38 37 18 20 1 | 2 3 1 0 0 12 0 0 3 | 0 | 0 1 0 2 3 5 0 0 0 | 65.1 35.0 13.1 37.2 63.2 53.0 60.0 28.0 1.0 | 4 2 1 2 5 4 4 2 | 15 0 21 64 16 15 22 0 | 35 17 12 6 8 21 24 29 8 0 7 | 30 17 10 6 5 20 21 22 4 0 | 7 0 0 1 4 6 7 0 | 7 2 1 0 2 4 3 2 1 0 | 27 13 12 4 4 22 22 30 8 2 | 65 77 42 16 36 68 54 82 26 2 | 12 0 1 0 0 3 7 4 | 0 0 1 0 0 0 1 1 | 216 .188 .200 .204 .162 .227 .235 .205 .206 .000 .241 |
| McMahon, H Milacki, B Molina, D Mooney, S Mullenbach, M Nigro, F Nowlin, J Olsen, J | 0 1 3 0 6 1 2 2 2 3 1 1 0 0 1 1 | 2.57 4.05 1.19 2.83 3.57 3.30 1.29 0.00 4.40 4.76 | 16 3 19 38 37 18 20 1 3 16 | 2 3 1 0 0 12 0 3 3 | 0 | 0 1 0 2 3 5 0 0 0 | 65.1 35.0 13.1 37.2 63.2 53.0 60.0 28.0 1.0 14.1 22.2 | 4 2 1 2 5 4 4 2 | 15 0 21 64 16 15 22 0 | 35 17 12 6 8 21 24 29 8 0 7 | 30 17 10 6 5 20 21 22 4 0 7 | 7 0 0 1 4 6 7 0 0 | 7 2 1 0 2 4 3 2 1 0 0 | 27 13 12 4 4 22 22 30 8 2 7 | 65 77 42 16 36 68 54 82 26 2 22 30 | 12 0 1 0 0 3 7 4 1 1 4 | 0 0 1 0 0 0 1 1 0 0 | 216 .188 .200 .204 .162 .227 .235 .205 .206 .000 .241 .242 |
| McMahon, H Milacki, B Molina, D Mooney, S Mullenbach, M Nigro, F Nowlin, J Olsen, J Palm, T | 0 1 3 0 6 1 2 2 2 3 1 1 0 0 1 1 1 1 0 0 | 2.57 4.05 1.19 2.83 3.57 3.30 1.29 0.00 4.40 4.76 4.50 | 16 3 19 38 37 18 20 1 3 16 35 | 2 3 1 0 0 12 0 0 3 3 2 | 0 0 0 0 0 0 0 0 0 0 0 0 0 0 0 0 0 0 0 | 0 1 0 2 3 5 0 0 0 0 | 65.1 35.0 13.1 37.2 63.2 53.0 60.0 28.0 14.1 22.2 52.0 | 4 2 1 2 5 4 4 2 | 15 0 21 64 16 15 22 0 3 | 35 17 12 .6 .8 .21 .24 .29 .8 .0 .7 .13 | 30 17 10 6 5 20 21 22 4 0 7 12 26 | 7 0 0 1 4 6 7 0 0 2 | 7 2 1 0 2 4 3 2 1 0 0 | 27 13 12 4 4 22 22 30 8 2 7 8 | 65 77 42 16 36 68 54 82 26 2 22 30 39 | 12 0 0 0 0 3 7 4 1 1 4 7 | 0 0 1 0 0 0 1 1 0 0 | 216 .188 .200 .204 .162 .227 .235 .205 .206 .000 .241 .242 .290 |
| McMahon, H Milacki, B Molina, D Mooney, S Mullenbach, M Nigro, F Nowlin, J Olsen, J Palm, T. Perez, S | 0 1 3 0 6 1 2 2 2 3 1 1 0 0 1 1 1 1 0 0 0 0 | 2.57 4.05 1.19 2.83 3.57 3.30 1.29 0.00 4.40 4.76 4.50 2.35 | 16 3 19 38 37 18 20 1 3 16 35 6 | 2 3 1 0 0 12 0 0 3 3 3 2 | 0 0 0 0 0 0 0 0 0 0 0 0 0 0 0 0 0 0 0 | 0 1 0 2 3 5 0 0 0 0 | 65.1 35.0 13.1 37.2 63.2 53.0 60.0 28.0 1.0 14.1 22.2 52.0 7.2 | 4 2 1 2 5 4 4 2 1 2 5 | 15 0 21 64 16 15 22 0 3 22 88 7 | 35 17 12 6 8 21 24 29 8 0 7 13 32 2 | 30 17 10 6 5 20 21 22 4 0 7 12 26 | 7 0 0 1 4 6 7 0 2 0 2 | 7 2 1 0 2 4 3 2 1 0 0 0 1 8 | 27 13 12 4 4 22 22 30 8 2 7 8 | 65 77 42 16 36 68 54 82 26 2 22 30 39 6 | 12 0 0 0 0 3 7 4 1 1 4 7 | 0 0 1 0 0 0 1 1 0 0 0 | 216 .188 .200 .204 .162 .227 .235 .205 .206 .000 .241 .242 .290 .250 |
| McMahon, H Milacki, B Molina, D Mooney, S Mullenbach, M Nigro, F Nowlin, J Olsen, J Palm, T Perez, S, Povich, C | 0 1 3 0 6 1 2 2 2 3 1 1 0 0 1 1 1 1 0 0 0 0 6 8 | 2.57 4.05 1.19 2.83 3.57 3.30 1.29 0.00 4.40 4.76 4.50 2.35 4.46 | 16 3 19 38 37 18 20 1 3 16 35 6 | 2 3 1 0 0 12 0 0 3 3 3 2 1 16 | 0 0 0 0 0 0 0 0 0 0 0 0 0 0 0 0 0 0 0 | 0 1 0 2 3 5 0 0 0 0 0 | 65.1 35.0 13.1 37.2 63.2 53.0 60.0 28.0 14.1 22.2 52.0 7.2 | 4 2 1 2 5 4 4 2 1 2 5 | 15 0 21 64 16 15 22 0 3 22 68 7 | 35 17 12 6 8 21 24 29 8 0 7 13 32 2 | 30 17 10 6 5 20 21 22 4 0 7 12 26 2 | 7 0 0 1 4 6 7 0 2 0 2 1 9 | 7 2 1 0 0 2 2 2 4 4 3 3 2 2 0 0 0 0 0 0 0 0 0 0 0 0 0 0 0 0 | 27 13 12 4 4 22 22 30 8 2 7 8 26 | 65 77 42 16 36 68 54 82 26 2 22 30 39 6 | 12 0 0 0 0 0 0 0 7 7 7 4 4 4 4 4 4 0 0 0 0 | 0 0 1 0 0 0 1 1 0 0 0 0 | 216 188 200 204 162 227 235 205 206 000 241 242 290 250 234 |
| McMahon, H Milacki, B Molina, D Mooney, S Mullenbach, M Nigro, F Nowlin, J Olsen, J Palm, T Perez, S Povich, C Rijo, L | 0 1 3 0 6 1 2 2 2 3 1 1 0 0 1 1 1 1 0 0 0 0 6 8 0 4 | 2.57 4.05 1.19 2.83 3.57 3.30 1.29 0.00 4.40 4.76 4.50 2.35 4.46 10.80 | 16 3 19 38 37 18 20 1 3 16 35 6 | 2 3 1 0 0 12 0 0 3 3 3 2 | 0 | 0 1 0 2 3 5 0 0 0 0 0 0 | 65.1 35.0 13.1 37.2 63.2 53.0 60.0 28.0 1.0 14.1 22.2 52.0 7.2 78.2 15.0 | 4 2 1 2 5 4 4 2 1 2 5 | 15 0 21 64 16 15 22 0 3 22 28 7 | 35 17 12 6 8 21 24 29 8 0 7 13 32 2 47 | 30 17 10 6 5 20 21 22 4 0 7 12 26 2 39 | 7 0 0 1 4 6 7 0 2 0 2 1 9 | 7 2 1 0 2 4 3 2 1 0 0 0 1 8 | 27 13 12 4 4 22 22 22 30 8 8 26 26 | 65 77 42 16 36 68 54 82 26 22 30 39 6 | 12 0 0 0 0 0 0 0 7 7 7 4 4 4 4 4 4 4 4 4 4 | 0 0 1 0 0 0 0 1 1 1 0 0 0 0 0 | 216 188 200 204 162 227 235 205 206 000 241 242 290 250 234 353 |
| McMahon, H Milacki, B Molina, D Mooney, S Mullenbach, M Nigro, F Nowlin, J Olsen, J Palm, T Perez, S Povich, C Rijo, L Rodriguez, M | 0 1 3 0 6 1 2 2 2 3 1 1 0 0 1 1 1 1 0 0 0 0 6 8 0 4 2 1 | 2.57 4.05 1.19 2.83 3.57 3.30 1.29 0.00 4.40 4.76 4.50 2.35 4.46 10.80 3.36 | 16 3 19 38 37 18 20 1 3 16 35 6 16 6 | 2 3 1 0 0 12 0 0 3 3 2 1 16 6 | 0 | 0 1 0 2 3 5 0 0 0 0 0 0 0 | 65.1 35.0 13.1 37.2 63.2 53.0 60.0 28.0 1.0 14.1 22.2 52.0 7.2 78.2 15.0 56.1 | 4 2 2 1 1 2 5 5 4 4 4 2 2 2 5 5 5 7 7 2 2 4 4 4 4 4 5 6 6 6 6 6 6 6 6 6 6 6 6 6 6 | 15 0 21 64 16 15 22 0 3 22 88 7 | 35 17 12 6 8 21 24 29 8 0 7 13 32 2 4 47 20 25 | 30 17 10 6 5 20 21 22 4 0 7 7 12 26 2 39 18 | 7 0 0 1 4 6 7 0 0 2 0 2 1 1 9 2 1 1 | 7 2 1 0 0 2 2 2 4 4 3 3 2 2 0 0 0 0 0 0 0 0 0 0 0 0 0 0 0 0 | 27 13 12 4 4 22 22 30 8 8 2 7 7 8 26 26 | 65 77 42 16 36 68 54 82 26 22 30 39 6 | 12 0 0 0 0 0 0 3 3 7 7 4 4 4 4 4 4 4 4 4 4 4 1 1 1 1 1 1 1 | 0 0 1 0 0 0 0 1 1 1 0 0 0 0 0 0 0 0 0 0 | 216 188 200 204 162 227 235 205 206 000 241 242 290 250 234 353 225 |
| McMahon, H Milacki, B Molina, D Mooney, S Mullenbach, M Nigro, F Nowlin, J Olsen, J Palm, T Perez, S Povich, C Rijo, L Rodriguez, M Rodriguez, O | 0 1 3 0 6 1 2 2 2 3 1 1 0 0 1 1 1 1 1 0 0 0 0 0 6 8 0 4 2 1 4 1 | 2.57 4.05 1.19 2.83 3.57 3.30 1.29 0.00 4.40 4.76 4.50 2.35 4.46 10.80 3.36 2.97 | 16 3 19 38 37 18 20 1 3 16 35 6 16 39 26 | 2 3 1 0 0 12 0 0 3 3 3 2 1 16 6 | 0 | 0 1 0 2 3 5 0 0 0 0 0 0 0 0 | 65.1 35.0 13.1 37.2 63.2 53.0 60.0 28.0 1.0 14.1 22.2 52.0 7.2 78.2 15.0 56.1 60.2 | 4 4 2 2 1 1 1 2 2 5 5 4 4 4 2 2 2 5 5 7 7 2 4 4 4 4 | 155 155 160 164 165 165 175 175 175 175 175 175 175 17 | 35 17 12 6 8 8 21 24 29 8 0 7 13 32 2 47 20 25 23 | 30 17 10 6 5 20 21 22 4 0 7 12 26 2 39 18 21 22 | 7 0 0 1 4 6 7 0 0 2 0 2 1 9 2 1 3 | 7 2 1 0 2 4 3 2 2 1 0 0 0 1 1 1 8 8 0 3 3 3 3 3 1 1 1 1 1 1 1 1 1 1 1 1 1 1 | 27 13 12 4 4 22 22 30 8 2 7 7 8 26 9 24 26 | 655 777 422 166 366 688 544 266 222 222 300 399 6 67 75 | 122 00 00 11 12 12 12 12 12 12 12 12 12 12 12 12 | 0 0 1 0 0 0 0 1 1 0 0 0 0 0 0 0 0 0 0 0 | 216 188 200 204 162 227 235 205 206 000 241 242 290 250 234 353 225 207 |
| McMahon, H Milacki, B Molina, D Mooney, S Mullenbach, M Nigro, F Nowlin, J Olsen, J Palm, T. Perez, S Povich, C Rijo, L Rodriguez, M Rodriguez, O Rozek, A | 0 1 3 0 6 1 2 2 2 3 1 1 0 0 0 1 1 1 1 1 1 0 0 6 8 8 0 4 2 1 4 1 7 6 | 2.57 4.05 1.19 2.83 3.57 3.30 1.29 0.00 4.40 4.76 4.50 2.35 4.46 10.80 3.36 2.97 4.83 | 16 3 19 38 37 18 20 1 3 16 35 6 16 6 39 26 | 2 3 1 0 0 0 12 0 0 3 3 3 2 1 1 6 6 6 1 1 6 | 0 | 0 1 0 2 3 5 0 0 0 0 0 0 0 | 65.1 35.0 13.1 37.2 63.2 53.0 60.0 28.0 14.1 22.2 52.0 78.2 15.0 56.1 60.2 | 4 4 2 2 1 1 1 2 2 5 5 5 5 7 7 2 4 4 4 7 7 | 1.5 1.5 1.0 1.1 1.4 1.6 1.5 1.5 1.5 1.5 1.5 1.5 1.5 1.5 | 35 17 12 6 8 8 21 24 29 8 0 7 13 32 2 47 20 25 23 45 | 30 17 10 6 5 20 21 22 4 0 7 12 26 2 39 18 21 20 39 | 7 0 0 1 4 6 7 0 0 2 0 2 1 9 2 13 6 14 | 7 2 1 0 0 2 2 2 4 4 3 3 2 2 0 0 0 0 0 0 0 0 0 0 0 0 0 0 0 0 | 27 13 12 4 4 22 22 30 8 2 7 7 8 26 9 24 26 25 | 655 777 422 166 368 688 822 266 222 222 227 107 117 67 75 688 | 122 0 0 1 1 0 0 0 0 3 3 3 3 4 4 4 4 4 4 4 4 4 4 4 4 | 0 0 1 0 0 0 0 1 1 1 0 0 0 0 0 0 0 0 0 0 | 216 188 200 204 162 227 235 205 206 000 241 242 290 250 234 353 225 207 265 |
| McMahon, H Milacki, B Molina, D Mooney, S Mullenbach, M Nigro, F Nowlin, J Olsen, J Palm, T Perez, S Povich, C Rijo, L Rodriguez, M Rodriguez, M Shreve, R | 0 1 3 0 6 1 2 2 2 2 3 1 1 1 0 0 0 1 1 1 1 1 1 0 0 0 0 6 8 0 4 2 1 1 4 1 7 6 1 3 | 2.57 4.05 1.19 2.83 3.57 3.30 1.29 0.00 4.40 4.76 4.50 2.35 4.46 10.80 3.36 2.97 4.83 3.08 | 16 3 19 38 37 18 20 1 3 16 35 6 16 39 26 | 2 3 1 0 0 0 12 0 0 0 3 3 3 2 2 1 16 6 16 16 2 | 0 | 0 1 0 2 2 3 3 5 5 0 0 0 0 0 0 0 0 0 0 0 0 0 0 0 0 | 65.1 35.0 13.1 37.2 63.2 53.0 60.0 28.0 14.1 22.2 78.2 78.2 15.0 60.2 7.2 38.0 | 4 4 2 2 2 2 5 5 5 7 7 7 2 2 4 4 7 7 2 2 2 1 1 2 2 2 2 1 1 1 2 2 2 2 3 5 5 1 4 4 4 4 4 4 4 4 4 4 4 4 4 4 4 4 4 | 1.5 1.5 1.5 1.5 1.6 1.6 1.5 1.5 1.5 1.5 1.5 1.5 1.5 1.5 | 35 17 12 6 8 21 24 29 8 0 7 13 32 2 47 20 25 23 45 21 | 30 17 10 6 5 20 21 22 4 0 7 12 26 2 39 18 21 20 39 18 | 7 0 0 1 4 6 6 7 0 0 2 2 0 2 1 9 2 1 3 6 6 1 1 1 9 1 1 9 1 1 9 1 1 1 1 1 1 1 1 | 7 2 1 0 2 4 4 3 3 2 1 1 0 0 0 0 0 1 1 0 0 0 0 0 0 0 1 | 27 13 12 4 4 4 22 22 30 8 8 2 7 8 26 3 26 29 29 20 21 21 21 22 22 22 22 22 22 22 22 22 22 | 655 777 422 166 366 882 266 22 222 300 399 6775 755 688 39 | 122 122 122 122 122 122 122 122 122 122 | 0 0 1 0 0 0 0 1 1 1 0 0 0 0 0 0 1 0 | 216, 188, 200, 204, 162, 227, 235, 205, 206, 000, 241, 242, 290, 250, 234, 353, 225, 207, 265, 207, 265, 207, |
| McMahon, H Milacki, B Molina, D Mooney, S Mullenbach, M Nigro, F Nowlin, J Olsen, J Palm, T Perez, S Povich, C Rijo, L Rodriguez, M Rodriguez, O Rozek, A Shreve, R Stankiewicz, J | 0 1 3 0 6 1 2 2 2 2 3 1 1 1 0 0 1 1 1 1 1 1 0 0 6 8 0 4 2 1 4 1 7 6 1 3 2 4 | 2.57 4.05 1.19 2.83 3.57 3.30 1.29 0.00 4.40 4.76 4.50 2.35 4.48 3.36 3.38 5.86 | 16 3 3 38 38 37 18 8 20 1 1 1 1 1 1 1 1 1 1 1 1 1 1 1 1 1 1 | 2 3 1 0 0 0 12 0 0 0 3 3 3 2 2 1 1 6 6 1 1 6 1 6 1 1 6 1 1 6 1 1 1 1 | 0 | 0 1 0 2 2 3 3 5 5 0 0 0 0 0 0 0 0 0 0 0 0 0 0 0 0 | 65.1 35.0 13.1 37.2 63.2 53.0 60.0 28.0 1.0 14.1 22.2 52.0 78.2 55.1 15.0 60.2 72.2 38.0 43.0 | 4 4 2 2 2 2 5 5 5 7 7 2 2 4 4 4 4 5 5 5 5 5 5 5 5 5 5 5 5 5 5 | 15 0 0 11 14 4 6 6 5 5 7 7 7 11 14 4 8 8 16 6 7 7 | 35 17 12 6 8 21 24 29 8 0 7 7 13 32 2 47 20 25 23 45 21 28 | 30 17 10 6 5 20 21 22 4 0 7 12 26 2 39 18 21 20 39 18 21 20 21 22 23 24 26 27 28 29 29 20 20 20 20 20 20 20 20 20 20 20 20 20 | 7 0 0 1 4 6 7 0 0 2 2 1 9 2 13 6 14 14 12 15 15 16 16 16 17 17 18 18 18 18 18 18 18 18 18 18 18 18 18 | 7 2 1 0 2 4 3 3 2 1 0 0 0 1 1 8 0 0 0 1 1 1 1 1 1 1 1 1 1 | 27 13 12 4 22 22 30 8 26 3 26 9 24 25 25 26 | 655 777 422 166 366 688 822 266 2 222 222 300 107 755 688 399 37 | 122 122 122 122 122 122 122 122 122 122 | 0 0 0 0 0 0 0 0 1 1 0 0 0 0 0 0 0 1 1 0 | 216 188 200 204 162 227 235 205 206 000 241 242 290 250 234 353 225 207 265 207 265 207 265 207 265 207 265 275 275 275 275 275 275 275 275 275 27 |
| McMahon, H Milacki, B Molina, D Mooney, S Mullenbach, M Nigro, F Nowlin, J Olsen, J Palm, T Perez, S Povich, C Rijo, L Rodriguez, M Rodriguez, O Rozek, A Shreve, R Stankiewicz, J Swain, M | 0 1 3 0 6 1 2 2 2 2 3 1 1 1 0 0 0 1 1 1 1 1 1 0 0 0 0 6 8 0 4 2 1 1 4 1 7 6 1 3 | 2.57 4.05 1.19 2.83 3.57 3.30 1.29 0.00 4.40 4.76 4.50 2.35 4.46 10.80 3.36 2.97 4.83 3.08 5.86 6.15 | 16 3 19 38 37 18 20 1 3 16 35 6 16 39 26 | 2 3 1 0 0 0 12 0 0 0 3 3 3 2 2 1 16 6 16 16 2 | 0 | 0 1 0 2 3 5 0 0 0 0 0 0 0 0 0 0 0 0 0 0 0 0 0 0 | 65.1 35.0 13.1 37.2 63.2 53.0 60.0 28.0 14.1 22.2 78.2 78.2 15.0 60.2 7.2 38.0 | 4 4 2 2 2 2 5 5 5 7 7 2 2 4 4 4 4 5 5 5 5 5 5 5 5 5 5 5 5 5 5 | 15 0 0 1 1 1 1 1 1 1 1 1 1 1 1 1 1 1 1 1 | 35 17 12 6 8 21 24 29 8 0 7 13 32 2 47 20 25 23 45 21 | 30 17 10 6 5 20 21 22 4 0 7 12 26 2 39 18 21 20 39 18 | 7 0 0 1 4 6 6 7 0 0 2 2 0 2 1 9 2 1 3 6 6 1 1 1 9 1 1 9 1 1 9 1 1 1 1 1 1 1 1 | 7 2 1 0 2 4 4 3 3 2 1 1 0 0 0 0 0 1 1 0 0 0 0 0 0 0 1 | 27 13 12 4 4 4 22 22 30 8 8 2 7 8 26 3 26 29 29 20 21 21 21 22 22 22 22 22 22 22 22 22 22 | 655 777 422 166 366 882 266 22 222 300 399 6775 755 688 39 | 122 122 122 122 122 122 122 122 122 122 | 0 0 0 1 0 0 0 0 1 1 0 0 0 0 0 1 1 0 | 216, 188, 200, 204, 162, 227, 235, 205, 206, 000, 241, 242, 290, 250, 234, 353, 225, 207, 265, 207, 265, 207, |



LOW-A FORT MYERS

FOR MYERS MIGHTY MUSSELS 14400 Six Mile Cypress Parkway

Low-A Southeast (32nd year / 3rd in Low-A) 2022 Record: 69-59 (1st in West)

Fort Myers, FL 33912 (239) 768-4210 FAX: (239) 768-4211

| President | Chris Peters |
|--|--------------------|
| General Manager/Director of Operations | Judd Loveland |
| Media Relations Manager/Broadcaster | John Vittas |
| StadiumWilliam | H. Hammond Stadium |
| Capacity | 8,730 |
| | -, |

Dunedin in the first round of the playoffs...led the Mighty Mussels to

| Manager | Brian Meyer |
|------------------------------------|---------------|
| Hitting Coach | Rayden Sierra |
| Assistant Hitting Coach | |
| Pitching Coaches | |
| Athletic Trainers | |
| Strength and Conditioning Coach. | Sarah Szuba |
| Coordinator, Baseball Technology . | Byron Oliver |



BRIAN MEYER MANAGER

Born May 28, 1982 in Cincinnati, OH... grew up in Cleveland...wife, Ashley... son. Walker...enters his fourth year in the Twins organization and third at the helm in Fort Myers...in 2022, was named the Florida State League Manager of the Year by Minor League Baseball after guiding the Mighty Mussels to a 69-59 finish and the FSL West Division First Half Title: the club fell to

| | | RECORD AS | MANA | GER | | | |
|---------|--------------|---------------|------|-----|------|-----------------|---|
| Year | Club | League | W | L | Pct. | Finish | |
| 2021 | Fort Myers | Low-A | 60 | 54 | .526 | 3rd in division | _ |
| 2022 | Fort Myers | Florida State | 69 | 59 | .539 | 1st in division | |
| Minor L | eague Totals | | 129 | 113 | .533 | | _ |

POSTSEASON PLAY

| Year | Club | League | W | L | Pct. | Finish |
|--------|--------------|---------------|---|---|------|---------------|
| 2022 | Fort Myers | Florida State | 1 | 2 | .333 | Lost in Semis |
| Postse | eason Totals | | 1 | 2 | .333 | |

a 60-54 record and third-place finish in the Low-A Southeast Division in 2021, his first professional managerial post...was due to be the hitting coach for the Mighty Mussels in 2020 prior to the cancellation of the minor league season...joined the Twins organization after 13 years in the collegiate ranks, where he coached three All-Americans, 17 players chosen in the First-Year Player Draft and 42 all-conference honorees...spent three seasons (2017-19) as an assistant coach at Butler University, following a five-year stint (2012-16) as director of baseball operations at Tulane University...in two seasons as assistant coach at Wright State (2010-11), the Raiders won consecutive Horizon League titles and qualified for the 2011 NCAA Tournament...began his coaching career from 2007-09 as hitting coach and recruiting coordinator at his alma mater, Otterbein University in Westerville, OH...2007 Otterbein team qualified for NCAA tournament after winning the Ohio Athletic Conference title...was selected as a member of USA Baseball's NTIS Task Force from 2015-2019...was a three-year starter at second base for Otterbein, capturing the 2003 Ohio Athletic Conference Championship.



JARED GAYNOR PITCHING COACH

Born July 20, 1992 in Cave Creek, AZ... enters his fifth year as a pitching coach in the Twins organization and second straight with Fort Myers, after working with FCL Twins pitchers in 2021, DSL Twins pitchers in 2020 and with Low-A Cedar Rapids in 2019...the Mighty Mussels led all Low-A clubs with a 3.51 ERA and a 1.21 WHIP in 2022...pitched

collegiately at South Mountain Community College (Phoenix, AZ) and George Mason University, where he earned his bachelor's degree in health management in 2014...worked as a pitching coach and strength coach at Arizona Christian University from 2017-18...earned a master's degree in Education: Sport Leadership from Virginia Commonwealth University in 2019...served as the Director of Baseball Operations for VCU during his time there (2018-19)...pitched professionally in the independent ranks from 2014-17, spending time in the American Association, United Shore League and Atlantic League.



RAYDEN SIERRA HITTING COACH

Born April 10, 1994 in Boca Chica, Dominican Republic...enters his third season with the Twins organization and second straight as hitting coach with Fort Myers, after being hired as the Mighty Mussels' assistant hitting and development coach in April 2021...prior to joining the Twins, served as hitting and outfield coach at Florida

SouthWestern State College in Fort Myers in 2021 and as a coach at Volunteer State Community College in Gallatin, TN in 2020...an outfielder, Sierra played at Broward (FL) College and Cumberland (TN) University...was named Mid-South Conference Player of the Year in 2018 as a senior at Cumberland... also spent one season in the professional ranks, appearing in 29 games for the Schaumburg Boomers of the independent Frontier League in 2019.



RICHARD SALAZAR PITCHING COACH

Born October 6, 1981 in Caracas, V7...wife. Yessica...daughter, Stephanie Sophia and son. Richard Ignacio...begins his sixth year with the Twins and his first with Fort Myers, after spending the last two seasons with Cedar Rapids...in 2022, the Kernels ranked third in High-A with a 3.66 team ERA...in 2021, Kernels hurlers led High-A with a 3.88 ERA

and ranked fourth with 1,303 strikeouts...was slated to be the pitching coach for Rookie-Elizabethton in 2020 prior to the cancellation of the minor league season...was the pitching coach for Elizabethton in 2019...split 2018 between Double-A Chattanooga and the GCL Twins...pitched for Spain in the 2013 World Baseball Classic, working 5.0 scoreless innings...13th-round draft choice by Baltimore in 2001 out of Miami Dade Community College...pitched six seasons in the Orioles system, going 16-9 with a 3.78 ERA in 180 minor league appearances...also pitched 16 years in the Venezuelan Winter League (appearing in the 2015 Caribbean Series for Venezeula) and 10 seasons of independent ball (2008-17).



ASSISTANT HITTING COACH

Is from Puerto La Cruz. Venezuela...wife. Chelsie...enters his second season in the Twins organization, after serving as a Florida Complex League Twins hitting coach in 2022...has an extensive coaching résumé, particularly at the college level... previously served as hitting/infield coach at Texas A&M International University

(2020-21), as hitting/infield coach and director of player development at Northwestern Oklahoma State University (2017-20) and as hitting/infield coach at Murray State (OK) College...also spent a season as head baseball coach at Marietta (OK) High School...he earned his bachelor's degree from Clarke University, where he also served as a volunteer coach, and his master's from Northwestern Oklahoma State.

| | 20 |)22 | FC | PRT | MY | ER | S F | INA | L ST | ATI | STI | CS | | | | |
|--|---|---|---|--|--|---|---|--|--|---|---|--|---|--|---|--|
| LAYER | AVG | G | AB | R | Н | 2B | 3B | HR RE | SI SF | SH H | BP B | B SO | SB | CS | Е | 01 |
| guiar, C | .243 | 44 | 140 | 21 | 34 | 9 | 2 | 10 2 | | 0 | | 9 66 | 3 | 6 | 0 | .2 |
| aez. L | .215 | 66 | 177 | 29 | 38 | 2 | 2 | 1 2 | | 0 | 2 2 | | 20 | 3 | 1 | .3 |
| aez, N | .288 | 16 | 52 | 7 | 15 | 4 | 0 | 3 1 | | 0 | | 4 15 | 20 | 1 | | 3 |
| | | 2 | 7 | 3 | 2 | 0 | 0 | | 3 0 | 0 | | 2 2 | 0 | 1 | V. | 4 |
| eckham, T | 286 | | | | | 18 | | | | | | ۲ عحم | | V | V. | |
| ardenas, N | 261 | 99 | 310 | 42 | 81 | 10 | 1 | 9 4 | 3 3 | 0 | | 3 70 | ····۲4·· | <u>S</u> | 8 | |
| avaco, K | 231 | 99 | 368 | 34 | 85 | 18 | 5 | | | 0 | . 2 . 2 | | 7 | 4 | 21. | 2 |
| espedes, R | .290 | 74 | 255 | 33 | 74 | 15 | 0 | 4 2 | | 0 | 4 1 | 757. | ······ ɨ·· | Ì | 3. | .3 |
| edko, K | .318 | 26 | 88 | 19 | 28 | 5 | 1 | 2 1 | 6 3 | 0 | 11 | | 4 | l | 2 | 4 |
| eliz, J | .167 | 7 | 24 | 3 | 4 | 2 | 0 | | 1 0 | 0 | | 2 6 | 0 | 0 | 1. | 2 |
| uffins, Z | .143 | 9 | 21 | 2 | 3 | 1 | 0 | 1 | 3 0 | 0 | . 1 | 5 11 | 1 | 1 | 0 | 3 |
| liller, N | .211 | 108 | 383 | 62 | 81 | 12 | . 4 | 2 2 | 4 4 | 0 | 6 7 | 6 110 | 23 | 7 | 7 | .3 |
| euse, D | .211 | 31 | 90 | 15 | 19 | 3 | 0 | | 6 0 | 0 | 1 1 | | 2 | 4 | 0 | .3 |
| igro, F | .125 | 4 | 8 | 1 | 1 | 0 | 0 | | 0 0 | 0 | | 6 6 | 1 | 1 | 0 | .5 |
| livar, R | .222 | 3 | 9 | 0 | 2 | 0 | 0 | | 1 0 | 0 | | 1 3 | 0 | 0 | 0 | .3 |
| rtega, J | 1.000 | 1 | 1 | 0 | 1 | 0 | 0 | | 2 0 | 0 | | 0 0 | 0 | 0 | 0 | |
| zoria, D | .264 | 47 | 129 | 22 | 34 | 5 | 0 | 1 1 | 2 1 | 0 | 1 1 | | 17 | 3 | 6 | .3 |
| | | | 258 | | | 20 | 1 | | | | 14 2 | | 32 | ÿ | 10 | 3 |
| erez, M | .225 | 81 | | 43 | 58 | | | | | 0 | | | | | TÖ | |
| oberto, N | .145 | 26 | 83 | 10 | 12 | 2 | 1 | | 9 0 | 0 | | 543. | 0 | ñ | Ŭ. | 2 |
| odriguez, A | .250 | <u>1</u> | 4 | 0 | 1 | 0 | 0 | | 1 0 | 0 | | 0 1 | 0 | <u>0</u> | Ō. | 2 |
| odriguez, E | .272 | 47 | 136 | 35 | 37 | 5 | 3 | 9 2 | 52 | 0 | 4 5 | | 11 | 5 | 2 | 4 |
| osario, K | .239 | 109 | 373 | 53 | 89 | 21 | 3 | 12 4 | 6 1 | 0 | 11 3 | 4 136 | 7 | 2 | 9 | 3 |
| oss, B | .257 | 22 | 74 | 17 | 19 | 5 | 0 | 3 1 | 3 1 | 0 | 11 | 3 19 | 6 | 0 | 1 | 3 |
| ucker, J | .225 | 60 | 218 | 37 | 49 | 9 | 4 | 2 1 | | 0 | 6 3 | | 13 | 7 | 4 | .3 |
| ayre, A | .267 | 12 | 30 | 6 | 8 | 2 | 0 | | 4 1 | 0 | 0 1 | | 1 | 1 | 1 | .4 |
| chmidt, K | .244 | 28 | 90 | 8 | 22 | 4 | 0 | 4 2 | | 0 | | 7 24 | 0 | ñ | 2 | .2 |
| chobel, T | .242 | 28 | 99 | 11 | 24 | 3 | 0 | 1 1 | | 0 | 2 1 | | 6 | ⊻ 1 | [. | 3 |
| nith, L | .197 | 25 | 61 | 6 | 12 | | 0 | | 8 2 | 0 | | o 23 9 30 | V | | ا | 3 |
| | | 25 72 | 211 | 30 | 37 | 8 | 0 | 6 1 | o∠ 9 3 | 0 | | | 0 | 1 | 4 | 3 .3 |
| tum, D | .175 | | | | | | | <u>b</u> ī | ž <u>š</u> | | 74 | | | | 4. | |
| bina, M | 246 | 50 | 191 | 28 | 47 | 16 | 1 | 52 | | 0 | 0 2 | | 9 | 4 | 2 | 3 |
| ike, E | .257 | 13 | 35 | 2 | 9 | 0 | 0 | | 4 2 | 0 | | 3 6 | 4 | 2 | 0 | |
| AM TOTAL | .236 | 128 | 3925 | 579 | 926 | 196 | 28 | 101 49 | 0 41 | 0 | 86 57 | 4 1243 | 179 | 67 | 119 | .3 |
| TCHER | W L | ERA | G | GS | CGSHO | SV | IP | Н | R | ER | HR H | В ВВ | SO | WP | ВК | В |
| dams, T | 4 5 | | | 15 | 0 0 | 0 | 69.1 | | 28 | 27 | | 2 15 | 69 | | | |
| cala, J | 0 1 | 0.00 | 1 | 0 | 0 0 | 0 | 1.0 | | 1 | 0 | | 0 0 | 1 | | | |
| ria, D | 0 0 | | 2 | 0 | 0 0 | 0 | 3.0 | | 0 | 0 | | 0 2 | 4 | | | .0. |
| alazovic, J | | 18.00 | 4. | 0 | 0 0 | 0 | 2.0 | | 4 | 4 | | 1 2 | 4 | 0 | | 4 |
| | | | | | | | | | 4 | 4 | 1 | 1 / | 1 | | | .4 |
| arrington M | | | 21 | | | | | 20 | 25 | | 2 | 2 2 | 71 | | | 1 |
| arrington, M | 3 5 | 3.17 | 31 | 3 | 0 0 | 5 | 54.0 | 38 | 25 | 19 | | 3 25 | 71 | 4 | 0 | 1 |
| arrington, M oyle, M | 3 5 1 0 | 3.17 0.00 | 2 | 3 1 | 0 0 0 0 | 5 0 | 54.0 2.1 | 38 1 | 25 0 | 19 0 | 0 | 3 25 0 2 | 4 | 4 | 0 | .1 |
| arrington, M oyle, M ampbell, L | 3 5 1 0 0 1 | 3.17 0.00 10.80 | 2 4 | 3 1 0 | 0 0 0 0 0 0 | 5 0 0 | 54.0 2.1 3.1 |) 38 1 5 | 25 0 4 | 19 0 4 | 0 1 | 3 25 0 2 0 7 | 4 6 | 4 0 1 | 0 | .1 .3 |
| arrington, M byle, M ampbell, L | 3 5 1 0 0 1 6 2 | 3.17 0.00 10.80 3.84 | 2 4 14 | 3 1 0 10 | 0 0 0 0 0 0 0 0 | 5 0 | 54.0 2.1 3.1 61.0 | 38 1 5 62 | 25 0 4 29 | 19 0 4 26 | 0 1 4 | 3 25 0 2 0 7 2 11 | 4 6 42 | 4 0 1 | 0 1 0 2 | .1 .3 .2 |
| arrington, M byle, M ampbell, L arr, J | 3 5 1 0 0 1 6 2 | 3.17 0.00 10.80 3.84 | 2 4 | 3 1 0 | 0 0 0 0 0 0 | 5 0 0 | 54.0 2.1 3.1 61.0 | 38 1 5 62 | 25 0 4 29 | 19 0 4 | 0 1 4 | 3 25 0 2 0 7 | 4 6 | 4 0 1 | 0 1 0 2 | .1 .3 .2 |
| arrington, M byle, M ampbell, L arr, J leto, T | 3 5 1 0 0 1 6 2 0 0 | 3.17 0.00 10.80 3.84 3.68 | 2 4 14 | 3 1 0 10 | 0 0 0 0 0 0 0 0 | 5 0 0 0 | 54.0 2.1 3.1 61.0 14.2 | 38 1 5 62 12 | 25 0 4 29 8 | 19 0 4 26 | 0 1 4 1 | 3 25 0 2 0 7 2 11 0 6 | 4 6 42 | 4 0 1 1 0 | 0 1 0 2 0 | .1 .3 .2 |
| arrington, M byle, M ampbell, L arr, J leto, T bbnak, R | 3 5 1 0 0 1 6 2 0 0 | 3.17 0.00 10.80 3.84 3.68 0.00 | 2 4 14 | 3 1 0 10 | 0 0 0 0 0 0 0 0 0 0 0 0 | 5 0 0 0 0 | 54.0 2.1 3.1 61.0 14.2 2.0 | 38 1 5 62 12 | 25 0 4 29 8 0 | 19 0 4 26 6 | 0 1 4 1 | 3 25 0 2 0 7 2 11 0 6 0 0 | 4 6 42 13 0 | 4 0 1 1 0 0 | 0 1 0 2 0 0 | .1 .3 .2 .2 |
| arrington, M byle, M ampbell, L arr, J leto, T bbnak, R ilow, B | 3 5 1 0 0 1 6 2 0 0 0 0 0 0 | 3.17 0.00 10.80 3.84 3.68 0.00 16.20 | 2 4 14 5 1 | 3 1 0 10 4 1 | 0 0 0 0 0 0 0 0 0 0 0 0 | 5 0 0 0 | 54.0 2.1 3.1 61.0 14.2 2.0 1.2 | 38 1 5 1 62 1 12 1 5 | 25 0 4 29 8 0 7 | 19 0 4 26 6 0 3 | 0 1 4 1 0 | 3 25 0 2 0 7 2 11 0 6 0 0 | 4 6 42 13 0 | 4 0 1 1 1 0 0 | 0 0 2 0 0 0 0 | .1 .3 .2 .2 .1 .4 |
| arrington, M pyle, M ampbell, L arr, J aeto, T bbnak, R olow, B scobar, A | 3 5 1 0 0 1 6 2 0 0 0 0 0 0 | 3.17 0.00 10.80 3.84 3.68 0.00 16.20 8.74 | 2 4 14 5 1 1 | 3 1 0 10 4 1 1 | 0 0 0 0 0 0 0 0 0 0 0 0 0 0 | 5 0 0 0 0 0 0 | 54.0 2.1 3.1 61.0 14.2 2.0 1.2 22.2 | 38 1 5 0 62 12 12 1 1 5 32 | 25 0 4 29 8 0 7 28 | 19 0 4 26 6 0 3 22 | 0 1 4 1 0 | 3 25 0 2 0 7 2 11 0 6 0 0 0 1 4 18 | 4 6 42 13 0 1 23 | 4 0 1 1 1 0 0 0 | 0 1 0 2 0 0 0 0 0 0 | .1 .3 .2 .2 .1 .4 |
| arrington, M pyle, M ampbell, L arr, J eto, T pbnak, R olow, B scobar, A | 3 5 1 0 0 1 6 2 0 0 0 0 0 0 0 1 2 1 | 3.17 0.00 10.80 3.84 3.68 0.00 16.20 8.74 1.50 | 2 4 14 5 1 1 19 | 3 1 0 10 4 1 1 0 5 | 0 0 0 0 0 0 0 0 0 0 0 0 0 0 0 0 | 5 0 0 0 0 0 0 1 | 54.0 2.1 3.1 61.0 14.2 2.0 1.2 22.2 24.0 | 38 1 5 62 12 12 1 5 32 12 | 25 0 4 29 8 0 7 28 5 | 19 0 4 26 6 0 3 22 4 | 0 1 4 1 0 1 2 | 3 25 0 2 0 7 2 11 0 6 0 0 0 1 4 18 1 6 | 4 6 42 13 0 1 23 | 4 0 1 1 1 1 1 1 1 1 1 1 1 1 1 1 1 1 1 1 | 0 1 1 0 2 2 0 0 0 0 0 0 | .1 .3 .2 .2 .1 .4 .3 |
| ırrington, M yıle, M Impbell, L ırr, J eto, T bhak, R low, B cobar, A sta, D ace, R | 3 5 1 0 0 1 6 2 0 0 0 0 0 0 0 1 2 1 4 3 | 3.17 0.00 10.80 3.84 3.68 0.00 16.20 8.74 1.50 4.45 | 2 4 14 5 1 1 19 5 33 | 3 1 0 10 4 1 1 | 0 0 0 0 0 0 0 0 0 0 0 0 0 0 0 0 0 0 | 5 0 0 0 0 0 0 1 0 | 54.0 2.1 3.1 61.0 14.2 2.0 1.2 22.2 24.0 56.2 | 38 1 5 0 62 1 12 1 1 5 32 1 12 60 | 25 0 4 29 8 0 7 28 5 | 19 0 4 26 6 0 3 22 4 28 | 0 1 4 1 0 1 2 1 4 | 3 25 0 2 0 7 2 11 0 6 0 0 1 4 18 1 6 6 27 | 4 6 42 13 0 1 23 33 74 | 4 0 1 1 1 0 0 0 3 1 3 | 0 1 1 0 2 0 0 0 0 0 0 1 2 0 | .1 .2 .2 .2 .1 .4 .3 .1 |
| rrrington, M yle, M impbell, L rr, J eto, T bhak, R low, B cobar, A sta, D ace, R ay, S | 3 5 1 0 1 6 2 0 0 0 0 0 0 0 0 0 1 2 1 4 3 0 0 | 3.17 0.00 10.80 3.84 3.68 0.00 16.20 8.74 1.50 4.45 0.00 | 2 4 14 5 1 1 19 5 33 | 3 1 0 10 4 1 1 0 5 3 | 0 | 5 0 0 0 0 0 0 1 0 2 | 54.0 2.1 3.1 61.0 14.2 2.0 1.2 22.2 24.0 56.2 3.0 | 38 1 5 62 12 12 5 32 32 12 60 | 25 0 4 29 8 0 7 28 5 36 | 19 0 4 26 6 0 3 22 4 28 | 0 1 4 1 0 1 2 1 4 0 | 3 25 0 2 0 7 2 11 0 6 0 0 0 1 4 18 1 6 6 27 0 0 | 4 6 42 13 0 1 23 33 74 | 4 0 1 1 1 1 1 1 1 1 1 1 1 1 1 1 1 1 1 1 | 0 1 0 0 0 0 0 0 0 0 0 0 0 0 0 0 0 0 0 0 | .1 .3 .2 .2 .1 .4 .3 .1 .2 |
| arrington, M yyle, M mmpbell, L rrr, J eto, T bhnak, R llolw, B cobar, A sta, D aoe, R ay, S ajjar, S | 3 5 1 0 1 6 2 0 0 0 0 0 0 0 0 0 1 2 1 4 3 0 0 | 3.17 0.00 10.80 3.84 3.68 0.00 16.20 8.74 1.50 4.45 0.00 2.47 | 2 4 14 5 1 1 19 5 33 1 | 3 1 0 10 4 1 1 0 5 3 1 | 0 0 0 0 0 0 0 0 0 0 0 0 0 0 0 0 0 0 0 | 5 0 0 0 0 0 0 0 1 0 2 0 | 54.0 2.1 3.1 61.0 14.2 2.0 1.2 22.2 24.0 56.2 3.0 43.2 | 38 1 5 62 12 1 1 5 32 1 12 60 1 | 25 0 4 29 8 0 7 28 5 36 0 | 19 0 4 26 6 0 3 22 4 28 0 | 0 1 4 1 0 1 2 1 4 0 3 | 3 25 0 2 0 7 2 11 0 6 0 0 1 1 4 18 1 6 6 27 0 0 2 22 | 49 642 13 0 1 23 33 74 5 | 4 0 1 1 1 1 1 1 1 1 1 1 1 1 1 1 1 1 1 1 | 0 0 1 0 0 0 0 0 0 0 0 0 0 0 0 0 0 0 0 0 | .1 .3 .2 .2 .1 .4 .3 .3 .1 .2 .0 |
| ırrington, M yle, M ımpbell, L ırr, J eto, T ıbnak, R low, B cobar, A sta, D ace, R ay, S ijiar, S cks, J | 3 5 1 0 0 1 6 2 0 0 0 0 0 0 0 1 2 1 4 3 0 0 0 2 2 2 5 3 | 3.17 0.00 10.80 3.84 3.68 0.00 16.20 8.74 1.50 4.45 0.00 2.47 2.98 | 2 4 14 5 1 1 19 5 33 1 12 36 | 3 1 0 10 4 1 1 0 5 3 1 12 0 | 0 0 0 0 0 0 0 0 0 0 0 0 0 0 0 0 0 0 0 | 5 0 0 0 0 0 0 0 1 0 2 0 0 | 54.0 2.1 3.1 61.0 14.2 2.0 1.2 22.2 24.0 56.2 3.0 43.2 51.1 | 38 1 5 62 12 1 5 32 12 60 1 25 | 25 0 4 29 8 0 7 28 5 36 0 14 32 | 19 0 4 26 6 0 3 22 4 28 0 12 | 0 1 4 1 0 1 2 1 4 0 3 3 | 3 25 25 20 2 20 7 2 11 10 6 6 0 0 1 4 18 1 6 6 27 0 0 2 22 22 1 22 1 22 1 | 49 642 13 0 11 23 33 74 5 71 | 4 0 1 1 1 0 0 0 0 3 1 3 1 4 4 6 3 6 6 6 7 8 8 8 8 8 8 8 8 8 8 9 8 8 8 8 8 8 8 8 | 0 1 1 0 2 2 0 0 0 0 0 0 0 0 0 0 0 0 0 0 | .1 .3 .2 .2 .1 .4 .3 .3 .1 .2 .0 .1 |
| rrington, M yle, M imphell, L irr, J eto, T bnak, R low, B cobar, A sta, D ace, R ay, S ace, R sy, S jijar, S cks, J les, K | 3 5 1 0 0 1 6 2 0 0 0 0 0 0 0 1 2 1 4 3 0 0 0 0 2 2 2 5 3 1 0 0 | 3.17 0.00 10.80 3.84 3.68 0.00 16.20 8.74 1.50 4.45 0.00 2.47 2.98 0.00 | 2 4 14 5 1 1 19 5 33 1 | 3 1 0 10 4 1 1 0 5 3 1 | 0 | 5 0 0 0 0 0 0 1 0 2 0 0 | 54.0 2.1 3.1 61.0 14.2 2.0 22.2 24.0 56.2 3.0 43.2 51.1 3.0 | 38 1 5 62 12 1 1 5 32 1 60 1 1 25 45 | 25 0 4 29 8 0 7 28 5 36 0 14 32 | 19 0 4 26 6 0 3 22 4 28 0 12 17 | 0 1 4 1 0 1 2 1 4 0 3 3 3 | 3 25 0 2 0 7 2 11 0 6 6 0 0 0 1 4 18 1 6 6 27 0 0 0 2 22 1 22 0 0 0 | 4 6 42 13 0 1 23 33 74 5 71 58 | 4 0 1 1 1 1 1 1 1 1 1 1 1 1 1 1 1 1 1 1 | 0 0 1 0 0 0 0 0 0 0 0 0 0 0 0 0 0 0 0 0 | .1 .2 .2 .1 .4 .3 .3 .1 .2 .0 .1 .2 |
| rrington, M yle, M imphell, L irr, J eto, T bnak, R low, B cobar, A sta, D ace, R ay, S ace, R sy, S jijar, S cks, J les, K | 3 5 1 0 0 1 6 2 0 0 0 0 0 0 0 1 2 1 4 3 0 0 0 2 2 2 5 3 | 3.17 0.00 10.80 3.84 3.68 0.00 16.20 8.74 1.50 4.45 0.00 2.47 2.98 0.00 0.00 | 2 4 14 5 1 19 5 33 31 12 36 1 | 3 1 0 10 4 1 1 0 5 3 1 12 0 | 0 | 5 0 0 0 0 0 0 0 1 0 2 0 0 | 54.0 2.1 3.1 61.0 14.2 2.0 1.2 22.2 24.0 56.2 3.0 43.2 51.1 3.0 4.0 | 38 1 5 62 12 1 1 5 32 1 16 16 10 11 25 45 45 2 | 25 0 4 29 8 0 7 28 5 36 0 14 32 0 | 19 0 4 26 6 0 3 22 4 28 0 12 17 0 | 0 1 4 1 0 1 2 1 4 0 3 3 3 0 | 3 25 0 2 0 7 2 11 0 6 6 0 0 0 1 4 18 1 6 6 27 0 0 0 2 22 1 22 0 0 0 0 0 0 0 0 0 0 0 0 | 4 6 42 13 0 1 23 33 74 5 71 58 | 4 0 1 1 1 1 1 1 1 1 1 1 1 1 1 1 1 1 1 1 | 0 1 0 2 2 0 0 0 0 0 0 0 0 0 0 0 0 0 0 0 | .1 .3 .2 .2 .2 .1 .4 .4 .3 .3 .2 .2 .2 .2 .1 .1 .1 .1 .1 .2 .2 .2 .2 .2 .2 .2 .2 .2 .2 .2 .2 .2 |
| rrrington, M yle, M mpbell, L rr, J sto, T bnak, R low, B cobar, A sta, D aca, B ay, S jijar, S cks, J resk, K ado, A | 3 5 1 0 0 1 6 2 0 0 0 0 0 0 1 2 1 4 3 0 0 0 2 2 2 5 3 1 0 0 0 1 1 1 1 1 | 3.17 0.00 10.80 3.84 3.68 0.00 16.20 8.74 1.50 4.45 0.00 2.47 2.98 0.00 | 2 4 14 5 1 19 5 5 33 1 12 36 1 1 | 3 1 0 10 4 1 1 0 5 3 1 12 0 | 0 | 5 0 0 0 0 0 0 1 0 2 0 0 | 54.0 2.1 3.1 61.0 14.2 2.0 22.2 24.0 56.2 3.0 43.2 51.1 3.0 | 38 1 5 62 12 12 5 32 12 60 11 25 45 45 12 | 25 0 4 29 8 0 7 28 5 36 0 14 32 | 19 0 4 26 6 0 3 22 4 28 0 12 17 0 0 | 0 1 4 1 0 1 2 1 4 0 3 3 3 | 3 25 0 2 0 7 2 11 0 6 6 0 0 0 1 4 18 1 6 6 27 0 0 0 2 22 1 22 0 0 0 | 4 6 42 13 0 0 1 23 33 74 5 71 58 5 | 4 0 0 1 1 1 1 1 1 1 1 1 1 1 1 1 1 1 1 1 | 0 1 0 2 2 0 0 0 0 0 0 0 0 0 0 0 0 0 0 0 | .1 .3 .2 .2 .2 .1 .4 .4 .3 .3 .2 .2 .2 .2 .2 .2 .2 .2 .2 .2 .2 .2 .2 |
| rrrington, M yle, M mpbell, L rr, J sto, T bnak, R low, B cobar, A sta, D ace, R ay, S ijjar, S cks, J ses, K rado, A bas, A | 3 5 1 0 0 1 6 2 0 0 0 0 0 0 1 2 1 4 3 0 0 0 2 2 2 5 3 1 0 0 0 1 1 1 1 1 | 3.17 0.00 10.80 3.84 3.68 0.00 16.20 8.74 1.50 4.45 0.00 2.47 2.98 0.00 7.20 | 2 4 14 5 1 19 5 5 33 1 12 36 1 1 | 3 1 0 10 4 1 1 0 5 3 1 12 0 0 | 0 | 5 0 0 0 0 0 0 1 0 2 0 0 0 0 0 0 0 0 0 0 0 | 54.0 2.1 3.1 61.0 14.2 2.0 1.2 22.2 24.0 56.2 3.0 4.0 10.0 | 38 1 5 62 12 12 5 32 12 60 11 25 45 45 12 | 25 0 4 29 8 0 7 28 5 36 0 14 32 0 | 19 0 4 26 6 0 3 22 4 28 0 12 17 0 0 | 0 1 4 1 0 1 2 1 4 0 3 3 3 0 0 | 3 25 0 2 0 7 2 11 0 6 0 0 1 4 18 1 6 6 27 0 0 0 2 22 1 22 0 0 0 | 4 6 42 13 0 0 1 23 33 74 5 71 58 5 | 4 0 0 1 1 1 1 1 1 1 1 1 1 1 1 1 1 1 1 1 | 0 0 1 1 1 1 1 1 1 1 1 1 1 1 1 1 1 1 1 1 | .1 .3 .2 .2 .1 .4 .4 .3 .3 .3 .1 .2 .2 .2 .2 .1 .1 .1 .2 .2 .2 .2 .2 .2 .2 .2 .2 .2 .2 .2 .2 |
| rrrington, M yle, M impbell, L rr, J eto, T bnak, R low, B cobar, A sta, D ace, R ay, S jijar, S cks, J ess, K rado, A bas, A vallee, J | 3 5 1 0 0 1 6 2 0 0 0 0 0 0 0 0 1 2 1 4 3 3 0 0 2 2 2 5 3 1 0 0 0 0 0 | 3.17 0.00 10.80 3.84 3.68 0.00 16.20 8.74 1.50 4.45 0.00 2.47 2.98 0.00 7.20 4.81 | 2 4 14 5 1 19 5 33 12 36 1 1 1 5 | 3 1 0 10 4 1 1 0 5 3 1 12 0 0 0 | 0 | 5 0 0 0 0 0 0 1 0 2 0 0 0 0 0 0 0 0 0 0 0 | 54.0 2.1 3.1 61.0 14.2 2.0 1.2 24.0 56.2 3.0 43.2 51.1 3.0 4.0 10.0 24.1 | 38 1 5 62 12 12 5 32 12 60 1 25 45 45 12 12 12 12 12 12 12 12 12 12 | 25 0 4 29 8 0 0 7 28 5 36 0 14 32 0 0 8 | 19 0 4 26 6 0 3 22 4 28 0 12 17 0 0 8 | 0 1 4 1 0 1 2 1 4 0 3 3 3 0 0 0 0 0 0 0 0 0 0 0 0 0 0 0 | 3 25 0 2 0 7 2 11 0 6 0 0 0 1 4 18 1 6 6 27 0 0 0 2 22 1 22 0 0 0 0 2 1 3 1 16 | 4 6 42 13 0 0 1 23 33 74 5 71 58 5 4 14 23 | 4 0 1 1 1 1 0 0 0 0 0 0 0 0 0 0 0 0 0 0 | 0 1 1 1 1 1 1 1 1 1 1 1 1 1 1 1 1 1 1 1 | .1 .3 .2 .2 .2 .1 .4 .3 .3 .2 .2 .0 .0 .1 .1 .1 .1 .1 .1 .1 .1 .1 .1 .1 .1 .1 |
| rrington, M yle, M mpbell, L rr, J tto, T bonak, R low, B cobar, A sta, D ace, R ay, S jjar, S ks, J ses, K ado, A bas, A vaillee, J tthews, Z | 3 5 5 1 0 0 1 6 2 0 0 0 0 0 0 0 0 1 2 1 0 0 0 0 0 0 0 0 | 3.17 0.00 10.80 3.84 3.68 0.00 16.20 8.74 1.50 4.45 0.00 2.47 2.98 0.00 7.20 4.81 | 2 4 14 5 1 19 5 33 12 236 1 1 5 13 | 3 1 0 10 4 1 1 0 5 3 1 12 0 0 0 1 1 2 | 0 | 5 0 0 0 0 0 0 1 0 2 0 0 0 0 0 0 0 0 0 0 0 | 54.0 2.1 3.1 61.0 14.2 2.0 1.2 22.2 24.0 56.2 56.2 51.1 3.0 4.0 10.0 24.1 2.0 | 38 1 5 62 12 1 2 32 12 60 1 1 25 45 1 1 20 0 | 25 0 4 29 8 0 0 7 28 5 36 0 14 32 0 0 8 14 | 19 0 4 26 0 3 22 4 28 0 12 17 0 0 8 13 | 0 1 4 1 0 1 2 1 4 0 3 3 3 0 0 0 0 0 0 0 0 0 0 0 0 0 0 0 | 3 25 0 2 0 7 2 11 0 60 0 0 0 1 4 18 1 6 27 0 0 0 2 22 1 22 0 0 2 1 3 1 16 0 0 0 | 42 42 13 0 1 23 33 74 55 54 4 14 23 | 44 0 0 0 0 1 1 1 1 1 1 1 1 1 1 1 1 1 1 1 | 0 1 1 1 1 1 1 1 1 1 1 1 1 1 1 1 1 1 1 1 | .1 .3 .2 .2 .2 .1 .1 .4 .4 .3 .3 .2 .2 .2 .2 .2 .1 .1 .0 .0 .0 .0 .0 .0 .0 .0 .0 .0 .0 .0 .0 |
| rrrington, M yle, M mpbell, L rr, J sto, T bnak, R low, B cobar, A sta, D ace, R ay, S ijjar, S cks, J ses, K rado, A bas, A wallee, J tthews, Z Mahon, H | 3 5 1 0 0 1 6 2 0 0 0 0 0 0 0 0 0 0 0 0 0 0 0 0 0 0 | 3.17 0.00 10.80 3.84 3.68 0.00 16.20 4.45 0.00 2.47 2.98 0.00 0.00 7.20 4.81 0.00 2.23 | 2 4 14 5 1 19 5 33 1 12 36 1 1 13 13 | 3 1 0 10 4 1 1 0 5 3 3 1 12 0 0 1 1 2 0 | 0 | 5. 0 0 0 0 0 1 0 0 0 0 0 0 0 0 0 0 0 5 5 | 54.0 2.1 3.1 61.0 14.2 2.0 1.2 22.2 24.0 56.2 3.0 43.2 55.1 1.3 0.0 0.0 0.0 0.0 0.0 0.0 0.0 0.0 0.0 0 | 38 1 5 62 12 12 32 12 60 10 11 25 45 45 12 14 20 20 | 25 0 4 29 8 0 7 28 5 36 0 14 32 0 0 8 14 32 0 0 8 0 0 14 32 0 0 0 0 0 0 0 0 0 0 0 0 0 | 19 0 4 26 0 3 22 4 28 0 12 17 0 8 13 | 0 1 4 1 0 0 1 1 2 1 4 0 3 3 3 0 0 0 0 0 0 0 0 0 0 0 0 0 0 0 | 3 25 0 2 7 0 7 2 0 0 6 0 0 0 0 1 4 18 1 6 0 27 0 0 0 2 22 1 22 0 0 0 0 2 1 3 1 16 0 0 0 | 42 42 13 0 1 23 33 74 55 54 4 14 23 4 36 | 44 00000000000000000000000000000000000 | 0 | .1 .3 .2 .2 .2 .2 .4 .4 .4 .2 .0 .0 .1 .1 .1 .1 .1 .1 .1 .1 .1 .1 .1 .1 .1 |
| rrington, M yle, M mpbell, L rr, J sto, T bnak, R low, B cobar, A sta, D ace, R ay, S jjar, S cks, J les, K ado, A bas, A vallee, J tthews, Z Mahon, H | 3 5 1 0 0 1 6 2 0 0 0 0 0 0 0 0 0 0 0 0 0 0 0 0 0 0 | 3.17 0.00 10.80 3.84 3.68 0.00 16.20 4.45 0.00 2.47 2.98 0.00 7.20 4.81 0.00 2.23 5.05 | 2 2 4 4 14 15 5 14 15 15 15 15 15 15 15 15 15 15 15 15 15 | 33 11 10 10 4 4 1 1 1 1 0 0 3 3 3 1 1 1 2 0 0 0 1 0 0 0 0 0 0 0 0 0 0 0 0 | 0 | 5 0 0 0 0 0 0 0 1 1 0 0 0 0 0 0 0 0 0 0 | 54.0 2.1.3 3.1.4 61.0 14.2.0 2.0 22.2.2 24.0 56.2 3.0 43.2 51.1 3.0 10.0 24.1 2.0 32.1 4.0 4.0 4.0 4.0 4.0 4.0 4.0 4.0 4.0 4.0 | 38 1 62 12 12 5 32 12 60 1 25 45 45 20 20 35 | 25 0 4 29 8 0 7 28 5 36 0 14 32 0 0 0 8 14 0 8 8 | 19 0 4 26 6 0 3 3 22 4 28 0 12 17 0 8 13 0 8 | 0 1 4 1 0 0 1 1 2 1 4 0 3 3 3 0 0 0 0 0 0 0 0 0 0 0 0 0 0 0 | 3 25 0 2 7 0 7 2 0 7 2 11 0 6 0 0 0 0 1 4 188 1 6 27 0 0 0 2 22 1 22 0 0 0 0 2 1 3 1 16 0 0 0 | 42 66 42 13 0 1 23 33 74 5 5 71 58 23 4 4 36 58 | 44 0 0 0 0 1 1 1 1 1 1 1 1 1 1 1 1 1 1 1 | 0 | .1 .3 .2 .2 .2 .2 .2 .3 .3 .3 .2 .0 .0 .0 .0 .0 .0 .0 .0 .0 .0 .0 .0 .0 |
| rrington, M yle, M mpbell, L rr, J eto, T bnak, R low, B cobar, A sta, D ace, R ay, S ajjar, S cks, J les, K ado, A bas, A vallee, J ttthews, Z Mahon, H indez, J itlenbach, M | 3 5 5 1 0 0 1 1 6 2 1 1 0 0 0 0 0 0 0 0 0 0 0 0 0 0 0 0 0 | 3.17 0.00 10.80 3.84 3.68 0.00 16.20 4.45 0.00 2.47 0.00 7.20 4.81 0.00 2.23 5.05 | 2 2 4 4 14 14 15 5 1 1 1 1 1 1 1 1 1 1 1 1 | 3 3 1 1 1 1 1 1 1 1 1 1 1 1 1 1 1 1 1 1 | 0 0 0 0 0 0 0 0 0 0 0 0 0 0 0 0 0 0 0 | 5 0 0 0 0 0 0 0 0 0 0 0 0 0 0 0 0 0 0 0 | 54.0 2.1.1 3.1.1 61.0 14.2 2.0 1.2 22.2 24.0 56.2 3.0 43.2 51.1 3.0 4.0 10.0 24.1 24.1 46.1 17.0 | 38 1 62 12 12 32 12 60 11 25 45 45 14 20 0 20 20 17 | 25 0 4 29 8 0 7 28 5 36 0 14 32 0 0 8 14 0 0 | 19 0 4 26 6 0 3 22 4 28 0 12 17 0 0 8 13 0 8 | 0 1 4 1 0 1 2 2 1 4 0 3 3 3 0 0 0 0 0 0 0 0 0 0 0 0 0 0 0 | 3 25 20 2 20 11 1 6 6 27 0 0 0 2 1 22 1 22 1 22 1 3 1 1 6 0 0 0 1 8 2 2 2 2 2 2 2 2 2 2 2 2 2 2 2 2 2 2 | 4 4 4 6 6 422 133 133 133 133 134 14 14 14 14 15 15 15 15 15 15 15 15 15 15 15 15 15 | 44 | 0 0 1 0 0 0 0 0 0 0 0 0 0 0 0 0 0 0 0 0 | 1 1 3 2 2 2 2 1 1 1 1 1 1 2 2 2 2 0 0 0 0 0 0 |
| rrington, M yle, M mpbell, L rr, J sto, T bnak, R low, B cobar, A sta, D ace, R ay, S jjar, S ks, J ses, K ado, A bas, A vallee, J ttthews, Z Mahon, H ndez, J ullenbach, M wlin, J | 3 5 5 1 0 0 1 1 6 2 1 1 0 0 0 0 0 0 0 0 0 0 0 0 0 0 0 0 0 | 3.17 0.00 3.84 3.688 0.00 16.20 8.74 1.50 4.45 0.00 2.47 2.98 0.00 0.00 7.20 4.81 0.00 2.23 5.05 2.33 5.05 2.33 5.05 2.33 5.05 2.33 5.05 2.33 5.05 5.05 5.05 5.05 5.05 5.05 5.05 5 | 2 2 4 4 14 14 15 5 1 1 1 1 1 1 1 1 1 1 1 1 | 3 1 0 10 4 4 1 1 1 1 1 0 0 0 0 0 1 1 1 1 | 0 0 0 0 0 0 0 0 0 0 0 0 0 0 0 0 0 0 0 | 5 0 0 0 0 0 0 0 0 0 0 0 0 0 0 0 0 0 0 0 | 54.0 2.1.3 3.1.4 61.0 14.2 2.0 1.2 22.2 24.0 56.2 3.0 4.0 10.0 24.1 24.1 24.1 17.0 56.2 56.2 56.2 56.2 56.2 56.2 56.2 56.2 | 38 1 62 12 12 13 32 12 60 11 25 45 21 11 14 20 35 35 47 | 25 0 4 29 8 0 7 28 5 36 0 14 32 0 0 8 8 14 0 7 2 7 2 7 | 19 0 4 26 6 6 0 3 3 22 4 28 0 0 0 12 17 0 0 8 8 13 0 0 0 0 0 0 0 0 0 0 0 0 0 0 0 0 0 0 | 0 1 4 1 0 1 2 2 1 4 0 0 3 3 3 0 0 0 0 0 0 0 0 0 0 0 0 0 0 | 3 25 0 2 0 7 2 11 0 6 0 0 0 1 4 18 4 18 4 18 6 27 0 0 0 2 22 1 22 0 0 0 2 1 1 3 1 16 0 0 0 | 44 66 42 133 00 11 12 23 33 74 55 55 55 44 14 23 36 66 67 67 67 67 67 67 67 67 67 67 67 67 | 44 00 00 00 00 00 00 00 00 00 00 00 00 0 | 0 | .1 .3 .2 .2 .2 .4 .4 .4 .3 .3 .3 .2 .2 .2 .0 .0 .0 .0 .0 .0 .0 .0 .0 .0 .0 .0 .0 |
| rrington, M yle, M mpbell, L rr, J sto, T bnak, R low, B cobar, A sta, D ace, R ay, S jjar, S ks, J less, K ado, A bas, A vallee, J withews, Z Mahon, H endez, J well, Well, J well, Well, J well, W | 3 5 5 1 0 0 1 1 0 0 0 0 0 0 1 2 1 1 0 0 0 0 1 1 1 1 | 3.17 0.00 10.80 3.84 0.00 16.20 8.74 1.50 0.00 2.47 2.98 0.00 0.00 4.81 0.00 2.23 5.05 2.12 2.12 2.12 2.12 2.12 2.12 2.12 2.1 | 2 2 4 4 4 14 4 5 5 1 1 1 1 1 1 1 1 1 1 1 1 | 33 3 1 1 0 0 1 1 1 1 1 1 1 1 1 1 1 1 1 1 | 0 0 0 0 0 0 0 0 0 0 0 0 0 0 0 0 0 0 0 | 5 0 0 0 0 0 0 0 0 0 0 0 0 0 0 0 0 0 0 0 | 54.0 2.1.1 3.1.6 61.0 14.2.2 0.0 56.2.2 22.0 56.2.3 3.0 4.0 24.1 2.0 32.1 17.0 56.2 7.0 | 38 1 5 62 12 1 5 32 12 60 1 1 25 45 2 1 14 20 0 35 17 47 47 47 47 47 47 47 47 47 4 | 25 0 4 29 8 0 7 7 28 5 36 0 0 14 32 0 0 8 8 14 0 0 8 7 7 7 7 7 7 8 9 8 9 9 9 9 9 9 9 9 9 9 | 19 0 4 26 6 0 0 3 3 22 4 28 0 12 17 0 0 8 8 13 0 8 6 6 6 6 6 6 0 7 8 9 8 9 8 8 8 8 8 8 8 8 8 8 8 8 8 8 8 | 0 1 4 1 0 1 2 1 4 0 0 3 3 3 0 0 0 0 0 0 0 0 0 0 0 0 0 0 | 3 25 2 2 2 111 0 6 6 0 0 1 1 4 188 1 6 27 0 0 0 2 2 22 1 1 22 0 0 0 0 1 1 3 1 16 0 0 1 1 8 8 2 31 2 3 2 3 1 0 1 1 8 8 2 3 1 0 1 1 8 1 0 1 1 1 1 1 1 1 1 1 1 1 1 1 | 44 66 42 133 00 11 223 333 74 55 55 4 4 14 23 36 89 66 | 4 4 4 4 4 9 9 9 9 9 9 9 9 9 9 9 9 9 9 9 | 0 | .1 .3 .2 .2 .2 .4 .4 .4 .3 .3 .3 .2 .2 .2 .2 .2 .0 .0 .0 .0 .0 .0 .0 .0 .0 .0 .0 .0 .0 |
| rrington, M yle, M mpbell, L rr, J sto, T bnak, R lolow, B cobar, A sta, D ace, R ay, S jjar, S cks, J les, K ado, A bas, A vallee, J ttthews, Z Mahon, H ndez, J illenbach, M wlin, J er, B l, P | 3 5 5 6 2 1 0 0 1 1 0 0 0 0 0 0 0 0 0 0 0 0 0 0 | 3.17 0.00 10.80 3.84 3.68 0.00 16.20 8.74 1.50 4.45 0.00 0.00 7.20 4.81 0.00 7.20 4.81 0.00 2.23 3.53 5.05 2.12 3.65 2.12 3.65 3.65 3.65 3.65 3.65 3.65 3.65 3.65 | 2 2 4 4 4 14 4 5 5 1 1 1 1 1 1 1 1 1 1 1 1 | 3 3 1 1 0 0 1 1 1 1 1 1 1 1 1 1 1 1 1 1 | 0 0 0 0 0 0 0 0 0 0 0 0 0 0 0 0 0 0 0 | 5 0 0 0 0 0 0 0 0 0 0 0 0 0 0 0 0 0 0 0 | 54.0 2.1.3 3.1.6 61.0 14.2.0 1.2.0 56.2.2 3.0 4.3.2 51.1 3.0 4.0 24.1 2.0 32.1 46.1 17.6 17.6 17.6 17.6 17.6 17.6 17.6 1 | 38 1 5 62 12 1 1 5 32 1 2 60 2 25 45 2 1 14 20 0 20 20 35 17 47 | 25 0 4 29 8 0 7 28 5 36 0 14 32 0 0 8 8 14 0 8 8 28 7 7 | 19 0 4 26 6 0 0 3 3 22 4 4 28 0 12 17 0 0 0 8 8 8 26 6 6 0 0 0 0 0 0 0 0 0 0 0 0 0 0 0 0 | 0 1 4 1 0 1 2 2 1 4 4 0 3 3 3 0 0 0 0 0 0 0 0 0 0 0 0 0 0 | 3 25 2 2 2 111 6 6 27 6 2 2 2 2 2 2 1 1 2 2 1 1 1 1 6 6 2 7 1 1 1 1 6 6 2 7 1 1 1 1 1 1 1 1 1 1 1 1 1 1 1 1 1 1 | 44 66 42 13 0 0 1 23 33 33 74 5 5 5 5 5 5 5 5 5 4 4 2 3 6 6 6 6 7 1 4 2 3 6 6 7 8 7 8 7 8 8 8 8 8 8 8 8 8 8 8 8 8 | 44 | 0 | 11 1 1 1 1 1 1 1 1 1 1 1 1 1 1 1 1 1 1 |
| rrington, M yle, M mpbell, L rr, J tto, T bnak, R loow, B cobar, A sta, D coce, R ay, S jjar, S ks, J les, K ado, A vallee, J tthews, Z Mahon, H ndez, J illenbach, M wlin, J er, B l, P | 3 5 5 1 0 0 1 1 6 2 2 0 0 0 0 0 0 1 2 1 1 0 0 0 0 0 0 0 0 | 3.17 0.00 10.80 3.84 3.68 0.00 16.20 8.74 1.50 0.45 0.00 7.29 8.80 0.00 7.20 4.81 0.00 7.20 2.47 2.98 0.00 7.20 3.65 2.23 3.65 2.23 3.65 3.65 3.65 3.65 3.65 3.65 3.65 3.6 | 2 2 4 4 14 5 5 1 1 1 1 1 1 1 1 1 1 1 1 1 1 | 33 3 1 1 0 0 1 1 1 1 1 1 1 1 1 1 1 1 1 1 | 0 0 0 0 0 0 0 0 0 0 0 0 0 0 0 0 0 0 0 | 5 0 0 0 0 0 0 0 0 0 0 0 0 0 0 0 0 0 0 0 | 54 0 2 1 1 3 1 1 61 0 1 4 2 2 0 2 0 1 2 2 2 2 2 4 0 3 0 4 3 2 2 0 3 0 1 0 0 0 2 4 1 1 7 0 0 0 1 1 2 0 0 0 0 0 0 0 0 0 0 0 0 0 0 0 0 0 0 0 | 38 1 5 62 12 12 15 32 16 60 1 25 45 25 45 1 14 20 20 31 17 47 47 | 25 0 4 29 8 8 0 7 28 5 36 0 14 32 0 0 8 8 14 0 0 0 14 32 0 0 0 0 14 14 16 16 16 16 16 16 16 16 16 16 16 16 16 | 19 0 4 26 6 0 0 3 3 22 4 28 0 12 17 0 0 8 8 13 0 8 6 6 6 6 6 6 0 7 8 9 8 9 8 8 8 8 8 8 8 8 8 8 8 8 8 8 8 | 0 1 4 1 0 0 1 2 1 4 0 0 3 3 3 3 0 0 0 0 0 0 0 0 0 0 0 0 0 | 3 25 2 2 2 11 | 44 66 42 133 00 11 223 333 74 55 55 4 4 14 23 36 89 66 | 44 | 0 | 11 1 1 1 1 1 1 1 1 1 1 1 1 1 1 1 1 1 1 |
| rrington, M yle, M mmpbell, L rr, J sto, T bnak, R low, B cobar, A sta, D ace, R ay, S jjar, S cks, J les, K rado, A bas, A vallee, J tthews, Z Mahon, H en, B illenbach, M wlin, J er, B il, P redes, M | 3 5 5 1 0 0 1 1 0 0 0 0 0 1 1 2 1 1 1 2 1 0 0 1 1 1 1 1 1 1 1 1 1 1 1 1 1 1 1 1 1 1 1 | 3.17 0.00 10.80 3.84 3.68 0.00 16.20 8.74 1.50 0.45 0.00 7.29 8.80 0.00 7.20 4.81 0.00 7.20 2.47 2.98 0.00 7.20 3.65 2.23 3.65 2.23 3.65 3.65 3.65 3.65 3.65 3.65 3.65 3.6 | 2 2 4 4 14 5 5 1 1 1 1 1 1 1 1 1 1 1 1 1 1 | 3 3 1 1 0 0 1 1 1 1 1 1 1 1 1 1 1 1 1 1 | 0 0 0 0 0 0 0 0 0 0 0 0 0 0 0 0 0 0 0 | 5 0 0 0 0 0 0 0 0 0 0 0 0 0 0 0 0 0 0 0 | 54.0 2.1.3 3.1.6 61.0 14.2 2.0 2.0 3.1 2.2 2.2 2.4 3.0 3.0 43.2 56.2 3.0 4.0 2.0 4.0 3.0 4.0 4.0 4.0 4.0 4.0 4.0 4.0 4.0 4.0 5.0 6.0 6.0 7.0 7.0 7.0 7.0 7.0 7.0 7.0 7.0 7.0 7 | 38 1 5 62 12 12 5 32 12 60 1 25 45 25 45 20 20 35 17 47 47 47 95 | 25 0 4 29 8 8 0 7 28 5 36 0 14 32 0 0 8 8 14 0 0 0 14 32 0 0 0 0 14 14 16 16 16 16 16 16 16 16 16 16 16 16 16 | 19 0 4 26 6 6 0 3 3 22 4 28 0 0 12 17 7 0 0 8 8 8 8 26 6 0 0 0 0 0 0 0 0 0 0 0 0 0 0 0 0 0 | 0 1 4 1 0 0 1 2 1 4 4 0 0 0 0 0 0 0 0 0 0 0 0 0 0 0 0 0 | 3 25 2 2 2 11 | 4424 66424 133 333 333 744 558 554 442 336 663 663 663 663 | 44 00 11 11 10 00 00 00 00 00 00 00 00 00 | 0 0 0 0 0 0 0 0 0 0 0 0 0 0 0 0 0 0 0 | |
| rrington, M yle, M mpbell, L rr, J sto, T bnak, R low, B cobar, A sta, D acobar, A sta, D a | 3 5 5 1 0 0 1 1 0 0 0 0 0 1 1 2 1 1 1 2 1 0 0 1 1 1 1 1 1 1 1 1 1 1 1 1 1 1 1 1 1 1 1 | 3.17 0.00 10.80 3.84 3.68 0.00 16.20 4.45 0.00 0.24 7.29 8.00 0.00 7.20 2.23 5.05 1.29 3.53 3.53 3.27 3.27 3.27 3.27 3.27 3.27 3.27 3.2 | 2 2 4 4 14 5 5 1 1 1 1 1 1 1 1 1 1 1 1 1 1 | 3 1 0 10 4 4 1 1 1 1 2 0 0 0 1 1 1 2 2 0 0 0 1 1 2 1 2 | 0 0 0 0 0 0 0 0 0 0 0 0 0 0 0 0 0 0 0 | 5 0 0 0 0 0 0 0 0 0 0 0 0 0 0 0 0 0 0 0 | 54.0 2.1.3 3.1.6 61.0 14.2 2.0 2.0 3.1 2.2 2.2 2.4 3.0 3.0 43.2 56.2 3.0 4.0 2.0 4.0 3.0 4.0 4.0 4.0 4.0 4.0 5.0 5.0 5.0 5.0 5.0 5.0 5.0 5.0 5.0 5 | 38 1 5 62 12 12 5 32 12 60 1 25 45 25 45 20 20 35 17 47 47 47 95 | 25 0 4 29 8 8 0 7 28 5 36 0 14 32 0 0 8 8 14 32 0 0 8 14 32 10 10 10 10 10 10 10 10 10 10 10 10 10 | 19 0 4 26 6 6 0 3 3 22 4 28 0 0 12 17 7 0 0 8 8 8 8 26 6 0 0 0 0 0 0 0 0 0 0 0 0 0 0 0 0 0 | 0 1 4 1 0 0 1 1 2 2 1 1 4 0 0 0 0 0 0 0 0 0 0 0 0 0 0 0 0 0 | 3 25 2 2 2 111 6 6 6 6 1 1 8 2 3 1 1 8 2 3 1 4 2 9 9 0 1 5 1 3 3 4 2 9 9 0 1 6 0 0 0 1 6 0 0 0 1 6 0 0 0 0 | 4424 66424 133 333 333 744 558 554 442 336 663 663 663 663 | 44 00 11 11 10 00 00 00 00 00 00 00 00 00 | 0 0 0 0 0 0 0 0 0 0 0 0 0 0 0 0 0 0 0 | |
| rrrington, M yle, M mmpbell, L rr, J sto, T bnak, R low, B cobar, A sta, D ace, R ay, S ijjar, S cks, J lies, K rado, A bas, A vallee, J stthews, Z Mahon, H endez, J stlendach, M wlin, J ere, B i, P redes, M rece, S entes, Z entes, Z entes, Z entes, Z entes, Z | 3 5 5 1 0 0 1 1 0 0 0 0 0 0 1 2 2 2 2 5 3 1 0 0 0 1 1 1 1 2 1 0 0 0 0 1 1 1 1 2 1 1 0 0 0 0 | 3.17 0.00 10.80 3.84 3.68 0.00 16.20 8.74 1.50 4.45 0.00 0.24 7.29 8.00 0.00 7.20 2.23 3.53 3.27 3.53 3.20 8.36 8.36 8.36 8.74 8.74 8.74 8.74 8.74 8.74 8.74 8.74 | 2 2 4 4 14 5 5 1 1 1 1 1 1 1 1 1 1 1 1 1 1 | 3 1 0 10 4 4 1 1 1 1 0 0 0 0 0 1 1 1 2 0 0 0 1 1 0 0 0 0 | 0 0 0 0 0 0 0 0 0 0 0 0 0 0 0 0 0 0 0 | 5 0 0 0 0 0 0 0 0 0 0 0 0 0 0 0 0 0 0 0 | 54.0 2.1 3.1.1 61.0 14.2 22.2 24.0 56.2 24.1 3.0 4.0 24.1 17.0 91.2 85.1 17.0 91.2 85.1 14.0 14.0 14.0 14.0 16.0 16.0 16.0 16.0 16.0 16.0 16.0 16 | 38 1 5 62 12 1 5 32 12 60 1 1 25 45 2 20 35 17 47 47 47 47 47 47 47 47 47 4 | 25 0 4 29 8 0 7 28 5 36 0 14 32 0 8 14 0 8 28 7 14 32 14 14 14 16 17 18 18 18 18 18 18 18 18 18 18 | 19 0 4 26 6 6 0 3 3 22 4 28 0 0 0 0 8 8 12 12 17 0 0 8 8 8 26 6 6 6 6 7 1 7 1 7 1 7 1 7 1 7 1 7 1 8 1 1 1 1 1 | 0 1 4 1 1 0 0 1 4 4 0 0 3 3 3 0 0 0 0 0 0 0 0 0 0 0 0 0 | 3 25 2 2 2 111 0 6 6 0 0 1 1 4 188 1 6 6 27 0 0 0 2 22 22 1 1 22 0 0 0 0 1 1 3 1 1 16 0 0 1 1 8 8 2 31 2 3 1 2 3 1 5 1 3 5 13 5 13 5 13 6 1 6 1 6 1 6 1 6 1 6 1 6 1 6 1 6 1 | 4 4 4 4 4 4 4 4 4 4 4 4 4 4 4 4 4 4 4 | 44 00 11 11 10 00 00 00 00 00 00 00 00 00 | 0 | 1 1 1 1 1 1 1 1 1 1 1 1 1 1 1 1 1 1 1 |
| rrrington, M yle, M mmpbell, L rr, J teto, T blow, B cobar, A sta, D ace, R ace, R ay, S jijar, S cks, J les, K rado, A bas, A vallee, J tithews, Z Mahon, H endor, J illenbach, M wlin, J er, B il, P redes, M rez, S entes, Z ya, M | 3 5 5 1 0 0 1 1 6 2 1 1 0 0 0 0 0 0 0 0 0 0 0 0 0 0 0 0 0 | 3.17 0.00 10.80 3.84 3.68 8.74 1.50 0.00 0.45 2.47 2.98 0.00 0.00 0.00 2.23 3.65 1.29 2.12 3.65 3.27 3.27 3.20 3.33 3.27 3.23 3.27 3.23 3.23 3.23 3.23 | 2 4 14 5 1 1 1 19 5 5 33 33 1 1 12 20 32 10 10 2 2 2 2 2 2 2 2 3 2 3 2 2 3 2 3 2 3 2 | 3 1 1 0 1 1 1 1 1 1 1 2 2 2 0 0 0 0 0 0 0 | 0 0 0 0 0 0 0 0 0 0 0 0 0 0 0 0 0 0 0 | 5 0 0 0 0 0 0 0 0 0 0 0 0 0 0 0 0 0 0 0 | 54.0 2.1 3.1.1 61.0 2.0 2.0 56.2 2.2 24.0 56.2 3.0 4.0 10.0 24.1 1.7 9.0 91.2 85.1 45.0 1.7 9.0 9.0 9.0 9.0 9.0 9.0 9.0 9.0 9.0 9.0 | 38 1 5 62 12 12 15 32 12 60 1 25 45 45 20 20 30 31 47 47 47 47 47 47 47 47 47 47 | 25 0 4 29 8 0 7 28 5 36 0 14 32 0 8 8 14 0 8 8 28 7 25 14 32 14 0 14 0 14 0 14 0 16 16 17 17 18 18 18 18 18 18 18 18 18 18 18 18 18 | 19 0 4 26 6 0 3 3 22 4 4 28 0 0 12 17 0 0 8 8 8 26 4 22 12 12 13 13 0 0 0 0 0 0 0 0 0 0 0 0 0 0 0 0 0 | 0 1 4 1 0 1 2 1 4 4 0 0 3 3 3 0 0 0 0 0 0 0 0 0 0 0 0 0 | 3 25 2 2 2 11 6 6 6 27 7 0 0 0 0 1 3 1 1 16 6 0 0 0 0 1 2 2 2 2 2 2 2 2 2 2 2 2 2 2 2 | 4 4 4 4 4 4 4 4 4 4 4 4 4 4 4 4 4 4 4 | 44 00 11 10 00 00 00 00 00 00 00 00 00 00 | 0 | 11 11 11 11 11 11 11 11 11 11 11 11 11 |
| irrington, M yle, M miphell, L mr, J eto, T bhak, R low, B cobar, A sta, D ace, R ay, S ijjar, S cks, J ness, K rado, A bas, A vallee, J atthews, Z Mahon, H illenbach, M wlin, J er, B il, P redes, M rez, S entes, Z iyya, M mmel, N | 3 5 5 1 0 0 1 1 6 2 1 1 0 0 0 0 0 0 0 0 0 0 0 0 0 0 0 0 0 | 3.17 0.00 10.80 3.84 3.68 8.74 1.50 4.45 0.00 0.24 7.29 8.36 5.05 1.29 3.53 3.27 3.27 3.20 8.36 8.74 4.45 9.00 9.00 9.00 9.00 9.00 9.00 9.00 9.0 | 2 2 4 14 14 15 1 1 1 19 19 19 19 19 19 19 19 19 19 19 | 3 1 1 0 10 4 4 1 1 1 1 2 0 0 0 0 0 0 0 0 0 0 0 0 0 0 0 | 0 0 0 0 0 0 0 0 0 0 0 0 0 0 0 0 0 0 0 | 5 0 0 0 0 0 0 0 0 0 0 0 0 0 0 0 0 0 0 0 | 54.0 2.1 3.1.1 61.0 1.2 2.0 2.0 2.2 2.4 0.0 3.0 4.0 2.0 4.0 1.0 2.0 1.0 2.0 2.0 2.0 3.0 4.0 2.0 3.0 4.0 3.0 3.0 4.0 3.0 4.0 3.0 4.0 4.0 4.0 4.0 4.0 4.0 4.0 4.0 4.0 4 | 38 1 5 62 12 12 5 32 12 60 61 12 5 45 45 45 47 47 47 49 98 13 14 14 15 16 16 17 18 18 18 18 18 18 18 18 18 18 | 25 0 4 29 8 0 7 28 5 36 0 14 32 0 0 8 8 14 0 7 2 7 2 8 14 3 2 1 1 1 1 1 1 1 1 1 1 1 1 1 1 1 1 1 1 | 19 0 4 26 6 0 3 3 22 4 28 0 0 12 17 0 0 8 8 13 0 0 8 8 4 4 26 17 17 17 18 18 18 18 18 18 18 18 18 18 | 0 1 4 1 0 1 2 1 1 4 0 0 0 0 0 0 0 0 0 0 0 0 0 0 0 0 0 | 3 25 2 2 2 111 0 6 6 0 0 1 4 18 1 6 6 27 7 0 0 0 2 2 22 1 3 3 1 4 29 9 3 3 1 9 9 3 3 1 9 9 | 4 4 4 4 4 4 4 4 4 4 4 4 4 4 4 4 4 4 4 | 44 00 00 00 00 00 00 00 00 00 00 00 00 0 | 0 0 1 0 0 0 0 0 0 0 0 0 0 0 0 0 0 0 0 0 | 1 1 1 1 1 1 1 1 1 1 1 1 1 1 1 1 1 1 1 |
| rrrington, M yle, M mipbell, L rrr, J eto, T brnak, R lolw, B cobar, A sta, D ace, R ay, S ajjar, S cks, J ness, K rado, A bas, A vallee, J atthews, Z Mahon, H endez, J illenbach, M wilin, J redes, M rez, S entes, Z yya, M mmel, N ankiewicz, J | 3 5 5 1 0 0 1 1 0 0 0 0 0 1 1 2 1 1 1 2 1 0 0 1 1 0 1 1 0 1 1 0 1 1 0 1 1 0 1 1 0 1 1 0 1 1 0 1 1 0 1 1 0 1 | 3.17 0.00 10.80 3.84 3.68 6.00 6.00 16.20 8.74 1.50 0.00 2.47 2.98 0.00 7.20 4.81 1.20 3.53 3.27 3.53 3.27 8.36 8.36 8.74 8.74 8.74 8.74 8.74 8.74 8.74 8.74 | 2 2 4 14 14 15 1 1 1 19 19 19 19 19 19 19 19 19 19 19 | 3 1 1 10 10 10 1 1 1 1 1 1 1 2 0 0 0 0 0 | 0 0 0 0 0 0 0 0 0 0 0 0 0 0 0 0 0 0 0 | 5 0 0 0 0 0 0 0 0 0 0 0 0 0 0 0 0 0 0 0 | 54.0 2.1 3.1.1 3.1.1 4.0 56.2 2.2 2.2 2.2 2.2 2.3 3.0 43.2 2.0 10.0 24.1 17.0 56.2 7.0 10.0 10.0 10.0 10.0 10.0 10.0 10.0 | 38 1 5 62 12 1 5 32 12 60 1 25 45 2 20 35 17 47 47 28 38 47 47 28 47 | 25 0 4 29 8 0 7 28 5 36 0 14 32 0 0 8 14 32 0 8 14 32 14 32 14 32 15 14 14 14 14 14 14 14 14 14 14 14 14 14 | 19 0 4 26 6 0 3 3 22 4 28 0 0 12 17 0 0 8 8 13 0 0 8 8 4 4 26 17 17 17 18 18 18 18 18 18 18 18 18 18 | 0 1 4 1 0 2 2 1 1 4 4 0 0 3 3 3 3 0 0 0 0 0 0 0 0 0 0 0 0 | 3 25 2 2 2 111 6 6 6 6 7 7 9 9 9 9 9 9 9 9 9 9 9 9 9 9 | 4 4 4 4 4 4 4 4 4 4 4 4 4 4 4 4 4 4 4 | 44 00 00 00 00 00 33 33 44 44 00 00 00 00 00 00 00 00 00 00 00 | 0 0 1 0 0 0 0 0 0 0 0 0 0 0 0 0 0 0 0 0 | 11 33 22 22 21 11 11 11 11 11 11 22 22 22 21 11 1 |
| urrington, M yle, M myle, M myle, M mipbell, L mrr, J eto, T bnak, R lolw, B cobar, A sta, D ace, R ay, S jijar, S cks, J mera, S cks, J mera, S mardo, A bas, A vallee, J atthews, Z Mahon, H endez, J mullenbach, M wlin, J wer, B mil, P redes, M rez, S entes, Z rya, M mmel, N ankiewicz, J ashak, C | 3 5 5 1 0 0 1 1 0 0 0 0 0 0 1 1 2 1 1 0 0 0 0 | 3.17 0.00 10.80 3.84 3.68 8.74 1.50 0.00 7.20 4.45 2.47 2.98 0.00 7.20 4.81 0.00 7.20 3.65 3.53 3.27 3.27 3.20 3.53 3.27 3.20 3.20 3.20 3.20 3.20 3.20 3.20 3.20 | 2 4 4 14 15 5 1 1 1 19 9 1 1 1 1 1 1 1 1 1 1 1 1 | 3 1 1 0 10 4 4 1 1 1 1 2 0 0 0 0 0 0 0 0 0 0 0 0 0 0 0 | 0 0 0 0 0 0 0 0 0 0 0 0 0 0 0 0 0 0 0 | 5 0 0 0 0 0 0 0 1 1 0 0 0 0 0 0 0 0 0 0 | 54.0 2.1 3.1.1 61.2 2.0 1.2 2.2 2.2 2.2 2.2 2.3 3.0 43.2 51.1 2.0 2.4 1.2 2.0 2.2 2.2 2.2 2.2 2.2 2.2 2.2 2.2 2 | 38 1 5 62 12 1 5 32 12 60 1 25 45 2 20 35 17 47 47 28 38 47 47 28 47 | 25 0 4 29 8 0 7 28 5 36 0 14 32 0 8 14 0 8 28 7 25 14 32 14 32 14 32 14 32 14 32 15 16 17 17 18 18 18 18 18 18 18 18 18 18 | 19 0 4 26 6 0 3 3 22 4 4 28 8 0 12 17 0 0 8 8 8 13 26 4 28 12 17 0 0 0 0 18 19 19 19 19 19 19 19 19 19 19 19 19 19 | 0 1 4 1 0 1 1 2 2 1 1 4 4 0 0 0 0 0 0 0 0 0 0 0 0 0 0 0 0 | 3 25 2 2 2 111 0 6 6 0 0 1 1 4 188 1 6 6 27 0 0 0 2 2 22 1 1 22 0 0 0 0 1 1 3 1 1 16 0 0 1 1 8 8 2 3 1 1 1 5 13 2 2 3 1 2 3 3 1 5 5 13 3 1 5 1 3 3 2 3 3 1 9 3 3 1 9 5 0 0 0 0 0 0 0 0 0 0 0 0 0 0 0 0 0 0 | 4 4 6 6 4 4 2 2 3 3 3 3 3 3 3 3 3 3 3 3 3 3 3 3 | 44 00 01 11 00 00 00 00 00 00 00 00 00 00 | 0 0 1 0 0 0 0 0 0 0 0 0 0 0 0 0 0 0 0 0 | 11 33 32 22 22 11 11 12 22 22 22 22 22 22 22 22 |
| arrington, M yle, M wyle, M mmpbell, L mr, J eto, T jbnak, R lobw, R cobar, A sta, D ace, R ay, S ajjar, S cks, J nes, K rado, A bas, A vallee, J atthews, Z Mahon, H endez, J ullenbach, M wlin, J per, B li, P redes, M rez, S entes, Z yay, M mmel, N ankiewicz, J | 3 5 5 1 0 0 1 1 0 0 0 0 0 0 1 1 2 1 1 0 0 0 0 | 3.17 0.00 3.84 3.68 0.00 6.74 1.50 0.00 0.00 0.00 0.00 7.20 4.81 3.65 3.65 3.27 3.27 3.20 3.30 3.20 8.30 8.30 8.30 8.30 8.30 8.74 8.74 8.74 8.74 8.74 8.74 8.74 8.74 | 2 4 4 14 14 15 1 19 19 10 10 10 10 10 10 10 10 10 10 10 10 10 | 3 1 1 10 10 10 1 1 1 1 1 1 1 2 0 0 0 0 0 | 0 0 0 0 0 0 0 0 0 0 0 0 0 0 0 0 0 0 0 | 5 0 0 0 0 0 0 0 0 0 0 0 0 0 0 0 0 0 0 0 | 54.0 2.1 3.1 61.0 14.2 2.0 2.2 2.2 2.2 2.2 2.2 2.3 3.0 4.3 2.2 2.3 3.0 4.3 2.2 2.2 2.2 2.2 2.2 2.2 2.2 2.2 2.2 2 | 38 1 5 62 12 12 5 32 12 60 61 25 45 45 14 20 30 31 47 47 47 47 47 47 47 47 47 47 | 25 0 4 29 8 0 7 28 5 36 0 14 32 0 8 14 0 8 28 7 25 14 32 14 32 14 32 14 32 14 32 15 16 17 17 18 18 18 18 18 18 18 18 18 18 | 19 0 4 26 6 0 3 3 22 4 4 28 8 0 12 17 0 0 8 8 8 13 26 4 28 12 17 0 0 0 0 18 19 19 19 19 19 19 19 19 19 19 19 19 19 | 0 1 4 1 0 1 2 2 1 4 4 0 0 0 0 0 0 0 0 0 0 0 0 0 0 0 0 0 | 3 25 2 2 2 11 | 4 4 4 6 6 6 1 3 3 3 3 3 3 3 3 3 3 3 3 3 3 3 3 | 44 00 00 00 00 00 00 00 00 00 00 00 00 0 | 0 0 1 0 0 0 0 0 0 0 0 0 0 0 0 0 0 0 0 0 | 11 33 32 22 22 11 11 12 22 22 22 22 22 22 22 22 |
| arrington, M yyle, M myle, M myle, M mphell, L mr, J eto, T bobnak, R slow, B scobar, A sta, D ace, R ay, S ajjar, S cks, J mes, K rado, A bas, A vivallee, J atthews, Z cMahon, H endez, J ullenbach, M owlin, J per, B n, P medes, M rez, S ernes, K mmel, N mmel, N ankiewicz, J an | 3 5 5 1 0 0 1 1 0 0 0 0 0 0 1 1 2 1 1 0 0 0 0 | 3.17 0.00 3.84 3.68 0.00 6.74 1.50 0.00 0.00 0.00 0.00 7.20 4.81 3.65 3.65 3.27 3.27 3.20 3.30 3.20 8.30 8.30 8.30 8.30 8.30 8.74 8.74 8.74 8.74 8.74 8.74 8.74 8.74 | 2 4 4 14 15 5 1 1 1 1 1 1 1 1 1 1 1 1 1 1 | 3 1 1 10 4 4 1 1 1 0 0 0 0 0 0 0 0 0 0 0 | 0 0 0 0 0 0 0 0 0 0 0 0 0 0 0 0 0 0 0 | 5 0 0 0 0 0 0 0 0 1 1 0 0 0 0 0 0 0 0 0 | 54.0 2.1 3.1 61.0 14.2 2.0 2.2 2.2 2.2 2.2 2.2 2.3 3.0 4.3 2.2 2.3 3.0 4.3 2.2 2.2 2.2 2.2 2.2 2.2 2.2 2.2 2.2 2 | 38 1 5 62 12 12 5 32 12 60 1 25 45 25 45 20 14 20 20 35 17 47 47 47 47 47 47 47 47 47 4 | 25 0 4 29 8 8 0 7 28 5 36 0 14 32 0 0 8 8 14 32 0 0 2 8 13 2 14 32 15 15 16 16 17 17 17 18 18 18 18 18 18 18 18 18 18 18 18 18 | 19 0 4 26 6 0 0 3 3 22 4 4 28 0 0 0 0 0 8 8 13 0 0 0 8 8 13 14 15 16 16 16 16 16 16 16 16 16 16 16 16 16 | 0 1 4 1 0 1 2 2 1 4 4 0 0 0 0 0 0 0 0 0 0 0 0 0 0 0 0 0 | 3 25 2 2 2 11 | 4 4 4 6 6 6 1 3 3 3 3 3 3 3 3 3 3 3 3 3 3 3 3 | 44 00 00 00 00 00 00 00 00 00 00 00 00 0 | 0 0 1 0 0 0 0 0 0 0 0 0 0 0 0 0 0 0 0 0 | 11 33 32 22 22 22 33 33 33 32 22 22 22 22 |
| arrington, M yyle, M amphell, L arr, J eto, T obnak, R lobnak, R lolow, B scobar, A sta, D ace, R ay, S ajjar, S cks, J ness, K rado, A bas, A ivallee, J atthews, Z cMahon, H endez, J ullenbach, M wwlin, J per, B l, P aredes, M rez, S gentes, Z aya, M ankiewicz, J ashak, C ewart, B arn, b arn, M arkiewicz, J ashak, C ewart, B | 3 5 5 1 0 0 1 1 6 2 2 1 1 0 0 0 0 1 1 1 1 1 1 2 1 1 0 0 0 1 1 1 0 1 2 1 1 0 1 1 1 1 | 3.17 0.00 10.80 3.84 3.68 8.74 1.50 4.45 2.47 2.98 8.00 0.00 0.00 0.00 2.47 7.20 4.81 1.29 3.53 3.27 3.20 8.36 8.36 8.74 1.50 8.74 1.50 8.74 1.50 8.74 1.50 1.50 1.50 1.50 1.50 1.50 1.50 1.50 | 2 4 4 14 15 5 1 1 1 1 1 1 1 1 1 1 1 1 1 1 | 3 1 1 0 10 4 4 4 4 1 1 1 1 0 5 5 5 3 3 1 1 2 2 2 0 0 0 0 0 0 0 0 0 0 0 0 0 0 0 | 0 0 0 0 0 0 0 0 0 0 0 0 0 0 0 0 0 0 0 | 5 0 0 0 0 0 0 0 0 0 0 0 0 0 0 0 0 0 0 0 | 54.0 2.1 3.1 61.0 61.0 14.2 2.2 2.2 2.2 2.2 2.2 2.3 3.0 4.3 2.2 2.3 3.0 4.3 2.2 2.1 2.2 2.2 2.2 2.2 2.2 2.2 2.2 2.2 | 38 1 5 62 12 12 5 32 12 60 1 25 45 25 45 20 14 20 20 35 17 47 47 47 47 47 47 47 47 47 4 | 25 0 4 29 8 8 0 7 28 5 36 0 14 32 0 0 8 8 14 32 0 0 2 8 13 2 14 32 15 15 16 16 17 17 17 18 18 18 18 18 18 18 18 18 18 18 18 18 | 19 0 4 26 6 6 0 3 3 22 4 4 28 8 8 8 8 26 0 0 0 0 0 0 0 0 0 0 0 0 0 0 0 0 0 0 | 0 1 4 1 1 0 1 2 2 1 4 4 0 0 3 3 3 3 0 0 0 0 0 0 0 0 0 0 0 0 | 3 25 20 2 20 7 7 2 111 0 6 6 0 1 4 18 1 6 6 27 0 0 0 2 2 22 1 1 3 3 1 16 0 0 15 1 3 3 4 29 0 1 1 3 3 1 9 9 0 1 5 0 0 1 5 1 3 3 3 1 9 9 0 5 0 0 0 0 0 1 5 1 3 3 3 1 9 9 0 5 5 0 0 0 0 0 0 1 5 5 1 3 3 3 1 9 9 0 5 5 0 0 0 0 0 0 0 0 0 0 0 0 0 0 0 | 4 4 4 4 4 4 5 5 4 4 4 4 4 4 4 4 4 4 4 4 | 44 00 00 00 00 00 00 00 00 00 00 00 00 0 | 0 | 11 33 22 22 22 11 11 11 12 20 20 20 20 21 21 22 22 22 22 22 22 22 22 22 22 22 |
| irrington, M yle, M imphell, L irr, J eto, T bhak, R low, B cobar, A sta, D ace, R ay, S ijjar, S cks, J ness, K rado, A bas, A vallee, J atthews, Z Mahon, H illenbach, M iwlin, J er, B il, P redes, M rez, S entes, Z yya, M immel, N ankiewicz, J ankiew | 3 5 5 1 0 0 1 1 0 0 0 0 0 0 1 1 2 1 1 0 0 0 0 | 3.17 0.00 3.84 3.68 0.00 6.74 1.50 0.00 0.00 0.00 0.00 7.20 4.81 3.65 3.65 3.27 3.27 3.20 3.30 3.20 8.30 8.30 8.30 8.30 8.30 8.74 8.74 8.74 8.74 8.74 8.74 8.74 8.74 | 2 4 4 14 15 1 1 1 1 1 1 1 1 1 1 1 1 1 1 1 | 3 1 1 10 4 4 1 1 1 0 0 0 0 0 0 0 0 0 0 0 | 0 0 0 0 0 0 0 0 0 0 0 0 0 0 0 0 0 0 0 | 5 0 0 0 0 0 0 0 0 1 1 0 0 0 0 0 0 0 0 0 | 54.0 2.1 3.1 61.0 14.2 2.0 2.2 2.2 2.2 2.2 2.2 2.3 3.0 4.3 2.2 2.3 3.0 4.3 2.2 2.2 2.2 2.2 2.2 2.2 2.2 2.2 2.2 2 | 38 1 5 62 12 1 5 32 12 60 12 45 25 45 20 20 35 17 47 47 95 81 13 47 47 28 11 11 13 14 15 16 17 17 18 18 18 18 18 18 18 18 18 18 | 25 0 4 29 8 0 7 28 5 36 0 14 32 0 8 14 0 8 28 7 25 14 32 14 32 14 32 14 32 14 32 15 16 17 17 18 18 18 18 18 18 18 18 18 18 | 19 0 4 26 6 0 0 3 3 22 4 4 28 0 0 0 0 0 8 8 13 0 0 0 8 8 13 14 15 16 16 16 16 16 16 16 16 16 16 16 16 16 | 0 1 4 1 0 1 1 2 2 1 1 4 4 0 0 3 3 3 3 0 0 0 0 0 0 0 0 0 0 0 0 | 3 25 2 2 2 11 | 4 4 4 6 6 6 1 3 3 3 3 3 3 3 3 3 3 3 3 3 3 3 3 | 44 11 10 00 00 00 00 00 00 00 00 00 00 00 | 0 0 1 1 0 0 0 0 0 0 0 0 0 0 0 0 0 0 0 0 | 11 33 32 22 22 22 33 33 33 32 22 22 22 22 |

FLORIDA COMPLEX LEAGUE

Rookie (32nd year) 2022 Record: 25-30 (4th in South) Fort Myers, FL 33912 (239) 533-7640 FAX: (239) 485-2448

| .Bill Smith Field at Lee County Sports Comple Seth Feldman |
|---|
| Argenis Angulo, Anders Dzural |
| Calvin Maduro, Kevin Rodrigue |
| io Guerrero, Collin McBride, Humberto Miranda |
| Andrew DiTullio |
| Josh Tols |
| Nico Giarratano, Tristan Toori |
| Allison Sus |
| |

| Assistant Athletic TrainersThadde Strength & Conditioning Coaches | |
|--|---------------------------------|
| Rehab Strength & Conditioning Coac | |
| Physical Therapists | Nick Coberly, Christian Hintz |
| Physical Therapists | Danielle Honnette, Edwin Porras |
| Coordinator, Baseball Technology | Kevin Marable |
| Minor League Equipment Manager | Matt Cheesman |
| Assistant Minor League Clubhouse M | anagerJimmy Couto |
| Staff listing includes additional Com | plex staff |



SETH FELDMAN MANAGER

Born September 3, 1992...is from

Platteville. Wl...enters his fifth year in the Twins organization, second straight as manager of the FCL Twins... previously managed the DSL Twins from 2019-21, posting a 45-78 record at the helm...on September 3, 2021, the DSL

| RECORD AS MANAGER | | | | | | | | | | | |
|-------------------|---------------|-----------------|-------|-----|------|-------------------|--|--|--|--|--|
| Year | Club | League | W | L | Pct. | Finish | | | | | |
| 2019 | DSL Twins | Dominican Sum | mer24 | 40 | .375 | 7th in division | | | | | |
| 2021 | DSL Twins | Dominican Sum | mer21 | 38 | .356 | T-7th in division | | | | | |
| 2022 | FCL Twins | Florida Complex | 25 | 30 | .455 | 4th in division | | | | | |
| Minor I | League Totals | | 70 | 108 | .393 | | | | | | |

Twins trio of Juan Rojas (4.2 IP, 0 BB, 9 K), Jesús Tovar (W, 2.1 IP, 3 BB, 2 K) and Oscar Paredes (2.0 IP, 0 BB, 2 K) threw a combined no-hitter, defeating the DSL Tigers 7-0...prior to joining the Twins, worked as an assistant coach at his alma

mater, Division III the University of Wisconsin-La Crosse from 2016-18, primarily serving as catching instructor while assisting with hitting instruction, recruitment, offseason conditioning, clinics and fundraising...also assisted with maintaining the school's baseball and softball fields...earned his bachelor's degree in sport management and played four years of baseball at UW-La Crosse; the team was the 2015 DIII national runner-up and participated in the 2016 DIII World Series...his individual honors included being named to the WIAC Honor Roll from 2014-16 and the WIAC All-Sportsmanship Team in 2016.



ARGENIS ANGULO PITCHING COACH

Born February 26, 1994 in Araure. Venezuela...ioins the Twins for his first professional coaching post after spending eight seasons pitching in the minors with Cleveland, Oakland and Minnesota...most recently, went 2-2 with a 7.63 ERA (15.1 IP. 13 ER), 15 walks and 24 strikeouts in 14 relief appearances for Double-A Wichita

in 2022...originally selected by Cleveland in the 19th round of the 2014 MLB First-Year Player Draft out of Ranger College in Texas...was named New York-Penn League Pitcher of the Week on June 26, 2016 with Short-A Mahoning Valley, a Carolina League Midseason All-Star in 2017 with High-A Lynchburg and was twice named to the Arizona Fall League Rising Stars team, in 2017 with Glendale and 2019 with Mesa...overall went 21-12 with a 4.34 ERA (290.0 IP, 140 ER), 166 walks and 370 strikeouts in 221 career minor league games (4 starts)...also pitched two seasons with the Cardenales de Lara of the Venezuelan Winter League.



KEVIN RODRIGUEZ PITCHING COACH

Born June 26, 1991 in Santo Domingo. Dominican Republic...enters his sixth year in the Twins organization, first with the FCL Twins...previously served as pitching coach with the DSL Twins from 2018-22...was bullpen coach with the Leones de Escogido of LIDOM from 2018-19...served as pitching coach for the Dominican Republic's team at

the U23 World Cup in 2018...worked for MLB's Dominican Republic Office in 2017, serving as RBI program coordinator; additionally, was in charge of the former player department, assisting former players find work and re-enter the job market after their careers ended, especially regarding finding jobs in the baseball industry...served as a pitching coach for amateur prospect leagues and international showcases and was part of the rookie career development program, assisting with getting newly-signed players adjust to their new teams...signed with Oakland as an international free agent in May 2009 and pitched three seasons in the organization, going 0-4 with a 5.52 ERA (44.0 IP, 27 ER), 25 walks and 38 strikeouts.



CALVIN MADURO PITCHING COACH

Born September 5, 1974 in Santa Cruz, Aruba...resides in Millersville, MD with his wife, Jennifer Lynn...has two children, son, Jayden, and daughter, Isabella...enters his fourth year in the Twins organization, third straight as a pitching coach for the FCL Twins...prior to joining the Twins, enjoyed a four-year stint as pitching coach in the

Baltimore Orioles organization (2008-09 with the GCL Orioles and 2006-07 with Low-A Aberdeen)...joined the organization last season as the pitching coach for Cedar Rapids prior to the cancellation of the minor league season... spent 10 seasons (2010-19) as an international scout for the Orioles... originally signed by Baltimore as a non-drafted free agent in 1991 and spent parts of 15 seasons in the minor leagues with the Orioles (1992-96, 1999-2002, 2006), Philadelphia Phillies (1996-98) and New York Yankees (2005) organizations...made 68 major league appearances (39 starts) over parts of five seasons with the Phillies (1996-97) and Orioles (2000-02), going 10-19 with a 5.78 ERA (260.0 IP, 167 ER)...pitched in the 2004 Olympics, making two starts for the Netherlands...also made an appearance for the Dutch in the 2006 World Baseball Classic...on April 29, 2003 in Oraniestad, Aruba. was decorated by Queen Beatrix of the Netherlands as a Knight in the Order of the Dutch Royal House.



ANDERS DZURAK PITCHING COACH

Born April 5, 1991...Minneapolis area native who grew up cheering for the Twins...enters his fourth year in the Twins organization and first as pitching coach for the FCL Twins, after previously serving as rehab pitching coach from 2020-22...prior to joining the Twins, was a graduate assistant coach at Northern State University (Aberdeen, SD), where he

earned his M.S. in education, sport performance and leadership...also worked as pitching coach at Division III St. Olaf College (his alma mater) for two seasons and was an assistant coach at the Milwaukee School of Engineering and Macalester College...pitched for the Oles from 2009-13, going 16-13 in 47 appearances; graduated with a degree in social studies education.

FLORIDA COMPLEX LEAGUE

FCL TWINS AND COMPLEX COACHES, CONTINUED



EMILIO GUERRERO

Born August 22, 1992 in San Pedro De Macoris, Dominican Republic...enters his second season with the Twins as FCL hitting coach...former infielder signed with the Toronto Blue Jays in 2011 and spent eight years in the Toronto system from 2011-19, advancing as high as Double-A...named a Florida State League Midseason All-Star in

2016 with Dunedin...in 2017, a video of him doing the splits while playing first base went semi-viral...overall batted .259 (502-for-1938) with 111 doubles, 14 triples, 39 home runs and 245 RBI in 542 games...Toronto also tried to convert him into a pitcher from 2018-19; he never pitched in the minors due to injury...also played in 43 games for the New Jersey Jackals of the independent Can-Am League in 2019.



HUMBERTO MIRANDA

Born March 24, 1988 in San Juan, Puerto Ricc...is expecting his first child in May 2023....enters his first season in the Twins organization after holding a variety of player development roles over the last decade-plus with several organizations...most recently served as Latin American field coordinator for Los Angeles-AL from 2018-22...also worked

for Los Angeles-NL from 2016-18 as hitting coordinator for the Dominican Republic and hitting coach for the DSL Dodgers...began his coaching career with Texas, serving as infield coach for the AZL Rangers in 2011 and as a defensive coach across the organization in 2012-13, as well as DSL Rangers manager from 2013-15...attended Northwood University in Cedar Hill, Texas, where he played baseball for two seasons and worked as an assistant coach.



NICO GIARRATANO DEVELOPMENT GOACH

Born December 15, 1994 in San Francisco, CA...enters his first season in the Twins organization after managing the Seattle Mariners' Dominican Summer League affiliate in 2022...led the DSL Mariners to a 32-27 record and fifth-place finish in the DSL South...prior to coaching, played collegiately at the University of San Francisco and was

selected by the San Francisco Giants in the 24th round of the 2017 MLB First-Year Player Draft...spent three seasons in the Giants' system, reaching High-A...finished his playing career with Durango of the Mexican League in 2021, hitting .249 (45-for-181) with eight doubles, one home run, 21 RBI and 17 runs scored in 61 games.



COLLIN McBRIDE

Born December 19, 1994 in Waterloo, WI...has a dog named Toula...enters his first season in the Twins organization after spending 2022 as hitting coach for the Texas Rangers' Low-A affiliate the Down East Wood Ducks... before joining the professional ranks, spent three seasons as strength and conditioning/ hitting coach at the College of Central Florida in Ocala...before becoming a coach, was a

first baseman and outfielder at Northwestern College in Örange City, Iowa, where he earned his bachelor's degree in exercise science/strength and conditioning...also co-owns Thundercat Sports Academy, a youth baseball and softball facility in Lake Mills, Wisconsin.



ANDREW DITULLIO

Is from Fort Pierce, FL...enters his second year in the Twins organization and first as rehab hitting coach, after serving as one of the FCL Twins' hitting coaches in 2022....2022 marked his first professional coaching role...previous positions included serving as a volunteer assistant coach at Division I Florida Atlantic University (2021-22), as a

hitting and pitching instructor at Absolute Sports Performance in Maryland (2020-21) and as assistant coach at Harford (MD) Community College (2020-21)...he earned his bachelor's degree from the University of Central Florida.



JOSH TOLS REHAB PITCHING COACH

Born October 6, 1989 in Adelaide, Australia... joins the Twins in 2023 for his first professional coaching role...prior to joining the Twins, pitched in both the independent and affiliated ranks, including with the Trinidad Triggers (2014, Pecos League), Kansas City T-Bones (2015-16, American Association) and Kane County Cougars (2021, AA)...spent two

seasons (2018-19) in the Philadelphia Phillies system, reaching Triple-A and going a combined 3-2 with a 3.84 ERA (79.2 IP, 34 ER), 48 walks and 94 strikeouts...pitched collegiately at John Wood Junior College (IL) and Rockhurst University (MO)...member of Australia's national baseball team at the 2017 and 2023 World Baseball Classics, and the 2019 WBSC Premier12 tournament... officially retired from playing after the 2022-23 Australian Baseball League season, after winning the Claxton Shield with the Adelaide Giants.



TRISTAN TOORIE DEVELOPMENT COACH

Born July 8, 1988 in Queens, NY...resides in Anderson, SC with his wife, Erin, and daughters, Nailah and Amelia...enters his first season in the Twins...prior to joining the Twins, held several coaching roles with Anderson University (SC) from 2019-2022, including hitting coach, infield coach, third base coach and recruiting coordinator...from 2018-22, served as an

assistant coach at Erskine College (SC), where he was in charge of hitting development and recruitment...was assistant coach/recruiting coordinator at Alcorn State University (MS) from 2017-18...was assistant coach at Eastern Kentucky University, where he was defensive coordinator, outfield coach and assisted with hitters... spent two years coaching at Presbyterian College (SC), where he was in charge of baserunning, assisted with hitters and managed the catching development...earned his bachelor's degree from Augusta State University (GA), where he played first base... began his coaching career in 2013 with the St. Cloud Rox of the Northwoods League.

| | | 202 | 2 E | 'CL | TW | IN | SF | INAL | S | TAT | ST | IC. | S | | | | |
|---|---|--|--|----------------|----------------|-------------------|--|----------------------------|---|-------------------------|-------------------|------------------|---------------------------------------|--|-------------|----------|---|
| PLAYERS | AVG | G | | R | Н | 21 | | | | | НВР | | | SB | CS | E | OBP |
| Aguiar, C Baez, N | .167 .222 .273 .2228 .056 .000 .203 .242 .207 .188 .000 .150 .353 | 2 | 6 9 | 0 | 1 2 | | l 0 l 0 | 0 | 0 1 | 0 0 |) 0) 0 | <u> </u> | <u>1</u> 3 | <u>1</u> | 0 | 0 | .286 .300 |
| Camargo, J Castro, W Centeno, A | .273 | | 11 54 | 1 | 12 | | l | 0 | <u>1</u> | 0 0 | 0 |] | 4 14 | 0 | 0 | 1 | 333 |
| Čenteno, A Çontreras, D | 228 | 19 42 8 | 54 123 18 | 22 | 28 | | ž | <u>†</u> | 21 | 2 | | 24 | 52 | | ž | <u>2</u> | 358 |
| Cossetti A | .000 | 1 | 2 | Ĭ | į |) | į į | ğ | Ŏ | ŏ Č | į | į | ğ | Ŏ | | ģ | 500 |
| Čruz, R De Andrade, D | .242 | 18 48 | 59 178 87 117 | 27 | 43 | | 1 | 4 | 23 | į į | 6 | 19 | 34 | 4 | 2 | | .333 |
| De La Cruz, J Duran, G | 188 | 30 41 | | 17 | 43 18 22 | |) I | | 12 | 0 (|) 4 | 24 | 49 49 | 5 | 3 | 2 | .310 |
| Feliz, J Garry Jr., W | .150 | 30 41 2 5 | 20 | 0 1 | 0 | |)0) 0 | 0 0 | 0 2 | .0(0 (|) <u>1</u>) 0 | <u>1</u> | 2 8 | 0 2 | 0 | 1 0 | 333 |
| Isola, A Lee, B Madrigal, R | .167 353 | 3 | 6 17 | 2 | 1 | (|) 0 | 1 | 3 | 0 0 | 0 | 3 | 2 | 0 | 0 | | .444 353 |
| Madrigal, R | .000 | 5 | Ϊį́ | | Ŏ | (|) Ŏ | Ŏ | ğ | Ŏ Č | 2 | 4 | , , , , , , , , , , , , , , , , , , , | | | 2 | 353 |
| Martin, A Michel, F | 250 163 222 111 349 500 | 49 | 129 | 21 | 21 | | Š | 2 | | Ŏ. Č | 3 | 26 | 59 | 15 | 6 | 12 | 316 |
| Morales, J Nigro, F | 111 | 3 5 40 | 120 | | <u>_</u> | | į Ž | ģ | 0 | ğ Ç | Ď | 18 18 | 59 2 5 33 | ļ | υğ | | 333 |
| Nigro, F Olivar, R Ortega, D Ortega, J | .500 | 40 3 | 10 | 16 | 45 5 | | <u> </u> | ე 0 | 23 2 | Ž (| 0 | 18] | 33 1 | 0 | 0 | 0 | .545 |
| | .000 | 3 2 4 25 39 35 | 4 12 | 0 2 | 3 | (|) () L () | 0 | 1 | 0 0 |) () | 1 4 | 3 4 | 0 | 0 | <u>1</u> | .333 |
| Pena, A | .317 | 25 39 | 12 82 107 | 12 16 | 26 22 17 | | 71 | 3 0 | 15 16 | 1(|)3) () | 5 1 18 | 29 32 | 0 | <u>1</u> | 2. 1 | .374 |
| Ramirez, B Rivero, G Robertson, D | 172 071 | 35 17 | - 199 28 | - j | 17 | | 1 0 1 | ž | 10 | 0 Ì | ž | 17 | 40 12 | Ŏ | Ô | § | 305 |
| Robertson, D Rodriguez, A | 318 | 10 | 22 21 | 7 | 7 | | i Ņ | 2 1 | 9 | Ď į | į | 5 | 29 32 40 12 3 | Ď | Ĭ | | 444 |
| Ross, B Sanó, M | 000 250 317 206 172 071 318 095 111 313 182 200 500 | 2 | 99 28 22 21 9 | į | <u> </u> | | ĹŽ | ģ | Ď | ğ ģ | Ď | 1 1 | 33 | Ŏ | Ŏ | ģ | 286 3333 333 335 35 35 35 35 35 35 35 35 35 |
| Sayre, A | .182 | 3 | - 11 | <u>2</u> | 2 | (|) į | Ŏ | 3 | Ŏ Ç |) Q | | 5 | į | | Ŏ | 308 |
| Sayre, A Schobel, T Shuffield, D Smith | 500 | | 15 10 | 3 | 3 5 | (| 1 0) 0 | Ū | 2 | 0 (|) ()) () | 3 | 0 | Q | Q | <u>0</u> | .250 |
| Smith, L Sosa, M Soto, Y | .000 | 20 | 66 113 | 14 | 13 | |) () 1 () | 0 1 | 0 | 0 (|) 0 1 | ! <u>1</u> | 26 | 0 | 0 | <u>0</u> | .250 |
| Soto, Y Urbina, M | .197 .204 .250 .194 .071 | 20 39 10 | 40 | 18 | 23 10 | | 3 0 1 0 | 3 | 15 | 0 (| 0 3 | 8 18 2 | 26 46 9 | 1 | 2 | 6 | .313 |
| Vasquez. A | .194 | 15 4 | 31 14 | | 6 | | i Ŏ | Ŏ | . Ž | 0 0 |) 4 | 4 | 4 6 | Õ | Ô | | .359 |
| Yake, E TEAM TOTAL | .219 N | 55 | 1719 | 254 | 376 | 88 | | | 21 _ | 8 1 ER | 43 HR | 259 HB | 571 | 50 | 27 WP | 77 BK | .334 |
| Aria D | ļ | L ER 3 5.3 | A G 4 11 | GS 7 | |) () | 28. | P H 2 30 | 24 | . 17 | 3 | 5 | BB | SO | 3 | - 1 | BAA .261 |
| Banks, P Bashlor, T | | 3 5.3 2 2.6 0 0.0 0 0.0 | 3 8 0 I | 0 | <u>0</u> (| 0 | 28. 13. 1. 1. | 2 11 0 0 | 5 0 0 9 21 | 4 (| 0 | 0 | 13 3 0 | 14 0 | 2 | 0 | .261 .212 .000 |
| Beck, T Bellair, C | 1 | $\begin{array}{ccc} 0 & 0.0 \\ 1 & 1.6 \end{array}$ | $\begin{array}{ccc} 0 & 1 \\ 1 & 14 \end{array}$ | 0 | | 0 0 | 1. 22. | 0 0 0 0 1 17 2 34 | 0 | (4 17 | 0 | 0 2 | <u>0</u> | 20 25 | 0 | 0 | .000 .218 .296 .267 .300 .227 |
| Boyle M | 3 | 1 1.6 2 5.5 0 0.0 0 3.3 2 4.5 | 3 12 0 3 | 0 | |) 2 | 22 27. 4. 29. 1. 3. 2. 1. 4. | 2 34 0 4 | 21 0 | 17 | , <u>2</u> | 6 | 9 | 25 | 1 | 0 | .296 267 |
| Canterino, M Cleto, T | 0 | ğ 3.3 2 4.5 | ğ Ž | 0 2 2 | ğ(|) <u> </u> | 22 | 0 4 2 3 2 27 | | Ţ | | Ď | | 4 31 | 0 | Ď | .300 |
| Culpepper, C Dobnak, R | ģ | 2 4.5 0 0.0 0 0.0 | 0 1 | | ğ(|) Ō | Ţ. | 0 0 0 4 | <u>.</u> 0 | 15 0 0 0 0 | Ò | Ĭ | Ĭ | 1 | 5 0 0 | Ď | .000 |
| Edwards, J | 0 | n n | n | Ď | Ö (| 0 | | ğ İ | Ŏ | Ç | Ö | Ŏ | 3 | | Ō | Ŏ | .308 |
| Edwards, J Feliz, R Gaff, T | | 0 0.0 0 4.1 2 14.7 | 5 5 | Ŭ Q | ğ(|) 0) 0) 0 | 4. | 0 0 1 6 | 2 | 2 | 0 | 0 | <u>‡</u> | 1 2 6 2 | 0 | Ŭ Q | .000 .353 .357 |
| Grace, R | 0 | U U.U | 0 1 | 0 | ğ(| 00 | J. | 2 5 0 1 | 8 | (| 0 | 2 | 0 | 2 1 | 0 | 0 | .357 |
| Hajjar, S Heller, B | 0 | 0 21.6 1 6.4 | 3 4 | 1 | | 0 0 | 1. 7. | 2 3 0 5 | 5 | 4 | 0 | 3 | 0 4 7 | 1 2 6 | 0 | 0 | .333 .375 .192 |
| Horstman, K | 0 | 0 1.2 0 0.0 | 9 5 | 4 | | 0 0 | İ. 7. 7. <u>1</u> . | 0 3 0 0 | 0 |] | - 11 | 0 | 0 | 8 | 1 | 0 | 130 |
| Klein I | ğ | 0.0 | 0 2 | Õ | Ö (| 0 | 2. 4. 19. | 0 Ĭ | 15 0 0 0 0 0 0 22 88 86 66 66 0 0 0 0 12 13 13 0 0 | (((((|) Ŏ |) Ŏ | 1 | 8 0 2 4 28 6 18 2 24 | 0 | Õ | .000 .125 .077 |
| Labas, A Landaeta, Y Lavallee, J | Ĭ | 0.0 2 5.0 0 2.8 | 0 3 3 10 | | ğ(|) 0) 0) 0 | 19. 9. | Ž 13 1 8 | 1 <u>ž</u> | Ţ | Ŏ | | 22 2 11 0 20 | 28 | 3 | ĭ | . Ĭ88 216 |
| Maldonado, C | 2 | 0 2.8 1 3.5 0 0.0 | ă 9 | 2 | | 0 | 20 | 1 12 | 13 | | 2 | Ď | ΞĮ̈́ | 18 | i | Ĭ 0 | .188 .216 .225 .250 .216 .000 |
| Medina, B | | 0 6.4 | 6 10 | 7 | 0 (| 0 | 23. 1. | 0 2 19 0 0 | 21 | 17 | 1 | 2 | 20 | 24 | 5 0 | ĺ | .216 |
| | ñ | 7 5 7 | | 0 0 0 | | | 2 <u>1</u> . | 0 0 3 <u>2</u> | 25 | | | 0 | | 21 | ·······j | 0 I | .000 |
| Noble, J | U I | 0.0 0.0 | υ I 0 2 | 0 | 0(| 00 | 25. 1. 2. 29. 33. 8. 4. 11. 2. 3. 2. 21. | 0 32 0 0 0 3 2 27 | 25 0 0 | 16 (|) 0) 0 | 0 0 0 2 | 9 0 1 | 1 3 | 0 | 0 | 305 .000 .333 .233 .217 .200 .400 .234 .000 .154 |
| Nunez, J Olivares, J | Ō 2 | 0 0.0 2 4.8 2 4.0 0 1.0 | 1 10 | 7 4 | <u>0</u> (|) 1 | 29. 33. | 2 27 2 28 | 19 17 | 16 15 | <u>2</u> | 0 | 10 17 | 47 40 | 4 | 0 I | .233 |
| Olsen. I | | 0 1.0 1 12.4 | | 0 | 0 (| 0 0 | 8. 4 | 2 6 I 8 | l | | | 0 | 17 2 0 8 0 | 8 | 0 | 0 | .200 |
| Peguero, F Perez, E Phillins A | 0 3 | 0 1.0 1 12.4 0 3.8 0 0.0 0 5.4 0 0.0 2 6.4 | 6 4 6 11 0 2 0 5 | Ŏ | 0 (| 0 | ΞÍ. | 2 11 0 0 1 2 0 0 | 7 | | Ö | 0 | ğ | 20 2 3 | ŏ | Ŏ | .234 |
| Ponce, L | ō | 0 5.4 0 0.0 | Ď 5 | Ŏ | Ö (|) 0) 0) 0 | <u>5</u> . | Ĭ 2 | 3 | | ŏ | o | 5 | <u>\$</u> | 1 | Ö | .154 |
| Reves. W | Ď | 0 0.0 2 6.4 0 1.2 | 0 2 3 11 | I | ğ(| 0 | 2 <u>1</u> . | 0 32 0 12 | 21 2 7 | 15 | 2 | 1 2 | <u>8</u> | 31 | 2 4 0 | Ĭ | .344 |
| ווועכומ, ו | Ď | u 1.2 1 3.5 | 0 6 2 15 0 8 | Õ | Ö (| 0 0 | Ĭ5. I5. | 1 12 | 7 | , (| 0 | ·····ī | 5 | 18 25 | 2 | Ĭ | .214 |
| Rojas, J Stewart, B | Ŋ | 2 0.4 0 1.2 1 3.5 2 3.6 1 9.0 0 0.0 | υ 8 0 Ι | 5 1 | 0 (|) 0) 0) 0 | 3ğ. 2. I. | 0 23 0 3 0 0 | 12 2 0 | 15 2 6 12 2 | 3 | | 4 0 | 18 25 38 2 | 0 | 0 | .000 .344 .214 .207 .209 .333 .000 |
| loledo, J Veen, Z | Ō | 1 3.0 | 0 1 | 1 | 0(|)0 | 1. 3. 7. | 0 0 0 2 | - 1 | ·····i | ·····i | 0 | | ······· 4 | 0 | 0 | |
| Velez, R | Ŏ | 0.0 0.0 | 8 8 0 I | Ŏ | 0(|) Ö | | I 7 | <u>3</u> | 3 | | 0 | 4 | 12 3 | 3 0 | Ŏ | .241 |
| TEAM TOTAL 2 | 5 3 | | | 55 | | <u> 11</u> | 463. | | 273 | 216 | | | | 540 | 53 | ğ | .237 |

DOMINICAN REPUBLIC BASEBALL ACADEMY



DOMINICAN SUMMER LEAGUE TWINS

Dominican Summer League 2022 Record: 32-28 (6th in South) Academia de Minnesota Twins Kilómetro 2 carretera de Jubey Boca Chica Santo Domingo Este

2023 DOMINICAN ACADEMY STAFF

| Manager Hitting Coach. Hitting Coach. Pitching Coach Pitching Coach Infield Coach Athletic Trainer Athletic Trainer Latin American Strength & Conditioning Coordinator Strength & Conditioning Coach Strength & Conditioning Coach | Jairo Rodriguez Ruben Santana Erick Julio Jesús Sanchez Jimmy Alvarez Carlos Frias Wadimir Morales Camille Pacheco Juan Carlos Pinto Miguel Cabrera Serena Dahring |
|--|--|
| | Serena Dahring |
| | |

| Manager, Dominican Academy Operations | Francisco Solano |
|---|-----------------------|
| Assistant, Academy Administrator | Carlos Naut |
| Assistant, International Operations | |
| Specialist, Language & Continuing Education | |
| Clubhouse Manager | |
| Maintenance Lead | |
| Maintenance Assistant | Cristián Balbuena |
| Driver | Benedicto Herrera |
| Kitchen and Housekeeping Provider | ELEVER |
| Education Platform | |
| Education Provider | ENTRENA |
| English Language Services Provider | Berlitz Santo Domingo |
| | |

| | | 2 | 202 | 2 | DSL | FIR | VAL | . STA | TIS | Ш | CS | | | | | | |
|--|---|---|---|---|---|---|---|--|--|---|--|--|---|---|---|--|--|
| PLAYER | AVG | G | AB | R | Н | 2B | 3B | HR RB | SF. | SH | НВР | ВВ | SO | SB | CS | Ε | OBP |
| Acuna, B | .310 | 43 | 145 | 33 | 45 | 12 | 0 | 0 16 | | 0 | 5 | 20 | 36 | 9 | 4 | 13 | .409 |
| Cruz, R | .349 | 34 | 106 | 27 | 37 | 5 | 3 | 7 27 | 2 | 0 | 3 | 17 | 29 | 5 | 4 | 10 | .445 |
| Del Valle, J | .290 | 38 | 93 | 20 | 27 | 5 | 1 | 1 12 | 22 | 0 | 4 | 12 | 16 | 3 | 3 | 0 | .387 |
| Duran, R | .000 | 11 | 0 | 0 | 0 | 0 | 0 | 0 0 | 0 | 0 | 0 | 0 | 0 | 0 | 0 | 0 | .000 |
| Gervis, D | .272 | 42 | 114 | 21 | 31 | 5 | 3 | 1 12 | 1 | 0 | 1 | 17 | 30 | 8 | 7 | 10 | .368 |
| Grant, H | .298 | 45 | 121 | 22 | 36 | 6 | 3 | 3 23 | 32 | 0 | 1 | 14 | 36 | 10 | 8 | 1 | .370 |
| Herrera, Y | .181 | 43 | 116 | 15 | 21 | 6 | 3 | 1 11 | 2 | 0 | 1 | 30 | 40 | 10 | 6 | 9 | .349 |
| Marino, J | .295 | 34 | 78 | 16 | 23 | 5 | 0 | 0 9 | 3 | 2 | 3 | 8 | 13 | 5 | 2 | 2 | .370 |
| Mercedes, Y | .355 | 41 | 155 | 34 | 55 | 13 | 3 | 4 20 |)2 | 0 | 1 | 18 | 35 | 30 | 5 | 3 | .420 |
| Nova, A | .355 | 40 | 124 | 20 | 44 | 8 | 2 | 1 19 |) 1 | 0 | 3 | 21 | 26 | 1 | 3 | 5 | .456 |
| Pena. D | .304 | 46 | 135 | 30 | 41 | 7 | 0 | 1 22 | 2 1 | 0 | 10 | 13 | 22 | 4 | 3 | 9 | .403 |
| Pena, I | .341 | 46 | 129 | 24 | 44 | 4 | 4 | 0 20 | | 1 | 2 | 21 | 14 | 4 | 10 | 9 | .432 |
| Pena, R | .227 | 29 | 66 | 12 | 15 | 2 | 0 | 3 13 | 3 1 | 0 | 1 | 7 | 23 | 2 | 1 | 5 | .307 |
| Peraza. J | .246 | 28 | 65 | 4 | 16 | 2 | 0 | 0 12 | 2 1 | 0 | 4 | 6 | 24 | 3 | 3 | 6 | .342 |
| Rodriguez, J | .289 | 55 | 190 | 39 | 5.5 | 15 | 3 | 13 49 | 5 | 0 | 3 | 21 12 | 52 | 5 | 0 | 1 | .361 |
| Rodriguez, L | .232 | 34 | 82 | 13 | 19 | 5 | 2 | 0 10 |) 1 | 0 | 1 | 12 | 25 | 3 | 5 | 2 | .333 |
| Roman, J | .109 | 29 | 55 | 2 | 6 | 0 | 0 | 0 6 | 1 | 1 | 4 | 6 | 21 | 1 | 1 | 1 | .242 |
| 7 | 170 | 2.2 | 52 | 11 | 9 | 1 | 1 | 0 2 | 2 0 | 0 | 2 | 7 | 17 | 3 | 2 | 7 | .295 |
| Zapata, J | .173 | 33 | JZ | | | | | | | | | | | | | | |
| Zapata, J TEAM TOTAL | .1/3 . 287 | 60 | 1826 | 343 | 524 | 101 | 28 | 35 283 | 29 | 4 | 49 | 250 | 459 | 106 | 67 | 109 | .382 |
| TEAM TOTAL | .287 | 60 | 1826 | 343 | 524 | | | 35 283 | | | | | | | - | | |
| TEAM TOTAL PITCHER | .287 W | 60 L ERA | 1826 G | 343 GS | 524 CGSHO | SV | IP | 35 283 H | R | ER | HR | НВ | 459 BB | SO | 67 WP | | BAA |
| PITCHER Betancourt, J | .287 W | 60 L ERA) 6.00 | 1826 G 5 | 343 GS 2 | 524 CG SHO 0 0 | SV | IP 3.0 | 35 283 H 2 | R 5 | ER 2 | HR | HB | | SO | WP | BK | BAA .154 |
| PITCHER Betancourt, J Bonilla, J | .287 W 0 0 0 | 60 L ERA 0 6.00 0 3.91 | 1826 G 5 9 | 343 GS 2 2 | 524 CG SHO 0 0 0 0 | SV | IP 3.0 25.1 | 35 283 H 2 24 | R 5 17 | ER 2 11 | HR 0.5 | НВ | BB 7 | SO 5 24 | WP | BK 1 | BAA .154 .250 |
| TEAM TOTAL PITCHER Betancourt, J Bonilla, J Brito, J | .287 W 0 0 0 3 0 1 | 60 L ERA 0 6.00 0 3.91 3 3.68 | 1826 G 5 9 | 343 GS 2 | 524 CG SHO 0 0 0 0 0 0 | \$V 1 0 | IP 3.0 25.1 14.2 | 35 283 H 2 24 17 | R 5 17 12 | ER 2 | HR 0 5 | HB 0 4 2 | BB 7 7 12 | \$0 5 24 16 | WP 1 2 6 | BK 1 1 0 | BAA .154 .250 .274 |
| PITCHER Betancourt, J Bonilla, J Brito, J Duran, R | .287 W 0 0 0 3 0 1 4 0 | 60 L ERA 0 6.00 0 3.91 3 3.68 0 2.22 | 1826 5 9 12 10 | 343 GS 2 2 | CG SHO 0 0 0 0 0 0 0 0 0 0 | \$V 1 0 | 3.0 25.1 14.2 28.1 | 35 283 H 2 24 17 26 | R 5 17 12 9 | ER 2 11 6 7 | HR 0.5 | HB 0 4 2 3 | BB 7 | \$0 5 24 16 23 | WP 1 2 6 | BK 1 0 0 | .154 .250 .274 .243 |
| TEAM TOTAL PITCHER Betancourt, J Bonilla, J Brito, J Duran, R Jimenez, C | .287 W 0 0 0 3 0 1 4 0 | 60 L ERA 0 6.00 0 3.91 3 3.68 0 2.22 | 1826 5 9 12 10 10 | 343 GS 2 2 0 5 7 | CG SHO 0 0 0 0 0 0 0 0 0 0 0 0 0 0 0 0 0 0 0 | SV 1 0 1 0 1 1 1 1 | 3.0 25.1 14.2 28.1 37.1 | 35 283 H 2 24 17 26 36 | R 5 17 12 9 22 | ER 2 11 6 7 | HR 0 5 0 0 | HB 0 4 2 3 4 | 8B 7 7 12 14 7 | \$0 5 24 16 23 49 | WP 1 2 6 2 | BK 1 0 0 | .154 .250 .274 .243 |
| TEAM TOTAL PITCHER Betancourt, J Bonilla, J Brito, J Duran, R Jimenez, C Lares, C | .287 W 0 0 0 3 0 1 4 0 | 60 L ERA 0 6.00 0 3.91 3 3.68 0 2.22 2 3.38 3 2.93 | 5 9 12 10 10 11 | 343 GS 2 2 0 5 7 11 | 524 0 0 0 0 0 0 0 0 0 0 0 0 0 0 | SV 1 0 1 0 1 0 0 0 0 0 0 0 0 0 0 0 0 0 0 | 3.0 25.1 14.2 28.1 37.1 46.0 | 35 283 H 2 24 17 26 36 31 | R 5 17 12 9 22 16 | 2 11 6 7 14 | HR 0 5 | HB 0 4 2 3 4 3 | 8B 7 7 12 14 7 20 | \$0 5 24 16 23 49 71 | WP 1 2 6 2 3 | BK 1 0 0 0 0 | BAA .154 .250 .274 .243 .242 |
| TEAM TOTAL PITCHER Betancourt, J Bonilla, J Brito, J Duran, R Jimenez, C Lares, C Liendo, B | .287 W 0 0 0 1 1 4 0 1 1 4 0 1 2 1 1 1 1 1 1 1 1 1 1 1 1 1 1 1 1 1 | 60 L ERA 0 6.00 0 3.91 8 3.68 0 2.22 2 3.38 3 2.93 1 4.91 | G 5 9 12 10 10 11 11 | 343 GS 2 2 0 5 7 | 524 0 0 0 0 0 0 0 0 0 0 0 0 0 0 0 | SV 1 0 1 0 1 0 0 0 0 0 | 3.0 25.1 14.2 28.1 37.1 46.0 14.2 | 35 283 H 2 24 17 26 36 31 14 | 8 5 17 12 9 22 16 11 | ER 2 11 6 7 14 15 8 | HR 0 5 0 0 0 1 1 0 1 | HB 0 4 2 3 4 | 8B 7 7 12 14 7 20 | \$0 5 24 16 23 49 71 19 | WP 1 2 6 2 3 4 | BK 1 1 0 0 0 0 0 0 1 | BAA .154 .250 .274 .243 .242 .188 .255 |
| TEAM TOTAL PITCHER Betancourt, J. Bonilla, J. Brito, J. Duran, R. Jimenez, C. Lares, C. Liendo, B. Lopez, J. | .287 W 0 0 0 1 1 1 1 1 1 1 1 1 1 1 1 1 1 1 1 | 60 L ERA 0 6.00 0 3.91 8 3.68 0 2.22 2 3.38 3 2.93 1 4.91 1 4.50 | 5 9 12 10 10 11 11 11 | 343 GS 2 2 0 5 7 11 | 524 CG SHO 0 0 0 0 0 0 0 0 0 0 0 0 0 0 0 | SV 1 0 0 1 0 0 0 0 2 | IP 3.0 25.1 14.2 28.1 37.1 46.0 14.2 24.0 | # 2 24 17 26 36 31 14 28 | R 5 17 12 9 22 16 11 | 2 11 6 7 14 15 8 | HR 0 5 0 0 0 1 1 0 1 | HB 0 4 2 3 3 4 3 0 1 | 8B 7 7 12 14 7 20 9 | \$0 5 24 16 23 49 71 19 | WP 1 2 6 2 3 4 | BK 1 1 0 0 0 0 0 0 1 | BAA .154 .250 .274 .243 .242 .188 .255 .280 |
| TEAM TOTAL PITCHER Betancourt, J Bonilla, J Brito, J Duran, R Jimenez, C Lares, C Liendo, B Lopez, J Lugo, L | .287 W 0 0 0 0 0 0 0 0 0 0 0 0 0 0 0 0 0 0 0 | 60 L ERA D 6.00 D 3.91 B 3.68 D 2.22 2 3.38 B 2.93 L 4.91 L 4.50 B 10.94 | 1826 5 9 12 10 10 11 11 15 15 | 343 GS 2 2 0 5 7 11 | 524 CG SHO 0 0 0 0 0 0 0 0 0 0 0 0 0 0 0 | SV 1 0 0 1 1 0 0 0 0 2 1 1 | IP 3.0 25.1 14.2 28.1 37.1 46.0 14.2 24.0 26.1 | 35 283 H 2 24 17 26 36 31 14 28 31 | 8 5 17 12 9 22 16 11 13 36 | 2 11 6 7 14 15 8 12 32 | HR 0 5 0 0 | HB 0 4 2 3 4 3 0 0 1 8 | 8B 7 7 12 14 7 20 9 3 | \$0 5 24 16 23 49 71 19 29 | WP 1 2 6 2 3 4 5 | BK 1 1 0 0 0 0 0 1 1 1 1 1 | BAA .154 .250 .274 .243 .242 .188 .255 .280 .290 |
| TEAM TOTAL PITCHER Betancourt, J Bonilla, J Brito, J Duran, R Jimenez, C, Lares, C Liendo, B Lopez, J Lugo, L Machuca, E | .287 W 0 0 0 0 0 0 0 0 0 0 0 0 0 0 0 0 0 0 0 | 60 L ERA 0 6.00 0 3.91 3 3.68 0 2.22 2 3.38 3 2.93 1 4.91 1 4.50 3 10.94 2 16.20 | 1826 5 9 12 10 10 11 11 15 15 13 | 343 GS 2 2 0 5 7 11 | 524 CG SHO 0 0 0 0 0 0 0 0 0 0 0 0 0 0 0 | \$V | 3.0 25.1 14.2 28.1 37.1 46.0 14.2 24.0 26.1 | # 22 24 17 26 36 31 14 28 31 20 | 8 5 17 12 9 22 16 11 13 36 27 | 2 11 6 7 14 15 8 12 32 24 | HR 0.5 0.0 1.0 1.2 5.1 | HB 0 4 2 3 4 3 0 1 1 8 0 0 | 8B 7 7 12 14 7 20 9 3 24 25 | \$0 5 24 16 23 49 71 19 29 34 23 | WP 1 2 6 2 3 4 5 0 9 | BK 1 1 0 0 0 0 0 1 1 1 0 0 0 | BAA .154 .250 .274 .243 .242 .188 .255 .280 .290 .333 |
| TEAM TOTAL PITCHER Betancourt, J Bonilla, J Brito, J Duran, R Jimenez, C Lares, C Lendo, B Lopez, J Lugo, L Machuca, E Marino, J | .287 W 0 0 0 1 1 1 1 1 1 1 1 1 1 1 1 1 1 1 1 | 60 L ERA 0 6.00 0 3.91 3 3.68 2 2.22 2 3.38 3 2.93 1 4.50 3 10.94 2 16.20 | 1826 5 9 12 10 10 11 11 15 15 13 | 343 GS 2 2 0 5 7 11 | 524 CG SHO 0 0 0 0 0 0 0 0 0 0 0 0 0 0 0 | \$V | 1P 3.0 25.1 14.2 28.1 37.1 46.0 14.2 24.0 26.1 13.1 5.0 | # 22 24 17 26 36 31 14 28 31 20 | R 5 17 12 9 22 16 11 13 36 27 | 2 11 6 7 14 15 8 12 32 24 | HR 0.5 0.0 1.0 1.2 5.1 | HB 0 4 2 3 4 3 0 1 1 8 0 0 | 8B 7 7 12 14 7 20 9 3 24 25 | \$0 5 24 16 23 49 71 19 29 34 23 0 | WP 1 2 6 2 3 4 5 0 9 | BK 1 1 0 0 0 0 0 1 1 1 0 0 0 | BAA .154 .250 .274 .243 .242 .188 .255 .280 .290 .333 .278 |
| TEAM TOTAL PITCHER Betancourt, J. Bonilla, J. Brito, J. Duran, R. Jimenez, C. Lares, C. Liendo, B. Lopez, J. Lugo, L. Machuca, E. Marino, J. Mercedes, J. | .287 W 0 0 0 0 0 0 0 0 0 | 60 L ERA D 6.00 D 3.91 B 3.68 D 2.22 D 3.38 B 2.93 D 4.91 D 4.50 B 10.94 D 5.51 | 1826 5 9 12 10 10 11 11 15 15 13 2 | 343 GS 2 2 0 5 7 11 0 3 1 1 0 | 524 CG SHO 0 | SV 1 0 0 1 0 0 0 0 0 0 0 0 1 1 0 0 0 1 | 3.0 25.1 14.2 28.1 37.1 46.0 14.2 24.0 26.1 13.1 5.0 | 35 283 H 2 24 17 26 36 31 14 28 31 20 5 15 | R 5 17 12 9 22 16 11 13 36 27 5 | 2 11 6 7 14 15 8 12 32 24 3 | HR 0 5 0 0 1 1 2 2 5 1 0 5 5 5 5 5 5 5 5 5 5 5 5 5 5 5 5 5 | #B 0 4 2 3 3 4 3 0 0 1 1 8 8 0 0 1 1 | BB 7 7 12 14 7 20 9 3 24 25 2 16 | \$0 5 24 16 23 49 71 19 29 34 23 0 | WP 1 2 6 2 3 4 5 0 9 13 0 3 | BK 1 1 0 0 0 1 1 1 1 0 0 0 0 0 0 0 0 0 0 | BAA .154 .250 .274 .243 .242 .188 .255 .280 .290 .333 .278 .231 |
| TEAM TOTAL PITCHER Betancourt, J Bonilla, J Brito, J Duran, R Jimenez, C, Lares, C Liendo, B Lopez, J Lugo, L Machuca, E Marino, J Mercedes, J Narvaez, A | .287 W 0 0 0 3 3 1 1 1 1 1 1 1 1 1 1 1 1 1 1 1 | 60 L ERA 0 6.00 0 3.91 3 3.68 0 2.22 2 3.38 3 2.93 1 4.91 1 4.91 1 4.90 3 10.94 2 16.20 1 5.40 0 5.51 0 3.62 | 1826 5 9 12 10 11 11 15 13 2 12 11 | 343 GS 2 2 0 5 7 11 | 524 CG SHO 0 0 0 0 0 0 0 0 0 0 0 0 0 0 0 | SV 1 0 0 1 0 0 0 0 0 0 0 0 1 1 1 1 1 | 3.0 25.1 14.2 28.1 37.1 46.0 14.2 24.0 26.1 13.1 5.0 16.1 27.1 | # 22 24 17 26 36 31 14 28 31 20 | R 5 17 12 9 22 16 11 13 36 27 5 18 15 | 2 11 6 7 14 15 8 12 32 24 | HR 0.5 0.0 1.0 1.2 5.1 | HB 0 4 2 3 4 3 0 1 1 8 0 0 | 8B 7 7 12 14 7 20 9 3 24 25 2 16 | \$0 5 24 16 23 49 71 19 29 34 23 0 26 | WP 1 2 6 2 3 4 5 0 9 13 0 3 | BK 1 1 0 0 0 1 1 1 1 0 0 0 0 0 0 0 0 0 0 | BAA .154 .250 .274 .243 .242 .188 .255 .280 .290 .333 .278 .231 .245 |
| TEAM TOTAL PITCHER Betancourt, J Bonilla, J Brito, J Brito, J Duran, R Jimenez, C Lares, C Liendo, B Lopez, J Lugo, L Machuca, E Marino, J Mercedes, J Navaez, A Ojo, J | 287 W 0 1 3 (1 1 1 1 1 1 1 1 1 1 1 1 1 1 1 1 1 | 60 L ERA 0 6,000 0 3,91 3 3,68 3 2,93 1 4,91 1 4,50 3 10,94 2 16,20 1 5,54 0 3,62 0 3,62 0 3,68 0 3,91 0 4,91 0 4,50 0 5,40 0 5,40 | 1826 G 5 9 12 10 10 11 15 15 13 2 12 11 11 | 343 GS 2 2 0 5 7 11 0 3 1 1 0 1 4 | 524 CG SHO 0 0 0 0 0 0 0 0 0 0 0 0 0 0 0 | SV 1 0 0 0 1 0 0 0 0 1 1 1 1 1 1 | IP 3.0 25.1 14.2 28.1 37.1 46.0 14.2 24.0 26.1 13.1 5.0 16.1 27.1 14.1 | 35 283 H 2 24 17 26 36 31 14 28 31 20 5 15 26 | R 5 17 12 9 22 16 11 13 36 27 5 18 15 16 | ER 2 11 6 7 14 15 8 12 32 24 3 10 11 7 | HR 0 5 0 0 1 1 0 5 5 0 0 1 1 0 1 1 1 1 1 1 | #B 0 0 1 1 0 1 1 | 8B 7 7 12 14 7 20 9 3 24 25 2 16 10 | \$0 5 24 16 23 49 71 19 29 34 23 0 26 39 | WP 1 2 6 2 3 4 5 0 9 13 0 | BK 1 1 0 0 0 1 1 1 0 0 0 0 1 1 1 1 1 0 0 1 | BAA 154 250 274 243 242 188 255 280 290 333 278 231 245 140 |
| TEAM TOTAL PITCHER Betancourt, J. Bonilla, J. Brito, J. Duran, R. Jimenez, C. Lares, C. Liendo, B. Lopez, J. Lugo, L. Machuca, E. Machuca, E. Marino, J. Mercedes, J. Narvaez, A. Öjo, J. Ölivares, M. | 287 W 0 0 1 1 1 1 1 1 1 1 | 60 L ERA 0 6,000 0 3,91 3 3,68 3 2,93 1 4,91 1 4,50 3 10,94 2 16,20 1 5,40 0 3,62 0 3,58 0 9,3 1 4,4 1 4,50 1 5,40 0 3,68 0 3,91 1 4,50 1 5,40 0 3,68 0 3,91 1 4,50 1 5,40 0 3,91 0 | 1826 5 9 12 10 11 11 15 15 13 2 12 11 11 11 | 343 GS 2 2 0 5 7 7 11 0 3 1 1 0 1 4 1 8 | 524 0 | SV 1 0 0 1 0 0 0 0 1 1 1 1 1 0 0 0 0 0 0 | IP 3.0 25.1 14.2 28.1 37.1 46.0 14.2 24.0 26.1 13.1 5.0 16.1 27.1 14.1 50.0 | 35 283 H 2 24 17 26 36 31 14 28 31 20 5 15 26 7 7 | R 5 17 12 9 22 16 11 13 36 27 18 15 16 13 | ER 2 11 6 7 14 15 8 12 32 24 3 10 11 7 | HR 0 0 0 0 1 0 0 1 0 0 0 0 0 0 0 0 0 0 0 | #B 0 4 3 3 0 1 1 8 0 0 1 1 0 1 1 6 | 8B 7 7 12 14 7 20 9 3 24 25 16 10 15 20 | \$0 5 24 16 23 49 71 19 29 34 23 0 26 39 13 | WPP 1 1 2 2 3 3 4 4 5 5 0 0 0 0 0 3 3 3 3 3 4 4 7 7 7 | BK 1 1 0 0 0 1 1 0 0 0 1 1 0 0 1 1 0 1 1 | BAA 154 250 274 243 242 188 255 280 290 333 278 231 245 140 157 |
| TEAM TOTAL PITCHER Betancourt, J Bonilla, J Brito, J Duran, R Jimenez, C Lares, C Liendo, B Lopez, J Lugo, L Machuca, E Marino, J Mercedes, J Narvaez, A Ojo, J Oliwares, M Paredes, O | 287 W 0 0 1 1 1 1 1 1 1 1 | 60 L ERA 0 6,000 0 3,91 3 3,68 3 2,93 1 4,91 1 4,50 3 10,94 2 16,20 1 5,40 0 3,62 0 3,58 0 9,3 1 4,4 1 4,50 1 5,40 0 3,68 0 3,91 1 4,50 1 5,40 0 3,68 0 3,91 1 4,50 1 5,40 0 3,91 0 | 1826 5 9 12 10 10 11 15 15 13 2 12 11 11 12 13 | 343 GS 2 2 0 5 7 11 0 3 1 1 0 1 4 | 524 CG SHO 0 0 0 | SV 1 0 0 1 0 0 0 0 0 0 0 0 0 0 0 0 0 0 0 | 3.0 25.1 14.2 28.1 37.1 46.0 14.2 24.0 26.1 13.1 5.0 16.1 14.1 27.1 14.1 50.0 28.1 | 35 283 H 2 24 17 26 36 31 14 28 31 20 5 15 26 7 7 | 8 5 17 12 9 22 16 11 13 36 27 5 18 15 16 13 30 | ER 2 11 6 7 14 15 8 12 32 24 3 10 11 7 8 22 | HR 0 5 0 0 1 1 0 5 5 0 0 1 1 0 1 1 1 1 1 1 | #B 0 0 1 1 0 1 1 | 8BB 7 7 7 12 14 7 7 20 9 3 24 25 2 16 10 15 20 20 20 | \$0 5 24 16 23 49 71 19 29 34 23 0 26 39 13 54 | WPP 1 1 2 2 3 3 4 4 5 5 0 0 0 0 0 3 3 3 3 3 4 4 7 7 7 | BK 1 1 0 0 0 1 1 0 0 0 1 1 0 0 1 1 0 1 1 | BAA 154 250 274 243 242 188 255 280 290 333 278 231 245 140 157 347 |
| TEAM TOTAL PITCHER Betancourt, J Bonilla, J Brito, J Brito, J Duran, R Jimenez, C Lares, C Liendo, B Lopez, J Lugo, L Machuca, E Marino, J Mercedes, J Narvaez, A Ojo, J Olivares, M Paredes, O Rubio, O | 287 W 0 0 1 1 1 1 1 1 1 1 | 60 L ERA 0 6,000 0 3,91 3 3,68 3 2,93 1 4,91 1 4,50 3 10,94 2 16,20 1 5,40 0 3,62 0 3,58 0 9,3 1 4,4 1 4,50 1 5,40 0 3,68 0 3,91 1 4,50 1 5,40 0 3,68 0 3,91 1 4,50 1 5,40 0 3,91 0 | 1826 5 9 12 10 10 11 11 15 13 2 12 11 11 12 13 14 | 343 GS 2 2 0 5 7 7 11 0 3 1 1 0 1 4 1 8 | 524 CG SHO 0 0 0 0 0 0 0 0 0 0 0 0 0 0 0 0 0 0 0 | SV 1 0 0 1 1 0 0 0 0 0 0 0 1 1 1 1 0 0 1 1 1 1 1 0 0 1 | 3.0 25.1 14.2 28.1 37.1 46.0 14.2 24.0 26.1 13.1 5.0 16.1 27.1 14.1 5.0 16.1 27.1 32.0 | 35 283 H 2 24 17 26 36 31 14 28 31 20 55 15 26 7 7 27 41 22 | R 5 17 12 9 22 16 11 13 36 27 5 18 15 16 13 30 21 | ER 2 11 6 7 14 15 8 12 32 24 3 10 11 7 8 8 22 14 | HR 0 0 5 0 0 0 1 1 0 0 5 1 0 0 0 1 1 0 0 0 1 1 0 0 0 1 1 0 0 0 1 1 0 0 0 1 1 0 0 0 1 1 0 0 1 1 0 0 1 1 1 0 1 | #B 0 4 3 3 0 1 1 8 0 0 1 1 0 1 1 6 | 8B 7 7 12 14 7 20 9 3 24 25 16 10 15 20 | \$0 5 24 16 23 49 71 19 29 34 23 0 26 36 36 | WPP 1 1 2 2 2 2 3 3 3 4 4 5 5 0 0 9 9 1 3 3 3 3 4 4 7 7 2 2 6 6 | BK 1 1 1 0 0 0 0 1 1 1 0 0 0 0 1 0 0 1 0 0 1 0 0 1 1 0 0 0 1 1 0 0 0 1 1 0 0 0 1 1 0 0 0 1 1 0 0 0 1 1 0 0 0 1 1 0 | BAA 154 250 274 243 242 188 255 280 290 333 278 231 245 140 157 347 193 |
| TEAM TOTAL PITCHER Betancourt, J Bonilla, J Brito, J Brito, J Duran, R Jimenez, C Lares, C Liendo, B Lopez, J Lugo, L Machuca, E Marino, J Mercedes, J Narvaez, A Ojio, J Olivares, M Paredes, O Rubio, O Soriano, E | 287 W 0 0 0 3 1 1 2 4 1 0 0 0 0 0 0 1 1 0 2 1 1 1 1 1 1 1 1 1 1 1 1 1 1 1 1 1 1 1 | 60 L ERA 0 6,091 3 3,688 0 2,222 2 3,388 3 2,93 1 4,91 1 4,50 3 10,94 2 16,20 1 5,51 0 3,62 0 3,62 0 4,40 0 5,50 0 6,40 0 7,40 0 7,4 | \$\frac{\mathbf{G}}{\mathbf{G}}\$\$ \$\frac{\mathbf{G}}{\mathbf{S}}\$\$ \$\frac{\mathbf{S}}{\mathbf{S}}\$\$ \$\frac{\mathbf{S}}{\mathbf{I}}\$\$ \$\frac{\mathbf{I}}{\mathbf{I}}\$\$ \$\frac{\mathbf{I}}{\mathbf{S}}\$\$ \$\frac{\mathbf{I}}{\mathbf{S}}\$\$ \$\frac{\mathbf{I}}{\mathbf{S}}\$\$ \$\frac{\mathbf{I}}{\mathbf{I}}\$\$ \$\frac{\mathbf{I}}{\mathbf{I}}\$\$ \$\frac{\mathbf{I}}{\mathbf{S}}\$\$ \$\frac{\mathbf{I}}{\mathbf{I}}\$\$ \$\frac{\mathbf{I}}{\mathbf{S}}\$\$ \$\frac{\mathbf{I}}{\mathbf{I}}\$\$ | 343 GS 2 2 2 0 0 5 7 11 0 3 3 1 1 1 1 1 8 6 6 1 1 1 1 1 1 1 1 1 1 1 1 1 | 524 CG SHO 0 | SV 1 0 0 0 0 0 0 0 0 1 1 1 0 0 1 1 1 1 1 | 3.0 25.1 14.2 28.1 37.1 46.0 26.1 13.1 5.0 16.1 27.1 14.1 5.0 28.1 32.0 25.1 | 35 283 H 2 24 17 26 36 31 14 28 31 20 5 15 26 7 27 41 22 22 | R 5 17 12 9 22 16 11 13 36 27 5 18 15 16 13 30 21 10 | ER 2 11 6 7 7 14 15 8 12 32 24 3 10 11 7 7 8 8 22 14 6 6 | HR 0 0 5 0 0 0 1 1 2 5 5 1 0 0 0 1 1 1 0 0 0 1 1 1 1 1 1 1 1 | HB 0 4 2 2 3 3 4 4 3 0 0 1 1 8 8 0 0 0 1 1 6 6 3 9 9 1 1 | 8BB 7 7 7 12 14 7 7 20 3 24 25 2 16 10 15 20 20 21 7 | \$0 5 24 16 16 23 34 19 29 34 23 36 36 36 36 36 36 36 36 36 36 36 36 36 | WPP 1 1 2 2 2 3 3 3 4 4 5 5 0 0 9 9 1 3 3 3 3 3 4 4 4 7 7 2 2 6 6 3 3 3 3 3 3 3 3 3 3 3 3 3 3 3 3 | BK 1 1 0 0 0 0 0 1 1 1 0 0 0 0 1 1 1 2 1 0 0 0 0 | BAAA 154 250 274 243 242 188 255 280 290 333 278 231 245 140 157 347 193 229 |
| TEAM TOTAL PITCHER Betancourt, J Bonilla, J Brito, J Brito, J Duran, R Jimenez, C Lares, C Liendo, B Lopez, J Lugo, L Machuca, E Marino, J Mercedes, J Narvaez, A Ojio, J Olivares, M Paredes, O Rubio, O | 287 W 0 0 0 3 1 1 2 4 1 0 0 0 0 0 0 1 1 0 2 1 1 1 1 1 1 1 1 1 1 1 1 1 1 1 1 1 1 1 | ERA 0 600 3.91 3.368 3.3 | 1826 5 9 12 10 10 11 11 15 13 2 12 11 11 12 13 14 | 343 GS 2 2 0 5 7 7 11 0 3 1 1 0 1 4 1 8 | 524 CG SHO 0 0 0 0 0 0 0 0 0 0 0 0 0 0 0 0 0 0 0 | \$\begin{array}{c} \text{SV} & \text{1} & \text{0} & \text{0} & \text{1} & \text{0} & \te | 3.0 25.1 14.2 28.1 37.1 46.0 14.2 24.0 26.1 13.1 5.0 16.1 27.1 14.1 5.0 16.1 27.1 32.0 | 35 283 H 2 24 17 26 36 31 14 28 31 20 55 15 26 7 7 27 41 22 | R 5 17 12 9 22 16 11 13 36 27 5 18 15 16 13 30 21 | ER 2 11 6 7 14 15 8 12 32 24 3 10 11 7 8 8 22 14 | HR 0 0 5 0 0 0 1 1 0 0 5 1 0 0 0 1 1 0 0 0 1 1 0 0 0 1 1 0 0 0 1 1 0 0 0 1 1 0 0 0 1 1 0 0 0 1 1 0 0 1 1 0 0 1 1 1 0 0 1 | #B 0 4 3 3 0 1 1 8 0 0 1 1 0 1 1 6 | 8BB 7 7 7 12 14 7 7 20 9 3 24 25 2 16 10 15 20 20 20 | \$0 5 24 16 23 49 71 19 29 34 23 0 26 36 36 | WPP 1 1 2 2 2 2 3 3 3 4 4 5 5 0 0 9 9 1 3 3 3 3 4 4 7 7 2 2 6 6 | BK 1 1 0 0 0 0 0 1 1 1 0 0 0 1 1 1 2 1 0 0 0 0 | BAA 154 250 274 243 242 188 255 280 290 333 278 231 245 140 157 347 193 |

DOMINICAN REPUBLIC DEVELOPMENT ACADEMY

FACTS AND CONSTRUCTION PROJECT HISTORY...

- * Located in Boca Chica, Dominican Republic.
- Twins and Phillies entered agreement in 2014 to purchase land and construct a dual academy.
- In 2015, the Twins and Phillies purchased 45 acres of property combined; land cost was \$9.00/sq meter, which
 equates to approximately \$1.8M combined cost.
- ▼ General Contractor: Elmufdi Construction Co (Juan Elmufdi/owner); La Romana, DR.
- * Architect: JMF Associates (Jose Mella/owner): Santo Domingo, DR.
- In July 2015, the Phillies and Twins broke ground on acquired property.
- In January 2017, both academies were completed.
- Total cost for dual academy was approximately \$18M (\$9M per club).

TWINS HISTORY IN DOMINICAN ACADEMIES

1998-99 Hermanos Alou Field, Santo Domingo

2000-01 Cotui 2002-03 Santana

2004-14 Baseball City, Boca Chica 2015-22 Las Americas, Boca Chica





TWINS ACADEMY CONSISTS OF THE FOLLOWING...

- \$18,000-square-foot Administrative/Clubhouse/Training Facility consisting of seven administrative offices (200 sf each), two conference rooms (450 sf each), video coaching room (235 sf), staff locker room (550 sf), player locker room (1,650 sf), weight room (1,950 sf), training room (1,000 sf) and hydrotherapy room (320 sf), plus two equipment rooms and a laundry room.
- 17,500-square-foot Dormitory/Classroom/Recreational Facility that houses up to 78 players and 10 staff. It includes a dining room (1,235 sf), entertainment room (1,300 sf), TV room (720 sf), computer lab with 14 computer stations (635 sf) and two classrooms (975 sf each).
- * Observation tower overlooking three full playing fields, including 14 bullpen mounds.
- $\approx 8,\!500\!-\!square\!-\!foot$ covered batting cage facility, including four batting tunnels and up to 12 pitching mounds.
- ₱ 60-yard agility field.



TWINS/PHILLIES SHARE THE FOLLOWING COMMON FACILITIES...

- Dining/kitchen facility located in the center of both academies. Both clubs have individual dining rooms separate from each other. One large commercial kitchen is located between the two dining rooms and is jointly operated by the clubs.
- Auditorium (11,000 sf) consisting of 98 seats in tiered, theater-style design with full audiovisual capabilities.
- Maintenance building for field maintenance equipment and staff, including two offices and dormitory facilities for field maintenance, kitchen and housekeeping staff.





FACILITY AMENITIES IN DETAIL...

- Academy consists of approximately 50,000 total square feet in building capacity.
- Weight Room floor space includes all new, state-of-the-art equipment and an outdoor medicine ball workout area. Same conditioning equipment that is used in Fort Myers and at Target Field in Minneanolis
- Training Room includes adjacent private hydrotherapy room with three whirlpools plus office space for Athletic Training and Strength & Conditioning staff.
- Classroom capacity has increased from one small room to two large classrooms plus a computer lab with 16 work stations. This greatly enhances the growth of ESL and general educational programming.
- Player entertainment area includes a TV room, living room, and recreation room with pool tables, ping pong tables, domino tables and video game areas.
- Administrative offices include four administrative offices and three offices for field staff plus a reception area with seating for visitors.
- Conference rooms include one for the administrative staff and guests, and a separate room for the field staff.
- Player Locker Room/Clubhouse has 67 lockers plus an additional private room with 11 lockers for visiting tryout players.
- Staff Locker Room area includes 15 lockers with private shower/toilet facility, plus additional four lockers and private shower/toilet room for manager and coordinators.
- ₱ Dining Room has 10 tables and a capacity to feed 80 people at a time.



TECHNOLOGY & IT INFRASTRUCTURE...

- The Academy contains state-of-the-art-technology, wifi throughout and high-tech video systems for player instruction.
- # High-speed fiber optic cable/internet service.
- Closed Circuit Security Camera system.
- Fully integrated phone system with direct connect to Minnesota and Fort Myers extensions/landlines.
- Video Coaching system includes the BATS program with CF, 1B, 3B and high-home camera capabilities on the game field, pitching development mounds and batting cages. Cameras have a direct feed into a Video Coaching room that will include nine computer work stations.

2023 MINOR LEAGUE SCHEDULES

| AAA - ST. PAUL | AA - WICHITA | A+ - CEDAR RAPIDS | A - FORT MYERS |
|----------------|--------------|-------------------|----------------|
| 3/31-4/2@TOL | 4/6-8@SPR | 4/6-8@PE0 | 4/6-8DUN |
| 4/4-9IOW | 4/11-16NWA | 4/11-16QC | 4/11-16@CLR |
| 4/11-16@IND | 4/18-23@TUL | 4/18-23@BEL | 4/18-23JUP |
| 4/18-23SWB | 4/25-30SPR | 4/25-30WM | 4/25-30@DBT |
| 4/25-30@ROC | 5/2-7@NWA | 5/2-7@SB | 5/2-7DUN |
| 5/2-7NAS | 5/9-14@FRI | 5/9-14@QC | 5/9-14TAM |
| 5/9-14IND | 5/16-21ARK | 5/16-21PE0 | 5/16-21@LAK |
| 5/16-21@COL | 5/23-28@SPR | 5/23-28WIS | 5/23-28@DUN |
| 5/23-28OMA | 5/30-6/4TUL | 5/30-6/4@LAN | 5/30-6/4SLU |
| 5/30-6/4@BUF | 6/6-11@SA | 6/6-11@DAY | 6/6-11CLR |
| 6/6-11IOW | 6/13-18@MID | 6/13-18SB | 6/13-18@BRD |
| 6/13-18@LOU | 6/20-25ARK | 6/20-25BEL | 6/20-25@TAM |
| 6/20-25@TOL | 6/28-7/3NWA | 6/28-7/3@PE0 | 6/28-7/3LAK |
| 6/28-7/3 GWN | 7/4-9@TUL | 7/4-9QC | 7/4-9@JUP |
| 7/4-9@IOW | 7/14-16SPR | 7/14-16@BEL | 7/14-16CLR |
| 7/14-16DUR | 7/18-23@AMA | 7/18-23PE0 | 7/18-23@BRD |
| 7/18-23@OMA | 7/25-30FRI | 7/25-30@WIS | 7/25-30PMB |
| 7/25-30TOL | 8/1-6TUL | 8/1-6LAN | 8/1-6@DUN |
| 8/1-6@COL | 8/8-13NWA | 8/8-13@QC | 8/8-13BRD |
| 8/8-13LOU | 8/15-20@SPR | 8/15-20WIS | 8/15-20@PMB |
| 8/15-20IND | 8/22-27@ARK | 8/22-27@SB | 8/22-27DBT |
| 8/22-27@OMA | 8/29-9/3SA | 8/29-9/3LC | 8/29-9/3@CLR |
| 8/29-9/3COL | 9/5-10CC | 9/5-10@WIS | 9/5-10BRD |
| 9/5-10@LOU | 9/12-17MID | | |
| 9/12-17@IOW | | ! | |
| 9/19-24TOL | | | |
| 0,10 2 | ! | | |



Several members of the Twins' international signing class at the club's Dominican Republic facility on signing day.

From L-R, Dameury Peña, Cristian Hernandez, Moises Lopez, Twins infielder Jorge Polanco, Angel Trinidad, Ewing Matos, Hendry Chivilli, Ariel Castor

TWINS MINOR LEAGUE AFFILIATE HISTORY

TRIPLE-A St. Paul, 2021-Rochester, 2003-20 Edmonton, 2001-02 Salt Lake, 1994-00

Edmonton, 2001-02 Salt Lake, 1994-00 Portland, 1987-93 Toledo, 1978-86 Tacoma, 1972-77 Portland, 1971 Evansville, 1970 Denver, 1965-69 Atlanta, 1964 Dallas-FW, 1963 Vancouver, 1962 Syracuse, 1961

DOUBLE-A Wichita, 2021-

Pensacola, 2019-20 Chattanooga, 2015-18 New Britain, 1995-2014 Nashville, 1992-94 Orlando, 1973-91 Charlotte, 1962-72 Nashville, 1961

CLASS-A ADVANCED

Cedar Rapids, 2021-Ft. Myers, 1991-20 Visalia, 1977-90 Reno, 1975-76 Lynchburg, 1970-74 Red Springs, 1969 Wilson, 1962-68 Charlotte, 1961

CLASS-A

Fort Myers, 2021-Cedar Rapids, 2013-20 Beloit, 2005-12 Quad Cities, 1999-04 Ft. Wayne, 1993-98 Kenosha, 1984-92 Wis. Rapids, 1972-83 Ft. Lauderdale, 1973 Charlotte, 1972 Orlando, 1972 St. Cloud, 1965-71 Wis. Rapids, 1964-70 Auburn, 1967-70 Orlando, 1963-70 Thomasville, 1965-66 Bis.-Man., 1962-64 Erie, 1961-63 Ft. Walton, 1961-62

Wilson, 1961

ROOKIE ADVANCED Level discontinued

in 2021 Elizabethton, 1974-20 Geneva, 1973 Sarasota, 1964-72 Wytheville, 1961-63

ROOKIE GCL/FCL (Ft.M.),

1990-Sarasota, 1989 Bradenton, 1965 Melbourne, 1964

TWINS 2022 MINOR LEAGUE AWARDS

SHERRY ROBERTSON AWARD – MINOR LEAGUE PLAYER OF THE YEAR OF MATT WALLNER, WICHITA & ST. PAUL

Outfielder Matt Wallner was named the 2022 Sherry Robertson Award winner as Twins Minor League Player of the Year. Wallner, 24, split the minor league season between Double-A Wichita and Triple-A St. Paul, combining to hit .277 (127-for-458) with 32 doubles, four triples, 27 home runs, 95 RBI, 90 runs scored and a .953 OPS in 128 games. The 6-foot-5, 220-pound outfielder was selected to start in the 2022 SiriusXM All-Star Futures Game and was named Texas League Player of the Week on June 26. He ranked first among all Twins minor leaguers in RBI (95), doubles (32) and total bases (248), second in home runs (27) and walks (97), and third in hits (127), runs scored (90) and games played (128). The Forest Lake, Minnesota native is the fourth Minnesotan to win this award, joining Kent Hrbek (1981), Michael Restovich (1999) and Joe Mauer (2003).



JIM RANTZ AWARD – MINOR LEAGUE PITCHER OF THE YEAR RHP LOUIE VARLAND, WICHITA & ST. PAUL

Right-hander Louie Varland was named the 2022 Jim Rantz Award winner as the Twins Minor League Pitcher of the Year, earning the honor for the second-straight year.

Varland, 24, split the 2022 minor league season between Wichita and St. Paul, combining to go 8-5 with a 3.06 ERA (126.1 IP, 43 ER), 42 walks, 146 strikeouts, a 1.26 WHIP and a .242 (117-for-484) opponent batting average in 24 games (23 starts).

He led all Twins minor leaguers in strikeouts (146) and innings pitched (126.1), tied for first in games started (23) and was second in ERA (3.06), second in winning percentage (.615), fourth in opponent batting average (.242) and WHIP (1.26), and tied for fifth in wins (8). The St. Paul, Minnesota native is just the second Twins farmhand to win this award in consecutive seasons, joining José Berríos in 2014 and 2015.



TWINS 2022 MINOR LEAGUE WEEKLY AWARDS

MINOR LEAGUE PLAYER OF THE WEEK

| | EAGGE! EATEN | . | | |
|-----------|-----------------------|----------|---|---------------|
| WEEK | NAME I | POS | STATISTICS | AFFILIATE |
| April 17 | C. Encarnacion-Strand | INF | .467 (14-for-30), 2 2B, 5 HR, 20 RBI, 7 R, 1.033 OPS | Cedar Rapids |
| April 24 | | INF | .417 (10-for-24), 3 2B, 6 RBI, 6 BB, .533 0BP, 1.049 0PS | Wichita |
| May 1 | Matt Wallner | 0F | .400 (6-for-15), 1 2B, 1 HR, 5 RBI, 6 BB, .571 OBP, 1.238 OPS | Wichita |
| May 8 | | INF | .556 (10-for-18), 2 2B, 1 3B, 1 HR, 3 RBI, 4 BB, .636 OBP, 1.581 OF | PS Fort Myers |
| May 15 | Spencer Steer | INF | .222 (6-for-27), 1 2B, 3 HR, 7 RBI, 3 BB, .313 OBP, .905 OPS | Wichita |
| May 22 | Alex Kirilloff | 0F | .458 (11-for-24), 1 2B, 1 HR, 4 RBI, 3 BB, .519 OBP, 1.144 OPS | St. Paul |
| May 29 | Keoni Cavaco | INF | .429 (11-for-28), 3 2B, 1 3B, 1 HR, 8 RBI, .448 OBP, 1.163 OPS | Fort Myers |
| June 5 | Emanuel Rodriguez | 0F | .636 (7-for-11), 1 2B, 2 3B, 2 HR, 5 RBI, 6 BB, .765 OBP, 2.041 C | |
| June 12 | | INF | .409 (9-for-22), 1 2B, 6 HR, 11 RBI, 3 BB, .519 OBP, 1.791 OPS | St. Paul |
| June 19 | Alex Kirilloff | 0F | .474 (9-for-19), 1 2B, 4 HR, 9 RBI, .565 OBP, 1.723 OPS | St. Paul |
| June 26 | Matt Wallner | 0F | .438 (7-for-16), 2 2B, 3 HR, 6 RBI, 10 BB, .667 OBP, 1.125 OPS | Wichita |
| July 3 | | INF | .348 (8-for-23), 2 2B, 3 HR, 9 RBI, 5 BB, .464 OBP, 1.290 OPS | Wichita |
| July 10 | Matt Wallner | 0F | .333 (6-for-18), 1 2B, 2 HR, 4 RBI, 4 BB, .458 OBP, 1.181 OPS | Wichita |
| July 17 | | INF | .375 (9-for-24), 3 2B, 5 HR, 14 RBI, .464 OBP, 1.589 OPS | CR/Wichita |
| July 31 | | INF_ | .409 (9-for-22), 1 2B, 3 HR, 5 RBI, 3 BB, .500 OBP, 1.364 OPS | St. Paul |
| August 7 | | NF/OF | .333 (10-for-30), 2 2B, 1 3B, 4 HR, 7 RBI, .867 SLG, 1.11 OPS | St. Paul |
| August 14 | | NF/OF | .421 (8-for-19), 3 2B, 1 3B, 1 HR, 5 RBI, .542 OBP, 1.384 OPS | St. Paul |
| August 21 | Will Holland | 0F | .316 (6-for-19), 1 2B, 2 HR, 8 RBI, 6 R, .458 OBP, 1.143 OPS | Wichita |
| August 28 | Patrick Winkel | C | .389 (7-for-18), 1 2B, 2 HR, 6 RBI, .450 OBP, 1.228 OPS | Cedar Rapids |
| Sept. 4 | Matt Wallner | 0F | .409 (9-for-22), 4 2B, 1 3B, 2 HR, 8 RBI, 7 BB | St. Paul |
| Sept. 11 | | INF | .357 (5-for-14), 2 2B, 2 HR, 5 RBI, .375 OBP, 1.304 OPS | Fort Myers |
| Sept. 18 | | INF | .267 (4-for-15), 2 2B, 2 RBI, 3 BB | Wichita |
| Sept. 25 | Jair Camargo | С | .375 (6-for-16), 1 2B, 3 HR, 9 RBI, 2 BB, .444 OBP, 1,444 OPS | Wichita |

MINOR LEAGUE PITCHER OF THE WEEK

| | | •. | | |
|-----------|------------------|-----|---|--------------|
| WEEK | NAME | POS | STATISTICS | AFFILIATE |
| April 17 | Cade Povich | LHP | 0.00 ERA, 5.0 IP, 1 H, 0 R/ER, 1 BB, 8 K in 1 start | Cedar Rapids |
| April 24 | Marco Raya | RHP | 0.00 ERA, 6.0 IP, 1 H, 0 R/ER, 0 BB, 10 K in 1 start | Fort Myers |
| May 1 | Casey Legumina | RHP | 0.00 ERA, 5.0 IP, 1 H, 0 R/ER, 1 BB, 8 K in 1 start | Cedar Rapids |
| May 8 | Brent Headrick | LHP | 0.00 ERA, 6.0 IP, 1 H, 1 BB, 10 K in 1 start | Cedar Rapids |
| May 15 | David Festa | RHP | 0.00 ERA, 6.0 IP, 0 H, 2 BB, 11 K in 1 start | Fort Myers |
| May 22 | Cade Povich | LHP | 0.00 ERA, 5.1 IP, 2 H, 1 BB, 5 K in 1 start | Cedar Rapids |
| May 29 | Steven Hajjar | LHP | 0.00 ERA, 5.2 IP, 2 H, 1 BB, 10 K in 1 start | Fort Myers |
| June 5 | Steven Hajjar | LHP | 2.07 ERA (4.1 IP, 1 ER), 2 H, 2 BB, 7 K in 1 start | Fort Myers |
| June 12 | Louie Varland | RHP | 1.64 ERA (11.0 IP, 2 ER), 8 H, 2 BB, 18 K in 2 starts | Wichita |
| June 19 | David Festa | RHP | 3.60 ERA (5.0 IP, 2 ER), 6 H, 5 K in 1 start | Cedar Rapids |
| June 26 | Pierson Ohl | RHP | 1.50 ERA (6.0 IP, 1 ER), 3 H, 1 BB, 8 K in 1 start | Fort Myers |
| July 3 | Louie Varland | RHP | 4.35 ERA (10.1 IP, 5 ER), 5 BB, 13 K in 2 starts | Wichita |
| July 10 | Ronny Henriquez | RHP | 0.00 ERA, 4.0 IP, 4 H, 4 K in 1 relief appearance | St. Paul |
| July 17 | Sean Mooney | RHP | 2.25 ERA (8.0 IP, 2 ER), 5 H, 3 BB, 12 K in 2 starts | Cedar Rapids |
| July 31 | Ronny Henriquez | RHP | 0.00 ERA, 4.0 IP, 5 H, 4 K in 1 relief appearance | St. Paul |
| August 7 | Pierson Ohl | RHP | 0.00 ERA, 5.0 IP, 5 H, 7 K in 1 start | Fort Myers |
| August 14 | Louie Varland | RHP | 0.00 ERA, 5.1 IP, 1 H, 2 BB, 8 K in 1 start | St. Paul |
| August 21 | Daniel Gossett | RHP | 3.18 ERA (11.1 IP, 4 ER), 3 H, 7 BB, 12 K in 2 starts | Wichita |
| August 28 | Louie Varland | RHP | 0.00 ERA, 6.0 IP, 3 H, 1 BB, 9 K in 1 start | St. Paul |
| Sept. 4 | Brent Headrick | LHP | 1.50 ERA (6.0 IP, 1 ER), 6 H, 1 BB, 9 K in 1 start | Wichita |
| Sept. 11 | Jordan Balazovic | RHP | 1.00 ERA (9.0 IP, 1 ER), 4 BB, 15 K in 2 starts | St. Paul |
| Sept. 18 | David Festa | RHP | 0.00 ERA, 6.0 IP, 2 H, 10 K in 1 start | Cedar Rapids |
| Sept. 25 | Brent Headrick | LHP | 0.00 ERA, 5.0 IP, 6 H, 1 UER, 8 K in 1 start | Wichita |
| | | | | |

Todd Walker 3B/2B

Alex Kirilloff OF Trevor Larnach......OF

Jose MirandaIF

Matt Wallner OF

| 1971 | Steve BryeOF | 1997 | David Ortiz1B |
|------|-----------------|------|---------------------|
| 1972 | Tom SmithsonC | 1998 | Doug Mientkiewicz1B |
| 1973 | Craig Kusick1B | 1999 | Michael Restovich0F |
| 1974 | Butch WynegarC | 2000 | John BarnesOF |
| 1975 | Steve LuebberP | 2001 | Michael Cuddyer3B |
| 1976 | Dan GrahamC | 2002 | Lew FordOF |
| 1977 | Greg FieldP | 2003 | Joe MauerC |
| 1978 | Steve DouglasOF | 2004 | Jason KubelOF |
| 1979 | Steve GreenP | 2005 | David Winfree3B |
| 1980 | Bob KonopaP | 2006 | Alexi CasillaIF |
| 1981 | Kent Hrbek1B | 2007 | Brian Buscher3B |
| 1982 | Jeff ReedC | 2008 | Ben RevereOF |
| 1983 | Tim Teufel2B | 2009 | Ben RevereOF |
| 1984 | Curt WardleP | 2010 | Joe BensonOF |
| 1985 | Mark DavidsonOF | 2011 | Brian DozierSS |
| 1986 | Gene Larkin1B | 2012 | Oswaldo ArciaOF |
| 1987 | Mike DyerP | 2013 | Byron BuxtonOF |
| 1988 | Pete DelkusP | 2014 | Kennys Vargas1B/DH |
| 1989 | Paul Sorrento1B | 2015 | Max Kepler 0F/1B |
| 1990 | Denny NeagleP | 2016 | Zack GraniteOF |
| 1991 | Pat MahomesP | 2017 | Mitch GarverC |
| | | 0010 | A1 10 30 00 |

SHERRY ROBERTSON AWARD

1996

2018 2019 2021

2023

1970 Mark Wiley

LaTroy Hawkins.....P

LaTroy HawkinsP

Javier ValentinC

1992

1993

1994 1995

TWINS SCOUTING STAFF

| Sean Johnson. Deron Johnson | Senior Advisor to Scouting |
|---------------------------------|--|
| Kevin GoldsteinFred Guerrero | |
| José León | Director of Latin American Scouting & US integration |
| Brad Steil. | Director Professional Player Progurement |
| Tim O'Neil | |
| Nick Reguehamn | Assistant Director Resolvall Onerations |
| Nick Beauchamp Navery Moore | Assistant Director, Professional Player Procurement |
| Ezra Wise | Manager Amateur Scouting Research & Develonment |
| Andreina Salas Guzmán | Manager International Scouting |
| Iván Verástica Mora | Manager International Scouting |
| Anthony Liriano Annika Mau | Manager, Baseball Technology, International Scouting |
| Annika Mau | |
| Zane MacPhee | |
| Chris Mitchell | |
| Sam Isenherg | Analyst Pro Scouting |
| Holden Bridge Alfredo Garcia | Analyst, Advance Scout |
| Alfredo Garcia | Consultant International Scouting, Venezuela Video |

SCOUTING SUPERVISORS

| Billy Corrigan | National Crosschecker |
|-------------------|-------------------------------|
| Freddie Thon | Amateur Crosschecker |
| Elliott Strankman | West Coast Supervisor |
| Mark Quimuyog | East Coast Supervisor |
| Mike Ruth | Midwest Supervisor |
| Derrick Dunbar | Mideast Supervisor |
| Eduardo Soriano | Dominican Republic Supervisor |
| Andrés García | Venezuela Supervisor |

AMATEUR AND PROFESSIONAL SCOUTS

| Héctor Barrios | Panamá (part time) |
|------------------|---|
| Joe Bisenius | Northern Illinois, Iowa, Minnesota, Nebraska, North Dakota, South Dakota, Wisconsin |
| | Alaska, Idaho, Montana, Oregon, Washington |
| Trevor Brown | Texas, Northern Louisiana |
| | Canada |
| Ken Compton | Professional Scout |
| | North Carolina, South Carolina |
| JR DiMercurio | Arkansas, Kansas, Missouri, Oklahoma |
| Brett Dowdy | |
| Earl Frishman | Professional Scout |
| Alvaro Gómez | Venezuela |
| John González | Venezuela |
| Edgar Guerra | |
| Jason Hahn | Professional Scout |
| Mike Larson | Professional Scout |
| | |
| | Hawai'i, Southern California |
| | |
| John Manuel | Professional Scout |
| | Professional Scout |
| | Professional Scout |
| | |
| | Venezuela |
| | Professional Scout |
| | |
| Jeff Pohl | Indiana, Southern Illinois, Kentucky, Michigan & Pitching Crosschecker |
| Jack Powell | |
| | |
| Keith Stohr | Professional Scout |
| Dylan Tashjian | Nevada (excluding Clark County), Central and Northern California |
| | |
| | Venezuela |
| Kyle Van Hook | |
| Nick Venuto | Ohio, Pennsylvania, West Virginia, Upstate New York |
| Chandler Wagoner | Arizona, Colorado, New Mexico, Utah, Wyoming; Clark County, Nevada |
| Gianfranco Wawoe | Professional Scout |
| Matt Williams | Alabama, Mississippi, Western Tennessee |
| John Wilson | |
| | New Jersey, Eastern New York, Rhode Island, Vermont, Virginia, Washington D.C. |
| | Professional Scout |
| Ratael Yanez | Professional Scout |

TWINS FIRST ROUND DRAFT PICKS

JUNE JUNE (cont.)

| | | JUNE | | | JUNE (CONT.) |
|--------------|--------------|---|--------------|--------------|--|
| REGU | LAR PH | ASE | | | |
| 1965 | (9) | Eddie Leon (University of Arizona, AZ)SS | 2012 | (32) | José Berríos (Papa Juan HS, Puerto Rico)RHP |
| 1966 | (20) | Bob Jones (Dawson County, GA)3B | | (42) | Luke Bard (Georgia Institute of Tech., GA)RHP |
| 1967 | (17) | Steve Brye (St. Elizabeth HS, CA)OF | 2013 | (4) | Kohl Stewart (St. Pius X HS, TX)RHP |
| 1968 | (16) | Alex Rowell (Luther College, IA)OF | 2014 | (5) | Nick Gordon (Olympia HS, FL)INF |
| 1969 | (7) | Paul Powell (Arizona State University, AZ)OF | 2015 | (6) | Tyler Jay (U. of IL at Urbana-Champaign, IL)LHP |
| 1970 | (22) | Bob Gorinski (Mount Pleasant HS, PA)OF | 2016 2017 | (15) (1) | Alex Kirilloff (Plum HS, PA)OF Royce Lewis (JSerra Catholic HS. CA)SS |
| 1971 1972 | (21) | Dale Soderholm (Coral Park HS, FL)SS Dick Ruthven (Cal State Univ., Fresno, CA) RHP | 2017 | (35) | Brent Rooker (Miss. State University, MS)OF |
| 1973 | (11) | Eddie Bane (Arizona State University, AZ)LHP | 2018 | (20) | Trevor Larnach (Oregon State University, OR)OF |
| 1974 | (14) | Ted Shipley (Vanderbilt University, TN)SS | 2019 | (13) | Keoni Cavaco (Eastlake HS, CA)SS |
| 1975 | (13) | Rick Sofield (Morristown HS, NJ)SS | | (39) | Matt Wallner (U. of Southern Mississippi, MS) OF |
| 1976 | (10) | Jamie Allen (Davis HS, WA)3B | 2020 | (27) | Aaron Sabato (Univ. of NC at Chapel Hill, NC)1B |
| 1977 | (15) | Paul Croft (Morristown HS, NJ)OF | 2020 | (26) | Chase Petty (Mainland Regional HS, NJ)RHP |
| 1978 | (16) | Lenny Faedo (Jefferson HS, FL)SS | 2022 | (8) | Brooks Lee (Cal Poly San Luis Obispo, CA)SS |
| 1979 | (11) | Kevin Brandt (Nekoosa HS, WI)OF | | | |
| 1980 | (12) | Jeff Reed (Joliet West HS, IL)C | | | |
| 1981 1982 | (11) (4) | Mike Sodders (Arizona State University, AZ)3B Bryan Oelkers (Wichita State Univ., KS)LHP | | | |
| 1983 | (1) | Tim Belcher (Mount Vernon Nazarene Un., OH)RHP | | | JANUARY |
| 1984 | (8) | Jay Bell (Gonzalez Tate HS, FL)SS | | | JANOANI |
| 1985 | (13) | Jeff Bumgarner (Hanford HS, WA)RHP | | | |
| 1986 | (10) | Derek Parks (Montclair HS, CA)C | 1965 | | (No Selection) |
| 1987 | (3) | Willie Banks (St. Anthony's HS, NJ)RHP | 1965 | | (No Selection)* |
| 1988 | (20) | Johnny Ard (St. Coll. of FL, Manatee-Sarasota, FL) RHP | 1966 | (18) | Charles Chase (College of San Mateo, CA)OF |
| 1989 | (25) | Chuck Knoblauch (Texas A&M University, TX)SS | 1966 | (15) | Robert Crosby (James Monroe HS, NY)RHP* |
| 1990 | (12) | Todd Ritchie (Duncanville HS, TX)RHP | 1967 | (18) | Leonard Weems (Ecorse HS, MI)OF |
| 1001 | (29) | Midre Cummings (Miami Edison HS, FL)0F | 1967 | (14) | Clifford Foster (Lansing Sexton HS, MI)1B* |
| 1991 | (3) (27) | David McCarty (Stanford University, CA)0F Scott Stahoviak (Creighton University, NE)3B | 1968 | (15) | Daved HootOF |
| 1992 | (26) | Dan Serafini (Junipero Serra HS, CA)LHP | 1968 | (1) | Eric Soderholm (South Georgia College, GA)3B* |
| 1993 | (20) | Torii Hunter (Pine Bluff HS, AR)OF | 1969 1969 | (8) (10) | Gary Wilburn (Gardena, CA) |
| 1000 | (21) | Jason Varitek (Georgia Institute of Tech., GA)C | 1970 | (21) | Sayle Brown (Glendale CC, CA)RHP |
| | (33) | Marc Barcelo (Arizona State University, AZ) RHP | 1970 | (11) | George Pugh (Mesa Community College, AZ)LHP* |
| | (38) | Kelcey Mucker (Lawrenceburg HS, IN)OF | 1971 | (21) | Jerry MayberryRHP |
| 1994 | (8) | Todd Walker (Louisiana State Univ., LA)2B | 1971 | (13) | Jeff Hooper (Los Angeles Valley College, CA).LHP* |
| 1005 | (34) | Travis Miller (Kent State University, OH)LHP | 1972 | (7) | Lew LemerRHP |
| 1995 1996 | (13) | Mark Redman (University of Oklahoma, OK)LHP | 1972 | (1) | Bob Koeppel (Bradley University, IL)OF* |
| 1997 | (2) (9) | Travis Lee (San Diego State University, CA)1B Michael Cuddyer (Great Bridge HS, VA)SS | 1973 | (12) | Joseph Honce (West Virginia Univ., WV)OF |
| 1337 | (50) | Matthew LeCroy (Clemson University, SC) | 1973 1974 | (18) (13) | Dennis Sherow (Compton CC, CA)OF* Mark Lockwood (Fullerton College, CA)LHP |
| 1998 | (6) | Ryan Mills (Arizona State University, AZ)LHP | 1974 | (11) | Jerry Garvin (Merced College, CA)LHP* |
| 1999 | (5) | B.J. Garbe (Moses Lake HS, WA)OF | 1975 | (9) | Victor Bernal (Cal St. Poly. Univ., Pomona, CA) . RHP |
| 2000 | (2) | Adam Johnson (Cal St. Univ., Fullerton, CA) RHP | 1975 | (22) | Mark Wilson (Linn-Benton CC, OR)OF* |
| | (31) | Aaron Heilman (Univ. of Notre Dame, IN) RHP | 1976 | (9) | Bob Veselic (Mount San Antonio College, TX)RHP |
| 2001 | (1) | Joe Mauer (Cretin HS, MN)C | 1976 | (1) | Pete Redfern (Univ. of Southern Cal., CA) RHP* |
| 2002 | (20) | Denard Span (Catholic HS, FL)OF | 1977 | (16) | Lance Hallberg (San Bernardino Val. Col., CA)SS |
| 2003 2004 | (21) (20) | Matt Moses (Mills E. Godwin HS, VA)3B Trevor Plouffe (Crespi Carmelite HS, CA)SS | 1977 | (21) | Mike Walters (Chaffey College, CA)RHP* |
| 2004 | (22) | Glen Perkins (University of Minnesota, MN)LHP | 1978 | (15) | Ralph Citarella (Eastern Florida St. Coll., FL) RHP |
| | (25) | Kyle Waldrop (Farragut HS, TN)RHP | 1978 1979 | (1) (12) | Keith Isaacs (East Okla. St. College, OK) RHP* |
| | (35) | Matthew Fox (Univ. of Central Florida, FL) RHP | 1979 | (12) | Joseph McCarthy (Seminole CC, FL)OF Joseph Plummer (Long Beach City Coll., CA) RHP* |
| | (39) | Jay Rainville (Bishop Hendricken HS, RI) RHP | 1980 | (11) | Jeff Barnard (Iowa Western CC, IA)RHP |
| 2005 | (25) | Matt Garza (Cal State Univ., Fresno, CA) RHP | 1980 | (9) | Nattie George (San Jose City College, CA)0F* |
| | (39) | Henry Sanchez (Mission Bay HS, CA)1B | 1981 | (12) | Peter Kutsukos (Seminole CC, FL)RHP |
| 2006 | (20) | Chris Parmelee (Chino Hills HS, CA)OF | 1981 | (25) | Rhett Whisman (Gulf Coast CC, FL)3B* |
| 2007 2008 | (28) (14) | Ben Revere (Lexington Catholic HS, KY)OF | 1982 | (3) | Kirby Puckett (Triton College, IL)OF |
| 2000 | (27) | Aaron Hicks (Woodrow Wilson HS, CA)OF Carlos Gutierrez (University of Miami, FL) RHP | 1982 | (7) | Mark MargisLHP* |
| | (31) | Shooter Hunt (Tulane University, LA)RHP | 1983 1983 | (2) (20) | Kevin Hammond (St. Petersburg College, FL) . RHP |
| 2009 | (22) | Kyle Gibson (University of Missouri, MO)RHP | 1983 | (7) | Coe Brier (Clemson University, SC)C* Carl Cox (Georgia Perimeter College, GA)LHP |
| | (46) | Matt Bashore (Indiana Un., Bloomington, IN)LHP | 1984 | (9) | Alan Sontag (Indian River CC, FL)RHP* |
| 2010 | (1) | Alex Wimmers (The Ohio St. Univ., OH)RHP | 1985 | (14) | Tony Faryniarz (Sacramento City College, CA) RHP |
| 2011 | (30 | Levi Michael (Univ. of NC at Chapel Hill, NC)SS | 1985 | (26) | Garrett O'Connor (U of LA at Lafayette, LA) RHP* |
| | (50) | Travis Harrison (Tustin HS, CA)3B | 1986 | (9) | Jarvis Brown (Triton College, IL)2B |
| 0010 | (55) | Hudson Boyd (Bishop Verot HS, FL)RHP | 1986 | (1) | Toby Nivens (San Jacinto College, TX)RHP* |
| 2012 | (2) | Byron Buxton (Appling County HS, GA)OF | | | (January Draft Ended) |
| CECUI | un a pv | DUACE | | | |
| | NUAKI | PHASE - (No soloction) | | 1070 | (22) Crossry Vessel (Bonn State Hair DA) CD |
| 1965 1966 | (6) | (No selection) Buzz Stephen (Cal State Fresno, CA)RHP | 1 | 1976 1977 | (23) Gregory Vogel (Penn State Univ., PA)2B (1) Frank Ferroni (Central Arizona College, AZ)LHP |
| 1967 | (3) | Ken Szotkiewicz (Georgia Southern Univ., GA)SS | | 1977 | (24) Bruce Kastelic (Ranger College, TX)SS |
| 1968 | (18) | Danny Thompson (Oklahoma State Univ., OK)SS | | 1979 | (11) Gary Gaetti (NW Missouri State Univ., MO)38 |
| 1969 | (3) | Ralph Dick (Arizona State Univ., AZ)OF | | 1980 | (25) John Palica (Los Angeles Harbor College, CA)OF |
| 1970 | (18) | Daniel Guerrero (Occidental College, CA)C | | 1981 | (13) John Salery (Indian River CC, FL)OF |
| 1971 | (9) | Glenn Borgmann (Univ. of South Alabama, AL)C | | 1982 | (18) Curt Kindred (Fullerton College, CA)RHP |
| 1070 | (15) | Randolph Delerio (West Hills College, CA)C | | 1983 | (1) Oddibe McDowell (Arizona State Univ., AZ)OF |
| 1972 | (17) | John Eichholtz (Fresno City College, CA) | | 1984 | (21) Eddie Yanes (Eastern Florida State Coll., FL)OF |
| 1973 | (8) | Wayne Williams (Ranger College, TX)2B | | 1985 | (13) Dewayne Coleman (Chaffey College, CA)RHP |
| 1974 1975 | (21) | Gary Bishop (Indian River CC, FL)1B Hosken Powell (Chipola College, FL)0F | | 1986 | (25) James McClellan (Ohlone College, CA) |
| 13/3 | | · | | | (Secondary Phase Ended) |
| | E | Bold indicates signed players Overall pick | in parenthes | ses | * indicates secondary phase pick |
| | | | | | A ADIO |

TWINS 2022 FIRST-YEAR PLAYER DRAFT

| RD (Pick) | PLAYER | POS | B/T | HT | WT | DOB | HOMETOWN | SCHOOL | SCOUT |
|-----------|-------------------------|-----|-----|-------|-----|----------|----------------------|------------------------------------|----------|
| 1 (8) | Brooks Lee | SS | S/R | 6'2" | 205 | 2/14/01 | San Luis Obispo, CA | Cal Poly | Tripp |
| 2 (48) | Connor Prielipp | LHP | L/L | 6'2" | 210 | 1/10/01 | Tomah, WI | University of Alabama | Williams |
| CB B (68) | Tanner Schobel | SS | R/R | 5'10" | 170 | 6/4/01 | Williamsburg, VA | Virginia Tech | Wilson |
| 4 (114) | Andrew Morris | RHP | R/R | 6'0" | 195 | 9/1/01 | Boulder, CO | Texas Tech University | Brown |
| 5 (144) | Ben Ross | SS | R/R | 6'1" | 180 | 6/6/01 | Springfield, OH | Notre Dame College (OH) | Venuto |
| 6 (174) | Jorel Ortega | 2B | R/R | 6'0" | 194 | 1/22/01 | Naranjito, PR | University of Tennessee | Powell |
| 7 (204) | Kyle Jones | RHP | L/R | 6'1" | 200 | 2/7/00 | St. Clair Shores, MI | University of Toledo | Venuto |
| 8 (234) | Zebby Matthews | RHP | R/R | 6'5" | 210 | 5/22/00 | Cullowhee, NC | Western Carolina | Dawson |
| 9 (264) | Cory Lewis | RHP | R/R | 6'5" | 220 | 10/9/00 | Huntington Beach, CA | Univ. of California, Santa Barbara | Tripp |
| 10 (294) | Dalton Shuffield | SS | R/R | 5'9" | 170 | 3/31/99 | San Antonio, TX | Texas State University | Brown |
| 11 (324) | Andrew Cossetti | C | R/R | 6'0" | 215 | 1/31/00 | Eagleville, PA | St. Joseph's University | Venuto |
| 12 (354) | Nathan Baez | C | R/R | 6'1" | 191 | 5/17/01 | Oro Valley, AZ | Arizona State University | Wagoner |
| 13 (384) | C.J. Culpepper | RHP | R/R | 6'3" | 193 | 11/2/01 | Rancho Cucamonga, CA | A California Baptist University | Leavitt |
| 14 (414) | Omari Daniel | SS | R/R | 6'2" | 185 | 5/4/04 | Smyrna, GA | The Walker School (GA) | Powell |
| 15 (444) | Ben Ethridge | RHP | R/R | 6'2" | 180 | 7/3/01 | Collinsville, MS | Southern Mississippi | Williams |
| 16 (474) | Jankel Ortiz | SS | S/R | 6'0" | 170 | 6/14/04 | San Juan, PR | Academia Presibiteriana HS | Morales |
| 17 (504) | Alec Sayre | OF | R/R | 6'1" | 195 | 10/5/00 | Dover, OH | Wright State University | Venuto |
| 18 (534) | Zachary Veen | LHP | L/L | 6'0" | 180 | 4/18/01 | Eastvale, CA | Point Loma Nazarene University | Leavitt |
| 19 (564) | Garrett McMillan | RHP | L/R | 6'4" | 230 | 2/10/01 | Tuscaloosa, AL | University of Alabama | Williams |
| 20 (594) | Korbyn Dickerson | 0F | R/R | 6'2" | 190 | 10/30/03 | Jeffersonville, IN | Trinity High School (KY) | Pohl |


BOLD indicates signed player

BROOKS LEE

Brooks Lee, a 21-year-old infielder from California Polytechnic State University, was selected by the Twins in the first round (8th overall) of the 2022 First-Year Player Draft.

The switch-hitter hit .357/.462/.664 (84-for-235) with 25 doubles, one triple, 15 home runs, 55 RBI, 46 walks and 56 runs scored in 58 games as a sophomore for the Mustangs in 2022. He won the Brooks Wallace Award, given to the nation's top college shortstop.

Brooks made his professional debut on August 4 and hit .303 (37-for-122) with six doubles, four home runs, 15 RBI, 16 walks, 17 runs scored and an .839 OPS in 31 games between the FCL Twins, High-A Cedar Rapids and Double-A Wichita. He also played in the Postsesaon for both the Kernels and the Wind Surge, hitting a combined .400 (12-for-30) with three doubles and two RBI.



TWINS SCOUTING & MINOR LEAGUE DIRECTORS

| Scouting | g Directors | Minor Leag | ue Directors |
|------------------|--------------|------------------|--------------|
| Sean Johnson | 2017-present | Alex Hassan | 2020-present |
| Deron Johnson | 2008-2016 | Jeremy Zoll | 2017-19 |
| Mike Radcliff | 1994-2007 | Brad Steil | 2013-17 |
| Larry Corrigan | 1992-93 | Jim Rantz | 1986-2012 |
| Terry Ryan | 1986-91 | George Brophy | 1970-85 |
| George Brophy | 1970-85 | Sherry Robertson | 1961-69 |
| Sherry Robertson | 1961-69 | | |

^{*} The Twins signed 18 players from the 2022 First-Year Player Draft.



MINOR LEAGUE PLAYERS

ACUÑA, BRYAN INFIELDER

HEIGHT: 6-0 BATS: R BORN: 8/11/2005 in Manchester, NH

WEIGHT: 176 THROWS: R RESIDES: - -

SIGNED BY: -- SCHOOL: --HOW OBTAINED: Signed as an undrafted free agent on January 27, 2022.

2023: Ranked as the 18th-best prospect in the Twins system entering 2023, by MLB.com... 2022: Spent the season with the DSL Twins, hitting .310 (45-for-145) with 12 doubles, 16 RBI, 20 walks, nine stolen bases and 33 runs scored in 43 games...recorded multiple hits in 14 of his 43 games played (32.5%), including five three-hit efforts... PERSONAL: Younger brother of Atlanta's Ronald Acuña Jr.

| YEAR | TEAM | AVG | G | AB | R | Н | 2B | 3B | HR | RBI | SH | SF | HBP | BB | SO | SB | CS | OBP | OPS |
|-------|---------------|------|----|-----|----|----|----|----|----|-----|----|----|-----|----|----|----|----|------|------|
| 2022 | DSL Twins | .310 | 43 | 145 | 33 | 45 | 12 | 0 | 0 | 16 | 0 | 1 | 5 | 20 | 36 | 9 | 4 | .409 | .802 |
| Minor | League Totals | .310 | 43 | 145 | 33 | 45 | 12 | 0 | 0 | 16 | 0 | 1 | 5 | 20 | 36 | 9 | 4 | .409 | .802 |

ADAMS, TRAVIS MICHAEL PITCHER

 HEIGHT: 6-1
 BATS: R
 BORN: 1/19/2000 in Palm Springs, CA

 WEIGHT: 197
 THROWS: R
 RESIDES:

WEIGHT: 197 THROWS: R
SIGNED BY: -SCHOOL: California State University, Sacramento
HOW OBTAINED: Selected by Twins in 6th round (189th overall) of 2021 First-Year Player Draft.

2022: Split the season between Low-A Fort Myers and High-A Cedar Rapids, going 6-8, 3.93 ERA (100.2 IP, 44 ER) with 26 walks and 108 strikeouts in 22 games (22 starts)...2021: Played for FCL Twins, appearing in one game (start), going 0-1, 20.25 ERA (1.1 IP, 3 ER) with two walks and three strikeouts.

| ocureo, | otatojava i i i i ota i i i i ota gama (otatoj, gama o 1, zota a i i i i i i i i i i i i i i i i i i | | | | | | | | | | | | | | | | | | |
|---------|--|-----|-------|----|----|----|----|----|-------|----|----|----|----|----|----|-----|----|------|------|
| YEAR | TEAM | W-L | ERA | G | GS | CG | SH | SV | IP | Н | R | ER | HR | HB | BB | SO | WP | K/9 | BAA |
| 2021 | FCL Twins | 0-1 | 20.25 | 1 | 1 | 0 | 0 | 0 | 1.1 | 2 | 3 | 3 | 0 | 0 | 2 | 3 | 0 | 20.3 | .333 |
| 2022 | Fort Myers | 4-5 | 3.50 | 15 | 15 | 0 | 0 | 0 | 69.1 | 57 | 28 | 27 | 4 | 2 | 15 | 69 | 3 | 9.0 | .224 |
| | Cedar Rapids | 2-3 | 4.88 | 7 | 7 | 0 | 0 | 0 | 31.1 | 34 | 20 | 17 | 4 | 0 | 11 | 39 | 1 | 11.2 | .272 |
| Minor | League Totals | 6-9 | 4.15 | 23 | 23 | 0 | 0 | 0 | 102.0 | 93 | 51 | 47 | 8 | 2 | 28 | 111 | 4 | 9.8 | .242 |

AGUIAR, CARLOS MANUEL

 HEIGHT: 6-2
 BATS: L
 BORN: 8/28/2001 in Valencia, Venzuela

 WEIGHT: 175
 THROWS: L
 RESIDES: Valencia, Venzuela

SIGNED BY: Fred Guerrero SCHOOL: - -

HOW OBTAINED: Signed as an undrafted free agent on September 19, 2017.

2022: Split the season between Rookie FCL Twins and Low-A Fort Myers, hitting .240 (35-for-146) with 10 doubles, two triples, 10 home runs, 24 RBI, 10 walks, 22 runs scored and four stolen bases in 46 games...2021: Played for the FCL Twins, hitting .216 (21-for-97) with 11 runs scored, one double, one triple, eight home runs, nine walks and 20 RBI in 29 games...2020: The 2020 minor league season was cancelled due to Covid-19...2019: Promoted to GCL Twins...2018: First professional season with DSI Twins.

| YEAR | TEAM | AVG | G | AB | R | Н | 2B | 3B | HR | RBI | SH | SF | HBP | BB | SO | SB | CS | OBP | OPS |
|-------|---------------|------|-----|-----|----|----|----|--------|----|-----|----|----|-----|----|-----|----|----|------|------|
| 2018 | DSL Twins | .228 | 33 | 101 | 19 | 23 | 5 | 4 | 2 | 24 | 2 | 2 | 2 | 14 | 30 | 6 | 5 | .328 | .744 |
| 2019 | GCL Twins | .056 | 7 | 18 | 2 | 1 | 1 | 0 | 0 | 0 | 0 | 0 | 0 | 1 | 11 | 0 | 0 | .105 | .216 |
| 2020 | | | | | | | |) SEAS | | | | | | | | | | | |
| 2021 | FCL Twins | .216 | 29 | 97 | 11 | 21 | 1 | 1 | 8 | 20 | 0 | 1 | 0 | 9 | 40 | 2 | 1 | .280 | .775 |
| 2022 | FCL Twins | .167 | 2 | 6 | 1 | 1 | 1 | 0 | 0 | 0 | 0 | 0 | 0 | 1 | 1 | 1 | 0 | .286 | .619 |
| | Fort Myers | .243 | 44 | 140 | 21 | 34 | 9 | 2 | 10 | 24 | 0 | 0 | 0 | 9 | 66 | 3 | 6 | .289 | .839 |
| Minor | League Totals | .221 | 115 | 362 | 54 | 80 | 17 | 7 | 20 | 68 | 2 | 3 | 2 | 34 | 148 | 12 | 12 | .289 | .761 |

ARIA, DEVELSON ERNESTO

PITCHER

OUTFIEL DER

HEIGHT: 6-0 WEIGHT: 155 SIGNED BY: Luis Lajara BATS: L Throws: L BORN: 3/20/2001 in San Cristobal, DR

RESIDES: - -

Aria continued...

HOW OBTAINED: Signed as an undrafted free agent, on February 15, 2019.

| HOW ODIAINED: Signed as an undrafted field agent, on rebuilding 13, 2013. | | | | | | | | | | | | | | | | | | |
|---|-----|------|----|----|----|-----|----|------|----|----|----|----|----|----|-----|----|------|------|
| YEAR TEAM | W-L | ERA | G | GS | CG | SHO | SV | IP | Н | R | ER | HR | HB | BB | SO | WP | K/9 | BAA |
| 2019 DSL Twins | 2-4 | 5.25 | 17 | 1 | 0 | 0 | 1 | 36.0 | 34 | 25 | 21 | 2 | 6 | 27 | 39 | 6 | 9.8 | .248 |
| 020 NO SEASON - DID NOT PLAY | | | | | | | | | | | | | | | | | | |
| 2021 FCL Twins | 3-2 | 3.16 | 13 | 6 | 0 | 0 | 0 | 25.2 | 14 | 10 | 9 | 0 | 0 | 23 | 39 | 6 | 13.7 | .161 |
| 2022 FCL Twins | 1-3 | 5.34 | 11 | 7 | 0 | 0 | 0 | 28.2 | 30 | 24 | 17 | 3 | 5 | 13 | 39 | 3 | 12.2 | .261 |
| Fort Myers | 0-0 | 0.00 | 2 | 0 | 0 | 0 | 0 | 3.0 | 0 | 0 | 0 | 0 | 0 | 2 | 4 | 0 | 12.0 | .000 |
| Minor League Totals | 6-9 | 4.53 | 43 | 14 | 0 | 0 | 1 | 93.1 | 78 | 59 | 47 | 5 | 11 | 65 | 121 | 15 | 11.7 | .224 |

BAEZ, LUIS MANUEL

OUTFIELDER

 HEIGHT: 5-11
 BATS: R
 BORN: 11/23/2000 in San Cristobal, DR

 WEIGHT: 170
 THROWS: R
 RESIDES: San Cristobal, DR

SIGNED BY: Luis Lajara SCHOOL: --

HOW OBTAINED: Signed as an undrafted free agent on July 2, 2017.
2021: Spent the season with FCL Twins, hitting. 298 (25-for-84) with 14 runs scored, three doubles, three triples, four RBI and three stolen bases in 28 games...2020: The 2020 minor league season was cancelled due to Covid-19...2019: Split the season between DSL Twins and GCL Twins, hitting .290 (40-for-138) with five doubles, four triples, five home runs and 14 RBI in 45 games...2018: Began professional career with the DSL Twins, played in 50 games and hit .188 (19-for-101) with 23 runs scored, two doubles, one triple, 12 RBI, 14 walks and 14 stolen bases.

| YEAR | TEAM | AVG | G | AB | R | Н | 2B | 3B | HR | RBI | SH | SF | HBP | BB | SO | SB | CS | OBP | OPS |
|-------|---------------|------|-----|-----|-----|-----|----|---------|--------|-------|-----|----|-----|----|-----|----|----|------|------|
| 2018 | DSL Twins | .188 | 50 | 101 | 23 | 19 | 2 | 1 | 1 | 12 | 1 | 1 | 6 | 14 | 22 | 14 | 3 | .320 | .577 |
| 2019 | DSL Twins | .307 | 40 | 127 | 35 | 39 | 5 | 4 | 5 | 14 | 0 | 1 | 5 | 24 | 27 | 16 | 3 | .433 | .961 |
| | GCL Twins | .091 | 5 | 11 | 1 | 1 | 0 | 0 | 0 | 0 | 0 | 0 | 0 | 0 | 5 | 1 | 0 | .091 | .182 |
| 2020 | | | | | | | N(| O SEASO | N - DI | NOT P | LAY | | | | | | | | |
| 2021 | FCL Twins | .298 | 28 | 84 | 14 | 25 | 3 | 3 | 0 | 4 | 0 | 0 | 4 | 8 | 22 | 3 | 3 | .385 | .790 |
| 2022 | Fort Myers | .215 | 66 | 177 | 29 | 38 | 2 | 2 | 1 | 22 | 0 | 0 | 2 | 28 | 63 | 20 | 3 | .329 | .595 |
| Minor | League Totals | .244 | 189 | 500 | 102 | 122 | 12 | 10 | 7 | 52 | 1 | 2 | 17 | 74 | 139 | 54 | 12 | .359 | .709 |

| BA | NE∠, NATHA | N (NA | AIE) |) | | | | | | | | | | | | | CA | AICH | ĿК |
|-------|-----------------------|-------------|---------|----------|---------------------------------|----------|------------|--------|----|-----|----|----|-----|----|----|----|----|------|------|
| HEIGH | T: 6-1 | | В | ORN: 5/ | 17/200 | 1 in 0 | ro Valley, | AZ | | | | | | | | | | | |
| WEIGH | IT: 191 | | | R | ESIDES | : Oro Va | lley, A | Z | | | | | | | | | | | |
| SIGNE | D BY: Chandler Wagon | ier | S | CHOOL: | CHOOL: Arizona State University | | | | | | | | | | | | | | |
| HOW 0 | IBTAINED: Selected by | Twins in 13 | 2th rou | nd of 20 | 22 Firs | t-Year | Player [| Oraft. | | | | | | | | | | | |
| YEAR | TEAM | AVG | G | AB | R | Н | 2B | 3B | HR | RBI | SH | SF | HBP | BB | SO | SB | CS | OBP | OPS |
| 2022 | FCL Twins | .222 | 3 | 9 | 0 | 2 | 1 | 0 | 0 | 1 | 0 | 0 | 0 | 1 | 3 | 0 | 0 | .300 | .633 |
| | Fort Myers | .288 | 16 | 52 | 7 | 15 | 4 | 0 | 3 | 11 | 0 | 1 | 1 | 4 | 15 | 0 | 1 | .345 | .883 |
| Minor | League Totals | .279 | 19 | 61 | 7 | 17 | 5 | 0 | 3 | 12 | 0 | 1 | 1 | 5 | 18 | 0 | 1 | .338 | .846 |

| | | 5 E D | ,,,, | | • | | | | | | | | | | | | | | |
|--|-----------------|------------------------|-------|---|----|----|-----|----------|---|----|---|----|----|----|----|----|----|-----|------|
| HEIGH | T: 6-0 | BATS: R | | | | | | | BORN: 3/31/1998 in Sterling Heights, MI | | | | | | | | | | |
| WEIGH | IT : 205 | THROWS: R | | | | | | RESIDES: | | | | | | | | | | | |
| SIGNED BY: | | SCHOOL: Adrian College | | | | | | | | | | | | | | | | | |
| HOW OBTAINED: Signed as a minor league free agent on June 3, 2022. | | | | | | | | | | | | | | | | | | | |
| YEAR | TEAM | W-L | ERA | G | GS | CG | SHO | SV | IP | Н | R | ER | HR | HB | BB | SO | WP | K/9 | BAA |
| 2022 | FCL Twins | 1-2 | 2.63 | 8 | 0 | 0 | 0 | 0 | 13.2 | 11 | 5 | 4 | 2 | 0 | 3 | 14 | 2 | 9.2 | .212 |
| | Cedar Rapids | 0-0 | 13.50 | 1 | 1 | 0 | 0 | 0 | 2.0 | 5 | 4 | 3 | 2 | 0 | 3 | 2 | 0 | 9.0 | .417 |
| Minor League Totals | | 1-2 | 4 በ2 | 9 | 1 | N | Π | Π | 15.2 | 19 | 9 | 7 | 4 | Π | 6 | 16 | 2 | 9.2 | 250 |

BAÑUELOS, DAVID

BANKS, PIERCE BENJAMIN

CATCHER

PITCHER

PITCHER

See Pages 58-59

| <i>D</i> , | BARRINGTON, MAEIR ALEXANDER | | | | | | | | | | | | | | | | | | |
|---------------------|------------------------------|-----------|------------|---------|---------|--------|------|------|------|---------|---------|-----------|----|----|----|----|----|------|------|
| HEIGH | IT: 6-2 | BATS: R | | | | | | | В | ORN: 10 |)/8/199 | 97 in Jac | | | | | | | |
| WEIGHT: 236 | | THROWS: R | | | | | | | RI | ESIDES | : | | | | | | | | |
| SIGNED BY: | | | | | Albany | | | sity | | | | | | | | | | | |
| HOW (| DBTAINED: Signed as a | ı minor l | eague free | e agent | on July | 28, 20 | 121. | | | | | | | | | | | | |
| YEAR | TEAM | W-L | ERA | G | GS | CG | SHO | SV | IP | Н | R | ER | HR | HB | BB | SO | WP | K/9 | BAA |
| 2021 | FCL Twins | 1-1 | 3.46 | 5 | 0 | 0 | 0 | 2 | 13.0 | 11 | 5 | 5 | 0 | 0 | 4 | 22 | 4 | 15.2 | .224 |
| 2022 | Fort Myers | 3-5 | 3.17 | 31 | 3 | 0 | 0 | 5 | 54.0 | 38 | 25 | 19 | 3 | 3 | 25 | 71 | 4 | 11.8 | .196 |
| | Cedar Rapids | 1-1 | 10.80 | 2 | 0 | 0 | 0 | 0 | 3.1 | 5 | 4 | 4 | 1 | 0 | 0 | 2 | 0 | 5.4 | .385 |
| Minor League Totals | | 5-7 | 3.58 | 38 | 3 | 0 | 0 | 7 | 70.1 | 54 | 34 | 28 | 4 | 3 | 29 | 95 | 8 | 12.2 | .211 |

BASS, JAYSON

OUTFIELDER

 HEIGHT: 5-11
 BATS: R
 BORN: 4/29/2006 in Los Mochis, MX

 WEIGHT: 165
 THROWS: R
 RESIDES: -

SIGNED BY: Andrés García SCHOOL: - -

HOW OBTAINED: Signed as a minor league free agent on February 16, 2023.

BARRINGTON, MALIK ALEXANDER

BECHTOLD, ANDREW

INFIELDER

See Page 60

BECK, TYLER JAMES

 HEIGHT:
 6-1
 BATS:
 BORN:
 11/16/1995 in South Bend, IN

 WEIGHT:
 190
 THROWS:
 R
 RESIDES:
 South Bend, IN

SIGNED BY: Brett Dowdy
SCHOOL: University of Tampa
HOW OBTAINED: Selected by Twins in 30th round of 2019 First-Year Player Draft.

2022: Split the season between Rookie FCL (rehab) and Triple-A St. Paul, going 0-0, 12.27 ERA (3.2 IP, 5 ER) with four walks and five strikeouts in three games...he was placed on the 60-Day Injured List on April 8...2021: Split the season between High-A Cedar Rapids and Double-A Wichita, going 3-4, with a 3.00 ERA (84.0 IP, 2 ER) with 30 walks and 91 strikeouts in 19 games (13 stars)...2020: The 2020 minor league season was cancelled due to Covid-19...2019: Worked a scoreless inning in his professional debut on June 22 for High-A Fort Myers, allowing one hit and striking out one batter...transferred to the GCL Twins on June 24 and made eight appearances there...finished the season with Rookie-Elizabethton...12 of his 18 combined outings lasted more than 1.0 inning...selected in the 30th round of the 2019 draft and signed on June 14...AMATEUR: Pitched three seasons at the University of Tampa, going 3-3 with a 2.89 ERA (65.1 IP, 21 ER) in 33 career appearances... previously attended Pasco-Hernando State College and Purdue University...majored in Human Performance at Tampa.

| YEAR | TEAM | W-L | ERA | G | GS | CG | SHO | SV | IP | Н | R | ER | HR | HB | BB | SO | WP | K/9 | BAA |
|-------|---------------|-----|-------|----|----|----|-----|--------|----------|--------|-----|----|----|----|----|-----|----|------|------|
| 2019 | GCL Twins | 0-2 | 5.27 | 9 | 0 | 0 | 0 | 0 | 13.2 | 16 | 9 | 8 | 0 | 0 | 6 | 23 | 6 | 15.1 | .276 |
| | Elizabethton | 1-0 | 1.23 | 8 | 0 | 0 | 0 | 1 | 14.2 | 14 | 2 | 2 | 2 | 1 | 4 | 19 | 4 | 11.7 | .259 |
| | Fort Myers | 0-0 | 0.00 | 1 | 0 | 0 | 0 | 0 | 1.0 | 1 | 0 | 0 | 0 | 0 | 0 | 1 | 0 | 9.0 | .250 |
| 2020 | | | | | | | N | O SEAS | ON - DID | NOT PL | .AY | | | | | | | | |
| 2021 | Cedar Rapids | 2-2 | 2.47 | 14 | 11 | 0 | 0 | 0 | 58.1 | 42 | 18 | 16 | 2 | 2 | 16 | 64 | 6 | 9.9 | .194 |
| | Wichita | 1-2 | 4.21 | 5 | 2 | 0 | 0 | 0 | 25.2 | 22 | 13 | 12 | 6 | 1 | 14 | 27 | 2 | 9.5 | .234 |
| 2022 | FCL Twins | 0-0 | 0.00 | 1 | 0 | 0 | 0 | 0 | 1.0 | 0 | 0 | 0 | 0 | 0 | 0 | 1 | 0 | 9.0 | .000 |
| | St. Paul | 0-0 | 16.88 | 2 | 0 | 0 | 0 | 1 | 2.2 | 4 | 5 | 5 | 2 | 0 | 4 | 4 | 1 | 13.5 | .333 |
| Minor | League Totals | 4-6 | 3.31 | 40 | 13 | 0 | 0 | 2 | 117.0 | 99 | 47 | 43 | 12 | 4 | 44 | 139 | 19 | 10.7 | .224 |

BELLAIR, COLE ALEXANDER

PITCHER

HEIGHT: 6-1 BATS: R BORN: 4/8/1997 in Lockport, IL

WEIGHT: 230 THROWS: R RESIDES: - -

SIGNED BY: -- SCHOOL: University of Illinois HOW OBTAINED: Signed as a minor league free agent on June 7, 2021.

AMATEUR CAREER: Pitched Independent ball for the Windy City Thunderbolts in the Frontier League from 2019-21...pitched two seasons at the University of Illinois from 2016-17 before transferring to Tennessee Wesleyan College for two seasons from 2018-19...pitched in the Northwoods League for the Rockford Rivets in from 2018-18...played high school baseball at Township East High School...ranked the 42nd-best prospect and the 16th-best right handed pitcher in Illinois by Perfect Game...ranked the 500th-best prospect nationally and the 340th-best right handed pitcher nationally by Perfect Game...selected second Team All Central Region by Perfect Game. selected first Team Southwest Suburdan All Conference

| YEAR | TEAM | W-L | ERA | G | GS | CG | SHO | SV | IP | Н | R | ER | HR | HB | BB | SO | WP | K/9 | BAA |
|-------|---------------|-----|------|----|----|----|-----|----|------|----|----|----|----|----|----|----|----|------|------|
| 2021 | FCL Twins | 0-2 | 6.43 | 10 | 0 | 0 | 0 | 1 | 21.0 | 27 | 24 | 15 | 4 | 1 | 7 | 34 | 1 | 14.6 | .290 |
| | Fort Myers | 0-0 | 9.00 | 1 | 0 | 0 | 0 | 0 | 1.0 | 1 | 2 | 1 | 0 | 0 | 3 | 1 | 0 | 9.0 | .333 |
| 2022 | FCL Twins | 1-1 | 1.61 | 14 | 0 | 0 | 0 | 0 | 22.1 | 17 | 9 | 4 | 1 | 2 | 6 | 20 | 2 | 8.1 | .218 |
| Minor | League Totals | 1-3 | 4.06 | 25 | 0 | 0 | 0 | 1 | 44.1 | 45 | 35 | 20 | 5 | 3 | 16 | 55 | 3 | 11.2 | .259 |

BENTLEY, DENNY

PITCHER

HEIGHT: 6-2 BATS: L BORN: 5/28/1998 in Williamstown, NJ

WEIGHT: 195 THROWS: L RESIDES: --

SIGNED BY: Trevor Brown
SCHOOL: Howard Junior College (TX)
HOW OBTAINED: Selected by Twins in 33rd round of 2018 First-Year Player Draft.

2022: Split the season between High-A Cedar Rapids and Double-A Wichita, going 7-4, 3.56 ERA (55.2 IP, 22 ER) with 30 walks, 73 strikeouts and three saves in 46 games...appeared in the Arizona Fall League with Glendale Desert Dogs, going 1-0, 3.18 ERA (11.1 IP, 4 ER) with 14 walks and nine strikeouts in eight games...2021: Split the season between Low-A Fort Myers and High-A Cedar Rapids, going 5-3, with a 2.78 ERA (58.1 IP, 18 ER) with 33 walks and 87 strikeouts in 36 games (1 start)...2020: The 2020 minor league season was cancelled due to Covid-19...2019: Split the season between Rookie-Elizabethton and Triple-A Rochester, went 2-3 with a 4.15 ERA (39.0 IP, 18 ER), 14 walks and 43 strikeouts in 20 games...transferred to Rochester September 1-2...pitched 2.0 scoreless innings, with one walk and two strikeouts, in his lone outing for the Red Wings...2018: Began professional career with the GCL Twins...held opponents scoreless in all but two of his relief appearances; allowed three earned runs on June 28 and two runs on July 26.

| YEAR | TEAM | W-L | ERA | G | GS | CG | SHO | SV | IP | Н | R | ER | HR | НВ | ВВ | SO | WP | K/9 | BAA |
|-------|---------------|-------|------|-----|----|----|-----|--------|-----------|--------|----|----|----|----|----|-----|----|------|------|
| 2018 | GCL Twins | 1-1 | 2.60 | 13 | 0 | 0 | 0 | 1 | 17.1 | 16 | 6 | 5 | 2 | 1 | 6 | 21 | 3 | 10.9 | .242 |
| 2019 | Elizabethton | 2-3 | 4.38 | 19 | 0 | 0 | 0 | 2 | 37.0 | 35 | 23 | 18 | 2 | 0 | 13 | 41 | 4 | 10.0 | .241 |
| | Rochester | 0-0 | 0.00 | 1 | 0 | 0 | 0 | 0 | 2.0 | 0 | 0 | 0 | 0 | 0 | 1 | 2 | 0 | 9.0 | .000 |
| 2020 | | | | | | | N | O SEAS | SON - DID | NOT PI | AY | | | | | | | | |
| 2021 | Fort Myers | 4-3 | 3.05 | 28 | 1 | 0 | 0 | 9 | 44.1 | 32 | 19 | 15 | 0 | 1 | 27 | 68 | 6 | 13.8 | .200 |
| | Cedar Rapids | 1-0 | 1.93 | 8 | 0 | 0 | 0 | 0 | 14.0 | 18 | 3 | 3 | 0 | 0 | 6 | 19 | 2 | 12.2 | .316 |
| 2022 | Cedar Rapids | 1-1 | 3.06 | 13 | 0 | 0 | 0 | 2 | 17.2 | 14 | 6 | 6 | 0 | 1 | 4 | 26 | 1 | 13.3 | .219 |
| | Wichita | 6-3 | 3.79 | 33 | 0 | 0 | 0 | 1 | 38.0 | 32 | 19 | 16 | 2 | 1 | 26 | 47 | 9 | 11.1 | .229 |
| Minor | League Totals | 15-11 | 3.33 | 115 | 1 | 0 | 0 | 15 | 170.1 | 147 | 76 | 63 | 6 | 4 | 83 | 224 | 25 | 11.8 | .231 |

| BETANCOURT, JOSE | PITCH |
|------------------|-------|
| | |

HEIGHT: 6-3 BATS: R BORN: 12/16/2004 in Maturin, Venzuela

WEIGHT: 182 THROWS: R RESIDES: -SIGNED BY: -SCHOOL: --

HOW OBTAINED: Signed as a minor league free agent on February 8, 2022.

| YEAR TEAM | W-L | ERA | G | GS | CG | SHO | SV | IP | Н | R | ER | HR | HB | BB | SO | WP | K/9 | BAA | |
|---------------------|-----|------|---|----|----|-----|----|-----|---|---|----|----|----|----|----|----|------|------|--|
| 2022 DSL Twins | 0-0 | 6.00 | 5 | 2 | 0 | 0 | 1 | 3.0 | 2 | 5 | 2 | 0 | 0 | 7 | 5 | 1 | 15.0 | .154 | |
| Minor League Totals | 0-0 | 6.00 | 5 | 2 | 0 | 0 | 1 | 3.0 | 2 | 5 | 2 | 0 | 0 | 7 | 5 | 1 | 15.0 | .154 | |

HER

BLACKWOOD, NOLAN WALLACE PITCHER

HEIGHT: 6-5 BATS- R BORN: 3/16/1995 in Memphis, TN WEIGHT: 185 THROWS: R RESIDES: Memphis, TN

SIGNED BY: -SCHOOL: University of Memphis (TN)

HOW OBTAINED: Signed as a minor league free agent on January 31, 2023.

K/9 W-I **ERA** G GS CG SHO ΙP Н R FR HR HR RR SO WP BAA 2016 0-0 2 84 6 2 240 Vermont 5 0 0 0 4 6.1 3 2 1 1 5 n 2-2 4.05 0 0 0 2 20.0 9 9 0 0 9.0 .276 **Beloit** 13 21 5 20 Stockton 3.00 1-5 44 n n 0 19 57.0 42 19 2 18 48 2 7.6 205 2017 Δ 2018 Midland 6-3 4 08 39 0 0 0 9 53.0 60 31 24 3 3 16 48 4 8 2 280 0_1 4 50 6 0 n 0 0 2 N 7 2 N 3 7 0 79 2/11 Erie Λ Λ 2019 Erie 6-4 1.76 41 0 0 4 66.1 49 13 3 2 26 61 6 8.3 211 Toledo 0-0 21.00 3 0 0 0 0 3.0 6 7 7 0 4 3 2 9.0 462 2021 5-0 4.92 37 2 0 0 60.1 62 33 2 23 7.6 .257 Toledo 40 5 51 4 1 2022 Toledo 2-1 3.81 44 0 0 0 0 49.2 50 23 21 9 2 19 38 2 6.9 .260

BOADAS, MIGUELANGEL NAZARETH

3.67

232

2 0 0 39 323.2 303 163 132 26 14 115 281 20

7.8 **PITCHER**

.247

HEIGHT: 6-1 BATS: R BORN: 12/7/2002 in Porlamar, Venezuela WEIGHT: 181 THROWS: R RESIDES: Porlamar, Venezuela SIGNED BY: -SCHOOL: -

HOW OBTAINED: Signed as an undrafted free agent, July 2, 2019. YEAR TEAM W-L ERA G GS

22-16

SV IP Н R ER HR HB WP K/9 CG SHO BB SO BAA 2020 DSL Twins NO SEASON - DID NOT PLAY 2021 DSL Twins 0-0 3.63 12 3 0 0 0 34.2 26 0 9 8 34 9 8.8 205 3-2 5 53 12 0 0 0 2 27 2 21 17 2 6 9 25 8 1 296 2022 FCL Twins 34 1 0 0 2 2 17 3-2 4.48 24 3 62.1 36 31 15 59 8.5 .248 Minor League Totals 60 10

BOHORQUEZ, ADRIAN

Minor League Totals

PITCHER

PITCHER

HEIGHT: 6-1 BATS: R BORN: 3/3/2005 in Venezuela RESIDES: - -

WFIGHT: 190 THROWS: R SIGNED BY: Oswaldo Troconis SCHOOL: - -

HOW OBTAINED: Signed as a minor league free agent on January 15, 2023.

HEIGHT: 6-3 BATS: R BORN: 11/15/2000 in Santo Domingo, DR WFIGHT: 180 THROWS. R RESIDES: Santo Domingo, DR

SIGNED BY: Luis Lajara SCHOOL:

BONILLA, JULIO STALIN

HOW OBTAINED: Signed as a minor league free agent on June 1, 2019. W-L **ERA** G GS CG SHO IΡ Н ER HR HB BB SO WP K/9 BAA 2019 DSL Twins 3-2 3.20 2 0 0 25.1 18 13 9 2 12 25 4 8.9 .202 11 1 1 2020 NO SEASON - DID NOT PLAY 2021 DSL Twins 0-2 7.50 14 0 0 24 0 16 25 20 0 6 16 24 9 90 168 2022 DSL Twins 3-0 3.91 9 2 0 0 0 25.1 24 17 5 4 7 24 2 8.5 .250 Minor League Totals 6-4 4.82 34 4 0 0 74.2 58 55 40 6 12 35 73 15 8.8 .207

BOYLE, MICHAEL PITCHER HEIGHT: 6-3 BORN: 4/12/1994 in Richmond, VA BATS: R WEIGHT: 200 THROWS: L RESIDES: - -SIGNED BY: - -SCHOOL: Radford University HOW OBTAINED: Signed as a minor league free agent on July 1, 2022. CG SHO SO YEAR TEAM ERA G SV ΙP R ER HR НВ BB WP K/9 W-L GS Н

BAA 2015 AZL Dodgers 0-0 0.00 2 N N N N 2.0 N N 0 N 0 Δ N 10.0 .143 1 Ogden 2-1 1 33 9 6 0 1 27.0 27 8 4 1 6 27 1 9.0 .252 Great Lakes 1-1 3.00 4 4 0 0 0 18.0 16 8 6 0 2 5 15 1 7.5 .232 2016 Great Lakes 7-6 2.81 19 18 1 0 99.1 94 39 31 3 7 31 78 5 7.1 .251 1 Rancho Cucamonga 1-2 5.55 7 6 0 0 0 35.2 44 25 22 7 1 7 31 0 7.8 .308 2017 Rancho Cucamonga 5-6 4.75 19 7 0 0 0 53.0 56 33 28 4 3 17 37 2 6.3 .271 2 2 2018 Rancho Cucamonga 1-2 0 0 6 13 5 10.9 .212 1 47 23 0 30.2 24 1 11 37 1-0 5.54 10 0 0 0 9 8 4 9 7 4.9 .208 2019 Tulsa 2-2 3.02 40 1 0 0 2 53.2 44 29 18 8 2 28 57 8 9.6 .220 2020 NO SEASON - DID NOT PLAY DID NOT PLAY - INJURED 2021 2022 FCL Twins 1-0 0.00 3 0 0 0 0 4.0 4 0 0 0 0 1 4 0 9.0 .267 1-0 2 0 0 2.1 0 0 0 2 4 0 15.4 Fort Myers 0.00 1 0 1 0 .111 5 0 9 3 0 3 2 0 Wichita 0-0 16.20 0 0 0 5.0 10 9 3.6 .400 22-20 43 343.2 32 .251 Minor League Totals 3.43 10 331 173 131 18 120 303

BRAVO, JOSE LUIS PITCHER HEIGHT: 6-3 BATS: R BORN: 6/10/1997 in Tijuana, Baja California, MX WEIGHT: 213 THROWS: R RESIDES: Tijuana, Baja California, MX SIGNED BY- -SCHOOL: - -HOW OBTAINED: Signed as a minor league free agent on December 28, 2022 YEAR TEAM W-L FRA G GS CG SHO IP Н R FR HR HR BB SO WP K/9 BAA 2016 DSL Astros 1-1 2.13 3 2 0 0 0 12.2 14 4 3 0 1 0 5 0 3.6 .264 0 0 8 20 DSL Astros B 1-1 3 44 4 4 1 18.1 23 2 0 2 1 9.8 .315 14 2018 Astros GCL 2-4 3.06 10 6 0 0 0 35.1 34 12 0 0 26 0 6.6 .256 0-0 9.00 3 7.0 10 7 2 2.6 345 Tri-City 0 0 8 2019 5-5 92.2 2 8.1 .219 **Quad Cities** 3.79 19 15 1 1 1 76 44 39 9 20 83 Fayetteville 2-1 00.93 4 0 0 0 1 9.2 2 1 1 1 0 0 10 0 9.3 .059 Corpus Christi 0-0 7.71 1 0 0 0 0 2.1 2 2 2 1 N 1 5 0 19.3 .222 Round Rock 0-0 9.00 0 0 0 0 2.0 3 2 2 0 3 0 13.5 .375 2021 2-5 5.37 14 6 ٨ 0 57.0 3 1/ 72 1 11 / .286 Asheville 1 65 36 3/1 1/ Corpus Christi 4.76 5 0 11.1 14 6 6 3 0 3 7.9 .292

108.1

115 61 54 16 3

34

99 2 8.2 .267

BRINK, JORDAN MICHAEL **PITCHER** HEIGHT: 6-0 BATS: L BORN: 3/18/1993 in Fresno, CA WEIGHT: 200 THROWS: R RESIDES: Fresno, CA SIGNED BY: - -SCHOOL: Fresno State HOW OBTAINED: Signed as an undrafted free agent, August 19, 2022 W-L CG SHO ΙP BB SO WP K/9 **ERA** GS SV Н R FR HR HR BAA YEAR TEAM 22 5 10 1 2014 AZI Cubs 0 - 113.50 3 0 4 4 1 0 2 3 1 .385 2015 AZL Cubs 0-0 0.00 2 0 0 0 0 2.0 3 0 0 0 0 0 0 4.5 .300 1.93 2 Eugene 1-0 0 42 5 3 0 0 8 1 15.4 .250 2016 AZL Cubs 2-1 3 18 10 3 0 0 1 17.0 12 10 6 2 3 12 21 5 11 1 .203 2 0 3.1 2 2 10.8 .167 Eugene 0-0 5.40 2 0 0 1 4 2019 **AZL Brewers** 0-0 0.00 3 0 5.1 0 0 0 N 1 9 0 15.2 .059 2021 4-1 4.42 32 0 0 57.0 52 29 28 5 3 20 61 4 9.6 .243 Montgomery 2-0 23 0 0 0 0 31 22 4 29 4 .301 2022 El Paso 7 66 242 21 1 13 106 Wichita 1-0 2.70 4 0 0 0 0 3.1 4 1 0 0 3 3 2 8.1 .308 10-3 4.73 7 N n 2 120.0 115 12 7 53 139 18 10.4 .249 **Minor League Totals** 21 71 63

0

| | IT: 210 D BY: | | T S | ATS: R Hrows Chool: | Louisia | | | iversity | R | | | 994 in L ville, KY | | e, KY | | | | | |
|-------|----------------------------|---------------------------|------------|---------------------------|----------------------|----|---------------------|----------|------|----|------------|-----------------------|----|-------|----|------|----|------|------|
| HOW O | IBTAINED: Signed a TEAM | s an undraf W-L | ted free a | agent or G | n Febru GS | | 2023. SHO | SV | IP | н | R | ER | HR | НВ | ВВ | SO | WP | K/9 | BAA |
| 2016 | Batavia | 0-0 | 3.66 | 11 | us n | υu | 0 | 4 | 19.2 | 13 | - N | 8 | 0 | 1 | 3 | 16 | 6 | 7.3 | .181 |
| 2016 | Batavia | | | | U | U | U | 4 | | 13 | - | - | U | 1 | - | | р | | |
| | Greensboro | 1-0 | 3.77 | 8 | 0 | 0 | 0 | 0 | 14.1 | 10 | 6 | 6 | 0 | 1 | 5 | - 11 | 1 | 6.9 | .200 |
| 2017 | Greensboro | 2-3 | 5.04 | 18 | 0 | 0 | 0 | 1 | 30.1 | 37 | 21 | 17 | 3 | 2 | 9 | 35 | 4 | 10.4 | .294 |
| 2018 | Jupiter | 2-1 | 3.07 | 37 | 1 | 0 | 0 | 1 | 67.1 | 49 | 27 | 23 | 9 | 2 | 13 | 81 | 6 | 10.8 | .202 |
| 2019 | Jacksonville | 1-1 | 2.38 | 17 | 0 | 0 | 0 | 0 | 22.2 | 10 | 7 | 6 | 3 | 0 | 6 | 35 | 0 | 13.9 | .128 |
| | New Orleans | 3-4 | 7.68 | 24 | 0 | 0 | 0 | 1 | 36.1 | 38 | 32 | 31 | 9 | 0 | 21 | 40 | 5 | 9.9 | .270 |
| 2021 | Jacksonville | 6-2 | 4.46 | 32 | 4 | 0 | 0 | 0 | 66.2 | 49 | 41 | 33 | 10 | 3 | 45 | 85 | 9 | 11.5 | .201 |
| 2022 | Pensacola | 1-1 | 4.00 | 4 | 0 | 0 | 0 | 0 | 9.0 | 8 | 5 | 4 | 0 | 0 | 12 | 11 | 1 | 11.0 | .235 |
| | Jacksonville | 2-0 | 3.18 | 26 | 3 | 0 | 0 | 0 | 39.2 | 30 | 14 | 14 | 4 | 2 | 20 | 43 | 2 | 9.8 | .211 |

306.0 244 142 38 11 134 357 34

161

CABEZAS, ANDREW

Minor League Totals

BUGG, PARKER BRENT

Corpus Christi

Minor League Totals

9-4 4.49

22-23

24 16

4.21 88 51 2 1 4 356.2 358 185 167 50 14 80 341 10 8.6 .257

PITCHER

10.5 .216

PITCHER

HEIGHT: 5-10 BORN: 12/5/1996 Hialeah Gardens, FL BATS: R

8 Λ 0

7

WEIGHT: 175 THROWS: R RESIDES: - -

177

SCHOOL: University of Miami (FL) SIGNED BY: Freddie Thon

18-12

HOW OBTAINED: Selected by Twins in 18th round of 2018 First-Year Player Draft.

4 18

2022: Split the season between High-A Cedar Rapids and Double-A Wichita, going 3-2, 3.31 ERA (49.0 IP, 18 ER) with 15 walks and 53 strikeouts in 36 games... 2021: Spent the entire season with High-A Cedar Rapids, going 4-1 with a 3.57 ERA (70.2 IP, 28 ER), 26 walks and 82 strikeouts in 23 games (8 starts)...2020: The 2020 minor league season was cancelled due to Covid-19...2019: Spent the entire season with Low-A Cedar Rapids, going 5-7 with a 3.54 ERA (114.1 IP, 45 ER), 40 walks and 90 strikeouts in 23 games (22 starts)...tossed his first career complete-game shutout on July 6 at Quad Cities, allowing one hit and striking out seven batters while walking one...2018: Began professional career with Rookie-Elizabethton...AMATEUR: Went 6-4 with a 3.96 ERA as a junior in 2018 at the University of Miami...held opponents to a .198 average, best among starters on the team...named ACC Pitcher of the Week for week of April 21 after throwing complete-game shutout vs. Pittsburgh...in 2017, finished with a 2.17 ERA, a bullpen-low...at Coral Gables High School, named first-team All-Dade County in 2015...PERSONAL: Majored in sports administration.

Cabezas continued...

| YEAR | TEAM | W-L | ERA | G | GS | CG | SHO | SV | IP | Н | R | ER | HR | НВ | BB | SO | WP | K/9 | BAA |
|-------|---------------|-------|------|----|----|----|-----|-------|----------|-------|------|-----|----|----|----|-----|----|------|------|
| 2018 | Elizabethton | 1-3 | 2.74 | 11 | 9 | 0 | 0 | 0 | 46.0 | 30 | 16 | 14 | 4 | 5 | 14 | 44 | 5 | 8.6 | .180 |
| 2019 | Cedar Rapids | 5-7 | 3.54 | 23 | 22 | 1 | 1 | 0 | 114.1 | 95 | 51 | 45 | 11 | 15 | 40 | 90 | 9 | 7.1 | .225 |
| 2020 | | | | | | | N | 0 SEA | SON - DI | D NOT | PLAY | | | | | | | | |
| 2021 | Cedar Rapids | 4-1 | 3.57 | 23 | 8 | 0 | 0 | 0 | 70.2 | 55 | 30 | 28 | 8 | 5 | 26 | 82 | 4 | 10.4 | .209 |
| 2022 | Cedar Rapids | 1-2 | 3.63 | 12 | 0 | 0 | 0 | 0 | 17.1 | 14 | 11 | 7 | 3 | 1 | 3 | 26 | 0 | 13.5 | .209 |
| | Wichita | 2-0 | 3.13 | 24 | 0 | 0 | 0 | 0 | 31.2 | 22 | 13 | 11 | 2 | 3 | 12 | 27 | 0 | 7.7 | .200 |
| Minor | League Totals | 13-13 | 3 38 | 93 | 39 | 1 | 1 | Π | 28N N | 216 | 121 | 105 | 28 | 29 | 95 | 269 | 18 | 8 7 | 210 |

CAMARGO, JAIR

CATCHER

See Page 67

CAMPBELL, LOGAN RILEY

PITCHER

HEIGHT: 6-2 BATS: R WEIGHT: 205 THROWS: R BORN: 7/22/1999 in Grand Rapids, MI

RESIDES: Sparta, MI SIGNED BY- - -

SCHOOL: University of Charleston (WV)

HOW OBTAINED: Signed as a minor league free agent on August 11, 2021.

2022: Spent the season with Low-A Ft. Myers, going 0-1, 10.80 ERA (3.1 IP, 4 ER) with seven walks and six strikeouts in four games...AMATEUR CAREER: Pitched collegiately at Mesa Community College in 2018, at Grand Rapids Community College in 2019 and at University of Charleston from 2020-21...pitched for Morehead City in the Coastal Plain League in the Summer of 2021...played high school baseball at Belding (MI) High School...was Four-Year Varsity Player, All-District and All-Conference (three years), All-Region (two years)...holds team record for most strikeouts in a season (106), most strikeouts in a career (306) and most career wins (21)...GRCC (previous school)-named All-Western Conference Honorable Mention.

| YEAR | TEAM | W-L | ERA | G | GS | CG | SHO | SV | IP | Н | R | ER | HR | HB | BB | SO | WP | K/9 | BAA |
|-------|---------------|-----|-------|----|----|----|-----|----|------|----|----|----|----|----|----|----|----|------|------|
| 2021 | FCL Twins | 0-0 | 2.25 | 3 | 0 | 0 | 0 | 0 | 4.0 | 3 | 1 | 1 | 0 | 1 | 1 | 3 | 0 | 6.8 | .214 |
| | Fort Myers | 2-0 | 3.75 | 7 | 0 | 0 | 0 | 0 | 12.0 | 12 | 9 | 5 | 0 | 5 | 5 | 13 | 0 | 9.8 | .250 |
| 2022 | Fort Myers | 0-1 | 10.80 | 4 | 0 | 0 | 0 | 0 | 3.1 | 5 | 4 | 4 | 1 | 0 | 7 | 6 | 1 | 16.2 | .333 |
| Minor | League Totals | 2-1 | 4.66 | 14 | 0 | 0 | 0 | 0 | 19.1 | 20 | 14 | 10 | 1 | 6 | 13 | 22 | 1 | 10.2 | .260 |

CARDENAS, NOAH JACOB BATS: R

CATCHER

HEIGHT: 6-1 BORN: 9/10/1999 in Burbank, CA THRNWS. R WEIGHT: 195 RESIDES: Saugus, CA

SIGNED BY: Brian Tripp SCHOOL: University of California, Los Angeles

HOW OBTAINED: Selected by Twins in 8th round of 2021 First-Year Player Draft.

2022: Spent the season with Low-A Ft. Myers, batting .261 (81-for-310) with 18 doubles, one triple, nine home runs, 43 RBI, 73 walks, 42 runs scored, 11 stolen bases and a .834 OPS in 99 games...named the winner of the Harmon Killebrew Award representing Fort Myers, he was recognized by the Mighty Mussels front office for his participation and engagement in community events during the season...AMATEUR CAREER: Was three-year starter at catcher for UCLA from 2019-21 where he had a career .302/.407/.426 slash line with eight home runs and 30 extra-base hits over 126 games (107 starts)...2021 Pac-12 All-Conference Team...2019 Pac-12 All-Defensive Team Honorable Mention...played for Yarmouth-Dennis in the Cape Cod League in 2019 and for Portland in the West Coast League in the Summer of 2018... four-year varsity baseball letterwinner at Bishop Alemany High School (Mission Hills, CA)...ranked No. 30 in the 2018 Perfect Game USA Top High School Prospects in the state of California...ranked No. 213 in the 2018 Perfect Game USA Top 500 High School Prospects...2017 Perfect Game Rawlings Underclass Honorable Mention All-American...played for the Milwaukee Brewers at the 2017 Area Code Games in Long Beach, CA.

| YEAR | TEAM | AVG | G | AB | R | Н | 2B | 3B | HR | RBI | SH | SF | HBP | BB | SO | SB | CS | OBP | OPS |
|-------|--------------|------|-----|-----|----|----|----|----|----|-----|----|----|-----|----|----|----|----|------|------|
| 2021 | FCL Twins | .300 | 13 | 20 | 3 | 6 | 1 | 0 | 1 | 4 | 0 | 1 | 1 | 3 | 3 | 0 | 0 | .400 | .900 |
| 2022 | Fort Myers | .261 | 99 | 310 | 42 | 81 | 18 | 1 | 9 | 43 | 0 | 3 | 15 | 73 | 70 | 11 | 5 | .421 | .834 |
| Minor | League Total | .264 | 112 | 330 | 45 | 87 | 19 | 1 | 10 | 47 | 0 | 4 | 16 | 76 | 73 | 11 | 5 | .420 | .838 |

CARR, JORDAN JAMES

PITCHER

HEIGHT: 6-2 BATS: S WEIGHT: 210

BORN: 7/17/1997 in Baltimore, MD

I -2WNAHT RESIDES: - -

SCHOOL: College of Charleston SIGNED BY- -

HOW OBTAINED: Signed as a minor league free agent, July 28, 2021.

2022: Spent the season with Low-A Ft. Myers, going 6-2, 3.84 ERA (61.0 IP, 26 ER) with 11 walks and 42 strikeouts in 14 games (10 starts)...AMATEUR CAREER: Played five seasons collegiately, three at UNC Asheville from 2016-19 and two at College of Charleston from 2020-21...pitched in two Summer Leagues: the Baltimore Redbirds in the Cal Ripken Collegiate Baseball League in 2015 and Sanford in the New England Collegiate Baseball League in 2016...played four seasons at Archbishop Spalding High School in Severn, MD....three-time All-State selection...named Maryland Pitcher of the Year honors as a senior...three-time all-county honoree...Washington Post All-Metro selection in 2015.

| YEAR TEAM | W-L | ERA | G | GS | CG | SHO | SV | IP | Н | R | ER | HR | HB | BB | SO | WP | K/9 | BAA |
|---------------------|-----|------|----|----|----|-----|----|------|----|----|----|----|----|----|----|----|------|------|
| 2021 FCL Twins | 0-0 | 3.00 | 5 | 0 | 0 | 0 | 0 | 9.0 | 9 | 4 | 3 | 1 | 0 | 1 | 11 | 0 | 11.0 | .243 |
| 2022 Fort Myers | 6-2 | 3.84 | 14 | 10 | 0 | 0 | 0 | 61.0 | 62 | 29 | 26 | 4 | 2 | 11 | 42 | 1 | 6.2 | .266 |
| Minor League Totals | 6-2 | 3.73 | 19 | 10 | 0 | 0 | 0 | 70.0 | 71 | 33 | 29 | 5 | 2 | 12 | 53 | 1 | 6.8 | .263 |

CASTRO, ARIEL

OUTFIELDER

HEIGHT: 6-2 BATS: I BORN: 2/17/2006 in Havana, Cuba

WFIGHT: 178 THRNWS- I RESIDES: - -

SIGNED BY: Luis Laiara SCHOOL - -HOW OBTAINED: Signed as an undrafted free agent on January 16, 2023.

2022: Ranked as 26th-best prospect in Twins system entering 2023, by MLB.com.

CASTRO, WILFRI ANTONIO

CATCHER

HEIGHT: 5-11 BATS: R BORN: 3/21/2001 in Santo Domingo, DR THROWS: R

SCHOOL: - -

HOW OBTAINED: Signed as an undrafted free agent, July 3, 2017. 2022: Spent the season with Rookie FCL Twins, batting .222 (12-for-54) with one double, two home runs, nine runs scored and seven RBI in 19 games...2021: Spent the season with FCL Twins, hitting .259 (15-for-58) with eight runs scored, two doubles, two triples, three home runs, 18 RBI and nine walks in 29 games...2020: The 2020 minor league season was cancelled due to Covid-19...2019: Earned his high school equivalency diploma on January 30 after a two-year course of study to become part of the first graduating class of the Twins' baseball academy in the Dominican Republic...2018: Played in 22 games for the DSL Twins, hitting .160

| (12-for-75) with 11 runs, tw | o doubles, | two RB | l, eight | walks a | and thre | ee stolei | i bases | | | | | , | | | | | | |
|------------------------------|------------|--------|----------|---------|----------|-----------|---------|--------|--------|------|----|-----|----|----|----|----|------|------|
| YEAR TEAM | AVG | G | AB | R | Н | 2B | 3B | HR | RBI | SH | SF | HBP | BB | SO | SB | CS | OBP | OPS |
| 2018 DSL Twins | .160 | 22 | 75 | 11 | 12 | 2 | 0 | 0 | 2 | 2 | 0 | 5 | 8 | 16 | 3 | 2 | .284 | .471 |
| 2019 DSL Twins | .196 | 33 | 92 | 9 | 18 | 4 | 0 | 0 | 11 | 0 | 1 | 2 | 23 | 20 | 0 | 1 | .364 | .604 |
| 2020 | | | | | | N(|) SEAS | 0N - D | ID NOT | PLAY | | | | | | | | |
| 2021 FCL Twins | .259 | 29 | 58 | 8 | 15 | 2 | 2 | 3 | 18 | 0 | 0 | 2 | 9 | 20 | 0 | 1 | .377 | .894 |
| 2022 FCL Twins | .222 | 19 | 54 | 9 | 12 | 1 | 0 | 2 | 7 | 0 | 0 | 0 | 8 | 14 | 0 | 0 | .323 | .675 |
| Minor League Totals | .204 | 103 | 279 | 37 | 57 | 9 | 2 | 5 | 38 | 2 | 1 | 9 | 48 | 70 | 3 | 4 | .338 | .643 |

CASTRO, WILLI

OUTFIELDER

See Pages 71-72

CAVACO, KEONI KEALAKEKUA

INFIELDER

HEIGHT: 6-2 BATS: R BORN: 6/2/2001 in Chula Vista, CA THROWS: R RESIDES: Chula Vista, CA WEIGHT: 195

SIGNED BY: John Leavitt SCHOOL: Eastlake High School (Chula Vista, CA)

HOW OBTAINED: Selected by Twins in 1st Round (13th overall) of 2019 First-Year Player Draft.

2023: Ranked as 30th-best prospect in Twins system by MLB.com, entering 2023...2022: Spent the season with Low-A Fort Myers, batting .231 (85-for-368) with 18 doubles, five triples, 11 home runs, 59 RBI, seven stolen bases and 34 runs scored in 99 games...ranked as 23rd-best prospect in Twins system by MLB.com, entering 2022...2021: Split the season between FCL Twins and Low-A Fort Myers, hitting a combined .233 (57-for-245) with 29 runs scored, seven doubles, two triples, two home runs, 26 RBI, six stolen bases and 19 walks in 63 games...suffered concussion and placed on 7-day IL from June 11-July 6...2020: Ranked as the seventh-best prospect in the Twins farm system by MLB.com...2019: Was the Twins' first-round pick (13th overall) in the June draft; signed the day after his birthday (June 3rd)... made his professional debut on June 24 for the GCL Twins, singling in the ninth inning for his first career hit...ranked as the best infield arm in the Twins minor league system by Baseball America...PERSONAL: Favorite movie is Lone Survivor, favorite book is Captain Underpants and favorite restaurant is In-N-Out.

| YEAR | TEAM | AVG | G | AB | R | Н | 2B | 3B | HR | RBI | SH | SF | HBP | BB | SO | SB | CS | OBP | OPS |
|-------|---------------|------|-----|-----|----|-----|----|--------|--------|-------|------|----|-----|----|-----|----|----|------|------|
| 2019 | GCL Twins | .172 | 25 | 87 | 9 | 15 | 4 | 0 | 1 | 6 | 0 | 0 | 1 | 4 | 35 | 1 | 1 | .217 | .470 |
| 2020 | | | | | | | N |) SEAS | ON-DII | NOT F | PLAY | | | | | | | | |
| 2021 | FCL Twins | .222 | 3 | 9 | 2 | 2 | 1 | 0 | 0 | 2 | 0 | 0 | 0 | 1 | 3 | 1 | 0 | .300 | .633 |
| | Fort Myers | .233 | 60 | 236 | 27 | 55 | 6 | 2 | 2 | 24 | 0 | 2 | 4 | 18 | 89 | 5 | 2 | .296 | .597 |
| 2022 | Fort Myers | .231 | 99 | 368 | 34 | 85 | 18 | 5 | 11 | 59 | 0 | 4 | 2 | 22 | 138 | 7 | 4 | .275 | .672 |
| Minor | League Totals | .224 | 187 | 700 | 72 | 157 | 29 | 7 | 14 | 91 | 0 | 6 | 7 | 45 | 265 | 14 | 7 | .276 | .622 |

CENTENO, ANDRES

OUTFIELDER

HEIGHT: 6-1 BORN: 10/23/2003 in Guacara, Venzuela BATS- R

WEIGHT: 183 THROWS: R **RESIDES:** Venezuela

SIGNED BY: - -SCHOOL: - -

HOW OBTAINED: Signed as an undrafted free agent, January 15, 2021.

| YEAR | TEAM | AVG | G | AB | R | Н | 2B | 3B | HR | RBI | SH | SF | HBP | BB | SO | SB | CS | OBP | OPS |
|-------|---------------|------|----|-----|----|----|----|----|----|-----|----|----|-----|----|----|----|----|------|------|
| 2021 | DSL Twins | .176 | 38 | 119 | 13 | 21 | 4 | 2 | 2 | 15 | 0 | 0 | 3 | 12 | 45 | 2 | 2 | .269 | .563 |
| 2022 | FCL Twins | .228 | 42 | 123 | 22 | 28 | 6 | 2 | 1 | 21 | 0 | 2 | 2 | 24 | 52 | 4 | 2 | .358 | .691 |
| Minor | League Totals | .202 | 80 | 242 | 35 | 49 | 10 | 4 | 3 | 36 | 0 | 2 | 5 | 36 | 97 | 6 | 4 | .316 | .630 |

CESPEDES, RUBEL ESTELYN

INFIELDER

MINOR LEAGUES

HEIGHT: 6-2 BATS: I BORN: 8/29/2000 in Azua, DR

WEIGHT: 210 THROWS: R RESIDES: Azua, DR

SIGNED BY: Daniel Sanchez

HOW OBTAINED: Signed as an undrafted free agent, April 29, 2019.

| YEAR | TEAM | AVG | G | AB | R | Н | 2B | 3B | HR | RBI | SH | SF | HBP | BB | SO | SB | CS | OBP | OPS |
|-------|---------------|------|-----|-----|----|-----|--------|---------|-------|------|----|----|-----|----|-----|----|----|------|------|
| 2019 | DSL Twins | .271 | 42 | 166 | 18 | 45 | 11 | 4 | 1 | 24 | 0 | 1 | 4 | 9 | 32 | .2 | 1 | .322 | .726 |
| 2020 | | | | | | N | SEAS C | ON - DI | D NOT | PLAY | | | | | | | | | |
| 2021 | FCL Twins | .157 | 39 | 127 | 13 | 20 | 3 | 2 | 3 | 15 | 0 | 1 | 2 | 13 | 42 | 3 | 1 | .245 | .528 |
| 2022 | Fort Myers | .290 | 74 | 255 | 33 | 74 | 15 | 0 | 4 | 28 | 0 | 3 | 4 | 17 | 57 | 1 | 1 | .341 | .737 |
| Minor | League Totals | .254 | 155 | 548 | 64 | 139 | 29 | 6 | 8 | 67 | 0 | 5 | 10 | 39 | 131 | 6 | 3 | .312 | .684 |

CHAVIEL, EDGARDO JOSE

PITCHER

HEIGHT: 6-0 BATS- I BORN: 2/17/2004 in San Timoteo, Venzuela WEIGHT: 209 THROWS: L RESIDES: San Timoteo, Venzuela SIGNED BY- - -SCHOOL - -

HOW OBTAINED: Signed as an undrafted free agent on January 15, 2021.

| YEAR | TEAM | W-L | ERA | G | GS | CG | SHO | SV | IP | Н | R | ER | HR | HB | BB | SO | WP | K/9 | BAA |
|-------|---------------|-----|------|----|----|----|-----|-------|----------|--------|--------|----|----|----|----|----|----|-----|------|
| 2021 | DSL Twins | 0-2 | 5.17 | 10 | 5 | 0 | 0 | 0 | 15.2 | 12 | 14 | 9 | 2 | 3 | 8 | 11 | 5 | 6.3 | .197 |
| 2022 | | | | | | | II. | JURED | LIST - E | OID NO | T PLAY | | | | | | | | |
| Minor | League Totals | 0-2 | 5.17 | 10 | 5 | 0 | 0 | 0 | 15.2 | 12 | 14 | 9 | 2 | 3 | 8 | 11 | 5 | 6.3 | .197 |

CHIVILLI, HENDRY SHORTSTOP

BATS: R BORN: 9/14/2005 in Santo Domingo, DR WEIGHT: 165 THROWS: R RESIDES: - -

SIGNED BY: Daniel Sánchez SCHOOL: - -

HOW OBTAINED: Signed as an undrafted free agent on January 15, 2023

OUTFIELDER CHOURIO, BYRON

HEIGHT: 6-2 BATS: S BORN: 5/20/2005 in Merida, Venezuela

WEIGHT: 171 THROWS. R PECINES. ..

SIGNED BY: -HOW OBTAINED: Trade with Miami with RHP Pablo López and SS Jose Salas in exchange for IF Luis Arraez on January 20, 2023.

R 2B 3B HR RBI SH SO SB CS OBP OPS YEAR TEAM AVG G AB Н SF 2022 DSL Marlins 344 51 183 47 63 9 0 1 23 0 4 5 25 27 19 7 .429 .839 344 183 47 63 9 0 23 0 5 25 27 429 Minor League Totals 51 4 19 7 .839 1

CLETO, TOMAS AYENDY PITCHER

HEIGHT: 6-2 BATS: R BORN: 10/9/2000 in Santo Domingo Norte, DR

WEIGHT: 206 THROWS: R RESIDES: Santo Domingo Norte, DR SIGNED BY- - -SCHOOL: - -

HOW OBTAINED: Signed as an undrafted free agent on July 21, 2020

YEAR TEAM W-I ERA G GS CG SHO SV ΙP Н R ER HR НВ BB SO WP K/9 BAA 2021 19 8.3 .199 DSL Twins 1-3 0 0 42.1 30 12 2 8 16 39 29.2 2022 FCL Twins 1-2 4.55 9 2 0 0 2 27 15 15 1 5 3 31 5 9.4 .227 5 Fort Myers 0-0 3.68 Δ 0 0 0 14.2 12 8 6 1 0 6 13 0 8.0 .226 2-5 3.43 26 18 Π 0 2 86 2 42 33 13 25 15 8.6 214 Minor League Totals 69 4 83

CATCHER

CATCHER

CONTRERAS, DEINER LEONARDO

BORN: 4/14/2004 in Caracas, Venzuela HEIGHT: 6-0 BATS: R RESIDES: - -

WEIGHT: 198 THROWS: R SIGNED BY: - -SCHOOL: - -

HOW OBTAINED: Signed as an undrafted free agent on January 15, 2021.

3B YEAR TEAM AVG G AB R Н 2R HR RBI SH SF **HBP** BB Sn SB CS OBP OPS 2021 DSL Twins .071 11 28 2 0 0 0 2 0 0 4 3 13 0 0 .257 328 FCL Twins 8 3 0 0 0 0 0 0 9 0 0 .105 .161 2022 056 18 1 0 1 Minor League Totals .065 19 46 5 3 0 0 0 2 0 0 4 4 22 0 0 204 .269

COSSETTI, ANDREW LAWRENCE HEIGHT: 6-0

BATS: R BORN: 1/31/2000 in Eagleville, PA WEIGHT: 215 THROWS: R RESIDES: Eagleville, PA

SIGNED BY: Nick Venuto SCHOOL: St. Joseph's University

HOW OBTAINED: Selected by Twins in the 11th round of the 2022 First-Year Player Draft.

OBP HBP BB OPS YEAR TEAM AVG R Н 2B 3B HR RBI SH SF SO SB CS G AB 2022 FCL Twins .000 2 0 0 0 0 0 1 0 0 .500 .500 000 2 0 0 0 0 0 0 0 500 .500 Minor League Totals 0 0 0

CONTRERAS, DEINER LEONARDO CATCHER

HEIGHT: 6-0 BATS: R BORN: 4/14/2004 in Caracas, Venezuela

THROWS: R WEIGHT: 198 RESIDES: Caracas, Venezuela

SIGNED BY: -SCHOOL:

HOW OBTAINED: Signed as an undrafted free agent, January 15, 2021.

YEAR TEAM AVG G AR R Н 2R 3B HR RRI SH SF **HBP** BB Sn SB CS OBP OPS 2021 DSL Twins .071 11 28 2 0 0 0 2 0 0 3 13 0 0 .257 .329 2022 FCL Twins 0 0 0 0 0 q 0 056 8 18 3 0 0 1 105 .161 1 Minor League Totals 065 19 46 5 3 0 0 0 2 0 0 4 4 0 0 .204 .269

CONTRERAS, MARK **OUTFIELDER**

See Pages 75-76

CORDERO, MIGUEL PITCHER

HEIGHT: 6-1 BATS: R BORN: 8/15/2006 in Maracaibo, Venzuela

THRNWS. R WEIGHT: 170 RESIDES: - -

SIGNED BY: Marlon Nava SCHOOL: - -

COTA, JUAN **PITCHER**

HEIGHT: 6-1 BATS: R BORN: 6/2/2005 in Los Mochis, MX

WFIGHT: 170 THRNWS- R RESIDES: - -

SIGNED BY: -SCHOOL . -

HOW OBTAINED: Signed as an undrafted free agent on September 7, 2022.

HOW OBTAINED: Signed as an undrafted free agent on January 15, 2023.

See Pages 84-85

CRUZ, RAFAEL **INFIELDER**

HEIGHT: 6-1 BATS: R BORN: 11/13/2003 in Nizao, DR THROWS: R RESIDES: Nizao, DR

WEIGHT: 166

SIGNED BY: -SCHOOL: - -HOW OBTAINED: Signed as an undrafted free agent, January 15, 2021.

2023: Ranked as 24th-best prospect in Twins system by MLB.com, entering 2023.

| YEAR | TEAM | AVG | G | AB | R | Н | 2B | 3B | HR | RBI | SH | SF | HBP | BB | SO | SB | CS | OBP | OPS |
|-------|---------------|------|----|-----|----|----|----|----|----|-----|----|----|-----|----|----|----|----|------|-------|
| 2021 | DSL Twins | .218 | 46 | 165 | 19 | 36 | 7 | 1 | 2 | 11 | 0 | 1 | 1 | 12 | 47 | 3 | 0 | .274 | .583 |
| 2022 | DSL Twins | .349 | 34 | 106 | 27 | 37 | 5 | 3 | 7 | 27 | 0 | 2 | 3 | 17 | 29 | 5 | 4 | .445 | 1.096 |
| | FCL Twins | .203 | 18 | 59 | 8 | 12 | 3 | 1 | 2 | 11 | 0 | 0 | 3 | 6 | 17 | 0 | 1 | .309 | .699 |
| Minor | League Totals | .258 | 98 | 330 | 54 | 85 | 15 | 5 | 11 | 49 | 0 | 3 | 7 | 35 | 93 | 8 | 5 | .339 | .772 |

CULPEPPER, CHRISTIAN JOSEPH (C.J.)

PITCHER

HEIGHT: 6-3 BORN: 11/2/2001 in Upland, CA WEIGHT: 193 THROWS: R RESIDES: Rancho Cucamonga, CA

SIGNED BY: John Leavitt SCHOOL: California Baptist University HOW OBTAINED: Selected in 13th round of 2022 First-Year Player Draft.

YEAR TEAM CG SHO ΙP R ER HR HR RR SO WP K/9 W-L ERA G GS Н BAA 1.0 0 2022 FCL Twins 0-0 0.00 0 0 0 0 N 0 0 9.00 .000 Minor League Totals 0-0 0.00 0 0 0 0 1.0 0 0 0 0 0 9.00 .000

DANIEL, OMARI BERNARD

INFIELDER

HEIGHT: 6-2 BATS- R BORN: 5/4/2004 in Atlanta GA WEIGHT: 185 THROWS: R RESIDES: Smyrna, GA SIGNED BY: Jack Powell SCHOOL: The Walker School (GA)

HOW OBTAINED: Selected by Twins in the 14th round of the 2022 First-Year Player Draft.

DE ANDRADE, DANNY

INFIELDER

HEIGHT: 5-11 BATS: R BORN: 4/10/2004 in Valencia, Venzuela

WEIGHT: 173 THROWS: R RESIDES: Valencia, Venzuela

SCHOOL: - -SIGNED BY- - -

HOW OBTAINED: Signed as an undrafted free agent, January 15, 2021.

2023: Ranked as 16th-best prospect in Twins system by MLB.com, entering 2023...2022: Ranked as 28th-best prospect in Twins system by MLB.com, entering

2022...2021; Ranked as the 10th-best prospect in the Twins farm system by MLB.com

| YEAR TEAM | AVG | Ġ | AB | R | H | 2B | 3B | HR | RBI | SH | SF | HBP | BB | SO | SB | CS | OBP | OPS |
|---------------------|------|----|-----|----|----|----|----|----|-----|----|----|-----|----|----|----|----|------|------|
| 2021 DSL Twins | .264 | 50 | 178 | 16 | 47 | 13 | 1 | 0 | 16 | 0 | 1 | 6 | 15 | 27 | 6 | 2 | .340 | .688 |
| 2022 FCL Twins | .242 | 48 | 178 | 27 | 43 | 9 | 1 | 4 | 23 | 0 | 1 | 6 | 19 | 34 | 4 | 2 | .333 | .704 |
| Minor League Totals | .253 | 98 | 356 | 43 | 90 | 22 | 2 | 4 | 39 | 0 | 2 | 12 | 34 | 61 | 10 | 4 | .337 | .697 |

DE LA CRUZ, JEFFERSON

OUTFIELDER

HEIGHT: 6-1 BORN: 11/26/2003 in Santo Domingo, DR WEIGHT: 176 THROWS: L RESIDES: Santo Domingo, DR

SIGNED BY: - -SCHOOL: - -

| HOW O | BTAINED: Signed as a | an undrafte | d free | agent, J | anuary | 15, 202 | 21. | | | | | | | | | | | | |
|-------|----------------------|-------------|--------|----------|--------|---------|-----|----|----|-----|----|----|-----|----|----|----|----|------|------|
| YEAR | TEAM | AVG | G | AB | R | Н | 2B | 3B | HR | RBI | SH | SF | HBP | BB | SO | SB | CS | OBP | OPS |
| 2021 | DSL Twins | .235 | 36 | 119 | 16 | 28 | 5 | 0 | 1 | 9 | 0 | 1 | 8 | 5 | 36 | 3 | 1 | .308 | .611 |
| 2022 | FCL Twins | .207 | 30 | 87 | 11 | 18 | 0 | 1 | 1 | 7 | 0 | 0 | 4 | 9 | 31 | 5 | 0 | .310 | .574 |
| Minor | League Totals | .223 | 66 | 206 | 27 | 46 | 5 | 1 | 2 | 16 | 0 | 1 | 12 | 14 | 67 | 8 | 1 | .309 | .595 |

DE JESUS, YENCY

PITCHER

HEIGHT: 5-11 BATS: R BORN: 6/20/2002 in Sabana Grande De Boya, Dominican Republic WEIGHT: 170 THROWS: R RESIDES: - -

SIGNED BY: - -SCHOOL: - -

HOW OBTAINED: Signed as an undrafted free agent on September 29, 2022

DE LEÓN, JOSÉ

PITCHER

See Pages 86-87

| DEL VALLE, JUNIOR JOSE | OUTFIELDER |
|------------------------|------------|
| | |

HEIGHT: 5-11 BATS: R BORN: 3/23/2004 in Valencia. Venezuela

THROWS: R WEIGHT: 173 **RESIDES:** Venezuela SIGNED BY: -SCHOOL: - -

January 15, 2021

| YEAR | TEAM | AVG | ı ııccı | AB | R | 10, 202 | 2B | 3B | HR | RBI | SH | SF | HBP | BB | SO | SB | CS | OBP | OPS |
|-------|---------------|------|---------|-----|----|---------|----|----|----|-----|----|----|-----|----|----|----|----|------|------|
| ILAK | I EAIVI | AVG | u | AD | ĸ | п | ZD | JD | пк | KDI | ٥п | эг | прг | DD | 30 | 3D | სა | UDP | UPS |
| 2021 | DSL Twins | .179 | 37 | 112 | 14 | 20 | 1 | 3 | 1 | 12 | 0 | 1 | 1 | 10 | 31 | 4 | 1 | .250 | .518 |
| 2022 | DSL Twins | .290 | 38 | 93 | 20 | 27 | 5 | 1 | 1 | 12 | 0 | 2 | 4 | 12 | 16 | 3 | 3 | .387 | .785 |
| Minor | League Totals | .229 | 75 | 205 | 34 | 47 | 6 | 4 | 2 | 24 | 0 | 3 | 5 | 22 | 47 | 7 | 4 | .315 | .642 |

83 74

4 60 101 4 7.3 .252

3 29

See Pages 89-91

2022

Sugar Land

Minor League Totals

Minor League Totals

DONATO, CHAD **PITCHER** HEIGHT: 6-0 BATS: R BORN: 6/3/1995 in Cypress, TX WEIGHT: 195 THROWS: R RESIDES: - -SIGNED BY: -SCHOOL: West Virginia HOW OBTAINED: Signed as an undrafted free agent, February 8, 2023 YEAR W-L G GS CG SHO SV ΙP Н R ER HR ΗВ BB SO WP K/9 BAA TFAM FRA 0 16.2 16 3 20 2 10.8 .250 2017 2-1 1.62 6 Δ N 1 6 GCL Astros Greenville 1-1 4 02 4 4 0 0 0 152 14 9 1 2 24 1 13.8 .222 2 2018 3-0 0.00 3 0 0 0 16.0 8 2 0 0 0 3 21 1 11.8 .143 Tri-City 6-0 2.04 0 0 38 2 .176 **Quad Cities** 12 61.2 14 19 77 11.2 2019 Favetteville 3-9 5.84 15 13 0 0 0 69.1 81 50 45 9 3 24 72 5 9.6 .303 3-3 3.57 6 0 0 0 53.0 44 25 21 15 60 2 10.2 .218 Corpus Christi .228 2021 Corpus Christi 1-1 3 60 5 3 0 0 20.0 18 10 8 3 1 3 25 1 11.3 2-4 5.00 10 6 0 36.0 35 20 20 5 12 27 1 6.8 .254 Sugar Land

DURAN, GREGORY INFIELDER BATS: L HEIGHT: 6-2 BORN: 10/8/2002 in Puerto Plata, Dominican Republic WEIGHT: 201 THROWS: R RESIDES: Dominican Republic SCHOOL: -SIGNED BY: -HOW OBTAINED: Signed as an undrafted free agent, July 2, 2019. YEAR TEAM AB R 2B 3B HR RBI SH SF HBP BB SO SB CS OBP OPS AVG G 2020 NO SEASON - DID NOT PLAY 2021 3 8 0 5 0 756 FCL Twins .267 13 30 389 2022 FCL Twins .188 41 117 17 22 6 1 3 12 0 0 2 24 49 2 3 336 .669

0 2 124.2

EDWARDS, JACOB PURVIS

PITCHER

346

686

3

62 3

 HEIGHT: 5-9
 BATS: L
 BORN: 7/31/2000 in Richmond, KY

 WEIGHT: 190
 THROWS: L
 RESIDES: Richmond, KY

30

7 2 3 14 0 0

SIGNED BY: - - SCHOOL: UNC Ashville

4-8 5.34 29 18

4.18 95 66 1 0 5 413.0 376 220 192 48 13 149 427 19 9.3 .239

25-27

HOW OBTAINED: Signed as an undrafted free agent, August 10, 2022

204

54 147 20

CG SHO SV ΙP Н R ER HR ΗВ BB SO WP K/9 BAA TEAM W-L ERA G GS FCL Twins 0-0 0.00 2 0 0 0 2.0 1 0 0 3 1 4.5 .143 Minor League Totals N-N 0.00 2 0 0 0 0 2.0 1 0 0 0 0 1 0 4.5 .143

ENLOW, BLAYNE See Pages 94-95 PITCHER

ETHRIDGE, BENJAMIN HUNTER (BEN)

PITCHER

 HEIGHT: 6-2
 BATS: R
 BORN: 7/3/2001 in Meridian, MS

 WEIGHT: 180
 THROWS: R
 RESIDES: Collinsville, MS

SIGNED BY: Matt Williams SCHOOL: Southern Mississippi

HOW OBTAINED: Selected by Twins in the 15th round of the 2022 First-Year Player Draft

INFIELDER FAJARDO, YOYNER ALEXANDER HEIGHT: 6-0 BATS: L BORN: 4/6/1999 in Santo Domingo, DR WFIGHT: 179 THROWS: R RESIDES: Santo Domingo, DR SIGNED BY: -SCHOOL: - -HOW OBTAINED: Claimed off waivers from Pittsburgh in the AAA phase of the 2022 Rule 5 Draft YEAR TEAM ΔVG G AB R Н 2R 3R RRI SH SF **HBP** BB SO SR CS OBP OPS 2018 **DSL Pirates** 311 62 222 44 69 13 8 34 0 29 28 17 3 402 .857 1 5 2019 **GCL Pirates** .337 28 104 14 35 3 0 0 10 N 3 3 9 16 4 395 .760 7 0 0 2 2 Bristol .348 12 46 16 1 7 1 1 7 0 380 .750 0 0 0 0 0 0 0 0 0 0 West Virginia .000 0 .000 .000 2020 NO SEASON - DID NOT PLAY 9 2 2 2021 .309 68 21 Δ 12 0 8 0 .397 .868 Bradenton 8 246 10 2 5 347 .639 Greensboro 19 65 16 3 0 0 4 0 8 6 .260 79 3 2 341 700 2022 Greensboro 83 304 38 6 6 28 0 1 36 64 17 13 Minor League Totals 291 236 122 236 13 0 5 16 91 372 .762 811 30 8 95 138 64 27

FEDKO, KYLER JOHN

OUTFIELDER

HEIGHT: 6-2 BATS: R WEIGHT: 195 THROWS: R

RESIDES: - -

BORN: 9/21/1999 in Gibsonia. PA

SIGNED BY: John Wilson SCHOOL: University of Connecticut HOW OBTAINED: Selected by Twins in 12th round of 2021 First-Year Player Draft.

2022: Split the season between Low-A Fort Myers and High-A Cedar Rapids, batting .250 (102-for-408) with 21 doubles, four triples, 10 home runs, 54 RBI, 56 walks, 73 runs scored and a .740 OPS in 110 games...2021: Spent the season with Low-A Fort Myers, hitting .235 (16-for-68) with 11 runs scored, two doubles, eight RBI and a .610 OPS in 23 games...AMATEUR CAREER: Played three seasons collegiately for UCONN from 2019-21...in 2021, named First Team NCBWA All-American, ABCA Second Team All-American, Second Team Baseball American All-American, ABCA First Team Northeast All-Region, NCBWA District 2 Player of the Year, Collegiate Baseball Second Team All-American, BIG EAST Player of the Year, First Team All-BIG EAST, BIG EAST Championship Most Outstanding Player and led the BIG EAST Conference and was 15th in the country with a .398 batting average...played in the Cape Cod League for the Bourne Braves in the Summer of 2019...PERSONAL: Played four seasons for Vincentian Academy in Pittsburgh, PA...helped lead Vincentian Academy to two PIAA state baseball titles (2016, 2018)...2018 USA Today, Perfect Game and Prep Baseball Report Pennsylvania HS Player of the Year...2018 MaxPreps HS All-American...2018 Pittsburgh Post-Gazette 1A Player of the Year... named All-Section all four years at Vincentian Academy from 2015-2018...lettered in basketball...his favorite restaurant is Chipotle and his favorite musical artist is Florida Georgia Line...hobbies include poker and cheering on the University of Connecticut.

| YEAR | TEAM | AVG | G | AB | R | Н | 2B | 3B | HR | RBI | SH | SF | HBP | BB | SO | SB | CS | OBP | OPS |
|-------|---------------|------|-----|-----|----|-----|----|----|----|-----|----|----|-----|----|-----|----|----|------|------|
| 2021 | Fort Myers | .235 | 23 | 68 | 11 | 16 | 2 | 0 | 0 | 8 | 0 | 1 | 1 | 11 | 19 | 2 | 0 | .346 | .610 |
| 2022 | Fort Myers | .318 | 26 | 88 | 19 | 28 | 5 | 1 | 2 | 16 | 0 | 3 | 1 | 17 | 22 | 4 | 1 | .422 | .888 |
| | Cedar Rapids | .231 | 84 | 320 | 54 | 74 | 16 | 3 | 8 | 38 | 0 | 2 | 5 | 39 | 69 | 9 | 2 | .322 | .697 |
| Minor | League Totals | .248 | 133 | 476 | 84 | 118 | 23 | 4 | 10 | 62 | 0 | 6 | 7 | 67 | 110 | 15 | 3 | .345 | .721 |

FESTA, DAVID PITCHER

 HEIGHT: 6-6
 BATS: R
 BORN: 3/8/2000 in Verona, NJ

 WEIGHT: 185
 THROWS: R
 RESIDES: -

SIGNED BY: John Wilson SCHOOL: Seton Hall University
HOW OBTAINED: Selected by Twins in 13th round of 2021 First-Year Player Draft.

2023: Ranked as 11th-best prospect in Twins organization entering 2023, by MLB.com...2022: Split the season between Low-A Fort Myers and High-A Cedar Rapids, going 9-4, 2.43 ERA (103.2 IP, 28 ER) with 34 walks and 108 strikeouts in 21 games (18 starts)...AMATEUR CAREER: Played three seasons collegiately at Seton Hall University from 2019-21...2021: All-BIG EAST First Team...finished third in the BIG EAST with a 2.00 ERA, ranked second with a .175 opponent's batting average and tied for ninth with 67 strikeouts...recipient of the BIG EAST sport Excellence Award, presented to one student-athlete in each BIG EAST-sponsored sport based on academic credentials, athletic accolades or performances and volunteer service to the community...2020: Preseason All-BIG EAST selection...2019: Named Seton Hall's Freshman Male Athlete of the Year...BIG EAST Academic All-Star...PERSONAL: Attended Seton Hall Prep in West Orange, New Jersey...two-year letter winner as a right-handed pitcher...helped lead the Pirates to a 50-8 record over two years and a conference championship his senior year...named to the All-Super Essex Conference Team as a senior...Dean's List member eight times...member of the National Chinese Honor Society...Autism Big Brother...member of Knights of Setonia and Wounded Warrior Project.

| YEAR | TEAM | W-L | ERA | G | GS | CG | SHO | SV | IP | Н | R | ER | HR | HB | BB | SO | WP | K/9 | BAA |
|-------|---------------|------|-------|----|----|----|-----|----|-------|----|----|----|----|----|----|-----|----|------|------|
| 2021 | FCL Twins | 1-0 | 0.00 | 2 | 0 | 0 | 0 | 0 | 5.0 | 1 | 0 | 0 | 0 | 0 | 0 | 8 | 0 | 14.4 | .063 |
| | Fort Myers | 0-0 | 10.80 | 2 | 0 | 0 | 0 | 0 | 3.1 | 2 | 5 | 4 | 0 | 0 | 4 | 4 | 0 | 10.8 | .167 |
| 2022 | Fort Myers | 2-1 | 1.50 | 5 | 5 | 0 | 0 | 0 | 24.0 | 12 | 5 | 4 | 1 | 1 | 6 | 33 | 1 | 12.4 | .148 |
| | Cedar Rapids | 7-3 | 2.71 | 16 | 13 | 0 | 0 | 0 | 79.2 | 67 | 29 | 24 | 5 | 5 | 28 | 75 | 5 | 8.5 | .233 |
| Minor | League Totals | 10-4 | 2.57 | 25 | 18 | 0 | 0 | 0 | 112.0 | 82 | 39 | 32 | 6 | 6 | 38 | 120 | 6 | 9.6 | .207 |

FUNDERBURK, KODY

PITCHER

SIGNED BY: Trevor Brown
SCHOOL: Dallas Baptist University (TX)
HOW OBTAINED: Selected by Twins in 15th round of 2018 First-Year Player Draft.

2022: Spent the season with Double-A Wichita, going 10-5, 2.94 ERA (107.0 IP, 35 ER) with 44 walks & 103 strikeouts in 32 games (17 starts)...named Double-A All-Star with Wichita...2021: Split the season between High-A Cedar Rapids and Double-A Wichita, went 4-3, 2.55 ERA (67 IP, 26 ER) with 28 walks and 82 strikeouts in 18 games (10 starts)...named Twins minor league Pitcher of the Week on September 5...appeared in the Arizona Fall League for the Scottsdale Scorpions, went 3-2, 6.11 ERA (17.2 IP, 12 ER) with six walks and 22 strikeouts in six games (all starts).

| YEAR | TEAM | W-L | ERA | G | GS | CG | SHO | SV | IP | Н | R | ER | HR | HB | BB | SO | WP | K/9 | BAA |
|-------|---------------|-------|------|----|----|----|-----|-------|----------|-------|------|----|----|----|-----|-----|----|------|------|
| 2018 | Elizabethton | 2-1 | 4.93 | 10 | 9 | 0 | 0 | 0 | 34.2 | 45 | 20 | 19 | 2 | 3 | 15 | 32 | 5 | 8.3 | .324 |
| 2019 | Cedar Rapids | 1-3 | 4.68 | 12 | 10 | 0 | 0 | 0 | 50.0 | 46 | 30 | 26 | 1 | 4 | 25 | 55 | 9 | 9.9 | .241 |
| | Fort Myers | 0-0 | 0.00 | 1 | 0 | 0 | 0 | 0 | 3.1 | 2 | 0 | 0 | 0 | 0 | 1 | 2 | 0 | 5.4 | .167 |
| 2020 | | | | | | | N | O SEA | SON - DI | D NOT | PLAY | | | | | | | | |
| 2021 | Cedar Rapids | 1-3 | 3.18 | 11 | 10 | 0 | 0 | 1 | 45.1 | 33 | 19 | 16 | 1 | 3 | 21 | 59 | 5 | 11.7 | .199 |
| | Wichita | 3-0 | 1.25 | 7 | 0 | 0 | 0 | 3 | 21.2 | 13 | 7 | 3 | 1 | 1 | 7 | 23 | 1 | 9.6 | .169 |
| 2022 | Wichita | 10-5 | 2.94 | 32 | 17 | 0 | 0 | 0 | 107.0 | 98 | 39 | 35 | 8 | 7 | 44 | 103 | 2 | 8.7 | .244 |
| Minor | League Totals | 17-12 | 3.40 | 73 | 46 | 0 | 0 | 4 | 262.0 | 237 | 115 | 99 | 13 | 18 | 113 | 274 | 22 | 9.4 | .240 |

GARCIA, JOEL PITCHER

HEIGHT: 6-2 BATS: R BORN: 4/16/2006 IN EI Tigre, Venzuela

WEIGHT: 130 THROWS: R RESIDES: --

SIGNED BY: - - SCHOOL: - -

HOW OBTAINED: Signed as an undrafted free agent on December 13,

GARCIA, REYNEL PITCHER

HEIGHT: 6-1 BATS: R BORN: 8/15/2006 in Maracaibo, Venzuela

WEIGHT: 170 THROWS: R RESIDES: - -

SIGNED BY: Marlon Nava SCHOOL: - -

HOW OBTAINED: Signed as an undrafted free agent on February 8. 2023.

GARLICK, KYLE OUTFIELDER

See Pages 105-106

GARRY JR., WILLIE JOE OUTFIELDER

HEIGHT: 6-2 BORN: 5/29/2000 in Pascagoula, MS RESIDES: - -

WEIGHT: 182 THROWS: L SIGNED BY: Derrick Dunbar SCHOOL: Pascagoula High School (MS)

HOW OBTAINED: Selected by Twins in 9th round of 2018 First-Year Player Draft.

PERSONAL: Favorite movies are Ride Along 1 & 2, favorite musical artist is NBA Young Boy and favorite TV show is Game of Thrones.

| LILOU | TIPLE I GVOTILO IIIOVICO GI | C Itiac / | 10115 1 1 | x 2, 10 v | OTTEC III | u Sioui c | 11113113 | INDIT TO | ang Do | y uniu ic | A OTTEC I | 1 1 3110 | W IS dull | 10 01 1111 | 01100. | | | | |
|-------|-----------------------------|-----------|-----------|-----------|-----------|-----------|----------|----------|--------|-----------|-----------|----------|-----------|------------|--------|----|----|------|------|
| YEAR | TEAM | AVG | G | AB | R | Н | 2B | 3B | HR | RBI | SH | SF | HBP | BB | SO | SB | CS | OBP | OPS |
| 2018 | GCL Twins | .160 | 33 | 81 | 13 | 13 | 4 | 0 | 0 | 5 | 1 | 1 | 4 | 8 | 28 | 5 | 2 | .266 | .476 |
| 2019 | Elizabethton | .228 | 55 | 197 | 31 | 45 | 6 | 3 | 5 | 23 | 1 | 1 | 6 | 15 | 61 | 5 | 3 | .301 | .667 |
| 2020 | | | | | | | N(| SEAS | 0N - D | ID NOT | PLAY | | | | | | | | |
| 2021 | Fort Myers | .197 | 95 | 294 | 44 | 58 | 7 | 6 | 4 | 31 | 0 | 2 | 5 | 38 | 112 | 24 | 6 | .298 | .601 |
| 2022 | FCL Twins | .150 | 5 | 20 | 1 | 3 | 0 | 0 | 0 | 2 | 0 | 0 | 0 | 2 | 8 | 2 | 0 | .227 | .377 |
| | Cedar Rapids | .210 | 60 | 181 | 32 | 38 | 10 | 6 | 2 | 14 | 4 | 0 | 4 | 31 | 68 | 15 | 4 | .338 | .703 |
| Minor | League Totals | .204 | 248 | 773 | 121 | 157 | 27 | 15 | 11 | 75 | 6 | 4 | 19 | 94 | 277 | 51 | 15 | .303 | .623 |

GERMAN, OSIRIS PITCHER

HEIGHT: 6-1 BATS- R BORN: 11/2/1998 in San Cristobal, DR WEIGHT: 170 THROWS: R RESIDES: San Cristobal, DR

SIGNED BY: Fred Guerrero SCHOOL - -

HOW OBTAINED: Signed as an undrafted free agent, July 2, 2016. K/9 W-L ERA CG ΙÞ Н HR ΗВ RR WP YEAR TEAM G GS SHO SV R FR Sn BAA 2017 **DSL Twins** 1-2 3.13 15 3 0 0 0 31.2 22 14 11 0 6 11 30 2 8.5 204 **DSL Twins** 0-1 2.53 3 2 0 0 0 10.2 9 5 3 0 0 5 16 13.5 .225 2-2 2.57 17 0 0 0 21.0 21 8 3 4 23 2 9.9 273 GCL Twins 2 6 2019 3-1 0 0 0 37.2 30 14 13 10 10 47 3 11.2 .221 Elizabethton 3.11 16 0 3 2020 NO SEASON - DID NOT PLAY 2021 3 31.2 11 2 Fort Myers 18 0 0 18 8 4 49 13.9 .162 2-2 20 0 0 0 27.2 29 2 11 41 5 13.3 257 Cedar Rapids 4 55 16 14 0 214 2022 Cedar Rapids 0 - 01.17 6 0 0 5 7.2 6 1 1 0 0 0 10 0 11.7 3-3 37 0 0 2 5 5 17 4 96 258 Wichita 3 33 1 46.0 46 19 49

GERVIS, DENYERBE RUBEN **INFIELDER**

ጸጸ

181

14

28 71 265 18

73

11.1 229

HEIGHT: 5-8 BATS: S BORN: 9/5/2003 in Chivacoa, Venzuela WFIGHT- 139 THRNWS- R RESIDES: Chivacoa, Venzuela

0

0 13 214.0

SIGNED BY: -SCHOOL: -

11-11

3.07 132 6

Minor League Totals

HOW OBTAINED: Signed as an undrafted free agent, January 15, 2021

YEAR AVG G AB R 3B HR RBI SH SF HRP BB SO SB CS OBP OPS 83 0 0 14 28 9 307 .536 2021 DSL Twins .193 8 16 10 3 1 3 2022 DSL Twins 272 42 114 21 31 5 3 12 0 17 30 8 368 763 Minor League Totals .239 197 29 Δ 22 2 31 .667 74 47 ĥ Λ 4 58 17 10 342

GRACE JR., REGI PITCHER

HEIGHT: 6-2 BATS: I BORN: 12/10/1999 in Madison, MS

WEIGHT: 215 THROWS: R RESIDES: Madison, MS

SIGNED BY: Derrick Dunbar SCHOOL: Madison Central High School (MS) HOW OBTAINED: Selected by Twins in 10th round of 2018 First-Year Player Draft.

PERSONAL: Would have been an accountant if he wasn't a baseball player...favorite food is tacos and favorite movie is Old Dogs

WP YEAR TEAM W-L ERA G GS CG SH SV ΙP Н R ER HR HBP RR SO K/9 BAA 2018 GCL Twins 2-1 5.06 6 0 10.2 13 9 0 8 6.8 0 6 4 1 2019 2 1-2 21.0 9 264 GCL Twins 5.14 6 5 0 0 0 14 24 6 10.3 2020 NO SEASON-DID NOT PLAY 2021 FCL Twins 0-0 0.00 1 0 0 0 0 2.0 0 0 0 0 0 0 3 0 13.5 .000 1-0 2 76 8 0 n 0 29 1 9 9 3 5 5 98 190 Fort Myers 8 20 11 32 0 2022 0-0 0.00 1 N 0 0 0 1.0 1 0 0 0 0 0 1 9.0 .333 FCL Twins Fort Myers 4-3 4.45 33 3 0 0 2 56.2 36 28 Δ 6 27 74 Δ 11.8 .264 Cedar Rapids 0 0 0-0 13.50 3 0 0 0 0 2.2 6 5 4 3 3 10.1 .462 Minor League Totals 8-6 4.31 17 123.1 123 73 145 16 10.6 255

GRANT, HAROLD FELIX INFIELDER

HEIGHT: 5-11 RATS: R BORN: 10/29/2004 in Barcelona, Spain

WEIGHT: 160 THROWS: R RESIDES: Boca Chica, DR SIGNED BY: Fred Guerrero SCHOOL: - -

HOW OBTAINED: Signed as an undrafted free agent, January 15, 2021

G ЗR HR RRI СH ٩ HRE RR CS NRP OPS YEAR TEAM AVG AR R Н ςn SB .298 .841 2022 DSL Twins 45 36 6 3 3 0 2 14 36 8 Minor League Totals .298 45 121 22 36 6 3 3 23 0 2 14 36 10 8 370 .841

BATS- I BORN: 5/30/1998 in Springfield, OH WFIGHT: 205 THRNWS- R RESIDES: Springfield, OH

SIGNED BY: Nick Venuto SCHOOL: Wright State University (OH) HOW OBTAINED: Selected by Twins in 4th Round of 2019 First-Year Player Draft.

2022: Split the season between High-A Cedar Rapids and Double-A Wichita, batting .237 (104-for-439) with 14 doubles, one triple, 17 home runs, 68 RBI, 50 walks, 13 stolen bases, 63 runs scored and a .726 OPS in 120 games...2021: Spent the season in High-A Cedar Rapids, hitting .212 (91-for-429) with 61 runs scored, 13 doubles, three triples, 11 home runs, 51 RBI, 53 walks and a .665 OPS in 113 games...2020: The 2020 minor league season was cancelled due to Covid-19...2019: Began professional career at the Rookie level where he played 57 games with Elizabethton between June 19 and August 28 before being transferred to Low-A Cedar Rapids, where he played in only four games between August 30 and September 2...ended the season with a 10-game hitting streak, batting .341 (14-for-41) with three doubles, two homers and seven RBI during the run.

| YEAR | TEAM | AVG | G | AB | R | Н | 2B | 3B | HR | RBI | SH | SF | HBP | BB | SO | SB | CS | OBP | OPS |
|-------|---------------|------|-----|------|-----|-----|----|-------|--------|--------|------|----|-----|-----|-----|----|----|------|------|
| 2019 | Elizabethton | .255 | 57 | 218 | 34 | 49 | 15 | 0 | 11 | 36 | 1 | 1 | 7 | 30 | 53 | 4 | 1 | .336 | .781 |
| | Cedar Rapids | .313 | 4 | 16 | 0 | 5 | 0 | 0 | 0 | 1 | 0 | 0 | 1 | 0 | 7 | 0 | 0 | .353 | .665 |
| 2020 | | | | | | | N(| SEAS(| 0N - D | ID NOT | PLAY | | | | | | | | |
| 2021 | Cedar Rapids | .212 | 113 | 429 | 61 | 91 | 13 | 3 | 11 | 51 | 0 | 2 | 17 | 53 | 142 | 5 | 1 | .321 | .655 |
| 2022 | Cedar Rapids | .245 | 113 | 417 | 61 | 102 | 14 | 1 | 16 | 67 | 0 | 1 | 16 | 46 | 155 | 13 | 5 | .342 | .740 |
| | Wichita | .091 | 7 | 22 | 2 | 2 | 0 | 0 | 1 | 1 | 0 | 0 | 0 | 4 | 10 | 0 | 0 | .231 | .458 |
| Minor | League Totals | .226 | 294 | 1102 | 158 | 249 | 42 | 4 | 39 | 156 | 1 | 4 | 41 | 133 | 367 | 22 | 7 | .330 | .707 |

GREINER, GRAYSON

CATCHER

PITCHER

See Pages XX

GRIFFITH, OWEN SINCLAIR HEIGHT: 6-1 BATS- R

BORN: 2/6/1998 in Aiken, SC RESIDES: Aiken, SC

WFIGHT: 195 THRNWS- R SIGNED BY: Matt Williams

SCHOOL: Clemson University

HOW OBTAINED: Selected by Twins in 20th round of 2019 First-Year Player Draft.

AMATEUR CAREER: Played three seasons at Clemson University from 2017-2019...used as Tigers' reliever in 2018 and 2019...named number 99 freshman in the nation in the preseason by Perfect Game and number 20 freshman in the ACC in the preseason by Perfect Game in 2017...played for Brewster in the Cape Cod League in the summer of 2018...PERSONAL: Played prep ball at South Aiken High School in Aiken, SC, where he was number three player in South Carolina by Perfect Game, number one pitcher in South Carolina by Perfect Game...lettered three times in baseball and two times in football.

| YEAR | TEAM | W-L | ERA | G | GS | CG | SHO | SV | IP | Н | R | ER | HR | НВ | BB | SO | WP | K/9 | BAA |
|-------|---------------|-----|------|----|----|----|-----|--------|------------|--------|------|----|----|----|----|----|----|------|------|
| 2019 | Elizabethton | 0-0 | 0.77 | 7 | 1 | 0 | 0 | 1 | 11.2 | 7 | 1 | 1 | 0 | 0 | 6 | 15 | 0 | 11.6 | .184 |
| 2020 | | | | | | | N | 0 SEAS | SON - DIE | NOT F | PLAY | | | | | | | | |
| 2021 | Cedar Rapids | 4-3 | 6.35 | 19 | 1 | 0 | 0 | 1 | 28.1 | 33 | 22 | 20 | 2 | 2 | 13 | 38 | 1 | 12.1 | .284 |
| 2022 | Cedar Rapids | | | | | | II. | IJUREI | D LIST - D | ID NOT | PLAY | | | | | | | | |
| Minor | League Totals | 4-3 | 4.73 | 26 | 2 | 0 | 0 | 2 | 40.0 | 40 | 23 | 21 | 2 | 2 | 19 | 38 | 1 | 11.9 | .260 |

GROSS, BENJAMIN WILLIAM (BEN)

PITCHER

HEIGHT: 6-1 BATS: R BORN: 10/5/1996 in La Jolla, CA WFIGHT: 210 THRNWS- R RESIDES: Cranbury, NJ

SIGNED BY: Matt Williams SCHOOL: Duke University

HOW OBTAINED: Selected by Twins in 10th round of 2019 First-Year Player Draft.

2022: Spent the season with Double-A Wichita, going 3-1, 4.03 ERA (22.1 IP, 10 ER) with 15 walks and 23 strikeouts in 10 games (3 starts)...2021: Split the season between High-A Cedar Rapids and Double-A Wichita, went 5-4, 4.06 ERA (95.1 IP, 43 ER) with 32 walks and 122 strikeouts in 21 games (17 starts)...named Twins minor league Pitcher of the Week on August 15...named to High-A Central All-Star team after season... AMATEUR CAREER: Pitched collegiately at Princeton University from 2016-18 and named 2018 second team All-lvy League... pitched for Duke University in 2019...led Blue Devils in wins (8-4)...ranked ninth in the ACC in opposing batting average, limiting opposing hitters to a .232 (63-272) mark...named to 2019 NCAA Morgantown Regional All-Tournament Team...PERSONAL: Attended Princeton High School in Princeton, NJ where he graduated with honors and was an AP Scholar.

| YEAR | TEAM | W-L | ERA | G | GS | CG | SHO | SV | IP | Н | R | ER | HR | HB | BB | SO | WP | K/9 | BAA |
|-------|---------------|------|------|----|----|----|-----|-------|----------|-------|------|----|----|----|----|-----|----|------|------|
| 2019 | Elizabethton | 3-3 | 4.30 | 11 | 11 | 0 | 0 | 0 | 52.1 | 56 | 30 | 25 | 3 | 3 | 14 | 49 | 9 | 8.4 | .273 |
| 2020 | | | | | | | N | 0 SEA | SON - DI | D NOT | PLAY | | | | | | | | |
| 2021 | Cedar Rapids | 5-2 | 3.62 | 17 | 16 | 0 | 0 | 0 | 82.0 | 79 | 42 | 33 | 9 | 1 | 23 | 106 | 2 | 11.6 | .243 |
| | Wichita | 0-2 | 6.75 | 4 | 1 | 0 | 0 | 0 | 13.1 | 20 | 11 | 10 | 1 | 0 | 9 | 16 | 2 | 10.8 | .377 |
| 2022 | Wichita | 3-1 | 4.03 | 10 | 3 | 0 | 0 | 0 | 22.1 | 22 | 17 | 10 | 2 | 3 | 15 | 23 | 1 | 9.3 | .262 |
| Minor | League Totals | 11-8 | 4.13 | 42 | 31 | 0 | 0 | 0 | 170.0 | 177 | 100 | 78 | 15 | 7 | 61 | 194 | 14 | 10.3 | .265 |

GUTIERREZ, CARLOS DANIEL HEIGHT: 6-3 BATS: R

PITCHER

BORN: 1/16/2000 in San Felipe, Venzuela WEIGHT: 180 THROWS: R RESIDES: San Felipe, Venzuela SIGNED BY: Fred Guerrero SCHOOL - -

HOW OBTAINED: Signed as an undrafted free agent, August 28, 2018.

2022: Missed entire season with left knee (patella) tendinitis.

| YEAR | TEAM | W-L | ERA | G | GS | CG | SHO | SV | IP | Н | R | ER | HR | HB | BB | SO | WP | K/9 | BAA |
|-------|---------------|-----|------|----|----|-----|-------|--------|----------|--------|----|----|----|----|----|----|----|------|------|
| 2019 | DSL Twins | 2-1 | 5.73 | 15 | 4 | 0 | 0 | 0 | 44.0 | 49 | 36 | 28 | 5 | 4 | 11 | 43 | 7 | 8.8 | .275 |
| 2021 | DSL Twins | 2-4 | 4.05 | 14 | 4 | 0 | 0 | 0 | 46.2 | 30 | 27 | 21 | 0 | 2 | 19 | 53 | 12 | 10.2 | .175 |
| 2022 | | | | | | - 1 | NJURE | D LIST | - DID NO | T PLAY | 1 | | | | | | | | |
| Minor | League Totals | 4-5 | 4.86 | 29 | 8 | 0 | 0 | 0 | 90.2 | 79 | 63 | 49 | 5 | 6 | 30 | 96 | 19 | 9.5 | .226 |

See Page 118

PITCHER HERNANDEZ, CRISTIAN

HEIGHT: 6-1 BATS: R BORN: 1/8/2005 in New York, NY

WEIGHT: 185 THROWS: R RESIDES: - -

SIGNED BY: Manuel Luciano SCHOOL: - -

HOW OBTAINED: Signed as an undrafted free agent on January 16, 2023.

HERNANDEZ, JUAN **INFIELDER**

HEIGHT: 6-1 BATS: R BORN: 2/11/2006 in Margarita, Venzuela

WEIGHT: 180 THROWS: R RESIDES: - -SIGNED BY: Oswaldo Troconis SCHOOL: - -

HOW OBTAINED: Signed as an undrafted free agent on January 15, 2023

HERRERA, YILBER MANUEL **INFIELDER**

HEIGHT: 5-11 BATS: S BORN: 1/15/2005 in Bani. DR WEIGHT: 145 THROWS: R RESIDES: Bani, DR

SIGNED BY: Fred Guerrero SCHOOL - -

HOW OBTAINED: Signed as an undrafted free agent, January 15, 2022

2B 3B HR RBI SH SF HBP BB SO SB OBP OPS YEAR TEAM ΔVG ΔR 2.3 G R н 121 21 10 10 3/19 659 2022 DSI Twins 13 116 15 6 3 1 2 1 30 6 Minor League Totals .181 43 116 15 21 6 11 0 2 1 30 40 10 6 349 .659

HICKS, JACKSON HAWK PITCHER HEIGHT: 6-3 BATS: R BORN: 2/15/1998 in Chapel Hill, NC

WEIGHT, 225 THROWS: R RESIDES: -

SIGNED BY- -SCHOOL: University of North Carolina at Chapel Hill

HOW OBTAINED: Signed as a minor league free agent, July 28, 2021

YEAR TEAM W-L ERA G GS CG SH SV ΙP Н R ER HR ΗВ BB SO WP K/9 BAA 2021 FCL Twins 0_2 7.07 5 0 0 14.0 16 11 0 16 1 10.3 .271 1 0 0 0.0 0-0 0.00 0 0 0 0 1.000 Fort Myers 0.0 U 2 98 3 6 2022 Fort Myers 5-3 36 0 0 51.1 45 32 17 1 22 58 102 226 5-5 3.99 42 2 0 0 0 48 29 3 4 74 7 10.2 .239 Minor League Totals 65.1 62 25

HIDALGO, ALEJANDRO **PITCHER**

HEIGHT: 6-1 BATS- R BORN: 5/22/2003 in Maracay, Venzuela WFIGHT: 160 THROWS: R

SIGNED BY: Andres Garcia, Joel Chicarelli, Aneudi Mercado, Rusbell Cabrera (Angels) SCHOOL: - -HOW OBTAINED: Trade with Los Angeles-AL in exchange for IF Gio Urshela on November 18, 2022.

2023: Ranked as 23rd-best prospect in Twins system entering 2023, by MLB.com

YEAR TEAM W-L **ERA** GS CG SH IP Н R ER HR HB BB SO WP K/9 BAA 2021 **ACL Angels** 3-2 4 67 6 0 0 0 27.0 26 18 14 6 1 9 31 2 10.3 241 Inland Empire 0-3 4.62 10 0 0 0 39.0 34 21 20 3 4 4 13.4 .225 2022 10 19 58 Minor League Totals 3-5 4.64 16 0 0 0 39 34 9 5 89 6 12.1 .232 17 66 0 ĥΠ 28

HOLLAND, WILLIAM CHRISTOPHER (WILL)

INFIELDER

HEIGHT: 5-10 BATS: R BORN: 4/18/1998 in Atlanta, GA WEIGHT: 181 THROWS: R RESIDES: Lawrenceville GA

SIGNED BY: Jack Powell SCHOOL: Auburn University

HOW OBTAINED: Selected by Twins in 5th Round of 2019 First-Year Player Draft.

2022: Split the season between High-A Cedar Rapids and Double-A Wichita, batting .227 (85-for-374) with 13 doubles, six triples, nine home runs, 49 RBI, 66 runs scored, 32 stolen bases and a .705 OPS in 116 games...2021: Spent the season with Low-A Fort Myers, hitting .214 (54-for-252) with 40 runs scored, 15 doubles, 10 home runs, 27 RBI, 19 stolen bases and a .736 OPS in 76 games...2020: Ranked as the 19th-best prospect in the Twins farm system by MLB.com...the 2020 minor league season was cancelled due to Covid-19...2019: Played his first professional season with Rookie-Elizabethton...AMATEUR CAREER: Played three seasons at Auburn University from 2017-19...as a junior in 2019, was a preseason All-American by Perfect Game (second team), D1 Baseball (third team) and NCBWA (third team) as well as a member of the Golden Spikes Award Preseason watch list...entered 2019 as the No. 8 college prospect and No. 17 overall prospect by Baseball America...as sophomore in 2018, named Second Team All-SEC, First Team All-South Region by the ABCA and a semifinalist for the Brooks Wallace Award presented to the nation's best shortstop...became the first Auburn shortstop to earn All-SEC honors since 2011...led the team with 61 runs scored – good for a tie for fourth in the SEC – and tied for the team lead with 78 hits...ranked second on the team in batting average (.313), on-base percentage (.406), slugging percentage (.530), doubles (18) and RBI (52) and tied for second in home runs (12)...PERSONAL: Attended Collins Hill High School in Suwanee, GA...honorable mention Rawlings-Perfect Game All-American...Southeast-All Region 2nd team...2014-2015 Underclass honorable mention...ranked No. 99 in Georgia...ranked top 500 player nationally...played for Team Elite Prime...played in Gwinnett County All-Star Game...Georgia Class 6A All-State honoree...member of USA Baseball 15U program in 2013...favorite restaurant is Fogo de Chão, favorite musical artist is Future and favorite TV show is Breaking Bad.

| YEAR | TEAM | AVG | G | AB | R | Н | 2B | 3B | HR | RBI | SH | SF | HBP | BB | SO | SB | CS | OBP | OPS |
|-------|---------------|------|-----|-----|-----|-----|----|--------|--------|--------|------|----|-----|-----|-----|----|----|------|------|
| 2019 | Elizabethton | .192 | 36 | 125 | 22 | 24 | 2 | 0 | 7 | 16 | 1 | 0 | 5 | 14 | 44 | 8 | 1 | .299 | .675 |
| 2020 | | | | | | | NO |) SEAS | ON - D | ID NOT | PLAY | | | | | | | | |
| 2021 | Fort Myers | .214 | 76 | 252 | 40 | 54 | 15 | 1 | 10 | 27 | 1 | 0 | 13 | 33 | 99 | 19 | 5 | .336 | .736 |
| 2022 | Cedar Rapids | .225 | 85 | 276 | 45 | 62 | 12 | 4 | 6 | 35 | 1 | 4 | 7 | 39 | 98 | 21 | 4 | .331 | .693 |
| | Wichita | .235 | 31 | 98 | 21 | 23 | 1 | 2 | 3 | 14 | 0 | 0 | 2 | 17 | 39 | 11 | 2 | .359 | .737 |
| Minor | League Totals | .217 | 228 | 751 | 128 | 163 | 30 | 7 | 26 | 92 | 3 | 4 | 27 | 103 | 280 | 59 | 12 | .331 | .710 |

HOUGHTON, MADDUX SCOTT

HEIGHT: 5-11 BATS: R WEIGHT: 190 THROWS: R

SCHOOL: Lipscomb University (TN) SIGNED BY: - -

HOW OBTAINED: Signed as an undrafted free agent, January 30, 2023.

CATCHER

ISOLA, ALEXANDER CLAY (ALEX)

HEIGHT: 6-1 BATS: R WEIGHT: 215 THROWS: R

SCHOOL: Texas Christian University

SIGNED BY: Trevor Brown HOW OBTAINED: Selected by Twins in 29th round of 2019 First-Year Player Draft.

2022: Split the season between Rookie FCL Twins (rehab) and Double-A Wichita, batting .282 (61-for-216) with nine doubles, 11 home runs, 43 RBI, 35 walks, 35 runs scored and a .856 OPS in 61 games...named winner of the Harmon Killebrew Award representing Wichita, this was his second-straight year being recognized after winning the award on 2021 with Cedar Rapids...he was recognized by the Wind Surge front office as a strong advocate for the team, its fans and the entire Wichita community...2021: Participated in Twins spring training as minor league depth player...spent entire minor league season with the Kernels, his first full professional campaign, hitting .243 (88-for-362) with 15 doubles, 17 home runs, 52 RBI, 47 runs scored and 53 walks in 98 games...named Twins minor league Player of the Week on September 12, after hitting .417 (10-for-24) with five home runs, eight RBI, a 1.042 slugging percentage and a 1.458 OPS...named the winner of the Harmon Killebrew Award for minor league community service, representing High-A Cedar Rapids...he volunteered with the local Meals on Wheels chapter during the season, delivering meals to those in need in his free time and encouraging his teammates to do the same.

BORN: 2/23/1999 in Dalton, GA

BORN: 7/22/1998 in Greenbrae, CA

RESIDES: Dalton, GA

RESIDES: Lincoln, CA

| YEAR | TEAM | AVG | G | AB | R | Н | 2B | 3B | HR | RBI | SH | SF | HBP | BB | SO | SB | CS | OBP | OPS |
|-------|---------------|------|-----|-----|----|-----|----|--------|--------|--------|------|----|-----|----|-----|----|----|------|-------|
| 2019 | Elizabethton | .400 | 7 | 25 | 7 | 10 | 2 | 0 | 1 | 8 | 0 | 1 | 2 | 0 | 10 | 1 | 0 | .429 | 1.029 |
| | Cedar Rapids | .268 | 18 | 56 | 7 | 15 | 3 | 0 | 2 | 9 | 0 | 1 | 0 | 5 | 9 | 0 | 0 | .323 | .751 |
| 2020 | | | | | | | N(|) SEAS | ON - D | ID NOT | PLAY | | | | | | | | |
| 2021 | Cedar Rapids | .243 | 98 | 362 | 47 | 88 | 15 | 0 | 17 | 52 | 0 | 1 | 2 | 53 | 89 | 1 | 0 | .342 | .767 |
| 2022 | FCL Twins | .167 | 3 | 6 | 2 | 1 | 0 | 0 | 1 | 3 | 0 | 0 | 0 | 3 | 2 | 0 | 0 | .444 | 1.111 |
| | Wichita | .286 | 58 | 210 | 33 | 60 | 9 | 0 | 10 | 40 | 0 | 4 | 1 | 32 | 45 | 0 | 1 | .377 | .848 |
| Minor | League Totals | .264 | 184 | 659 | 96 | 174 | 29 | 0 | 31 | 112 | 0 | 7 | 5 | 93 | 155 | 2 | 1 | .356 | .805 |

JIMENEZ, ARGENIS ARMANDO

OUTFIELDER

HEIGHT: 5-11 BATS: R BORN: 4/21/2003 in San Jose de Guanipa, Venzuela

THROWS. R WEIGHT: 160 RESIDES: Venezuela

SIGNED BY: -SCHOOL: -HOW OBTAINED: Signed as an undrafted free agent, July 3, 2019.

2022: Missed entire season after undergoing left ankle surgery in late April.

| YEAR TEAM | AVG | G | AB | R | Н | 2B | 3B | HR | RBI | SH | SF | HBP | BB | SO | SB | CS | OBP | OPS |
|---------------------|------|----|----|---|----|--------|---------|--------|--------|----|----|-----|----|----|----|----|------|------|
| 2020 DSL Twins | | | | | N | O SEAS | SON - D | ID NOT | PLAY | | | | | | | | | |
| 2021 FCL Twins | .136 | 28 | 81 | 5 | 11 | 2 | 2 | 1 | 5 | 0 | 0 | 1 | 7 | 28 | 3 | 1 | .213 | .460 |
| 2022 | | | | | IN | JURED | LIST - | DID NO | T PLAY | | | | | | | | | |
| Minor League Totals | .136 | 28 | 81 | 5 | 11 | 2 | 2 | 1 | 5 | 0 | 0 | 1 | 7 | 28 | 3 | 1 | .213 | .460 |

PITCHER JONES, KYLE

HEIGHT: 6-1 BATS: L BORN: 2/7/2000 in St. Clair Shores, MI

WEIGHT: 200 THROWS: R RESIDES: St. Clair Shores, MI SIGNED BY: Nick Venuto SCHOOL: University of Toledo

HOW OBTAINED: Selected by Twins in 7th round of 2022 First-Year Player Draft.

CG SHO YEAR TEAM W-L ERA G GS SV IP Н R ER HR HB BB SO WP K/9 BAA 2022 FCL Twins 0-0 0.00 1 0 0 0 0 1.0 0 0 0 0 0 0 0 0 0.0 .000 Fort Myers 1-0 0.00 0 0 0 0 3.0 2 0 0 0 0 0 5 0 15.0 .182 **Minor League Totals** 1-0 0.00 2 0 0 0 n 4.0 2 Λ Λ 0 0 0 5 0 11.3 .143

KELLY, DALTON J. **INFIELDER**

HEIGHT: 6-3 BATS: L BORN: 8/4/1994 in Redding, CA WEIGHT: 200 THROWS: L RESIDES: - -

SIGNED BY: - -SCHOOL: University of California, Santa Barbara

| HOW 0 | BTAINED: Signed as | an undrafte | ed free | agent, I | Februar | y 9, 202 | 23. | | | | | | | | | | | | |
|-------|--------------------|-------------|---------|----------|---------|----------|-----|----|----|-----|----|----|-----|-----|-----|-----|----|------|------|
| YEAR | TEAM | AVG | G | AB | R | Н | 2B | 3B | HR | RBI | SH | SF | HBP | BB | SO | SB | CS | OBP | OPS |
| 2015 | AZL Mariners | .219 | 31 | 96 | 23 | 21 | 3 | 4 | 0 | 11 | 1 | 0 | 2 | 24 | 35 | 10 | 0 | .385 | .718 |
| 2016 | Clinton | .293 | 130 | 481 | 70 | 141 | 30 | 4 | 7 | 58 | 4 | 5 | 11 | 63 | 114 | 21 | 10 | .384 | .800 |
| 2017 | Charlotte | .305 | 69 | 236 | 39 | 72 | 17 | 1 | 3 | 32 | 4 | 2 | 5 | 29 | 55 | 5 | 8 | .390 | .801 |
| | Montgomery | .302 | 53 | 192 | 34 | 58 | 18 | 1 | 7 | 35 | 2 | 1 | 6 | 30 | 58 | 6 | 1 | .411 | .926 |
| 2018 | Montgomery | .228 | 121 | 417 | 72 | 95 | 24 | 2 | 5 | 47 | 1 | 2 | 8 | 65 | 102 | 22 | 2 | .341 | .672 |
| 2019 | Montgomery | .278 | 49 | 162 | 27 | 45 | 7 | 0 | 3 | 17 | 0 | 0 | 7 | 36 | 43 | 7 | 5 | .429 | .806 |
| | Durham | .283 | 73 | 258 | 43 | 73 | 13 | 1 | 7 | 29 | 0 | 3 | 4 | 33 | 75 | 5 | 1 | .369 | .791 |
| 2021 | Durham | .244 | 110 | 377 | 69 | 92 | 20 | 0 | 27 | 74 | 0 | 6 | 5 | 60 | 129 | 17 | 3 | .350 | .862 |
| 2022 | Las Vegas | .219 | 98 | 310 | 49 | 68 | 12 | 2 | 15 | 48 | 0 | 0 | 6 | 44 | 118 | 7 | 3 | .328 | .744 |
| Minor | League Totals | .263 | 734 | 2529 | 426 | 665 | 144 | 15 | 73 | 351 | 12 | 19 | 54 | 384 | 729 | 100 | 33 | .369 | .787 |

KEIRSEY, DASHAWN ROBERT JR.

OUTFIELDER

HEIGHT: 6-2 BATS- I BORN: 5/13/1997 in San Diego, CA WEIGHT: 195 I -2WNAHT RESIDES: San Diego, CA

SIGNED BY: Andrew Ayers SCHOOL: University of Utah HOW OBTAINED: Selected by Twins in 4th round of 2018 First-Year Player Draft.

2022: Spent the season with Double-A Wichita, batting .271 (115-for-425) with 26 doubles, three triples, seven home runs, 48 RBI, 32 walks, 61 runs scored, 42 stolen bases and a .724 OPS in 121 games...2021; Split the season between Rookie FCL and High-A Cedar Rapids, hitting .211 (32-for-152) with 21 runs scored, four doubles, four triples, seven home runs, 24 RBI, 18 walks, 11 stolen bases and a .733 OPS in 48 games...2020: The 2020 minor league season was cancelled due to Covid-19...2019: Split the season between Rookie-Elizabethton (7 games) and Low-A Cedar Rapids (36 games), hitting .150 (22-for-147) with 13 runs scored, one double, one triple, 14 RBI and 24 walks in 43 games...placed on the 7-day IL on May 12 and reactivated on August 10...2018: Began first professional season with Rookie-Elizabethton...batted .368 (7-for-19) across his first four career games...from July 1-August 2, hit .383 (18-for-47) with five doubles, seven walks and 10 RBI... AMATEUR: First team All-Pac 12 selection in all three years played at Utah...three-time Pac 12 All-Defensive Team selection...in 2018, led the Pac-12 in doubles (23), third in average (.386), tied for third in hits (78) and tied for sixth in triples (five)...ranked 19th in the country in average...22 multi-hit games in 2018, led the team... named Louisville Slugger Freshman All-American in 2016...first Utah selection to Pac-12 All-Defensive Team since joining the conference...First-Team All-East County as a senior at Helix Charter High School...also earned first team all-league and all-county as a wide receiver in football...PERSONAL: Majored in financial planning

| 40 4 00 | onior at monk onartor | | ,,,,,, | 0000 | | · | .ouguo | aa a | oouncy | uo u | | | | | | ajoroa | | o.a. p.c | |
|---------|-----------------------|------|--------|------|-----|-----|--------|--------|--------|--------|------|----|-----|----|-----|--------|----|----------|------|
| YEAR | TEAM | AVG | G | AB | R | Н | 2B | 3B | HR | RBI | SH | SF | HBP | BB | SO | SB | CS | OBP | OPS |
| 2018 | Elizabethton | .301 | 26 | 103 | 20 | 31 | 7 | 3 | 0 | 13 | 0 | 1 | 0 | 12 | 20 | 4 | 1 | .371 | .798 |
| 2019 | Elizabethton | .217 | 7 | 23 | 4 | 5 | 0 | 0 | 0 | 3 | 0 | 1 | 0 | 6 | 8 | 1 | 0 | .367 | .584 |
| | Cedar Rapids | .137 | 36 | 124 | 9 | 17 | 1 | 1 | 0 | 11 | 0 | 1 | 0 | 18 | 40 | 2 | 1 | .245 | .406 |
| 2020 | | | | | | | N(|) SEAS | ON - D | ID NOT | PLAY | | | | | | | | |
| 2021 | FCL Twins | .364 | 3 | 11 | 4 | 4 | 0 | 0 | 0 | 0 | 0 | 0 | 1 | 0 | 1 | 1 | 0 | .417 | .780 |
| | Cedar Rapids | .199 | 45 | 141 | 17 | 28 | 4 | 4 | 7 | 24 | 0 | 3 | 3 | 18 | 50 | 10 | 3 | .297 | .730 |
| 2022 | Wichita | .271 | 121 | 425 | 61 | 115 | 26 | 3 | 7 | 48 | 0 | 4 | 7 | 32 | 108 | 42 | 7 | .329 | .724 |
| Minor | League Totals | .242 | 238 | 827 | 115 | 200 | 38 | 11 | 14 | 99 | 0 | 10 | 11 | 86 | 227 | 60 | 12 | .318 | .683 |

KLEIN, JOHN JOSEPH

PITCHER

HEIGHT: 6-5 BATS- R BORN: 4/22/2002 in Brooklyn Park, MN WEIGHT: 225 THROWS: R RESIDES: Brooklyn Park, MN

SCHOOL: Iowa Central Community College SIGNED BY: -

HOW OBTAINED: Signed as an undrafted free agent, August 8, 2022.

YFAR TFAM W-L FRA G GS SV Н R FR HR ΗВ RR SO WP K/9 BAA 2022 FCL Twins 0-0 0.00 2 0 0 0 0 2.0 1 0 0 0 0 2 0 9.0 .125 Minor League Totals N-N 0 00 2 Π N n Π 2.0 n 0 n n 2 0 9.0 .125 1

LABAS, A.J. (ANTHONY JAMES)

PITCHER

HEIGHT: 6-3 BATS- R BORN: 12/8/1998 in Plano, TX WEIGHT: 223 THROWS: R RESIDES: Fleming Island, FL SIGNED BY- - -

SCHOOL: Louisiana State University HOW OBTAINED: Signed as a minor league free agent on July 21, 2021.

2022: Split the season between FCL Twins and Low-A Fort Myers, going 1-1, 5.14 ERA (14.0 IP, 8 ER) with three walks & 18 strikeouts in eight games (2 starts)...2021: Split the season between FCL Twins and Low-A Fort Myers, going 2-2 with a 9.82 ERA (11.0 IP, 12 ER) with two walks and 14 strikeouts in 7 appearances...AMATEUR CAREER: Pitched three seasons at LSU from 2018-21, going 11-6, 4.56 (165.2 IP, 84 ER) with 27 walks and 126 strikeouts in 33 games (29 starts)...graduated with a degree in Sport Administration in 2021...2021 NCAA Eugene Regional All-Tournament Team...2021 SEC Academic Honor Roll...2018 Collegiate Baseball Freshman All-American...SEC Freshman of the Week (May 7, 2018)...originally drafted by New York-NL in 17th round of 2017 MLB Draft...PERSONAL: Attended Trinity Christian High School...named to the Perfect Game Florida All Region 1st Team...rated among Baseball America's Top 400 prospects in the nation...received 2016 & 2017 firstteam all-First Coast recognition...helped lead his high school team to the 2015 Class 4A state championship as a sophomore.

| YEAR | TEAM | W-L | ERA | G | GS | CG | SH | SV | IP | Н | R | ER | HR | HB | BB | SO | WP | K/9 | BAA |
|-------|---------------|-----|-------|----|----|----|----|----|------|----|----|----|----|----|----|----|----|------|------|
| 2021 | FCL Twins | 1-0 | 4.50 | 1 | 0 | 0 | 0 | 0 | 2.0 | 3 | 1 | 1 | 0 | 0 | 0 | 2 | 0 | 9.0 | .375 |
| | Fort Myers | 1-2 | 11.00 | 6 | 1 | 0 | 0 | 1 | 9.0 | 21 | 11 | 11 | 2 | 0 | 2 | 12 | 1 | 12.0 | .447 |
| 2022 | FCL Twins | 0-0 | 0.00 | 3 | 1 | 0 | 0 | 0 | 4.0 | 1 | 0 | 0 | 0 | 1 | 0 | 4 | 0 | 9.0 | .077 |
| | Fort Myers | 1-1 | 7.20 | 5 | 1 | 0 | 0 | 0 | 10.0 | 14 | 8 | 8 | 0 | 1 | 3 | 14 | 0 | 12.6 | .333 |
| Minor | League Totals | 3-3 | 7.20 | 15 | 3 | 0 | 0 | 1 | 25.0 | 39 | 20 | 20 | 2 | 2 | 5 | 32 | 1 | 11.5 | .355 |

LAMARRE, RYAN

OUTFIELDER

See Pages 135-136

LANDAETA, YON RENY YOEL (YON)

PITCHER

HEIGHT: 6-1 BATS: R BORN: 3/16/2000 in Los Teques, Venzuela

WEIGHT: 170 THROWS: R RESIDES: Venezuela

SCHOOL: - -

SIGNED BY: Marlon Nava SCHOOL -HOW OBTAINED: Signed as an undrafted free agent on December 16, 2019.

HR YEAR TEAM W-L **ERA** G GS CG SHO ΙP Н R ER HB BB SO WP K/9 BAA 2020 NO SEASON - DID NOT PLAY DSI Twins DSL Twins 2021 1 - 33.86 12 4 0 28.0 20 0 25 43 13.8 215 2022 **FCL Twins** 1-2 5.03 10 0 0 n 0 192 13 12 11 0 3 28 3 128 188 22 4.34 0 47.2 .204 **Minor League Totals** 2-5 22 4 0 33 28 23 0 10 71 10 13.4 47

LARES, CESAR **PITCHER**

HEIGHT: 6-0 BATS- I BORN: 7/3/2003 in Maracay, Venzuela WEIGHT: 155 THROWS: I RESIDES: - -

SIGNED BY: - -444

HOW OBTAINED: Signed as an undrafted free agent on January 19, 2022. YEAR TEAM CG SHO ΙP HR ΗВ WP W-L **ERA** G GS SV Н R FR BB SO K/9 BAA 2022 DSL Twins 2-3 2.93 11 11 0 0 46.0 31 16 15 0 3 20 71 4 13.9 .188 Minor League Totals 2-3 2.93 11 11 0 0 0 46.0 31 16 15 0 3 20 71 4 13.9 .188

LAVALLEE, JOHNATHAN

PITCHER

HEIGHT: 6-4 BATS: R BORN: 8/11/1999 in Simi Valley, CA THROWS: R WEIGHT: 240 RESIDES: Simi Valley, CA

SIGNED BY: John Leavitt SCHOOL: Long Beach State University HOW OBTAINED: Selected by Twins in 16th round of 2021 First-Year Player Draft.

AMATEUR CAREER: Pitched collegiately for one season at Los Angeles Pierce College in 2018 and two seasons at Long Beach State from 2020-21...named 2021 Collegiate Baseball First-Year All American, NCBWA Second-Team All-American, ABCA West All-Region First-Team, Big West Co-Pitcher of the Year and All-Big West First Team...Big West Pitcher of the Week on April 12, 2021...PERSONAL: Attended Royal High School in Simi Valley, CA, earning second team All-Coastal Canyon League honors as a senior in 2017.

| YEAR TEAM | W-L | ERA | G | GS | CG | SH | SV | IP | Н | R | ER | HR | НВ | BB | SO | WP | K/9 | BAA |
|---------------------|-----|------|----|----|----|----|----|------|----|----|----|----|----|----|----|----|------|------|
| 2021 FCL Twins | 0-0 | 4.50 | 1 | 0 | 0 | 0 | 0 | 2.0 | 2 | 1 | 1 | 0 | 0 | 0 | 3 | 0 | 13.5 | .222 |
| 2022 FCL Twins | 1-0 | 2.89 | 3 | 1 | 0 | 0 | 0 | 9.1 | 8 | 3 | 3 | 0 | 0 | 2 | 6 | 0 | 5.8 | .216 |
| Fort Myers | 2-1 | 4.81 | 13 | 2 | 0 | 0 | 2 | 24.1 | 20 | 14 | 13 | 0 | 1 | 16 | 23 | 0 | 8.5 | .222 |
| Minor League Totals | 3-1 | 4.29 | 17 | 3 | 0 | 0 | 2 | 35.2 | 30 | 18 | 17 | 0 | 1 | 18 | 32 | 0 | 8.1 | .221 |

LAWERYSON, CODY

PITCHER

See Page 139

LEE, BROOKS See Page 140

INFIELDER

LEWIS, CORY ANDREW

PITCHER

HEIGHT: 6-5 BATS: R BORN: 10/9/2000 in Fountain Valley, CA THROWS: R WEIGHT: 220 RESIDES: Huntington Beach, CA

SIGNED BY: Brian Tripp SCHOOL: University of California, Santa Barbara

HOW OBTAINED: Selected by Twins in 9th round of 2022 First-Year Player Draft.

LIENDO, BIANGER

PITCHER

HEIGHT: 6-1 BATS: R BORN: 3/7/2004 in La Guaira, Venzuela

WEIGHT: 175 THROWS: R RESIDES: - -

SIGNED BY: -SCHOOL: -

HOW OBTAINED: Signed as an undrafted free agent on April 30, 2022.

YEAR TEAM W-L **ERA** G GS CG SHO SV IP Н R ER HR HB BB SO WP K/9 BAA 2022 4.91 14.2 14 8 9 19 5 11.7 DSL Twins 1-1 n N 11 14.2 **Minor League Totals** 1-1 4 91 11 Λ Λ Λ n 14 11 8 1 Λ 9 19 5 117 .255

LOPEZ, JEFERSON

PITCHER

HEIGHT: 6-1 BATS: R BORN: 11/22/2004 in Caracas, Venzuela

WEIGHT: 174 THROWS. R RFSIDES: - -

SIGNED BY: -SCHOOL:

HOW OBTAINED: Signed as an undrafted free agent on January 19, 2022.

SO K/9 BAA YEAR TEAM W-L **ERA** G GS CG SHO SV ER HR HB BB WP 10.9 2022 DSL Twins 0 - 14.50 15 3 0 0 0 24.0 28 13 12 2 3 29 0 .280 Minor League Totals 0-1 4.50 15 3 0 0 0 24.0 28 13 12 2 1 3 29 0 10.9 .280

LOPEZ, MOISES

INFIELDER

HEIGHT: 6-1 BATS: L BORN: 5/7/2006 in Santo Domingo, DR RESIDES: - -

WEIGHT: 170 THROWS: R

SIGNED BY: Luis Lajara SCHOOL -

HOW OBTAINED: Signed as an undrafted free agent on January 15, 2023.

LUGO, LEONARDO

PITCHER

HEIGHT: 5-11 BATS: R BORN: 9/11/2004 in Valencia. Venzuela

WEIGHT: 170 THROWS: R RESIDES: - -

SCHOOL: -SIGNED BY: -

HOW OBTAINED: Signed as an undrafted free agent on January 19, 2022.

HR YEAR TEAM W-L **ERA** G GS CG SHO IP Н R FR HR RR SO WP K/9 BAA 2022 DSL Twins 3-3 10.94 15 0 26.1 31 36 32 5 8 24 34 9 11.6 .290 Minor League Totals 3-3 10.94 0 0 26.1 31 5 8 24 34 9 11.6 .290 15 36 32 1 1

LUNA, CARLOS

PITCHER

HEIGHT: 6-1 BATS: R WEIGHT: 208 THROWS: R SIGNED BY: -

RESIDES: - -

BORN: 9/25/1996 in Las Tablas, Panama

SCHOOL: - -HOW OBTAINED: Signed as an undrafted free agent, December 5, 2022. Luna continued...

2023: Selected to the Team Panama roster in the 2023 World Baseball Classic...2022: Spent the season with Double-A Biloxi in the Milwaukee Brewers' system, going 5-6 with a 5.35 ERA (109.1 IP, 65 ER), 38 walks, 111 strikeouts and a .279 opponent batting average...2021: Split the season between High-A Wisconsin and Double-A Biloxi in the Milwaukee system, going a combined 4-4 with a 2.33 ERA (69.2 IP, 18 ER), 10 walks, 74 strikeouts and a .193 opponent batting average.

| YEAR TEAR | M | W-L | ERA | G | GS | CG | SH | SV | IP | Н | R | ER | HR | HB | BB | SO | WP | K/9 | BAA |
|------------|-------------|-------|------|----|----|----|----|--------|----------|-------|------|-----|----|----|----|-----|----|------|------|
| 2014 DSL | Brewers | 1-2 | 3.51 | 12 | 0 | 0 | 0 | 3 | 33.1 | 39 | 16 | 13 | 0 | 1 | 10 | 16 | 3 | 4.3 | .302 |
| 2015 DSL | Brewers | 4-2 | 1.46 | 9 | 8 | 1 | 0 | 0 | 55.2 | 46 | 18 | 9 | 1 | 3 | 10 | 49 | 2 | 7.9 | .220 |
| 2018 AZL | Brewers | 2-2 | 3.38 | 11 | 4 | 0 | 0 | 0 | 29.1 | 21 | 13 | 11 | 2 | 4 | 7 | 22 | 1 | 6.8 | .196 |
| 2019 Rock | ky Mountain | 3-4 | 3.58 | 14 | 14 | 0 | 0 | 0 | 70.1 | 70 | 33 | 28 | 9 | 1 | 10 | 70 | 8 | 9.0 | .254 |
| San | Antonio | 0-0 | 1.80 | 1 | 1 | 0 | 0 | 0 | 5.0 | 4 | 1 | 1 | 0 | 0 | 1 | 5 | 0 | 9.0 | .235 |
| 2020 | | | | | | | N | O SEAS | SON - DI | D NOT | PLAY | | | | | | | | |
| 2021 Wisc | consin | 3-1 | 1.79 | 9 | 5 | 0 | 0 | 2 | 40.1 | 22 | 9 | 8 | 5 | 1 | 6 | 48 | 1 | 10.7 | .155 |
| Bilox | xi | 1-3 | 3.07 | 6 | 6 | 0 | 0 | 0 | 29.1 | 27 | 10 | 10 | 4 | 0 | 4 | 26 | 1 | 8.0 | .241 |
| 2022 Bilox | xi | 5-6 | 5.35 | 28 | 14 | 0 | 0 | 1 | 109.1 | 122 | 68 | 65 | 17 | 4 | 38 | 111 | 5 | 9.1 | .279 |
| Minor Leag | ue Totals | 19-20 | 3.50 | 90 | 52 | 1 | 0 | 6 | 372.2 | 351 | 168 | 145 | 38 | 14 | 86 | 347 | 21 | 8.4 | .246 |

MACHIBRODA, NOLAN DAVID

HEIGHT: 6-4 BATS: L BORN: 8/5/1999 in Saskatoon, CAN WEIGHT: 220 THROWS: I RESIDES: Saskatoon, CAN SIGNED BY: - -SCHOOL: Lubbock Christian (TX)

MACHUCA, EIDER JOSE

PITCHER

INFIELDER

HEIGHT: 6-2 BORN: 8/11/2004 in San Jose De Guanipa, Venzuela BATS- R WEIGHT: 190 THROWS: R RESIDES: San Jose De Guanipa, Venzuela

SIGNED BY: - -SCHOOL: -

HOW OBTAINED: Signed as an undrafted free agent, May 29, 2021.

HOW OBTAINED: Signed as an undrafted free agent, December 20,2022.

2022: Spent his first professional season with Rookie DSL Twins, going 0-2, 16.20 ERA (13.1 IP, 24 ER) with 25 walks and 23 strikeouts in 13 games (one start). YEAR TEAM W-L **ERA** G GS CG SH SV IP Н R FR HR HB RR SN WP BAA 2022 DSL Twins 0-2 16.20 13 0 0 0 20 27 24 0 25 23 13 15.5 333 Minor League Totals 0-2 16.20 13 0 0 0 13.1 20 27 24 0 25 23 13 15.5 .333

MACK, CHARLES ALLAN

INFIELDER

HEIGHT: 6-0 BATS: L BORN: 11/12/1999 in Williamsville, NY

WEIGHT: 190 THROWS: R RESIDES: Avondale, AZ SIGNED BY: Nick Venuto SCHOOL: Williamsville East High School (NY)

HOW OBTAINED: Selected by Twins in 6th round of 2018 First-Year Player Draft.

2022: Spent the season with High-A Cedar Rapids, hitting .166 (32-for-193) with nine doubles, one triple, five home runs, 23 RBI, and 18 walks in 57 games...2021: Spent the season with Low-A Fort Myers, hitting .229 (53-for-231) with seven doubles, two triples, seven home runs, 30 RBI, 52 walks, two stolen bases and a .738 OPS in 73 games...2020: The 2020 minor league season was cancelled due to Covid-19...2019: Played in 53 games with Rookie-Elizabethton...recorded four consecutive multi-hit games from August 8-12, hitting .500 (8-for-16) with one run scored, two doubles, one triple and three RBI during the streak...2018: Spent first professional season with GCL Twins...played 30 games, recording 13 runs scored, four doubles, one triple, three RBI and 13 walks...PERSONAL: Graduate of Williamsville East High School in East Amherst, NY...had committed to play collegiately at Clemson University but opted for professional baseball instead...enjoys playing video game Fortnite and operates a YouTube channel featuring personal highlights of him playing the game...favorite food is chicken wings and favorite movie is Iron Man...brother Joe Mack plays in the Marlins organization.

| YEAR TEAM | AVG | G | AB | R | Н | 2B | 3B | HR | RBI | SH | SF | HBP | BB | SO | SB | CS | OBP | OPS |
|---------------------|------|-----|-----|-----|-----|----|--------|--------|--------|------|----|-----|-----|-----|----|----|------|------|
| 2018 GCL Twins | .216 | 30 | 102 | 13 | 22 | 4 | 1 | 0 | 3 | 0 | 1 | 2 | 13 | 23 | 1 | 1 | .314 | .588 |
| 2019 Elizabethton | .234 | 53 | 205 | 33 | 48 | 8 | 1 | 8 | 28 | 0 | 1 | 3 | 21 | 60 | 0 | 2 | .313 | .713 |
| 2020 | | | | | | N(|) SEAS | 0N - D | ID NOT | PLAY | | | | | | | | |
| 2021 Fort Myers | .229 | 73 | 231 | 37 | 53 | 7 | 2 | 7 | 30 | 0 | 1 | 0 | 52 | 75 | 2 | 0 | .370 | .738 |
| 2022 Cedar Rapids | .166 | 57 | 193 | 20 | 32 | 9 | 1 | 5 | 23 | 0 | 0 | 2 | 18 | 73 | 0 | 1 | .244 | .545 |
| Minor League Totals | 212 | 213 | 731 | 103 | 155 | 28 | 5 | 20 | 84 | Π | 3 | 7 | 104 | 231 | 3 | 4 | 315 | 66 |

MACLEOD, CHRISTIAN FERGUSON

PITCHER

HEIGHT: 6-4 BATS: I BORN: 4/12/2000 in Huntsville, AL WEIGHT: 227 THROWS: I RESIDES: Huntsville, AL SIGNED BY: Matt Williams SCHOOL: Mississippi State University

HOW OBTAINED: Selected by Twins in 5th round of 2021 First-Year Player Draft.

2022: Missed entire season after undergoing left elbow surgery...AMATEUR CAREER: Pitched two seasons at Mississippi State University from 2020-21...2020: Named Co-National Freshman Player of the Year by Collegiate Baseball Newspaper and was a member of the publication's Freshman All-America team...earned third-team All-America accolades from Collegiate Baseball Newspaper...majored in Finance...PERSONAL: Attended Huntsville High School in Huntsville, AL where he lettered five times in baseball...named team captain as a senior...selected as team Most Valuable Pitcher as a junior and senior...two-time second-team All-America selection by Collegiate Baseball Newspaper, earning the honor as a junior and senior...selected first-team all-state as a junior and senior...earned first-team all-city as a junior and senior...garnered All-City Pitcher of the Year as a senior...son of former player Keyin MacLeod, who was selected by Athletics in 10th round of 1987 First-Year Player Draft.

| YEAR | TEAM | W-L | ERA | G | GS | CG | SH | SV | IP | Н | R | ER | HR | HB | BB | SO | WP | K/9 | BAA |
|-------|---------------|-----|------|---|----|----|-------|-------|-----------|-------|--------|----|----|----|----|----|----|------|------|
| 2021 | FCL Twins | 0-0 | 0.00 | 1 | 0 | 0 | 0 | 0 | 1.2 | 1 | 0 | 0 | 0 | 0 | 2 | 5 | 0 | 27.0 | .167 |
| 2022 | Fort Myers | | | | | 6 | 0-DAY | INJUR | ED LIST - | DID N | OT PLA | Υ | | | | | | | |
| Minor | League Totals | N-N | 0.00 | 1 | n | n | n | n | 12 | 1 | n | n | n | n | 2 | 5 | Π | 27 N | 167 |

PITCHER

MADRIGAL, REYNALDO JUNIOR **OUTFIELDER**

BATS: R BORN: 9/23/2003 in San Pedro De Macors, DR THROWS: R WEIGHT: 174 RESIDES: San Pedro De Macorís, DR

SCHOOL: -SIGNED BY: - -

HOW OBTAINED: Signed as an undrafted free agent, January 15, 2021. YEAR TEAM AVG G AB R Н 2R 3B HR RBI SH SF HRP RR SO SB CS **NRP** OPS 2021 172 99 44 .274 DSL Twins 34 15 6 N N 000 5 0 2 6 353 2022 FCL Twins 11 1 0 N 0 0 n Λ 1 1 353

> 6 0 0 6 14 50 12 2 .285 521

1 MALDONADO, CLEIBER JULIAN PITCHER

HEIGHT: 6-1 BATS: L BORN: 11/20/2003 in San Cristobal, Venzuela I .2WNGHT WFIGHT: 200 RESIDES: San Cristobal, Venzuela

SIGNED BY: - -SCHOOL: - -

.155 39 110 16 17 4

HOW OBTAINED: Signed as an undrafted free agent, January 15, 2021. YEAR TEAM W-L FRA G GS CG SH SV ΙP Н R ER HR НВ BB SO WP K/9 BAA 2021 3.26 0 19.1 18 11 0 8 31 5 14.4 .247 DSI Twins 1-1 10 3.54 9 0 2 0 8.0 .225 2022 FCL Twins 2-1 0 0 20.1 18 13 8 11 18 3_2 n 24 2 **Minor League Totals** 3 40 19 3 n n 39 2 36 15 Q 18 49 ĥ 111 .235

MARTIN, AUSTIN

INFIELDER/OUTFIELDER

PITCHER

See Pages 156-157

Minor League Totals

MARTINEZ, CARLOS

HEIGHT: 5-9 BATS: R BORN: 3/15/2006 in La Vega, DR WEIGHT: 168 THROWS: R RESIDES: - -

CCHUUI. - -SIGNED BY. _ .

HOW OBTAINED: Signed as an undrafted free agent on January 25, 2023

MARTINEZ, YOHANDER INFIELDER

HEIGHT: 5-10 BATS: R BORN: 1/8/2002 in Caracas. Venezuela WFIGHT: 175 THROWS: R RESIDES: Caracas Venezuela

SIGNED BY: -SCHOOL: -

HOW OBTAINED: Claimed off waivers from Houston in the AAA phase of the 2022 Rule 5 Draft.

RBI SF НВ BB OBP OPS YEAR TEAM AVG G AR R Н 2B 3B HR SH n2 SB 2019 DSL Astros .313 66 214 36 67 25 0 0 8 40 27 19 11 .439 822 3 2020 NO SEASON - DID NOT PLAY 2021 21 2 3 Favetteville 265 11 132 16 35 N 1 0 Λ 27 32 Λ 100 695 2022 Astros Blue .235 46 136 18 32 0 2 19 0 2 9 30 22 5 5 .401 695 Minor League Totals 4 28 19 278 156 482 70 134 7 4 4 65 Λ 21 97 81 417 751

MATOS, EWING OUTFIELDER

HEIGHT: 6-2 BATS: R BORN: 5/22/2006 in Dominican Republic

WEIGHT: 180 THROWS: R RESIDES: - -

SIGNED BY: Luis Laiara SCHOOL: - -

HOW OBTAINED: Signed as an undrafted free agent on January 15, 2023

MATTHEWS, DANIEL ZEBULON (ZEBBY)

HEIGHT: 6-5 BATS: R BORN: 5/22/2000 in Cullowhee, NC

WEIGHT: 210 THROWS: R RESIDES: Cullowhee, NC

SIGNED BY: Ty Dawson SCHOOL: Western Carolina

HOW OBTAINED: Selected by Twins in 8th round of 2022 First-Year Player Draft.

YEAR TEAM W-L **ERA** G GS CG SHO SV IP Н R ER HR HR BB SO WP K/9 BAA 2022 FCL Twins 0-0 0.00 0 0 10 1 0 N N 0 0 2 0 18 0 .250 Fort Myers 0-0 0.00 0 0 0 0 2.0 0 0 0 0 0 0 4 0 18.0 .000 Minor League Totals **N_**N 0.00 0 0 0 0 3.0 1 n n 0 n n 6 0 18.0 .100

MCMAHON, HUNTER KEATON **PITCHER**

HEIGHT: 6-3 BATS: R BORN: 4/9/1998 in Kansas City, MO THROWS: R WEIGHT: 185 RESIDES: Kansas City, MO

SIGNED BY. SCHOOL: Texas State University

HOW OBTAINED: Trade with Washington in exchange for RHP Ryne Harper, January 29, 2020.

2022: Split the season between Low-A Fort Myers, High-A Cedar Rapids and Double-A Wichita, going 4-2, 2.81 ERA (73.2 IP, 23 ER) with 16 walks and 76 strikeouts in 43 games (one start)...2021: Split the season between Rookie FCL Twins and Low-A Fort Myers, going 1-1, 2.70 ERA (20.0 IP, 6 ER) with four walks and 24 strikeouts in five games (3 starts)...2020: Acquired by the Twins from Washington in exchange for RHP Ryne Harper on January 29...the 2020 minor league season was cancelled due to Covid-19...2019: Made his professional debut on June 24 with the GCL Nationals, after being selected by Washington in the ninth round of the draft...pitched 2.0 scoreless innings (1 H, 1 K) in his debut, and appeared once more in the GCL before being transferred to Low-A Auburn July 2...six of his seven appearances with the Doubledays were scoreless, and he struck out multiple batters in each of his last five (11 K)...AMATEUR: Pitched one season at Texas State University, going 5-5 with a 4.72 ERA (87.2 IP, 46 ER) with 31 walks and 71 strikeouts in 17 appearances (14 starts)...transferred to Texas State from Coffeyville Community College (KS), where he went 2-5 with a 6.63 ERA (36.2 IP, 27 ER) in one season with the Red Rave...PERSONAL: Attended Staley High School in Kansas City, MO.

| МсМа | hon continued | | | | | | | | | | | | | | | | | | |
|-------|---------------|-----|-------|----|----|----|----|-------|-----------|-----|------|----|----|----|----|-----|----|------|------|
| YEAR | TEAM | W-L | ERA | G | GS | CG | SH | SV | IP | Н | R | ER | HR | HB | BB | SO | WP | K/9 | BAA |
| 2019 | GCL Nationals | 2-0 | 0.00 | 2 | 0 | 0 | 0 | 0 | 4.2 | 4 | 1 | 0 | 0 | 1 | 0 | 4 | 0 | 7.7 | .235 |
| | Auburn | 0-1 | 1.13 | 7 | 0 | 0 | 0 | 2 | 8.0 | 5 | 1 | 1 | 0 | 0 | 2 | 14 | 0 | 15.8 | .185 |
| 2020 | | | | | | | N | 0 SEA | SON - DII | NOT | PLAY | | | | | | | | |
| 2021 | FCL Twins | 0-0 | 0.00 | 1 | 1 | 0 | 0 | 0 | 2.0 | 1 | 0 | 0 | 0 | 0 | 0 | 4 | 0 | 18.0 | .143 |
| | Fort Myers | 1-1 | 3.00 | 4 | 2 | 0 | 0 | 0 | 18.0 | 16 | 6 | 6 | 0 | 1 | 4 | 20 | 1 | 10.0 | .229 |
| 2022 | Fort Myers | 1-0 | 2.23 | 20 | 0 | 0 | 0 | 5 | 32.1 | 20 | 8 | 8 | 5 | 1 | 8 | 36 | 0 | 10.0 | .182 |
| | Cedar Rapids | 3-0 | 1.19 | 19 | 1 | 0 | 0 | 2 | 37.2 | 21 | 8 | 5 | 1 | 2 | 4 | 36 | 0 | 8.6 | .162 |
| | Wichita | 0-2 | 24.55 | 4 | 0 | 0 | 0 | 0 | 3.2 | 9 | 11 | 10 | 2 | 0 | 4 | 4 | 1 | 9.8 | .450 |
| Minor | League Totals | 7-4 | 2 54 | 57 | 4 | n | n | 9 | 106 1 | 76 | 35 | 30 | 8 | 5 | 22 | 118 | 2 | 10 0 | 199 |

MEDINA, BRAYAN PITCHER

HEIGHT: 6-1 BATS: R BORN: 10/6/2002 in Ciudad Bolívar, Venzuela WEIGHT: 180 THROWS: R RESIDES: - -

SIGNED BY: - -SCHOOL: -

HOW ORTAINED: Trade with San Diego on April 21, 2022 (as PTRNL in earlier trade)

| 11011 0 | DIMINED: Haut WILL S | oaii Dieg | o on while | 21, 20 | 22 (as i | IDIAL | III Call | ici tiau | 10). | | | | | | | | | | |
|---------|----------------------|-----------|------------|--------|----------|-------|----------|----------|------|----|----|----|----|----|----|----|----|------|------|
| YEAR | TEAM | W-L | ERA | G | GS | CG | SH | SV | IP | Н | R | ER | HR | HB | BB | SO | WP | K/9 | BAA |
| 2021 | DSL Padres | 0-2 | 3.77 | 11 | 10 | 0 | 0 | 0 | 28.2 | 22 | 15 | 12 | 1 | 2 | 21 | 42 | 5 | 13.2 | .202 |
| | ACL Padres | 0-1 | 18.00 | 3 | 2 | 0 | 0 | 0 | 5.0 | 11 | 11 | 10 | 3 | 0 | 3 | 7 | 4 | 12.6 | .423 |
| 2022 | FCL Twins | 1-0 | 6.46 | 10 | 7 | 0 | 0 | 0 | 23.2 | 19 | 21 | 17 | 1 | 2 | 20 | 24 | 5 | 9.1 | .216 |
| Minor | League Totals | 1-3 | 6.12 | 24 | 19 | 0 | 0 | 0 | 57.1 | 52 | 47 | 39 | 5 | 4 | 44 | 73 | 14 | 11.5 | .233 |

MENDEZ, JUAN CARLOS

HEIGHT: 6-4 BATS: R BORN: 10/18/1998 in Santo Domingo, DR

WFIGHT: 240 THRNWS- R RESIDES: Dominican Republic

SIGNED BY: -SCHOOL:

HOW OBTAINED: Signed as an undrafted free agent on July 21, 2020.

YEAR TEAM W-L FRA G GS CG SH SV IP Н R FR HR RR Sn WP K/9 BAA 2021 FCL Twins 2 - 33.58 12 N 0 27.2 21 13 11 2 2 14 37 6 12.0 196 211 2022 3_/ 5.05 32 0 46.1 35 28 2 31 8 11 3 Fort Myers Λ 0 3 26 Λ 58 **Minor League Totals** 5-7 4.50 44 5 Λ Λ 74 N 56 41 37 ĥ 4 45 95 14 116 .205

MERCEDES, JUAN ALEXANDER

PITCHER

HEIGHT: 5-10 BATS: R BORN: 1/7/2002 in La Romana, DR WEIGHT: 181 THROWS. R RESIDES: Dominican Republic

SIGNED BY: -SCHOOL:

HOW OBTAINED: Signed as an undrafted free agent on May 25, 2022.

YEAR TEAM W-L ERA G GS CG SH SV ΙP ER BB SO BAA 2022 Fort Myers 1-0 5.51 12 0 0 0 16.1 15 18 10 5 1 16 26 3 14.3 .231 1-0 5.51 12 0 10 14.3 .231 **Minor League Totals** N 16.1 15 18 5 16 26 3

MERCEDES, YASSER

OUTFIELDER

PITCHER

HEIGHT: 6-2 BATS: R BORN: 11/16/2004 in Rio Piedras, PR

WEIGHT: 175 THROWS: R RESIDES: Nizao, DR

SIGNED BY: Fred Guerrero SCHOOL: - -HOW OBTAINED: Signed as an undrafted free agent on January 15, 2021.

2023: Ranked as 15th-best prospect in Twins system by MLB.com, entering 2023.

3B HBP OBP OPS EAR TEAM ΔVG G AB Н 2R HR RBI SH SF RR SO SB 2.3 2022 DSI Twins 355 155 34 55 13 3 4 20 0 2 18 35 30 5 420 975 41 1 Minor League Totals 355 41 155 34 55 13 3 4 20 N 2 18 35 30 5 420 .975

INFIELDER MICHEL, FREDY **HEIGHT:** 5-10 BATS: S BORN: 7/10/2004 in San Pedro De Macorís, DR

WEIGHT: 154 THROWS: R RESIDES: San Pedro De Macorís, DR

SIGNED BY: -SCHOOL: - -

HOW OBTAINED: Signed as an undrafted free agent, June 4, 2021.

YEAR TEAM AB 2B 3B HR RBI SH SF HBP BB SO SB OBP OPS AVG G 2021 DSL Twins 175 43 24 24 5 4 0 17 0 10 18 62 18 313 583 7 2022 FCL Twins 163 40 129 21 21 0 2 n 0 3 59 15 6 317 549 3 26 Minor League Totals .169 83 266 45 45 Q 4 2 n 13 121 33 13 215 .567 24 44

MILLER, NOAH ANTHONY

INFIELDER

HEIGHT: 6-1 BATS: S BORN: 11/12/2002 in Fredonia, WI WFIGHT: 190 THRNWS- R RESIDES: Fredonia, WI SIGNED BY: Joe Bisenius SCHOOL: Ozaukee HS (WI)

HOW OBTAINED: Selected by Twins in 1st round Competitive Balance Round A (36th Overall) of 2021 First-Year Player Draft.

2023: Ranked as 14th-best prospect in Twins system entering 2023, by MLB.com... 2022: Ranked as 10th-best prospect in Twins system by MLB.com, entering 2022... spent season with Low-A Fort Myers, hitting .211 (81-for-383) with 12 doubles, four triples, two home runs, 24 RBI, 76 walks and a, 627 OPS in 108 games... 2021; Made pro debut with FCL Twins, hitting .238 (20-for-84) with 11 runs scored, three doubles, one triple, two home runs, 14 RBI, nine walks and a .685 OPS in 22 games...ranked as the 13th-best prospect in the Twins organization by MLB.com...PERSONAL: Is the younger brother of Cleveland infielder Owen Miller; became Minnesota's highest bonus hitter signed in the 2021 First-Year Player Draft, signed for \$1.7 million...was honored as the Wisconsin Baseball Coaches Association Division 3 Player of the Year, and was ranked the top player in Wisconsin by Perfect Game, after batting .608 with six home runs, 21 RBI, 41 runs scored and 14 stolen bases his senior season.

| YEAR | TEAM | AVG | G | AB | R | Н | 2B | 3B | HR | RBI | SH | SF | HBP | BB | SO | SB | CS | OBP | OPS |
|-------|---------------|------|-----|-----|----|-----|----|----|----|-----|----|----|-----|----|-----|----|----|------|------|
| 2021 | FCL Twins | .238 | 22 | 84 | 11 | 20 | 3 | 1 | 2 | 14 | 1 | 1 | 1 | 9 | 26 | 1 | 1 | .316 | .685 |
| 2022 | Fort Myers | .211 | 108 | 383 | 62 | 81 | 12 | 4 | 2 | 24 | 0 | 4 | 6 | 76 | 110 | 23 | 7 | .348 | .627 |
| Minor | League Totals | .216 | 130 | 467 | 73 | 101 | 15 | 5 | 4 | 38 | 1 | 5 | 7 | 85 | 136 | 24 | 8 | .342 | .638 |

MINEO, RICHARD ANTHONY (RICKY)

PITCHER

HEIGHT: 6-5 BATS: R BORN: 8/22/2000 in Slippery Rock, PA
WEIGHT: 225 THROWS: R RESIDES: Slippery Rock, PA

SIGNED BY: - SCHOOL: Slippery Rock (PA) HOW OBTAINED: Signed as an undrafted free agent, August 10, 2022.

YEAR TEAM W-L **ERA** GS CG SHO SV ΙP ER HR HB BB SO WP K/9 BAA 1.0 2022 FCL Twins 0-0 0.00 1 0 0 0 0 0 0 0 1 0 90 .000 1.0 Minor League Totals 0-0 0.00 1 0 0 0 0 0 0 N 0 0 0 Π 9.0 .000 1

MITCHELL, JOSHUA (JOSH)

PITCHER

HEIGHT: 6-2 BATS: R BORN: 9/8/1994 in Ridway, PA
WEIGHT: 220 THROWS: L RESIDES: - -

WEIGHT: 220 THROWS: L
SIGNED BY: - SCHOOL: University of Pittsburgh

HOW OBTAINED: Selected by Twins in Triple-A Phase of 2020 Rule 5 Draft from Kansas City.

2022: Placed on Injured List and had left elbow revision reconstruction on April 27, 2022...2021: Spent the season with Double-A Wichita, going 1-1, 4.05 ERA (6.2 IP, 3 ER) with one walk, one save and four strikeouts in four games...placed on 60-day IL from June 21 through November 6...2020: Was selected by the Twins from Kansas City in the Triple-A portion of the 2020 Rule 5 Draft...the 2020 minor league season was canceled due to Covid-19...2019: Pitched in 27 games (1 start) with High-A Wilmington...sported a flawless 5-0 record with a 3.30 ERA (43.2 IP, 16 ER)...had 13 appearances with at least two strikeouts...only allowed one home run on the season...2018: Began season with Low-A Leington, making seven relief appearances and going 1-0 with a .0.90 ERA (10 IP, 1 ER)...transferred to Single-A Wilmington on May 12...appeared in 21 games for the Blue Rocks and pitched to a 4.35 ERA (42.2 IP, 23 ER)...recorded a season-high in strikeouts (4 N) on two occasions (July 5, July 25)...2017: Began season with the AZL Royals, making four total appearances (2 starts) before being elevated to Rookie-Idaho Falls on July 11...in 14 games for the Chukars, he pitched to a 7.59 ERA (18 ER, 21.1 IP)...did not surrender an earned run in nine of his 14 appearances and eight were scoreless... PERSONAL: Further: @josh mitchell40.

| YEAR | TEAM | W-L | ERA | G | GS | CG | SH | SV | IP | Н | R | ER | HR | HB | BB | SO | WP | K/9 | BAA |
|-------|---------------|------|------|----|----|----|----|-------|------------|--------|--------|----|----|----|----|-----|----|------|------|
| 2017 | AZL Royals | 1-0 | 9.58 | 4 | 2 | 0 | 0 | 0 | 10.1 | 17 | 12 | 11 | 1 | 0 | 0 | 11 | 0 | 9.6 | .362 |
| | Idaho Falls | 2-1 | 7.59 | 14 | 0 | 0 | 0 | 4 | 21.1 | 34 | 19 | 18 | 4 | 0 | 6 | 24 | 3 | 10.1 | .354 |
| 2018 | Lexington | 1-0 | 0.90 | 7 | 0 | 0 | 0 | 0 | 10.0 | 8 | 4 | 1 | 1 | 0 | 1 | 11 | 1 | 9.9 | .205 |
| | Wilmington | 2-1 | 8.39 | 21 | 0 | 0 | 0 | 0 | 24.2 | 28 | 24 | 23 | 2 | 2 | 12 | 22 | 5 | 8.0 | .283 |
| 2019 | Wilmington | 5-0 | 3.30 | 27 | 1 | 0 | 0 | 0 | 43.2 | 49 | 22 | 16 | 1 | 1 | 13 | 47 | 4 | 9.7 | .287 |
| 2020 | | | | | | | N | 0 SEA | SON - DI | D NOT | PLAY | | | | | | | | |
| 2021 | Wichita | 1-1 | 4.05 | 4 | 0 | 0 | 0 | 1 | 6.2 | 6 | 5 | 3 | 1 | 0 | 1 | 4 | 0 | 5.4 | .231 |
| 2022 | | | | | | | IN | JUREI | D LIST - I | OID NO | T PLAY | | | | | | | | |
| Minor | League Totals | 12-3 | 5.55 | 77 | 3 | 0 | 0 | 5 | 116.2 | 142 | 86 | 72 | 10 | 3 | 33 | 119 | 13 | 9.2 | .297 |

MOLINA, DEREK PITCHER

 HEIGHT: 6-3
 BATS: L
 BORN: 7/27/1997 in Atwater, CA

 WEIGHT: 206
 THROWS: R
 RESIDES: Atwater, CA

COURSE NO Mishaal Coords COURSE Manual C

SIGNED BY: Michael Quesada SCHOOL: Merced College (CA)
HOW OBTAINED: Selected by Twins in 14th round of 2017 First-Year Player Draft.

2022: Spent the season with High-A Cedar Rapids, going 2-2, 3.57 ERA (53.0 IP, 21 ER) with five saves, 22 walks and 54 strikeouts in 37 games...2021: Spent the season with High-A Cedar Rapids, going 7-1, 4.65 (62.0 IP, 32 ER) with one save, 26 walks and 81 strikeouts in 32 games...2020: The 2020 minor league season was cancelled due to Covid-19...2019: Placed on the 7-day IL between July 12 and September 16 with right shoulder bicipital tendinitis...split the season between Low-A Cedar Rapids and High-A Fort Myers, going 2-1 with a 2.41 ERA (41.0 IP, 11 ER), 11 walks, 61 strikeouts and 11 saves in 26 games as a reliever...posted a 19.2-inning scoreless streak from from May 23-June 27, spanning 11 appearances...struck out 31 batters and allowed just 10 hits and four walks during the streak, while holding poponents to a .147 batting average...AMATEUR CAREER: Attended Merced College (CA) and was named the Central Valley Conference MVP for the Blue Devils in 2017... hit .356 with 36 RBI and 11 stolen bases...also finished with a 2-0 record, four saves and a 0.95 ERA (28.1 IP, 3 ER)...recorded 43 strikeouts in 28.1 innings in 2017.

| .203 |
|-----------------|
| .163 |
| .194 |
| .187 |
| .256 |
| |
| .223 |
| .235 |
| .213 |
| 1) 3 |

MONSALVE, FABIAN

PITCHER

 HEIGHT: 6-0
 BATS: R
 BORN: 3/4/2005 in Higuerote, Venzuela

 WEIGHT: 155
 THROWS: R
 RESIDES: -

SIGNED BY: - - SCHOOL: - -

HOW OBTAINED: Signed as an undrafted free agent on August 11, 2022.

MOONEY, SEAN MICHAEL

SIGNED BY: John Wilson

HEIGHT: 6-1 WEIGHT: 200 THROWS: R

SCHOOL: St. John's University (NY) HOW OBTAINED: Selected by Twins in 12th round of 2019 First-Year Player Draft. BORN: 1/11/1998 in Somers Point, NJ

RESIDES: Marmora, NJ

2023: Ranked as 28th-best prospect in Twins system by MLB.com, entering 2023...2022: Spent the season with High-A Cedar Rapids, going 2-3, 3.30 ERA (60.0 IP, 22 ER) with 30 walks and 82 strikeouts in 18 games (12 starts)...2021: Split the season between Low-A Fort Myers and High-A Cedar Rapids, going 0-2, 2.79 ERA (42.0 IP, 13 ER) with 23 walks and 71 strikeouts in 13 games (12 starts)...2020: The 2020 minor league season was canceled due to Covid-19...2019: Was out of commission for the final month and a half of his college season and was not available to pitch professionally after undergoing Tommy John surgery...PERSONAL: Instagram: @ seanmooney . Twitter: @seanmooney34...is the oldest of five children...favorite athlete is Derek Jeter...AMATEUR CAREER: Made 41 appearances (38 starts) over three seasons with St. John's University, combining to go 21-6 with a 2.13 ERA (244.2 IP, 58 ER)...one of only three pitchers in St. John's history alongside Frank Viola and George Brown to win at least 21 games with six or fewer losses... tied for fifth on the Red Storm career strikeouts list with 249.

| YEAR | TEAM | W-L | ERA | G | GS | CG | SH | SV | IP | Н | R | ER | HR | HB | BB | SO | WP | K/9 | BAA |
|-------|---------------|-----|------|----|----|----|----|-------|------------|--------|-----|----|----|----|----|-----|----|------|------|
| 2019 | | | | | | | D | ID NO | T PLAY - I | NJURE | D | | | | | | | | |
| 2020 | | | | | | | D | ID NO | T PLAY - I | NO SEA | SON | | | | | | | | |
| 2021 | Fort Myers | 0-1 | 1.24 | 10 | 9 | 0 | 0 | 0 | 29.0 | 14 | 8 | 4 | 1 | 2 | 17 | 52 | 3 | 16.1 | .140 |
| | Cedar Rapids | 0-1 | 6.23 | 3 | 3 | 0 | 0 | 0 | 13.0 | 8 | 9 | 9 | 1 | 2 | 6 | 19 | 0 | 13.2 | .167 |
| 2022 | Cedar Rapids | 2-3 | 3.30 | 18 | 12 | 0 | 0 | 0 | 60.0 | 45 | 29 | 22 | 7 | 2 | 30 | 82 | 4 | 12.3 | .205 |
| Minor | League Totals | 2-5 | 3.09 | 31 | 24 | 0 | 0 | 0 | 102.0 | 67 | 46 | 35 | 9 | 6 | 53 | 153 | 7 | 13.5 | .183 |

MORALES, JEFERSON DANIEL

CATCHER

HEIGHT: 5-8 BATS: R BORN: 5/13/1999 in La Victoria, Venzuela THROWS: R WFIGHT: 170 RESIDES: La Victoria. Venzuela

SIGNED BY: Oswaldo Troconis SCHOOL: - -HOW OBTAINED: Signed as an undrafted free agent, October 6, 2016.

2022: Split the season between Rookie FCL Twins and High-A Cedar Rapids, batting .208 (52-for-250) with 11 doubles, two triples, eight home runs, 35 RBI, 24 walks and five stolen bases in 72 games...2021: Split the season between Low-A Fort Myers and High-A Cedar Rapids, batting a combined .255 (84-for-329) with 24 doubles, 12 home runs, 53 RBI, 12 stolen bases and 54 runs scored in 96 games...named the winner of the Harmon Killebrew award representing Low-A Fort Myers; was recognized by the Mighty Mussels front office as a player who went above and beyond regarding fan interaction during the season...named catcher on Twins MiLB.com organizational All-Star team...2020: The 2020 minor league season was cancelled due to Covid-19...2019: Spent the entire season with the GCL Twins, hitting a career-high three home runs...recorded a career-high four RBI on July 31 at Bradenton...2018: Began professional career with DSL Twins...ranked third in the league in on-base percentage and seventh in OPS...led the team in on-base percentage and tied for third on the team in triples...named a DSL Midseason All-Star.

| YEAR | TEAM | AVG | G | AB | R | Н | 2B | 3B | HR | RBI | SH | SF | HBP | BB | SO | SB | CS | OBP | OPS |
|-------|---------------|------|-----|-----|-----|-----|-------|--------|--------|---------|---------|----|-----|-----|-----|----|----|------|------|
| 2017 | | | | | | DI | D NOT | PLAY - | INJUR | ED (rig | ht knee |) | | | | | | | |
| 2018 | DSL Twins | .303 | 53 | 178 | 44 | 54 | 15 | 6 | 1 | 22 | 0 | 0 | 13 | 41 | 29 | 17 | 11 | .466 | .937 |
| 2019 | GCL Twins | .236 | 36 | 110 | 24 | 26 | 7 | 3 | 3 | 16 | 0 | 0 | 4 | 20 | 18 | 0 | 1 | .373 | .809 |
| 2020 | | | | | | | N(|) SEAS | 0N - D | ID NOT | PLAY | | | | | | | | |
| 2021 | Fort Myers | .237 | 71 | 236 | 43 | 56 | 19 | 0 | 7 | 31 | 0 | 2 | 12 | 42 | 52 | 12 | 2 | .377 | .784 |
| | Cedar Rapids | .301 | 25 | 93 | 11 | 28 | 5 | 0 | 5 | 22 | 0 | 0 | 2 | 5 | 20 | 0 | 1 | .350 | .866 |
| 2022 | FCL Twins | .222 | 3 | 9 | 1 | 2 | 0 | 0 | 1 | 4 | 0 | 0 | 0 | 1 | 2 | 0 | 0 | .300 | .856 |
| | Cedar Rapids | .207 | 69 | 241 | 33 | 50 | 11 | 2 | 7 | 31 | 0 | 5 | 13 | 23 | 71 | 5 | 1 | .305 | .662 |
| Minor | League Totals | .249 | 257 | 867 | 156 | 216 | 57 | 11 | 24 | 126 | 0 | 7 | 44 | 132 | 192 | 34 | 16 | .373 | .796 |

MORENO, DANNY ALEXANDER

PITCHER

BATS: R HEIGHT: 6-1 BORN: 10/10/1999 in Higuerote, Venzuela WEIGHT: 180 THROWS: R RESIDES: Buroz, Venzuela

SIGNED BY- lose Leon SCHOOL: - -HOW OBTAINED: Signed as an undrafted free agent, July 3, 2017.

2022: Spent the season with Rookie FCL Twins, going 0-2, 5.76 ERA (25.0 IP, 16 ER) with nine walks and 21 strikeouts in 15 games...2021: Spent the season with Rookie FCL Twins, going 1-2, 7.54 ERA (22.2 IP, 19 ER) with 18 walks and 21 strikeouts in 15 games... 2020: Earned his high school equivalency diploma on January 29 after a two-year course of study to become part of the second graduating class of the Twins' baseball academy in the Dominican Republic...the 2020 minor league season was cancelled due to Covid-19... 2019: Only appeared in two games for the GCL Twins...did not surrender an earned run in 2.0 innings, striking out one and walking none...2018: Pitched to a 1.14 ERA (23.2 IP, 3 ER) in 18 games (1 start) for the DSL Twins...16 of his 18 appearances were scoreless...led team in saves (7) and WHIP (0.72)...2017: Signed as an undrafted free agent on July 3.

| YEAR TEAM | W-L | ERA | G | GS | CG | SH | SV | IP | Н | R | ER | HR | НВ | BB | SO | WP | K/9 | BAA |
|---------------------|-----|------|----|----|----|----|--------|---------|-------|------|----|----|----|----|----|----|-----|------|
| 2018 DSL Twins | 0-0 | 1.14 | 18 | 1 | 0 | 0 | 7 | 23.2 | 13 | 4 | 3 | 0 | 3 | 4 | 21 | 4 | 8.0 | .157 |
| 2019 GCL Twins | 1-0 | 0.00 | 2 | 0 | 0 | 0 | 0 | 2.0 | 2 | 0 | 0 | 0 | 1 | 0 | 1 | 0 | 4.5 | .286 |
| 2020 | | | | | | 1 | IO SEA | SON - D | D NOT | PLAY | | | | | | | | |
| 2021 FCL Twins | 1-2 | 7.54 | 15 | 0 | 0 | 0 | 0 | 22.2 | 23 | 22 | 19 | 0 | 4 | 18 | 21 | 5 | 8.3 | .256 |
| 2022 FCL Twins | 0-2 | 5.76 | 15 | 0 | 0 | 0 | 2 | 25.0 | 32 | 25 | 16 | 0 | 4 | 9 | 21 | 2 | 7.6 | .305 |
| Minor League Totals | 2-4 | 4.66 | 50 | 1 | 0 | 0 | 9 | 73.1 | 70 | 51 | 38 | 0 | 12 | 31 | 64 | 11 | 7.9 | .246 |

MORRIS, ANDREW BURKE

PITCHER

HEIGHT: 6-0 BORN: 9/1/2001 in Manhattan, NY WEIGHT: 195 THROWS: R RESIDES: Boulder, CO

SIGNED BY: Trevor Brown SCHOOL: Texas Tech University

HOW OBTAINED: Selected by the Twins in the 4th round of the 2022 First-Year Player draft.

YEAR TEAM W-L **ERA** G GS CG SH SV ΙP Н R ER HR HB BB SO WP K/9 BAA 2022 FCL Twins 0-0 0.00 0 0 0 1.0 0 0 0 9.0 .000 1 N Minor League Totals 0-0 0.00 0 0 1.0 0 0 0 0 0 0 0 9.0 .000 MULLENBACH, MATTHEW (MATT)

 HEIGHT: 6-4
 BATS: R
 BORN: 10/6/1996 in Hazelcrest, IA

 WEIGHT: 195
 THROWS: R
 RESIDES: -

SIGNED BY: - - SCHOOL: Lincoln Memorial University (TN)

HOW OBTAINED: Signed as a minor league free agent, December 16, 2022.

2022: Split the season between Low-A Fort Myers, High-A Cedar Rapids and Triple-A St. Paul, going 4-1, 2.06 ERA (48.0 IP, 11 ER) with 12 walks and 49 strikeouts in 32 games...2021; Split the season between FCL Twins, Low-A Fort Myers and Triple-A St. Paul, going 2-1, 3.79 ERA (35.2 IP, 15 ER) with one save, 14 walks and 37 strikeouts in 17 games (1 start)...PERSONAL: made 36 starts at LMU appearing in 60 games (2016-19) and posting a trio of shutouts...ranks fourth in program history with 224 strikeouts...favorite food is pasts, favorite music genre is rap, favorite TV show is Peaky Blinders and he'd pursue golf as a career if he didn't play baseball.

| YEAR | TEAM | W-L | ERA | G | GS | CG | SH | SV | IP | Н | R | ER | HR | HB | BB | SO | WP | K/9 | BAA |
|-------|---------------|-----|------|----|----|----|----|-------|----------|-------|------|----|----|----|----|-----|----|------|------|
| 2019 | Brooklyn | 1-5 | 2.84 | 19 | 0 | 0 | 0 | 5 | 25.1 | 14 | 12 | 8 | 2 | 1 | 13 | 26 | 6 | 9.2 | .163 |
| 2020 | | | | | | | | 0 SEA | SON - DI | D NOT | PLAY | | | | | | | | |
| 2021 | FCL Twins | 1-1 | 3.44 | 9 | 0 | 0 | 0 | 0 | 18.1 | 20 | 10 | 7 | 0 | 3 | 8 | 18 | 1 | 8.8 | .274 |
| | Fort Myers | 1-0 | 4.70 | 7 | 1 | 0 | 0 | 1 | 15.1 | 23 | 9 | 8 | 0 | 0 | 5 | 19 | 1 | 11.2 | .359 |
| | St. Paul | 0-0 | 0.00 | 1 | 0 | 0 | 0 | 0 | 2.0 | 2 | 0 | 0 | 0 | 0 | 1 | 0 | 0 | 0.0 | .250 |
| 2022 | Fort Myers | 3-0 | 2.12 | 10 | 0 | 0 | 0 | 1 | 17.0 | 17 | 7 | 4 | 1 | 2 | 3 | 20 | 1 | 10.6 | .266 |
| | Cedar Rapids | 1-1 | 1.29 | 20 | 0 | 0 | 0 | 0 | 28.0 | 22 | 8 | 4 | 0 | 1 | 8 | 26 | 1 | 8.4 | .206 |
| | St. Paul | 0-0 | 9.00 | 2 | 0 | 0 | 0 | 0 | 3.0 | 5 | 3 | 3 | 0 | 0 | 1 | 3 | 0 | 9.0 | .385 |
| Minor | League Totals | 7-7 | 2.81 | 68 | 1 | 0 | 0 | 7 | 109.0 | 103 | 49 | 34 | 3 | 7 | 39 | 112 | 10 | 9.2 | .248 |

MURPHY, PATRICK

PITCHER

See Pages 165-166

| NARVAEZ, AN | пно |) N Y | | | | | | | | | | | | | | Р | HICH | IER |
|----------------------------------|----------|------------|---------|---------|-------|------|----|------|---------|--------|---------|---------|--------|----|----|----|------|------|
| HEIGHT: 6-1 | | В | ATS: R | | | | | В | DRN: 7/ | 30/200 | 3 in Po | rlamar, | Venzue | la | | | | |
| WEIGHT: 175 | | T | HROWS | : R | | | | RI | SIDES | : | | | | | | | | |
| SIGNED BY: | | S | CHOOL: | | | | | | | | | | | | | | | |
| HOW OBTAINED: Signed as a | n undraf | ted free a | agent o | n March | 18, 2 | 022. | | | | | | | | | | | | |
| YEAR TEAM | W-L | ERA | G | GS | CG | SH | SV | IP | Н | R | ER | HR | HB | BB | SO | WP | K/9 | BAA |
| 2022 DSL Twins | 2-0 | 3.62 | 11 | 4 | 0 | 0 | 1 | 27.1 | 26 | 15 | 11 | 0 | 0 | 10 | 39 | 3 | 12.8 | .245 |
| Minor League Totals | 2-0 | 3.62 | 11 | 4 | 0 | 0 | 1 | 27.1 | 26 | 15 | 11 | 0 | 0 | 10 | 39 | 3 | 12.8 | .245 |

NEFF, ZACHARY (ZACH)

PITCHER

HEIGHT: 6-1 BATS: L BORN: 3/14/1996 in Belleville, IL

WEIGHT: 195 THROWS: L RESIDES: - -

SIGNED BY: Derrick Dunbar SCHOOL: Mississippi State University HOW OBTAINED: Selected by Twins in 31st round of 2018 First-Year Player Draft.

2022: Spent the season on the Injured List after undergoing left elbow surgery...2021: Spent the season with Double-A Wichita, going 8-3, 4.78 ERA (52.2 IP, 28 ER) with two saves, 19 walks and 54 strikeouts in 31 games...PERSONAL: Has one older sister...aspires to become an Olympic skier...secret talent is juggling...AMATEUR CAREER: Appeared in 27 games (2 starts) for Mississippi State in 2018...pitched to a 4-3 record and a 3.3 ERA (46.0 IP, 17 ER)...did not allow an earned run in seven consecutive appearances from March 3-March 24...pitched a career-high 6.0 scoreless innings on March 7 vs. New Mexico State.

| YEAR | TEAM | W-L | ERA | G | GS | CG | SH | SV | IP | Н | R | ER | HR | HB | BB | SO | WP | K/9 | BAA |
|-------|---------------|------|------|----|----|----|----|--------|-----------|--------|------|----|----|----|----|-----|----|------|------|
| 2018 | Elizabethton | 3-2 | 4.87 | 14 | 0 | 0 | 0 | 5 | 20.1 | 21 | 14 | 11 | 3 | 0 | 6 | 22 | 1 | 9.7 | .263 |
| | Cedar Rapids | 1-0 | 0.00 | 2 | 0 | 0 | 0 | 0 | 4.2 | 1 | 0 | 0 | 0 | 0 | 0 | 4 | 0 | 7.7 | .067 |
| 2019 | Cedar Rapids | 3-1 | 2.31 | 19 | 1 | 0 | 0 | 2 | 39.0 | 28 | 15 | 10 | 0 | 1 | 15 | 50 | 1 | 11.5 | .192 |
| | Fort Myers | 3-2 | 3.74 | 19 | 0 | 0 | 0 | 6 | 33.2 | 35 | 20 | 14 | 1 | 1 | 9 | 39 | 0 | 10.4 | .267 |
| 2020 | | | | | | | N | O SEAS | SON - DI | D NOT | PLAY | | | | | | | | |
| 2021 | Wichita | 8-3 | 4.78 | 31 | 0 | 0 | 0 | 2 | 52.2 | 41 | 30 | 28 | 9 | 4 | 19 | 54 | 3 | 9.2 | .208 |
| 2022 | | | | | | | IN | JUREI |) - DID N | OT PLA | ŀΥ | | | | | | | | |
| Minor | League Totals | 18-8 | 3.77 | 85 | 1 | 0 | 0 | 15 | 150.1 | 126 | 79 | 63 | 13 | 6 | 49 | 169 | 5 | 10.1 | .221 |

NEUSE, DYLAN OUTFIELDER

 HEIGHT: 5-10
 BATS: R
 BORN: 12/22/1998 in La Grange, TX

 WEIGHT: 180
 THROWS: R
 RESIDES: Fort Worth, TX

SIGNED BY: Trevor Brown SCHOOL: Texas Tech University

HOW OBTAINED: Selected by the Twins in the 17th round of the 2021 First-Year Player Draft.

2022: Split the season between Low-A Fort Myers and High-A Cedar Rapids, batting .188 (52-for-276) with seven doubles, five home runs, 23 RBI, 40 walks, 40 runs scored and 13 stolen bases in 92 games...AMATEUR CAREER: Played three seasons collegiately at Texas Tech University from 2019-21 and one season at McLennan CC in 2018...played in the Cape Cod League with Harwich during Summer of 2019...PERSONAL: Attends possible Righes High School in Fort Worth, T.X.:naked as a top-50 prospect in the State of Texas coming out of high school...as a senior, named 2017 District 3-6A MVP, TSWA 6A All-State First Team as a RHP, TSWA All-State honorable mention as a shortstop and TBCA 6A All-State Second Team as a shortstop...as a junior, named 2016 District 5-6A Offensive MVP and TBCA 6A All-State Third Team...First Team All-District 5-6A as a sophomore...District 4-5A Freshman MVP in 2014...a two-sport athlete that was named Second Team All-District as a wide receiver for the football team as a sophomore.

| YEAR | TEAM | AVG | G | AB | R | Н | 2B | 3B | HR | RBI | SH | SF | HBP | BB | SO | SB | CS | OBP | OPS |
|-------|---------------|------|----|-----|----|----|----|----|----|-----|----|----|-----|----|----|----|----|------|------|
| 2022 | Fort Myers | .211 | 31 | 90 | 15 | 19 | 3 | 0 | 2 | 6 | 0 | 0 | 1 | 15 | 25 | 2 | 4 | .330 | .641 |
| | Cedar Rapids | .177 | 61 | 186 | 25 | 33 | 4 | 0 | 3 | 17 | 0 | 0 | 3 | 25 | 57 | 11 | 1 | .285 | .532 |
| Minor | League Totals | .188 | 92 | 276 | 40 | 52 | 7 | 0 | 5 | 23 | 0 | 0 | 4 | 40 | 82 | 13 | 5 | .300 | .568 |

NIGRO, FRANK ANTHONY CATCHER

HEIGHT: 6-4 BATS: R BORN: 8/1/1997 in Stony Point, NY WEIGHT: 200 THROWS: R RESIDES: Stony Point, NY

SIGNED BY: -- SCHOOL: Wilmington University (New Castle, DE)

HOW OBTAINED: Signed as a minor league free agent, April 5, 2021.

2022: Split the season between Rookie FCL Twins, Low-A Fort Myers, High-A Cedar Rapids and Triple-A St. Paul, batting .176 (6-for-34) with one RBI, 11 walks, three runs scored and two stolen bases in 18 games...named winner of the Harmon Killebrew Award representing St. Paul, described as the "unsung hero" of the Saints' player-related community service initiatives...2021: Spent the season with FCL Twins, batting .120 (3-for-25) with three RBI, three walks and one run scored in 16 games...2020: Played Independent ball with Rockland in the All-American Baseball Challenge and Baseball Resume in the Liberation League...2019: Played Indy ball with High Point in the Atlantic League...AMATEUR CAREER: Played four seasons collegiately at Wilmington University from 2016-19...played Summer ball in the Cal Ripken Collegiate Baseball League in 2018...was a four-year letter winner at Don Bosco Prep.

| YEAR | TEAM | AVG | G | AB | R | Н | 2B | 3B | HR | RBI | SH | SF | HBP | BB | SO | SB | CS | OBP | OPS |
|-------|---------------|------|----|----|---|---|----|----|----|-----|----|----|-----|----|----|----|----|------|------|
| 2021 | FCL Twins | .120 | 16 | 25 | 1 | 3 | 0 | 0 | 0 | 3 | 1 | 0 | 1 | 3 | 12 | 0 | 0 | .241 | .361 |
| 2022 | FCL Twins | .111 | 5 | 9 | 1 | 1 | 0 | 0 | 0 | 0 | 0 | 0 | 0 | 3 | 5 | 1 | 0 | .333 | .444 |
| | Fort Myers | .125 | 4 | 8 | 1 | 1 | 0 | 0 | 0 | 0 | 0 | 0 | 0 | 6 | 6 | 1 | 1 | .500 | .625 |
| | Cedar Rapids | .286 | 4 | 7 | 0 | 2 | 0 | 0 | 0 | 1 | 0 | 0 | 0 | 2 | 2 | 0 | 0 | .444 | .730 |
| | St. Paul | .200 | 5 | 10 | 1 | 2 | 0 | 0 | 0 | 0 | 1 | 0 | 0 | 0 | 7 | 0 | 0 | .200 | .400 |
| Minor | League Totals | .153 | 34 | 59 | 4 | 9 | 0 | 0 | 0 | 4 | 2 | 0 | 1 | 14 | 32 | 2 | 1 | .324 | .477 |

NOBLE, JACK GREGORY PITCHER

HEIGHT: 6-2 BATS: R BORN: 4/2/2000 in Fullerton, CA
WEIGHT: 200 THROWS: R RESIDES: Fullerton. CA

SIGNED BY: - - SCHOOL: California State University, Long Beach

HOW OBTAINED: Signed as an undrafted free agent, August 10, 2022.

YEAR TEAM W-L **ERA** G GS CG SHO R ER HR HB BB SO K/9 BAA 2022 FCL Twins 1-0 0.00 2 0 2.0 3 0 0 0 3 0 13.5 .333 0 0 0 Minor League Totals 1-0 0.00 2 0 0 0 0 2.0 3 0 0 0 0 3 0 13.5 .333

NOLIN, SEAN PATRICK
PITCHER
HEIGHT: 6-4
BATS: L
BORN: 12/26/1989 in Seaford, NY

WEIGHT: 250 THROWS: L RESIDES: --

SIGNED BY: -- SCHOOL: San Jacinto College (TX)
HOW OBTAINED: Signed as an undrafted free agent on February 9, 2023.

2022: Pitched for Kia in the KBO, going 8-8, 2.47 ERA (124.0 IP, 34 ER) with 24 walks and 108 strikeouts in 21 starts.

| 2022: 1 | Pitched for Kia in the | e KBU, goi | | .4/ ER/ | | | | | | 1 108 s | trikeou | | | | | | | | |
|---------|------------------------|------------|-------|---------|-----|----|-----|----|-------|---------|---------|-----|----|----|-----|-----|----|------|------|
| YEAR | TEAM | W-L | ERA | G | GS | CG | SHO | SV | IP | Н | R | ER | HR | HB | BB | SO | WP | K/9 | BAA |
| 2010 | GCL Blue Jays | 0-0 | 0.00 | 1 | 1 | 0 | 0 | 0 | 2.0 | 1 | 0 | 0 | 0 | 00 | 1 | 4 | 0 | 18.0 | .167 |
| | Auburn | 0-2 | 6.05 | 6 | 6 | 0 | 0 | 0 | 19.1 | 25 | 13 | 13 | 0 | 2 | 9 | 22 | 2 | 10.2 | .313 |
| 2011 | Lansing | 4-4 | 3.49 | 25 | 21 | 0 | 0 | 1 | 108.1 | 102 | 56 | 42 | 9 | 4 | 31 | 113 | 4 | 9.4 | .253 |
| 2012 | Dunedin | 9-0 | 2.19 | 17 | 15 | 0 | 0 | 0 | 86.1 | 72 | 26 | 21 | 7 | 4 | 21 | 90 | 0 | 9.4 | .226 |
| | New Hampshire | 1-0 | 1.20 | 3 | 3 | 0 | 0 | 0 | 15.0 | 9 | 3 | 2 | 0 | 1 | 6 | 18 | 0 | 10.8 | .170 |
| 2013 | New Hampshire | 8-3 | 3.01 | 17 | 17 | 1 | 0 | 0 | 92.2 | 89 | 33 | 31 | 6 | 2 | 25 | 103 | 4 | 10.0 | .251 |
| | Buffalo | 1-1 | 1.53 | 3 | 3 | 0 | 0 | 0 | 17.2 | 13 | 3 | 3 | 1 | 1 | 10 | 13 | 0 | 6.6 | .232 |
| | TORONTO | 0-1 | 40.50 | 1 | 0 | 0 | 0 | 0 | 1.1 | 7 | 6 | 6 | 1 | 0 | - 1 | 0 | 0 | 0.0 | .700 |
| 2014 | GCL Blue Jays | 0-0 | 0.00 | 1 | 1 | 0 | 0 | 0 | 2.1 | 1 | 0 | 0 | 0 | 0 | 0 | 5 | 0 | 19.3 | .125 |
| | Dunedin | 0-1 | 3.68 | 2 | 2 | 0 | 0 | 0 | 7.1 | 4 | 3 | 3 | 0 | 0 | 4 | 9 | 2 | 11.1 | 143 |
| | Buffalo | 4-6 | 3.50 | 17 | 17 | 0 | 0 | 0 | 87.1 | 74 | 36 | 34 | 6 | 3 | 35 | 74 | 5 | 7.6 | .225 |
| | TORONTO | 0-0 | 9.00 | 1 | 0 | 0 | 0 | 0 | 1.0 | 1 | 1 | 1 | 1 | 0 | 0 | 0 | 0 | 0.0 | .250 |
| 2015 | Nashville | 2-2 | 2.66 | 14 | 12 | 0 | 0 | 0 | 47.1 | 40 | 15 | 14 | 5 | 4 | 19 | 38 | 0 | 7.2 | .230 |
| | OAKLAND | 1-2 | 5.28 | 6 | 6 | 0 | 0 | 0 | 29.0 | 35 | 19 | 17 | 4 | 0 | 12 | 15 | 3 | 4.7 | .302 |
| 2018 | Hartford | 2-2 | 4.24 | 29 | 3 | 0 | 0 | 0 | 40.1 | 42 | 20 | 19 | 4 | 2 | 15 | 45 | 2 | 10.0 | .266 |
| 2019 | Birmingham | 1-1 | 8.10 | 4 | 4 | 0 | 0 | 0 | 16.2 | 26 | 16 | 15 | 5 | 1 | 6 | 16 | 0 | 8.6 | .356 |
| | Tacoma | 6-4 | 4.76 | 15 | 14 | 0 | 0 | 0 | 79.1 | 78 | 43 | 42 | 13 | 3 | 26 | 74 | 4 | 8.4 | .259 |
| 2021 | Wilmington | 0-0 | 0.00 | 1 | 0 | 0 | 0 | 0 | 1.0 | 0 | 0 | 0 | 0 | 0 | 0 | 2 | 0 | 18.0 | .000 |
| | Rochester | 3-3 | 3.80 | 11 | 9 | 0 | 0 | 0 | 47.1 | 46 | 20 | 20 | 7 | 2 | 15 | 52 | 0 | 9.9 | .253 |
| | WASHINGTON | 0-2 | 4.39 | 10 | 5 | 0 | 0 | 0 | 26.2 | 32 | 13 | 13 | 4 | 2 | 13 | 20 | 0 | 6.8 | .302 |
| Minor | League Totals | 41-29 | 3.48 | 166 | 128 | 1 | 0 | 1 | 670.1 | 622 | 287 | 259 | 63 | 29 | 223 | 678 | 23 | 9.1 | .246 |
| Major | League Totals | 1-5 | 5.74 | 18 | 12 | 0 | 0 | 0 | 58.0 | 75 | 39 | 37 | 10 | 2 | 26 | 35 | 3 | 5.4 | .318 |
| | | | | | | | | | | | | | | | | | | | |

NORDLIN, SETH PITCHER

 HEIGHT: 6-4
 BATS: R
 BORN: 9/4/1997 in Mesa, AZ

 Weight: 213
 Throws: R
 Resides: Mesa, AZ

SIGNED BY: -- SCHOOL: --

HOW OBTAINED: Claimed off waivers from Texas in the AAA phase of the 2022 Rule 5 Draft.

2019: Missed season with right elbow injury.

| YEAR | TEAM | W-L | ERA | G | GS | CG | SH | SV | IP | Н | R | ER | HR | HB | BB | SO | WP | K/9 | BAA |
|------|-------------|-----|------|----|----|----|-------|--------|----------|------|----|----|----|----|----|----|----|------|------|
| 2017 | AZL Rangers | 3-0 | 2.49 | 12 | 0 | 0 | 0 | 0 | 21.2 | 12 | 6 | 6 | 0 | 1 | 5 | 34 | 1 | 14.1 | .164 |
| 2018 | Spokane | 4-1 | 3.82 | 13 | 12 | 0 | 0 | 0 | 68.1 | 63 | 31 | 29 | 7 | 3 | 14 | 79 | 9 | 10.4 | .244 |
| 2019 | | | | | | 11 | UUREI | LIST | - DID NO | | | | | | | | | | |
| 2020 | | | | | | D | ID NO | T PLAY | - NO SE | ASON | | | | | | | | | |

PITCHER

PITCHER

Nordlin continued... 2021 Hickory 3-5 5.20 20 0 0 83.0 80 49 48 11 8 32 87 9.4 .252 2022 Frisco 2-2 3.44 30 5 0 0 1 73.1 68 29 28 7 5 23 63 4 7.7 .249 0-0 6.75 2 1 0 0 0 4.0 6 3 3 0 0 2 3 0 6.8 .375 Round Rock Minor League Totals 12-8 4.10 N Π 3 250.1 114 17 18 9.6 .244 77 29 229 118 25 76 266

NOVA, ANDERSON OUTFIELDER HEIGHT: 6-0 BATS: L BORN: 2/14/2005 in Santo Domingo, DR WEIGHT: 165 THROWS: L RESIDES: Santo Domingo, DR

SIGNED BY: Fred Guerrero SCHOOL: - -

HOW OBTAINED: Signed as an undrafted free agent on January 16, 2022. 3B RBI SH SF HBP CS OBP OPS YFAR TFAM AVG G AB R RR n2 SB 2022 DSL Twins 355 40 124 20 44 8 2 19 0 3 21 26 1 3 .456 932 Minor League Totals 355 40 124 20 44 8 2 19 0 3 21 26 3 .456 932

NOWLIN, JAYLEN ALEXANDER

HEIGHT: 6-1 BATS: L BORN: 1/29/2001 in Atlanta, GA WEIGHT: 180 THROWS: L RESIDES: - -

SIGNED BY: Jack Powell SCHOOL: Chipola College (FL)

HOW OBTAINED: Selected by Twins in 19th round of 2021 First-Year Player Draft. 2023: Ranked as 30th-best prospect in Twins system entering 2023, by MLB.com.

| YEAR | TEAM | W-L | ERA | G | GS | CG | SH | SV | IP | Н | R | ER | HR | НВ | BB | SO | WP | K/9 | BAA |
|-------|---------------|-----|-------|----|----|----|----|----|------|----|----|----|----|----|----|-----|----|------|------|
| 2021 | FCL Twins | 0-1 | 81.00 | 1 | 0 | 0 | 0 | 0 | 0.1 | 2 | 4 | 3 | 0 | 0 | 2 | 1 | 2 | 27.0 | .667 |
| 2022 | Fort Myers | 4-3 | 3.65 | 19 | 11 | 0 | 0 | 0 | 56.2 | 47 | 25 | 23 | 2 | 4 | 29 | 89 | 6 | 14.1 | .221 |
| | Cedar Rapids | 1-1 | 4.40 | 3 | 3 | 0 | 0 | 0 | 14.1 | 13 | 7 | 7 | 2 | 0 | 7 | 22 | 4 | 13.8 | .241 |
| Minor | League Totals | 5-5 | 4.16 | 23 | 14 | 0 | 0 | 0 | 71.1 | 62 | 36 | 33 | 4 | 4 | 38 | 112 | 12 | 14.1 | .230 |

OHL, PIERSON BLAINE

BORN: 9/10/1999 in Simi Valley, CA

HEIGHT: 6-1 BATS: R WEIGHT: 180 THROWS: R RESIDES: - -

SIGNED BY: Andrew Avers SCHOOL: Grand Canyon University

HOW OBTAINED: Selected by Twins in 14th round of 2021 First-Year Player Draft.

2022: Spent the season with Low-A Fort Myers, going 6-7, 3.53 ERA (91.2 IP, 36 ER) with 13 walks & 101 strikeouts in 20 games (18 starts)...2021: Named a Second-Team All-American by Collegiate Baseball Newspaper, GCU's first D-I All-American...won the WAC Pitcher of the Year — the first by a Lopes player — while earning a spot on the All-WAC first team as a starting pitcher...named the WAC Tournament MVP...2019: Named a Freshman All-American by Collegiate Baseball...played for San Luis Obispo Blues in the 2019 California Collegiate Summer League...AMATEUR CAREER: Played three seasons collegiately for Grand Canyon University from 2019-21...PERSONAL: Attended Grace Brethren High School in Simi Valley, CA...as a senior, was named Team MVP, First-Team All-League, All-League MVP, First Team all-county, First Team All-CIF, Second Team All-State,

| YEAR TEAM | W-L | ERA | G | GS | CG | SHO | SV | IP | Н | R | ER | HR | HB | BB | SO | WP | K/9 | BAA |
|---------------------|-----|-------|----|----|----|-----|----|------|-----|----|----|----|----|----|-----|----|-----|------|
| 2021 FCL Twins | 0-0 | 16.20 | 1 | 0 | 0 | 0 | 0 | 1.2 | 5 | 3 | 3 | 1 | 0 | 0 | 1 | 1 | 5.4 | .500 |
| 2022 Fort Myers | 6-7 | 3.53 | 20 | 18 | 0 | 0 | 0 | 91.2 | 95 | 41 | 36 | 5 | 5 | 13 | 101 | 6 | 9.9 | .268 |
| Minor League Totals | 6-7 | 3.76 | 21 | 18 | 0 | 0 | 0 | 93.1 | 100 | 44 | 39 | 6 | 5 | 13 | 102 | 7 | 9.8 | .274 |

OJO, JOSE PITCHER

HEIGHT: 6-0 BATS: R BORN: 5/17/2001 in Herrera, Panama

WEIGHT: 170 THROWS. R RESIDES: - -

SIGNED BY: -SCHOOL:

> 1-0 4.40 11

Minor League Totals

HOW OBTAINED: Signed as an undrafted free agent on May 13, 2022. YEAR TEAM W-L **ERA** G GS CG SHO SV ER HR HB BB SO WP K/9 BAA 2022 DSL Twins 1_0 4.40 N N 14.1 7 16 1 15 13 Δ 8.2 .140

OLIVAR, RICARDO JOSE **CATCHER**

14.1 7 16 7

HEIGHT: 5-10 BATS: R BORN: 8/10/2001 in Barquisimeto, Venezuela

0 0

WEIGHT: 176 THROWS: R **RESIDES:** Venezuela

SCHOOL: - -SIGNED BY: - -

HOW OBTAINED: Signed as an undrafted free agent on July 2, 2019.

2023: Ranked as 27th-best prospect in Twins system entering 2023, by MLB.com...2022: Named FCL All-Star and FCL Most Valuable Player, batted .349 with five home runs and 23 RBI in 43 combined games between Rookie FCL Twins and Low-A Fort Myers.

| YEAR T | EAM | AVG | G | AB | R | Н | 2B | 3B | HR | RBI | SH | SF | HBP | BB | SO | SB | CS | OBP | OPS |
|----------|--------------|------|----|-----|----|----|----|----|----|-----|----|----|-----|----|----|----|----|------|-------|
| 2021 F | CL Twins | .204 | 34 | 49 | 5 | 10 | 2 | 1 | 1 | 5 | 0 | 0 | 2 | 8 | 17 | 3 | 0 | .339 | .686 |
| 2022 F | CL Twins | .349 | 40 | 129 | 16 | 45 | 12 | 3 | 5 | 23 | 0 | 2 | 5 | 18 | 33 | 5 | 5 | .442 | 1.046 |
| F | ort Myers | .222 | 3 | 9 | 0 | 2 | 0 | 0 | 0 | 1 | 0 | 0 | 0 | 1 | 3 | 0 | 0 | .300 | .522 |
| Minor Le | eague Totals | .305 | 77 | 187 | 21 | 57 | 14 | 4 | 6 | 29 | 0 | 2 | 7 | 27 | 53 | 8 | 5 | .408 | .927 |

OLIVARES, JOSE RICARDO

1 15 13 4 8.2 .140

HEIGHT: 6-1 BATS: R BORN: 1/18/2003 in Altagracia De Orituco, Venzuela WEIGHT: 199 THRNWS- R RESIDES: Altagracia De Orituco, Venzuela SIGNED BY: - -SCHOOL: - -

PITCHER

Olivares continued...

HOW OPTAINED, Signed on an undrafted free agent January 15, 2021

| HUW L | IBTAINED: Signed as ar | i undrat | tea free a | igent, Ja | anuary | 15, 20, | 41. | | | | | | | | | | | | |
|-------|------------------------|----------|------------|-----------|--------|---------|-----|----|------|----|----|----|----|----|----|----|----|------|------|
| YEAR | TEAM | W-L | ERA | G | GS | CG | SH | SV | IP | Н | R | ER | HR | HB | BB | SO | WP | K/9 | BAA |
| 2021 | DSL Twins | 3-2 | 5.40 | 10 | 5 | 0 | 0 | 0 | 15.0 | 18 | 11 | 9 | 1 | 1 | 10 | 15 | 6 | 9.0 | .300 |
| 2022 | FCL Twins | 2-2 | 4.01 | 10 | 4 | 0 | 0 | 1 | 33.2 | 28 | 17 | 15 | 4 | 0 | 17 | 40 | 7 | 10.7 | .217 |
| Minor | League Totals | 5-4 | 4.44 | 20 | 9 | 0 | 0 | 1 | 48.2 | 46 | 28 | 24 | 5 | 1 | 27 | 55 | 13 | 10.2 | .243 |

OLIVARES, MIGUEL PITCHER

 HEIGHT: 6-1
 BATS: R
 BORN: 9/19/2003 in Altagracia De Orituco, Venzuela

 WEIGHT: 180
 THROWS: R
 RESIDES: Altagracia De Orituco, Venzuela

SIGNED BY: - - SCHOOL: - -

HOW OBTAINED: Signed as an undrafted free agent on September 24, 2021.

CG SHO HR WP YEAR TEAM W-L **ERA** GS ΙP Н FR HR RR SO K/9 BAA G 2022 1-2 1 44 50.0 27 9.7 DSL Twins 12 8 0 0 13 8 0 6 20 54 157 Minor League Totals 1-2 1.44 12 8 0 0 50.0 27 13 8 0 6 20 54 7 9.7 .157

OLSEN, JONATHAN ROBERT (JON)

PITCHER

HEIGHT: 6-2 BATS: R BORN: 5/13/1997 in Lorna Linda, CA
WEIGHT: 190 THROWS: R RESIDES: --

SIGNED BY: Seth Moir SCHOOL: UCLA

HOW OBTAINED: Selected by Twins in 12th round of 2018 First-Year Player Draft.

2022: Split the season between Rookie FCL Twins and High-A Cedar Rapids, going 1-1, 3, 73 (31, 1 IP, 13, FR) with 10 walks and 38 strikeouts in 22 games (3 starts).

| 2022: Split the season betw | een Rooki | e FCL Twi | ins and | High-A | Cedar | Rapids | , going | g 1-1, 3.7 | 3 (31. | 1 IP, 13 | ER) with | 10 wa | lks and | 38 str | ikeouts | in 22 g | games (3 | starts). |
|-----------------------------|-----------|-----------|---------|--------|-------|--------|---------|------------|---------|----------|----------|-------|---------|--------|---------|---------|----------|----------|
| YEAR TEAM | W-L | ERA | G | GS | CG | SH | SV | IP | Н | R | ER | HR | HB | BB | SO | WP | K/9 | BAA |
| 2018 | | | | | D | ID NOT | PLAY | - Injure | D (rig | ht elbo | N) | | | | | | | |
| 2019 | | | | | D | ID NOT | PLAY | - INJURI | ED (rig | ht elbo | w) | | | | | | | |
| 2020 | | | | | N | IO SEA | SON - | DID NOT | PLAY | | | | | | | | | |
| 2021 Cedar Rapids | 1-4 | 4.03 | 16 | 13 | 0 | 0 | 0 | 67.0 | 53 | 30 | 30 | 6 | 8 | 31 | 57 | 10 | 7.7 | .217 |
| 2022 FCL Twins | 0-0 | 1.04 | 6 | 0 | 0 | 0 | 0 | 8.2 | 6 | 1 | 1 | 0 | 0 | 2 | 8 | 1 | 8.3 | .200 |
| Cedar Rapids | 1-1 | 4.76 | 16 | 3 | 0 | 0 | 0 | 22.2 | 22 | 13 | 12 | 0 | 1 | 8 | 30 | 7 | 11.9 | .242 |
| Minor League Totals | 2-5 | 3.94 | 38 | 16 | 0 | 0 | 0 | 98.1 | 81 | 44 | 43 | 6 | 9 | 41 | 95 | 18 | 8.7 | .222 |

ORTEGA, JOREL IVAN

INFIELDER

 HEIGHT: 6-0
 BATS: R
 BORN: 1/22/2001 in Bayamon, PR

 WEIGHT: 194
 THROWS: R
 RESIDES: Naranjito, PR

SIGNED BY: Jack Powell SCHOOL: University of Tennessee

HOW OBTAINED: Selected by Twins in the 6th round of the 2022 First-Year Player Draft.

YEAR TEAM AVG G AB R Н 2B 3B RBI SH SF ΗВ BB SO SB CS OBP OPS 2022 FCL Twins .000 2 2 0 .333 .333 Δ N N 0 0 3 N 2 Fort Myers 1.000 1 1 0 1 0 0 0 0 0 0 0 0 0 1.000 2.000 Minor League Totals 200 3 n 1 N n n 2 N n n 2 3 n 429 .629 5 N

ORTEGA, OLIVER

PITCHER

See Pages 169-170

ORTIZ, JANKEL ARMANDO INFIELDER

HEIGHT: 6-0 BATS: S BORN: 6/14/2004 in Rio Grande, PR

WEIGHT: 170 THROWS: R RESIDES: San Juan, PR

SIGNED BY: Mitch Morales SCHOOL: Academia Presibiteriana HS HOW OBTAINED: Selected by Twins in 16th round of 2022 First-Year Player Draft.

YEAR TEAM AVG G AB R Н 2B 3B HR RBI SH SF ΗВ BB SO SB CS OBP OPS 2022 250 FCL Twins 12 3 0 0 N 438 Δ 0 0 Δ 0 Minor League Totals 250 12 2 3 N .771 4 1 N 1 Λ N N 4 4 N Λ 438

PAREDES, MICHAEL EXODUS (MIKE)

PITCHER

HEIGHT: 5-11 BATS: R BORN: 7/27/2000 in San Diego, CA
WEIGHT: 185 THROWS: R RESIDES: San Diego, CA

VEIGHT: 185 THROWS: R RESIDES: San Diego, CA

SIGNED BY: John Leavitt SCHOOL: San Diego State University

HOW OBTAINED: Selected by the Twins in the 18th round of the 2021 First-Year Player Draft.

2022: Spent the season with Low-A Fort Myers, going 7-4, 3.27 ERA (85.1 IP, 31 ER) with 16 walks and 63 strikeouts in 24 games (13 starts)...AMATEUR CAREER: Played collegisately for three seasons at San Diego State from 2019-21...named 2020 Mountain West All-Academic selection as a sophomore...played summer blor Kalamazon in the Northwoods League in 2019...PERSOMAL Attended an Diego High School and was four-year letterwinner..earned team MVP honors on three occasions and was twice named San Diego City League Player of the Year...received Second-Team All-CIF recognition and was named a 2018 San Diego County All-Star.

| YEAR TEAM | W-L | ERA | G | GS | CG | SH | SV | IP | Н | R | ER | HR | HB | BB | SO | WP | K/9 | BAA |
|---------------------|-----|------|----|----|----|----|----|------|----|----|----|----|----|----|----|----|------|------|
| 2021 FCL Twins | 0-0 | 2.25 | 2 | 1 | 0 | 0 | 0 | 4.0 | 1 | 1 | 1 | 0 | 0 | 1 | 6 | 0 | 13.5 | .077 |
| 2022 Fort Myers | 7-4 | 3.27 | 24 | 13 | 0 | 0 | 1 | 85.1 | 81 | 34 | 31 | 11 | 0 | 16 | 63 | 3 | 6.6 | .253 |
| Minor League Totals | 7-4 | 3.22 | 26 | 14 | 0 | 0 | 1 | 89.1 | 82 | 35 | 32 | 11 | 0 | 17 | 69 | 3 | 7.0 | .246 |

PAREDES, OSCAR ANDRES

PITCHER

 HEIGHT: 6-0
 BATS: R

 WEIGHT: 176
 THROWS: R

 SIGNED BY: - SCHOOL: -

BORN: 10/2/2003 in Maracaibo, Venzuela RESIDES: Maracaibo, Venzuela HOW OBTAINED: Signed as an undrafted free agent, January 15, 2021.

YEAR TEAM ΙP R ER HR НВ BB SO WP K/9 W-L **ERA** G GS CG SV Н BAA 2021 DSL Twins 2-3 5.68 11 0 0 0 25.1 26 16 16 0 4 10 3 7.8 .265 2022 DSL Twins 2-4 6.99 13 6 0 0 28.1 41 30 22 3 3 20 25 2 7.9 .347 Minor League Totals 4-7 6.37 24 6 0 0 53.2 67 46 38 3 7 30 47 5 7.9 .310

PENA, DAMEURY

Minor League Totals

SIGNED BY: - -

INFIELDER

HEIGHT: 5-10 BATS: R BORN: 9/1/2005 in Dominican Republic WEIGHT: 150 THROWS: R RESIDES: - -

SIGNED BY: Manuel Luciano SCHOOL: - -

HOW OBTAINED: Signed as an undrafted free agent on January 16, 2023.

5-7 5.07 95 0 0 0 18 126.0 138 79 71 8 8 24 134 9 9.6 .275

| PE | GUERO, FR | ANC | IS AL | EX | AND | ER | | | | | | | | | | | Р | ITCH | IER |
|-------|------------------------------|-----|---|--------|-----|----|---|--------|-----------|---------|---------|---------|---------|-------|----------|----|---|------|------|
| HEIGH | T : 6-1 | | В | ATS: R | | | | | В |)RN: 8/ | 11/199 | 7 in Sa | n Pedro | De Ma | corís, D | R | | | |
| WEIGH | | | | HROWS: | | | | | RE | SIDES | : San P | edro De | Macorí | s, DR | | | | | |
| | D BY: Felix Romero (R | , | - | CHOOL: | | | | | | | | | | | | | | | |
| | | | | | | | | | | | | | | | | | | | |
| YEAR | TEAM | W-L | . ERA G GS CG SHO SV IP H R ER HR HB BB SO WP I | | | | | | | | | | | | | | | K/9 | BAA |
| 2017 | DSL Reds | 0-1 | 2.45 | 8 | 0 | 0 | 0 | 4 | 14.2 | 10 | 4 | 4 | 0 | 1 | 1 | 17 | 3 | 10.4 | .189 |
| 2018 | DSL Reds | 0-0 | 7.11 | 3 | 0 | 0 | 0 | 0 | 6.1 | 11 | 7 | 5 | 0 | 0 | 4 | 5 | 0 | 7.1 | .379 |
| | AZL Reds | 0-1 | 6.04 | 13 | 0 | 0 | 0 | 1 | 22.1 | 33 | 19 | 15 | 1 | 1 | 6 | 13 | 3 | 5.2 | .337 |
| 2019 | Billings | 1-3 | 4.00 | 22 | 0 | 0 | 0 | 6 | 27.0 | 23 | 13 | 12 | 4 | 3 | 3 | 45 | 1 | 15.0 | .225 |
| 2020 | | | | | | | N | O SEAS | SON - DII | NOT | PLAY | | | | | | | | |
| 2021 | Dayton | 1-1 | 4.96 | 28 | 0 | 0 | 0 | 6 | 32.2 | 33 | 19 | 18 | 3 | 2 | 7 | 36 | 2 | 9.9 | .258 |
| 2022 | FCL Twins | 0-1 | 12.46 | 4 | 0 | 0 | 0 | 0 | 4.1 | 8 | 6 | 6 | 0 | 1 | 0 | 5 | 0 | 10.4 | .400 |
| | Wichita | 3-0 | 5 30 | 17 | Ω | Ω | 0 | 1 | 18.2 | 20 | 11 | 11 | 0 | 0 | 3 | 13 | Λ | 6.3 | 282 |

| | | | <u>.</u> | | | | | | | | | | | | | | | | |
|-------------|-----------------------------|---------|----------|----------|---------|-------|----|-------|--------|---------|---------|--------|----------|---------|----|----|-----|------|------|
| PENA | , ALEXANI | DER | GΑ | BRI | EL | | | | | | | | | | | | INF | IELD | ER |
| HEIGHT: 6-2 | | | В | ATS: R | | | | | BI | ORN: 4/ | 12/2002 | in Cu | ımana, V | enzuela | | | | | |
| WEIGHT: 175 | i | | T | HROWS: | R | | | | RI | ESIDES: | : Cumar | a, Ver | zuela | | | | | | |
| | Oswaldo Troconis | | - | CHOOL: | | | | | | | | | | | | | | | |
| HOW OBTAIN | IED: Signed as an un | drafted | free a | agent on | July 4, | 2018. | | | | | | | | | | | | | |
| YEAR TEA | M | AVG | G | AB | R | Н | 2B | 3B | HR | RBI | SH | SF | HBP | BB | SO | SB | CS | OBP | OPS |
| 2019 DSL | Twins . | .281 | 40 | 146 | 20 | 41 | 10 | 0 | 3 | 23 | 0 | 0 | 4 | 13 | 32 | 2 | 2 | .356 | .767 |
| 2020 | | | | | | | NO | SEASC |)N - D | ID NOT | PLAY | | | | | | | | |
| 2021 FCL | Twins . | .321 | 26 | 84 | 11 | 27 | 6 | 0 | 0 | 10 | 0 | 0 | 1 | 7 | 25 | 3 | 1 | .380 | .773 |
| 2022 FCL | Twins . | .317 | 25 | 82 | 12 | 26 | 7 | 1 | 3 | 15 | 0 | 1 | 3 | 5 | 29 | 0 | 1 | .374 | .911 |
| Minor Leag | ue Totals | 301 | 91 | 312 | 43 | 94 | 23 | 1 | 6 | 48 | 0 | 1 | 8 | 25 | 86 | 5 | 4 | .367 | .806 |

| PENA, DANIE | L | | | | | | | | | | | | | | | C.A | АТСН | ER |
|-------------------------|------------------------------------|--------|----------|---------|----------|-------|----|----|---------|--------|--------|---------|-----------|-------|----|-----|------|------|
| HEIGHT: 5-11 | | E | BATS: R | | | | | В | ORN: 3/ | 9/2005 | in Bar | quisime | to, Venez | zuela | | | | |
| WEIGHT: 205 | | T | HROWS | : R | | | | R | ESIDES | : | | | | | | | | |
| SIGNED BY: | | S | CHOOL: | | | | | | | | | | | | | | | |
| HOW OBTAINED: Signed as | an undrafte | d free | agent or | ı Janua | ry 19, 2 | 2022. | | | | | | | | | | | | |
| YEAR TEAM | AVG | G | AB | R | Н | 2B | 3B | HR | RBI | SH | SF | HBP | BB | SO | SB | CS | OBP | OPS |
| 2022 DSL Twins | .304 | 46 | 135 | 30 | 41 | 7 | 0 | 1 | 22 | 0 | 1 | 10 | 13 | 22 | 4 | 3 | .403 | .781 |
| Minor League Totals | or League Totals .304 46 135 30 41 | | | | | | | 1 | 22 | 0 | 1 | 10 | 13 | 22 | 4 | 3 | .403 | .781 |

| PENA, ISAAC | INFIELDER |
|-------------|-----------|
| <u> </u> | |

BORN: 12/27/2003 in Monte Plata, Dominican Republic **HEIGHT:** 5-10 BATS: S WFIGHT: 160 THROWS: R RESIDES: - -

SIGNED BY: - -SCHOOL: - -

HOW OBTAINED: Signed as an undrafted free agent on December 6, 2021.

AVG AB 3B RBI SF HBP BB SO SB CS OBP OPS YEAR TEAM G R Н 2B 2022 DSL Twins .341 129 24 44 4 4 0 20 3 21 14 4 10 .432 866 46 1 2 Minor League Totals 341 46 129 24 44 4 4 0 20 1 3 2 21 14 4 10 .432 866

| PENA, RICARI | 00 | | | | | | | | | | | | | | | C.A | чтсн | ER |
|----------------------------|--------------------------|----------|----------|---------|----------|------|----|----|---------|---------|---------|-----------|----------|----------|-------|-----|------|------|
| HEIGHT: 6-0 | | В | ATS: R | | | | | В | ORN: 12 | 2/27/20 | 03 in 1 | Monte Pla | ata, Dom | inican I | Repub | lic | | |
| WEIGHT: 180 | | TI | HROWS | : R | | | | R | ESIDES | : | | | | | | | | |
| SIGNED BY: | | - | CHOOL: | | | | | | | | | | | | | | | |
| HOW OBTAINED: Signed as an | ı undrafte | d free a | igent oi | ı Janua | ry 19, 2 | 022. | | | | | | | | | | | | |
| YEAR TEAM | AVG | G | AB | R | Н | 2B | 3B | HR | RBI | SH | SF | HBP | BB | SO | SB | CS | OBP | OPS |
| 2022 DSL Twins | .227 | 29 | 66 | 12 | 15 | 2 | 0 | 3 | 13 | 0 | 1 | 1 | 7 | 23 | 2 | 1 | .307 | .701 |
| Minor League Totals | nor League Totals 227 29 | | | | | | 0 | 3 | 13 | 0 | 1 | 1 | 7 | 23 | 2 | 1 | .307 | .701 |

PERAZA, JESUS **CATCHER**

HEIGHT: 6-0 BATS: R BORN: 11/8/2004 in Maracay, Venezuela WEIGHT: 170 THROWS: R RESIDES: - -

SCHOOL: - -

Peraza continued...

HOW OBTAINED: Signed as an undrafted free agent on January 19, 2022

| YEAR TEAM | AVG | G | AB | R | H | 2B | 3B | HR | RBI | SH | SF | HBP | BB | SO | SB | CS | OBP | OPS |
|---------------------|------|----|----|---|----|----|----|----|-----|----|----|-----|----|----|----|----|------|------|
| 2022 DSL Twins | .246 | 28 | 65 | 4 | 16 | 2 | 0 | 0 | 12 | 0 | 1 | 4 | 6 | 24 | 3 | 3 | .342 | .619 |
| Minor League Totals | 246 | 28 | 65 | 4 | 16 | 2 | N | Π | 12 | N | 1 | 4 | 6 | 24 | 3 | 3 | 342 | 619 |

PEREZ, ISMAEL ALEJANDRO

OUTFIELDER

HEIGHT: 5-11 BATS: L BORN: 12/16/2003 in Santo Domingo Centro, DR THROWS: L RESIDES: Santo Domingo Centro, DR WEIGHT: 175

SIGNED BY- -SCHOOL: - -

HOW OBTAINED: Signed as an undrafted free agent, January 15, 2021.

YEAR TEAM AVG AB R Н 2R 3B HR RBI SH SF HBP BB SO SB CS NRP OPS G 14 327 .642 2021 220 28 3 3 12 N 0 32 3 DSL Twins 41 6 317 2022 FCL Twins 206 40 22 6 2 0 16 0 0 18 32 3 1 616 Minor League Totals 214 234 28 50 9 5 28 0 6 32 10 4 322 .630 81

PEREZ, MICHAEL KALANI (MIKEY)

INFIELDER

HEIGHT: 6-0 BATS: R BORN: 8/24/1999 in Anaheim, CA THROWS: R WFIGHT: 185 RESIDES: Cerritos, CA

SIGNED BY: Brian Tripp SCHOOL: University of California, Los Angeles HOW OBTAINED: Selected by Twins in 15th round of the 2021 First-Year Player Draft.

2022: Split the season between Low-A Fort Myers, High-A Cedar Rapids and Triple-A St. Paul. batting, 226 (80-for-354) with 23 doubles, one triple, 11 home runs. 47 RBI, 43 walks, 62 runs scored and a .728 OPS in 110 games...AMATEUR CAREER: Played collegiately for three seasons at UCLA from 2019-21...led UCLA in home runs in 2021 (11)...played summer ball for Portland in the West Coast League in 2018, for Mankato in the Northwoods League in 2019 and for Cotuit in the Cape Cod League in 2021...PERSONAL: Attended Gahr High School in Cerritos, CA...ranked No. 17 in the 2018 Perfect Game USA Top High School Prospects in the state of California...ranked No. 115 in the 2018 Perfect Game USA Top 500 High School Prospects...2017 Perfect Game Rawlings Underclass First Team All-American...named to the Rawlings Top Prospect List and the Top Prospect Team at the 2017 Perfect Game National Showcase...his mother, Kelly Inouye-Perez, is a former collegiate softball player and the head softball coach at UCLA - same school he attended.

| YEAR | TEAM | AVG | G | AB | R | Н | 2B | 3B | HR | RBI | SH | SF | HBP | BB | SO | SB | CS | OBP | OPS |
|-------|---------------|-------|-----|-----|----|----|----|----|----|-----|----|----|-----|----|----|----|----|-------|-------|
| 2021 | FCL Twins | .750 | 1 | 4 | 2 | 3 | 0 | 0 | 1 | 2 | 0 | 0 | 0 | 1 | 0 | 1 | 0 | .800 | 2.300 |
| | Fort Myers | .500 | 9 | 26 | 4 | 13 | 5 | 0 | 0 | 6 | 0 | 0 | 0 | 4 | 4 | 2 | 0 | .567 | 1.259 |
| 2022 | Fort Myers | .225 | 81 | 258 | 43 | 58 | 20 | 1 | 8 | 37 | 0 | 2 | 14 | 27 | 66 | 32 | 5 | .329 | .732 |
| | Cedar Rapids | .221 | 28 | 95 | 18 | 21 | 3 | 0 | 2 | 7 | 0 | 0 | 4 | 16 | 26 | 16 | 2 | .357 | .673 |
| | St. Paul | 1.000 | 1 | 1 | 1 | 1 | 0 | 0 | 1 | 3 | 0 | 0 | 0 | 0 | 0 | 0 | 0 | 1.000 | 5.000 |
| Minor | League Totals | .250 | 120 | 384 | 68 | 96 | 28 | 1 | 12 | 55 | 0 | 2 | 18 | 48 | 96 | 51 | 7 | .358 | .780 |

PEREZ, SAMUEL

PITCHER

HEIGHT: 5-11 BATS: L BORN: 11/29/1999 in Barquisimeto, Venzuela WEIGHT: 205 THROWS: L RESIDES: Barquisimeto, Venzuela

SIGNED BY- - -SCHOOL - -

HOW ORTAINED. Signed as an undrafted free agent. December 15, 2021, originally signed by Los Angeles-Al on July 3, 2018

| HUW U | JOTAINED: Signed as a | ili ullurai | teu rree a | igeiii, D | ecembe | 31 10, 4 | 2021 | onigina | illy signe | u by Los | Aligele | S-AL U | i July 3 | , 2010. | | | | | |
|-------|-----------------------------|-------------|------------|-----------|--------|----------|------|---------|------------|----------|---------|--------|----------|---------|----|-----|----|------|------|
| YEAR | TEAM | W-L | ERA | G | GS | CG | SH | SV | IP | Н | R | ER | HR | HB | BB | SO | WP | K/9 | BAA |
| 2018 | DSL Angels | 2-0 | 1.44 | 13 | 0 | 0 | 0 | 2 | 31.1 | 28 | 9 | 5 | 0 | 1 | 3 | 32 | 4 | 9.2 | .228 |
| 2019 | DSL Angels | 1-3 | 1.26 | 21 | 0 | 0 | 0 | 4 | 28.2 | 18 | 8 | 4 | 1 | 1 | 4 | 38 | 2 | 11.9 | .182 |
| 2020 | 20 NO SEASON - DID NOT PLAY | | | | | | | | | | | | | | | | | | |
| 2021 | FCL Twins | 4-2 | 1.45 | 13 | 1 | 0 | 0 | 0 | 37.1 | 29 | 9 | 6 | 1 | 1 | 5 | 39 | 1 | 9.4 | .210 |
| 2022 | Fort Myers | 2-4 | 3.20 | 24 | 0 | 0 | 0 | 1 | 45.0 | 35 | 21 | 16 | 5 | 0 | 15 | 40 | 5 | 8.0 | .213 |
| | Cedar Rapids | 0-0 | 2.35 | 6 | 1 | 0 | 0 | 0 | 7.2 | 7 | 2 | 2 | 1 | 0 | 3 | 6 | 0 | 7.0 | .250 |
| Minor | League Totals | 9-9 | 1.98 | 77 | 2 | 0 | 0 | 7 | 150.0 | 117 | 49 | 33 | 8 | 3 | 30 | 155 | 12 | 9.3 | .212 |

PHILLIPS, ALEX LINCOLN

PITCHER

HEIGHT: 6-4 BATS- R BORN: 12/16/1994 in Nacogdoches, TX

WEIGHT: 220 THROWS: R RESIDES: Buda, TX

SIGNED BY: Billy Milos SCHOOL: Baylor University (TX)

HOW OBTAINED: Signed as an undrafted free agent on August 27, 2018.

2022: Split the season between Rookie FCL Twins and Double-A Wichita, going 4-0, 2.22 ERA (24.1 IP, 6 ER) with 11 walks and 37 strikeouts in 20 games...2021: Spent the season with Double-A Wichita, going 2-4, 5.44 ERA (49.2 IP, 30 ER) with one save, 13 walks and 53 strikeouts in 30 games...2020: The 2020 minor league season was cancelled due to Covid-19...2019: Split the season between High-A Fort Myers and Double-A Pensacola, going 5-3 with a 2.55 ERA (67.0 IP, 19 ER), 21 walks allowed and 74 strikeouts in 42 appearances (1 start)...set a new career high with six strikeouts in 2.2 innings on May 30...2018: Began professional career with High-A Fort Myers, working 3.1 scoreless innings across two appearances, with no walks and three strikeouts... PERSONAL: Instagram: @alex_ap_phillips, Twitter: @alexAPphillips...wife Ashley...welcomed first child, Charles Lincoln, in August 2020...have a dog named Bear...majored in business marketing at Baylor University... AMATEUR: Amassed 33 appearances (11 starts) for Baylor over two seasons (2017-'18)...combined to go 11-4 with a 4.05 ERA (86.2 IP, 39 ER) for the Bears...named to the 2017 Academic All-Big 12 Team and was a five-time member of the Big 12 Commissioner's Honor Roll (Fall 2015-'17, Spring 2016-'17).

| YEAR | TEAM | W-L | ERA | G | GS | CG | SH | SV | IP | Н | R | ER | HR | HB | BB | SO | WP | K/9 | BAA |
|-------|------------------------------|------|------|----|----|----|----|----|-------|-----|----|----|----|----|----|-----|----|------|------|
| 2018 | Fort Myers | 1-0 | 0.00 | 2 | 0 | 0 | 0 | 0 | 3.1 | 0 | 0 | 0 | 0 | 0 | 0 | 3 | 0 | 8.1 | .000 |
| 2019 | Fort Myers | 3-2 | 0.79 | 20 | 0 | 0 | 0 | 4 | 34.0 | 18 | 5 | 3 | 0 | 2 | 8 | 44 | 1 | 11.6 | .162 |
| | Pensacola | 2-1 | 4.36 | 22 | 1 | 0 | 0 | 5 | 33.0 | 30 | 17 | 16 | 4 | 0 | 13 | 30 | 2 | 8.2 | .240 |
| 2020 | 020 NO SEASON - DID NOT PLAY | | | | | | | | | | | | | | | | | | |
| 2021 | Wichita | 2-4 | 5.44 | 30 | 0 | 0 | 0 | 1 | 49.2 | 51 | 31 | 30 | 9 | 2 | 13 | 53 | 2 | 9.6 | .258 |
| 2022 | FCL Twins | 2-0 | 0.00 | 2 | 0 | 0 | 0 | 0 | 2.0 | 0 | 0 | 0 | 0 | 0 | 0 | 2 | 0 | 9.0 | .000 |
| | Wichita | 2-0 | 2.42 | 18 | 1 | 0 | 0 | 2 | 22.1 | 17 | 8 | 6 | 3 | 0 | 11 | 35 | 3 | 14.1 | .205 |
| Minor | League Totals | 12-7 | 3.43 | 94 | 1 | 0 | 0 | 12 | 144.1 | 116 | 61 | 55 | 16 | 4 | 45 | 167 | 8 | 10.4 | .218 |

PRATO, ANTHONY HEIGHT: 5-10 BATS- R BORN: 5/11/1998 in Brooklyn, NY

WEIGHT: 186 THROWS: R SIGNED BY: John Wilson SCHOOL: University of Connecticut

HOW OBTAINED: Selected by Twins in 7th round of 2019 First-Year Player Draft.

2022: Split the season between High-A Cedar Rapids and Double-A Wichita, batting .285 (136-for-477) with 30 doubles, eight triples, 10 home runs, 64 RBI, 97 runs scored and 22 stolen bases in 132 games... 2021: Split the season between Rookie FCL Twins, Low-A Fort Myers and High-A Cedar Rapids, hitting .260 (38-for-146) with 24 runs scored, six doubles, 10 RBI, 29 walks, seven stolen bases and a .704 OPS in 47 games...2020: The 2020 minor league season was cancelled due to Covid-19...2019: Began professional career at the Rookie level, where he played 45 games with Elizabethton between June 18 and August 28...hit his first pro home run on June 29, in his seventh career game...went 4-for-5 with a home run and two RBI on August 8...transferred to Low-A Cedar Rapids where he played in two games September 1-2...finished the season on a four-game hitting streak, spanning both levels...PERSONAL: Instagram: @2real_ap...AMATEUR: Played in 178 games (all starts) for the University of Connecticut from 2017-'19...slashed .317/.409'.403 for his collegiate career...named to the 2019 Big East First-Team All-Conference squad...reached base safely in his first 35 games of the year in 2019 and notched 20 multi-hit efforts the same season.

RESIDES: Staten Island, NY

| YEAR | TEAM | AVG | G | AB | R | Н | 2B | 3B | HR | RBI | SH | SF | HBP | BB | SO | SB | CS | OBP | OPS |
|-------|---------------|------|-----|-----|-----|-----|----|-------|--------|-------|------|----|-----|-----|-----|----|----|------|------|
| 2019 | Elizabethton | .267 | 45 | 161 | 20 | 43 | 7 | 1 | 2 | 17 | 0 | 3 | 10 | 19 | 24 | 3 | 2 | .373 | .733 |
| | Cedar Rapids | .286 | 2 | 7 | 0 | 2 | 0 | 0 | 0 | 1 | 0 | 0 | 0 | 1 | 2 | 0 | 0 | .375 | .661 |
| 2020 | | | | | | | NO | SEASO | N - DI | D NOT | PLAY | | | | | | | | |
| 2021 | FCL Twins | .222 | 5 | 18 | 4 | 4 | 0 | 0 | 0 | 2 | 0 | 0 | 2 | 3 | 5 | 1 | 0 | .391 | .613 |
| | Fort Myers | .253 | 28 | 83 | 12 | 21 | 3 | 0 | 0 | 7 | 0 | 0 | 2 | 18 | 19 | 6 | 1 | .398 | .687 |
| | Cedar Rapids | .289 | 14 | 45 | 8 | 13 | 3 | 0 | 0 | 1 | 0 | 0 | 2 | 8 | 13 | 0 | 1 | .418 | .774 |
| 2022 | Cedar Rapids | .271 | 45 | 181 | 46 | 49 | 8 | 5 | 7 | 33 | 0 | 4 | 2 | 22 | 59 | 12 | 4 | .349 | .836 |
| | Wichita | .294 | 87 | 296 | 51 | 87 | 22 | 3 | 3 | 31 | 1 | 3 | 11 | 45 | 71 | 10 | 2 | .403 | .822 |
| Minor | League Totals | .277 | 226 | 791 | 141 | 219 | 43 | 9 | 12 | 92 | 1 | 10 | 29 | 116 | 193 | 32 | 10 | .385 | .784 |

PRIELIPP, CONNOR FRANCIS

PITCHER

BORN: 1/10/2001 in Tomah. WI HEIGHT: 6-2 WEIGHT: 210 I -SWORHT RESIDES: Tomah, WI

SCHOOL: University of Alabama SIGNED BY: Matt Williams

HOW OBTAINED: Selected by Twins in 2nd round (48th Overall) of 2022 First-Year Player Draft.

2023: Ranked as No. 5 prospect in Twins system entering 2023, per MLB.com...2022: Ranked as the fourth-best prospect in Twins system by MLB.com.

| PUENTES, ZA | AQUIE | L JC | SE | | | | | | | | | | | | | Р | ITCH | ER |
|-------------------------|-----------|------------|----------|----------|---------|----|--------|-----------|---------|---------|----------|---------|----------|-------|----|----|------|------|
| HEIGHT: 6-1 | | В | ATS: R | | | | | В | ORN: 12 | 2/30/20 | 00 in M | aracail | oo, Venz | zuela | | | | |
| WEIGHT: 160 | | T | HROWS | : R | | | | RI | SIDES | : Marac | aibo, Ve | enzuela | | | | | | |
| SIGNED BY: | | S | CHOOL: | | | | | | | | | | | | | | | |
| HOW OBTAINED: Signed as | an undraf | ted free a | agent or | 1 June 1 | 1, 2021 | | | | | | | | | | | | | |
| YEAR TEAM | W-L | ERA | G | GS | CG | SH | SV | IP | Н | R | ER | HR | HB | BB | SO | WP | K/9 | BAA |
| 2018 DSL Marlins | 0-2 | 5.87 | 5 | 5 | 0 | 0 | 0 | 7.2 | 8 | 10 | 5 | 0 | 1 | 5 | 4 | 4 | 4.7 | .235 |
| 2019 DSL Marlins | 1-3 | 5.79 | 11 | 4 | 0 | 0 | 1 | 28.0 | 20 | 21 | 18 | 1 | 12 | 25 | 25 | 9 | 8.0 | .206 |
| 2020 | | | | | | N | O SEAS | SON - DII | NOT | PLAY | | | | | | | | |
| 2021 Fort Myers | 2-2 | 1.25 | 14 | 0 | 0 | 0 | 1 | 21.2 | 21 | 9 | 3 | 1 | 2 | 20 | 23 | 1 | 9.6 | .236 |
| 2022 FCL Twins | 1-0 | 0.00 | 2 | 0 | 0 | 0 | 0 | 2.0 | 0 | 0 | 0 | 0 | 0 | 2 | 1 | 2 | 4.5 | .000 |
| Fort Myers | 0-2 | 8.36 | 9 | 0 | 0 | 0 | 0 | 14.0 | 13 | 13 | 13 | 3 | 4 | 9 | 17 | 1 | 10.9 | .245 |
| Minor League Totals | 4-9 | 4.79 | 41 | 9 | 0 | 0 | 2 | 73.1 | 62 | 53 | 39 | 5 | 19 | 61 | 70 | 17 | 8.6 | .224 |

RAYA, MARCO ANTONIO

PITCHER

HEIGHT: 6-1 BATS: R BORN: 8/7/2002 in Laredo, TX

WEIGHT: 170 THROWS: R RESIDES: - -

SIGNED BY: Trevor Brown SCHOOL: United South High School

HOW OBTAINED: Drafted by the Twins in the 4th round (128th Overall) in 2020 MLB First-Year Player Draft.

2023: Ranked as sixth-best prospect in Twins system entering 2023, by MLB.com... 2022: Ranked as 26th-best prospect in Twins system by MLB.com, entering 2022. spent the season with Low-A Fort Myers, going 3-2, 3.05 ERA (65.0 IP, 22 ER) with 23 walks and 76 strikeouts in 19 games (17 starts)...2021: Placed on 7-Day Injured List from June 28 through September 30 (right rotator cuff strain)...2020: minor league season was cancelled due to Covid-19...PERSONAL: went 2-0 with a 0.00 ERA (18.0 IP), three walks, 36 strikeouts and a .054 opponent batting average in five games during his senior season at United South High School in Laredo, TX...over three prep seasons for the Panthers posted a record of 2-1 with a 2.77 ERA (70.2 IP, 28 ER), 44 walks, 98 strikeouts and a .189 opponent batting average...named 2020 Rawlings-Perfect Game First Team Senior Preseason All-American for Texas, as well as Preseason Underclass All-American Honorable Mention in both 2018 and '19.

| YEAR | TEAM | W-L | ERA | G | GS | CG | SH | SV | IP | Н | R | ER | HR | HB | BB | SO | WP | K/9 | BAA |
|-------|---------------|-----|------|----|----|----|--------|--------|----------|------|----|----|----|----|----|----|----|------|------|
| 2020 | | | | | | 1 | NO SEA | SON - | DID NOT | PLAY | | | | | | | | | |
| 2021 | | | | | | 1 | NJURE | D - DI | D NOT PL | AY | | | | | | | | | |
| 2022 | Fort Myers | 3-2 | 3.05 | 19 | 17 | 0 | 0 | 0 | 65.0 | 47 | 25 | 22 | 8 | 3 | 23 | 76 | 1 | 10.5 | .199 |
| Minor | League Totals | 3-2 | 3.05 | 19 | 17 | 0 | 0 | 0 | 65.0 | 47 | 25 | 22 | 8 | 3 | 23 | 76 | 1 | 10.5 | .199 |

REYES, WILKER OGUIS

PITCHER

HEIGHT: 6-0 BATS- I WEIGHT: 170 THROWS: I SIGNED BY: Manuel Luciano SCHOOL - -HOW OBTAINED: Signed as an undrafted free agent, July 5, 2018. BORN: 2/25/2002 in Esperanza, DR RESIDES: Esperanza, DR

Reves continued YEAR TEAM W-I **ERA** CG H2 н n2 K/9 BAA 2019 DSL Twins 1-4 5.67 16 5 0 0 N 33.1 33 28 21 6 21 33 14 8.9 .241 2020 NO SEASON - DID NOT PLAY 2021 FCL Twins 0 42.0 Δ7 25 2 9 1 - 35.14 6 24 37 6 79 292 2022 FCL Twins 0-26.43 11 1 0 0 0 21.0 32 21 15 2 1 8 31 Λ 13.3 .344 Minor League Totals 2-9 5.61 38 12 0 0 96.1 112 74 60 16 46 101 24 9.4 .286

RIMMEL, NIKLAS SEAN

PITCHER

HEIGHT: 6-3 BATS: R BORN: 7/5/1999 in Berlin, Germany WFIGHT: 200 THROWS: R RESIDES: Fuerth, Germany

SIGNED BY: Glenn Godwin SCHOOL: - -

HOW OBTAINED: Signed as an undrafted free agent on September 22, 2017.

2022: Spent the season with Low-A Fort Myers, going 4-1, 1.98 ERA (41.0 IP, 9 ER) with 19 walks and 52 strikeouts in 29 games (1 start)...2021: Appeared in three games (3 starts), posting a 3.86 ERA (7.0 IP, 3 ER) with one walk and seven strikeouts...2020: The 2020 minor league season was cancelled due to Covid-19...2019: Won his final three starts of the season, striking out a career-high seven batters in 5.0 innings in his final outing...2018: Appeared in eight games in his first professional season, posting a 3.86 ERA (14.0 IP, 6 ER)...PERSONAL: Instagram: @rimmelov...played for Buchbinder Legionäre Regensburg before signing with the Twins...began his baseball career with the Fuerth Pirates in 2009...joined the Buchbinder Legionäre and the Regensburg Baseball Academy in 2014...is the fifth German player to sign with the Twins organization, after Tim Henkenjohann (2001), Rodney Gessmann (2007), Max Kepler (2009) and Markus Solbach (2011), and the 12th player overall from the Regensburg Baseball Academy to sign with an MLB organization since 2007...pitched in 10 games for the Buchbinder Legionäre in the German Baseball-Bundesliga in 2017.

| YEAR | TEAM | W-L | ERA | G | GS | CG | SH | SV | IP | Н | R | ER | HR | НВ | BB | SO | WP | K/9 | BAA |
|-------|---------------|-----|------|----|----|----|----|--------|-----------|-----|------|----|----|----|----|----|----|------|------|
| 2018 | GCL Twins | 0-1 | 3.86 | 8 | 0 | 0 | 0 | 1 | 14.0 | 21 | 8 | 6 | 0 | 2 | 3 | 6 | 2 | 3.9 | .356 |
| 2019 | GCL Twins | 3-1 | 2.15 | 9 | 7 | 0 | 0 | 0 | 37.2 | 30 | 11 | 9 | 1 | 1 | 8 | 34 | 7 | 8.1 | .219 |
| 2020 | | | | | | | N | O SEAS | SON - DII | NOT | PLAY | | | | | | | | |
| 2021 | FCL Twins | 0-0 | 3.86 | 3 | 3 | 0 | 0 | 0 | 7.0 | 6 | 4 | 3 | 0 | 0 | 1 | 7 | 1 | 9.0 | .222 |
| 2022 | Fort Myers | 4-1 | 1.98 | 29 | 1 | 0 | 0 | 4 | 41.0 | 28 | 14 | 9 | 2 | 3 | 19 | 52 | 2 | 11.4 | .188 |
| Minor | League Totals | 7-3 | 2.44 | 49 | 11 | 0 | 0 | 5 | 99.2 | 85 | 37 | 27 | 3 | 6 | 31 | 99 | 12 | 8.9 | .228 |

RIVERA, ISAIAH

PITCHER

HEIGHT: 6-2 BATS- I BORN: 5/26/1998 in Des Plaines II RESIDES: - -

WEIGHT: 215 THROWS: R SIGNED BY- -SCHOOL: Indiana Wesleyan University

HOW OBTAINED: Signed as a minor league free agent, February 23, 2022.

2022: Spent the season with Rookie FCL Twins, going 0-1, 3.52 ERA (15.1 IP, 6 ER) with five walks and 25 strikeouts in 15 games... 2021: Went 2-3, 5.02 ERA (57.1 IP, 32 ER) with 35 walks and 62 strikeouts in 26 games (2 starts) for the Independent Schaumburg Boomers of the Frontier League... PERSONAL: Played two seasons at Saint Xavier University in Chicago, IL and one season at Indiana Wesleyan University...also pitched at Harper Community College...PERSONAL: Attended Maine West High School in northern Illinois.

| YEAR | TEAM | W-L | ERA | G | GS | CG | SH | SV | IP | Н | R | ER | HR | НВ | BB | SO | WP | K/9 | BAA |
|-------|---------------|-----|------|----|----|----|-------|--------|--------|--------|-----|----|----|----|----|----|----|------|------|
| 2021 | | | | | | Р | LAYED | IN INC | EPENDE | NT LEA | GUE | | | | | | | | |
| 2022 | FCL Twins | 0-1 | 3.52 | 15 | 0 | 0 | 0 | 4 | 15.1 | 12 | 7 | 6 | 0 | 1 | 5 | 25 | 2 | 14.7 | .207 |
| Minor | League Totals | 0-1 | 3.52 | 15 | 0 | 0 | 0 | 4 | 15.1 | 12 | 7 | 6 | 0 | 1 | 5 | 25 | 2 | 14.7 | .207 |

RIVERO, GIOVANNY ALEJANDRO

CATCHER

HEIGHT: 5-10 BATS: S BORN: 10/19/2003 in Venezuela WFIGHT: 173 THROWS: R RESIDES: Venezuela

SIGNED BY: - -SCHOOL: --

| HOW ODIAIN | LD: Signed as an un | iuiaiteu | псс а | gent, Jo | iiiuaiy . | 13, 202 | 1. | | | | | | | | | | | | |
|------------|---------------------|----------|-------|----------|-----------|---------|----|----|----|-----|----|----|----|----|----|----|----|------|------|
| YEAR TEAR | И | AVG | G | AB | R | Н | 2B | 3B | HR | RBI | SH | SF | HB | BB | SO | SB | CS | OBP | OPS |
| 2021 DSL | Twins | .213 | 28 | 75 | 11 | 16 | 5 | 0 | 0 | 8 | 0 | 1 | 0 | 10 | 24 | 2 | 0 | .302 | .582 |
| 2022 FCL | Twins | .071 | 17 | 28 | 2 | 2 | 0 | 0 | 0 | 0 | 0 | 0 | 0 | 4 | 12 | 0 | 0 | .188 | .259 |
| Minor Leag | ue Totals | .175 | 45 | 103 | 13 | 18 | 5 | 0 | 0 | 8 | 0 | 1 | 0 | 14 | 36 | 2 | 2 | .271 | .494 |

RODRIGUEZ, ALEX RAFAEL

CATCHER

HEIGHT: 5-11 BATS: R BORN: 9/10/1998 in Hartford, CT WEIGHT: 205 THROWS: R RESIDES: South Windsor, CT SIGNED BY: -SCHOOL: Trinity College (CT)

HOW OBTAINED: Signed as a minor league free agent, January 8, 2022.

AMATEUR CAREER: Played five seasons collegiately at Trinity College from 2017-21...played summer ball for Valley in the New England Collegiate Baseball Summer League in 2017, for North Adams in the NECBL in 2018 and for Westfield in the Futures Collegiate Baseball League in 2020...PERSONAL: Attended South Windsor High School in South Windsor, CT...All-conference and senior All-Star Game participant in high school.

| YEAR | TEAM | AVG | G | AB | R | Н | 2B | 3B | HR | RBI | SH | SF | HB | BB | SO | SB | CS | OBP | OPS |
|-------|---------------|------|----|----|---|---|----|----|----|-----|----|----|----|----|----|----|----|------|------|
| 2022 | FCL Twins | .095 | 10 | 21 | 4 | 2 | 0 | 0 | 1 | 2 | 0 | 0 | 1 | 4 | 10 | 0 | 0 | .269 | .507 |
| | Fort Myers | .250 | 1 | 4 | 0 | 1 | 0 | 0 | 0 | 1 | 0 | 0 | 0 | 0 | 1 | 0 | 0 | .250 | .500 |
| Minor | League Totals | .120 | 11 | 25 | 4 | 3 | 0 | 0 | 1 | 3 | 0 | 0 | 1 | 4 | 11 | 0 | 0 | .267 | .507 |

RODRÍGUEZ IVÁN DERECK (DERECK)

PITCHER

HEIGHT: 6-0 WEIGHT: 208 THROWS. R SIGNED BY: Hector Otero SCHOOL: - -HOW OBTAINED: Signed as free agent, January 11, 2022

BORN: 6/15/1992 in Arlington, TX **RESIDES:** Plantation, FL

2022: Split the season between Minnesota's major league team and Triple-A St. Paul, going 8-4, 4.75 ERA (94.2 IP, 50 ER) with 32 walks and 92 strikeouts in 23 games (16 starts) for the Saints...appeared in two games for the Twins, going 0-1, 3.52 ERA (7.2 IP, 3 ER) with four walks and four strikeouts...2021: Was a non-roster invite to Colorado's spring training...went 1-2, 8.31 ERA (13.0 IP, 12 ER) with four walks, eight strikeouts and a 1.85 WHIP in six games (3 starts)...began the season with Triple-A Albuquerque and spent the entire campaign with the Isotopes...struck out a season-high nine batters in his final outing of the year, a start on September 29 at Sacramento (W, 5.0 IP, 3 H)...went 2-1, 4.73 ERA (45.2 IP, 24 ER) in 10 home games (8 starts) compared to 2-5, 9.00 ERA (40.0 IP, 40 ER) in 12 road games (11 starts)...went 4-6, 6.72 ERA (85.2 IP, 62 ER) with 30 walks and 87 strikeouts in 22 games (19 starts) overall...2020: Began the season at San Francisco's alternate training site...made two relief appearances for the Giants on August 12 at Houston and August 16 vs. Oakland, combining to allow six runs over 4.0 innings...designated for assignment by San Francisco Aug. 26...acquired off waivers by Detroit Aug. 31...signed with Colorado as a minor league free agent November 17 following his Nov. 2 release by Detroit... 2019: Made his first career Opening Day roster for San Francisco... went 6-11, 5.64 ERA (99.0 IP, 62 ER) in 28 games (16 starts) in his second major league season...as a starter, went 5-10, 5.40 ERA (78.1 IP, 47 ER)...in relief, went 1-1, 6.53 ERA (20.2 IP, 15 ER)...began the season as San Francisco's No. 3 starter...went 3-5, 5.05 ERA (41.0 IP, 23 ER) in his first eight starts, before being optioned to Triple-A Sacramento on May 11...recalled on May 25 and pitched 2.0 hitless innings of relief...optioned once again to Triple-A on June 30 before being recalled July 15 as the 26th man to start the second game of a doubleheader at Colorado; limited the Rockies to one run on four hits over 5.0 innings of work...recalled a third time July 31 and allowed seven runs on eight hits over 3.0 innings the following day in a start in Philadelphia...optioned to Triple-A August 2...went 3-0, 3.67 ERA (34.1 IP, 14 ER) across seven minor league starts (six in Triple-A, one with High-A San Jose)...also went 6-11, 5.64 ERA (99.0 IP, 62 ER) in 28 games (16 starts) in the majors...2018: Made his major league debut May 29 at Colorado and finished the season second in ERA (2.75), third in opponent batting average (.223), sixth in innings pitched (118.1), eighth in starts (19) and ninth in strikeouts (89) among qualifying National League rookies...his 2.81 ERA (118.1 IP, 37 ER) was the lowest by a Giant's rookie pitcher (min. 100.0 IP) since Hall of Famer Hoyt Wilhelm (2.43) in 1952 and the seventh lowest among NL pitchers on the season (min. 100.0 IP)...he tied Madison Bumgarner for the team lead with a 2.4 WAR (per Baseball Reference)...entered in relief of Jeff Samardzija in his May 29 debut at Coors Field, after Samardzija came out of the game with a right shoulder injury...Rodríguez later exited the game after being hit in the right calf with a line drive...earned his first win on June 3 vs. Philadelphia, becoming the first Giants pitcher to win his first career start since Ryan Sadowski on June 28, 2009 at Milwaukee...also became the first Giants pitcher since 1900 to pitch six-or-more innings and allow two-or-fewer runs in at least 13 of his first 16 career starts (June 3-Sept. 10)...made nine consecutive starts of six-or-more innings and two-or-fewer runs from June 14-Aug. 24... became the third rookie pitcher in major league history to make nine such starts consecutively since 1958 (also: Joe Blanton, 2005 and Mike Fiers, 2012)...missed 10 games from Aug. 16-23 with a right hamstring strain, suffered Aug. 14 during a bench-clearing incident at Los Angeles-NL...was reinstated from the injured list Aug. 24...2017: Began the season with High-A Fort Myers, going 5-2, 2.51 ERA (68.0 IP, 19 ER) over 11 starts...named a Florida State League Midseason All-Star...had two stints with Double-A Chattanooga (June 13-14, June 23-end of season), going 5-4, 3.94 ERA (75.1 IP, 33 ER), 27 walks and 62 strikeouts...elected free agency on Nov. 6 and signed with San Francisco on Nov. 15...PERSONAL: Iván Dereck Rodríguez...Twitter: @DereckrodRF3...Instagram: @drod_31...married his wife, Ashley, in November 2019...the couple has a goldendoodle named Bruno...son of Hall of Fame catcher Iván Rodríguez...born in Arlington, TX when his father played for the Rangers; moved to Miami at age 10 when his father signed with the Marlins...has three siblings...is involved with Boys and Girls Clubs...enjoys cooking (primarily Puerto Rican food including longaniza sausage and rice, and sofrito) and watching the Food Network; his favorite shows include Chopped, Beat Bobby Flay, and Diners, Drive-Ins and Dives...is a big DC comics fan, especially Batman, and incorporated that into his wedding reception...also frequently plays for Magagüez in the Puerto Rican Winter League in between MLB campaigns.

| YEAR | CLUB | W-L | ERA | G | GS | CG | SHO | SV | IP | Н | R | ER | HR | НВ | BB | SO | WP | K/9 | BAA |
|-------|---------------|-------|-------|-----|-----|----|-----|----|-------|-----|-----|-----|----|----|-----|-----|----|------|------|
| 2014 | Elizabethton | 2-2 | 1.05 | 17 | 0 | 0 | 0 | 5 | 25.2 | 19 | 6 | 3 | 0 | 3 | 8 | 19 | 1 | 6.7 | .211 |
| 2015 | Elizabethton | 6-3 | 2.85 | 12 | 12 | 0 | 0 | 0 | 66.1 | 64 | 28 | 21 | 5 | 3 | 11 | 61 | 9 | 8.3 | .250 |
| | Cedar Rapids | 0-1 | 9.00 | 2 | 2 | 0 | 0 | 0 | 7.0 | 9 | 7 | 7 | 1 | 0 | 6 | 3 | 3 | 3.9 | .300 |
| | Fort Myers | 0-0 | 0.00 | 1 | 0 | 0 | 0 | 0 | 2.0 | 1 | 0 | 0 | 0 | 0 | 2 | 2 | 1 | 9.0 | .143 |
| 2016 | Cedar Rapids | 4-11 | 5.08 | 18 | 18 | 0 | 0 | 0 | 101.0 | 98 | 64 | 57 | 7 | 7 | 38 | 93 | 11 | 8.3 | .254 |
| | Fort Myers | 1-2 | 2.56 | 5 | 5 | 0 | 0 | 0 | 31.2 | 29 | 12 | 9 | 4 | 1 | 2 | 18 | 2 | 5.1 | .248 |
| 2017 | Fort Myers | 5-2 | 2.51 | 11 | 11 | 1 | 0 | 0 | 68.0 | 59 | 22 | 19 | 7 | 4 | 11 | 59 | 6 | 7.8 | .238 |
| | Chattanooga | 5-4 | 3.94 | 15 | 13 | 0 | 0 | 0 | 75.1 | 74 | 36 | 33 | 9 | 3 | 27 | 62 | 4 | 7.4 | .255 |
| 2018 | Sacramento | 4-1 | 3.40 | 9 | 9 | 0 | 0 | 0 | 50.1 | 49 | 24 | 19 | 11 | 3 | 11 | 53 | 0 | 9.5 | .250 |
| | SAN FRANCISCO | 6-4 | 2.81 | 21 | 19 | 0 | 0 | 0 | 118.1 | 98 | 43 | 37 | 9 | 7 | 36 | 89 | 1 | 6.8 | .223 |
| 2019 | San Jose | 0-0 | 3.86 | 1 | 1 | 0 | 0 | 0 | 4.2 | 4 | 2 | 2 | 2 | 0 | 1 | 9 | 0 | 17.4 | .222 |
| | Sacramento | 3-0 | 3.64 | 6 | 6 | 0 | 0 | 0 | 29.2 | 26 | 18 | 12 | 4 | 1 | 10 | 28 | 1 | 8.5 | .236 |
| | SAN FRANCISCO | 6-11 | 5.64 | 28 | 16 | 0 | 0 | 0 | 99.0 | 108 | 74 | 62 | 21 | 2 | 36 | 71 | 1 | 6.5 | .271 |
| 2020 | SAN FRANCISCO | 0-0 | 13.50 | 2 | 0 | 0 | 0 | 0 | 4.0 | 10 | 6 | 6 | 2 | 0 | 3 | 2 | 0 | 4.5 | .476 |
| 2021 | Albuquerque | 4-6 | 6.72 | 22 | 19 | 0 | 0 | 0 | 85.2 | 112 | 69 | 64 | 17 | 5 | 30 | 87 | 2 | 9.1 | .312 |
| 2022 | St. Paul | 8-4 | 4.75 | 23 | 16 | 0 | 0 | 0 | 94.2 | 93 | 54 | 50 | 13 | 3 | 32 | 92 | 6 | 8.7 | .254 |
| | MINNESOTA | 0-1 | 3.52 | 2 | 0 | 0 | 0 | 0 | 7.2 | 7 | 5 | 3 | 3 | 0 | 4 | 4 | 0 | 4.7 | .250 |
| Minor | League Totals | 42-36 | 4.15 | 142 | 112 | 1 | 0 | 5 | 642.0 | 637 | 342 | 296 | 80 | 33 | 189 | 586 | 40 | 8.2 | .258 |
| Major | League Totals | 12-16 | 4.24 | 53 | 35 | 0 | 0 | 0 | 229.0 | 223 | 128 | 108 | 35 | 9 | 79 | 166 | 2 | 6.5 | .252 |

RODRIGUEZ, EMMANUEL

OUTFIELDER

HEIGHT: 5-10 BATS: L BORN: 2/28/2003 in Santiago, Dominican Republic

WEIGHT: 210 THROWS: L RESIDES: Dominican Republic

SIGNED BY: -- SCHOOL: --

HOW OBTAINED: Signed as an undrafted free agent, July 2, 2019.

2023: Ranked as No. 3 prospect in Twins organization entering 2023, by MLB.com...2022: Ranked as 18th-best prospect in Twins system by MLB.com, entering 2022... spent the season with Low-A Fort Myers, batting. 272 (37-for-136) with five doubles, three triples, nine home runs, 25 RBI, 57 walks, 35 runs scored and 11 stolen bases in 47 games...2021: Spent the season with Rookie FCL Twins, hitting 214 (27-for-126) with 31 runs scored, five doubles, two triples, 10 home runs, 23 RBI, 23 walks and a .870 OPS in 37 games...2020: Ranked as the 25th-best prospect in the Twins farm system by MLB.com.

| YEAR | TEAM | AVG | G | AB | R | Н | 2B | 3B | HR | RBI | SH | SF | HB | BB | SO | SB | CS | OBP | OPS |
|-------|---------------|------|----|-----|----|----|----|--------|--------|---------|------|----|----|----|-----|----|----|------|-------|
| 2020 | DSL Twins | | | | | | NC |) SEAS | ON - E | DID NOT | PLAY | | | | | | | | |
| 2021 | FCL Twins | .214 | 37 | 126 | 31 | 27 | 5 | 2 | 10 | 23 | 0 | 1 | 3 | 23 | 56 | 9 | 4 | .346 | .870 |
| 2022 | Fort Myers | .272 | 47 | 136 | 35 | 37 | 5 | 3 | 9 | 25 | 0 | 2 | 4 | 57 | 52 | 11 | 5 | .492 | 1.043 |
| Minor | League Totals | .244 | 84 | 262 | 66 | 64 | 10 | 5 | 19 | 48 | 0 | 3 | 7 | 80 | 108 | 20 | 9 | .429 | .967 |

RODRIGUEZ, ENDY DE JESUS

INFIELDER

 HEIGHT: 5-9
 BATS: L
 BORN: 6/10/2003 in Loma De Cabrera, DR

 WEIGHT: 148
 THROWS: R
 RESIDES: Loma De Cabrera, DR

 SIGNEFI BY: - SCHOOL -

HOW OBTAINED: Signed as an undrafted free agent, July 12, 2019.

2022: Missed entire season after undergoing left ACL knee surgery in January of 2022.

| Rodriguez continued | | | | | | | | | | | | | | | | | | |
|---------------------|------|----|----|----|----|-----|--------|---------|--------|--------|----|----|----|----|----|----|------|------|
| YEAR TEAM | AVG | G | AB | R | Н | 2B | 3B | HR | RBI | SH | SF | HB | BB | SO | SB | CS | OBP | OPS |
| 2020 DSL Twins | | | | | | 1 | NO SEA | SON - I | DID NO | Γ PLAY | | | | | | | | |
| 2021 FCL Twins | .229 | 23 | 48 | 11 | 11 | 2 | 2 | 1 | 4 | 0 | 1 | 1 | 15 | 21 | 1 | 1 | .415 | .832 |
| 2022 | | | | | | IN. | JURED | LIST - | DID NO | T PLAY | | | | | | | | |
| Minor League Totals | .229 | 23 | 48 | 11 | 11 | 2 | 2 | 1 | 4 | 0 | 1 | 1 | 15 | 21 | 1 | 1 | .415 | .832 |

RODRIGUEZ, JOSE OUTFIELDER

HEIGHT: 6-2 BATS: R BORN: 6/10/2005 in Nizao, DR WEIGHT: 196 THROWS: R RESIDES: Nizao, DR

SIGNED BY: Fred Guerrero SCHOOL - -

Minor League Totals

HOW OBTAINED: Signed as an undrafted free agent on January 15, 2021.

2023: Named the 19th-best prospect in the Twins system entering 2023, by MLB.com...2022: Spent the season with Rookie DSL Twins, batting .289 (55-for-190) with 15 doubles, three triples, 13 home runs, 21 walks, five stolen bases and 39 runs scored in 55 games...selected to Dominican Summer League All-Star game. YEAR TEAM AVG AB Н 2B 3B HR RBI SH SF НВ BB SO SB CS OBP OPS G R 2022 .289 55 49 .966 DSL Twins 190 39 3 0 5 5 0 361

.289 RODRIGUEZ, MIGUEL ALEJANDRO

55 190 39 55 15 3 13 49 0 5 3 21

PITCHER

5 0 361 .966

52

HEIGHT: 6-2 BATS: R BORN: 2/25/1999 in Petare, Venzuela WEIGHT: 180 THROWS: R RESIDES: Maracay, Venzuela SIGNED BY: Jose Leon SCHOOL: -HOW OBTAINED: Signed as an undrafted free agent, July 3, 2017.

2022: Spent the season with High-A Cedar Rapids, going 2-1, 3.36 ERA (56.1 IP, 21 ER) with 24 walks and 67 strikeouts in 39 games (1 start)...2021: Spent the season with Low-A Fort Myers, going 3-5, 4.50 (52.0 IP, 26 ER) with 26 walks and 58 strikeouts in 15 games (10 starts)...2020: Earned his high school equivalency diploma on January 29 after a two-year course of study to become part of the second graduating class of the Twins' baseball academy in the Dominican Republic... the 2020 minor league season was cancelled due to Covid-19.

| tile 20 | 20 mmor reague sease | JII 1143 C | anocnou (| auc to c | ovid 1 | ٥. | | | | | | | | | | | | | |
|---------|----------------------|------------|-----------|----------|--------|----|----|-------|----------|-------|------|----|----|----|----|-----|----|------|------|
| YEAR | TEAM | W-L | ERA | G | GS | CG | SH | SV | IP | Н | R | ER | HR | HB | BB | SO | WP | K/9 | BAA |
| 2018 | DSL Twins | 3-1 | 4.99 | 13 | 5 | 0 | 0 | 0 | 30.2 | 28 | 19 | 17 | 0 | 0 | 12 | 35 | 3 | 10.3 | .235 |
| 2019 | GCL Twins | 2-2 | 2.48 | 9 | 5 | 0 | 0 | 0 | 32.2 | 29 | 10 | 9 | 1 | 1 | 11 | 39 | 1 | 10.7 | .236 |
| 2020 | | | | | | | N | 0 SEA | SON - DI | D NOT | PLAY | | | | | | | | |
| 2021 | Fort Myers | 3-5 | 4.50 | 15 | 10 | 0 | 0 | 0 | 52.0 | 54 | 31 | 26 | 4 | 2 | 26 | 58 | 5 | 10.0 | .261 |
| 2022 | Cedar Rapids | 2-1 | 3.36 | 39 | 1 | 0 | 0 | 4 | 56.1 | 48 | 25 | 21 | 13 | 1 | 24 | 67 | 3 | 10.7 | .225 |
| Minor | League Totals | 10-9 | 3.83 | 76 | 21 | 0 | 0 | 4 | 171.2 | 159 | 85 | 73 | 18 | 4 | 73 | 199 | 12 | 10.4 | .240 |

RODRIGUEZ, ORLANDO **PITCHER** HEIGHT: 6-2 BORN: 12/16/1995 in Miami Gardens. FL WEIGHT: 195 THROWS: R RESIDES: Miami Gardens, FL SIGNED BY: -SCHOOL: St. Thomas. (FL) HOW OBTAINED: Signed as an undrafted free agent, January 4, 2022...originally began career in Cincinnati organization in 2019.

| YEAR | TEAM | W-L | ERA | G | GS | CG | SH | SV | IP | Н | R | ER | HR | HB | BB | SO | WP | K/9 | BAA |
|-------|---------------|-----|-------|----|----|----|----|----|----------|-----|----|----|----|----|----|-----|----|------|------|
| 2019 | Billings | 0-3 | 4.42 | 10 | 8 | 0 | 0 | 0 | 36.2 | 35 | 22 | 18 | 3 | 4 | 15 | 49 | 11 | 12.0 | .241 |
| 2020 | | | | | | | | | SON - DI | | | | | | | | | | |
| 2021 | FCL Twins | 0-1 | 27.00 | 1 | 0 | 0 | 0 | 0 | 1.1 | 2 | 4 | 4 | 1 | 0 | 2 | 0 | 0 | 0.0 | .333 |
| | Fort Myers | 1-1 | 4.15 | 4 | 2 | 0 | 0 | 0 | 17.1 | 21 | 10 | 8 | 2 | 3 | 7 | 23 | 4 | 12.0 | .292 |
| 2022 | Cedar Rapids | 4-1 | 2.97 | 26 | 6 | 0 | 0 | 0 | 60.2 | 46 | 23 | 20 | 6 | 1 | 26 | 75 | 8 | 11.1 | .207 |
| Minor | League Totals | 5-6 | 3.88 | 41 | 16 | 0 | 0 | 0 | 116.0 | 104 | 59 | 50 | 12 | 8 | 50 | 147 | 23 | 11.4 | .234 |

ROMAN, JAVIER CATCHER HEIGHT: 6-0 BATS: R BORN: 3/26/2003 in Santo Domingo, DR THROWS: R WEIGHT: 155 RESIDES: Santo Domingo, DR

SIGNED BY: -SCHOOL: - -

HOW OBTAINED: Signed as an undrafted free agent, December 6, 2021. YEAR TEAM AVG G AB R Н 2 R 3B HR RBI SH SF ΗВ RR

SO SB CS OBP OPS 2022 DSL Twins 109 29 55 2 6 0 0 0 6 4 6 21 242 351 Minor League Totals .109 55 2 6 n n n 6 6 21 242 .351 29 1 1 4 1 1

ROSS, BENJAMIN ANDREW (BEN) **INFIELDER**

HEIGHT: 6-1 RATS. R BORN: 6/6/2001 in Springfield, OH WEIGHT: 180 THROWS: R RESIDES: Springfield, OH SIGNED BY: Nick Venuto SCHOOL: Notre Dame College (OH)

HOW OBTAINED: Selected by Twins in 5th round of 2022 First-Year Player Draft.

2023: Ranked as 29th-best prospect in Twins system entering 2023, by MLB.com.

YEAR TEAM AVG 2R HR RBI SH SF HBP BB SO SB CS 0BP OPS 2022 FCL Twins 111 2 9 1 1 1 0 0 0 0 0 0 1 3 0 200 .422 Fort Myers 257 22 74 17 19 5 0 3 13 0 13 19 6 0 371 .817 Minor League Totals 241 24 83 18 20 6 n n 22 0 354 .776 3 13 1 1 14 ĥ

ROSARIO, KALA'I HO'OKELE

OUTFIELDER

HEIGHT: 6-1 BATS- R BORN: 7/2/2002 in Papaikou, HI WEIGHT: 205 THROWS: R RESIDES: - -

PITCHER

SIGNED BY: John Leavitt SCHOOL: Waiakea High School

HOW OBTAINED: Selected by Twins in 5th round (158th Overall) in 2020 First-Year Player Draft.

2022: Spent the season with Low-A Fort Myers, batting .239 (89-373) with 21 doubles, three triples, 12 HR, 46 RBI, seven stolen bases, 53 runs scored and a .728 OPS in 109 games. 2021: Spent his first full professional season with Rookie FCL Twins, hitting .277 (52-for-188) with 32 runs scored, 10 doubles, four triples, five home runs, 40 RBI, 19 walks and a .793 OPS in 51 games...named to Florida Complex League All-Star team...2020: The 2020 minor league season was cancelled due to Covid-19...hit. 343 with five home runs and 11 RBI for Waiakea High School in 2020 before the season was cut short due to the COVID-19...was named the 2019-20 Gatorade Hawaii baseball player of the year...PERSONAL: Won the 2019 Area Code Games Home Run Derby, slugging 21 homers, one of which traveled 440-feet and defeating Blaze Jordan, who was taken by the Red Sox in the third round of the 2020 draft with the 89th overall selection...the outfielder became the 13th player to be selected out of a school in Hawaii by the Twins in the June Amateur Draft since 1965...Instagram: @Malair25, Twitter. @Kalairosario.

| | | | , | | | | | | | | | | | | | | | | |
|-------|---------------|------|-----|-----|----|-----|----|--------|--------|--------|------|----|----|----|-----|----|----|------|------|
| YEAR | TEAM | AVG | G | AB | R | Н | 2B | 3B | HR | RBI | SH | SF | HB | BB | SO | SB | CS | OBP | OPS |
| 2020 | | | | | | | N |) SEAS | 0N - D | ID NOT | PLAY | | | | | | | | |
| 2021 | FCL Twins | .277 | 51 | 188 | 32 | 52 | 10 | 4 | 5 | 40 | 0 | 1 | 0 | 19 | 66 | 4 | 0 | .341 | .793 |
| 2022 | Fort Myers | .239 | 109 | 373 | 53 | 89 | 21 | 3 | 12 | 46 | 0 | 1 | 11 | 34 | 136 | 7 | 2 | .320 | .728 |
| Minor | League Totals | .251 | 160 | 561 | 85 | 141 | 31 | 7 | 17 | 86 | 0 | 2 | 11 | 53 | 202 | 11 | 2 | .327 | .749 |

ROZEK, AARON PITCHER

HEIGHT: 6-2 BATS: L BORN: 8/20/1995 in Burnsville, MN

WEIGHT: 225 THROWS: L RESIDES: -SIGNED BY: -- SCHOOL: Minnesota State University (Mankato)

HOW OBTAINED: Signed as a minor league free agent on June 24, 2021.

2022: Split the season between High-A Cedar Rapids and Double-A Wichita, combining to go 9-6, 5.02 ERA (89.2 IP, 50 ER) with 32 walks and 82 strikeouts in 24 games (20 starts)...2021: Split the season between FCL Twins, Low-A Fort Myers, High-A Cedar Rapids and Double-A Wichita, combining to go 3-2, 2.40 ERA (56.1 IP, 15 ER) with seven walks and 74 strikeouts in 16 games (7 starts).

| YEAR | TEAM | W-L | ERA | G | GS | CG | SH | SV | IP | Н | R | ER | HR | HB | BB | SO | WP | K/9 | BAA |
|-------|---------------|------|------|----|----|----|----|----|-------|-----|----|----|----|----|----|-----|----|------|------|
| 2021 | FCL Twins | 1-0 | 0.00 | 2 | 0 | 0 | 0 | 0 | 6.0 | 4 | 0 | 0 | 0 | 0 | 2 | 13 | 0 | 19.5 | .182 |
| | Fort Myers | 0-1 | 1.80 | 8 | 3 | 0 | 0 | 0 | 25.0 | 19 | 6 | 5 | 2 | 1 | 0 | 31 | 1 | 11.2 | .207 |
| | Cedar Rapids | 1-1 | 4.03 | 5 | 4 | 0 | 0 | 0 | 22.1 | 17 | 11 | 10 | 4 | 1 | 5 | 28 | 0 | 11.3 | .202 |
| | Wichita | 1-0 | 0.00 | 1 | 0 | 0 | 0 | 0 | 3.0 | 2 | 0 | 0 | 0 | 0 | 0 | 2 | 0 | 6.0 | .200 |
| 2022 | Cedar Rapids | 7-6 | 4.83 | 18 | 16 | 0 | 0 | 0 | 72.2 | 76 | 45 | 39 | 14 | 2 | 25 | 68 | 4 | 8.4 | .265 |
| | Wichita | 2-0 | 5.82 | 6 | 4 | 0 | 0 | 0 | 17.0 | 23 | 11 | 11 | 3 | 1 | 7 | 14 | 1 | 7.4 | .319 |
| Minor | League Totals | 12-8 | 4.01 | 40 | 27 | 0 | 0 | 0 | 146.0 | 141 | 73 | 65 | 23 | 5 | 39 | 156 | 6 | 9.6 | .249 |

RUBIO, ORLANDO JOISES
HEIGHT: 6-0 BATS: R BORN: 1/3/2004 in Porlamar, Venzuela

WEIGHT: 170 THROWS: R RESIDES: Porlamar, Venzuela

SIGNED BY: - - SCHOOL: - -

HOW OBTAINED: Signed as an undrafted free agent on February 10, 2021.

YEAR TEAM W-L **ERA** G GS CG SH SV Н FR HR HB BB SO WP K/9 BAA 2021 DID NOT PLAY - INJURED 2022 3.94 0 32.0 q 21 193 DSL Twins 14 14 36 10.1 **Minor League Totals** 5-2 3.94 14 0 0 32.0 22 21 14 9 21 36 6 10.1 .193

RUCKER, JAKE ANDREW INFIELDER

 HEIGHT: 6-1
 BATS: R
 BORN: 9/14/1999 in Nashville, TN

 WEIGHT: 185
 THROWS: R
 RESIDES: Greenbrier, TN

SIGNED BY: Jack Powell SCHOOL: University of Tennessee

HOW OBTAINED: Selected by Twins in 7th round of the 2021 First-Year Player Draft.

9.61

2022: Split the season between Low-A Fort Myers, High-A Cedar Rapids and Triple-A St. Paul, batting .236 (106-for-450) with 25 doubles, six triples, nine home runs, 55 RBI, 19 stolen bases, 69 runs scored and a .711 OPS in 124 games...2021: Played first professional season for Low-A Fort Myers, hitting .265 (18-for-68) with two doubles, one triple, 10 RBI, 10 walks and a .700 OPS in 22 games...PERSONAL: His favorite food is Italian food, his favorite musical artist is Drake and his favorite movie is The Sandlot.

| YEAR | TEAM | AVG | G | AB | R | Н | 2B | 3B | HR | RBI | SH | SF | HB | BB | SO | SB | CS | OBP | OPS |
|-------|---------------|------|-----|-----|----|-----|----|----|----|-----|----|----|----|----|-----|----|----|------|------|
| 2021 | Fort Myers | .265 | 22 | 68 | 10 | 18 | 2 | 1 | 0 | 10 | 0 | 3 | 4 | 10 | 16 | 2 | 1 | .376 | .700 |
| 2022 | Fort Myers | .225 | 60 | 218 | 37 | 49 | 9 | 4 | 2 | 17 | 0 | 3 | 6 | 33 | 53 | 13 | 7 | .338 | .668 |
| | Cedar Rapids | .262 | 55 | 206 | 29 | 54 | 16 | 2 | 6 | 35 | 1 | 4 | 6 | 22 | 52 | 5 | 5 | .345 | .792 |
| | St. Paul | .115 | 9 | 26 | 3 | 3 | 0 | 0 | 1 | 3 | 0 | 1 | 1 | 2 | 10 | 1 | 0 | .200 | .431 |
| Minor | League Totals | .239 | 146 | 518 | 79 | 124 | 27 | 7 | 9 | 65 | 1 | 11 | 17 | 67 | 131 | 21 | 13 | .339 | .710 |

SABATO, AARON INFIELDER

See Pages 184-185

Frisco

| SA | DZECK, C | оиио | R WI | LLI | ٩М | | | | | | | | | | | | Р | ІТСН | IER |
|-------|---|------|------|--------------------------|----|---------|----|----|-------|-------------------|----|----------|---------|--------|----|----|----|------|------|
| | T: 6-7 IT: 235 D BY: | | T | ATS: R HROWS CHOOL | | d IC (T | X) | | | ORN: 10 Esides | | 1 in Cry | stal La | ke, IL | | | | | |
| HOW 0 | ETAINED: Signed as an undrafted free agent, February 7, 2023originally selected by Texas in 11th round of 2011 MLB Draft. | | | | | | | | | | | | | | | | | | |
| YEAR | TEAM | W-L | ERA | G | GS | CG | SH | SV | IP | Н | R | ER | HR | НВ | BB | SO | WP | K/9 | BAA |
| 2012 | Spokane | 1-4 | 4.06 | 15 | 15 | 0 | 0 | 0 | 62.0 | 44 | 38 | 28 | 2 | 12 | 47 | 58 | 13 | 8.4 | .200 |
| 2013 | Hickory | 12-4 | 2.25 | 24 | 24 | 0 | 0 | 0 | 132.0 | 102 | 43 | 33 | 4 | 13 | 51 | 78 | 23 | 5.3 | .216 |
| 2015 | High Desert | 2-1 | 3.98 | 11 | 8 | 0 | 0 | 0 | 40.2 | 32 | 22 | 18 | 4 | 3 | 24 | 48 | 6 | 10.7 | .213 |

22 21 21

19.2

0 0

16

| Sadze | ck continued | | | | | | | | | | | | | | | | | | |
|-------|--------------|------|------|----|----|---|---|---|-------|-----|----|----|----|----|----|-----|-----|------|------|
| 2016 | Frisco | 10-8 | 4.16 | 25 | 23 | 2 | 0 | 0 | 140.2 | 127 | 68 | 65 | 18 | 13 | 52 | 133 | 18 | 8.5 | .244 |
| 2017 | Frisco | 4-8 | 6.25 | 38 | 13 | 0 | 0 | 0 | 93.2 | 104 | 67 | 65 | 13 | 9 | 39 | 111 | 6 | 10.7 | .283 |
| 2018 | AZL Rangers | 0-0 | 0.00 | 3 | 2 | 0 | 0 | 0 | 4.1 | 3 | 0 | 0 | 0 | 0 | 1 | 10 | 0 | 20.8 | .176 |
| | Round Rock | 5-3 | 4.03 | 32 | 0 | 0 | 0 | 0 | 38.0 | 36 | 22 | 17 | 2 | 2 | 16 | 43 | 6 | 10.2 | .254 |
| | TEXAS | 0-0 | 0.96 | 13 | 2 | 0 | 0 | 0 | 9.1 | 6 | 2 | 1 | 0 | 1 | 11 | 7 | 1 | 6.8 | .182 |
| 2019 | SEATTLE | 0-1 | 2.66 | 20 | 0 | 0 | 0 | 1 | 23.2 | 18 | 10 | 7 | 3 | 2 | 15 | 27 | 4 | 10.3 | .200 |
| 2021 | Charlotte | 2-2 | 5.86 | 23 | 0 | 0 | 0 | 1 | 27.2 | 24 | 18 | 18 | 4 | 7 | 20 | 28 | 7 | 9.1 | .238 |
| | Nashville | 1-1 | 3.18 | 17 | 0 | 0 | 0 | 0 | 17.0 | 15 | 7 | 6 | 1 | 4 | 8 | 21 | 6 | 11.1 | .231 |
| 2022 | Nashville | 1-1 | 0.96 | 24 | 0 | 0 | 0 | 3 | 28.0 | 17 | 5 | 3 | 2 | 2 | 12 | 35 | 2 | 11.2 | .172 |
| | Rochester | 0-3 | 3.86 | 17 | 0 | 0 | 0 | 0 | 21.0 | 17 | 9 | 9 | 6 | 1 | 8 | 21 | 0 | 9.0 | .221 |
| | MILWAUKEE | 0-0 | 9.00 | 2 | 0 | 0 | 0 | 0 | 3.0 | 4 | 3 | 3 | 2 | 0 | 1 | 2 | - 1 | 6.0 | .333 |

SALAS, JOSE **INFIELDER**

36.0 28 15 11 5 3 27 36 6 9.0 .207

HEIGHT: 6-2 BATS: S BORN: 4/26/2003 in Kissimmee, FL WEIGHT: 191 THROWS: R RESIDES: - -

2 0 0

SCHOOL: - -SIGNED BY- -

39-36

0-1 2.75

HOW OBTAINED: Trade with Miami with RHP Pablo López and OF Byron Chourio in exchange for IF Luis Arraez on January 20, 2023.

2023: Ranked as the ninth-hest prospect in the Twins system entering 2023, by MLR com

4.08 236 91 2 0 4 624.2 543 320 283 57 70 295 602 91 8.7 .235

| 2020. | Natikou as tilo ililitii-bos | it prospu | ot iii ti | IC IWIII3 | System | II CIIICIII | iig ZUZU | , by IVIL | D.COIII. | | | | | | | | | | |
|-------|------------------------------|-----------|-----------|-----------|--------|-------------|----------|-----------|----------|-----|----|----|-----|----|-----|----|----|------|------|
| YEAR | TEAM | AVG | G | AB | R | Н | 2B | 3B | HR | RBI | SH | SF | HBP | BB | SO | SB | CS | OBP | OPS |
| 2021 | FCL Marlins | .370 | 28 | 92 | 14 | 34 | 10 | 0 | 1 | 11 | 0 | 0 | 4 | 11 | 23 | 8 | 5 | .458 | .969 |
| | Jupiter | 250 | 27 | 108 | 12 | 27 | 4 | 0 | 1 | 8 | 0 | 1 | 3 | 11 | 28 | 6 | 0 | .333 | .648 |
| 2022 | Jupiter | .267 | 61 | 221 | 40 | 59 | 13 | 3 | 5 | 24 | 1 | 3 | 9 | 23 | 54 | 15 | 1 | .355 | .776 |
| | Beloit | .230 | 48 | 191 | 29 | 44 | 7 | 1 | 4 | 17 | 1 | 0 | 5 | 20 | 41 | 18 | 0 | .319 | .659 |
| Minor | League Totals | .268 | 164 | 612 | 95 | 164 | 34 | 4 | 11 | 60 | 2 | 4 | 21 | 65 | 146 | 47 | 6 | .356 | .747 |

SANCHEZ, AARON

PITCHER

See Pages 186-188

Minor League Totals

Major League Totals

| SA | YRE, ALEC | WILL | IAM | | | | | | | | | | | | | Ol | UTF | FIELD | ER |
|--------|-----------------------|---------------|----------|----------|----------|-----------|----------|--------|----|-----------------|----------|----|---------|----|----|----|-----|-------|------|
| HEIGHT | | | | BATS: R | | | | | | 30RN: 10 | | | ver, OH | | | | | | |
| WEIGH | T: 195 | | Ti | HROWS: | - R | | | | R | RESIDES | : Dover, | OH | | | | | | | |
| SIGNED | D BY: Nick Venuto | | S | CHOOL: | Wright | ' State L | Universi | ity | | | | | | | | | | | |
| HOW 0 | DBTAINED: Selected by | y Twins in 1, | 7th rous | nd of 20 | 122 Firs | it-Year | Player L | Draft. | | | | | | | | | | | |
| YEAR | TEAM | AVG | G | AB | R | Н | 2B | 3B | HR | RBI | SH | SF | HB | BB | SO | SB | CS | OBP | OPS |
| 2022 | FCL Twins | .182 | 3 | 11 | 2 | 2 | 0 | 1 | 0 | 3 | 0 | 0 | 0 | 2 | 5 | 0 | 0 | .308 | .672 |
| | Fort Myers | .267 | 12 | 30 | 6 | 8 | 2 | 0 | 0 | 4 | 0 | 1 | 0 | 14 | 8 | 1 | 1 | .489 | .822 |
| Minor | League Totals | .244 | 15 | 41 | 8 | 10 | 2 | 1 | 0 | 7 | 0 | 1 | 0 | 16 | 13 | 1 | 1 | .448 | .789 |

SCHELL, AUSTIN MICHAEL CATCHER

HEIGHT: 5-11 BORN: 2/4/1999 in Fountain Valley, CA WEIGHT: 238 THROWS: R RESIDES: Fountain Valley, CA

SIGNED BY- - -SCHOOL: California State University, Fullerton

HOW OBTAINED: Signed as an undrafted free agent, January 25, 2023.

SCHERFF, ALEXANDER BROCK (ALEX) PITCHER HEIGHT: 6-3 BATS: S BORN: 2/5/1998 in Colleyville, TX

WEIGHT: 205 THROWS: R RESIDES: Colleyville, TX

SIGNED BY: Brandon Agamennone (BOS) SCHOOL: Colleyville Heritage High School (TX)

HOW OBTAINED: Trade with Boston in exchange for RHP Hansel Robles on July 30, 2021...originally drafted in fifth round of 2017 First-Year Player Draft.

2022: Spent the season with Double-A Wichita, going 0-2, 5.27 ERA (27.1 IP, 16 ER) with 15 walks & 28 strikeouts in 25 games...2021: Acquired by the Twins in exchange for right-handed pitcher Hansel Robles on July 30...was assigned to Double-A Wichita...placed on 7-day Injured List on July 30 with right shoulder impingement syndrome and missed the remainder of the season...overall, went 3-1, 2.45 ERA (29.1 IP, 8 ER) with 13 walks, 46 strikeouts, a .196 (22-for-112) opponent batting average and a 1.19 WHIP in 23 combined relief appearances between Greenville and Portland...marked his first professional season pitching solely in relief...2019. Tentered 2019 ranked as the Red Sox 26th-best prospect, per Baseball America...went 6-12, 4.66 ERA (129.11)e, 67 ER) with 55 walks, 112 strikeouts, a .287 opponent batting average and a 1.58 WHIP in 27 starts for Low-A Greenville (26 starts) and High-A Salem (1 start)...was tied for first among Sox minor leaguers in starts...led Low-A Greenville in starts (26) and innings pitched (123.0)...worked at least 6.0 innings in 10 of his starts, including a career-high 7.0 innings twice...also struck out a career-high nine batters on April 26 at Lexington... 2018: Went 1-5, 4.76 ERA (70.0 IP, 37 ER) with 24 walks, 54 strikeouts and a .280 opponent batting average in 17 games (16 starts) between the GCL Red Sox and Low-A Greenville...made professional debut on April 9 vs. Lexington; fanned Royals top 10 prospect Nick Pratto in the first inning for his first career strikeout...missed time on the 7-day Injured List from June 13-August 16 with a left oblique strain...pitched in two games (1 start) on rehab assignment with the GCL Red Sox on August 8 and 13, posting a 1.80 ERA (5.0 IP, 1 ER), one walk and three strikeouts.

| CLUB | W-L | ERA | G | GS | CG | SHO | SV | IP | Н | R | ER | HR | HB | BB | SO | WP | K/9 | BAA |
|---------------|---|--|---|---|---|---|---|---|--|---|--|---|--|---|---|--|--|--|
| GCL Red Sox | 0-0 | 1.80 | 2 | 1 | 0 | 0 | 0 | 5.0 | 5 | 1 | 1 | 0 | 0 | 1 | 3 | 1 | 5.4 | .294 |
| Greenville | 1-5 | 4.98 | 15 | 15 | 0 | 0 | 0 | 65.0 | 68 | 38 | 36 | 7 | 2 | 23 | 51 | 4 | 7.1 | .279 |
| Greenville | 5-12 | 4.83 | 26 | 26 | 0 | 0 | 0 | 123.0 | 144 | 75 | 66 | 14 | 9 | 53 | 109 | 12 | 8.0 | .294 |
| Salem | 1-0 | 1.42 | 1 | 1 | 0 | 0 | 0 | 6.1 | 5 | 1 | 1 | 0 | 0 | 2 | 3 | 0 | 4.3 | .227 |
| | | | | | | | | | | | | | | | | | | |
| Greenville | 2-1 | 2.78 | 17 | 0 | 0 | 0 | 3 | 22.2 | 17 | 8 | 7 | 1 | 2 | 11 | 37 | 3 | 14.7 | .198 |
| Portland | 1-0 | 1.35 | 6 | 0 | 0 | 0 | 1 | 6.2 | 5 | 2 | 1 | 0 | 0 | 2 | 9 | 0 | 12.2 | .192 |
| Wichita | 0-2 | 5.27 | 25 | 0 | 0 | 0 | 2 | 27.1 | 26 | 24 | 16 | 5 | 1 | 15 | 28 | 2 | 9.2 | .250 |
| League Totals | 10-20 | 4.50 | 92 | 43 | 0 | 0 | 6 | 256.0 | 270 | 149 | 128 | 27 | 14 | 107 | 240 | 22 | 8.4 | .273 |
| | GCL Red Sox Greenville Greenville Salem Greenville Portland Wichita | GCL Red Sox 0-0 Greenville 1-5 Greenville 5-12 Salem 1-0 Greenville 2-1 Portland 1-0 Wichita 0-2 | GCI Red Sox 0-0 1.80 Greenville 1-5 4.98 Greenville 5-12 4.83 Salem 1-0 1.42 Greenville 2-1 2.78 Portland 1-0 1.35 Wichita 0-2 5.27 | GCL Red Sox 0-0 1.80 2 Greenville 1-5 4.98 15 Greenville 5-12 4.83 26 Salem 1-0 1.42 1 Greenville 2-1 2.78 17 Portland 1-0 1.35 6 Wichita 0-2 5.27 25 | GCI Red Sox 0-0 1.80 2 1 Greenville 1-5 4.98 15 15 Greenville 5-12 4.83 26 26 Salem 1-0 1.42 1 1 Greenville 2-1 2.78 17 0 Portland 1-0 1.35 6 0 Wichita 0-2 5.27 25 0 | GCI Red Sox 0-0 1.80 2 1 0 Greenville 1-5 4.98 15 15 0 Greenville 5-12 4.83 26 26 0 Salem 1-0 1.42 1 1 0 Greenville 2-1 2.78 17 0 0 Portland 1-0 1.35 6 0 0 Wichita 0-2 5.27 25 0 0 | GCI Red Sox 0-0 1.80 2 1 0 0 Greenville 1-5 4.98 15 15 0 0 Greenville 5-12 4.83 26 26 0 0 Salem 1-0 1.42 1 1 0 0 Greenville 2-1 2.78 17 0 0 0 Portland 1-0 1.35 6 0 0 0 Wichita 0-2 5.27 25 0 0 0 | GCI Red Sox 0-0 1.80 2 1 0 0 0 Greenville 1-5 4.98 15 15 0 0 0 Greenville 5-12 4.83 26 26 0 0 0 Salem 1-0 1.42 1 1 0 0 0 Greenville 2-1 2.78 17 0 0 0 3 Portland 1-0 1.35 6 0 0 0 1 Wichita 0-2 5.27 25 0 0 2 | GCI Red Sox 0-0 1.80 2 1 0 0 5.0 Greenville 1-5 4.98 15 15 0 0 0 65.0 Greenville 5-12 4.83 26 26 0 0 0 123.0 Salem 1-0 1.42 1 1 0 0 0 6.1 Greenville 2-1 2.78 17 0 0 0 3 22.2 Portland 1-0 1.35 6 0 0 0 1 6.2 Wichita 0-2 5.27 25 0 0 2 27.1 | GCI Red Sox 0-0 1.80 2 1 0 0 0 5.0 5 Greenville 1-5 4.98 15 15 0 0 0 6.50 68 Greenville 5-12 4.83 26 26 0 0 0 123.0 144 Salem 1-0 1.42 1 1 0 0 0 6.1 5 Greenville 2-1 2.78 17 0 0 0 3 22.2 17 Portland 1-0 1.35 6 0 0 0 1 6.2 5 Wichita 0-2 5.27 25 0 0 0 2 27.1 26 | GCI Red Sox 0-0 1.80 2 1 0 0 5.0 5 1 Greenville 1-5 4.98 15 15 0 0 0 65.0 68 38 Greenville 5-12 4.83 26 26 0 0 0 123.0 144 75 Salem 1-0 1.42 1 1 0 0 0 6.1 5 1 Greenville 2-1 2.78 17 0 0 0 3 22.2 17 8 Portland 1-0 1.35 6 0 0 0 1 6.2 5 2 Wichita 0-2 5.27 25 0 0 0 2 27.1 26 24 | GCI Red Sox 0-0 1.80 2 1 0 0 5.0 5 1 1 Greenville 1-5 4.98 15 15 0 0 0 65.0 68 38 36 Greenville 5-12 4.83 26 26 0 0 0 123.0 144 75 66 Salem 1-0 1.42 1 1 0 0 0 6.1 5 1 1 Greenville 2-1 2.78 17 0 0 0 3 22.2 17 8 7 Portland 1-0 1.35 6 0 0 0 1 6.2 5 2 1 Wichita 0-2 5.27 25 0 0 0 2 27.1 26 24 16 | GCI Red Sox 0-0 1.80 2 1 0 0 5.0 5 1 1 0 Greenville 1-5 4.98 15 15 0 0 0 65.0 68 38 36 7 Greenville 5-12 4.83 26 26 0 0 0 123.0 144 75 66 14 Salem 1-0 1.42 1 1 0 0 0 6.1 5 1 1 0 Greenville 2-1 2.78 17 0 0 0 3 22.2 17 8 7 1 Portland 1-0 1.35 6 0 0 0 1 6.2 5 2 1 0 Wichita 0-2 5.27 25 0 0 2 27.1 26 24 16 5 | GCI Red Sox 0-0 1.80 2 1 0 0 5.0 5 1 1 0 0 Greenville 1-5 4.98 15 15 0 0 65.0 68 38 36 7 2 Greenville 5-12 4.83 26 26 0 0 0 123.0 144 75 66 14 9 Salem 1-0 1.42 1 1 0 0 0.61 5 1 1 0 0 NO SEASON - DID NOT PLAY NO SEASON - DID NOT PLAY Greenville 2-1 2.78 17 0 0 0 3 22.2 17 8 7 1 2 Portland 1-0 1.35 6 0 0 0 1 6.2 5 2 1 0 0 Wichita 0-2 5.27 25 0 | GCI Red Sox 0-0 1.80 2 1 0 0 5.0 5 1 1 0 0 1 Greenville 1-5 4.98 15 15 0 0 65.0 68 38 36 7 2 23 Greenville 5-12 4.83 26 26 0 0 0 123.0 144 75 66 14 9 53 Salem 1-0 1.42 1 1 0 0 6.1 5 1 1 0 0 2 Wichita 2-1 2.78 17 0 0 0 3 22.2 17 8 7 1 2 11 Portland 1-0 1.35 6 0 0 0 1 6.2 5 2 1 0 0 2 Wichita 0-2 5.27 25 0 0 2 27 | GCI Red Sox 0-0 1.80 2 1 0 0 0 5.0 5 1 1 0 0 0 1 3 Greenville 1-5 4.98 15 15 0 0 0 0 65.0 68 38 36 7 2 23 51 Greenville 5-12 4.83 26 26 0 0 0 123.0 144 75 66 14 9 53 109 Salem 1-0 1.42 1 1 0 0 0 6.1 5 1 1 0 0 0 2 3 3 Salem Selem 1-0 1.42 1 1 0 0 0 0 6.1 5 1 1 0 0 0 2 3 3 Salem Selem Selem 1-0 1.42 1 1 0 0 0 0 0 0 0 0 0 0 0 0 0 0 0 0 0 | GCI Red Sox 0-0 1.80 2 1 0 0 5.0 5 1 1 0 0 1 3 1 Greenville 1-5 4.98 15 15 0 0 65.0 68 38 36 7 2 23 51 4 Greenville 5-12 4.83 26 26 0 0 123.0 144 75 66 14 9 53 109 12 Salem 1-0 1.42 1 1 0 0 6.1 5 1 1 0 0 2 3 0 NO SEASON - DID NOT PLAY Greenville 2-1 2.78 17 0 0 0 3 22.2 17 8 7 1 2 11 37 3 Portland 1-0 1.35 6 0 0 0 2 2.71 26< | GCI Red Sox 0-0 1.80 2 1 0 0 0 5.0 5 1 1 0 0 0 1 3 1 5.4 Greenville 1-5 4.98 15 15 0 0 0 0 65.0 68 38 36 7 2 23 51 4 7.1 Greenville 5-12 4.83 26 26 0 0 0 123.0 144 75 66 14 9 53 109 12 8.0 Salem 1-0 1.42 1 1 0 0 0 6.1 5 1 1 0 0 0 2 3 0 4.3 Salem 1-0 1.42 1 1 0 0 0 3 22.2 17 8 7 1 2 11 37 3 14.7 Portland 1-0 1.35 6 0 0 0 1 2.2.2 17 8 7 1 2 11 37 3 14.7 Portland 1-0 1.35 6 0 0 0 1 6.2 5 2 1 0 0 0 2 2.7 1 26 24 16 5 1 15 28 2 9.2 |

SCHMIDT, KYLE ALEXANDER CATCHER HEIGHT: 6-0 BORN: 7/13/1997 in Austin TX WEIGHT: 205 THROWS: R RESIDES: Smithville, TX SCHOOL: University of Richmond SIGNED BY: John Wilson HOW OBTAINED: Selected by Twins in 33rd round of 2019 First-Year Player Draft. YEAR TEAM AVG G AR R HR RBI SH SF HR BB SO SB CS NRP OPS 2019 GCL Twins .167 9 30 4 5 0 0 5 0 1 2 7 1 0 .235 .435 1 5 18 1 6 0 0 0 4 0 0 Elizabethton 333 1 0 4 0 1 .368 .757 Cedar Rapids .053 38 0 2 0 0 1 0 0 3 13 0 1 .119 .198 2020 NO SEASON - DID NOT PLAY 2021 Fort Myers 302 25 86 17 26 6 1 1 12 0 0 1 17 20 0 0 .423 .853 Cedar Rapids .185 22 65 6 12 1 0 0 1 0 0 2 9 24 0 1 .303 .503 St. Paul 000 1 1 0 0 0 0 0 0 0 0 1 0 0 000 .000 2022 Fort Myers .244 28 90 8 22 4 0 4 20 0 1 0 24 0 0 .296 .718 Cedar Rapids nnn 1 3 Λ Λ Λ Λ Λ Λ Λ Λ Λ Λ Λ 250 .250 1 1 8 0

1

SCHOBEL, TANNER GEORGE **HEIGHT:** 5-10 BATS: R

.296 **INFIELDER**

2

.248 .458

.586

WEIGHT: 170 THROWS: R

180

211 129 431 44 91 14 1 ĥ 53 Λ 3 7 46 128 1

> BORN: 6/4/2001 in Panama City, FL RESIDES: Panama City, FL

6 34 0

0 0

SCHOOL: Virginia Tech SIGNED BY: John Wilson

HOW OBTAINED: Selected by Twins in competitive balance round B (68th overall) of 2022 First-Year Player Draft.

18 0

100

2023: Ranked as the 17th-best prospect in the Twins system entering 2023, by MLB.com...2022: Ranked as the 14th-best prospect in the Twins system by MLB.com... made his professional debut on August 4 with FCI Twins and hit a combined .237 (27-for-114) with four doubles, one home run, 11 RBI, 19 walks, seven stolen bases

| and 14 | i runs scored in 32 game | es detwe | en the | ful iwii | ns and | LOW-A | FORT IVIYE | ers. | | | | | | | | | | | |
|--------|--------------------------|----------|--------|----------|--------|-------|------------|------|----|-----|----|----|-----|----|----|----|----|------|------|
| YEAR | TEAM | AVG | G | AB | R | Н | 2B | 3B | HR | RBI | SH | SF | HBP | BB | SO | SB | CS | OBP | OPS |
| 2022 | FCL Twins | .200 | 4 | 15 | 3 | 3 | 1 | 0 | 0 | 1 | 0 | 0 | 0 | 1 | 3 | 1 | 0 | .250 | .517 |
| | Fort Myers | .242 | 28 | 99 | 11 | 24 | 3 | 0 | 1 | 10 | 0 | 1 | 2 | 18 | 23 | 6 | 1 | .367 | .670 |
| Minor | League Totals | 237 | 32 | 114 | 14 | 27 | 4 | Π | 1 | 11 | Π | 1 | 2 | 19 | 26 | 7 | 1 | 353 | 651 |

SCHULFER, AUSTIN

PITCHER

See Page 192

Wichita

Minor League Totals

SEVERINO, YUNIOR

INFIELDER

BATS: S HEIGHT: 6-1 WFIGHT: 189 THROWS. R BORN: 10/3/1999 in Santo Domingo Este, DR

RESIDES: Santo Domingo Este, DR

SCHOOL: - -

ORIGINALLY SIGNED BY: Braves as an undrafted free agent, July 2, 2016. HOW OBTAINED: Signed as a minor league free agent, December 8, 2017.

2022: Split the season between High-A Cedar Rapids and Double-A Wichita, batting .278 (84-for-302) with 17 doubles, two triples, 19 home runs, 65 RBI, 39 walks, 49 runs scored and a .907 OPS in 83 games...2021: Ranked as the 26th-best prospect in the Twins farm system by MLB.com...split the season between Low-A Fort Myers and High-A Cedar Rapids, hitting .273 (99-for-263) with 49 runs scored, 29 doubles, two triples, eight home runs, 70 RBI, 52 walks, three stolen bases and a .802 OPS in 98 games...named Twins minor league Player of the Week on August 15...2020: Ranked as the 24th-best prospect in the Twins farm system by MLB.com... the 2020 minor league season was cancelled due to Covid-19...2019: Entered the season ranked the 10th-best prospect in the Twins system by Baseball America... split the season between GCL Twins and Low-A Cedar Rapids, hitting .240 (24-for-100) with nine runs scored, eight doubles, one triple, one home run, 10 RBI, seven walks and a .657 OPS in 28 games... 2018: Spent the season with Rookie-Elizabethton... in 49 games hit .263 (52-for-198) with 32 runs scored, eight doubles, eight home runs, 28 RBI and 17 walks,

| YEAR | TEAM | AVG | G | AB | R | Н | 2B | 3B | HR | RBI | SH | SF | HB | BB | SO | SB | CS | OBP | OPS |
|-------|---------------|------|-----|------|-----|-----|----|--------|--------|--------|------|----|----|-----|-----|----|----|------|------|
| 2017 | DSL Braves | .189 | 10 | 37 | 6 | 7 | 2 | 1 | 0 | 2 | 0 | 0 | 1 | 8 | 6 | 0 | 0 | .348 | .645 |
| | GCL Braves | .286 | 48 | 189 | 27 | 54 | 17 | 2 | 3 | 27 | 0 | 0 | 1 | 16 | 61 | 0 | 1 | .345 | .789 |
| 2018 | Elizabethton | .263 | 49 | 198 | 32 | 52 | 8 | 0 | 8 | 28 | 0 | 2 | 1 | 17 | 52 | 0 | 1 | .321 | .745 |
| 2019 | GCL Twins | .227 | 6 | 22 | 2 | 5 | 1 | 1 | 1 | 2 | 0 | 0 | 0 | 0 | 6 | 0 | 0 | .227 | .727 |
| | Cedar Rapids | .244 | 22 | 78 | 7 | 19 | 7 | 0 | 0 | 8 | 0 | 1 | 0 | 7 | 27 | 0 | 0 | .302 | .636 |
| 2020 | | | | | | | N |) SEAS | ON - D | ID NOT | PLAY | | | | | | | | |
| 2021 | Fort Myers | .245 | 63 | 229 | 30 | 56 | 17 | 1 | 5 | 53 | 0 | 2 | 5 | 32 | 75 | 2 | 0 | .347 | .740 |
| | Cedar Rapids | .321 | 35 | 134 | 19 | 43 | 12 | 1 | 3 | 17 | 0 | 1 | 2 | 20 | 50 | 1 | 0 | .414 | .907 |
| 2022 | Cedar Rapids | .283 | 46 | 159 | 30 | 45 | 9 | 2 | 11 | 40 | 0 | 1 | 6 | 25 | 43 | 0 | 0 | .398 | .970 |
| | Wichita | .273 | 37 | 143 | 19 | 39 | 8 | 0 | 8 | 25 | 0 | 2 | 1 | 14 | 48 | 0 | 1 | .338 | .835 |
| Minor | League Totals | .269 | 316 | 1189 | 172 | 320 | 81 | 8 | 39 | 202 | 0 | 9 | 17 | 139 | 368 | 3 | 3 | .352 | .801 |

SHARPE, ZARION DEONTA PITCHER

HEIGHT: 6-5 BATS: R BORN: 9/30/1998 in Pinetops, NC

WEIGHT: 207 THROWS: I RESIDES: - -SCHOOL: UNC Wilmington

HOW OBTAINED: Signed as an undrafted free agent on July 21, 2020.

| YEAR | TEAM | W-L | ERA | G | GS | CG | SH | SV | IP | Н | R | ER | HR | HB | BB | SO | WP | K/9 | BAA |
|-------|---------------|-----|------|----|----|----|----|-------|----------|--------|--------|----|----|----|----|----|----|-----|------|
| 2021 | Fort Myers | 6-2 | 3.62 | 22 | 6 | 0 | 0 | 0 | 59.2 | 62 | 31 | 24 | 1 | 4 | 26 | 57 | 7 | 8.6 | .262 |
| 2022 | | | | | | | IN | JUREI | LIST - E | OID NO | T PLAY | | | | | | | | |
| Minor | League Totals | 6-2 | 3.62 | 22 | 6 | 0 | 0 | 0 | 59.2 | 62 | 31 | 24 | 1 | 4 | 26 | 57 | 7 | 8.6 | .262 |

SHUFFIELD, DALTON EUGENE INFIELDER

HEIGHT: 5-9 BORN: 3/31/1999 in San Antonio, TX WEIGHT: 170 THROWS: R RESIDES: San Antonio, TX

SIGNED BY: Trevor Brown SCHOOL: Texas State University

HOW OBTAINED: Selected by Twins in 10th round of 2022 First-Year Player Draft

RBI ΗВ YEAR TEAM AVG G AB R Н HR SH SF BB SO SB CS OBP OPS 2022 FCL Twins .500 3 10 4 5 0 1 2 0 n n 3 0 0 0 .615 1.415 7 0 .292 8 24 3 0 1 2 0 0 0 4 10 2 0 .393 .810 Cedar Rapids 5 2 2 St. Paul .271 14 48 13 3 9 0 0 3 14 1 0 .314 .856

> 4 13 0 0 0 10 24 3 0 380 .917

2 **CATCHER** SILVA, CARLOS

HEIGHT: 5-10 BATS: R BORN: 3/1/2006 in El Tigre, Venezuela

WEIGHT: 168 THROWS: R SCHOOL - -

SIGNED BY: Marlon Nava HOW OBTAINED: Signed as an undrafted free agent on January 15, 2022

305 25 82 12 25 3

SISCO, CHANCE

CATCHER

PITCHER

OUTFIELDER

See Pages 193-194

Minor League Totals

SMITH, ARMANI CHRISTOPHER LEE HEIGHT: 6-4 BATS- R BORN: 7/19/1998 in Walnut Creek, CA WEIGHT: 215 THROWS: R RESIDES: Walnut Creek, CA

SIGNED BY- -SCHOOL: UC Santa Barbara

HOW OBTAINED: Claimed off waivers from San Francisco in AAA phase of 2022 Rule 5 Draft.

YEAR TEAM AVG G AB R 2B 3B RRI SH SF HR BB SO SB CS OBP OPS HR .211 318 .634 2019 **AZL Giants** 19 4 0 3 0 0 3 7 50 6 3 4 0 2 0 2 2 .372 .826 Salem-Keizer .307 163 20 25 18 2020 NO SEASON - DID NOT PLAY .339 0 992 2021 59 12 20 3 1 4 14 0 2 11 2 365 San Jose 1 1 2 793 .279 69 43 72 8 251 Eugene 258 14 45 4 84 4 13 0 2022 Eugene .233 24 73 17 1 Δ 16 24 .378 .816 Richmond .228 75 263 24 60 12 2 21 2 2 35 89 3 3 .321 .625 Minor League Totals .267 231 835 114 223 9 22 123 270 13 7 348 .759

SORIANO, EDUARDO HEIGHT: 6-1 BATS- R

BORN: 10/4/2002 in Puerto Plata, DR WEIGHT: 190 THROWS: R RESIDES: Puerto Plata. DR

SIGNED BY- - -SCHOOL - -

HOW OBTAINED: Signed as an undrafted free agent, October 15, 2020.

GS ΙÞ W-I FRA G CG SH SV Н R FR HR HR RR Sn WP K/9 BAA TEAM 2021 DSL Twins 3-3 4.85 10 0 0 0 13.0 8 10 7 8 11 8 7.6 178 25.1 3 7 19 3 .229 DSL Twins 1-2 2 13 11 0 22 10 6 68 Minor League Totals 4-5 2 Λ 38 1 20 13 2 15 30 11 7 N .213

SOTO, ELLIOT **INFIELDER**

See Pages 197-198

SOTO, YONARDY OUTFIELDER

HEIGHT: 5-11 BATS- I BORN: 1/31/2003 in Peravia, Dominican Republic

WFIGHT: 180 THROWS: L RESIDES: Dominican Republic

SIGNED BY-SCHOOL: -HOW OBTAINED: Signed as an undrafted free agent, July 2, 2019.

AB BB OBP OPS YFAR TFAM AVG G R HR RRI SF HR SB 2020 NO SEASON - DID NOT PLAY 0 7 2021 FCI Twins 228 31 92 9 21 0 n 15 32 3 343 647 4 1 23 8 2 2 313 2022 .204 18 0 3 0 0 18 .667 FCL Twins 39 113 46 Minor League Totals .215 205 27 44 12 0 4 22 0 0 33 78 5 3 326 .658

SOULARIE, ALERICK DEMOND

OUTFIELDER

HEIGHT: 6-0 BATS: R BORN: 7/5/1999 in Houston, TX THROWS: R WEIGHT: 175 RESIDES: Houston, TX

SIGNED BY: Jack Powell SCHOOL: University of Tennessee

HOW OBTAINED: Drafted by Twins in 2nd round (59th Overall) in 2020 First-Year Player Draft.

2022: Ranked as 25th-best prospect in Twins system by MLB.com, entering 2022...spent the season with High-A Cedar Rapids, batting .227 (75-for-330) with 15 doubles, three triples, 10 home runs, 39 RBI, 48 walks, 68 runs scored and a .716 OPS in 91 games...2021: Ranked as the 18th-best prospect in the Twins farm system by MLB.com...split the season between Rookie FCL Twins and Low-A Fort Myers, hitting .240 (30-for-125) with 24 runs scored, four doubles, one triple, three home runs, 15 RBI, 23 walks, nine stolen bases and a.727 OPS in 34 games...2020: The 2020 minor league season was cancelled due to Covid-19...AMATEUR: Plaved 16 games in a shortened season for the Volunteers in 2020, hitting .267 (16-for-60) with one double, five home runs (team-lead), 17 RBI, 16 runs scored and 12 walks with a .392 on-base percentage...the Houston, TX native was named 2020 Preseason All-SEC First Team, 2020 D1Baseball.com Preseason First Team All-American. 2020 NCBWA Preseason Second Team All-American, 2020 Perfect Game Preseason Third Team All-American and 2020 Baseball America Preseason Second Team All-American...he was ranked as the 105th best prospect in the draft by MLB.com...PERSONAL: Second Team All-American by Baseball America and Perfect Game, 59th overall draft pick by the Twins in 2020...his favorite food is burgers, his favorite movie is "8 Seconds" and his favorite college sports team is Tennessee...Instagram: @al_soularie, Twitter: @Al_Soularie...favorite food is burgers and favorite musical artist is Lil Durk.

| YEAR | TEAM | AVG | G | AB | R | Н | 2B | 3B | HR | RBI | SH | SF | НВ | BB | SO | SB | CS | OBP | OPS |
|-------|---------------|------|-----|-----|----|-----|----|---------|--------|---------|------|----|----|----|-----|----|----|------|-------|
| 2020 | | | | | | | N | IO SEAS | 0N - I | OID NOT | PLAY | | | | | | | | |
| 2021 | FCL Twins | .350 | 6 | 20 | 3 | 7 | 1 | 0 | 1 | 3 | 0 | 0 | 1 | 4 | 6 | 0 | 0 | .480 | 1.030 |
| 2022 | Fort Myers | .219 | 28 | 105 | 21 | 23 | 3 | 1 | 2 | 12 | 0 | 0 | 1 | 19 | 31 | 9 | 1 | .344 | .668 |
| | Cedar Rapids | .227 | 91 | 330 | 68 | 75 | 15 | 3 | 10 | 39 | 0 | 4 | 7 | 48 | 106 | 18 | 5 | .334 | .716 |
| Minor | League Totals | .231 | 125 | 455 | 92 | 105 | 19 | 4 | 13 | 54 | 0 | 4 | 9 | 71 | 143 | 27 | 6 | .343 | .719 |

| ST | ANKIEWIC | z, jo | HN S | TEF | PHE | N | | | | | | | | | | | Р | ІТСН | IER |
|-------------------------|--------------------|-----------|------------|---------------------------|--------|----------|---------|----|------|-------------------|----|---------|---------|----|----|----|----|------|------|
| HEIGH WEIGH SIGNE | | | T | ATS: R Hrows Chool: | | ım Univ | versity | | | ORN: 9/ Esides | | in Voor | hees, N | J | | | | | |
| HOW 0 | BTAINED: Signed as | an undraf | ted free a | agent, D | ecemb) | er 14, 2 | 2020. | | | | | | | | | | | | |
| YEAR | TEAM | W-L | ERA | G | GS | CG | SH | SV | IP | Н | R | ER | HR | HB | BB | SO | WP | K/9 | BAA |
| 2021 | FCL Twins | 0-0 | 4.50 | 1 | 1 | 0 | 0 | 0 | 2.0 | 2 | 1 | 1 | 0 | 0 | 1 | 6 | 0 | 27.0 | .222 |
| | Fort Myers | 1-0 | 2.70 | 7 | 4 | 0 | 0 | 0 | 23.1 | 18 | 7 | 7 | 0 | 1 | 8 | 24 | 2 | 9.3 | .212 |
| 2022 | Fort Myers | 3-0 | 0.83 | 4 | 4 | 0 | 0 | 0 | 21.2 | 11 | 3 | 2 | 0 | 0 | 5 | 31 | 2 | 12.9 | .147 |
| | Cedar Rapids | 2-4 | 5.86 | 11 | 10 | 0 | 0 | 0 | 43.0 | 50 | 28 | 28 | 5 | 1 | 16 | 37 | 3 | 7.8 | .289 |
| Minor | League Totals | 6-4 | 3.80 | 23 | 19 | 0 | 0 | 0 | 90.0 | 81 | 39 | 38 | 5 | 2 | 30 | 98 | 7 | 9.8 | .237 |

ST. JOHN, KENTON LOCKE (LOCKE)

PITCHER

HEIGHT: 6-3 BATS- I BORN: 1/31/1993 in Pell City, AL RESIDES: - -

WFIGHT: 180 THROWS- I

SIGNED BY: - -SCHOOL: South Alabama HOW OBTAINED: Signed as an undrafted free agent, February 1, 2023.

2022: Appeared in five games with Triple-A lowa and pitched two innings in one relief appearance with Chicago on May 30 at Milwaukee before the Cubs DFA'd him in May...made his Mets debut with Triple-A Syracuse on May 14, holding Scranton/Wilkes-Barre to a run on two hits in one inning...2021: Appeared in 36 games in 2021 with Triple-A Toledo, made five starts and posted a 4-0 record and 2.58 ERA (17 ER/59.1 IP), allowing 53 hits, 25 walks and striking out 75 batters... Ranked second among Toledo pitchers in ERA (min. 25.0 IP)...2019: Made his major league debut on June 25, 2019 at Detroit...went 0.2 innings, allowing no runs or hits in the relief appearance for Texas...In seven games (all relief appearances) with Texas, he recorded a 5.40 ERA (4 ER/ 6.2 IP), allowing seven hits and four walks, and striking out five...Combined to go 5-4 with Triple-A Nashville and Double-A Frisco with a 4.38 ERA (24 ER/ 49.1 IP) over 39 games...Was seventh in the Texas League (min. 25 IP) with a 1.52 ERA...2018: In 2018, was 6-3 with a 2.67 ERA (18 ER/60.2 IP) in 40 relief outings with Single-A Down East and Double-A Frisco...His 2.06 ERA ranked sixth in the Carolina League (min. 40 IP)...AMATEUR: Played at Southern Union Community College for two years before transferring to

| YEAR | sity of South Alabam TEAM | W-L | ERA | G | GS | CG | SH | SV | orded 10 IP | Н | R | ER | HR | НВ | BB | SO | WP | K/9 | BAA |
|-------|------------------------------|-------|-------|-----|----|----|----|----|----------------|-----|-----|-----|----|----|-----|-----|----|------|------|
| 2014 | GCL Tigers | 0-0 | 1.50 | 2 | 2 | 0 | 0 | 0 | 6.0 | 4 | 1 | 1 | 0 | 1 | 3 | 7 | 1 | 10.5 | .200 |
| | Lakeland | 2-4 | 5.67 | 8 | 8 | 0 | 0 | 0 | 39.2 | 54 | 27 | 25 | 3 | 0 | 15 | 18 | 3 | 4.1 | .342 |
| 2015 | GCL Tigers | 1-0 | 0.69 | 3 | 1 | 0 | 0 | 0 | 13.0 | 7 | 1 | 1 | 1 | 0 | 5 | 18 | 1 | 12.5 | .152 |
| | Connecticut | 0-0 | 5.63 | 1 | 0 | 0 | 0 | 0 | 8.0 | 11 | 5 | 5 | 1 | 0 | 1 | 11 | 1 | 12.4 | .333 |
| | Lakeland | 2-10 | 5.00 | 19 | 19 | 0 | 0 | 0 | 93.2 | 112 | 59 | 52 | 2 | 6 | 39 | 47 | 10 | 4.5 | .311 |
| 2016 | Connecticut | 6-7 | 2.12 | 15 | 15 | 0 | 0 | 0 | 89.1 | 78 | 32 | 21 | 3 | 3 | 26 | 71 | 5 | 7.2 | .233 |
| 2017 | West Michigan | 1-5 | 2.94 | 27 | 1 | 0 | 0 | 2 | 64.1 | 54 | 23 | 21 | 6 | 3 | 17 | 74 | 3 | 10.4 | .224 |
| 2018 | Down East | 4-3 | 2.06 | 29 | 0 | 0 | 0 | 3 | 43.2 | 30 | 14 | 10 | 4 | 7 | 15 | 61 | 2 | 12.6 | .203 |
| | Frisco | 2-0 | 4.24 | 11 | 0 | 0 | 0 | 0 | 17.0 | 16 | 8 | 8 | 3 | 1 | 8 | 17 | 2 | 9.0 | .254 |
| 2019 | Frisco | 3-2 | 1.52 | 22 | 0 | 0 | 0 | 4 | 29.2 | 21 | 8 | 5 | 2 | 1 | 13 | 42 | 1 | 12.7 | .202 |
| | Nashville | 2-2 | 8.69 | 17 | 0 | 0 | 0 | 0 | 19.2 | 19 | 19 | 19 | 4 | 1 | 11 | 23 | 2 | 10.5 | .254 |
| | TEXAS | 0-0 | 5.40 | 7 | 0 | 0 | 0 | 0 | 6.2 | 7 | 4 | 4 | 0 | 0 | 4 | 5 | 0 | 6.8 | .241 |
| 2021 | Toledo | 4-0 | 2.58 | 36 | 5 | 0 | 0 | 2 | 59.1 | 53 | 17 | 17 | 4 | 2 | 25 | 75 | 2 | 11.4 | .232 |
| 2022 | Iowa | 0-1 | 5.14 | 5 | 0 | 0 | 0 | 0 | 7.0 | 7 | 4 | 4 | 1 | 3 | 6 | 8 | 0 | 10.3 | .250 |
| | Syracuse | 2-5 | 6.00 | 29 | 1 | 0 | 0 | 1 | 42.0 | 37 | 33 | 28 | 8 | 7 | 23 | 35 | 2 | 7.5 | .237 |
| | CHICAGO-NL | 0-0 | 13.50 | 1 | 0 | 0 | 0 | 0 | 2.0 | 3 | 3 | 3 | 2 | 0 | 0 | 4 | 0 | 18.0 | .333 |
| Minor | League Totals | 29-39 | 3.67 | 225 | 52 | 0 | 0 | 12 | 532.1 | 503 | 251 | 217 | 42 | 35 | 207 | 507 | 35 | 8.6 | .252 |
| Major | League Career | 0-0 | 7.27 | 8 | 0 | 0 | 0 | 0 | 8.2 | 10 | 7 | 7 | 2 | 0 | 4 | 9 | 0 | 9.4 | .263 |

STEWART, BROCK

PITCHER

See Pages 199-200

SURUMAY, JEICOL

PITCHER

HEIGHT: 5-10 BATS: R BORN: 1/9/2006 in Venezuela WEIGHT: 168 THROWS: R RESIDES: - -

SIGNED BY: Marlon Nava SCHOOL: -

HOW OBTAINED: Signed as an undrafted free agent on January 15, 2022

SWAIN, MATTHEW BERNARD

PITCHER

WEIGHT: 225 SIGNED BY: Jack Powell

HEIGHT: 6-7

BATS- R THRNWS- R SCHOOL: Georgia Gwinnett College BORN: 8/20/1997 in Atlanta, GA RESIDES: Stone Mountain, GA

Swain continued...

HOW OBTAINED: Selected by Twins in 23rd round of 2019 First-Year Player Draft.

PERSONAL: Favorite food is not wings, favorite musical artist is Future and favorite movie is Hardball...favorite pro sports team is the Los Angeles Lakers.

| YEAR | TEAM | W-L | ERA | G | GS | CG | SH | SV | IP | Н | R | ER | HR | HB | BB | SO | WP | K/9 | BAA |
|-------|---------------|------|------|----|----|----|----|-------|----------|-------|------|----|----|----|----|-----|----|------|------|
| 2019 | GCL Twins | 1-0 | 4.66 | 11 | 2 | 0 | 0 | 3 | 19.1 | 22 | 13 | 10 | 1 | 1 | 10 | 21 | 2 | 9.8 | .289 |
| 2020 | | | | | | | N | O SEA | SON - DI | D NOT | PLAY | | | | | | | | |
| 2021 | Fort Myers | 6-2 | 4.60 | 35 | 1 | 0 | 0 | 5 | 60.2 | 44 | 35 | 31 | 9 | 3 | 31 | 70 | 6 | 10.4 | .194 |
| 2022 | Fort Myers | 2-1 | 0.00 | 14 | 0 | 0 | 0 | 7 | 21.0 | 4 | 1 | 0 | 0 | 2 | 5 | 31 | 3 | 13.3 | .062 |
| | Cedar Rapids | 1-3 | 6.15 | 23 | 0 | 0 | 0 | 0 | 33.2 | 34 | 25 | 23 | 5 | 1 | 21 | 34 | 5 | 9.1 | .254 |
| Minor | League Totals | 10-6 | 4.28 | 83 | 3 | 0 | 0 | 15 | 134.2 | 104 | 74 | 64 | 15 | 7 | 67 | 156 | 16 | 10.4 | .207 |

BORN: 11/2/1998 in Bishop, GA

RESIDES: Bishop, GA

TATE, COLE CLIFTON

INFIELDER

HEIGHT: 6-2 BATS: R WEIGHT: 192 THROWS: R

SIGNED BY: - -SCHOOL: University of Georgia (GA)

HOW OBTAINED: Signed as a minor league free agent, January 30, 2023.

CATCHER

TATUM, DILLON CHARLES HEIGHT: 6-0 BATS: R BORN: 5/24/2000 in Stockton, CA WEIGHT: 220 THROWS: R RESIDES: Stockton, CA

> 0 0

ĥ

SIGNED BY: John Leavitt SCHOOL: University of California, Irvine

4-2 3.70 10

| HOM ORIGINED: Selected D | y IWINS IN Z | utn rou | INO OT Z | UZI FIRS | it-rear | Player L | лап. | | | | | | | | | | | |
|--------------------------|--------------|---------|----------|----------|---------|----------|------|----|-----|----|----|----|----|----|----|----|------|------|
| YEAR TEAM | AVG | G | AB | R | Н | 2B | 3B | HR | RBI | SH | SF | HB | BB | SO | SB | CS | OBP | OPS |
| 2021 FCL Twins | .000 | 5 | 7 | 2 | 0 | 0 | 0 | 0 | 0 | 0 | 0 | 0 | 3 | 4 | 0 | 0 | .300 | .300 |
| 2022 Fort Myers | .175 | 72 | 211 | 30 | 37 | 8 | 0 | 6 | 19 | 0 | 3 | 7 | 41 | 90 | 0 | 2 | .324 | .623 |
| Wichita | .222 | 2 | 9 | 2 | 2 | 1 | 0 | 0 | 2 | 0 | 0 | 0 | 0 | 3 | 0 | 0 | .222 | .555 |
| Minor League Totals | .172 | 79 | 227 | 34 | 39 | 9 | 0 | 6 | 21 | 0 | 3 | 7 | 44 | 97 | 0 | 2 | .320 | .611 |

TAVERAS, LEDWIN PITCHER HEIGHT: 6-2 BATS- R BORN: 3/1/2005 in Jima Abajo, DR WEIGHT: 175 THROWS: R RESIDES: Santiago, DR SIGNED BY: Fred Guerrero SCHOOL: - -HOW OBTAINED: Signed as an undrafted free agent on January 15, 2022. W-L GS CG SH ΙÞ K/9 YEAR TEAM FRA G SV Н P FR HR HR RR ςn WP BAA 2022 DSL Twins 4-2 3.70 10 6 0 0 0 41.1 31 21 17 3 4 10 33 2 7.2 .203

41.1

21 17 3 4 10

31

| TA | YLOR, KEI | NNIE A | LLA | ٩N | | | | | | | | | | | | οι | JTF | IELD | ER |
|-----------------------------|-----------------------------|-------------|---|-----|----|-----|--------|---|-------|------|----|----|----|----|-----|----|-----|------|------|
| HEIGHT: 5-11 WEIGHT: 170 | | | BATS: R Throws: R SCHOOL: Duke University | | | | | BORN: 10/20/1996 in Norfolk, VA RESIDES: Norfolk, VA | | | | | | | | | | | |
| |) BY: BTAINED: Signed as | an undrafte | | | | | -/ | 1, 2022. | | | | | | | | | | | |
| YEAR | TEAM | AVG | G | AB | R | Н | 2B | 3B | HR | RBI | SH | SF | HB | BB | SO | SB | CS | OBP | OPS |
| 2019 | Kingsport | .281 | 29 | 121 | 16 | 34 | 3 | 2 | 2 | 10 | 0 | 0 | 2 | 6 | 25 | 4 | 2 | .318 | .706 |
| | Brooklyn | .195 | 22 | 77 | 10 | 15 | 3 | 2 | 2 | 8 | 1 | 3 | 0 | 5 | 19 | 4 | 1 | .244 | .608 |
| 2020 | | | | | | N | 0 SEAS | ON - D | D NOT | PLAY | | | | | | | | | |
| 2021 | Modesto | .308 | 15 | 52 | 9 | 16 | 4 | 0 | 1 | 12 | 0 | 1 | 1 | 7 | 16 | 1 | 0 | .393 | .835 |
| | Everett | .287 | 31 | 108 | 17 | 31 | 5 | 1 | 2 | 18 | 0 | 1 | 3 | 8 | 33 | 2 | 1 | .350 | .757 |
| | Tacoma | .200 | 13 | 35 | 2 | 7 | 1 | 0 | 1 | 9 | 0 | 0 | 1 | 3 | 14 | 0 | 1 | .282 | .596 |
| 2022 | Cedar Rapids | .216 | 28 | 97 | 15 | 21 | 2 | 1 | 1 | 5 | 0 | 0 | 1 | 8 | 32 | 1 | 3 | .283 | .572 |
| | Wichita | .037 | 9 | 27 | 3 | 1 | 0 | 0 | 0 | 0 | 0 | 0 | 0 | 5 | 14 | 0 | 0 | .188 | .225 |
| Minor League Totals | | .242 | 147 | 517 | 72 | 125 | 18 | 6 | 9 | 62 | 1 | 5 | 8 | 42 | 153 | 12 | 8 | .306 | .658 |

TRINIDAD, ANGEL

URBINA, MISAEL

Minor League Totals

OUTFIELDER

2 7.2 .203

33

HEIGHT: 5-10 BATS: R BORN: 1/9/2006 in Venezuela WEIGHT: 168 THRNWS. R RESIDES: - -

SIGNED BY: Luis Lajara SCHOOL: -

HOW OBTAINED: Signed as an undrafted free agent on January 15, 2022.

OUTFIELDER

BORN: 4/26/2002 in Valencia, Venzuela HEIGHT: 6-0 RATS. R

WEIGHT: 190 THROWS: R RESIDES: -

SIGNED BY: Eduardo Soriano SCHOOL: - -

HOW OBTAINED: Signed as an undrafted free agent, July 2, 2018.

2023: Ranked as 22nd-best prospect in Twins system by MLB.com, entering 2023...2022: Ranked as 13th-best prospect in Twins system by MLB.com, entering 2022... split the season between Rookie FCL Twins and Low-A Fort Myers, batting .247 (57-for-231) with 20 doubles, one triple, five home runs, 27 RBI, 25 walks, 31 runs scored and a .730 OPS in 60 games... 2021: Ranked as the 12th-best prospect in the Twins farm system by MLB.com...spent the season with Low-A Fort Myers, hitting .191 (70-for-367) with 50 runs scored, 12 doubles, four triples, five home runs, 52 RBI, 54 walks, 16 stolen bases and a .585 OPS in 101 games...2020: Ranked as the 20th-best prospect in the Twins farm system by MLB.com...the 2020 minor league season was cancelled due to Covid-19...2019: Made his professional debut with DSL Twins...ranked 10th-best prospect in the Twins farm system by Baseball America entering 2020.

2022

FCL Twins

Minor League Totals

585

.359

YEAR TEAM AVG AB R 2B 3B RBI SH BB SO SB OBP OPS 2019 DSL Twins .279 50 183 51 14 5 2 26 0 9 23 14 19 8 .382 825 2020 NO SEASON - DID NOT PLAY 2021 .191 50 70 52 54 82 6 .299 585 Fort Myers 101 367 12 5 16 2022 FCL Twins .250 10 40 3 10 4 0 0 5 0 1 3 2 9 1 1 .326 .676 Fort Myers .246 50 191 28 47 16 1 5 22 0 3 0 23 51 9 4 .323 742 Minor League Totals .228 211 781 115 178 46 10 12 105 1 16 19 102 156 45 19 .326 .685

VASQUEZ, AMILCAR EDUARDO CATCHER HEIGHT: 5-8 BATS: S BORN: 12/26/2001 in San Antonio del Golfo, Venezuela WEIGHT: 170 THROWS: R **RESIDES:** Venezuela SIGNED BY: - -SCHOOL: - -HOW OBTAINED: Signed as an undrafted free agent, July 2, 2019. 2B 3B HR RBI SH SF HBP BB SO SB CS OBP OPS YEAR TEAM AVG AB R G 2020 NO SEASON - DID NOT PLAY 2021 FCL Twins .167 6 6 3 0 0 0 0 2 2 3 0 0 .500 .833

0 VASQUEZ, JOSE **PITCHER**

0 3 0 0 6 6 7 0 0 .388 .631

0 0 2 0 0 4 4 4 0 0

HEIGHT: 6-4 BATS: R BORN: 12/12/2004 in Santo Domingo, Dominican Republic

WEIGHT: 200 THROWS: R RESIDES: - -SIGNED BY: - -SCHOOL: - -

HOW OBTAINED: Signed as an undrafted free agent on December 13, 2022.

.194 15 31 4 6

.189 21 37 7 7 2

| VELEZ, RICA | ARDO | | | | | | | | | | | | | | | Р | ITCH | IER |
|------------------------|---------------|----------|----------|---------|---------|--------|---------|------------|----------|--------|----------|--------|----|----|----|----|------|------|
| HEIGHT: 6-1 | | В | ATS: R | | | | | В | DRN: 8/2 | 21/199 | 8 in Laj | as, PR | | | | | | |
| WEIGHT: 180 | | T | HROWS | : R | | | | RI | ESIDES: | | | | | | | | | |
| SIGNED BY: | | S | CHOOL: | Univer | sity of | Scienc | e and A | Arts of Ok | lahoma | | | | | | | | | |
| HOW OBTAINED: Signed a | as a minor le | ague fre | e agent, | July 28 | 3, 2021 | [| | | | | | | | | | | | |
| YEAR TEAM | W-L | ERA | G | GS | CG | SH | SV | IP | Н | R | ER | HR | HB | BB | SO | WP | K/9 | BAA |
| 2021 FCL Twins | 0-0 | 5.40 | 5 | 0 | 0 | 0 | 0 | 6.2 | 8 | 6 | 4 | 2 | 1 | 5 | 8 | 0 | 10.8 | .286 |
| 2022 FCL Twins | 0-0 | 3.68 | 8 | 0 | 0 | 0 | 0 | 7.1 | 7 | 3 | 3 | 0 | 0 | 4 | 12 | 3 | 14.8 | .241 |
| Minor League Totals | 0-0 | 4.50 | 13 | 0 | 0 | 0 | 0 | 14.0 | 15 | 9 | 7 | 2 | 1 | 9 | 20 | 3 | 12.9 | .263 |
| | | | | | | | | | | | | | | | | | | |

| WEIGH WEIGH | | | _ | ATS: L Hrows: | L | | | | | ORN: 7. Esides | | 90 in Na | ssawad | lox, VA | | | | | |
|----------------|------------------------------|------------------|-----------|---------------------|----------------------|----------|--------------|----------|---------|-------------------|-----|----------|--------|---------|----------------|-----|----------|------|-----|
| | D BY: | | | CHOOL: | | | | | ıa | | | | | | | | | | |
| HUW U Year | BTAINED: Signed as a TEAM | a minor l W-L | eague fre | e agent G | on Febr GS | uary 6, | , 2023 SH | SV | IP | н | R | ER | HR | НВ | ВВ | SO | WP | K/9 | ВА |
| 2013 | Staten Island | 0-0 | 0.00 | 4 | 0 | 0 | 0 | 1 | 5.0 | 0 | 0 | 0 | 0 | 0 | 2 | 8 | 0 | 14.4 | .00 |
| 2013 | Charleston | 3-1 | 3.86 | 16 | 0 | 0 | 0 | 2 | 30.1 | 24 | 14 | 13 | 4 | 1 | 6 | 40 | 0 | 11.9 | .21 |
| 2014 | Tampa | 0-0 | 2.77 | 10 | 0 | 0 | 0 | 4 | 13.0 | 24 | 14 | 13 | 4 | 1 | 0 | 17 | U | 11.8 | 15 |
| 2014 | Trenton | 1-6 | 4.04 | 23 | 0 | 0 | 0 | 7 | 35.2 | 35 | 16 | 16 | 2 | 3 | 14 | 51 | 4 | 12.9 | .25 |
| | S/W-B | 2-0 | 4.04 | 23 17 | 0 | 0 | 0 | 1 | 20.0 | 17 | 10 | 9 | 3 | 0 | 7 | 26 | 2 | 11.7 | .22 |
| 2015 | S/W-B | 2-3 | 2.84 | 25 | 0 | <u>V</u> | 0 | <u>1</u> | 38.0 | <u>1</u> / | 18 | 12 | 3 4 | | <u>/</u> 11 | 41 | <u>2</u> | 9.7 | 26 |
| | | | | | | | | 4 | | | | | | 0 | | | | | |
| 2016 | S/W-B | 4-3 | 3.59 | 36 | 5 | 0 | 0 | 1 | 72.2 | 67 | 31 | 29 | 5 | 0 | 23 | 82 | 3 | 10.2 | 24 |
| 2017 | S/W-B | 3-1 | | 21 | 0 | 0 | 0 | 1 | 33.1 | 33 | 12 | 12 | 3 | 2 | 3 | 47 | 1 | 12.7 | .25 |
| | Colorado Springs | 1-2 | 6.48 | 17 | 0 | 0 | 0 | 0 | 16.2 | 21 | 12 | 12 | 4 | 0 | 7 | 17 | 1 | 9.2 | .31 |
| | NEW YORK-AL | 0-0 | 4.50 | 7 | 0 | 0 | 0 | 0 | 6.0 | 3 | 3 | 3 | 1 | 0 | 4 | 5 | 0 | 7.5 | .15 |
| | MILWAUKEE | 0-0 | 9.00 | 2 | 0 | 0 | 0 | 0 | 2.0 | 6 | 2 | 2 | 1 | 0 | 1 | 3 | 0 | 13.5 | .50 |
| 2018 | El Paso | 1-1 | 2.05 | 19 | 0 | 0 | 0 | 0 | 22.0 | 20 | 6 | 5 | 1 | 0 | 8 | 28 | 1 | 11.5 | .24 |
| | Memphis | 0-0 | 2.29 | 11 | 1 | 0 | 0 | 0 | 19.2 | 9 | 5 | 5 | 1 | 0 | 4 | 21 | 0 | 9.6 | .14 |
| | SAN DIEGO | 0-1 | 12.60 | 4 | 0 | 0 | 0 | 0 | 5.0 | 6 | 7 | 7 | 2 | 0 | 3 | 4 | 0 | 7.2 | .28 |
| | ST. LOUIS | 0-0 | 1.76 | 18 | 0 | 0 | 0 | 0 | 15.1 | 16 | 8 | 3 | 1 | 1 | 6 | 11 | 0 | 6.5 | .27 |
| 2019 | Memphis | 0-1 | 2.70 | 5 | 0 | 0 | 0 | 0 | 6.2 | 7 | 3 | 2 | 0 | 1 | 2 | 5 | 1 | 6.8 | .28 |
| | ST. LOUIS | 2-1 | 3.76 | 65 | 0 | 0 | 0 | 1 | 55.0 | 33 | 23 | 23 | 7 | 2 | 23 | 48 | 2 | 7.9 | .17 |
| 2020 | ST. LOUIS | 1-1 | 2.08 | 21 | 0 | 0 | 0 | 1 | 21.2 | 17 | 5 | 5 | 2 | 0 | 7 | 19 | 1 | 7.9 | .21 |
| 2021 | Memphis | 0-2 | 5.82 | 18 | 0 | 0 | 0 | 0 | 21.2 | 17 | 15 | 14 | 5 | 2 | 14 | 32 | 1 | 13.3 | .20 |
| | ST. LOUIS | 0-0 | 13.22 | 22 | 0 | 0 | 0 | 0 | 16.1 | 22 | 26 | 24 | 1 | 0 | 19 | 14 | - 1 | 7.7 | .31 |
| 2022 | | | | | Ρľ | TCHED | IN IN | DEPE | NDENT L | AGUE | | | | | | | | | |
| Minor | League Totals | 17-20 | 3.58 | 220 | 6 | 0 | 0 | 19 | 334.2 | 297 | 146 | 133 | 32 | 10 | 102 | 415 | 16 | 11.2 | .23 |
| | League Totals | 3-3 | 4.97 | 139 | 0 | 0 | 0 | 2 | 121.1 | 103 | 74 | 67 | 15 | 3 | 63 | 104 | 4 | 7.7 | .22 |

VEEN, ZACHARY COLLIN (ZACH)

PITCHER

HEIGHT: 6-0 BATS: L BORN: 4/18/2001 in Eastvale, CA WEIGHT: 180 THROWS- I RESIDES: Eastvale, CA SIGNED BY: John Leavitt SCHOOL: Point Loma Nazarene University

Veen continued...

HOW OBTAINED: Selected by Twins in 18th round of 2022 First-Year Player Draft.

| YEAR TEAM | W-L | ERA | G | GS | CG | SH | SV | IP | Н | R | ER | HR | HB | BB | SO | WP | K/9 | BAA |
|---------------------|-----|------|---|----|----|----|----|-----|---|---|----|----|----|----|----|----|------|------|
| 2022 FCL Twins | 0-1 | 3.00 | 3 | 0 | 0 | 0 | 0 | 3.0 | 2 | 1 | 1 | 1 | 0 | 0 | 4 | 0 | 12.0 | .182 |
| Minor League Totals | N-1 | 3 00 | 3 | Π | N | N | n | 3 በ | 2 | 1 | 1 | 1 | Π | n | 4 | Π | 12 በ | 182 |

WHITE, TYLER

INFIELDER

See Pages 215-217

WILLIAMS, CHRIS

CATCHER

6.2 .294

See Pages 218-219

Minor League Totals

| WI | LSON, JOH | IN FF | RANC | IS | | | | | | | | | | | | | Р | ITCH | IER |
|-------|---------------------|----------|-------------|-----------------|----------|---------|----|----|------|-------------------|----|---------|--------|--------|----|----|----|------|------|
| HEIGH | | | | ATS: L Hrows | . 1 | | | | | ORN: 7/ ESIDES | | 7 in Ha | ckensa | ck, NJ | | | | | |
| SIGNE | D BY: | | S | CHOOL: | Old Do | | | | N. | LJIDLJ | | | | | | | | | |
| HOW 0 | IBTAINED: Signed as | an undra | fted free a | agent, A | lugust 3 | 3, 2020 |). | | | | | | | | | | | | |
| YEAR | TEAM | W-L | ERA | G | GS | CG | SH | SV | IP | Н | R | ER | HR | HB | BB | SO | WP | K/9 | BAA |
| 2021 | FCL Twins | 0-1 | 3.86 | 14 | 0 | 0 | 0 | 2 | 23.1 | 32 | 17 | 10 | 1 | 2 | 4 | 16 | 3 | 6.2 | .327 |
| | Fort Myers | 0-1 | 19.29 | 3 | 0 | 0 | 0 | 0 | 2.1 | 3 | 5 | 5 | 0 | 0 | 3 | 2 | 1 | 7.7 | .300 |
| 2022 | Fort Myers | 0-4 | 3.83 | 30 | 0 | 0 | 0 | 2 | 49.1 | 53 | 29 | 21 | 2 | 1 | 22 | 34 | 1 | 6.2 | .277 |

WINKEL, PATRICK (PAT) CATCHER

75.0

51 36

29 52

 HEIGHT: 6-1
 BATS: L
 BORN: 1/27/2000 in New Haven, CT

 WEIGHT: 200
 THROWS: R
 RESIDES: Orange, CT

SIGNED BY: John Wilson SCHOOL: University of Connecticut HOW OBTAINED: Selected by Twins in 9th round of 2021 First-Year Player Draft.

2022: Spent the season with High-A Cedar Rapids, batting .254 (50-for-197) with nine doubles, six home runs, 30 RBI, 23 walks, 21 runs scored and a .721 OPS in 54 games...2021: Spent the season in Low-A Fort Myers, hitting .243 (17-for-70) with seven runs scored, five doubles, one home run, 11 RBI and 13 walks in 21 games after being selected in the ninth round of the draft...PERSONAL: Favorite food is steak, favorite music genre is country and favorite movie is Lord of the Rings.

| 0 | | | | | | | | | | , | | 8 | | | | | | | |
|-------|---------------|------|----|-----|----|----|----|----|----|-----|----|----|----|----|----|----|----|------|------|
| YEAR | TEAM | AVG | G | AB | R | Н | 2B | 3B | HR | RBI | SH | SF | HB | BB | SO | SB | CS | OBP | OPS |
| 2021 | Fort Myers | .243 | 21 | 70 | 7 | 17 | 5 | 0 | 1 | 11 | 0 | 0 | 1 | 13 | 22 | 0 | 0 | .369 | .726 |
| 2022 | Cedar Rapids | .254 | 54 | 197 | 21 | 50 | 9 | 0 | 6 | 30 | 0 | 1 | 0 | 23 | 62 | 1 | 0 | .330 | .721 |
| Minor | League Totals | .251 | 75 | 267 | 28 | 67 | 14 | 0 | 7 | 41 | 0 | 1 | 1 | 36 | 84 | 1 | 0 | .341 | .723 |

WOLTERS, TONY

CATCHER

See Pages 222-224

|--|

INFIELDER

HEIGHT: 5-10 BATS: L BORN: 11/20/1997 in Bellingham, WA WEIGHT: 175 THROWS: R RESIDES: Bellingham, WA SIGNED BY: Kyle Blackwell SCHOOL: Gonzaga University

HOW OBTAINED: Selected by Twins in 10th round of 2021 First-Year Player Draft.

2022: Split the season between Rookie FCL Twins, Low-A Fort Myers, Double-A Wichita and Triple-A St. Paul, batting .233 (35-for-150) with seven doubles, 16 RBI, 12 walks, nine stolen bases and 19 runs scored in 51 games...2021: Appeared in eight games by during his first professional season, (7) with FCL Twins and (1) with Triple-A St. Paul, hitting a combined .227 (5-for-22) with four runs scored, two doubles, three RBI, five walks and a .689 OPS.

| YEAR | TEAM | AVG | G | AB | R | Н | 2B | 3B | HR | RBI | SH | SF | HB | BB | SO | SB | CS | OBP | OPS |
|-------|---------------|------|----|-----|----|----|----|----|----|-----|----|----|----|----|----|----|----|------|------|
| 2021 | FCL Twins | .238 | 7 | 21 | 4 | 5 | 2 | 0 | 0 | 3 | 0 | 0 | 0 | 5 | 4 | 3 | 0 | .385 | .718 |
| | Fort Myers | .000 | 1 | 1 | 0 | 0 | 0 | 0 | 0 | 0 | 0 | 0 | 0 | 0 | 0 | 0 | 0 | .000 | .000 |
| 2022 | FCL Twins | .071 | 4 | 14 | 2 | 1 | 0 | 0 | 0 | 1 | 0 | 0 | 0 | 1 | 6 | 1 | 0 | .133 | .204 |
| | Fort Myers | .257 | 13 | 35 | 2 | 9 | 0 | 0 | 0 | 4 | 0 | 2 | 1 | 3 | 6 | 4 | 2 | .317 | .574 |
| | Wichita | .244 | 28 | 86 | 12 | 21 | 7 | 0 | 0 | 8 | 0 | 0 | 1 | 7 | 9 | 4 | 2 | .309 | .635 |
| | St. Paul | .267 | 6 | 15 | 3 | 4 | 0 | 0 | 0 | 3 | 0 | 1 | 0 | 1 | 1 | 0 | 0 | .294 | .561 |
| Minor | League Totals | .233 | 59 | 172 | 23 | 40 | 9 | 0 | 0 | 19 | 0 | 3 | 2 | 17 | 26 | 12 | 4 | .304 | .589 |

ZAPATA, JUAN DAVID HEIGHT: 5-9 BATS: S BORN: 12/5/2004 in San Pedro de Macoris, DR WEIGHT: 140 THROWS: R SCHOOL: - HOW OBTAINED: Signed as an undrafted free agent on January 15, 2022.

AB 2B HR RBI BB OPS EAR TEAM AVG 3B SH SF HB SO SB CS OBP G R Н .526 .173 33 295 2022 DSL Twins 52 11 9 1 0 2 0 0 2 17 3 2 Minor League Totals .173 33 52 11 9 0 2 0 0 2 7 17 3 2 295 .526

HARMON KILLEBREW AWARD - MINOR LEAGUE COMMUNITY SERVICE

Given annually to a player from each of the full season affiliates. Each player is nominated by their respective general manager for their service within the affiliate's community. A plaque is awarded, in addition to an on-field presentation.

2011

Rochester -- Kyle Gibson New Britain -- Bobby Lanigan Fort Myers -- Reggie Williams Beloit -- Ryan O'Rourke

2012

Rochester -- JR Towles New Britain -- Shawn Roof Fort Myers -- Andy Leer Beloit -- Corey Williams

2013

Rochester -- Brian Dinkelman New Britain -- Dan Rohlfing Fort Myers -- Stephen Wickens Cedar Rapids -- Niko Goodrum

2014

Rochester -- Logan Darnell New Britain -- Tony Thomas Fort Myers -- Tim Shibuya Cedar Rapids -- Tanner Vavra

2015

Rochester -- Logan Darnell Chattanooga -- Tim Shibuya Fort Myers -- Tanner Vavra Cedar Rapids -- Jared Wilson

2016

Rochester -- Logan Darnell Chattanooga -- David Hurlbut Fort Myers -- Trey Vavra Cedar Rapids -- Nelson Molina

2017

Rochester -- DJ Baxendale Chattanooga -- Travis Harrison Fort Myers -- Kevin Garcia Cedar Rapids -- Hector Lujan

2018

Rochester -- Jake Reed Chattanooga -- Chris Paul Fort Myers -- Tyler Wells Cedar Rapids -- David Banuelos

2019

Rochester -- Jake Reed Pensacola -- Hector Lujan Fort Myers -- Calvin Faucher Cedar Rapids -- Brian Rapp

2021

St. Paul -- Sherman Johnson Wichita -- Hector Lujan Cedar Rapids -- Alex Isola Fort Myers -- Jeferson Morales

2022

St. Paul -- David Bañuelos/Frank Nigro Wichita -- Alex Isola

Cedar Rapids -- Bradley Hanner Fort Myers -- Noah Cardenas





LIVE LOOK-INS AND ANALYSIS ON MITH LIVE GAMES EVERY WEEK



GO TO FINDMLBNETWORK.COM FOR CHANNEL NUMBER



© 2023 MLB. Major League Baseball trademarks and copyrights are used with permission of Major League Baseball.

Visit MLB.com. Any other marks used herein are trademarks of their respective owners.





The Minnesota Twins moved into the award-winning Target Field prior to the 2010 season. The ballpark is a modern architectural expression, a dichotomy of Minnesotans' cosmopolitan lifestyle so rooted in nature and the outdoors. The stone and glass landmark, topped by a metal-clad, sculpted roof canopy, is chiseled into downtown Minneapolis on one of Major League Baseball's smallest sites. The ballpark's urban appeal is enhanced with immediate access to light rail and commuter rail, bridging the site to its urban surroundings and spurring the ongoing development and transformation of the western corner of downtown.

Now in its 14th season, Target Field has proved to be one of the premier sporting and entertainment venues in the Upper Midwest, while earning widespread acclaim as one of the most unique and spectacular ballparks in all of Major League Baseball. Here is a list of features that help make the Twins' outdoor home unlike any other baseball experience in America.

Approximate Capacity

Seating in Lower Level

Seating in Upper Level

Seating in Club Level

Concourse Width

Concourse Width

(main)

(upper)

Restrooms

38.544

18,640

14,703 5.201

40 feet

26-44 feet

401 (w) 266 (m)

MATERIALS

Native Minnesota limestone forms the mass of the ballpark's exterior façade. Glass and metal details punctuate the limestone surface, creating a sophisticated composition. In addition, whenever possible, the ballpark and surrounding areas incorporate native Minnesota flowers, trees and shrubs.

SEATING

Target Field features one of the closest seating bowls to the playing field in all of Major League Baseball. Seats in Target Field feature more leg room and are articulated towards the field of play. The ballpark also features more aisles with fewer seats per row.

CONCOURSE

The ballpark features a 360-degree open main concourse, giving fans an uninterrupted view of the playing field.

| e١ | I BA | AΤ | C | ш | ITF | n |
|----|------|----|---|---|-----|---|
| | | | | | | |

The Twins are committed to providing a comfortable experience for the fans — even when

our weather is less than perfect. Fans are able to take advantage of heated concessions, restrooms, and restaurant and lounge areas found on each ballpark level, including the Terrace level. Target Field's roof canopy — one of the largest in baseball — provides added protection, while the Gate 34 area (revamped prior to 2019) provides shelter for fans entering the ballpark's main gate.

EVOLVING AND ADAPTING

Under the leadership of the Pohlad family, the Twins continually examine all aspects of the ballpark with an eye towards evolving, adapting and ultimately improving the Target Field experience for fans, players, staff and neighbors alike. Accordingly, Target Field has undergone several significant renovations, additions and enhancements since opening in 2010 (please see pages 483-486 for more information).

CELEBRATING MINNESOTA'S RICH BASEBALL HERITAGE

Target Field celebrates the heritage and history of our game across the Upper Midwest. The ballpark includes tributes to the great Twins teams and players from the past, other Minnesota baseball icons and baseball players, and teams and ballparks of all levels.



TARGET FIELD PROJECT COSTS

| BALLPARK Construction | MINNESOTA TWINS | HENNEPIN COUNTY | TOTAL |
|--------------------------|-----------------|-----------------|---------------|
| Original Budget | \$130 million | \$260 million | \$390 million |
| Ballpark Enhancements | \$50 million | \$0 | \$50 million |
| Infrastructure | \$23 million | \$90 million | \$112 million |
| Total | \$203 million | \$350 million | \$552 million |

- The Minnesota Twins approved increases of \$45.5 million for fan amenities and ballpark enhancements. Additionally, the Twins provided \$4.5 million of funding for Target Plaza, which was matched by Target Corporation.
- The Minnesota Twins provided \$15 million of additional funding for public infrastructure costs in 2009-2010.
- Since Target Field opened in 2010, the Minnesota Twins have exclusively funded more than \$45.8 million in enhancements to the ballpark and surrounding areas.
- Since 2017, the Minnesota Ballpark Authority (MBA) approved allocation of \$43.15 million from the joint MBA-Twins Capital Reserve Fund to cover costs associated with the conversion to LED stadium lights (2017), the expansion of the right field area concourse (2018), the conversion of Truly On Deck (2018) and the Scoreboard 2.0 project (2022-23).

TARGET © FIELD By the Numbers

ADDRESS 1 Twins Way, Minneapolis, MN 55403

OWNERS Minnesota Ballpark Authority

CONCESSIONAIRE Delaware North Sportservice

ARCHITECT Populous (Kansas City), in association with HGA Architects (Minneapolis)

- 297,864 architect hours spent designing the project
- Ballpark size is just over 1 million square feet (10.5 acres) built on an 8-acre site

CONSTRUCTION Mortenson (Minneapolis)

- 55,000 cubic yards of cast-in-place concrete used to build the ballpark
- · 4,900 tons of structural steel used
- · 500,000 masonry bricks used
- 36,000 feet of field tubing to heat the playing field
- 352 miles of cable (a/v, broadcast, fiber optic) in the building
- 66,805 square feet of the canopy over the seating bowl
- 70,419 lineal feet of stadia risers
- 2,000,000 total labor hours; 3,500 total tradespeople; 800 peak workforce

PLAYING FIELD Four-way blend of Kentucky Bluegrass

FIELD LIGHTS LED technology; count of approximately 512

SUITES 48 Suites, 3 Skyline Suites, 8 Event Suites

ELEVATORS AND ESCALATORS 16 elevators / 11 escalators

5 LEED certifications, most by any Major League Baseball club

6 retail stores on site

12 feet, the diameter of the revolving "Baseball Medallion" atop the right field tower

24 major public art installations in and around Target Field

46 feet, the height of the Minnie & Paul celebration sign

46 feet, the distance from home plate to the first row of seats

48 degrees, the minimum temperature at which the playing field is kept in season

827 bicycle storage locations within 200 yards of the ballpark

5,700 sea green junipers in Major League Baseball's first "living wall" batter's eye

10,146 square feet, the size of the leftfield videoboard (6th largest in MLB)

23,000 square feet of LED displays

55,000 flappers on "the Wave" art piece located on Target Plaza

28,478,967 fans have attended a major Target Field event since 2010















TARGET FIELD FIRST INFORMATION:

| First Game | April 12, 2010 — Boston Red Sox vs. Minnesota Twins |
|--|--|
| First Pitch | |
| | |
| First Pitcher | |
| | |
| First Hit | |
| First Double | Dustin Pedroia, BOS – April 12 off Carl Pavano (1st inn.) |
| | |
| | Jason Kubel, MIN – April 12 vs. BOS off Scott Atchison (7th inn.) |
| First Home Run by Opponent | Dustin Pedroia, BOS – April 14 off Kevin Slowey (5th inn.) |
| First Grand Slam | |
| | Curtis Granderson, NYY – August 21, 2011 off Jose Mijares (7th inn.) |
| | April 12 vs. BOS – 4th inn., Boston's Mike Cameron foul ball stood as called |
| First RBI | Michael Cuddyer, MIN – April 12 vs. BOS (1st inn.) |
| First Walk | |
| First Stolen Base | Nick Punto, MIN – April 12 vs. BOS (2nd inn.) off Lester |
| First Strikeout | |
| First Win | |
| First Loss | Jon Lester, BOS – April 12 vs. MIN (5.0-9-4-4-3-5) |
| First Save | Jon Rauch, MIN – April 12 vs. BOS (1.0-0-0-0) |
| First Complete Game | Nick Blackburn, MIN – May 4 vs. DET (9.0-11-3-3-1-2) |
| First Shutout | BAL over MIN, 2-0 (Bergesen/Ohman/Uehara/Simon), May 6 |
| First Triple Play | Minnesota, July 22, 2019 vs. New York-AL (1st inning, Arraez-Schoop-Sanó) |
| First Series Win | April 12-15 – Minnesota over Boston, 2-1 in four days |
| | May 3-5 – Minnesota over Detroit in three games |
| * All dates are from the 2010 access unless material | |



TARGET FIELD FIRST FOR TWINS PLAYER INFORMATION:

| First Pitch | |
|--|---|
| First Pitcher | |
| First Batter | Denard Span – April 12 vs. BOS |
| First Hit | Orlando Hudson – April 12 vs. BOS off Jon Lester (1st inn.) |
| First Run | |
| First Double | Joe Mauer – April 12 vs. BOS off Jon Lester (2nd inn.) |
| First Triple | Justin Morneau – April 17 vs. KC off Gil Meche (5th inn.) |
| First Home Run | Jason Kubel – April 12 vs. BOS off Scott Atchison (7th inn.) |
| First Grand Slam | Rene Tosoni – September 27, 2011 vs. KC off Vin Mazzaro (6th inn.) |
| First Inside-the-Park Home Run | Eduardo Núñez – June 2, 2016 vs. TB off Matt Moore (1st inn./leadoff) |
| First RBI | |
| First Walk as Batter | |
| | Carl Pavano – April 12 vs. BOS (3rd inn.), walking Jeremy Hermida |
| First Strikeout as Batter | Orlando Hudson – April 12 vs. BOS (2nd inn.) by Jon Lester |
| | Carl Pavano of D. Ortiz – April 12 vs. BOS (2nd inn.) |
| | Nick Punto – April 12 vs. BOS (2nd inn.) off Jon Lester |
| | Carl Pavano – April 12 vs. BOS (6.0-4-1-1-4) |
| First Loss | Kevin Slowey – April 14 vs. BOS (5.0-5-3-3-4-5) |
| | Jon Rauch – April 12 vs. BOS (1.0-0-0-0-0) |
| | Nick Blackburn – May 4 vs. DET (9.0-11-3-3-1-2) |
| | MIN over BAL, 6-0 (Blackburn/Guerrier/Rauch), May 9 |
| First Triple PlayMinnesota, July 22, 2019 vs. New Yo | ork-AL (1st inning); Pitcher: Martín Pérez, Fielders: L. Arraez, J. Schoop, M. Sanó |
| First Minnesota Twins Win | April 12 vs. Boston by a score of 5-2 |
| First Minnesota Twins Loss | April 14 vs. Boston by a score of 6-3 |
| | April 12-15 – Minnesota over Boston 2-1 in four days |
| First Minnesota Twins Series Sweep | May 3-5 – Minnesota over Detroit in three games |
| | |

^{*} All dates are from the 2010 season, unless noted

TARGET O FIELD Record Book

BATTING AND BASERUNNING

| | | | AND BASEKUNNING — | |
|--|---|--|--|--|
| CATEGORY | RECORD | | PLAYER/TEAM | OPPONENT AND DATE |
| Runs (Individual) | 4. 14: | k l | ast N. Cruz (MIN) | Kansas City, September 22, 2019 |
| X-Inning (Individual) | Δ 2: | <i>ι</i> Ι | ast Me Cabrera (CWS) | Minnesota, September 4, 2016 (12 innings) |
| Rune (Taam) | 20 2 | , | act Minnacota | Seattle, June 13, 2017 |
| V Inning (Toom) | 20, 27 | ۱۱ | Now York Al | Minnesota, July 23, 2019 (10 innings) |
| N-IIIIIIIg (Icalii) | 1 ² | I | last I Forestha (MINI) | Detroit August 10 2019 |
| HITS (INDIVIDUAL) | 5, 47 | K ! | ast L. Forsythe (MIN) | Detroit, August 16, 2018 |
| X-Inning (Individual) | 5, 21 | (l | last D. Gregorius (NYY) | Minnesota, July 23, 2019 (10 innings) |
| Hits (Team) | 28 | 31 | Minnesota | Seattle, June 13, 2017 Minnesota, July 23, 2019 (10 innings) |
| X-Inning (Team) | 20.3 | (I | ast New York-Al | Minnesota July 23 2019 (10 innings) |
| Extra-Rasa Hits (Individual) | 1 1 | , | act N Cruz (MIN) | |
| V Inning /Individual) | 2 2 | | last D. Cragorius (NVV) | Minnesote July 22 2010 (10 innings) |
| y-illilling (illulviduai) | | ······ ! | last D. Gregorius (NTT) | Willinesota, July 25, 2019 (10 IIIIIIIIgs) |
| Extra-Base Hits (leam) | Įš | 3 <u>I</u> | Minnesota | Texas, July 5, 2019 |
| X-Inning (Team) | 9, 21 | (l | last New York-AL | Minnesota, July 23, 2019 (10 innings) |
| Total Bases (Individual) | 13 | 3 I | E. Rosario (MIN) | Seattle, June 13, 2017 |
| X-Inning (Individual) | 10 2 | , I | ast A. Renintendi (ROS) | Minnesota, September 10, 2021 (11 innings) |
| Total Rases (Team) | ΛF | | Minnacota | Seattle, June 13, 2017 |
| V Inning (Toom) | 4v |)ı | Notroit | Minnesote Contember 2 2010 (12 innings) |
| v-IIIIIII (ieaiii) | |) ļ | Detroit | Minnesota, September 2, 2010 (13 innings) Minnesota, May 28, 2022 |
| Doubles (Individual) | | (<u> </u> | ast B. Witt Jr. (NG) | Minnesota, May 28, 2022 |
| Doubles (leam) | | } [| Minnesota | lexas, July 5, 2019 |
| Triples (Individual) | *: | 3 I | D. Span (MIN) | Texas, July 5, 2019 Detroit, June 29, 2010 |
| Triples (Team) | 3 3 | (I | ast Minnesota | Chicago-AL, August 30, 2017 |
| Home Runs Inning (Team) | / | 1 1 | Minnecota | Detroit, July 28, 2021 (8th inning) |
| Home Dune Come (Individual) | 2 7 | , | lact M. Caná (MINI) | |
| Harry Days Come (Trans) | | · | 145t IVI. 34110 (IVIIIV) | |
| | | | | Detroit, July 28, 2021 |
| RBI (Individual) | } | 3 I | B. Zobrist (1B) | Minnesota, April 28, 2011 (Game 1) |
| X-Inning (Individual) | 7. 2: | ۲ ا | last D. Gregorius (NYY) | Minnesota, July 23, 2019 (10 innings) Minnesota, July 14, 2018 Minnesota, July 23, 2019 (10 innings) |
| RBI (Team) | 19 2 | (I | last Tamna Bay | Minnesota July 14 2018 |
| X-Inning (Team) | 13 2 | , | ast New York-Al | Minnesota July 23 2019 (10 innings) |
| Wolke (Individual) | 1 0 | , | last C Kwan (CLE) | Minnesota, September 10, 2022 |
| Walks (IIIulviuuai) | 4, 3 | | 1851 S. RWAII (ULE) | Minnesota, September 10, 2022 |
| X-Inning (Individual) | | · · · · · · ! | P. Fleider (WIL) | |
| Walks (leam) | 12 | ۱ ا | Minnesota | Toronto, April 17, 2014 (Game 2) |
| X-Inning (Team) | 12, 2 | (l | last Minnesota | Detroit, July 11, 2021 (10 innings) |
| Strikeouts (Individual) | | 5 | I Hicks (DFT) | Minnesota, April 14, 2019 I. Sanó (MIN)June 18, 2019 (17 innings) |
| Y-Inning (Individual) | 5 3 | , | last I Martinez (BOS) and M | I Sanó (MIN) June 18 2019 (17 innings) |
| Ctrikooute (Toom) | | | Minnocoto | Claveland August 17 2017 (Came 1) |
| V I : /T \ | 13 |) I | M: | Cleveland, August 17, 2017 (Game 1) Tampa Bay, June 27, 2019 (18 innings) |
| X-inning (learn) | <i>L</i> | ļ | winnesota | |
| Hit-by-Pitch (Individual) | | 3 | J. Protar (TEX) | San Diego, August 6, 2014 (10 innings) |
| X-Inning (Individual) | 2, 2: | (l | last D. Santana (MIN) | San Diego, August 6, 2014 (10 innings) |
| Hit-hy-Pitch (Team) | | 1 (| Cleveland | Minnesota, August 17, 2017 (Game 1) |
| Y-Inning (Team) | 2 15 | , i | ast Minnesota | Cleveland August 18 2021 (11 innings) |
| Ctolon Possos (Individual) | 2 2 | , | last Milliosota | |
| Stutti Dases (iliulviuuai) | J, Z | ١١ | 1431 L. AUTTATIZA (IVIIIV) | Ullicagu-AL, Julic 21, 2017 |
| V I : /I II : I IV | 0 0 | | L I NI O L (AAINI) | |
| X-Inning (Individual) | 2, 8 | اِ | ast N. Gordon (MIN) | Texas, May 6, 2021 (10 innings) |
| X-Inning (Individual) Stolen Bases (Team) | 2, 8: | (l | ast N. Gordon (MIN) | Texas, May 6, 2021 (10 innings) Cleveland, July 29, 2012 |
| X-Inning (Individual) Stolen Bases (Team) | 2, 8: | (((| ast N. Gordon (MIN) | Texas, May 6, 2021 (10 innings) Cleveland, July 29, 2012 Boston, June 12, 2016 (10 innings) |
| X-Inning (Individual) Stolen Bases (Team) X-Inning (Team) | 2, 85 5, 45 4, 25 | ا | ast N. Gordon (MIN) ast Minnesotaast Minnesota | Boston, June 12, 2016 (10 innings) |
| X-Inning (Individual) Stolen Bases (Team) X-Inning (Team) | 2, 8; 5, 4; 4, 2; | (l | ast N. Gordon (MIN)ast Minnesotaast Minnesota | Boston, June 12, 2016 (10 innings) |
| X-Inning (Individual) Stolen Bases (Team) X-Inning (Team) CATEGORY | 2, 8: 5, 4: 4, 2: | (l | ast N. Gordon (MIN) ast Minnesota ast Minnesota PITCHING PIAYER/TEAM | Boston, June 12, 2016 (10 innings) |
| X-Inning (Individual). Stolen Bases (Team) | 2, 8:5, 4:4, 2:4, 2: | (l | last N. Gordon (MIN) | Boston, June 12, 2016 (10 innings) OPPONENT AND DATE Chicago-Al August 19 2010 |
| X-Inning (Individual) Stolen Bases (Team) X-Inning (Team) CATEGORY Hits (Individual) Hits (Team) | 2, 8 5, 4; 4, 2; 4, 2; 15 | (l | last N. Gordon (MIN) | OPPONENT AND DATE Chicago-AL, August 19, 2010 Minnesota June 13, 2017 |
| X-Inning (Individual) Stolen Bases (Team) X-Inning (Team) CATEGORY Hits (Individual) Hits (Team) | 2, 8 5, 4; 4, 2; 4, 2; 15 | (l | last N. Gordon (MIN) | OPPONENT AND DATE Chicago-AL, August 19, 2010 Minnesota June 13, 2017 |
| X-Inning (Individual). Stolen Bases (Team) X-Inning (Team) CATEGORY Hits (Individual) Hits (Team) X-Inning (Team) | | l 5 (3 (| ast N. Gordon (MIN) ast Minnesota. ast Minnesota. PITCHING PLAYER/TEAM C. Pavano (MIN). Seattle | OPPONENT AND DATE Chicago-AL, August 19, 2017 Minnesota, June 13, 2017 Chicago-AL, September 17, 2019 (12 innings) |
| X-Inning (Individual) Stolen Bases (Team) X-Inning (Team) CATEGORY Hits (Individual). Hits (Team) X-Inning (Team) X-Inning (Team) Runs (Individual). | | l | ast N. Gordon (MIN) ast Minnesota. ast Minnesota. PITCHING PLAYER/TEAM C. Pavano (MIN) Seattle. ast Minnesota. ast J Masterson (CLE). | |
| X-Inning (Individual). Stolen Bases (Team). X-Inning (Team) CATEGORY Hits (Individual) Hits (Team) X-Inning (Team). Runs (Individual) Runs (Individual) | |) 5(3(() | ast N. Gordon (MIN) ast Minnesota ast Minnesota ast Minnesota PITCHING PLAYER/TEAM C. Pavano (MIN) Seattle ast Minnesota ast J. Masterson (CLE) ast Seattle. | OPPONENT AND DATE Chicago-AL, August 19, 2010 Chicago-AL, September 17, 2019 (12 innings) Minnesota, June 13, 2017 Chicago-AL, September 17, 2019 (12 innings) Minnesota, July 28, 2012 Minnesota, June 13, 2017 |
| X-Inning (Individual). Stolen Bases (Team) X-Inning (Team) CATEGORY Hits (Individual). Hits (Team) X-Inning (Team) Runs (Individual). Runs (Individual). Runs (Team) X-Inning (Team) X-Inning (Team) | 2, 8 5, 4 4, 2: RECORE 15 20, 3: 10, 2: 20, 2: | (5 (3 (((| ast N. Gordon (MIN) ast Minnesota. ast Minnesota. PITCHING PLAYER/TEAM C. Pavano (MIN). Seattle. ast Minnesota. ast J. Masterson (CLE) ast Seattle. winnesota | |
| X-Inning (Individual). Stolen Bases (Team) X-Inning (Team) CATEGORY Hits (Individual). Hits (Team) X-Inning (Team) Runs (Individual). Runs (Individual). Runs (Team) X-Inning (Team) X-Inning (Team) | 2, 8 5, 4 4, 2: RECORE 15 20, 3: 10, 2: 20, 2: | (5 (3 (((| ast N. Gordon (MIN) ast Minnesota. ast Minnesota. PITCHING PLAYER/TEAM C. Pavano (MIN). Seattle. ast Minnesota. ast J. Masterson (CLE) ast Seattle. winnesota | |
| X-Inning (Individual). Stolen Bases (Team) X-Inning (Team) CATEGORY Hits (Individual). Hits (Team) X-Inning (Team) Runs (Individual). Runs (Individual). Runs (Team) X-Inning (Team) X-Inning (Team) | 2, 8 5, 4 4, 2: RECORE 15 20, 3: 10, 2: 20, 2: | (5 (3 (((| ast N. Gordon (MIN) ast Minnesota. ast Minnesota. PITCHING PLAYER/TEAM C. Pavano (MIN). Seattle. ast Minnesota. ast J. Masterson (CLE) ast Seattle. winnesota | |
| X-Inning (Individual) Stolen Bases (Team) X-Inning (Team) W-Inning (Team) Hits (Individual) Hits (Team) X-Inning (Team) Runs (Individual) Runs (Individual) X-Inning (Team) X-Inning (Team) Earned Runs (Individual) | 2, 8, 5, 4, 4, 2; RECORE 11: 220, 3; 10, 2; 20, 2; 14: 19, 2; 20, 3; 20, 20, 2; 20, 20, 20, 20, 20, 20, 20, 20, 20, 20, | (| ast N. Gordon (MIN) ast Minnesota. ast Minnesota. PITCHING PLAYER/TEAM C. Pavano (MIN). Seattle. ast Minnesota. ast J. Masterson (CLE). ast Seattle. Winnesota. M. Scherzer (DET). ast Minnesota. | DPPONENT AND DATE Chicago-AL, August 19, 2010 Chicago-AL, September 17, 2019 (12 innings) Minnesota, June 13, 2017 Chicago-AL, September 17, 2019 (12 innings) Minnesota, July 28, 2012 Minnesota, June 13, 2017 New York-AL, July 23, 2019 (10 innings) Minnesota, May 3, 2010 Tampa Bay, July 14, 2018 |
| X-Inning (Individual). Stolen Bases (Team) X-Inning (Team) CATEGORY Hits (Individual) Hits (Team) X-Inning (Team) Runs (Individual) Runs (Team) X-Inning (Team) Earned Runs (Individual) Earned Runs (Team) X-Inning (Team) X-Inning (Team) X-Inning (Team) X-Inning (Team) | 2, 8: 5, 4, 2: RECORT 1! 20, 3: 10, 2: 21, 11 11 19, 2: 14 | (| ast N. Gordon (MIN) ast Minnesota. ast Minnesota. PITCHING PLAYER/TEAM C. Pavano (MIN). Seattle. ast Minnesota. ast J. Masterson (CLE). alast Seattle. Winnesota. M. Scherzer (DET). ast Minnesota. Minnesota. Minnesota. | |
| X-Inning (Individual) Stolen Bases (Team) X-Inning (Team) X-Inning (Team) Hits (Individual) Hits (Team) X-Inning (Team) Runs (Individual) Runs (Individual) Runs (Team) X-Inning (Team) Earned Runs (Individual) Earned Runs (Individual) Earned Runs (Team) X-Inning (Team) X-Inning (Team) Home Runs (Individual) | 2, 8, 5, 4, 4, 2, 4, 2, 2, 4, 2, 2, 2, 2, 2, 2, 2, 2, 2, 2, 2, 2, 2, | (| ast N. Gordon (MIN) ast Minnesota ast Minnesota ast Minnesota PITCHING PLAYER/TEAM C. Pavano (MIN). Seattle ast Minnesota ast J. Masterson (CLE) ast Seattle Winnesota M. Scherzer (DET) ast Minnesota Minnesota Minnesota Minnesota Minnesota Minnesota Minnesota Minnesota Minnesota Minnesota Minnesota Minnesota Minnesota Minnesota Minnesota Minnesota | |
| X-Inning (Individual). Stolen Bases (Team) X-Inning (Team) CATEGORY Hits (Individual) Hits (Team) X-Inning (Team) Runs (Individual) Runs (Ieam) X-Inning (Team) X-Inning (Team) X-Inning (Team) X-Inning (Team) Larned Runs (Individual) Earned Runs (Individual) Home Runs (Team) X-Inning (Team) N-Inning (Team) Home Runs (Individual) | 2, 8, | (5 (6 6 6 1 1 1 | ast N. Gordon (MIN) ast Minnesota. ast Minnesota. PITCHING PLAYER/TEAM C. Pavano (MIN) Seattle. ast Minnesota. ast J. Masterson (CLE). Minnesota. M. Scherzer (DET). ast Minnesota. M. Scherzer (DET). ast Minnesota. Minnesota. Ast G. Cole (NYY). ast Detroit | |
| X-Inning (Individual). Stolen Bases (Team) X-Inning (Team) CATEGORY Hits (Individual) Hits (Team) X-Inning (Team) Runs (Individual) Runs (Individual) Earned Runs (Individual) Earned Runs (Team) X-Inning (Team) X-Inning (Team) Home Runs (Individual) Home Runs (Individual) Home Runs (Individual) Home Runs (Individual) Home Runs (Ieam) X-Inning (Team) X-Inning (Team) X-Inning (Team) | 2, 8, | (1 5 6 1 6 1 6 1 6 1 6 1 6 1 6 1 | ast N. Gordon (MIN) ast Minnesota. ast Minnesota. PITCHING PLAYERTEAM C. Pavano (MIN). Seattle. ast Minnesota. ast J. Masterson (CLE). ast Seattle. Minnesota. M. Scherzer (DET). ast Minnesota. Minnesota. ast G. Cole (NYY). ast Detroit Minnesota. | Deponent And Date Chicago-AL, August 19, 2010 Minnesota, June 13, 2017 Chicago-AL, September 17, 2019 (12 innings) Minnesota, June 13, 2017 Minnesota, June 13, 2017 New York-AL, July 23, 2019 (10 innings) Minnesota, May 3, 2010 Tampa Bay, July 14, 2018 New York-AL, July 23, 2019 (10 innings) Mem York-AL, July 23, 2019 (10 innings) Minnesota, June 9, 2022 Minnesota, June 9, 2022 Detroit, September 2, 2010 (13 innings) |
| X-Inning (Individual) Stolen Bases (Team) X-Inning (Team) X-Inning (Team) Hits (Individual) Hits (Team) X-Inning (Team) Runs (Individual) Runs (Team) X-Inning (Team) X-Inning (Team) X-Inning (Team) X-Inning (Team) Earned Runs (Individual) Earned Runs (Team) X-Inning (Team) Home Runs (Individual) Home Runs (Individual) Home Runs (Team) X-Inning (Team) | 2, 8: | (| ast N. Gordon (MIN) ast Minnesota ast Minnesota ast Minnesota ast Minnesota PITCHING PLAYER/TEAM C. Pavano (MIN) Seattle ast J. Masterson (CLE) ast Seattle Winnesota M. Scherzer (DET) ast Minnesota dinnesota Minnesota |
| X-Inning (Individual) Stolen Bases (Team) X-Inning (Team) X-Inning (Team) Hits (Individual) Hits (Team) X-Inning (Team) Runs (Individual) Runs (Team) X-Inning (Team) X-Inning (Team) X-Inning (Team) X-Inning (Team) Earned Runs (Individual) Earned Runs (Team) X-Inning (Team) Home Runs (Individual) Home Runs (Individual) Home Runs (Team) X-Inning (Team) | 2, 8: | (| ast N. Gordon (MIN) ast Minnesota ast Minnesota ast Minnesota ast Minnesota PITCHING PLAYER/TEAM C. Pavano (MIN) Seattle ast J. Masterson (CLE) ast Seattle Winnesota M. Scherzer (DET) ast Minnesota dinnesota Minnesota |
| X-Inning (Individual) Stolen Bases (Team) X-Inning (Team) X-Inning (Team) Hits (Individual) Hits (Team) X-Inning (Team) Runs (Individual) Runs (Team) X-Inning (Team) X-Inning (Team) X-Inning (Team) X-Inning (Team) Earned Runs (Individual) Earned Runs (Team) X-Inning (Team) Home Runs (Individual) Home Runs (Individual) Home Runs (Team) X-Inning (Team) | 2, 8: | (| ast N. Gordon (MIN) ast Minnesota ast Minnesota ast Minnesota ast Minnesota PITCHING PLAYER/TEAM C. Pavano (MIN) Seattle ast J. Masterson (CLE) ast Seattle Winnesota M. Scherzer (DET) ast Minnesota dinnesota Minnesota |
| X-Inning (Individual) Stolen Bases (Team) X-Inning (Team) X-Inning (Team) Hits (Individual) Hits (Team) X-Inning (Team) Runs (Individual) Runs (Team) X-Inning (Team) X-Inning (Team) X-Inning (Team) X-Inning (Team) Earned Runs (Individual) Earned Runs (Team) X-Inning (Team) Home Runs (Individual) Home Runs (Individual) Home Runs (Team) X-Inning (Team) | 2, 8: | (| ast N. Gordon (MIN) ast Minnesota ast Minnesota ast Minnesota ast Minnesota PITCHING PLAYER/TEAM C. Pavano (MIN) Seattle ast J. Masterson (CLE) ast Seattle Winnesota M. Scherzer (DET) ast Minnesota dinnesota Minnesota |
| X-Inning (Individual) Stolen Bases (Team) X-Inning (Team) X-Inning (Team) Hits (Individual) Hits (Team) X-Inning (Team) Runs (Individual) Runs (Team) X-Inning (Team) X-Inning (Team) X-Inning (Team) X-Inning (Team) Earned Runs (Individual) Earned Runs (Team) X-Inning (Team) Home Runs (Individual) Home Runs (Individual) Home Runs (Team) X-Inning (Team) | 2, 8: | (| ast N. Gordon (MIN) ast Minnesota ast Minnesota ast Minnesota ast Minnesota PITCHING PLAYER/TEAM C. Pavano (MIN) Seattle ast J. Masterson (CLE) ast Seattle Winnesota M. Scherzer (DET) ast Minnesota dinnesota Minnesota |
| X-Inning (Individual) Stolen Bases (Team) X-Inning (Team) X-Inning (Team) Hits (Individual) Hits (Team) X-Inning (Team) Runs (Individual) Runs (Team) X-Inning (Team) | 2, 8 |) | ast N. Gordon (MIN) ast Minnesota. ast Minnesota. ast Minnesota. PITCHING PLAYER/TEAM C. Pavano (MIN). Seattle. ast Minnesota. ast J. Masterson (CLE). ast Seattle. Winnesota. Ast Seattle. Winnesota. Ast G. Cole (NYY). ast Minnesota. E. Liriano (MIN). Cleveland Lampa Bay E. Liriano (MIN). | Deponent AND DATE Chicago-AL, August 19, 2010 Minnesota, June 13, 2017 Chicago-AL, September 17, 2019 (12 innings) Minnesota, June 13, 2017 Chicago-AL, September 17, 2019 (12 innings) Minnesota, June 13, 2017 New York-AL, July 23, 2019 (10 innings) Minnesota, May 3, 2010 Tampa Bay, July 14, 2018 New York-AL, July 23, 2019 (10 innings) Minnesota, June 9, 2022 Minnesota, June 9, 2022 Minnesota, July 28, 2021 Detroit, September 2, 2010 (13 innings) Oakland, July 13, 2012 Minnesota, June 27, 2017 (Game 1) Minnesota, June 27, 2019 (18 innings) Boston, August 9, 2011 Minnesota, Anvil 17, 2014 (Game 2) Minnesota, Anvil 17, 2014 (Game 2) Minnesota, Anvil 17, 2014 (Game 2) |
| X-Inning (Individual) Stolen Bases (Team) X-Inning (Team) X-Inning (Team) Hits (Individual) Hits (Team) X-Inning (Team) Runs (Individual) Runs (Team) X-Inning (Team) Walks (Individual) Walks (Individual) Walks (Individual) X-Inning (Team) X-Inning (Team) X-Inning (Team) | 2, 8, 8, 5, 4, 2, 5, 4, 2, 2, 8, 2, 8, 2, 8, 2, 9, 2, 2, 2, 2, 2, 2, 2, 2, 2, 2, 2, 2, 2, |) | ast N. Gordon (MIN) ast Minnesota. ast Minnesota. PITCHING PLAYER/TEAM C. Pavano (MIN) Seattle. ast J. Masterson (CLE). ast Seattle. Winnesota. M. Scherzer (DET) ast Minnesota. ast G. Cole (NYY) ast Detroit Minnesota. F. Liriano (MIN) Cleveland Tampa Bay. F. Liriano (MIN) Ioronto. Iordon Minimesota. Bay. F. Liriano (MIN) Ioronto. Iordon MIN | |
| X-Inning (Individual) Stolen Bases (Team) X-Inning (Team) X-Inning (Team) Hits (Individual) Hits (Team) X-Inning (Team) Runs (Individual) Runs (Team) X-Inning (Team) Earned Runs (Individual) Earned Runs (Team) X-Inning (Team) X-Inning (Team) Home Runs (Individual) Home Runs (Individual) Strikeouts (Individual) Strikeouts (Individual) Strikeouts (Team) X-Inning (Team) X-Inning (Team) X-Inning (Team) Walks (Individual) Strikeouts (Team) X-Inning (Team) X-Inning (Team) X-Inning (Team) Malks (Individual) Walks (Team) X-Inning (Team) Intentional Walks (Individual) | 2, 8, 4, 2, 5, 4, 4, 2; RECORE 11: 228, 20, 3; 10, 2; 20, 2; 11: 19, 2; 7, 2; 11: 11: 22; 22; 24; 25; 25; 26; 26; 27; 27; 28; 27; 28; 28; 28; 28; 28; 28; 28; 28; 28; 28 |) | ast N. Gordon (MIN) ast Minnesota ast Minnesota ast Minnesota ast Minnesota PITCHING PLAYER/TEAM C. Pavano (MIN) Seattle ast Minnesota ast J. Masterson (CLE) ast Seattle winnesota ast Seattle winnesota ast G. Cole (NYY) ast Detroit Minnesota F. Liriano (MIN) Cleveland Lampa Bay E. Liriano (MIN) Loronto. Last Detroit M. Andriese (TB) | |
| X-Inning (Individual) Stolen Bases (Team) X-Inning (Team) CATEGORY Hits (Individual) Hits (Team) X-Inning (Team) Runs (Individual) Runs (Team) X-Inning (Team) Earned Runs (Individual) Earned Runs (Individual) Earned Runs (Team) X-Inning (Team) Home Runs (Individual) Home Runs (Team) X-Inning (Team) Strikeouts (Individual) Strikeouts (Team) X-Inning Walks (Individual) Intentional Walks (Individual) | 2, 8, 8, 1, 2, 1, 2, 2, 3, 4, 2, 2, 3, 4, 2, 2, 3, 4, 2, 2, 3, 2, 2, 3, 2, 3, 3, 4, 2, 2, 3, 4, 2, 2, 3, 5, 4, 2, 2, 3, 4, 2, 2, 5, 5, 2, 3, 2, 3, 3, 4, 2, 2, 3, 4, 2, 2, 3, 4, 2, 2, 3, 5, 5, 5, 4, 2, 3, 4, 2, 2, 3, 4, 2, 2, 3, 4, 2, 2, 3, 4, 2, 2, 3, 4, 2, 2, 5, 5, 4, 2, 2, 3, 4, 2, 3, 4, 2, 3, 4, 2, 3, 4, 2, |) | ast N. Gordon (MIN) ast Minnesota. ast Minnesota. ast Minnesota. PITCHING PLAYER/TEAM C. Pavano (MIN) Seattle. ast J. Masterson (CLE). ast J. Masterson (CLE). ast J. Masterson (CLE). ast J. Masterson (CLE). ast J. Masterson (CLE). ast J. Masterson (CLE). ast J. Masterson (CLE). ast J. Masterson (CLE). ast J. Masterson (CLE). ast J. Masterson (CLE). ast J. Minnesota. Minnesota. Liriano (MIN). Cleveland. Tampa Bay. E. Liriano (MIN). Illinatorion. ast Detroit. M. Andriese (TB). last Tampa Bay. M. Andriese (TB). | |
| X-Inning (Individual) Stolen Bases (Team) X-Inning (Team) CATEGORY Hits (Individual) Hits (Team) X-Inning (Team) Runs (Individual) Runs (Team) X-Inning (Team) X-Inning (Team) Earned Runs (Individual) Earned Runs (Team) X-Inning (Team) X-Inning (Team) X-Inning (Team) X-Inning (Team) X-Inning (Team) X-Inning (Team) X-Inning (Team) X-Inning (Team) X-Inning (Team) X-Inning (Team) X-Inning (Team) X-Inning (Team) X-Inning (Team) X-Inning (Team) X-Inning (Team) X-Inning (Team) Intentional Walks (Individual) Intentional Walks (Individual) Intentional Walks (Individual) Intentional Walks (Individual) It it Batsmen (Individual) | 2, 8, 8, 5, 4, 2, 2, 8, 2, 8, 1, 1, 2, 2, 1, 2, 2, 2, 2, 2, 2, 2, 2, 2, 2, 2, 2, 2, | | ast N. Gordon (MIN) ast Minnesota. ast Minnesota. PITCHING PLAYERTEAM C. Pavano (MIN) Seattle | |
| X-Inning (Individual) Stolen Bases (Team) X-Inning (Team) CATEGORY Hits (Individual) Hits (Team) X-Inning (Team) Runs (Individual) Runs (Team) X-Inning (Team) X-Inning (Team) Earned Runs (Individual) Earned Runs (Team) X-Inning (Team) X-Inning (Team) X-Inning (Team) X-Inning (Team) X-Inning (Team) X-Inning (Team) X-Inning (Team) X-Inning (Team) X-Inning (Team) X-Inning (Team) X-Inning (Team) X-Inning (Team) X-Inning (Team) X-Inning (Team) X-Inning (Team) X-Inning (Team) Intentional Walks (Individual) Intentional Walks (Individual) Intentional Walks (Individual) Intentional Walks (Individual) It it Batsmen (Individual) | 2, 8, 8, 5, 4, 2, 2, 8, 2, 8, 1, 1, 2, 2, 1, 2, 2, 2, 2, 2, 2, 2, 2, 2, 2, 2, 2, 2, | | ast N. Gordon (MIN) ast Minnesota. ast Minnesota. PITCHING PLAYERTEAM C. Pavano (MIN) Seattle | |
| X-Inning (Individual) Stolen Bases (Team) X-Inning (Team) CATEGORY Hits (Individual) Hits (Team) X-Inning (Team) Runs (Individual) Runs (Team) X-Inning (Team) X-Inning (Team) Earned Runs (Individual) Earned Runs (Team) X-Inning (Team) X-Inning (Team) X-Inning (Team) X-Inning (Team) X-Inning (Team) X-Inning (Team) X-Inning (Team) X-Inning (Team) X-Inning (Team) X-Inning (Team) X-Inning (Team) X-Inning (Team) X-Inning (Team) X-Inning (Team) X-Inning (Team) X-Inning (Team) Intentional Walks (Individual) Intentional Walks (Individual) Intentional Walks (Individual) Intentional Walks (Individual) It it Batsmen (Individual) | 2, 8, 8, 5, 4, 2, 2, 8, 2, 8, 1, 1, 2, 2, 1, 2, 2, 2, 2, 2, 2, 2, 2, 2, 2, 2, 2, 2, | | ast N. Gordon (MIN) ast Minnesota. ast Minnesota. PITCHING PLAYERTEAM C. Pavano (MIN) Seattle | |
| X-Inning (Individual) Stolen Bases (Team) X-Inning (Team) CATEGORY Hits (Individual) Hits (Team) X-Inning (Team) Runs (Individual) Runs (Team) X-Inning (Team) X-Inning (Team) Earned Runs (Individual) Earned Runs (Team) X-Inning (Team) X-Inning (Team) X-Inning (Team) X-Inning (Team) X-Inning (Team) X-Inning (Team) X-Inning (Team) X-Inning (Team) X-Inning (Team) X-Inning (Team) X-Inning (Team) X-Inning (Team) X-Inning (Team) X-Inning (Team) X-Inning (Team) X-Inning (Team) Intentional Walks (Individual) Intentional Walks (Individual) Intentional Walks (Individual) Intentional Walks (Individual) It it Batsmen (Individual) | 2, 8, 8, 5, 4, 2, 2, 8, 2, 8, 1, 1, 2, 2, 1, 2, 2, 2, 2, 2, 2, 2, 2, 2, 2, 2, 2, 2, | | ast N. Gordon (MIN) ast Minnesota. ast Minnesota. PITCHING PLAYERTEAM C. Pavano (MIN) Seattle | |
| X-Inning (Individual) Stolen Bases (Team) X-Inning (Team) X-Inning (Team) Hits (Individual) Hits (Team) X-Inning (Team) Runs (Individual) Runs (Team) X-Inning (Team) X-Inning (Team) X-Inning (Team) X-Inning (Team) X-Inning (Team) X-Inning (Team) X-Inning (Team) X-Inning (Team) X-Inning (Team) X-Inning (Team) X-Inning (Team) Individual) Home Runs (Individual) Strikeouts (Individual) Strikeouts (Individual) Maks (Team) X-Inning (Team) X-Inning (Team) Intentional Walks (Individual) Intentional Walks (Individual) Intentional Walks (Team) Hit Batsmen (Individual) Hit Batsmen (Individual) Hit Batsmen (Individual) Hit Batsmen (Individual) Hit Batsmen (Individual) Wild Pitches (Individual) | 2, 8, 8, 5, 4, 4, 2; RECORT 11: 22: 20, 23: 10, 2: 11: 19, 2: 11: 15, 2: 11: 11: 12: 22: 24: 24: 24: 25: 34: 44: 44: 44: 44: 44: 45: 47: 48: 48: 48: 48: 48: 48: 48: 48: 48: 48 | | ast N. Gordon (MIN) ast Minnesota. ast Minnesota. PITCHING PLAYERTEAM C. Pavano (MIN). Seattle ast Minnesota ast J. Masterson (CLE). ast Seattle Winnesota winnesota ast G. Cole (NYY). ast Detroit Minnesota E. Liriano (MIN). Cleveland Iampa Bay E. Liriano (MIN). Clorotto ast Detroit M. Andriese (TB) ast M. Pelfrey (MIN). Minnesota ast J. Pelfrey (MIN). Minnesota Andriese (TB) ast M. Pelfrey (MIN). Minnesota ast J. J. Jimenez (DET) ast Detroit Ast Detroit Ast J. Jimenez (DET) ast Detroit Ast Detroit | |
| X-Inning (Individual) Stolen Bases (Team) X-Inning (Team) X-Inning (Team) Hits (Individual) Hits (Team) X-Inning (Team) Runs (Individual) Runs (Team) X-Inning (Team) Earned Runs (Individual) Earned Runs (Individual) Earned Runs (Team) X-Inning (Team) X-Inning (Team) Mome Runs (Individual) Home Runs (Individual) Strikeouts (Individual) Strikeouts (Individual) Walks (Individual) Walks (Individual) Walks (Team) X-Inning (Team) X-Inning (Team) Malks (Team) Hit Batsmen (Individual) Intentional Walks (Team) Hit Batsmen (Individual) Hit Batsmen (Individual) Hit Batsmen (Individual) Wild Pitches (Individual) Wild Pitches (Individual) | 2, 8, 5, 4, 4, 2; 5, 2, 2, 3, 4, 4, 2; 5, 4, 4, 2; 5, 2, 2, 3, 3, 5, 4, 4, 2, 2, 2, 2, 2, 2, 3, 4, 4, 2, 2, 2, 2, 5, 5, 2, 2, 2, 3, 4, 4, 2, 2, 2, 2, 2, 2, 3, 4, 4, 2, 2, 2, 2, 2, 2, 2, 3, 4, 4, 2, 2, 2, 2, 2, 2, 3, 4, 4, 2, 2, 2, 2, 2, 2, 3, 4, 4, 2, 2, 2, 2, 2, 3, 4, 4, 2, 2, 2, 2, 2, 2, 3, 4, 4, 2, 2, 2, 2, 2, 2, 3, 4, 4, 4, 2, 2, 2, 2, 2, 3, 5, 5, 4, 4, 4, 2, 2, 2, 2, 2, 3, 5, 5, 4, 4, 4, 2, 2, 2, 2, 3, 5, 5, 5, 4, 4, 4, 2, 2, 2, 2, 2, 3, 5, 5, 5, 4, 4, 4, 2, 2, 2, 2, 2, 3, 5, 5, 5, 4, 4, 4, 2, 2, 2, 2, 2, 3, 5, 5, 5, 4, 4, 4, 2, 2, 2, 2, 2, 3, 5, 5, 5, 4, 4, 4, 2, 2, 2, 2, 2, 2, 3, 5, 5, 5, 4, 4, 4, 2, 2, 2, 2, 2, 2, 2, 2, 3, 4, 4, 2, 2, 2, 2, 2, 2, 2, 2, 2, 2, 2, 2, 2, | | ast N. Gordon (MIN) ast Minnesota ast Minnesota ast Minnesota ast Minnesota PITCHING PLAYER/TEAM C. Pavano (MIN). Seattle ast Minnesota ast J. Masterson (CLE) ast Seattle winnesota dinnesota dinnesota dinnesota dinnesota dinnesota dinnesota dinnesota dinnesota ast G. Cole (NYY) ast Detroit winnesota E. Liriano (MIN) Cleveland lampa Bay E. Liriano (MIN) Ioronto ast Detroit M. Andriese (TB) ast Tampa Bay ast M. Pelfrey (MIN) winnesota ast J. Jimenez (DET) ast J. Jimenez (DET) ast J. Jimenez (DET) ast J. Jimenez (DET) ast J. Jimenez (DET) ast J. Meija (CLE) | |
| X-Inning (Individual) Stolen Bases (Team) X-Inning (Team) X-Inning (Team) Hits (Individual) Hits (Team) X-Inning (Team) Runs (Individual) Runs (Team) X-Inning (Team) Earned Runs (Individual) Earned Runs (Individual) Earned Runs (Team) X-Inning (Team) X-Inning (Team) Mome Runs (Individual) Home Runs (Individual) Strikeouts (Individual) Strikeouts (Individual) Walks (Individual) Walks (Individual) Walks (Team) X-Inning (Team) X-Inning (Team) Malks (Team) Hit Batsmen (Individual) Intentional Walks (Team) Hit Batsmen (Individual) Hit Batsmen (Individual) Hit Batsmen (Individual) Wild Pitches (Individual) Wild Pitches (Individual) | 2, 8, 5, 4, 4, 2; 5, 2, 2, 3, 4, 4, 2; 5, 4, 4, 2; 5, 2, 2, 3, 3, 5, 4, 4, 2, 2, 2, 2, 2, 2, 3, 4, 4, 2, 2, 2, 2, 5, 5, 2, 2, 2, 3, 4, 4, 2, 2, 2, 2, 2, 2, 3, 4, 4, 2, 2, 2, 2, 2, 2, 2, 3, 4, 4, 2, 2, 2, 2, 2, 2, 3, 4, 4, 2, 2, 2, 2, 2, 2, 3, 4, 4, 2, 2, 2, 2, 2, 3, 4, 4, 2, 2, 2, 2, 2, 2, 3, 4, 4, 2, 2, 2, 2, 2, 2, 3, 4, 4, 4, 2, 2, 2, 2, 2, 3, 5, 5, 4, 4, 4, 2, 2, 2, 2, 2, 3, 5, 5, 4, 4, 4, 2, 2, 2, 2, 3, 5, 5, 5, 4, 4, 4, 2, 2, 2, 2, 2, 3, 5, 5, 5, 4, 4, 4, 2, 2, 2, 2, 2, 3, 5, 5, 5, 4, 4, 4, 2, 2, 2, 2, 2, 3, 5, 5, 5, 4, 4, 4, 2, 2, 2, 2, 2, 3, 5, 5, 5, 4, 4, 4, 2, 2, 2, 2, 2, 2, 3, 5, 5, 5, 4, 4, 4, 2, 2, 2, 2, 2, 2, 2, 2, 3, 4, 4, 2, 2, 2, 2, 2, 2, 2, 2, 2, 2, 2, 2, 2, | | ast N. Gordon (MIN) ast Minnesota ast Minnesota ast Minnesota ast Minnesota PITCHING PLAYER/TEAM C. Pavano (MIN). Seattle ast Minnesota ast J. Masterson (CLE) ast Seattle winnesota dinnesota dinnesota dinnesota dinnesota dinnesota dinnesota dinnesota dinnesota ast G. Cole (NYY) ast Detroit winnesota E. Liriano (MIN) Cleveland lampa Bay E. Liriano (MIN) Ioronto ast Detroit M. Andriese (TB) ast Tampa Bay ast M. Pelfrey (MIN) winnesota ast J. Jimenez (DET) ast J. Jimenez (DET) ast J. Jimenez (DET) ast J. Jimenez (DET) ast J. Jimenez (DET) ast J. Meija (CLE) | |
| X-Inning (Individual) Stolen Bases (Team) X-Inning (Team) Wits (Individual) Hits (Individual) Hits (Team) X-Inning (Team) Runs (Individual) Runs (Team) X-Inning (Team) X-Inning (Team) X-Inning (Team) X-Inning (Team) X-Inning (Team) X-Inning (Team) Mome Runs (Individual) Home Runs (Individual) Home Runs (Individual) Home Runs (Team) X-Inning (Team) X-Inning (Team) X-Inning (Team) Home Runs (Individual) Home Run | 2, 8, 8, 5, 4, 4, 2; 2, 2, 4, 4, 4, 2; 5, 4, 4, 2; 5, 4, 4, 2; 5, 4, 4, 4, 4, 4, 4, 4, 4, 2, 2, 2, 2, 2, 2, 2, 2, 2, 2, 2, 2, 2, | | ast N. Gordon (MIN) ast Minnesota. ast Minnesota. PITCHING PLAYERTEAM C. Pavano (MIN) Seattle ast J. Masterson (CLE). ast Seattle Winnesota winnesota winnesota ast J. Minnesota in Seattle Winnesota Minnesota ast G. Cole (NYY) ast Detroit Minnesota F. Liriano (MIN) Cleveland Tampa Bay F. Liriano (MIN) F. Liriano (MIN) Minnesota M. Andriese (TB) ast M. Pelfrey (MIN) Minnesota ast J. J J J J J J J J J J J J J J J J J J | |
| X-Inning (Individual) Stolen Bases (Team) X-Inning (Team) Wits (Individual) Hits (Individual) Hits (Team) X-Inning (Team) Runs (Individual) Runs (Team) X-Inning (Team) X-Inning (Team) X-Inning (Team) X-Inning (Team) X-Inning (Team) X-Inning (Team) Mome Runs (Individual) Home Runs (Individual) Home Runs (Individual) Home Runs (Team) X-Inning (Team) X-Inning (Team) X-Inning (Team) Home Runs (Individual) Home Run | 2, 8, 8, 5, 4, 4, 2; 2, 2, 4, 4, 4, 2; 5, 4, 4, 4, 2; 5, 4, 4, 4, 4, 4, 4, 4, 2, 2, 2, 2, 2, 5, 5, 4, 4, 4, 2, 2, 2, 2, 4, 4, 4, 4, 2, 2, 2, 2, 2, 4, 4, 4, 4, 2, 5, 5, 5, 5, 4, 4, 4, 4, 4, 4, 4, 4, 4, 4, 4, 4, 4, | | ast N. Gordon (MIN) ast Minnesota. ast Minnesota. PITCHING PLAYERTEAM C. Pavano (MIN) Seattle ast J. Masterson (CLE). ast Seattle Winnesota winnesota winnesota ast J. Minnesota in Seattle Winnesota Minnesota ast G. Cole (NYY) ast Detroit Minnesota F. Liriano (MIN) Cleveland Tampa Bay F. Liriano (MIN) F. Liriano (MIN) Minnesota M. Andriese (TB) ast M. Pelfrey (MIN) Minnesota ast J. J J J J J J J J J J J J J J J J J J | |
| X-Inning (Individual) Stolen Bases (Team) X-Inning (Team) Wits (Individual) Hits (Individual) Hits (Team) X-Inning (Team) Runs (Individual) Runs (Team) X-Inning (Team) X-Inning (Team) X-Inning (Team) X-Inning (Team) X-Inning (Team) X-Inning (Team) Mome Runs (Individual) Home Runs (Individual) Home Runs (Individual) Home Runs (Team) X-Inning (Team) X-Inning (Team) X-Inning (Team) Home Runs (Individual) Home Run | 2, 8, 8, 5, 4, 4, 2; 2, 2, 4, 4, 4, 2; 5, 4, 4, 4, 2; 5, 4, 4, 4, 4, 4, 4, 4, 2, 2, 2, 2, 2, 5, 5, 4, 4, 4, 2, 2, 2, 2, 4, 4, 4, 4, 2, 2, 2, 2, 2, 4, 4, 4, 4, 2, 5, 5, 5, 5, 4, 4, 4, 4, 4, 4, 4, 4, 4, 4, 4, 4, 4, | | ast N. Gordon (MIN) ast Minnesota ast Minnesota ast Minnesota ast Minnesota PITCHING PLAYER/TEAM C. Pavano (MIN) Seattle ast Minnesota ast J. Masterson (CLE) ast Seattle winnesota Minnesota ast G. Cole (NYY) ast Detroit winnesota E. Liriano (MIN) Cleveland Iampa Bay E. Liriano (MIN) Ioronto ast Detroit M. Andriese (TB) ast Tampa Bay ast M. Pelfrey (MIN) winnesota ast J. Jimenez (DET) ast Detroit ast Detroit ast Detroit ast Detroit ast J. Wejia (CLE) ast J. Mejia (CLE) ast J. Berríos (MIN) ast J. Berríos (MIN) ast J. Berríos (MIN) ast J. Berríos (MIN) ast J. Berríos (MIN) ast J. Berríos (MIN) ast J. Berríos (MIN) ast J. Berríos (MIN) ast J. Berríos (MIN) ast J. Berríos (MIN) ast J. Berríos (MIN) ast J. Berríos (MIN) ast J. Berríos (MIN) ast J. Berríos (MIN) ast J. Berríos (MIN) ast J. Berríos (MIN) ast J. Berríos (MIN) ast J. Berríos (MIN) ast J. Berríos (MIN) ast Minnesota | Depronent and Date Chicago-AL, August 19, 2016 Chicago-AL, August 19, 2017 Chicago-AL, September 17, 2019 (12 innings) Minnesota, June 13, 2017 Minnesota, July 28, 2012 Minnesota, July 28, 2012 Minnesota, July 23, 2019 (10 innings) Minnesota, May 3, 2010 Tampa Bay, July 14, 2018 New York-AL, July 23, 2019 (10 innings) Minnesota, July 28, 2021 Minnesota, July 28, 2021 Detroit, September 2, 2010 (13 innings) Oakland, July 13, 2012 Minnesota, August 17, 2017 (Game 1) Minnesota, August 17, 2014 (Game 2) Minnesota, August 17, 2014 (Game 2) Minnesota, July 11, 2021 (10 innings) Minnesota, July 11, 2021 (10 innings) Minnesota, July 15, 2018 Minnesota, July 15, 2018 (10 innings) Chicago-AL, May 3, 2015 Cleveland, August 17, 2017 (Game 1) Minnesota, July 26, 2021 Minnesota, June 24, 2021 Minnesota, June 24, 2021 Minnesota, June 24, 2021 Seattle, April 8, 2021 |
| X-Inning (Individual) Stolen Bases (Team) X-Inning (Team) Wits (Individual) Hits (Team) X-Inning (Team) Hits (Team) X-Inning (Team) Runs (Individual) Runs (Team) X-Inning (Team) Earned Runs (Individual) Earned Runs (Individual) Earned Runs (Team) X-Inning (Team) Home Runs (Individual) Home Runs (Individual) Strikeouts (Individual) Strikeouts (Team) X-Inning (Team) X-Inning (Team) X-Inning (Team) Malks (Individual) Home Runs (Team) Malks (Individual) Home Runs (Team) Malks (Team) Malks (Team) Malks (Team) Malks (Team) Mild Pitches (Individual) Hit Batsmen (Individual) Hit Batsmen (Individual) Mild Pitches (Individual) Mild Pitches (Individual) Balks (Team) Balks (Team) Balks (Team) Balks (Team) Balks (Team) Balks (Team) Balks (Team) Balks (Team) Balks (Team) Balks (Team) Pickoffs (Individual) | 2, 8, 4, 2, 2, 4, 2, 2, 6, 6, 6, 6, 6, 6, 6, 6, 6, 6, 6, 6, 6, | | ast N. Gordon (MIN) ast Minnesota ast Minnesota ast Minnesota ast Minnesota PITCHING PLAYER/TEAM C. Pavano (MIN) Seattle ast Minnesota ast J. Masterson (CLE) ast Seattle winnesota Minnesota ast G. Cole (NYY) ast Detroit Winnesota E. Liriano (MIN) Cleveland Cleveland Cleveland Iampa Bay F. Liriano (MIN) Ioronto ast Detroit M. Andriese (TB) ast Tampa Bay ast M. Pelfrey (MIN) Winnesota ast J. Jimenez (DET) ast Detroit ast Detroit ast Detroit ast J. Mejia (CLE) ast J. Mejia (CLE) ast J. Mejia (CLE) ast Minnesota ast J. Berríos (MIN) ast J. Berríos (MIN) ast J. Berríos (MIN) ast J. Berríos (MIN) ast J. Berríos (MIN) ast J. Berríos (MIN) ast J. Berríos (MIN) ast J. Berríos (MIN) ast Minnesota SCELLANEOUS | Depronent and Date Chicago-AL, August 19, 2010 Minnesota, June 13, 2017 Chicago-AL, September 17, 2019 (12 innings) Minnesota, July 28, 2012 Minnesota, July 28, 2012 Minnesota, July 28, 2012 Minnesota, July 23, 2019 (10 innings) Minnesota, May 3, 2010 Tampa Bay, July 14, 2018 New York-AL, July 23, 2019 (10 innings) Minnesota, July 28, 2021 Detroit, September 2, 2010 (13 innings) Oakland, July 13, 2012 Minnesota, August 17, 2017 (Game 1) Minnesota, August 17, 2017 (Game 1) Minnesota, August 17, 2014 (Game 2) Minnesota, July 11, 2021 (10 innings) Minnesota, July 11, 2021 (10 innings) Minnesota, July 15, 2018 Minnesota, July 15, 2018 (10 innings) Chicago-AL, May 3, 2015 Cleveland, August 17, 2017 (Game 1) Minnesota, July 15, 2018 Minnesota, July 26, 2021 Minnesota, June 24, 2021 Minnesota, June 24, 2021 Seattle, April 8, 2021 |
| X-Inning (Individual) Stolen Bases (Team) X-Inning (Team) X-Inning (Team) Hits (Individual) Hits (Team) X-Inning (Team) X-Inning (Team) X-Inning (Team) X-Inning (Team) Earned Runs (Individual) Earned Runs (Individual) Home Runs (Team) X-Inning (Team) X-Inning (Team) X-Inning (Team) X-Inning (Team) X-Inning (Team) X-Inning (Team) X-Inning (Team) X-Inning (Team) X-Inning (Team) X-Inning (Team) X-Inning (Team) X-Inning (Team) X-Inning (Team) X-Inning (Team) X-Inning (Team) Intentional Walks (Individual) Hit Batsmen (Individual) Hit Batsmen (Team) Wild Pitches (Individual) Wild Pitches (Individual) Balks (Individual) Balks (Individual) Balks (Individual) Pickoffs (Individual) Pickoffs (Individual) Pickoffs (Individual) CATEGORY | 2, 8, 8, 1, 2, 2, 2, 2, 2, 2, 2, 4, 4, 4, 4, 4, 2, 2, 2, 2, 6, 5, 4, 4, 2, 5, 5, 4, 4, 4, 2, 2, 2, 2, 6, 5, 5, 6, 5, 6, 6, 6, 6, 6, 6, 6, 6, 6, 6, 6, 6, 6, | | ast N. Gordon (MIN) ast Minnesota. ast Minnesota. ast Minnesota. PITCHING PLAYERTEAM C. Pavano (MIN) Seattle. ast Minnesota. ast J. Masterson (CLE). ast Seattle. Minnesota. M. Scherzer (DET). ast Minnesota. M. Scherzer (DET) ast Minnesota. Minnesota. Minnesota. Minnesota. Ast G. Cole (NYY). ast Detroit Minnesota. F. Liriano (MIN). Cleveland Tampa Bay. F. Liriano (MIN). Isat Detroit M. Andriese (TB). ast M. Pelfrey (MIN). Minnesota ast J. Jimenez (DET). ast J. Jimenez (DET). ast J. Jimenez (DET). ast J. Jepia (CLE). ast J. Berrios (MIN). ast Minnesota. ast J. Berrios (MIN). ast Minnesota. ast J. Berrios (MIN). ast Minnesota. ast J. Berrios (MIN). ast Minnesota. ast J. Berrios (MIN). ast Minnesota. ast GEELLANEOUS PLAYERTIEAM | ### OPPONENT AND DATE Chicago-AL, August 19, 2010 |
| X-Inning (Individual) Stolen Bases (Team) X-Inning (Team) X-Inning (Team) Hits (Individual) Hits (Team) X-Inning (Team) X-Inning (Team) X-Inning (Team) X-Inning (Team) Earned Runs (Individual) Earned Runs (Individual) Home Runs (Team) X-Inning (Team) X-Inning (Team) X-Inning (Team) X-Inning (Team) X-Inning (Team) X-Inning (Team) X-Inning (Team) X-Inning (Team) X-Inning (Team) X-Inning (Team) X-Inning (Team) X-Inning (Team) X-Inning (Team) X-Inning (Team) X-Inning (Team) Intentional Walks (Individual) Hit Batsmen (Individual) Hit Batsmen (Team) Wild Pitches (Individual) Wild Pitches (Individual) Balks (Individual) Balks (Individual) Balks (Individual) Pickoffs (Individual) Pickoffs (Individual) Pickoffs (Individual) CATEGORY | 2, 8, 8, 1, 2, 2, 2, 2, 2, 2, 2, 4, 4, 4, 4, 4, 2, 2, 2, 2, 6, 5, 4, 4, 2, 5, 5, 4, 4, 4, 2, 2, 2, 2, 6, 5, 5, 6, 5, 6, 6, 6, 6, 6, 6, 6, 6, 6, 6, 6, 6, 6, | | ast N. Gordon (MIN) ast Minnesota. ast Minnesota. ast Minnesota. PITCHING PLAYERTEAM C. Pavano (MIN) Seattle. ast Minnesota. ast J. Masterson (CLE). ast Seattle. Minnesota. M. Scherzer (DET). ast Minnesota. M. Scherzer (DET) ast Minnesota. Minnesota. Minnesota. Minnesota. Ast G. Cole (NYY). ast Detroit Minnesota. F. Liriano (MIN). Cleveland Tampa Bay. F. Liriano (MIN). Isat Detroit M. Andriese (TB). ast M. Pelfrey (MIN). Minnesota ast J. Jimenez (DET). ast J. Jimenez (DET). ast J. Jimenez (DET). ast J. Jepia (CLE). ast J. Berrios (MIN). ast Minnesota. ast J. Berrios (MIN). ast Minnesota. ast J. Berrios (MIN). ast Minnesota. ast J. Berrios (MIN). ast Minnesota. ast J. Berrios (MIN). ast Minnesota. ast GEELLANEOUS PLAYERTIEAM | Depronent and Date Chicago-AL, August 19, 2010 Minnesota, June 13, 2017 Chicago-AL, September 17, 2019 (12 innings) Minnesota, July 28, 2012 Minnesota, July 28, 2012 Minnesota, July 28, 2012 Minnesota, July 23, 2019 (10 innings) Minnesota, May 3, 2010 Tampa Bay, July 14, 2018 New York-AL, July 23, 2019 (10 innings) Minnesota, July 28, 2021 Detroit, September 2, 2010 (13 innings) Oakland, July 13, 2012 Minnesota, August 17, 2017 (Game 1) Minnesota, August 17, 2017 (Game 1) Minnesota, August 17, 2014 (Game 2) Minnesota, July 11, 2021 (10 innings) Minnesota, July 11, 2021 (10 innings) Minnesota, July 15, 2018 Minnesota, July 15, 2018 (10 innings) Chicago-AL, May 3, 2015 Cleveland, August 17, 2017 (Game 1) Minnesota, July 15, 2018 Minnesota, July 26, 2021 Minnesota, June 24, 2021 Minnesota, June 24, 2021 Seattle, April 8, 2021 |
| X-Inning (Individual) Stolen Bases (Team) X-Inning (Team) Wits (Individual) Hits (Individual) Hits (Team) X-Inning (Team) Runs (Individual) Runs (Team) X-Inning (Team) X-Inning (Team) X-Inning (Team) X-Inning (Team) X-Inning (Team) X-Inning (Team) X-Inning (Team) Mome Runs (Individual) Home Runs (Individual) Home Runs (Team) X-Inning (Team) X-Inning (Team) Maks (Team) X-Inning (Team) Walks (Individual) Hit Batsmen (Individual) Intentional Walks (Individual) Hit Batsmen (Individual) Hit Batsmen (Individual) Hit Batsmen (Individual) Hit Batsmen (Individual) Hit Batsmen (Individual) Balks (Individual) Balks (Individual) Balks (Individual) Balks (Individual) Pickoffs (Individual) Pickoffs (Individual) Pickoffs (Individual) CATEGORY Longest Game, Innings | 2, 8, 8, 5, 4, 4, 4, 4, 4, 4, 4, 4, 4, 4, 4, 4, 4, | | ast N. Gordon (MIN) ast Minnesota. ast Minnesota. PITCHING PLAYERTEAM C. Pavano (MIN). Seattle | Deponent and Date Chicago-AL, August 19, 2010 Minnesota, June 13, 2017 Chicago-AL, September 17, 2019 (12 innings) Minnesota, July 28, 2012 Minnesota, July 28, 2012 Minnesota, July 28, 2012 Minnesota, July 23, 2019 (10 innings) Minnesota, May 3, 2010 Tampa Bay, July 14, 2018 New York-AL, July 23, 2019 (10 innings) Minnesota, June 9, 2022 Minnesota, July 28, 2021 Detroit, September 2, 2010 (13 innings) Minnesota, August 17, 2017 (Game 1) Minnesota, August 17, 2017 (Game 1) Minnesota, August 17, 2014 (Game 2) Minnesota, July 11, 2021 (10 innings) Minnesota, July 11, 2021 (10 innings) Minnesota, July 11, 2021 (10 innings) Chicago-AL, May 3, 2015 Cleveland, August 17, 2017 (Game 1) Minnesota, July 15, 2018 (10 innings) Chicago-AL, May 3, 2015 Cleveland, August 17, 2017 (Game 1) Minnesota, July 26, 2021 Minnesota, June 24, 2021 Minnesota, June 24, 2021 Minnesota, June 24, 2021 Seattle, April 8, 2021 OPPONENT AND DATE Tampa Bay, June 27, 2019 |
| X-Inning (Individual) Stolen Bases (Team) X-Inning (Team) X-Inning (Team) Hits (Individual) Hits (Team) X-Inning (Team) Runs (Individual) Runs (Team) X-Inning (Team) Earned Runs (Individual) Earned Runs (Individual) Earned Runs (Team) X-Inning (Team) X-Inning (Team) X-Inning (Team) X-Inning (Team) X-Inning (Team) X-Inning (Team) X-Inning (Team) X-Inning (Team) X-Inning (Team) X-Inning (Team) Home Runs (Individual) Strikeouts (Team) X-Inning (Team) Hit Batsmen (Individual) Intentional Walks (Individual) Intentional Walks (Team) Hit Batsmen (Individual) Hit Batsmen (Individual) Hit Batsmen (Individual) Balks (Team) Wild Pitches (Individual) Balks (Team) Balks (Team) Pickoffs (Individual) Balks (Team) Pickoffs (Individual) Balks (Team) Pickoffs (Individual) Pickoffs (Team) Balks (Team) Pickoffs (Team) CATEGORY Longest Game, Innings Longest Game, Time | 2, 8, 4, 4, 2, 2, 2, 4, 4, 2, 2, 2, 6, 6, 26, 6, 26, 5, 5, 4, 4, 2, 2, 2, 2, 4, 2, 6, 6, 26, 6, 26, 5, 5, 2, 2, 4, 4, 4, 2, 2, 2, 2, 4, 4, 2, 6, 6, 26, 6, 26, 6, 26, 5, 5, 5, 2, 5, 2, 2, 4, 4, 4, 2, 2, 2, 2, 4, 4, 4, 2, 2, 2, 2, 4, 4, 4, 2, 2, 2, 2, 4, 4, 4, 2, 2, 2, 2, 2, 4, 4, 4, 2, 2, 2, 2, 2, 4, 4, 4, 2, 2, 2, 2, 4, 4, 4, 2, 2, 2, 2, 2, 4, 4, 4, 2, 2, 2, 2, 2, 4, 4, 2, 2, 2, 2, 4, 4, 2, 2, 2, 2, 4, 4, 2, 2, 2, 2, 4, 4, 2, 2, 2, 2, 4, 4, 2, 2, 2, 2, 4, 4, 2, 2, 2, 2, 4, 4, 2, 2, 2, 2, 4, 4, 2, 2, 2, 2, 4, 2, 6, 6, 26, 6, 26, 6, 26, 26, 5, 5, 5, 5, 5, 5, 5, 5, 5, 5, 5, 5, 5, | | ast N. Gordon (MIN) ast Minnesota ast Minnesota ast Minnesota ast Minnesota PITCHING PLAYER/TEAM C. Payano (MIN). Seattle ast Minnesota ast J. Masterson (CLE) ast Seattle winnesota dinnesota ast G. Cole (NYY) ast Detroit winnesota Liriano (MIN) Cleveland Cleveland Iampa Bay E. Liriano (MIN) Ioronto ast Detroit W. Andriese (TB) ast Tampa Bay ast M. Pelfrey (MIN) winnesota ast J. Jimenez (DET) ast Detroit ast Detroit ast Detroit sast J. Jimenez (DET) ast Detroit ast Detroit ast J. Berrios (MIN) sast J. Jimenez (DET) ast Detroit ast J. Berrios (MIN) ast J. Berrios (MIN) ast J. Berrios (MIN) ast J. Berrios (MIN) ast J. Berrios (MIN) ast J. Berrios (MIN) ast J. Berrios (MIN) ast J. Berrios (MIN) ast Minnesota SCELLANEOUS PLAYERTEAM Minnesota | ### Proposes of the control of the c |
| X-Inning (Individual) Stolen Bases (Team) X-Inning (Team) X-Inning (Team) Hits (Individual) Hits (Team) X-Inning (Team) X-Inning (Team) X-Inning (Team) X-Inning (Team) Earned Runs (Individual) Earned Runs (Individual) Home Runs (Team) X-Inning (Team) X-Inning (Team) X-Inning (Team) X-Inning (Team) X-Inning (Team) X-Inning (Team) X-Inning (Team) X-Inning (Team) X-Inning (Team) X-Inning (Team) X-Inning (Team) X-Inning (Team) X-Inning (Team) X-Inning (Team) X-Inning (Team) Intentional Walks (Individual) Hit Batsmen (Individual) Hit Batsmen (Team) Wild Pitches (Individual) Wild Pitches (Individual) Balks (Individual) Balks (Individual) Balks (Individual) Pickoffs (Individual) Pickoffs (Individual) Pickoffs (Individual) Pickoffs (Team) CATEGORY Longest Game, Innings Longest Game, Time Shortest 9-Inning Game, Time | 2, 8, 4, 4, 2, 2, 2, 4, 4, 2, 2, 2, 6, 6, 26, 6, 26, 5, 5, 4, 4, 2, 2, 2, 2, 4, 2, 6, 6, 26, 6, 26, 5, 5, 2, 2, 4, 4, 4, 2, 2, 2, 2, 4, 4, 2, 6, 6, 26, 6, 26, 6, 26, 5, 5, 5, 2, 5, 2, 2, 4, 4, 4, 2, 2, 2, 2, 4, 4, 4, 2, 2, 2, 2, 4, 4, 4, 2, 2, 2, 2, 4, 4, 4, 2, 2, 2, 2, 2, 4, 4, 4, 2, 2, 2, 2, 2, 4, 4, 4, 2, 2, 2, 2, 4, 4, 4, 2, 2, 2, 2, 2, 4, 4, 4, 2, 2, 2, 2, 2, 4, 4, 2, 2, 2, 2, 4, 4, 2, 2, 2, 2, 4, 4, 2, 2, 2, 2, 4, 4, 2, 2, 2, 2, 4, 4, 2, 2, 2, 2, 4, 4, 2, 2, 2, 2, 4, 4, 2, 2, 2, 2, 4, 4, 2, 2, 2, 2, 4, 2, 6, 6, 26, 6, 26, 6, 26, 26, 5, 5, 5, 5, 5, 5, 5, 5, 5, 5, 5, 5, 5, | | ast N. Gordon (MIN) ast Minnesota ast Minnesota ast Minnesota ast Minnesota PITCHING PLAYER/TEAM C. Payano (MIN). Seattle ast Minnesota ast J. Masterson (CLE) ast Seattle winnesota dinnesota ast G. Cole (NYY) ast Detroit winnesota Liriano (MIN) Cleveland Cleveland Iampa Bay E. Liriano (MIN) Ioronto ast Detroit W. Andriese (TB) ast Tampa Bay ast M. Pelfrey (MIN) winnesota ast J. Jimenez (DET) ast Detroit ast Detroit ast Detroit sast J. Jimenez (DET) ast Detroit ast Detroit ast J. Berrios (MIN) sast J. Jimenez (DET) ast Detroit ast J. Berrios (MIN) ast J. Berrios (MIN) ast J. Berrios (MIN) ast J. Berrios (MIN) ast J. Berrios (MIN) ast J. Berrios (MIN) ast J. Berrios (MIN) ast J. Berrios (MIN) ast Minnesota SCELLANEOUS PLAYERTEAM Minnesota | Deponent and Date Chicago-AL, August 19, 2010 Minnesota, June 13, 2017 Chicago-AL, September 17, 2019 (12 innings) Minnesota, July 28, 2012 Minnesota, July 28, 2012 Minnesota, July 28, 2012 Minnesota, July 23, 2019 (10 innings) Minnesota, May 3, 2010 Tampa Bay, July 14, 2018 New York-AL, July 23, 2019 (10 innings) Minnesota, June 9, 2022 Minnesota, July 28, 2021 Detroit, September 2, 2010 (13 innings) Minnesota, August 17, 2017 (Game 1) Minnesota, August 17, 2017 (Game 1) Minnesota, August 17, 2014 (Game 2) Minnesota, July 11, 2021 (10 innings) Minnesota, July 11, 2021 (10 innings) Minnesota, July 11, 2021 (10 innings) Chicago-AL, May 3, 2015 Cleveland, August 17, 2017 (Game 1) Minnesota, July 15, 2018 (10 innings) Chicago-AL, May 3, 2015 Cleveland, August 17, 2017 (Game 1) Minnesota, July 26, 2021 Minnesota, June 24, 2021 Minnesota, June 24, 2021 Minnesota, June 24, 2021 Seattle, April 8, 2021 OPPONENT AND DATE Tampa Bay, June 27, 2019 |
| X-Inning (Individual) Stolen Bases (Team) X-Inning (Team) X-Inning (Team) Hits (Individual) Hits (Team) X-Inning (Team) Runs (Individual) Runs (Team) X-Inning (Team) Earned Runs (Individual) Earned Runs (Individual) Earned Runs (Team) X-Inning (Team) X-Inning (Team) X-Inning (Team) X-Inning (Team) X-Inning (Team) X-Inning (Team) X-Inning (Team) X-Inning (Team) X-Inning (Team) X-Inning (Team) Home Runs (Individual) Strikeouts (Team) X-Inning (Team) Hit Batsmen (Individual) Intentional Walks (Individual) Intentional Walks (Team) Hit Batsmen (Individual) Hit Batsmen (Individual) Hit Batsmen (Individual) Balks (Team) Wild Pitches (Individual) Balks (Team) Balks (Team) Pickoffs (Individual) Balks (Team) Pickoffs (Individual) Balks (Team) Pickoffs (Individual) Pickoffs (Team) Balks (Team) Pickoffs (Team) CATEGORY Longest Game, Innings Longest Game, Time | 2, 8, 4, 4, 2, 2, 2, 4, 4, 2, 2, 2, 6, 6, 26, 6, 26, 5, 5, 4, 4, 2, 2, 2, 2, 4, 2, 6, 6, 26, 6, 26, 5, 5, 2, 2, 4, 4, 4, 2, 2, 2, 2, 4, 4, 2, 6, 6, 26, 6, 26, 6, 26, 5, 5, 5, 2, 5, 2, 2, 4, 4, 4, 2, 2, 2, 2, 4, 4, 4, 2, 2, 2, 2, 4, 4, 4, 2, 2, 2, 2, 4, 4, 4, 2, 2, 2, 2, 2, 4, 4, 4, 2, 2, 2, 2, 2, 4, 4, 4, 2, 2, 2, 2, 4, 4, 4, 2, 2, 2, 2, 2, 4, 4, 4, 2, 2, 2, 2, 2, 4, 4, 2, 2, 2, 2, 4, 4, 2, 2, 2, 2, 4, 4, 2, 2, 2, 2, 4, 4, 2, 2, 2, 2, 4, 4, 2, 2, 2, 2, 4, 4, 2, 2, 2, 2, 4, 4, 2, 2, 2, 2, 4, 4, 2, 2, 2, 2, 4, 2, 6, 6, 26, 6, 26, 6, 26, 26, 5, 5, 5, 5, 5, 5, 5, 5, 5, 5, 5, 5, 5, | | ast N. Gordon (MIN) ast Minnesota ast Minnesota ast Minnesota ast Minnesota PITCHING PLAYER/TEAM C. Payano (MIN). Seattle ast Minnesota ast J. Masterson (CLE) ast Seattle winnesota dinnesota ast G. Cole (NYY) ast Detroit winnesota Liriano (MIN) Cleveland Cleveland Iampa Bay E. Liriano (MIN) Ioronto ast Detroit W. Andriese (TB) ast Tampa Bay ast M. Pelfrey (MIN) winnesota ast J. Jimenez (DET) ast Detroit ast Detroit ast Detroit sast J. Jimenez (DET) ast Detroit ast Detroit ast J. Berrios (MIN) sast J. Jimenez (DET) ast Detroit ast J. Berrios (MIN) ast J. Berrios (MIN) ast J. Berrios (MIN) ast J. Berrios (MIN) ast J. Berrios (MIN) ast J. Berrios (MIN) ast J. Berrios (MIN) ast J. Berrios (MIN) ast Minnesota SCELLANEOUS PLAYERTEAM Minnesota | ### Proposes of the control of the c |

TARGET © FIELD Major Non-Twins Events

Since opening in 2010, Target Field has hosted several non-Twins-related events. Below are some of the more notable:



MINNESOTA PREP CHAMPIONSHIP SERIES

Held Annually Between 2010-22 (Cancelled in 2020 due to COVID-19)

2022 Champions: Class A - Randolph, Class AA - Fairmont

Class AAA - Benilde-St. Margaret's, Class AAAA - Stillwater Area

COLLEGE BASEBALL

March 27, 2010 - Univ. of Minnesota vs. LA Tech (2 games) - attendance: 37,75; 2011 Univ. of Minnesota home schedule (Metrodome roof collapse) May 22-25, 2013 - Big Ten Tournament - attendance: 6,444

May 20-24, 2015 - Big Ten Tournament - attendance: 7,384

April 20, 2019 - Univ. of Minnesota vs. Oklahoma Univ. - attendance: 2,401



SOCCER FRIENDLY

Held on June 25, 2016
Minnesota United FC vs. Club León
Attendance: 18 505

COLLEGE FOOTBALL

Sept. 23, 2017 - Saint John's University (17) vs. University of St. Thomas (20)

-- Attendance: 37,355 (former NCAA Division III record)

August 31, 2019 - Butler (10) vs. NDSU (57)

-- Attendance: 34.544



TARGET FIELD CONCERT HISTORY

| DATE July 8, 2012 | TOUR "Brothers of the Sun" tour featuring Kenny Chesney, Tim McGraw with |
|--|---|
| July 12, 2013 | "No Shoes Nation" tour featuring Kenny Chesney, Zac Brown Band, Eli Young Band and |
| July 26, 2013 | The Skyline Music Festival featuring "The LP" tour with Soul Asylum, 6,752 Big Head Todd and the Monsters, Matthew Sweet and Gear Daddies |
| August 2, 2014 August 8, 2014 | Big liead not and the Worstes, Matthew Sweet and Gear Daddies A3,143 The Skyline Music Festival featuring Thao & The Get Down Stay Down, Dosh, S. Carey |
| August 9, 2014 | The Skyline Music Festival featuring Melissa Etheridge, O.A.R., The Rembrandts, Gear Daddies |
| July 18, 2015 July 19, 2015 August 7, 2015 | Kenny Chesney's "The Big Revival" tour and Jason Aldean's "The Burn It Down" tour |
| May 28, 2016 July 28, 2017 | Zac Brown Band's "Black Out The Sun" tour |
| July 29, 2017 June 30, 2018 July 21, 2018 July 27, 2018 August 10, 2018 August 23, 2021 | Again Annayoun; Liefny Lanes and New Your |
| August 4, 2022 | Cole Swindell (Postgame concert following Twins vs. Toronto Blue Jays) |





TARGET © FIELD Major Non-Twins Events, Continued...

"The Winter Classic couldn't look better at Target Field. What an awesome moment for the State of Hockey."

That sentiment, posted on social media by *St. Paul Pioneer Press* reporter Dane Mizutani and subsequently shared internationally by thousands, gave words to the emotions that nearly 40,000 people at Target Field — and another 1.4 million watching on television — felt before, during and after the 2022 Discover NHL Winter Classic® on New Year's Day.

Thanks to the drive of Minnesota Wild Owner & Governor Craig Leipold and President & Alternate Governor Matt Majka; the shared passion of Minnesota Twins Executive Chair Jim Pohlad and President & CEO Dave St. Peter; the vision of NHL executives; and the commitment and hard work of hundreds of people, Target Field was transformed into a hockey winter wonderland. The resulting New Year's Day setting was truly spectacular, shining a deserved

spotlight on the Twin Cities and Minnesota.

Jamie Hersch, a Minnesota-born analyst for both the NHL and MLB Network (and a former Bally Sports North personality), shared with her viewers that "lalways tell people that the Land of 10,000 Lakes also means the Land of 10,000 Frozen Pond Hockey Rinks." It was thus only fitting that the Winter Classic showcased Minnesota's love affair with hockey in its purest form, regardless of (or perhaps because of!) the elements.

The first-ever Winter Classic played at night also became the coldest outdoor game in NHL history, with a temperature of -8 degrees Fahrenheit at puck drop that made this Wild-St. Louis Blues contest the third-chilliest event in North American pro sports history (behind only a pair of infamous NFL games: the 1967 "Ice Bowl" in Green Bay that was -13 at kickoff, and the 1982 "Freezer Bowl" in Cincinnati that began with a -9 reading)

DATE Saturday, January 1, 2022
TEAMS Minnesota Wild vs. St. Louis Blues
PUCK DROP 7:08 p.m. CT
TEMPERATURE PUCK DROP -8° Fahrenheit*
ATTENDANCE 38,619 (sellout)
U.S. NATIONAL ANTHEM Vocal Essence
CEREMONIAL PUCK DROP Justin Morneau, Kent Hrbek,
Joe Mauer, Tony Oliva
1ST INTERMISSION 1ST INTERMISSION 1ST INTERMISSION 2022 U.S. Olympic Women's Hockey Team
TINAL SCORE Blues 6, Wild 4
TIME OF GAME 2:42


1982 "Freezer Bowl" in Cincinnati that began with a -9 reading). Despite the cold and the hometown Wild's 6-4 loss, the sellout crowd of 38,619 stayed energetic throughout, enthralled by the spectacle of "Lake Winter Classic" at Target Field.

As Mizutani opined in the *Pioneer Press*, "With nearly 40,000 fans packed into the stands, the Minneapolis skyline twinkling in the background, and the temperature hovering around minus-10 degrees all night long, the Winter Classic was always going to be something for Minnesotans to remember." And it certainly was. From kids joining Minnesota luminaries to skate on the outfield "ponds" to a ceremonial puck drop featuring Twins legends Justin Morneau, Kent Hrbek, Joe Mauer and new Hall of Fame electee Tony Oliva; from Vocal Essence's powerful delivery of the national anthem to country music superstar Thomas Rhett's scintillating first intermission connect; from 7-year-old Adam Christopher Scott's stirring rendition of Herb Brooks' legendary "Miracle" speech during the second period to a near-stunning third-period rally by the Wild, the Winter Classic at Target Field was electric from start to finish.



At the end of this awe-inspiring night in the State of Hockey, the 2022 Discover NHL Winter Classic® had created memories to last a lifetime. Or, as Star Tribune reporter Sarah McLellan so aptly summarized:

"The Winter Classic became a postcard for Minnesota."



TARGET O FIELD Accolades

THE "GREENEST" BALLPARK IN AMERICA

TWINS SUSTAINABILITY STATEMENT

The Minnesota Twins organization believes our future success — both on and off the field — is built on a business model that embraces operational efficiency, environmental stewardship and social responsibility. We honor the power of sport by leading through example, and we will continue to use sport to inspire, build the best fan experience and cause no unnecessary harm, working with our fans, community, suppliers, partners and employees to have a positive influence in the world.

INDUSTRY-LEADING LEED CERTIFICATIONS

In 2022, the Twins were awarded LEED Platinum certification for Existing Buildings: Operations & Maintenance — making Target Field the first Major League Baseball (MLB) facility to receive the U.S. Green Building Council's highest possible honor via the new LEED v4.1 rating system.

Since opening Target Field in 2010, the Twins are the first and only MLB club to achieve five separate LEED certifications:

2010: LEED Silver for New Construction 2nd MLB team thus honored

2011: LEED Silver for Existing Buildings: Operations & Maintenance

1st North American professional sports franchise to earn Silver for both
construction and operations

2017: LEED Gold for Existing Buildings: Operations & Maintenance
1st organization in North American professional sports to attain
Gold in this category

2019: LEED Gold for Existing Buildings: Operations & Maintenance recertification

2022: LEED Platinum for Existing Buildings: Operations & Maintenance

1st MLB club to earn Platinum under the new LEED v4.1 rating system

Target Field is also the nation's first sports venue to earn three levels of LEED certification through Arc, the state-of-the-art digital platform that uses real-world data to help benchmark, measure and improve sustainability performance. Arc is the first of its kind to track progress through a performance score, enabling projects to make more informed decisions when it comes to sustainability.

USGBC LEADERSHIP AWARD

In recognition of the Minnesota Twins' outstanding contributions to green building and sustainability in the sports industry, the U.S. Green Building Council (USGBC) honored the organization with a 2019 Leadership Award. The Twins, heralded as a "model for sustainability in the sporting world," were awarded for using green building and sustainable practices to improve quality of life for those around them.











TARGET © FIELD Accolades, Continued...

THE "GREENEST" BALLPARK IN AMERICA

MAJOR LEAGUE BASEBALL GREEN GLOVE AWARD

The Twins won the 2021 Green Glove Award, given to the Major League Baseball club with the highest waste diversion rate during the previous year. In beating six other finalists, the Twins became the first club other than the San Francisco Giants or Seattle Mariners to win the award since its inception in 2008.

During the 2021 season, the Twins saved more than 99 percent of Target Field waste from landfills: 33.8 percent via composting, 34.4 percent via recycling and 31.1 percent via a waste-to-energy partnership with the Hennepin Energy Recovery Center (HERC).



TARGET FIELD WASTE DIVERSION

More than 99 percent of waste generated at Target Field is diverted from landfills — a process driven by the Twins, the club's partners and the in-ballpark efforts of fans.

CAPTURING AND REUSING RAINWATER

Through a custom-designed Rain Water Recycle System provided by Minneapolis-based Pentair, the Twins have captured, purified and reused nearly 20 million total gallons of rainwater since Target Field opened, drastically reducing the use of municipal water at the ballpark. The majority of recycled rainwater is used to wash down the seating bowl attached to the major concourse.

RECYCLING, COMPOSTING AND CONVERTING WASTE TO ENERGY

Through aggressive recycling and waste-to-energy programs, the Twins have kept nearly 14,500 tons of waste out of local landfills from 2011 to 2022.

- 4,572 tons of trash have been sent to the Hennepin Energy Recovery Center (HERC)
- 5,091 tons of waste have been recycled from Target Field
- **4.834** tons of organic materials have been composted and diverted from landfills

DONATING UNUSED FOOD TO LOCAL CHARITIES

The Twins and concessionaire partner Delaware North Sportservice donate more than five tons of food to local charities each season. Through a partnership with Rock and Wrap it Up!, Inc., all prepared but untouched meals at Target Field are boxed up and donated to local charities. To date, these efforts have kept more than 68 tons of waste out of local landfills.

The Twins are proud to partner with Delaware North Sportservice, Eco-Products, Ecolab, Marsden Services, Pentair, Republic Services and Rock and Wrap it Up!, Inc. for sustainability efforts at Target Field.











Accolades, Continued...



GREEN PROJECT OF THE YEAR AWARD

Awarded by Recycling Association of Minnesota to recognize a special green project in Minnesota demonstrating outstanding environmental results and innovation by reducing environmental issues.

#1 SPORTS STADIUM EXPERIENCE IN NORTH AMERICA

Awarded by ESPN The Magazine as the #1 professional sports stadium, from a field of 122 venues.

BALLPARK OF THE YEAR

Awarded by Ballpark Digest for the best developments in baseball, based on nominations from the baseball community. **DESIGN HONDR AWARD**

Awarded from the Minnesota Society of Landscape Architects.

AMERICA'S TRANSPORTATION AWARD

Awarded for Innovative Management for Destination Target Field by American Association of State Highway and Transportation Officials.

ACCESS AWARD

Awarded by Minnesota State Council on Disability on recognition of outstanding contributions on behalf of people with disabilities and for outstanding solutions that eliminate or reduce barriers for persons with disabilities.

LEED SILVER CERTIFICATION FOR CONSTRUCTION AND OPERATIONS

Awarded by U.S. Green Building Council as the first professional sports facility to receive LEED (Leadership in Energy & Environmental Design) Silver Certification for both construction and operations.

SPORTS FACILITY OF THE YEAR AWARD

Awarded by Sports Business Journal and Sports Business Daily to new, renovated or established sports facilities in North America whose primary function is hosting and staging sporting events.

STORMREADY SUPPORTER

Awarded by the National Weather Service as the first sports facility in Minnesota to help arm America's communities with the communication and safety skills needed to save lives and property before and during the event.

GRAND AWARD FOR ENGINEERING EXCELLENCE

Awarded from the American Council of Engineering Companies. ACEC called it the perfect "squeeze play". Challenged with transforming an 8.5-acre site characterized as "too small and virtually unbuildable," the project team devised structural components that extended the facility over an adipoining rail line, two commuter lines and a major highway.





FOOD RECOVERY CHALLENGE ACHIEVEMENT AWARD

Awarded by United States Environmental Protection Agency for donating food and recycling food scraps to reduce waste, feed the needy and save money. Award winners have prevented more than 350 tons of food scraps from entering landfills.

COMMUNITY INNOVATOR AWARD

Awarded by The Arc Minnesota to an individual, organization, or business that has developed a unique program, service, or idea that increased the community inclusion or self-determination of persons with intellectual and developmental disabilities and their families.



THE CITY OF MINNEAPOLIS - ERIK PETERSON ADVOCACY AWARD

The City of Minneapolis' Advisory Committee on People with Disabilities brings awareness to disability employment issues as well as issues important to residents living with disabilities.





MIDWEST'S BEST PROJECT

Presented by the Engineering News-Record, Target Field Station received an Award of Merit in recognition for outstanding design and construction in the Transportation category.

HONOR AWARD FOR REGIONAL & URBAN DESIGN

Awarded by The American Institute of Architects, Target Field Station received the Institute Honor Award for its role in changing the culture of the transit model, especially as it relates to the ballpark and the surrounding district.



MLB BALLPARK RENOVATION

Awarded by Baseball Digest in recognition of the creation of Bat & Barrel and expansion of the right field concourse.

TOP SPOT

Awarded by Pediatric Home Service in recognition of Target Field being named the best Minnesota sports venue for accommodating families of children with special needs.

MOST VEGAN FRIENDLY

Awarded by PETA in recognition of Target Field's being named the most vegan-friendly ballpark in Major League Baseball.







TARGET O FIELD' Statues

Designed by Bill Mack, the Target Field statues depict some of the greatest influences in Minnesota Twins history. Each person, while standing over seven feet tall, is featured in an iconic pose, from Harmon Killebrew's powerful swing to Kirby Puckett's signature World Series post-home run celebration. Located near the entrances to the ballpark, these Twins statues are on display to greet fans whenever they visit Target Field.

ABOUT THE ARTIST

Bill Mack, who makes his home in Minneapolis, has worked for more than 20 years mostly as a commissioned artist. He has created works for the Figure Skating Hall of Fame, the Cowboy Hall of Fame and both the Hockey Hall of Fame in Canada and the U.S. Hockey Hall of Fame.



ROD CAREW

Located outside Gate 29, near 7th Street, Carew's statue was dedicated on April 2, 2010.



HARMON KILLEBREW

Located on Target Plaza, Killebrew's statue was dedicated on April 3, 2010.



KIRBY PUCKETT

Located on Target Plaza, outside Gate 34, Puckett's statue was dedicated on Opening Day, April 12, 2010.



CARL & ELOISE POHLAD

Located on Target Plaza, outside Gate 34, Carl and Eloise Pohlad's statue was dedicated on October 3, 2010.



TONY OLIVA

Located outside Gate 6, Oliva's statue was dedicated on Opening Day, April 8, 2011.



KENT HRBEK

Located outside Gate 14, Hrbek's statue was dedicated on April 14, 2012.




TOM KELLY

Located on Target Plaza, Kelly's statue was dedicated on June 21, 2017.



TARGET O FIELD Target Field Station

Opened in spring of 2014, Target Field Station connects people and places, as this multi-modal transportation hub at 5th St. N and 5th Ave. N in downtown Minneapolis offers public green spaces, connections to 500 trains daily via the METRO Blue and Green lines, the Northstar Commuter Rail, as well as access to the North Loop neighborhood. Target Field Station's more than 104,000 square feet of space include a public plaza for year-round special events and activities, green space, a 1,000-seat amphitheater, office space, retail shops and a 286-car underground parking garage. The Minnesota Twins, Target and Hennepin County offer programming and special events in the public space.



TARGET FIELD STATION PROVIDES a connection for commuters, baseball fans, downtown visitors and riders connecting to other Metro Transit services — including Blue and Green Line Light Rail service to St. Paul, the airport and Mall of America, the Northstar Commuter Rail Line, as well as bus service from the nearby 5th Street Transit Center. Future transit lines and plans to develop a transportation hub will create additional regional connections for Target Field commuters.



THE PURPOSE of Target Field Station is to provide highquality transit service and efficient access to Minneapolis and surrounding communities. This hub encourages greater use of public transportation within the Twin Cities due to a centrallylocated facility, and improved multi-modal and pedestrian connections.





LOCATED on the north side of the park, Target Field Station is connected to the North Loop neighborhood. The name refers to the trolley line that once ran through the area, which is part of Minneapolis' Warehouse District. It connects the North Loop neighborhood with its roots.



THE BLUE LINE runs from Target Field to the Mall of America.
The Central Corridor — Green Line — runs down University
Avenue to St. Paul's Union Depot.



TARGET © FIELD Upgrades

The Twins are continually examining all aspects of their home ballpark with an eye towards evolving, adapting and ultimately improving the Target Field experience for fans, players, staff and neighbors alike. Following are the major renovations, additions and enhancements at Target Field since it opened in 2010.

RIGHT FIELD VIDEOBOARD AND TWINS TOWER (2010-11 OFFSEASON; FURTHER ENHANCEMENTS IN 2022-23 OFFSEASON) - Located next to each other behind the right field grand stand, the videoboard and Twins Tower were first introduced before the 2011 season, then further enhanced before the 2023 offseason as part of the Twins' "Scoreboard 2.0" project with Daktronics and Dimensional Innovations (please see page 486 for more information).





CORONA RIGHT FIELD PATIO (2012-13 OFFSEASON) - The Twins replaced regular seating in the right field corner and unveiled "porch seating" in an area designed to be an exciting destination for both group and single-game ticket purchasers, similar to the Budweiser Roof Deck in left field. Beginning on Opening Day 2022, this area became known as the Corona Right Field Patio.

GRAY DUCK DECK (2014-15 OFFSEASON; RENOVATED AGAIN 2019-20 OFFSEASON) - Originally built after the 2014 season to replace a team store and add more drink rails, the Twins and Gray Duck announced a new partnership in 2020 that brings the Minnesota liquor brand into Target Field with an open-air bar featuring signature drinks, celebrity bartender events and a great view of the game. Located adjacent to the left field foul pole, inside Gate 6.





DELTA SKY360° SUITE AND MINNIE & PAUL'S (2015-16 OFFSEASON) - The Twins and Populous transformed the center field seating area into a multi-level fan gathering space. The upper level, called Minnie & Paul's, is a Twinsthemed pub open to all fans that includes food from Minnesota's own Pizza Lucé and Red Cow. The lower tier houses the Delta SKY360° Suite, an all-inclusive club with access to approximately 120 Twins Season Ticket Holders.

LED LIGHTING (2016-17 OFFSEASON) - The field lighting was upgraded to LED technology, reducing fixture count from 746 to approximately 512 and cutting energy use by approximately 55% for the field lighting. Additionally, the LED technology provides an improved look for not only fans at the ballpark, but also for television viewers. LED fixtures were also installed to illuminate the underside of the canopy, allowing for flexibility to change colors as desired.





TARGET © FIELD Upgrades, Continued...





TRULY ON DECK (2017-18 OFFSEASON) - Renovated in 2018, the space formerly known as the "Metropolitan Club" was improved to accommodate any guest, making it open to all fans with a game-day ticket. The expansive renovation includes operable glass windows, opening the space to the full Target Field experience. With indoor and outdoor seating, state-of-the-art video elements, Minnesota-based artist murals and major Twins award history on display, Truly On Deck is a great setting before, during or after the game.

"LIVING WALL" BATTER'S EYE (2018-19 OFFSEASON)

- Replacing the previous black backdrop, the Target Field living wall system is the first of its kind for a Major League Baseball batter's eye and, at 2,280 square feet, is among the largest in the continental United States. The living wall incorporates approximately 5,700 sea green juniper plants, individually installed and secured in a tiered, multipletray system. Together, the junipers create a consistent, stationary background without variations in color or texture.





GATE 34 AREA

Beginning in 2018, accelerating in 2019 and continuing through 2020 and into 2021, the Twins added more than 9,300 square feet to the Gate 34 area, enhancing ingress and egress, while transforming Target Field's "front door" into a dynamic, vibrant space for fans to gather, eat and drink, play lawn games, relax and enjoy the shared experience of Twins Baseball.





EXPANDED CONCOURSE AND DRAFTS AT 34 - In 2018, the Twins expanded the main concourse at the intersection of Gates 29 and 34 by as much as 40 feet, creating enhanced ingress and egress for fans. This renovation also cut down on congestion and provided fans with new, premium drink rail standing-room locations. Also included in the concourse renovation was a tap wall known as DRAFTS at 34, which features more than 20 unique beers from across Twins Territory.





GATE 34 PUB, SCHNEIDERMAN'S LAWN AND CREATOR'S CORNER PRESENTED BY U.S. BANK - Beginning in 2021, the main entrance to Target Field became home to a pair of new gathering spots before or during the game. The Gate 34 Pub features food and beverage options, while the 5,600-square-foot Schneiderman's Lawn is an inviting place for kids, families and all fans to kick back and relax on weather-resistant furniture (such as Adirondack chairs, wooden tables and benches, high-top bar tables and swivel chairs); or, to enjoy a game of catch and a spirited round of favorite lawn games such as cornhole. The Creator's Corner presented by U.S. Bank, featuring a trio of Twins Territory businesses owned by women or Black, Indigenous and People of Color, will debut with the 2023 Home Opener (please see page 487 for more information).

TARGET © FIELD Upgrades, Continued...

UNITEDHEALTHCARE SENSORY SUITE (2021-22 OFFSEASON)

The Twins are proud to invite neuroatypical guests of all ages and abilities to visit Target Field's state-of-the-art UnitedHealthcare Sensory Suite. Located on the UnitedHealthcare Suite Level, the former "Suite 1" was completely renovated before the 2022 season and, in partnership with leading health care experts, reimagined and equipped to provide a welcoming, compatible environment in which neuroatypical guests may find temporary respite, if needed, during games. The spacious Sensory Suite features unique, separated spaces specifically designed to meet different needs, including those of children and adults, while on-site staffers have been individually trained to deliver appropriate and diverse assistance. The UnitedHealthcare Sensory Suite's unique location is meant to ensure accessibility, while also helping to ease guests' transition back to their ticketed seats by offering a controlled, outdoor area overlooking the game. This outdoor option makes Target Field's sensory area among a select few professional sports venues nationally to have a view of the playing surface.







THE MARKET (2021-22 OFFSEASON) - Located inside Gate 6 down the left field line, "The Market" is an openair, walk-through environment delivering both fresh hot food and pre-packaged grab-and-go items not available elsewhere in the ballpark, and — in a first for local sports venues — a walk-in cooler featuring an extensive variety of canned craft beers. Guests can enjoy this customizable, interactive shopping experience at their own pace, before quickly and efficiently purchasing their items through self-checkout stations.

GATE 29 MOSAIC (2021-22 OFFSEASON) - The Twins brought public art celebrating the diversity of our city, state and region — not just on game day, but 365 days a year — to the ballpark's "front porch" outside Gate 29. Designed by the renowned Minneapolis duo of mosaic artist Daniela Bianchini and muralist Kalaka, and showcasing the themes of "All Are Welcome at Target Field" and "Celebrating Our Community's Rich Diversity," this majestic glass mosaic is as varied and uniquely special as the people it represents. Comprised of thousands of individual glass pieces, the 66-foot-long mural brings many of Minnesota's cultures and communities together in a colorful expression of unity.







THE PLAYING SURFACE (2021-22 OFFSEASON) - After 12 years, 928 Major League Baseball games (including the 2014 All-Star Game), 11 years of the Minnesota State High School League championships, 40 college baseball games (including the 2013 and 2015 Big Ten Conference tournaments), 17 concerts, two college football games, one soccer friendly and the 2022 Discover NHL Winter Classic®, the playing surface at Target Field was replaced for the first time prior to the 2022 Twins season. This extensive project, which began February 24, 2022, and was completed in late-March, involved crews entirely comprised of Minnesotans. The new playing surface again features the same four-way blend of Kentucky Bluegrass, with the foundational sand coming from Elk River, Minnesota. The old (original) turf was broken down into reusable material.

TARGET O FIELD Scoreboard 2.0

The Twins' most expansive renovation of their home ballpark since it opened in 2010, the Scoreboard 2.0 project — which began in the 2021-22 offseason and was completed during the 2022-23 offseason — further enhances the Target Field fan experience by delivering best-in-class LED technology for the venue's main and auxiliary videoboards and other digital displays, along with a pair of creative, interactive and signature elements: An updated "Minnie & Paul" celebration sign rising above the ballpark in center field, and the club's "TC" mark encased in a revolving, illuminated baseball medallion sitting atop the right field tower ("Twins Tower").

VIDEOBOARDS AND DIGITAL DISPLAYS

Beginning with the 2023 Home Opener, Target Field will feature 22 new LED displays totaling more than 13.1 million LEDs and more than 23,000 square feet — a 63% increase from 2022, a 113% jump from 2010 and among the most extensive in MLB.

Main Videoboard: 57' high x 178' wide (10,146 sq. feet)

Resolution: 1,128 lines x 3,552 columns (HDR capable) 76% larger than previous display (6th largest in MLB) Among select few in MLB to be HDR capable

Auxiliary Board: 28' high by 77' wide (2,156 sq. feet)

Resolution: 828 lines x 2,304 columns 54% larger than previous display

Other Displays: Twins Tower (74' high x 33'6" wide; 2,479 sq. feet); 21% bigger

Seating bowl ribbons (11 displays at 1,485 linear feet); 21% more Bullpen (8'6" high x 96' wide; 816 sq. feet); 54% bigger

Outfield fence (12' high x 109' wide; 1,308 sq. feet) Gate 34 entrance (43' high x 17' wide; 726 sq. feet); NEW



A hallmark of Target Field since the ballpark opened in 2010, the new Minnie & Paul celebration sign imbues nostalgia with technological enhancements.

Taking elements from the Twins' primary logos from the 1961-86 seasons, Design:

the historical characters of Ray Barton's original sketch are again depicted shaking hands across the Mississippi River, while "Win! Twins!" completes the scene, which is framed within the Minnesota state outline.

Dimensions: 46' high x 39' wide (same as previous).

17,280 pounds (11,700 pounds of which is the steel frame).

Handshake: Rather than the shifting light display of the prior iteration, Minnie & Paul's

handshake is now mechanical with moving arms.

LED Lighting: 1,203 linear feet of controllable, RGBW LED display, with 155 total LEDs.

"Win! Twins!" is controlled independently: color scheme is customizable.

REVOLVING BASEBALL MEDALLION AND "TC" LOGO

Sitting atop the "Twins Tower" in right field, the combined effect of the new. luminous baseball medallion and the encased, illuminated "TC" logo creates a brilliant "Beacon to the City" and a focal point for Target Field, downtown Minneapolis and all Twins fans.

Design: The baseball medallion is technically a three-frequency geodesic sphere

made up of icosahedron triangles — the higher the frequency, the more triangles there are. The more triangles it has, the stronger and more spherical it becomes; the baseball rotates around an internal "TC" logo.

Dimensions: The baseball medallion is approximately 12' in diameter.

The internal "TC" stands 9' tall.

Total weight is 2,500 pounds (including its steel support).

LED Lighting: The baseball medallion has 60 programmable RGBW LED nodes, spaced

equally at hub connections (there are 70 pairs of illuminated stitches).

The "TC" is internally illuminated on both sides.

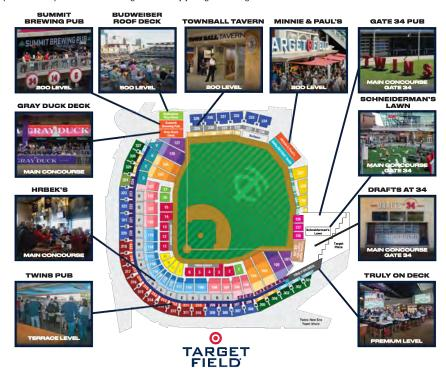




The \$29.5 million project, which also replaced all previous videoboard control room equipment, was funded equally by the Twins and the Minnesota Ballpark Authority's Ballpark Capital Reserve Fund. Video displays were provided by Daktronics (including assembly at the company's Redwood Falls, Minnesota factory), while the Minnie & Paul Celebration Sign and Revolving Baseball Medallion with "TC" logo were designed and built by Dimensional Innovations. The project was executed as a design-build partnership between Mortenson and HGA.

TARGET © FIELD Social Spaces

Since its opening, Target Field has evolved with — and for — Twins fans. Centered on, and enhanced by, the action on the field, an afternoon or evening at the ballpark is ultimately about more than nine innings or your ticketed seat. Twins Baseball is a communal experience, meant to be shared with friends, family and other fans in inclusive and engaging areas. From behind home plate to centerfield, from foul pole to foul pole, across all levels of Target Field and open to any fan with a ticket, the Twins are proud to provide social places for our fans to gather and enjoy the game — together.



DID YOU Know?

...that after a complete high-tech overhaul (completed prior to the 2021 season), Target Field deploys Wi-Fi 6. At nearly three times faster than the previous iteration, and with 670 hot spots throughout the ballpark, Target Field's Wi-Fi energizes a whole new level of digital engagement while enjoying the game.

CREATOR'S CORNER PRESENTED BY U.S. BANK

Using their shared platforms to spotlight and elevate Twins Territory businesses owned by women or Black, Indigenous and People of Color, the Minnesota Twins and U.S. Bank have launched a multi-year partnership to bring the "Creator's Corner presented by U.S. Bank" to Target Field. Beginning with the 2023 Home Opener, this unique retail space inside Gate 34 – the ballpark's "front porch" – will be home to three businesses for the entire season, with a new trio featured each subsequent year; the Twins will collaborate with the companies to feature, promote and sell their products, while making a financial investment in each.

The inaugural, 2023 Creator's Corner presented by U.S. Bank will feature:

Must Be Ruff (Brooklyn Park)
Native Roots Trading Post (St. Paul)
SJC Body Love (St. Paul)



TARGET O FIELD **Seating Diagram**





Corona Right Field Patio





MINNESOTA TWINS AND THE * ALL-STAR GAME *

The Minnesota Twins hosted Major League Baseball's All-Star Game in 2014, marking the third time as the host city to one of Major League Baseball's jewel events.

All-Star game events began at the Minneapolis Convention Center on July 11, where the T-Mobile FanFest took place for five days. On July 13, events included the MLB All-Star Charity 5-K & Fun Run, Taco Bell All-Star & Celebrity Softball Game and the SiriusXM Futures Game, where Jose Berríos, Alex Meyer and Kennys Vargas represented the Twins organization. July 14 featured the State Farm Home Run Derby, won by Oakland's Yoenis Céspedes. Brian Dozier represented the Twins, hitting two home runs while former Twin Justin Morneau participated in his third career Home Run Derby. Major League Baseball's 85th All-Star Game took place on July 15, which signified Yankee shortstop Derek Jeter's 14th and final All-Star Game. Jeter went 2-for-2, recording the game's first hit and run in the first inning. The Angels' Mike Trout earned the MVP Award, going 2-for-3 with two RBI and a run scored. The Twins were represented by catcher Kurt Suzuki and closer Glen Perkins, who combined to pitch and catch the ninth inning, giving Perkins the save in the American League's 5-3 victory. The game was played in front of 41,048, while attendance for the three days of events at Target Field was 121,169.

TWINS HOME RUN DERBY PARTICIPANTS PLAYER YFAR Tom Brunansky 1985 Gary Gaetti 1989 Torii Hunter 2002 Justin Morneau 2007 Justin Morneau 2008 Ine Mauer 2009 Brian Dozier 2014 Miguel Sanó 2017 **Bold** Denotes Home Run Derby Champion

Metropolitan Stadium hosted the 1965 All-Star Game on July 13, a 6-5 National League victory that featured 18 Hall of Famers, including Harmon Killebrew, Hank Aaron, Roberto Clemente, Bob Gibson, Sandy Koufax, Mickey Mantle, Juan Marichal, Willie Mays, Frank Robinson

TWINS FUTURES GAME SELECTIONS

Willie Mays, Frank Robinson and Joe Torre. The Twins were represented by six players, marking the most in club history. The two starters for the Twins included Harmon Killebrew, who played first base and batted third and Earl Battey, who played for 2 with the result of the played for 2 with the two run beauty.

catcher and batted eighth. Killebrew went 1-for-3 with a two-run homer in the fifth inning off Cincinnati's Jim Maloney. Twins in a reserve role included Tony Oliva, who went 1-for-2 with the game's only double; Zoilo Versalles; Jimmie Hall; and Jim "Mudcat" Grant, who allowed two runs in 2.0 innings of relief. The game was ultimately decided by a Ron Santo infield single, scoring Willie Mays in the seventh inning. Juan Marichal started for the NL, pitching 3.0 scoreless innings and earned the game's MVP Award. Sandy Koufax was the winning pitcher, Sam McDowell was the loser, and Bob Gibson was credited with the save as the game lasted two hours and 45 minutes and was played in front of 46,706.

On July 16, 1985, the Hubert H. Humphrey Metrodome staged the 56th All-Star Game, a 6-1 NL victory that included Hall of Famers Bert Blyleven, George Brett, Wade Boggs, Carlton Fisk, Tony Gwynn, Rickey Henderson, Paul Molitor, Jim Rice, Cal Ripken Jr., Nolan Ryan, Ryne Sandberg, Ozzie Smith and Dave Winfield. The Twins' lone representative was Tom Brunansky, who grounded out to short in his only at-bat in a reserve role and played one inning in right field. The NL jumped out in front early with a Steve Garvey RBI single in the second inning and held the lead throughout. LaMarr Hoyt started for the NL, allowing one unearned run in 3.0 innings pitched, earning the win and the game's MVP Award. Detroit's Jack Morris was the AL starter and suffered the loss. The game lasted two hours and 54 minutes and was played in front of 54,960.

The Dome also played host to the first ever All-Star Home Run Derby, including the Twins' own Tom Brunansky, who hit four home runs, good for second most among the 10 participants. Other participants were Jack Clark, Carlton Fisk, Steve Garvey, Eddie Murray, Dale Murphy, Home Run Derby Champion Dave Parker, Jim Rice, Cal Ripken Jr. and Ryne Sandberg.



★ 36TH ALL-STAR GAME ★

TUESDAY, JULY 13, 1965 AT METROPOLITAN STADIUM NATIONAL LEAGUE 6, AMERICAN LEAGUE 5

| National | | 3 | 2 | 0 . | .0 | 0 | 0 | 1 . | 0 | 0 | _ | 6 | 11 | 0 |
|-------------------------|---------|----|---------|-----|--------|----------|------------|--------|---|---|----|---|----|-----|
| American | | 0 | 0 | 0 . | .1 | 4 | 0 | 0 . | 0 | 0 | _ | 5 | 8 | 0 |
| | | | | | | | | | | | | | | |
| | AB R | H | | RBI | | MERIC/ | | | | | AB | R | Н | RBI |
| Willie Mays, cf | | | | | | | | | | | 3 | | | |
| Hank Aaron, rf | | | | | | | | | | | 0 | | | |
| Willie Stargell, If | | | | | | | | | | | 2 | | | |
| Roberto Clemente, ph-If | | | | | В | rooks R | obinson, | B, 3b | | | 4 | 1 | 1 | 0 |
| Dick Allen, 3b | . 30 . | 1 | l | 0 | Λ | Nax Alvi | is, 3b | | | | 1 | 0 | 0 | 0 |
| Ron Santo, 3b | . 20 . | 1 | l | 1 | | | | | | | 3 | | | |
| Joe Torre, c | . 41 . | 1 | l | 2 | | | | | | | 4 | | | |
| Ernie Banks, 1b | . 40 . | 2 | <u></u> | 0 | Е | ddie Fi | sher, p | | | | 0 | 0 | 0 | 0 |
| Pete Rose, 2b | . 20 . | (|) | 0 | J | oe Pepi | tone, ph | | | | 1 | 0 | 0 | 0 |
| Maury Wills, ss | . 40 . | 1 | l | 0 | W | illie Ho | rton, lf | | | | 3 | 0 | 0 | 0 |
| Leo Cardenas, ss | . 00 . | |) | 0 | Fe | elix Mar | ntilla, 3b |) | | | 2 | 0 | 0 | 0 |
| Juan Marichal, p | . 1 1 . | 1 | l | 0 | Е | obby R | ichardso | n, 2b | | | 2 | 0 | 0 | 0 |
| Cookie Rojas, ph | . 10 . | (|) | 0 | Vi | ic Dava | lillo, cf. | | | | 2 | 0 | 1 | 0 |
| Jim Maloney, p | . 00 . | |) | 0 | Z | oilo Ve | rsalles, s | SS | | | 1 | 0 | 0 | 0 |
| Don Drysdale, p | . 00 . | |) | 0 | E | arl Batt | еу, с | | | | 2 | 0 | 0 | 0 |
| Frank Robinson, ph | . 10 . | (|) | 0 | Е | ill Free | han, c | | | | 1 | 0 | 1 | 0 |
| Sandy Koufax, p | . 00 . | |) | 0 | M | ilt Pap | pas, p | | | | 0 | 0 | 0 | 0 |
| Turk Farrell, p | . 00 . | (|) | 0 | J | im 'Mu | dcat' Gra | ant, p | | | 0 | 0 | 0 | 0 |
| Billy Williams, ph | . 10 . | |) | 0 | Α | l Kalin | e, ph | | | | 1 | 0 | 0 | 0 |
| Bob Gibson, p | . 00 . | (|) | 0 | P | ete Ric | hert, p | | | | 0 | 0 | 0 | 0 |
| | | | | | | | | | | | 2 | | | |
| Totals | 366. | 11 | l | 6 | To | tals | | | | | 34 | 5 | 8 | 5 |

LOB — National 7, American 8. 2B — Oliva. HR — Mays, Torre, Stargell, McAuliffe and Killebrew. SB — Rose.

DP — National 1 (Wills, Rose and Banks), American 2 (B. Robinson, Mantilla and Killebrew), (McDowell, Richardson and Killebrew).

DITCHING

| | | | | | | PIII | , minu | | | | | | |
|------------------|-----|---|---|----|----|------|--------------------|-----|----|---|----|----|----|
| NATIONAL | IP | Н | R | ER | BB | SO | AMERICAN | IP | Н | R | ER | BB | SO |
| Juan Marichal | 3.0 | 1 | 0 | 0 | 0 | 0 | Milt Pappas | 1.0 | 4 | 3 | 3 | 1 | 0 |
| Jim Maloney | 1.2 | 5 | 5 | 5 | 2 | 1 | Jim 'Mudcat' Grant | 2.0 | 2 | 2 | 2 | 1 | 3 |
| Don Drysdale | 0.1 | 0 | 0 | 0 | 0 | 0 | Pete Richert | 2.0 | 1 | 0 | 0 | 0 | 2 |
| Sandy Koufax (W) | 1.0 | 0 | 0 | 0 | 2 | 1 | Sam McDowell (L) | 2.0 | 3 | 1 | 1 | 1 | 2 |
| Turk Farrell | 1.0 | 0 | 0 | 0 | 1 | 0 | Eddie Fisher | 2.0 | 1 | 0 | 0 | 0 | 0 |
| Bob Gibson (S) | 2.0 | 2 | 0 | 0 | 1 | 3 | | | | | | | |
| Totals | 9.0 | 8 | 5 | 5 | 6 | 5 | Totals | 9.0 | 11 | 6 | 6 | 3 | 7 |

WP - Maloney. Umpires - Stevens, Weyer, DiMuro, Williams, Valentine and Kibler.

T — 2:45. A — 46,706



★ 56TH ALL-STAR GAME ★

TUESDAY, JULY 16, 1985 AT H.H.H. METRODOME NATIONAL LEAGUE 6, AMERICAN LEAGUE 1

| National | 11 | 0 2 0 0 2 | _ | 6 | 9 | 1 |
|------------------------|------------|----------------------|----|---|---|-----|
| American | 100 | 0 0 0 0 0 | | 1 | 5 | 0 |
| NATIONAL | AB R H RBI | AMERICAN | AB | R | Н | RBI |
| Tony Gwynn, If | 1 0 0 0 | Rickey Henderson, cf | 3 | 1 | 1 | 0 |
| Jose Cruz, If | 1 0 0 0 | Paul Molitor, 3b-cf | 1 | 0 | 0 | 0 |
| | 0 0 0 | Lou Whitaker, 2b | 2 | 0 | 0 | 0 |
| Tom Herr, 2b | 1 0 | Damaso Garcia, 2b | 2 | 0 | 1 | 0 |
| Nolan Ryan, p | 1 0 0 0 | George Brett, 3b | 1 | 0 | 0 | 1 |
| Tony Pena, c | 1 0 0 0 | Phil Bradley, cf | 1 | 0 | 0 | 0 |
| Steve Garvey, 1b | | Dan Petry, p | 0 | 0 | 0 | 0 |
| Jack Clark, 1b | 1 0 0 0 | Willie Hernandez, p | 0 | 0 | 0 | 0 |
| Dale Murphy, cf | 1 0 | Eddie Murray, 1b | 3 | 0 | 0 | 0 |
| | | Tom Brunansky, rf | 1 | 0 | 0 | 0 |
| Darryl Strawberry, rf | 1 1 0 | Cal Ripken, ss | 3 | 0 | 1 | 0 |
| Dave Parker, rf | 2 0 0 0 | Alan Trammell, ss | 1 | 0 | 0 | 0 |
| Graig Nettles, 3b | 2 0 0 0 | Dave Winfield, rf | 3 | 0 | 1 | 0 |
| | 2 1 1 0 | Donnie Moore, p | 0 | 0 | 0 | 0 |
| Terry Kennedy, c | 2 1 1 | Wade Boggs, 3b | 0 | 0 | 0 | 0 |
| Ozzie Virgil, c | | Jim Rice, If | 3 | 0 | 0 | 0 |
| Fernando Valenzuela, p | 0 0 0 0 | Carlton Fisk, c | 2 | 0 | 0 | 0 |
| Pete Rose, ph | 1 0 0 0 | Ernie Whitt, c | 0 | 0 | 0 | 0 |
| Jeff Reardon, p | 0 0 0 0 | Gary Ward, ph | 1 | 0 | 0 | 0 |
| Glenn Wilson, ph | 1 0 0 0 | Rich Gedman, c | 1 | 0 | 0 | 0 |
| Rich Gossage, p | 0 0 0 0 | Jack Morris, p | 0 | 0 | 0 | 0 |
| Ozzie Smith, ss | 4 0 0 0 | Jimmy Key, p | 0 | 0 | 0 | 0 |
| LaMarr Hoyt, p | 1 0 0 0 | Harold Baines, ph | 1 | 0 | 1 | 0 |
| Garry Templeton, ph | 1 1 0 | Bert Blyleven, p | 0 | 0 | 0 | 0 |
| Ryne Sandberg, 2b | 1 0 0 | Cecil Cooper, ph | 0 | 0 | 0 | 0 |
| | | Dave Stieb, p | | | | |
| | | Don Mattingly, 1b | 1 | 0 | 0 | 0 |
| Totals | 35 6 9 6 | Totals | 30 | 1 | 5 | 1 |

GW RBI — Garvey. E — Kennedy. LOB — National 10, American 7. 2B — Herr, Murphy, Wallach and McGee. SB — Henderson, Strawberry, Winfield, Cruz and Garcia. SF — Brett. DP — National 1 (Pena-Sandberg-Reardon-Wallach).

PITCHING

| | PITCHING | | | | | | | | | | | | |
|---------------------|----------|---|---|----|----|----|------------------|-----|---|---|----|----|----|
| NATIONAL | IP | Н | R | ER | BB | SO | AMERICAN | IP | Н | R | ER | BB | SO |
| LaMarr Hoyt (W) | 3.0 | 2 | 1 | 0 | 0 | 0 | Jack Morris (L) | 2.2 | 5 | 2 | 2 | 1 | 1 |
| Nolan Ryan | 3.0 | 2 | 0 | 0 | 2 | 2 | Jimmy Key | 0.1 | 0 | 0 | 0 | 0 | 0 |
| Fernando Valenzuela | 1.0 | 0 | 0 | 0 | 1 | 1 | Bert Blyleven | 2.0 | 3 | 2 | 2 | 1 | 1 |
| Jeff Reardon | 1.0 | 1 | 0 | 0 | 0 | 1 | Dave Stieb | 1.0 | 0 | 0 | 0 | 1 | 2 |
| Rich Gossage | 1.0 | 0 | 0 | 0 | 1 | 2 | Donnie Moore | 2.0 | 0 | 0 | 0 | 0 | 1 |
| | | | | | | | Dan Petry | 0.1 | 0 | 2 | 2 | 3 | 1 |
| | | | | | | | Willie Hernandez | | | | | | |
| Totals | 9.0 | 5 | 1 | 0 | 4 | 5 | Totals | 9.0 | 9 | 6 | 6 | 7 | 8 |

WP — Valenzuela. HBP — Strawberry (by Blyleven). Umpires — McCoy, Kibler, Bremigan, Williams, Coble and Marsh. T — 2.54. A — 54.960.



★ 85TH ALL-STAR GAME ★

TUESDAY, JULY 15, 2014 AT TARGET FIELD AMERICAN LEAGUE 5, NATIONAL LEAGUE 3

| National | | 0 | | 20 . | | _ | 3 | 8 | 1 |
|-----------------------|----|---|---|------|----------------------|----|---|---|-----|
| American | | 3 | | 00 . | 0 2 0 0 X | _ | 5 | 7 | 0 |
| NATIONAL | AB | R | н | RBI | AMERICAN | AB | R | н | RBI |
| Andrew McCutchen, cf | 3 | 0 | 1 | 0 | Derek Jeter. ss | 2 | 1 | 2 | 0 |
| Charlie Blackmon, cf | | | | | Alexei Ramírez, ss | 2 | 1 | 1 | 0 |
| Yasiel Puig, rf | | | | | Erick Aybar, ss | | | | |
| Hunter Pence, rf | | | | | Mike Trout, If | | | | |
| Troy Tulowitzki, ss | 3 | 0 | 1 | 0 | Brandon Moss, rf | 1 | 0 | 0 | 0 |
| Starlin Castro, c | | | | | Robinson Canó, 2b | 2 | 0 | 0 | 0 |
| Paul Goldschmidt, 1b | 3 | 0 | 0 | 0 | José Altuve, 2b | 0 | 0 | 0 | 1 |
| Freddie Freeman, 1b | 1 | 0 | 1 | 0 | lan Kinsler, ph-2b | 1 | 0 | 0 | 0 |
| Giancarlo Stanton, dh | 3 | 0 | 0 | 0 | Miguel Cabrera, 1b | 3 | 1 | 1 | 2 |
| Anthony Rizzo, ph-dh | 1 | 0 | 0 | 0 | José Abreu, 1b | 1 | 0 | 0 | 0 |
| Aramis Ramírez, 3b | 3 | 1 | 2 | 0 | José Bautista, rf | 2 | 0 | 0 | 0 |
| Todd Frazier, 3b | 0 | 0 | 0 | 0 | Yoenis Céspedes, If | 2 | 0 | 0 | 0 |
| Chase Utley, 2b | 1 | 1 | 1 | 1 | Nelson Cruz, dh | 2 | 0 | 0 | 0 |
| Dee Gordon, pr-2b | 1 | 1 | 0 | 0 | Kyle Seager, ph-dh | 2 | 0 | 0 | 0 |
| Daniel Murphy, 2b | 1 | 0 | 0 | 0 | Adam Jones, cf | 2 | 0 | 0 | 0 |
| Jonathan Lucroy, c | 2 | 0 | 2 | 2 | Adrián Beltré, 3b | 0 | 0 | 0 | 0 |
| Devin Mesoraco, c | 1 | 0 | 0 | 0 | Josh Donaldson, 3b | 2 | 0 | 0 | 0 |
| Miguel Montero, c | 1 | 0 | 0 | 0 | Michael Brantley, cf | 1 | 0 | 0 | 0 |
| Carlos Gómez, If | | | | | Salvador Pérez, c | 1 | 0 | 0 | 0 |
| Josh Harrison, If | 2 | 0 | 0 | 0 | Derek Norris, c | 2 | 1 | 1 | 0 |
| | | | | | Kurt Suzuki, c | 0 | 0 | 0 | 0 |
| Totals | 35 | 3 | 8 | 3 | Totals | 31 | 5 | 7 | 5 |

E — Freeman. LOB — National 7, American 4. 2B — Utley, Lucroy (2), Tulowitzki, Ar. Ramírez, Jeter, Trout. 3B — Trout. HR — Cabrera. SF — Altuve. SB — McCutchen, Al. Ramírez.

PITCHING

| NATIONAL | IP | Н | R | ER | BB | SO | AMERICAN | IP | Н | R | ER | BB | SO |
|---------------------|-----|---|---|----|----|----|------------------|-----|---|---|----|----|----|
| Adam Wainwright | 1.0 | 3 | 3 | 3 | 0 | 2 | Félix Hernández | 1.0 | 1 | 0 | 0 | 0 | 2 |
| Clayton Kershaw | 1.0 | 0 | 0 | 0 | 0 | 1 | Jon Lester | 1.0 | 3 | 2 | 2 | 0 | 0 |
| Alfredo Simón | 1.0 | 1 | 0 | 0 | 0 | 1 | Yu Darvish | 1.0 | 0 | 0 | 0 | 0 | 1 |
| Zack Greinke | 1.0 | 0 | 0 | 0 | 0 | 2 | Chris Sale | 1.0 | 1 | 1 | 1 | 0 | 1 |
| Pat Neshek (L) | 0.1 | 3 | 2 | 2 | 0 | 0 | Max Scherzer (W) | 1.0 | 1 | 0 | 0 | 0 | 2 |
| Tyler Clippard | 0.2 | 0 | 0 | 0 | 0 | 0 | Scott Kazmir | 0.2 | 1 | 0 | 0 | 0 | 1 |
| Francisco Rodríguez | 1.0 | 0 | 0 | 0 | 1 | 0 | Koji Uehara | 0.1 | 0 | 0 | 0 | 0 | 1 |
| Craig Kimbrel | 1.0 | 0 | 0 | 0 | 0 | 3 | Greg Holland | 1.0 | 0 | 0 | 0 | 0 | 1 |
| Tony Watson | 0.1 | 0 | 0 | 0 | 0 | 0 | Sean Doolittle | 0.2 | 1 | 0 | 0 | 0 | 2 |
| Aroldis Chapman | 0.2 | 0 | 0 | 0 | 0 | 0 | Fernando Rodney | 0.1 | 0 | 0 | 0 | 1 | 1 |
| | | | | | | | Glen Perkins (S) | 1.0 | 0 | 0 | 0 | 0 | 1 |
| Totals | 8.0 | 7 | 5 | 5 | 1 | 9 | Totals | 9.0 | 8 | 3 | 3 | 1 | 13 |

WP — Simón, Hernández. HBP — Utley. Umpires — Cederstrom, Nelson, Davidson, Barry. T — $3{:}13{:}$ A — $41{,}048$

★ TWINS ALL-TIME ALL-STAR SELECTIONS ★

| 1961 Harmon Killebrew, 1B (x2) | Larry Hisle, OF | 2008 Joe Nathan, RP |
|--|---|--|
| Camilo Pascual, SP | Butch Wynegar, C | Joe Mauer, C |
| 1962 Earl Battey, C (x2) | 1978 Rod Carew, 1B | Justin Morneau, 1B |
| Jim Kaat, SP | 1979 Roy Smalley, SS | 2009 Joe Nathan, RP |
| Camilo Pascual, SP (x2) | 1980 Ken Landreaux, OF | Joe Mauer, C |
| Rich Rollins, 3B (x2) | 1981 Doug Corbett, RP | Justin Morneau, 1B |
| 1963 Bob Allison, OF | 1982 Kent Hrbek, 1B | 2010 Joe Mauer, C |
| Earl Battey, C | 1983 Gary Ward, OF | Justin Morneau, 1B+ |
| Harmon Killebrew, OF | 1984 Dave Engle, C | 2011 Michael Cuddyer, OF |
| Zoilo Versalles, SS | 1985 Tom Brunansky, OF | 2012 Joe Mauer, C |
| 1964 Bob Allison, 1B | 1986 Kirby Puckett, OF | 2013 Joe Mauer, C |
| Jimmie Hall, OF | 1987 Kirby Puckett, OF | Glen Perkins, RP |
| Harmon Killebrew, OF | 1988 Gary Gaetti, 3B | 2014 Glen Perkins, RP |
| Tony Oliva, OF | Tim Laudner, C | Kurt Suzuki, C |
| Camilo Pascual, SP | Kirby Puckett, OF | 2015 Glen Perkins, RP |
| 1965 Earl Battey, C | Jeff Reardon, RP | Brian Dozier, 2B |
| Jim Grant, SP | Frank Viola, SP | 2016 Eduardo Nuñez, INF |
| Jimmie Hall, OF | 1989 Gary Gaetti, 3B | 2017 Brandon Kintzler, RP |
| Harmon Killebrew, 1B | Kirby Puckett, OF | Miguel Sanó, 3B |
| Tony Oliva, OF | 1990 Kirby Puckett, OF | Ervin Santana, SP |
| Zoilo Versalles, SS | 1991 Rick Aguilera, RP | 2018 José Berríos, SP |
| 1966 Earl Battey, C | Scott Erickson, SP+ | 2019 José Berríos, SP |
| Jim Kaat, SP | Jack Morris, SP | Jake Odorizzi, SP+ |
| Harmon Killebrew, 3B | Kirby Puckett, OF | Jorge Polanco, SS |
| Tony Oliva, OF 1967 Rod Carew, 2B | 1992 Rick Aguilera, RP | 2021 Nelson Cruz, DH |
| Dean Chance, SP | Chuck Knoblauch, 2B Kirby Puckett, 0F | Taylor Rogers, RP# |
| Harmon Killebrew. 1B | 1993 Rick Aguilera. RP | 2022 Luis Arraez, IF Byron Buxton, OF |
| Tony Oliva, OF | Kirby Puckett, OF | , , . |
| 1968 Rod Carew, 2B | 1994 Chuck Knoblauch, 2B | Bold denotes voted as starter + Did not play due to injury |
| Harmon Killebrew, 1B | Kirby Puckett, OF | |
| Tony Oliva. OF | 1995 Kirby Puckett, OF | MANAGERS/COACHES |
| 1969 Rod Carew, 2B | 1996 Chuck Knoblauch, 2B | 1965 Sam Mele, CH |
| Harmon Killebrew, 3B | 1997 Chuck Knoblauch, 2B | 1966 Sam Mele, MGR |
| Tony Oliva, OF | 1998 Brad Radke, SP | 1976 Gene Mauch, CH |
| John Roseboro. C | 1999 Ron Coomer. 3B | 1983 Billy Gardner, CH |
| 1970 Rod Carew. 2B | 2000 Matt Lawton, OF | 1988 Tom Kelly, MGR |
| Harmon Killebrew, 3B | 2001 Cristian Guzmán, SS | 1991 Tom Kelly, CH |
| Tony Oliva, OF | Joe Mays, SP | 1992 Tom Kelly, MGR |
| Jim Perry, SP | Eric Milton, SP | 2003 Ron Gardenhire, CH |
| 1971 Leo Cardenas. SS | 2002 Eddie Guardado, RP | 2007 Ron Gardenhire, CH |
| Rod Carew, 2B | Torii Hunter, OF | 2014 Ron Gardenhire, CH |
| Harmon Killebrew, 1B | A.J. Pierzynski, C | FINAL VOTE NOMINATIONS |
| Tony Oliva, OF | 2003 Eddie Guardado, RP | 2004 Lew Ford, OF |
| Jim Perry, SP | 2004 Joe Nathan, RP | 2005 Torii Hunter, OF |
| 1972 Rod Carew, 2B | 2005 Joe Nathan, RP | 2006 Francisco Liriano, SP# |
| 1973 Bert Blyleven, SP | Johan Santana, SP | 2007 Pat Neshek, RP |
| Rod Carew, 2B | 2006 Francisco Liriano, SP | 2010 Delmon Young, OF |
| 1974 Rod Carew, 2B | Joe Mauer, C | 2015 Brian Dozier, 2B# |
| 1975 Rod Carew, 2B | Johan Santana, SP | 2018 Eddie Rosario, OF |
| 1976 Rod Carew, 1B | 2007 Torii Hunter, OF | # Replaced injured player but |
| Butch Wynegar, C | Justin Morneau, 1B | was not voted in |
| 1977 Rod Carew, 1B | Johan Santana, SP | |
| | | |

| TWI | NS CAREER ALL-STAR SELEC | TIONS |
|-----|--------------------------|--|
| 1. | Rod Carew | 12 |
| 2. | Harmon Killebrew | 11 |
| 3. | Kirby Puckett | 10 |
| 4. | Tony Oliva | 8 |
| 5. | Joe Mauer | 6 |
| | 1. 2. 3. 4. | TWINS CAREER ALL-STAR SELECT 1. Rod Carew 2. Harmon Killebrew 3. Kirby Puckett 4. Tony Oliva 5. Joe Mauer |

| TWI | TWINS CAREER ALL-STAR STARTING SELECTIONS | | | | | | | | | |
|-----|--|-------------|--|--|--|--|--|--|--|--|
| 2. | Rod Carew Kirby Puckett Joe Mauer Harmon Killebrew Earl Battey | 6 4 4 | | | | | | | | |



HEART OF TWINS TERRITORY MINNESOTA TWINS IN THE COMMUNITY

The players, coaches, alumni and employees of the Minnesota Twins support nonprofit organizations throughout Twins Territory, from the Upper Midwest to Southwest Florida and beyond.

PROACTIVE · FOCUSED · AUTHENTIC · COLLABORATIVE · CONTINUOUS · IMPACT-DRIVEN · CONNECTED

MINNESOTA TWINS GIVING CHARTER

A proud community partner for more than 60 years, the Minnesota Twins in November of 2020 announced a new giving charter outlining the organization's commitment to advance social equity by investing in the full potential of our children, specifically focused on eliminating racial and socioeconomic opportunity gaps prevalent in K-12 education and overall youth development.

The Twins' giving charter – developed in collaboration with nonprofit partners, fans, the Pohlad Family Foundation and other community leaders – is built upon a foundation of continued legacy programs and guides the organization's charitable efforts. It is summarized as:

"The Minnesota Twins will advance social equity by leveraging our resources to ensure every child has the same opportunity for success. We believe equity in access to educational and developmental opportunities is essential in eliminating socioeconomic disparities. Building upon our longstanding community foundations, we will work to remove the barriers to access traditionally faced by underserved children, especially Black, Indigenous and People of Color, along with other wrongfully-marginalized individuals or groups. We are committed to shaping a society for children in which racism or inequality has no place. Our work, along with our partners', will focus on creating meaningful and inclusive changes that empower every child to reach their full potential."



«Carlos Correa won the 2022 Carl R. Pohlad Award for Twins community service.

Al Newman won the 20223 Kirby Puckett Award for alumni community service.



MINNESOTA TWINS COMMUNITY SUPPORT

We believe that baseball brings communities together and makes them stronger. Through baseball, we support and engage; we collaborate and elevate; we connect and unify.

While we play 162 games, we celebrate and support all communities 365 days a year.

- Educational Programs » The Minnesota Twins are working with partners focused on eliminating racial and socioeconomic opportunity gaps in childhood education; specifically, literacy and STEM education for K-12 students. The organization's "Reading is Powerful" initiative, presented by the Star Tribune, provides literacy-themed programming to 30 elementary schools around the Twin Cities, while its "Learning Through Baseball" STEM-based educational tours at Target Field engage, enrich and empower more than 15,000 students each year. Additionally, partnerships with Project Success, Achieve Twin Cities, ACES, Black Men Teach, Best Prep, Every Meal and United Way's Action Day work to ensure that every student has the opportunity to succeed in school and in life.
- Youth Recreation/Healthy Living » Empowering the full potential of our youth also requires equitable access to opportunities outside the classroom that enhance overall development and well-being. The Minnesota Twins are proud to provide free, year-round baseball and softball clinics for children ages 3-14, both at Target Field and on fields throughout Twins Territory. The club also has longstanding relationships with the Courage Kenny Rehabilitation Institute and the "Rolling Twins" wheelchair softball team, the Boys and Girls Clubs of the Twin Cities, the Minneapolis and St. Paul Parks and Recreation Departments, and Hennepin County for the Step-to-It Challenge. The 2022 season continued our commitment to equity and inclusion with the Twins Girls Baseball Camp in partnership with the St. Paul Saints and Her Next Play (and powered by Nike), along with the first-ever Baseball for All Toni Stone Clinic, the inaugural Fun on the Field clinic in North Minneapolis, and a clinic held in conjunction with Special Olympics Minnesota.
- Twins Players » Wearing the Minnesota Twins uniform carries a special meaning and responsibility in Twins Territory. Current players support nonprofit organizations through participation in events like TwinsFest, along with hospital and school visits, and appearances at community events throughout the region. Additionally, some commit their time and energy to specific causes; for example, Byron Buxton gifts game tickets and meets with service members and their families as part of "Buxton's Battalion," while Carlos Correa hosts a Hero of the Month, in partnership with Children's Minnesota, for children who are actively receiving treatment for cancer. In 2022, the Twins hosted the first annual Week of Service, an organization-wide initiative that engaged players across all of our affiliate teams.
- Twins Alumni » The Minnesota Twins family is a lifelong bond. Twins alumni such as Bert Blyleven, Rod Carew, LaTroy Hawkins, Kent Hrbek, Torii Hunter, Joe Mauer, Justin Morneau, Al Newman, Tony Oliva, Glen Perkins and others raise funds for and support charities through their various events and appearances.
- In-Kind Giving » The Minnesota Twins annually donate autographs, game experiences and more to support nearly 3,000 nonprofit auctions and fundraisers throughout the region; in 2022 alone, the club donated \$3 million worth of tickets to Twins home games at Target Field for nonprofit partners and essential workers.
- Game Changers » Created to highlight small, minority-owned businesses making a big difference by giving back, the Twins Community Game Changers program, in partnership with Bally Sports North, celebrated its 2022 honorees: Design by Melo, Epimonia and PUSH Fitness.

I WILL CHANGE THE WORLD

"I Will Change the World" is not an event, a program, or even an action. It is a belief statement that embodies the Minnesota Twins' commitment to the community.

It is an ongoing reminder to ourselves and all people that we have the power to create positive change that will impact the world. From small acts of faithfulness to grand marks of progress, every person has something valuable to contribute to making the world a better place. With unity and respect at the forefront, together, we can change the world.

MINNESOTA TWINS IN THE COMMUNITY

MINNESOTA TWINS COMMUNITY FUND

The Minnesota Twins Community Fund was founded in 1991 to lead the ballclub's charitable efforts. In those three decades, the Community Fund has worked to use the games of baseball and softball to improve lives and strengthen communities, and ensure that every kild has access to the resources they need to play the games that we love.

The work of the Twins Community Fund is made possible by the generous support of the Minnesota Twins Baseball Club; cornerstone partners Target, U.S. Bank, Treasure Island Resort & Casino and Nike; Twins players and especially Twins fans.

YOUTH BASEBALL AND SOFTBALL PROGRAMS

- Twins Youth Clinics annually provide free baseball and softball instruction to more than 2,000 kids in communities across the region.
- Coaching Clinics, held in partnership with both Play Ball! Minnesota and the Minnesota State High School League, promote the importance of coaching youth in baseball and softball, and provide expert tips to improve coaching skills.
- Play Ball! Minnesota is a collaboration of youth baseball and softball organizers working together to promote and improve opportunities for children around the state to play our games (playballmn.org).
- Twins Reviving Baseball in Inner Cities (RBI) organizes summer youth baseball and softball programs in the cities of Minneapolis and St. Paul; in 2022 alone, more than 2,500 children played on Twins RBI teams (twincitiesrbi.com).

GRANT PROGRAMS

- Fields for Kids Grants provide support to renovate or construct youth baseball and softball fields throughout Twins Territory.
- Jr. Twins Equipment Grants provide equipment donations to youth baseball and softball organizations, along with educational resources they need to train coaches, run their leagues and get more kids in the game.
- Youth Coaching Grants provide dollars to youth organizations to hire high school- or college-age coaches or administrators.

- Hennepin County Youth Baseball/Softball Grants provide support to youth baseball and softball capital projects located in Hennepin County.
- Southwest Florida Community Grants provide grants to nonprofit organizations in Southwest Florida.

RECOGNITION PROGRAMS

- Carl R. Pohlad Award recognizes the outstanding community involvement and on-field performance of a current Twins player each season.
- Kirby Puckett Award recognizes a Twins alumnus (player or coach) who best exemplifies Kirby's legacy of community service and involvement.
- Play Ball! Minnesota Terry Ryan Award recognizes a member
 of the Minnesota baseball and/or softball community that
 is a leader in supporting the game of youth baseball and/or
 softball by contributing to the advocacy and promotion of the
 game and its participants.
- Play Ball! Minnesota Mr. Baseball and Ms. Softball Awards honor the top Minnesota high school athlete in both baseball and softball each season.

Visit twinscommunityfund.org to learn more or to make a donation.











The Minnesota Twins Community Fund is governed by a board of directors comprised of a majority of members from the Upper Midwest. Board members come from a wide variety of professional backgrounds, but all share a passion for the community and a deep commitment to the Community Fund's mission. 2023 board members are:

COMMUNITY MEMBERS

Laura Olson, Chair - Maple River Schools

Aaron Brown — PaR Systems Sarah Graves — Prodeo Academy

Jihan Jenkins - Pentair

Shannon Knoepke – Media Bridge Advertising

Dominic McQuerry - Office of MN Governor Tim Walz & Lt. Governor Peggy Flanagan

Robert Riepe - Peregrine Capital Management

Stacey Schmitt - GreenSlate Group

Daniel Yang - Office of the Mayor, City of Saint Paul

Javier Altamirano — Sportradar J. Forrest — Employee Strategies

Larry Hosch – Greater St. Cloud Development Corporation

Kathy Klang - Cummings, Keegan & Co.

Joe Martyn - MGK

Don Ness - Ordean Foundation

Terry Sadler - Warroad Public Schools

Aalok Sharma - Stinson LLP

INSTITUTIONAL MEMBERS

Sean Johnson – Minnesota Twins Andrew Feikema – U.S. Bank Darin Mastrojanni – Minnesota Twins

For more information about the Twins Community Fund or a program, please visit www.twinscommunityfund.org or call 800-33-TWINS.

MINNESOTA TWINS ACCELERATOR BY TECHSTARS



Overview

In April of 2021, the Minnesota Twins announced a partnership with Techstars, the worldwide network that helps entrepreneurs succeed, for a three-year, accelerator program based out of the Ford Center in downtown Minneapolis. "The Minnesota Twins Accelerator by Techstars" - the first of its kind in Minnesota sports and just the second such venture to be operated and funded by a Major League Baseball club – will attract, advance and invest in world-class startups focused on the future of sports, media and live entertainment technology.

Mission

The Minnesota Twins are striving to innovate on the field and off. Through three separate cohorts and a unique partnership with Techstars to develop a global pipeline of innovation, the Minnesota Twins Accelerator by Techstars aims to support and develop startups into stable, self-sufficient businesses producing technology-driving solutions in areas ranging from fan engagement and experiences to digital media and content, from athlete performance and preparation to venue and event innovation, and beyond.

Leadershin

Experienced industry leaders Sarah Bain (Managine Director), Jessica Stalbaum (Director of Platform) and Brett Bohl (Entrepreneur in Residence), guide the day-to-day operations of the Accelerator. Previously, this trio was involved in the creation of multiple, highly-successful Techstars accelerator programs in Minnesota with partners such as Cargill, Ecolab, Land O'Lakes and Target.

Mentorship

The three Minnesota Twins Accelerator by Techstars cohorts (each featuring 10 startups) will receive funding; hands-on mentorship from Techstars, the Twins and the Pohlad Companies, curated workshops and resources; as well as lifetime access to the Techstars global network, The more than three dozen mentors from the Twins front office includes members of the club's senior leadership teams and a representative cross-section of the club's business and baseball operations.

Classes of 2022 and 2023

The first two cohorts of the Minnesota Twins Accelerator by Techstars have attracted the best early-stage entrepreneurs advancing innovative solutions to meet fans' evolving needs for sports and entertainment consumption and engagement. The diverse and international group of 20 companies have represented 12 states, along with the District of Columbia, Canada, the United Kingdom and Nigeria, and featured 12 founders from historically marginalized groups.

As of February 15, 2023, the Twins had engaged in, or had plans for, proof-of-concept activations with at least eight startups, including the 2022 Target Field integrations of AWSM Sauce, EDGE Sound Research and LeagueOS.

Class of 2022 (Nov. 8, 2021-Feb. 15, 2022)

- AWSM Sauce (West Chester, PA)
- BeyondRanked (Indianapolis, IN)
- EDGE Sound Research (Los Angeles, CA)
- Happied (Washington, D.C.)
- Knoow (New York, NY)
- LeagueOS (Minneapolis, MN)
- Local Sports Network (Austin, TX) - Node (Toronto, Ontario, Canada)
- OneScreen.ai (Boston, MA)
- SoleSafe (St. Paul, MN)

Class of 2023 (Nov. 6, 2022 - Feb. 15, 2023)

- -Backr (Birmingham, AL)
- -Bijah (Cambridge, UK)
- -Brave Virtual Worlds (Austin, TX)
- -FanBants (Lagos, Nigeria)
- -Flustr
- -TicketRev
- -United Market
- -Vesta (Ralston, NE)
- -Virtual Tables
- -Whitebalance



TWINS RETIRED NUMBERS



HARMON KILLEBREW

3

One of the greatest home run hitters of all time, Harmon Killebrew will forever be remembered by Twins fans as the 'Killer' for his prolific clouts. A member of the Twins from their inaugural Minnesota season in 1961, Killebrew hit 573 career home runs, 475 of them in his 14 seasons with the Twins, and ranks 12th on the all-time home run list and third (behind Babe Ruth and Alex Rodriguez) in American League history. He hit more than 40 home runs on eight occasions, and 30 or more 10 times, while driving in 100 or more runs nine times.

Killebrew was the American League's Most Valuable Player in 1969 when he hit 49 home runs with an amazing 140 RBI and 145 walks, all team records that still stand. He was elected to the Baseball Hall of Fame in 1984, becoming the first Twin to receive the honor. He had his number 3 formally retired on May 4, 1975, and was selected to the Twins 25th Anniversary Team in 1986 and 40th Season All-Time Team in 2000. He was inducted into the Twins Hall of Fame on August 12, 2000

and named one of the "50 Greatest Twins" in 2010.

Killebrew passed away on May 17, 2011.



ROD CAREW

29

No Twins fan will ever forget the graceful power of Rod Carew's hitting stroke. Nor will any baseball enthusiast ever forget the summer of 1977, when Carew made his determined run at the untouchable .400 mark, because, just as Killebrew embodied the power of the game, Carew represented its finesse.

He was a career .328 hitter over his 19 major league seasons and was the winner of seven American League batting titles, all during his 12 years with Minnesota. Carew hit .300 or better 15 consecutive seasons and finished his career with 3,053 hits, which places him 28th among the all-time hit leaders and makes him one of only 33 players to collect 3,000 or more career hits.

Carew, who won the American League Most Valuable Player award in 1977, was elected to the Baseball Hall of Fame on the first ballot in 1991. He had his number 29 retired July 19, 1987, and was selected to the Twins 25th Anniversary Team in 1986 and the 40th Season Anniversary All-Time Team in 2000. He was inducted into the Twins Hall of Fame on August 12, 2000 and was named one

of the "50 Greatest Twins" in 2010.



TONY OLIVA

6

Pedro 'Tony' Oliva Jr., or 'Tony-O' to those who followed his 24-year career as a Twins player and coach, was a man who seemed to excel in all aspects of the game. He could hit for power and average, run, field and throw, and his versatility made him one of the most feared hitters of his day.

Tony-O collected 1,917 hits and retired with a .304 career average. He is the only player to win batting titles in his first two seasons and was the winner of three in his 15-year career. His prowess as a hitter was demonstrated by the fact that he led the league in hits five times and his 220 career home runs rank fourth all-time among Twins.

Oliva, the 1964 American League Rookie of the Year, began his coaching career in 1976. He now works as a Twins hitting instructor at the major league and minor league level and scouts for the club. He had his number 6 retired July 14, 1991, and was selected to the Twins 25th Anniversary Team in 1986 and the 40th Season Anniversary All-Time Team in 2000. He was inducted into the Twins Hall

of Fame on August 12, 2000 and was named one of the "50 Greatest Twins" in 2010.

After decades of waiting for the call, Oliva was elected to the National Baseball Hall of Fame in December 2021 by the Golden Days Era Committee and was formally inducted in Cooperstown, NY on July 24, 2022.

DID YOU Know?

...that Rod Carew (Twins and Angels - 29) is one of 12 players/managers in baseball with his number retired by multiple franchises, the others being Hank Aaron (Braves and Brewers - 44), Sparky Anderson (Reds - 10, Tigers - 11), Wade Boggs (Rays - 12, Red Sox - 26), Rollie Fingers (A's and Brewers - 34), Carlton Fisk (Red Sox - 27, White Sox - 72), Roy Halladay (Phillies - 34, Blue Jays - 32), Reggie Jackson (A's - 9, Yankees - 44), Greg Maddux (Braves and Cubs - 31), Frank Robinson (Reds, Orioles and Guardians - 20), Nolan Ryan (Angels - 30, Astros and Rangers - 34) and Casey Stengel (Yankees and Mets - 37)

TWINS RETIRED NUMBERS



KENT HRBEK

14

Kent Hrbek grew up in the shadows of Metropolitan Stadium in Bloomington and was destined to become a Minnesota Twin. The big kid had more fun than most and treated Twins fans to much excitement from the day he donned a Twins uniform, homering in his major league debut in the 12th inning at Yankee Stadium to give the Twins a win on August 24, 1981. He finished his career with 293 home runs and 1,086 RBI, both good for second most in club history.

Hrbek, who was runner-up to Cal Ripken Jr. for American League Rookie of the Year in 1982, made his only All-Star appearance that season. He was most appreciated by his teammates and Twins fans for his upper-deck power, agility and for being one of the best ever to play first base. He is among club leaders in nearly every offensive category, but may be best remembered for his Game 6 grand slam in the 1987 World Series, or for his tag of Atlanta's Ron Gant in Game 2 of the 1991 World Series. He had his number 14 formally retired August 13, 1995 and was selected to the Twins 40th Season

Anniversary All-Time Team in 2000. He was inducted into the Twins Hall of Fame on August 12, 2000, was selected to the All-Metrodome team in 2009 and was named one of the "50 Greatest Twins" in 2010.



KIRBY PUCKETT


34

Considered by most to be the greatest Twin, 'Puck' was baseball's jewel for 12 incredible seasons. He was a hero from day one, when he became the ninth player in history to collect four hits in his first game on May 8, 1984 at California. The dramatic entrance proved to be just the first of many heroic performances leading up to his shining moment on October 26, 1991, during Game 6 of the World Series against Atlanta. He went 3-for-4, robbed Ron Gant of an extra-base hit, and became the ninth player to end a World Series game with a home run on the final pitch with a drive off Charlie Leibrandt in the 11th inning to force a seventh game.

The 10-time All-Star, six-time Gold Glove Award winner and five-time Silver Slugger Award winner had his career cut short when he awoke with blurred vision caused by glaucoma on March 28, 1996. He was later forced to announce his retirement due to irreversible damage to the retina in his right eye on July 12. He retired as the Twins' all-time leader in hits (2.304), doubles (414), total bases

(3,453), at-bats (7,244) and runs (1,071).

Puckett was one of the game's greatest community leaders and was given Major League Baseball's Roberto Clemente Man of the Year Award in 1996. He was elected to the Baseball Hall of Fame on the first ballot in 2001 and became the third-youngest living electee in baseball history (behind Sandy Koufax and Lou Gehrig). He had his number 34 formally retired May 25, 1997 and was selected to the Twins 40th Season Anniversary All-Time Team in 2000. He was inducted into the Twins Hall of Fame on August 12, 2000, was selected to the All-Metrodome Team in 2009 and named one of the "50 Greatest Twins" in 2010. Puckett passed away on March 6, 2006.



BERT BLYLEVEN

28

After breaking into the big leagues at the age of 19, Blyleven would go on to pitch 11 of his 22 major league seasons with the Twins (1970-76 and 1985-88). His knee-buckling curveball, competitive drive and his knack for being the clubhouse prankster are only a few reasons why Blyleven had a successful career.

Blyleven was named the 1970 American League Rookie Pitcher of the Year and was selected to the American League All-Star Team in 1973 and 1985. He finished his Twins career with a record of 149-138 and a 3.28 ERA. His 2,035 strikeouts are the most in Twins history, while his 149 wins rank second.

The winner of two World Series Championships (1979 with Pittsburgh and 1987 with Minnesota), Blyleven ranks fifth on Major League Baseball's all-time strikeouts list with 3,701.

His number 28 was formally retired July 16, 2011, becoming the first Twins pitcher to have his number retired. Blyleven was selected to the Twins 40th Season Anniversary All-Time Team in 2000.

He was inducted into the Twins Hall of Fame in 2002, was selected to the All-Metrodome Team in 2009 and named one of the "50 Greatest Twins" in 2010. Blyleven was inducted into the National Baseball Hall of Fame in Cooperstown, NY on July 24, 2011, becoming the first Hall of Famer born in the Netherlands.

MISCELLANEOUS

TWINS RETIRED NUMBERS



TOM KELLY

10

'TK' took over the managerial duties for the Twins on September 12, 1986. In his first full season (1987) as the skipper, he led the Twins to their first World Series Championship. He led the club to their second World Series victory in 1991, which marked the first time in major league history that a team went from last place one season to World Champions the next.

The 1991 American League Manager of the Year had a managerial record of 1140-1244, which places him first on Minnesota's all-time list in wins and games managed. At the time of his retirement after the 2001 season, Kelly was the longest tenured manager/coach in all of major sports. His number 10 was formally retired September 8, 2012, becoming the first Twins manager to receive the honor. Kelly was selected manager on the Twins 40th Season Anniversary All-Time Team in 2000 and was named one of the "50 Greatest Twins" in 2010.



JOE MAUER

7

The hometown St. Paul kid and first overall pick in the 2001 First-Year Player Draft came out of Cretin-Derham Hall High School to play for the team he watched growing up on the other side of the Mississippi River. Mauer played 15 seasons in a Twins uniform from 2004-18, joining Tony Oliva as the only players in club history to reach that particular feat. During that time, the 2009 American League Most Valuable Player was named to six AL All-Star teams, earned five Louisville Slugger Silver Slugger Awards, three Rawlings Gold Glove Awards and became the only American League catcher to ever win a batting title, doing so three different times in 2006, 2008 and 2009.

The former catcher turned first baseman ranks first on the Twins all-time list in doubles (428) and times on base (3,087); second in games (1,858), hits (2,123) and walks (939); fifth in RBI (923) and 12th in home runs (143). He was selected to the All-Metrodome team in 2009 and was named one of the "50 Greatest Twins" in 2010. Mauer was a finalist for the Roberto Clemente Award for Outstanding

Community service four times in his career, along with countless charitable endeavors from Joe and his family. Mauer's number was formally retired on June 15, 2019. He is scheduled to be inducted into the Twins Hall of Fame during the summer of 2023.



JIM KAAT

36

'Kitty' made his major league debut for the Washington Senators in 1959 and was a crucial part of the franchise's starting rotation when it relocated to the Twin Cities in 1961. He won 10 or more games for the Twins in every season except for 1961, when he won nine, and is the club's all-time leader in wins (189), games started (422) and innings pitched (2959.1), while ranking second in complete games (133), shutouts (23) and strikeouts (1824).

Known for his athleticism and longevity, Kaat's major league career spanned from 1959-83 and he is one of 29 players in AL/NL history (1876-present) to appear in at least four different decades. He won 16 Gold Glove Awards in his career — all consecutively from 1962-77 — and is tied with Brooks Robinson for second most all-time, behind fellow pitcher Greg Maddux (18). Kaat was selected as the left-handed pitcher on the Twins 25th Anniversary Team in 1986 and 40th Anniversary All-Time Team in 2000. inducted into the Twins Hall of Fame in 2001 and named one of the 50 Greatest Twins in 2010.

He was elected to the National Baseball Hall of Fame by the Golden Days Era Committee in December 2021 and was inducted on July 24, 2022, alongside former teammate and fellow Twins legend Tony Oliva. Kaat's number was formally retired by the Twins on July 16, 2022.



JACKIE ROBINSON

42

Jackie Robinson broke baseball's color barrier when Branch Rickey brought him up to the Brooklyn Dodgers in 1947. He brought a dynamic style of play to the game and terrorized the base paths. Robinson also proved to be an excellent hitter and a superb defensive infielder. He was voted the National League MVP in 1949 when he hit a league-leading .342 and drove in 124 runs. He batted .311 in his 10-year career and set several fielding records for second basemen.

In conjunction with the 50th anniversary celebration of Robinson breaking baseball's color barrier, Commissioner Bud Selig announced on April 15, 1997 at Shea Stadium that Major League Baseball would retire his uniform number 42 in perpetuity. The Minnesota Twins officially retired his number on May 23, 1997.

MINNESOTA TWINS HALL OF FAME

The Minnesota Twins Hall of Fame, which honors players, coaches and off-field personnel who have contributed to the organization's growth and success since the Twin Cities broke into the major leagues in 1961, was created as part of the club's 40th Season Celebration in 2000.

The inaugural class of Twins Hall of Famers, inducted on August 12, 2000, included Harmon Killebrew, Rod Carew, Tony Oliva, Kent Hrbek, Kirby Puckett and Calvin Griffith. The 2001 class included Herb Carneal and Jim Kaat while Bert Blyleven and Tom Kelly were inducted in 2002. Bob Allison and Bob Casey were inductees for 2003, Earl Battey was honored in 2004, Carl Pohlad and Frank Viola in 2005, Zoilo Versalles in 2006, Gary Gaetti and Jim Rantz in 2007, Rick Aguilera in 2008, Brad Radke and George Brophy in 2009, Greg Gagne in 2010, Jim Perry in 2011, Camilo Pascual in 2012, Eddie Guardado and Tom Mee in 2013, Chuck Knoblauch was elected in 2014, no player or non-player was elected in 2015, Torii Hunter and John Gordon were elected in 2016, Michael Cuddyer and Andy MacPhail in 2017, Johan Santana in 2018, Joe Nathan and Jerry Bell in 2019, Justin Morneau was elected in 2020 and inducted in 2021, and Ron

Gardenhire, Dan Gladden and César Tovar were elected in 2022.

Below is the criteria for the Minnesota Twins Hall of Fame.

Player – Service time of three seasons with Twins and retirement

from Major League Baseball. Voting is conducted by a 70-member committee, which includes the fan vote as one "member." All candidates with at least 60% of the vote are elected.

Non-Player — Are elected by a 30-member veterans committee consisting of all living Twins Hall of Fame members, Twins front office personnel and local Twins historians. Those eligible to be voted into the Twins Hall of Fame



via the Veterans Committee balloting include owners, managers, coaches, scouts, broadcasters, media and front office personnel. All candidates with at least 60% of the vote are elected.

★ CLASS OF 2000 ★

HARMON KILLEBREW

FIRST BASEMAN, 1961-74 (SEE PAGE 499)

ROD CAREW

SECOND BASEMAN. 1967-78 (SEE PAGE 499)

TONY OLIVA

OUTFIELDER, 1962-76 (SEE PAGE 499)

KENT HRBEK

FIRST BASEMAN, 1981-94 (SEE PAGE 500)

KIRBY PUCKETT

OUTFIELDER, 1984-95 (SEE PAGE 500)



CALVIN GRIFFITH DRESIDENT & DRINGIPAL OWNER 1961-10.

Griffith was instrumental in bringing Major League Baseball to the state of Minnesota. He moved the Washington Senators to the Twin Cities for the 1961 season, providing Minnesota with its first Major League Baseball team. In his 24 seasons as president and principal owner, the Twins were 1,930-1,887 with two American League West Division championships (1969 and 1970), one AL pennant (1965) and one All-Star Game (1965), while

attracting 25,664,104 fans.

Griffith was involved in baseball for over 60 years and was known not only for his keen eye of baseball talent, but for his deep passion for the game. He was a member of the inaugural class of the Twins Hall of Fame, inducted on August 12, 2000. Griffith passed away from complications from a kidney infection on October 20, 1999. He was memorialized in the Metrodome with a row of seats from Metropolitan Stadium. "Calvin's Seats" hosted underprivileged families at every Twins home game.

★ CLASS OF 2001 ★



HERB CARNEAL RADIO BROADCASTER, 1962-2006

The dean of American League radio broadcasters, Carneal was a broadcaster of Twins games for 45 years. He was the 1996 recipient of the Ford C. Frick Award, the highest honor given to a baseball broadcaster, which is presented annually to broadcasters who make major contributions to baseball and its fans.

Hired away from the Baltimore Orioles in 1962, where he was part of the play-by-play team for five years, Carneal was behind the microphone for all but the first of the Twins' first 46 seasons in Minnesota. Carneal passed away on April 1, 2007. The H.H.H. Metrodome baseball pressbox was named in his honor, as is the Target Field pressbox.

JIM KAAT

LEFT-HANDED PITCHER, 1961-73 (SEE PAGE 501)

★ CLASS OF 2002 ★

BERT BLYLEVEN

TOM KELLY

RIGHT-HANDED PITCHER, 1970-76 & 85-88 (SEE PAGE 500) MANAGER, 1986-2001 (SEE PAGE 501)

★ CLASS OF 2003 ★



BOB ALLISON OUTFIELDER, 1961-70

Allison was the American League Rookie of the Year and an All-Star while beginning his career with the Washington Senators in 1959, and continued his success when the franchise moved to Minnesota in 1961. Allison will be remembered most by Twins fans for his diving catch in Game 2 of the 1965 World Series. He was also selected to the All-Star team in 1963 and 1964. Allison was named the leftfielder on the Twins 25th Anniversary

Team in 1986, as an outfielder on the Twins 40th Season Anniversary All-Time Team in 2000 and as one of the "50 Greatest Twins" in 2010. The Twins honored his legacy in 2005 with the creation of the annual Bob Allison Award for Leadership.

Allison passed away after a long battle with ataxia in 1995.



BOB CASEY
PUBLIC ADDRESS ANNOUNCER, 1961-2004

The only public address announcer the team had ever known, Casey was a part of the Twins since their move from Washington in 1961. His voice being a fixture for Twins fans, Casey exuded enthusiasm and excitement game after game, year after year. From the first pitch at Metropolitan Stadium in 1961 to his final game in 2004, Casey was the man behind the microphone.

Casey passed away in 2005 from complications with liver cancer.

★ CLASS OF 2004 ★



EARL BATTEY CATCHER, 1961-67

Battey spent parts of 13 seasons in the big leagues, including seven with Minnesota from 1961 to 1967. In his seven seasons as a Twin, he batted .278 (768-for-2762) with 76 home runs and 350 RBI in 853 games. He was instrumental in the Twins' 1965 World Scries appearance against the Los Angeles Dodgers after batting .297 in 131 games during the regular season.

Battey's numerous accolades include four All-Star appearances (1962, '63, '65 and '66), three Rawlings Gold Glove Awards as a catcher (1960, '61 and '62), three top ten American League MVP Award finishes (1960, '63 and '65) and the 1963 Calvin R. Griffith Award as Most Valuable Twin. Battey was selected as the catcher on the Twins 25th Anniversary Team in 1986 and the Twins 40th Season Anniversary All-Time Team in 2000, and was named one of the "50 Greatest Twins" in 2010.

Battey passed away in 2003 from complications with cancer.

★ CLASS OF 2005 ★



CARL R. POHLAD

OWNER, 1984-2009

With the franchise facing a possible move out of state, Pohlad purchased the Twins in 1984. He was motivated by a sense of community responsibility and a feeling that major league sports, particularly baseball, are important assets that contribute to the quality of life in the community.

Pohlad enjoyed great success upon taking ownership of the Twins by providing leadership that resulted in two World Series Championships in 1987 and 1991 and back-to-back-American League Central Division Championships from 2002 to 2004. The on-field success of the franchise was largely due to Pohlad's ability to build and manage an exceptional baseball organization with a strong emphasis on player development. In addition, the Pohlad family has given millions of dollars and countless hours of their time back to the community and region through programs in the Twins Community Fund and the Carl and Eloise Pohlad Family Foundation. Pohlad passed away on January 5, 2009.



FRANK VIOLA LEFT-HANDED PITCHER, 1982-89

'Sweet Music' was a mainstay in the Twins starting rotation from 1982 to 1989, winning at least 16 games each season from 1984 to 1988 and helping the Twins to their first World Series Championship in 1987.

Viola was named 1987 World Series MVP, posting wins in Games 1 and 7, and had his finest individual season in 1988 when he posted a 24-7 record with a 2.64 ERA to earn American League Cy Young Award honors.

Viola ranks among the top 10 in several Twins all-time pitching categories, including wins (112, 5th), games started (259, 4th), complete games (54, 6th), shutouts (10, tied for 7th), innings pitched (1772.2, 5th), and strikeouts (1214, 5th). Viola was named an American League All-Star in 1988, was selected as a left-handed pitcher on the Twins 40th Season Anniversary All-Time Team in 2000 and was named one of the "50 Greatest Twins" in 2010.

★ CLASS OF 2006 ★



ZOILO VERSALLES SHORTSTOP. 1961-67

Versalles was a slick-fielding shortstop through his seven seasons (1961-67) as a Twin, winning the American League MVP award in 1965 when he hit .273 with 19 home runs and a career-high 77 RBI. Versalles also earned his second Rawlings Gold Glove Award in 1965 and made the second of his two All-Star Game appearances that same season, leading the Twins to their first World Series appearance.

In 1965, Versalles led the American League in runs (126), total bases (308), doubles (45), triples (12) and extra-base hits (76). He spent 12 seasons in the major leagues, playing in 1,400 games with Washington (1959-60), Minnesota (1961-67), Los Angeles-NL (1968), Cleveland (1969), Washington Senators (1969) and Atlanta (1971). Versalles was named one of the "50 Greatest Twins" in 2010.

Versalles passed away on June 9, 1995.

★ CLASS OF 2007 ★



GARY GAETTI THIRD BASEMAN, 1981-90

Gaetti, a four-time Rawlings Gold Glove third baseman (1986-89), played 10 seasons for the Twins from 1981 to 1990 and was the Opening Day third baseman for nine consecutive years (1982-90). Gaetti helped guide the Twins to their first World Championship in 1987, as he hit 31 homers and drove in a team-high 109 runs.

During the 1987 ALCS against Detroit, Gaetti hit .300 (6-for-20) with two home runs, five RBI and was named the Series MVP. A two-time American League All-Star, Gaetti ranks eighth in RBI (758), games (1361), at-bats (4989), doubles (252) and home runs (201); and ninth in total bases (2181) and hits (1276) on Minnesota's all-time lists.

Gaetti spent 20 seasons in the major leagues, playing in 2,507 games with Minnesota (1981-90), California (1991-93), Kansas City (1993-95), St. Louis (1996-98), Chicago-NL (1998-99) and Boston (2000). He was named one of the "50 Greatest Twins" in 2010.



JIM RANTZ PITCHER & FRONT OFFICE, 1961-2012

Jim Rantz was a member of the Twins from their inception in 1961 to his retirement after the 2012 season. The former Golden Gopher signed his first professional contract with the Washington Senators in 1960, and after spending five years as a player and minor league manager he joined the Twins front office following the 1965 season.

He spent four years as Assistant Public Relations Director before moving into the minor league and scouting department. Rantz was named Director of Minor League Operations in January of 1986 and assumed full administration of the Twins' minor league baseball operations. In 1997, he was the Topps' Long and Meritorious Service Award winner. Under the guidance of Rantz, the Twins organization was named Topps' Organization of the Year in 2000 and was again recognized by Baseball America as Organization of the Year in 2002 and 2004. In 2008, he was selected by Minor League Baseball as the first recipient of the Sheldon "Chief" Bender award for distinguished service, player development and fostering good relationships with an organization's affiliates. In 2015, he was named President of the Association of Professional Ballplayers of America and in 2020 was inducted into the Appalachian League Hall of Fame.

★ CLASS OF 2008 ★



RICK AGUILERA RIGHT-HANDED PITCHER, 1989-95 & 96-99

Aguilera, a three-time All-Star pitcher (1991-93), played in parts of 11 seasons for the Twins from 1989 to 1995 and 1996 to 1999 and is second on the Twins franchise list with 254 saves. Aguilera helped guide the Twins to their second World Championship in 1991, as he posted a 2.35 ERA while recording 42 saves in 63 games. During the 1991 ALCS, 'Aggie' recorded a save in three of the Twins' four wins, including the decisive Game 5.

He allowed just one hit in 3.1 scoreless innings during the series.

Aguilera's career-high 42 saves in 1991 ranked third in the American League, and he recorded 30 or more saves in five seasons with the Twins. Aguilera also ranks second all-time among Twins players with 490 career appearances.

He spent 16 seasons in the major leagues, appearing in 732 games (89 starts) with the New York Mets (1985-89), Minnesota, Boston (1995) and the Chicago Cubs (1999-2000). Aguilera's 318 career saves rank 23rd on Major League Baseball's all-time saves list. He was named one of the "50 Greatest Twins" in 2010.

★ CLASS OF 2009 ★



BRAD RADKE
RIGHT-HANDED PITCHER, 1995-2006

Radke, who was originally drafted in the eighth round of the 1991 First-Year Player Draft, played his entire career with the Twins (1995-2006) and was the Opening Day starter nine times, including seven consecutive seasons from 1999 to 2005. Radke won 11 games in his rookie campaign in 1995 and won a career-high 20 games in 1997. He was named the American League Pitcher of the Month two times in his career, including July of 1997 157 FRA and again in April of 2001 when he posted a 6-0 record with a 2 23 FRA.

when he went 6-0 with a 1.57 ERA and again in April of 2001 when he posted a 6-0 record with a 2.23 ERA.

The Wisconsin native, who was named to the 1998 American League All-Star team, ranks second on the Twins all-time list in starts (377); third in wins (148), strikeouts (1467) and innings pitched (2451.0); and eighth in games (378). Radke had a career 4.22 ERA and went 2-3 with a 3.60 ERA in six Postseason starts, including 2-0 in the 2002 Division Series vs. Oakland. He was named one of the "50



Greatest Twins" in 2010.

GEORGE BROPHY

Brophy was an original member of the Twins organization in 1961. When the Twins replaced the Class AAA Minneapolis Millers and the St. Paul Saints as the featured team in Minnesota in 1961, Brophy, who was the Millers general manager, went to work for Sherry Robertson in the minor league department.

After Robertson's death in 1969, Brophy was named the Twins Vice President in October of 1970 and oversaw the minor league system and scouting departments. Brophy held the position until 1985 when health problems triggered an early retirement from the Twins organization.

Brophy's duties included full administration of the minor league departments, including the working relationships with the Twins minor league affiliates. He was responsible for player moves at the minor league level and for the development of young talent for the major league club. Brophy also handled contract negotiations with minor league players. In 1984, he was named the Topps' Long and Meritorious Service Award winner.

Brophy, who also served as a special assignment scout for the Houston Astros before he retired in 1996, passed away in 1998 at the age of 72 from complications stemming from aplastic anemia.

★ CLASS OF 2010 ★



GREG GAGNE

Gagne, who was originally drafted in the fifth round of the 1979 First-Year Player Draft by the New York Yankees, was traded to Minnesota in April of 1982 and debuted with the Twins the following season.

The 15-year veteran played 10 seasons with the Twins (1983-92) and became the Twins' everyday shortstop in 1985. Gagne appeared in 1,140 games for the Twins, posting a .980 career fielding percentage.

The Massachusetts native was a member of both 1987 and 1991 World Championship teams and did not commit an error in 37 total chances during the seven-game series vs. Atlanta in 1991. In Game 1 of that series, Gagne helped guide the Twins to a 5-2 victory with a three-run home run in the fifth inning off Braves starter Charlie Leibrandt.

In 2009, Gagne, was named to the Twins All-Metrodome Team commemorating the Twins era from 1982 to 2009. He was named one of the "50 Greatest Twins" in 2010.

★ CLASS OF 2011 ★



JIM PERRY RIGHT-HANDED PITCHER, 1963-72

Perry played 17 seasons in the major leagues, including 10 with the Twins from 1963 to 1972. He made back-to-back All-Star appearances in 1970 and 1971 and won the American League Cy Young Award in 1970, leading the league with 24 wins and 40 starts. He became the first Twin to win the award, going 24-12 with a 3.04 ERA and striking out 168 in 278.2 innings pitched.

Perry went 128-90 with a 3.15 ERA during his time with the Twins and ranks fourth on the Twins all-time list in wins and innings pitched (1,883.1), is fifth in starts (249) and complete games (61) and sixth in strikeouts (1,025. His 3.15 ERA is the best among Twins with a minimum of 1,000.0 innings pitched. He posted double-digit victories in six of his 10 seasons with the Twins, including three consecutive seasons of 17-plus wins from 1969 to 1971. The North Carolina native went 12-7 with a 2.63 ERA in 1965, guiding the Twins to their first World Series appearance. He was named to the 40th Season Anniversary All-Time Team in 2000 and one of the "50 Greatest Twins" in 2010.

Perry pitched in 630 games at the major league level from 1959-75, playing for Cleveland, Minnesota, Detroit and Oakland. Born in 1935, Perry is the second-oldest living member of the Twins Hall of Fame. His brother, Gaylord, was inducted into the National Baseball Hall of Fame in 1991.

* CLASS OF 2012 * CAMILO PASCUAL RIGHT-HANDED PITCHER, 1961-66



Pascual played 18 seasons in the major leagues, including 13 with the Minnesota Twins and Washington Senators franchise from 1954 to 1966. He was the first ever Twins All-Star in 1961 and has appeared in more All-Star games than any pitcher in franchise history since 1950, playing in five Midsummer Classics from 1959 to 1964. He went 145-141 with a 3.66 ERA during his time with the Twins and Senators, ranking second on the franchise

all-time list in shutouts (31), third in strikeouts (1885), fourth in innings pitched (2465.0) and fifth in wins (145) and starts (331). He went 88-57 with a 3.31 ERA in six seasons in a Twins uniform from 1961 to 1966, ranking third in shutouts (18), seventh in strikeouts (994), and eighth in wins (88) and innings pitched (1284.2), and ninth in starts (179). He was the Twins' first 20-game winner, recording 20 victories in 1962 and 21 in 1963, while leading the AL in complete games, shutouts and strikeouts in nearly every season from 1959 to 1963. He pitched in 529 games from 1954 to 1971, playing for Washington, Minnesota, Cincinnati, Los Angeles-NL and Cleveland.

Born in 1934, Pascual is the oldest living member of the Twins Hall of Fame. The Havana native is a member of the Latino Baseball Hall of Fame and Cuban Baseball Hall of Fame, ranking second to only Luis Tiant in strikeouts among Cuban-born major leaguers. Pascual was also selected to the Twins 25th Anniversary team in 1986, the 40th Season Anniversary All-Time Team in 2000 and one of the "50 Greatest Twins" in 2010.

★ CLASS OF 2013 ★



EDDIE GUARDADO LEFT-HANDED PITCHER. 1993-2003 & 08

Guardado played 17 years in the major leagues, including 12 seasons with the Twins from 1993 to 2003 and again in 2008. 'Every Day Eddie' is the Twins' all-time leader in games, appearing in 648 throughout his career and recording at least 60 appearances in eight different seasons.

The two-time All-Star was the club's closer from 2001 to 2003 and helped lead the team to two division titles. He led the American League with 45 saves in 2002, while his 116 career saves as a Twin rank fourth in club history.

His 83 games in 1996 and 45 saves in 2002 both rank second on Minnesota's all-time single season lists. He is one of just three pitchers in Twins history to record 40 or more saves in consecutive seasons, having done it in 2002 (45) and 2003 (41). Additionally, he is the Twins all-time leader in innings (579.0) for a reliever, and ranks second among Twins relievers in strikeouts (550) and wins (34).

The Stockton, California native was drafted by the Twins in the 21st round of the 1990 First-Year Player Draft and spent parts of his major league career with Seattle. Cincinnati and Texas. The left-hander was named one of the "50 Greatest Twins" in 2010.



TOM MEE MEDIA RELATIONS, OFFICIAL SCORER & BROADCASTER, 1961-2007

Mee began his career in 1957 and was witness to the first Twins baseball game in 1961. Widely regarded as the organization's first employee, Mee had many roles within the organization, including serving as the club's backup radio and television announcer and public address speaker. He was most well-known for his role as Director of Media Relations, a position he held for 30 years.

The St. Paul native received the Robert O. Fishel award for Public Relations excellence in 1988 before retiring in 1991. He was the second recipient of the Herb Carneal Lifetime Achievement Award in 2007. Mee, who also served as the Twins official scorer after retirement, dedicated his life to baseball in Minnesota and is vastly responsible for the Twins' rich history. The Tom Mee Library, which is located in the Baseball Communications office at Target Field, is named in his honor. Mee passed away in December of 2016.

★ CLASS OF 2014 ★



CHUCK KNOBLAUCH*

Knoblauch played 12 years in the major leagues, including seven seasons with the Twins from 1991 to 1997. He finished his Twins career playing in 1,013 games, with 1,197 hits, 210 doubles, 51 triples, 43 home runs, 391 RBI, 513 walks and holds the Twins' all-time career stolen base record with 272, including a franchise single-season record of 62 steals in 1997. Additionally, his 140 runs scored in 1996 are still the single-season

club record, as he hit .341 that year. The four-time All-Star became the club's everyday second baseman in 1991 when he appeared in 151 games, hitting .281 with 24 doubles, 25 stolen bases and a .351 on-base percentage, earning American League Rookie of the Year honors in a World Championship season. His 713 runs scored rank eighth on the Twins all-time list while his career .304 batting average ranks eighth.

The Houston, Texas native was drafted by the Twins in the first round (25th overall) of the 1989 First-Year Player Draft and spent the remainder of his major league career with the Yankees (1998-2001) and Kansas City (2002). The second baseman was named to the All-Metrodome Team in 2009 and was named one of the "50 Greatest Twins" in 2010. He still remains the Twins all-time leader in several offensive categories by a second baseman.

*elected but not inducted

★ CLASS OF 2016 ★



JOHN GORDON RADIO BROADCASTER. 1987-2011

Gordon joined the Twins in 1987 and spent 25 seasons as the Twins' radio play-by-play voice. The Detroit native called both of Minnesota's 1987 and 1991 World Championships and is widely known by Twins fans for his "Touch 'Em All" home run call, specifically Kirby Puckett's walk-off homer in Game 6 of the 1991 World Series.

He began his broadcasting career with the Spartanburg Phillies in 1965 and broadcasted for various sports and organizations, including the Baltimore Orioles, the University of Virginia, Triple-A Columbus and other affiliates of the Yankees organization. For his work with the Spartanburg Phillies, Gordon was inducted into the South Atlantic League's Hall of Fame on June 19, 2001. He was also inducted into the Minnesota Broadcasting Hall of Fame on October 10, 2008.

Gordon played a fictional Twins broadcaster, Wally Holland, in the 1994 movie *Little Big League*. He called his final game on September 28, 2011. The Twins honor his legacy by awarding a radio affiliate throughout Twins Territory each season with the John Gordon Award, and the Twins radio booth was named in his honor in 2011.



TORII HUNTER OUTFIELDER, 1997-2007 & 15

Hunter played 19 years in the major leagues, including 12 seasons with the Twins from 1997 to 2007 and again in 2015. Hunter, who is considered one of the most popular players in club history both on and off the field, helped lead the Twins to three consecutive AL Central division titles in 2002, 2003 and 2004, then again in 2006. In 2002, Hunter became the first Twin since Kirby Puckett (1995) to start an All-Star Game and created one of the

most iconic moments of his career, robbing Barry Bonds of a first inning home run. Known for his infectious smile and community efforts, Hunter was presented with the Branch Rickey Award in 2009, recognizing excellence in charity work.

He finished his Twins career playing in 1,373 games with 1,343 hits, 281 doubles, 26 triples, 214 home runs, 792 RBI, 739 runs scored, 354 walks and 128 stolen bases. Hunter was a five-time All-Star with the Twins, Angels and Tigers, won nine Rawlings Gold Glove Awards and won two Louisville Slugger Silver Slugger Awards over his 19-year career. He currently ranks fifth on the Twins all-time list in home runs, and seventh in RBI, extra-base hits (521), games, hits, doubles, runs and total bases (2,318).

The Pine Bluff, Arkansas native was drafted as a 17-year-old by the Twins in the first round (20th overall) of the 1993 First-Year Player Draft. He was named one of the "50 Greatest Twins" in 2010 and was named to the "All-Metrodome" Team in 2009.

★ CLASS OF 2017 ★



ANDY MACPHAIL

GENERAL MANAGER, 1985-94

MacPhail was named the third General Manager in Twins history following the 1985 season. He spent 10 seasons in the Twins front office, including nine seasons as the club's General Manager from 1986 to 1994. During his tenure, he led the Twins to two World Championships, including the club's first in 1987.

He was named *The Sporting News* Executive of the Year in 1991 as the Twins clinched their second World Series title after a regular season record of 95-67, following 74 wins and a last-place finish the previous season. During his leadership, the Twins compiled a record of 710-699.

MacPhail has since gone on to serve as Chief Executive Officer for the Chicago Cubs from 1994 to 2006, President of Baseball Operations for the Baltimore Orioles from 2007 to 2011, and President of the Philadelphia Phillies from 2015-2020.



MICHAEL CUDDYER

OUTFIELDER, 2001-11

Cuddyer played 15 years in the major leagues, including 11 seasons with the Twins from 2001 to 2011. Considered one of the most popular players in the clubhouse and the community during his time in a Twins uniform, Cuddyer was instrumental in helping lead the Twins to six division titles over a nine-year span from 2002 to 2010. He played in 22 Postseason games for the Twins, hitting, 338 with two home runs and eight RBI.

He finished his Twins career playing in 1,139 games with 1,106 hits, 239 doubles, 35 triples, 141 home runs, 580 RBI, 606 runs scored and 411 walks and was named to the 2011 American League All-Star team. He earned another All-Star berth while playing in Colorado in 2013, leading the National League with a .331 batting average and winning a Louisville Slugger Silver Slugger Award.

The Norfolk, Virginia native was drafted by the Twins in the first round (9th overall) of the 1997 First-Year Player Draft and ranks ninth on the Twins all-time list in doubles, 11th in RBI and 13th in home runs. He is one of 23 Twins to play 10 or more seasons with the club.



* CLASS OF 2018 *

JOHAN SANTANA

LEFT-HANDED PITCHER, 2000-07

Santana played 12 seasons in the major leagues, including eight with the Twins from 2000-07. He was widely considered as baseball's most dominant pitcher in his final few seasons in a Twins uniform. He finished his Twins career going 93-44 with six complete games and four shutouts while posting a 3.22 ERA in 1308.2 innings pitched. 364 walks and 1.381 strikeouts.

The two-time American League Cy Young Award winner (2004 & 2006) had five-straight seasons with at least 12 wins from 2003 to 2008 including a career-best 20 wins in 2004 and an AL-leading 19 wins in 2006. On August 19, 2007, Santana set a Twins record with 17 strikeouts in 8.0 innings against the Rangers, a record that still stands today.

A native of Tovar, Venezuela, Santana was selected by the Twins in the 1999 Rule 5 Draft and ranks fourth in Twins history in strikeouts, second in ERA (min. 1300.0 IP), seventh in wins and innings pitched, and 10th in starts. He was named to three AL All-Star teams with the Twins and won the AL Rawlings Gold Glove Award in 2007.

| PLAYER | AVG | G | AB | R | Н | 2B | 3B | HR | RB |
|-----------|------|------|------|------|------|-----|----|-----|-----|
| Killebrew | .258 | 2329 | 7835 | 1258 | 2024 | 277 | 24 | 559 | 154 |
| Carew | .334 | 1635 | 6235 | 950 | 2085 | 305 | 90 | 74 | 73 |
| Oliva | .304 | 1676 | 6301 | 870 | 1917 | 329 | 48 | 220 | 94 |
| Hrbek | .282 | 1747 | 6192 | 903 | 1749 | 312 | 18 | 293 | 108 |
| Puckett | .318 | 1783 | 7244 | 1071 | 2304 | 414 | 57 | 207 | 108 |
| Allison | .254 | 1236 | 3926 | 648 | 999 | 167 | 41 | 211 | 64 |
| Battey | .277 | 990 | 3228 | 346 | 894 | 139 | 12 | 91 | 41 |
| Versalles | .250 | 1109 | 4252 | 570 | 1061 | 190 | 58 | 87 | 40 |
| Gaetti | .256 | 1361 | 4989 | 646 | 1276 | 252 | 25 | 201 | 75 |
| Gagne | .249 | 1140 | 3386 | 452 | 844 | 183 | 35 | 69 | 33 |
| Hunter | .268 | 1373 | 5013 | 739 | 1343 | 281 | 26 | 214 | 79 |
| Cuddyer | .272 | 1139 | 4072 | 606 | 1106 | 239 | 35 | 141 | 5 |
| Morneau | .278 | 1278 | 4749 | 669 | 1318 | 289 | 16 | 221 | 8 |
| Gladden | .268 | 644 | 2470 | 358 | 661 | 117 | 26 | 38 | 2 |
| Tovar | .281 | 1090 | 4142 | 646 | 1164 | 193 | 45 | 38 | 3 |
| Mauer | .306 | 1858 | 6930 | 1018 | 2123 | 428 | 30 | 143 | 9: |

★ CLASS OF 2019 ★



JOE NATHAN RIGHT-HANDED PITCHER. 2004-11

Nathan pitched 16 seasons in the major leagues, including seven with the Twins from 2004-11. He finished his Twins career with a record of 24-13, a 2.16 ERA (463.1 IP, 111 ER), 134 walks, 561 strikeouts and a clubrecord 260 saves in 460 games.

Nathan was named to the American League All-Star team four times for Minnesota and was the closer on three different American League Central Division championship teams. Regarded as one of baseball's best closers for his era, he saved 35-plus games in six different seasons in Minnesota and led all of baseball in saves over a six-season stretch from 2004-09, saving 246 games during that time. Nathan was named the co-winner of the American League Rolaids Relief Man of the Year Award with New York's Mariano Rivera in 2009 after saving a club-record 47 games. The former right-hander pitched for five different teams over his career (San Francisco, Minnesota, Texas, Detroit and Chicago-NL), compiling 377 saves, ranking him 10th on baseball's all-time list.

The Houston, Tex. native was originally drafted by San Francisco in the sixth round of the 1995 First-Year Player Draft and was acquired by the Twins as part of a four-player trade in exchange for catcher A.J. Pierzynski in November 2003. He was named one of the "50 Greatest Twins" in 2010 and was named to the "All-Metrodome" Team in 2009.



JERRY BELL PRESIDENT/FRONT OFFICE, 1987-2014

Bell was named the third president in Twins history in January 1987. He spent 16 years as Minnesota's Chief Executive, helping lead the team's business operations and he was instrumental in the 1987 and 1991 World Championship seasons.

During his tenure, Bell led the effort to ensure the long-term viability of the Minnesota Twins and specifically oversaw the development, design, construction and opening of Target Field in 2010. Other accomplishments include setting an American League attendance record in 1988, when the Twins became the first AL team to attract more than three million fans. He also led the development and construction of Minnesota's spring training facility, CenturyLink Sports Complex, located in Ft. Myers, Fla., which opened in 1991. In addition, Bell became the fourth recipient of the Herb Carneal Award in 2009 as presented by the Minnesota chapter of the Baseball Writers Association of America.

★ CLASS OF 2020 ★

JUSTIN MORNEAU

P

Morneau played 14 seasons in the major leagues, including 11 with the Twins from 2003-13. He finished his Twins career hitting .278 (1318-for-4749) with 289 doubles, 16 triples, 221 home runs, 860 RBI, 669 runs scored and 501 walks in 1278 games.

The 2006 American League Most Valuable Player hit more than 30 home runs three times for the Twins and recorded over 100 RBI in four seasons. As a member of the Twins, he was named to four straight AL All-Star teams (2007-10) and earned two Louisville Slugger Silver Slugger Awards (2006 & '08). During his 2006 AL MVP campaign he helped lead the Twins to a record of 96-66 and their fourth ever AL Central Division title.

The New Westminster, Vancouver, Canada native was drafted by the Twins in the third round of the 1999 First-Year Player Draft and ranks second on the Twins all-time list in games played at first base, third in home runs, sixth in RBI, and eighth in hits and walks.

Morneau was officially be inducted in to the club's Hall of Fame in 2021.

| TWINS HALL OF FAMERS - PITCHING STATS AS TWINS | | | | | | | | | | |
|--|---------|-----|------|-----|--------|------|------|------|-----|------|
| | W-L | SV | ERA | G | IP | Н | R | ER | BB | SO |
| Blyleven | 149-138 | | 3.28 | 348 | 2566.2 | 2369 | 1044 | 934 | 674 | 2035 |
| Kaat | 190-159 | 6 | 3.34 | 484 | 3014.1 | 2982 | 1343 | 1118 | 729 | 1851 |
| Viola | 112-93 | | 3.86 | 260 | 1772.2 | 1775 | 842 | 760 | 521 | 1214 |
| Aguilera | 40-47 | 254 | 3.50 | 490 | 694.0 | 641 | 298 | 270 | 179 | 586 |
| Radke | 148-139 | | 4.22 | 378 | 2451.0 | 2643 | 1233 | 1150 | 445 | 1467 |
| Perrv | 128-90 | 5 | 3.14 | 376 | 1883.1 | 1711 | 736 | 659 | 541 | 1025 |
| Pascual | 145-141 | 10 | 3.66 | 432 | 2465.0 | 2283 | 1127 | 1002 | 909 | 1885 |
| Guardado | 37-48 | 116 | 4.53 | 648 | 704.2 | 674 | 368 | 355 | 270 | 610 |
| Santana | 93-44 | 1 | 3.22 | 251 | 1308.2 | 1068 | 500 | 468 | 364 | 138 |
| Nathan | 24-13 | 260 | 2.16 | 460 | 463.1 | 309 | 118 | 111 | 134 | 56 |

★ CLASS OF 2022 ★



RON GARDENHIRE

MANAGER, 2002-2014

Gardenhire managed the Twins for 13 seasons from 2002-14 and compiled a record of 1068-1039 (.507), marking the second-most wins in club history, trailing only fellow Twins Hall of Famer Tom Kelly (1140-1244, .478).

Prior to becoming the skipper of the Twins, "Gardy" held the post of third base coach for 11 seasons from 1991-2001, including during the team's 1991 World Series Championship run.

The Butzbach, Germany native managed the club to 90-plus wins five times and won the American League Central title in six of his 13 seasons (2002, '03, '04, '06, '09 and '10). He was named the American League Manager of the Year in 2010 and finished as runner-up for the award in 2003, '04, '06, '08 and '09. Gardenhire was also named Baseball America AL Manager of the Year in 2008, The Sporting News AL Manager of the Year in 2010 and served as a coach on the AL All-Star teams in 2003, 2007 and 2014. He was honored as one of the "50 Greatest Twins" in 2010, won the Carl R. Pohlad Award for Oustanding Community Service in 2005 and the Mike Augustin "Media Good Guy" Award in 2014. After his time with the Twins, he helmed the Detroit Tigers for parts of three seasons from 2018-20 before retiring. He finished his 16-year major league managerial tenure with a record of 1200-1280 (.484).



DAN GLADDEN OUTFIELDER, 1987-91

Gladden has spent nearly 30 seasons with the Twins organization in several capacities, including five as a player from 1987-91 and 23 as a radio broadcaster since 2000. A native of San Jose, California, he hit .268 (661-for-2470) with 117 doubles, 26 triples, 38 home runs, 238 RBI, 358 runs scored and 116 stolen bases in 644 career games with Minnesota.

The fiery leadoff hitter was a key member of the 1987 and 1991 World Series Championship teams and ranks first on the club's all-time Postseason list in runs scored (17) and stolen bases (7) and is tied for first in games (24), while ranking second in hits (29), doubles (6) and RBI (15). He scored one of the most iconic runs in Twins history, the championship-winning tally in the bottom of the 10th inning in Game 7 of the 1991 World Series.

After his playing career, he joined the Twins radio broadcast team in 2000 and became a full-time analyst in 2003. He is the fifth-longest tenured radio or television broadcaster in club history, behind Herb Carneal (46 seasons from 1961-2006), Dick Bremer (38 seasons from 1983-2021), Bert Blyleven (26 seasons from 1995-2020) and John Gordon (25 seasons from 1987-2011).



CÉSAR TOVAR INFIELDER/OUTFIELDER, 1965-72

Tovar played eight seasons with the Twins from 1965-1972, hitting .281 (1164-for-4142) with 193 doubles, 45 triples, 38 home runs, 319 RBI, 646 runs scored and 186 stolen bases in 1090 games. The utilityman, who passed away in 1994, is third on Minnesota's all-time list in stolen bases, seventh in triples, 11th in hits and at-bats, tied for 11th in runs scored, 13th in doubles and 15th in games played.

A native of Caracas, Venezuela, Tovar led the American League in doubles (36) and triples (13) in 1970 and hits in 1971 (204). He also finished seventh in the AL Most Valuable Player voting in 1967, after hitting. 267 (173-for-649) with 32 doubles, seven triples, six home runs, 47 RBI and 98 runs scored in an MLB-leading 164 games. On September 22, 1968, he became the second player in AL/NL history to play all nine positions in the same game, doing so in the Twins' 2-1 victory over Oakland. Tovar also played in six Postseason games with Minnesota from 1969-70, going 6-for-26 with one triple, one RBI, two runs scored, one walk and one stolen base.





JOE MAUER CATCHER/FIRST BASEMAN. 2004-18

The hometown St. Paul kid and first overall pick in the 2001 First-Year Player Draft came out of Cretin-Derham Hall High School to play for the team he watched growing up on the other side of the Mississippi River. Mauer played 15 seasons in a Twins uniform from 2004-18, joining Tony Oliva as the only players in club history to reach that particular feat. During that time, the 2009 American League Most Valuable Player was named to six AL All-Star teams, earned five Louisville Slugger Silver Slugger Awards, three Rawlings Gold Glove Awards and became the


only American League catcher to ever win a batting title, doing so three different times in 2006, 2008 and 2009.

The former catcher turned first baseman ranks first on the Twins all-time list in doubles (428) and times on base (3,087); second in games (1,858), hits (2,123) and walks (939); fifth in RBI (923) and 12th in home runs (143). He was selected to the All-Metrodome team in 2009 and was named one of the "50 Greatest Twins" in 2010. Mauer was a finalist for the Roberto Clemente Award for Outstanding Community service four times in his career, along with countless charitable endeavors from Joe and his family. Mauer's number was formally retired on June 15, 2019. He will be inducted to the Twins Hall of Fame on August 5, 2023.

MISCELLANEOUS

MINNESOTA TWINS BALLPARKS

METROPOLITAN STADIUM



- » Construction began on June 20, 1955 and the facility opened in 1956 as the home of the Minneapolis Millers. Total cost of Metropolitan stadium was \$10.3 million.
- » The Twins' first game in Minnesota was played on April 21, 1961, a 5-3 loss to the Washington Senators.
- » The "Met" played host to the All-Star Game on July 13, 1965. The National League beat the American League 6-5.
- » Met Stadium also played host to the 1965 World Series and playoff games vs. Baltimore in 1969 and 1970.
- » A shared facility. Metropolitan Stadium was also the home of the Minnesota Vikings (1961-1981) and Minnesota Kicks (1976-1981).
- Met Stadium hosted many memorable outdoor concerts, including The Beatles in 1965 and The Eagles, Pablo Cruz and the Steve Miller Band in 1978.
- » Jack Kralick and Dean Chance tossed the only two no-hitters by Twins pitchers at Metropolitan Stadium. Kralick's was on August 26, 1962 in a 1-0 win vs. Kansas City and Chance's was on August 6, 1967 in a 2-0 win vs. Boston.
- » On June 9, 1966 vs. Kansas City, the Twins set a major league record by hitting five home runs in one inning (Rich Rollins, Zoilo Versalles, Tony Oliva, Don Mincher and Harmon Killebrew).
- » The longest home run ever hit by a Twin was on June 3, 1967 when Harmon Killebrew hit a 520-foot shot off Lew Burdette of the California Angels.
- While playing at Metropolitan Stadium, Twins players won three MVP Awards (Zoilo Versalles in 1965, Harmon Killebrew in 1969 and Rod Carew in 1977), one Cy Young Award (Jim Perry in 1970), three Rookie of the Year Awards (Tony Oliva in 1964, Rod Carew in 1967 and John Castino in 1979), and one Manager of the Year Award (Sam Mele in 1965).
- » On September 22, 1968, César Tovar became the second player in major league history to play all nine positions in a game. He was also the first position player to start a game on the mound.

"MET" FIRSTS

GAME: April 21, 1961 vs. Washington Senators (WAS 5, MIN 3)

ATTENDANCE: 24.606

GAME TIME TEMP: 63 degrees
PITCHER: Camilo Pascual, Minnesota
BATTER: Marty Keough, Washington (singled)

TWINS BATTER: Zoilo Versalles (popped out)

HIT: Single by Keough, 1st inning RUN: Keough, 1st inning

SINGLE: Keough, 1st inning

DOUBLE: Lenny Green, Minnesota, 6th inning

TRIPLE: Roy Sievers, Chicago White Sox, May 1, 1961

HOME RUN: Dale Long, Washington, 1st inning

GRAND SLAM: Mickey Mantle, Yankees, May 2, 1961, off Pascual

WALK: Danny O'Connell, Washington, 3rd inning STRIKEOUT: Joe McClain, Washington, 3rd inning

STOLEN BASE: Jim Landis, Chicago White Sox, April 30, 1961

WINNING PITCHER: McClain

TWINS WIN: Saturday, April 22, 1961 (MIN 5, WAS 4)

"MET" LASTS

GAME: September 30, 1981 vs. Royals (KC 5, MIN 2)

ATTENDANCE: 15,900

GAME TIME TEMP: 56 degrees **PITCHER:** Fredie Arroyo, Minnesota

BATTER: Roy Smalley, Minnesota (popped out)

TWINS BATTER: Smalley (pop up)

HIT: Single by Gary Ward, Minnesota, 9th inning

RUN: U L Washington, Kansas City, 4th inning

SINGLE: Ward in 9th inning DOUBLE: Washington in 4th inning

TRIPLE: George Brett, Kansas City, September 9, 1981 **HOME RUN:** Clint Hurdle, Kansas City, 4th inning

GRAND SLAM: Lenny Randle, April 27, 1981, off Don Cooper


WALK: Darryl Motley, Kansas City, 9th inning

STRIKEOUT: Ward, 6th inning

STOLEN BASE: Washington, 2nd inning
WINNING PITCHER: Larry Gura, Kansas City
TWINS WIN: Sunday, September 27 (MIN 5, TEX 2)

MINNESOTA TWINS BALLPARKS

HUBERT H HUMPHREY METRODOME



- » Opened April 3, 1982, the Hubert H. Humphrey Metrodome was home to the Twins for 28 years. It was the third domed facility in baseball and remained the only air-supported structure of its kind until its demolition in January of 2014.
- » The Metrodome is the only stadium in the world to play host to the World Series (1987 and 1991), Major League Baseball's All-Star Game (1985), the Super Bowl (XXVI, 1992) and the NCAA Final Four Basketball Tournament (1992 and 2001).
- Construction began on December 20, 1979 and was built by the state of Minnesota at a cost of approximately \$68 million.
- » Field dimensions were 343' down the leftfield line, 385' to the leftfield power alley, 408' to dead centerfield, 367' to the rightfield power alley and 327' down the line in right. The fence from leftfield to centerfield was 7' high (plexiglass was above the left field wall from 1985-94, which made the wall 13' high) and the "baggie" in right field was 23' high, including 16' of plastic tarp installed in 1983.
- » April 14, 1983: Roof deflated due to tear caused by heavy snow.
- » May 4, 1984: Oakland's Dave Kingman hit a ball into one of roof's drainage holes in a fourth inning at-bat. The ball never came down and Kingman was awarded a ground rule double.
- » April 26, 1986: Roof suffered slight tear due to high winds, causing a nine minute delay in the bottom of the seventh inning vs. Colifornia
- » August 29, 1992: A power outage in the third inning caused a 23 minute delay vs. New York.
- » August 5, 2001: A power outage in the area of Minneapolis surrounding the Metrodome caused the air conditioning to shut down, heating the inside of the dome during the game to a temperature of 91 degrees as the Twins fell to the Royals 10-5.
- October 2, 2004: The Twins and Indians were forced to suspend their game after the 11th inning due to a curfew rule in effect for an upcoming University of Minnesota football game.
- » October 2, 2005: Upon the conclusion of his 50th year of broadcasting baseball, the Twins re-named the baseball pressbox "The Herb Carneal Press Box" in honor of their long-time radio broadcaster. Carneal died on April 1, 2007.
- » August 2, 2007: The Twins and Royals postponed their 12:10 p.m. game a day after the Interstate 35W bridge collapse in Minneapolis.
- » October 11, 2009: The Twins lost to the Yankees in the ALDS, marking the club's final game in the Metrodome.
- » December 19, 2013: The Vikings defeated the Lions 14-13 in the final sporting event played in the Metrodome.
- » January 18, 2014: As a portion of the demolition for the Minnesota Vikings' new stadium, the Metrodome roof was deflated. Demolition was completed in April of 2014.

METRODOME FIRSTS

GAME: April 6, 1982 vs. Seattle (SEA 11, MIN 7)

> POSTSEASON GAME: October 7, 1987 (LCS) vs. Detroit

ATTENDANCE: 52.279

GAME TIME TEMP: 70 in/28 out
PITCHER: Pete Redfern, Minnesota
BATTER: Julio Cruz, Seattle (struck out)
TWINS BATTER: Jim Eisenreich (grounded out)

HIT: Solo home run by Dave Engle, Minnesota, 1st inning

RUN: Engle in 1st inning

SINGLE: Jim Maler, Seattle, 3rd inning DOUBLE: Manny Castillo, Seattle, 3rd inning TRIPLE: Gary Gaetti, Minnesota, 2nd inning

HOME RUN: Engle in 1st inning

GRAND SLAM: Gary Ward, May 10, 1982, off Boston's Mike Torrez

WALK: Castillo in 5th inning STRIKEOUT: Cruz in 1st inning STOLEN BASE: Cruz in 5th inning

WINNING PITCHER: Floyd Bannister, Seattle

TWINS WIN: Wednesday, April 7, 1982 (MIN 7, SEA 5)

METRODOME LASTS

GAME: October 6, 2009 vs. Detroit (MIN 6, DET 5; 12 inn.)

> POSTSEASON GAME: October 11, 2009 (ALDS) vs. New York

ATTENDANCE: 54,088

GAME TIME TEMP: 68 in/43 out PITCHER: Fernando Rodney, Detroit BATTER: Alexi Casilla (walk-off single) TWINS BATTER: Casilla (walk-off single)

HIT: Single by Casilla, 12th inning RUN: Carlos Gómez, 12th inning SINGLE: Alexi Casilla, 12th inning

DOUBLE: Brandon Inge, Detroit, 10th inning **TRIPLE:** Michael Cuddyer, 10th inning

HOME RUN: Magglio Ordóñez, Detroit, 8th inning

GRAND SLAM: Delmon Young, October 2, 2009 off Lenny DiNardo

WALK: Delmon Young, 12th inning

STRIKEOUT: Gerald Laird, Detroit, 12th inning STOLEN BASE: Gómez, October 4, 2009

WINNING PITCHER: Bobby Keppel

TWINS WIN: Tuesday, October 6, 2009 (MIN 6, DET 5; 12 inn.)

Regular season only



In 1986, the Minnesota Twins celebrated 25 years of baseball in Minnesota. As part of that celebration, the Twins held a 25th Anniversary Reunion from July 31 to August 3. The weekend began with a banquet in which the Silver Anniversary Team, voted by fans, was announced. The weekend concluded with an Old Timers game, featuring the 1965 World Series Twins against other former Twins, and a pre-game ceremony honoring the Silver Anniversary Team. Fans were treated to a Camera Night in which they were able to take pictures with their favorite former Twins and received a frameable team poster. Below is the 25th Anniversary Team.

| POS | PLAYER | YEARS |
|-----|------------------|---------|
| LF | Bob Allison | 1961-70 |
| CF | César Tovar | 1965-72 |
| RF | Tony Oliva | 1962-76 |
| 3B | John Castino | 1979-84 |
| SS | Zoilo Versalles | 1961-67 |
| 2B | Rod Carew | 1967-78 |
| 1B | Harmon Killebrew | 1961-74 |
| С | Earl Battey | 1961-67 |
| LHP | Jim Kaat | 1961-73 |
| RHP | Camilo Pascual | 1961-66 |
| RP | Al Worthington | 1964-69 |
| MGR | Billy Martin | 1969 |

40TH SEASON ANNIVERSARY ALL-TIME TEAM



In 2000, the Minnesota Twins celebrated 40 years of baseball in Minnesota. As part of that celebration, the Twins announced the Twins All-Time Team as part of the ballclub's 40th Season Celebration.

Voting for the Twins All-Time Team was split into three phases to include the fans, Upper Midwest media and former Twins players and coaches. Each group's vote counted one-third toward the final balloting results with the top vote recipients at each position automatically being named to the team. The All-Time Team selection committee reserved the right to name additional players to the final roster based upon overall vote totals.

The All-Time Team took part in an on-field pre-game ceremony on August 12, 2000 and a poster depicting the All-Time Team was given to the first 10,000 fans in attendance, courtesy of the *Star Tribune*.

A total of 93 Twins players and managers were featured on the All-Time Team ballot, which included categories for manager, catcher, first base, second base, third base, shortstop, outfield, right-handed starting pitcher, left-handed starting pitcher, relief pitcher, designated hitter, pinch hitter and utility player.

The Minnesota Twins 40th Season All-Time Team is comprised of 22 members, including 10 members of the club's 25th Anniversary Team: catcher Earl Battey, first baseman Harmon Killebrew, second baseman Rod Carew, shortstop Zoilo Versalles, leftfielder Bob Allison, centerfielder César Tovar, rightfielder Tony Oliva, right-handed pitcher Camilo Pascual, left-handed pitcher Jim Kaat and relief pitcher Al Worthington. The Minnesota Twins 40th Season Anniversary All-Time Team is listed below:

| POS | PLAYER | YEARS | POS | PLAYER | YEARS |
|-----|------------------|---------|------|----------------|----------------|
| MGR | Tom Kelly | 1986-01 | RHP | Bert Blyleven | 1970-76, 85-88 |
| C | Earl Battey | 1961-67 | | Jim Perry | 1963-72 |
| 1B | Kent Hrbek | 1981-94 | | Camilo Pascual | 1961-66 |
| 2B | Rod Carew | 1967-78 | LHP | Jim Kaat | 1961-73 |
| 3B | Harmon Killebrew | 1961-74 | | Frank Viola | 1982-89 |
| | Gary Gaetti | 1981-90 | RP | Rick Aguilera | 1989-99 |
| SS | Greg Gagne | 1983-92 | | Jeff Reardon | 1987-89 |
| | Zoilo Versalles | 1961-67 | | Al Worthington | 1964-69 |
| 0F | Bob Allison | 1961-70 | DH | Paul Molitor | 1996-98 |
| | Tony Oliva | 1962-76 | PH | Randy Bush | 1982-93 |
| | Kirby Puckett | 1984-95 | UTIL | César Tovar | 1965-72 |





ALL-METRODOME TEAM

In 2009, the Minnesota Twins celebrated the final season in the Hubert H. Humphrey Metrodome. As part of that celebration, the Twins held a "Farewell To The Metrodome" weekend and announced the All-Metrodome Team.

Voting for the Twins All-Metrodome Team was split into three phases, including the fans, the Upper Midwest media and a veterans' committee made up of Twins alumni, front office representatives and team historians. In total, more than 100,000 votes were cast by the fans at www.twinsbaseball.com.

The All-Metrodome team took part in an on-field ceremony following the Twins' final scheduled regular season home game on October 4, 2009 vs. the Kansas City Royals. Below are the players that made up the Twins All-Metrodome Team:

| POS | PLAYER | YEARS | POS | PLAYER | YEARS |
|-----|----------------|-----------|-----|-----------------|-----------|
| SP | Bert Blyleven | 1985-89 | 2B | Chuck Knoblauch | 1991-97 |
| SP | Brad Radke | 1995-2006 | SS | Greg Gagne | 1983-92 |
| SP | Johan Santana | 2000-07 | 3B | Gary Gaetti | 1982-90 |
| SP | Frank Viola | 1982-89 | LF | Dan Gladden | 1987-91 |
| RP | Rick Aguilera | 1989-99 | CF | Torii Hunter | 1998-2007 |
| RP | Joe Nathan | 2004-09 | CF | Kirby Puckett | 1984-95 |
| C | Joe Mauer | 2004-09 | RF | Tom Brunansky | 1982-88 |
| 1B | Ken Hrbek | 1982-94 | DH | Paul Molitor | 1996-98 |
| 1B | Justin Morneau | 2003-09 | MGR | Tom Kelly | 1986-2001 |

ALL-TIME METRODOME LEADERS -

| STAT | PLAYER | YEARS | TOTAL | STAT | PLAYER | YEARS | TOTAL |
|---------|---------------|---------|-------|------------|----------------|----------------|---------|
| Games | Kirby Puckett | 1984-95 | 914 | Wins | Brad Radke | 1995-2006 | 85 |
| At-Bats | Kirby Puckett | 1984-95 | 3,689 | Win % | Johan Santana | 2000-07 | .676 |
| Hits | Kirby Puckett | 1984-95 | 1,269 | Saves | Joe Nathan | 2004-09 | 125 |
| Runs | Kirby Puckett | 1984-95 | 626 | Games | Eddie Guardado | 1993-2003, '08 | 328 |
| 2B | Kirby Puckett | 1984-95 | 239 | Starts | Brad Radke | 1995-2006 | 197 |
| 3B | Kirby Puckett | 1984-95 | 38 | CG | Frank Viola | 1982-89 | 28 |
| HR | Kent Hrbek | 1982-94 | 156 | IP | Brad Radke | 1995-2006 | 1,309.1 |
| RBI | Kent Hrbek | 1982-94 | 623 | Strikeouts | Brad Radke | 1995-2006 | 839 |
| BB | Kent Hrbek | 1982-94 | 438 | ERA | Joe Nathan | 2004-09 | 1.86 |
| AVG | Kirby Puckett | 1984-95 | .344 | 1 | | | |





On December 11, 2018, U.S. Bank Stadium unveiled a new plaque on the southwest corner of the stadium's concourse, displaying the original location of the Hubert H. Humphrey Metrodome home plate. Pictured right are (from left to right): University of Minnesota Baseball Coach John Anderson, Kent Hrbek, Tom Kelly and Dave St. Peter. Photo Courtesy of U.S. Bank Stadium/Minnesota Vikings



50 GREATEST TWINS

In 2010, the Minnesota Twins celebrated 50 years of baseball in Minnesota. As part of that celebration, the Twins announced the "50 Greatest Twins." The 50 Greatest Twins were voted upon by local media and Twins historians. The team was introduced as part of the Twins 50th Anniversary Weekend in an on-field pre-game ceremony on September 3, 2010. Former Twins shortstop Greg Gagne, one of the 50 Greatest Twins, was inducted into the Twins Hall of Fame on September 4. Finally, members of the 50 Greatest Twins and local Twins alumni gathered to play the first ever Twins Legends Game on September 5. Below is a complete list of the 50 Greatest Minnesota Twins:

| POSITION | PLAYER | YEARS | | POSITION | PLAYER | YEARS |
|------------------|--------------------|----------------|---|-------------------|-----------------|--------------|
| Pitcher | Rick Aguilera | 1989-99 | 1 | Outfield/Infield | Gene Larkin | 1987-93 |
| Outfield | Bob Allison | 1961-70 | | Manager | Billy Martin | 1969 |
| Catcher | Earl Battey | 1961-67 | | Manager | Gene Mauch | 1976-80 |
| Pitcher | Bert Blyleven | 1970-76, 85-88 | | Catcher | Joe Mauer | 2004-Present |
| Outfield | Lyman Bostock | 1975-77 | | Manager | Sam Mele | 1961-67 |
| Outfield | Tom Brunansky | 1982-88 | | Designated Hitter | Paul Molitor | 1996-98 |
| Infield | Rod Carew | 1967-78 | | First Base | Justin Morneau | 2003-13 |
| Infield | John Castino | 1979-84 | | Pitcher | Jack Morris | 1991 |
| Outfield/Infield | Michael Cuddyer | 2001-11 | | Pitcher | Joe Nathan | 2004-09 |
| Third Base | Gary Gaetti | 1981-90 | | Outfield | Tony Oliva | 1962-76 |
| Shortstop | Greg Gagne | 1983-92 | | Pitcher | Camilo Pascual | 1961-66 |
| Manager/Coach | Ron Gardenhire | 1991-2014 | | Pitcher | Jim Perry | 1963-72 |
| Outfield | Dan Gladden | 1987-91 | | Outfield | Kirby Puckett | 1984-95 |
| Pitcher | Dave Goltz | 1972-79 | | Manager | Frank Quilici | 1972-75 |
| Pitcher | Jim "Mudcat" Grant | 1964-67 | | Pitcher | Brad Radke | 1995-2006 |
| Pitcher | Eddie Guardado | 1993-2003, 08 | | Pitcher | Jeff Reardon | 1987-89 |
| Outfield | Larry Hisle | 1973-77 | | Pitcher | Johan Santana | 2000-07 |
| First Base | Kent Hrbek | 1981-94 | | Infield | Roy Smalley | 1976-87 |
| Outfield | Torii Hunter | 1997-2007, '15 | | Coach | Rick Stelmaszek | 1981-2012 |
| Pitcher | Jim Kaat | 1961-73 | | Pitcher | Kevin Tapani | 1989-95 |
| Manager | Tom Kelly | 1986-01 | | Utility | César Tovar | 1965-72 |
| Third Base | Harmon Killebrew | 1961-74 | | Infield | Zoilo Versalles | 1961-67 |
| Second Base | Chuck Knoblauch | 1991-97 | | Pitcher | Frank Viola | 1982-89 |
| Pitcher | Jerry Koosman | 1979-81 | | Outfield/DH | Dave Winfield | 1993-94 |
| Third Base | Corey Koskie | 1998-2004 | I | Pitcher | Al Worthington | 1964-69 |

TWING RROADCAGT TEAMS

| | TWI | NS B | ROADCAST TEA | MS | |
|-------|---|-------|---|-------|---|
| 1961: | WCCO & WTCN-TV — Ray Scott, Herb Carneal, Bob Wolff, | 1987: | WCCO — Carneal, John Gordon, John Rooney | 2009: | TRN — Gordon, Gladden, Morris, Atteberry |
| 1962: | Halsey Hall WCCO & WTCN-TV — | | KMSP-TV — Killebrew, Rooney, Gordon | | FSN — Bremer, Blyleven |
| 1963: | Scott, Carneal, Hall WCCO & WTCN-TV — | | TWINSVISION — Bremer, Quilici | 2010: | TIBN — Gordon, Gladden, Morris, Atteberry |
| | Scott, Carneal, Hall | 1988: | WCCO— | | FSN — |
| 1964: | WCCO & WTCN-TV — Scott, Carneal, Hall | | Carneal, Gordon KMSP-TV — | | Bremer, Blyleven SPANISH RADIO— |
| 1965: | WCCO & WTCN-TV — Scott, Carneal, Hall | | Robinson, Jim Kaat TWINSVISION — | 2011: | Alfonso Fernandez, Tony Oliva TIBN — |
| 1966: | WCCO & WTCN-TV — | | Bremer, Killebrew | | Gordon, Gladden, Morris, Atteberry, Kurtz, Robinson |
| 1967: | Scott, Carneal, Hall WCCO & WTCN-TV — | 1989: | WCCO — Carneal, Gordon | | FSN — |
| | Scott, Carneal, Merle Harmon, Hall | | WCCO-TV/MSC — | | Bremer, Blyleven SPANISH RADIO— |
| 1968: | WCCO & WTCN-TV — Scott, Carneal, Harmon, Hall | 1990: | Robinson, Kaat, Bremer WCCO— | 2012: | Fernandez, Oliva TIBN — |
| 1969: | WCCO & WTCN-TV — Carneal, Harmon, Hall | | Carneal, Gordon WCCO-TV/MSC — | 2012. | Cory Provus, Gladden, Atteberry |
| 1970: | WCCO — Carneal, Ray Christensen, | 1001 | Robinson, Kaat, Bremer | | FSN — Bremer, Blyleven, Ron Coomer, Roy Smalley |
| | Al Shaver, Hall | 1991: | WCCO — Carneal, Gordon | | SPANISH RADIO— Fernandez, Oliva |
| | WTCN-TV — Carneal, Frank Buetel, Hall | | WCCO-TV/MSC — Robinson, Kaat, Bremer | 2013: | TIBN — Provus, Gladden, Atteberry |
| 1971: | WCCO — | 1992: | WCCO— | | FSN — |
| | Carneal, Christensen, Hall WTCN-TV — | | Carneal, Gordon WCCO-TV/MSC — | | Bremer, Blyleven, Coomer, Smalley, Morris SPANISH RADIO— |
| 1972: | Buetel, Bob Allison, Hall WCCO — | 1993: | Robinson, Kaat, Bremer, Tom Mee WCCO — | 2014: | Fernandez, Oliva TIBN — |
| 1072. | Carneal, Christensen, Hall | 1000. | Carneal, Gordon, Jim Powell | 2011 | Provus, Gladden, Atteberry |
| | WTCN-TV — Buetel, Lynn Faris, Hall | | WCCO-TV/MSC — Kaat, Bremer, George Frazier, Mee | | FSN — Bremer, Blyleven, Morris, Smalley |
| 1973: | WCCO — Carneal, Christensen | 1994: | WCCO — Carneal, Gordon, Powell | | SPANISH RADIO— Fernandez, Oliva |
| | WCCO-TV — | | WCCO-TV/MSC — | 2015: | TIBN — Provus, Gladden, Atteberry |
| 1974: | Scott, Ralph Fritz WCCO — | | Bremer, Al Newman, Tommy John, Bob Carpenter, Chad Hartman | | FSN — |
| | Carneal, Larry Calton WCCO-TV — | 1995: | WCCO — Carneal, Gordon | | Bremer, Blyleven, Morris, Smalley SPANISH RADIO— |
| 1075 | Fritz, Calton | | WCCO-TV/MSC — | 2016: | Fernandez, Oliva TIBN — |
| 1975: | WCCO — Carneal, Calton | | Bremer, John, Hartman, Gene Larkin, Bert Blyleven, Kent Hrbek, Ryan Lefebvre | | Provus, Gladden, Atteberry FSN — |
| | WTCN-TV — Scott, Calton, Joe Boyle | 1996: | WCCO — Carneal, Gordon, Lefebvre | | Bremer, Blyleven, Morris, Smalley |
| 1976: | WCCO — Carneal, Frank Quilici | | WCCO-TV/MSC— | | SPANISH RADIO— Fernandez, Oliva |
| | WTCN-TV — | 1997: | Bremer, John, Blyleven, Lefebvre WCCO — | 2017: | TIBN — Provus, Gladden, Atteberry |
| 1977: | Boyle, Harmon Killebrew WCCO — | | Carneal, Gordon, Lefebvre WCCO-TV/MSC — | | FSN — |
| | Carneal, Quilici WTCN-TV — | 1998: | Bremer, Blyleven, Lefebvre WCCO — | | Bremer, Blyleven, Morris, Smalley, LaTroy Hawkins, Torii Hunter |
| | Boyle, Killebrew | 1990: | Carneal, Gordon, Lefebvre | | SPANISH RADIO— Fernandez, Oliva |
| 1978: | WCCO — Carneal, Joe McConnell | | KMSP-TV/MSC — Bremer, Blyleven, Lefebvre | 2018: | TIBN — Provus, Gladden, Atteberry |
| | WTCN-TV — Boyle, Killebrew | 1999: | WCCO — Carneal, Gordon, Anthony LaPanta | | FSN — |
| 1979: | WCCO — | | KMSP-TV/MSC — | | Bremer, Blyleven, Hawkins, Hunter, Justin Morneau, Morris, Smalley |
| | Carneal, McConnell KMSP-TV — | 2000: | Bremer, Blyleven, Paul Molitor WCCO — | | SPANISH RADIO— Fernandez, Oliva |
| 1980: | Bob Kurtz, Larry Osterman, Killebrew WCCO — | | Carneal, Gordon, Dan Gladden KMSP-TV/MSC — | 2019: | TIBN — Provus, Gladden, Atteberry |
| 1300. | Carneal, Quilici | | Bremer, Blyleven | | FSN — |
| | KMSP-TV — Kurtz, Osterman | 2001: | WCCO — Carneal, Gordon, Gladden | | Bremer, Blyleven, Hawkins, Kaat, Morneau, Morris, Smalley |
| 1981: | WCCO — Carneal, Quilici | | KMSP-TV/MSC — Bremer, Blyleven | | SPANISH RADIO— Fernandez, Oliva |
| | KMSP-TV — | 2002: | WCCO — | 2020: | TIBN — Provus, Gladden, Atteberry |
| 1982: | Kurtz, Osterman WCCO — | | Carneal, Gordon, Gladden FSN — | | FSN — |
| | Carneal, Quilici KMSP-TV — | 2003: | Bremer, Blyleven WCCO — | | Bremer, Blyleven, Hawkins, Kaat, Morneau, Morris, Smalley |
| 1002 | Kurtz, Osterman | 2000. | Carneal, Gordon, Gladden | | SPANISH RADIO— Fernandez, Oliva |
| 1983: | WCCO — Carneal, Tim Moreland, Ron Weber, | | FSN — Bremer, Blyleven | 2021: | TIBN — Provus, Gladden, Atteberry |
| | Pat Hughes KMSP-TV — | 2004: | WCCO — Carneal, Gordon, Gladden | | Bally Sports North — |
| | Kurtz, Osterman SPECTRUM SPORTS — | | Victory Sports — Bremer, Blyleven | | Bremer, Hawkins, Kaat, Morneau, Smalley, |
| | Dick Bremer, Hughes | 2005: | WCCO — | | SPANISH RADIO— Fernandez, Oliva |
| 1984: | WCCO — Carneal, Joe Angel | | Carneal, Gordon, Gladden FSN — | 2022: | TIBN — Provus, Gladden, Atteberry |
| | KMSP-TV — Kurtz. Ted Robinson | 2006: | Bremer, Blyleven WCCO — | | Bally Sports North — |
| | SPECTRUM SPORTS — | 2006: | Carneal, Gordon, Gladden | | Bremer, Hawkins, Kaat Morneau, Perkins, Smalley |
| 1985: | Bremer, Killebrew WCCO — | | FSN — Bremer, Blyleven | | SPANISH RADIO— Fernandez, Oliva |
| | Carneal, Angel | 2007: | TRN — | 2023: | TIBN — |
| | KMSP-TV — Kurtz, Killebrew | | Gordon, Gladden, Jack Morris, Kris Atteberry FSN — | | Provus, Gladden, Atteberry Bally Sports North — |
| | SPECTRUM SPORTS — Bremer, Killebrew | 2008: | Bremer, Blyleven TRN — | | Bremer, Hawkins Morneau, Perkins, Smalley |
| 1986: | WCCO — Carneal, Angel | | Gordon, Gladden, Morris, Atteberry FSN — | | SPANISH RADIO— Fernandez, Oliva |
| 516 🔥 | KMSP-TV — | | Bremer. Blvleven | | |
| //\ | Kurtz, Killebrew | | | | |





TREASURE ISLAND **BASEBALL NETWORK**



2023 marks the 17th season that the Minnesota Twins control their radio broadcast rights. More than 80 stations in the fivestate area carry Twins games and comprise the Treasure Island Baseball Network. In the Minneapolis-St. Paul market, the Twins can be heard on News Talk 830 WCCO, KMNB 102.9 FM The Wolf and streamed on the Audacy app. In 2022, the geo-fence for that live stream was expanded to include the entirety of Twins Territory. The live stream is available for no charge through the Audacy app. website and via smart speakers. Prior to the 2020 season, the Twins and Audacy added a FM simulcast of Twins Baseball on the 100,000 watt 102.9 The Wolf. The move back to 'CCO and Audacy in 2018 marked the return to their original broadcast partner, the Twins home for their first 47 years. The Twins were broadcasted on Go 96.3 for five seasons from 2013-17 and ESPN 1500 for six seasons from 2007-12.

The Twins employ an in-house production team that produces the game broadcasts including pre-game and post-game shows that air on network affiliates. In addition, the network team produces "Inside Twins" that airs Wednesday nights throughout the offseason hosted by pre- and postgame host Kris Atteberry. During the season, fans across Twins Territory can listen to "Inside Twins" which airs prior to Sunday pregame shows and features Twins President of Baseball Operations Derek Falvey, General Manager Thad Levine, Twins Manager Rocco Baldelli and other front office staff. This show runs all season and gives fans access into the inner workings of Twins baseball as well as a glimpse through the eyes of the Manager.

In 2007 the Twins, in partnership with the Minnesota News Network, assumed control and development of the Twins Radio Network with Treasure Island Resort & Casino, becoming the firstever naming rights partner for the network in 2010. Historically, the Treasure Island Baseball Network has been one of the largest in all of Major League Baseball with hometown radio partners bringing Twins baseball to fans across five states.

The Twins also broadcast 50 games in Spanish. Alfonso Fernandez begins his 18th season as play-by-play voice, with Hall of Famer Tony Oliva as the analyst. Games in Spanish can be heard via a stream on twinsbeisbol.com simply by signing in with a free MLB account and is also carried on the SAP channel during Bally Sports North's broadcasts.

John Gordon Award — Twins Radio Affiliate of the Year

Named after legendary Twins broadcaster, John Gordon, this honor is awarded annually to the Twins radio affiliate that demonstrates the best of Twins Territory in its commitment to the Minnesota Twins and its community.

2012 -- KMGM in Montevideo, MN 2016 -- WYRQ in Little Falls, MN 2013 -- WELY in Ely, MN 2017 -- KFGO in Fargo, ND 2014 -- KROC in Rochester, MN 2018 -- KTOE in Mankato, MN 2015 -- WJON in St. Cloud, MN 2019 -- WCMP in Pine City, MN

2021 -- WMOZ in Moose Lake, MN 2022 -- KARP/KGLB in Dassel/Glencoe, MN

2020 -- KNUJ in New Ulm, MN

| | | TREASU | RE ISLAN | D BAS | EBALL NETV | /ORK | | |
|--------------------|---------|--------------|-------------------|--------------------|--------------------------|-----------------------|-----------|-----------------|
| CITY MINNESOTA- | STATION | | | STATION KMHL-AM | ON DIAL 1400/101.7 FM | CITY NORTH DAKOTA- | STATION | ON DIAL |
| Twin Cities | WCCO-AM | | | KMGM-FM | 105.5 | Bismarck | KXMR AM | 710 |
| | KMNB-FM | 102.9 | Moose Lake | WMOZ-FM | 106.9 | Devils Lake | KDLR-AM | 1240/99.7 FM |
| Aitkin | KKIN-FM | 94.3 | Morris | KMRS-AM | 1230/107.7 FM | Dickinson | KLTC-AM | 1460 |
| Albert Lea | KATE-AM | | | KCHK-AM | 1350/106.7 FM | Fargo | KFGO-AM | 790/94.1 FM |
| Alexandria | KULO-FM | | | KNUJ-AM | 860/97.3 FM | | KFGO-FM | 104.7 FM |
| Austin | KAUS-AM | | | KYMN-AM | 1080/95.1 FM | Grand Forks | KNOX-AM | 1310/107.9 FM |
| Bagley/Fosston | | | | KDIO-AM | 1350/94.5 FM | | | 103.3 FM |
| Bemidii | KBUN-AM | | Owatonna | KRFO-AM | 1390/94.7 FM | Jamestown | KQDJ-AM | 1400/107.1 FI |
| Benson | KBMO-AM | | | KDKK-FM | 97.5 FM | Mayville | KMAV-FM | 105.5 |
| Blackduck | KBUN-FM | | | WCMP-FM | | Minot | KCJB AM | 910 |
| Brainerd | KUAL-FM | | | KFIL-FM | 103.1 | Valley City | KOVC-AM | 1490/96.3 FM |
| Crookston | KROX-AM | | | KWNG-FM | 105.9 | Wahpeton | KBMW-AM | 1450/94.3 FM |
| 0.00 | | | | KROC-AM | 1340/96.9 FM | ···anpoton | | |
| Detroit Lakes | KDLM-AM | | | WJON-AM | 1240/95.3 FM | SOUTH DAKOTA: | | |
| 201.011 201.00 | | | | KNUJ-FM | 107.3 | Aberdeen | KGIM-AM | 1420 |
| Duluth | KDAL-AM | | Thief River Falls | | 1230/93.3 FM | Huron | KOKK-AM | 1210/105.1 FN |
| Eveleth | KRBT-AM | | | WBHA-AM | 1190/99.7 FM | Pierre | KGFX-AM | 1060/103.1FM |
| Fairmont | KSUM-AM | | | KWAD-AM | 920/101.7 FM | | | 107.1 FM |
| Fergus Falls | KBRF-AM | | | KDJS-AM | 1590/105.7 FM | Sioux Falls | KSOO-AM | 1000/102.3 FI |
| Glencoe | KGLB-AM | | | KDOM-AM | 1580 | Watertown | KWAT-AM | 950 |
| Glenwood | KMGK-FM | | | KDOM-FM | 103.1 FM | Yankton | WNAX-AM | 570/96.9 FM |
| Grand Rapids | KOZY-AM | | | KWNO-AM | 1230/98.7 FM | ramiton | THIRD THE | 070700.01111 |
| Hibbing | WMFG-AM | | | KWOA-AM | 730/100.3 FM | WISCONSIN: | | |
| Int'l Falls | KGHS-AM | 1230/95.3 FM | Workington | MITON AIII | 700/100.01111 | Eau Claire | WBIZ-AM | 1400/98.7 FM |
| Little Falls | WYRQ-FM | | IOWA: | | | Luu Giuli G | HDIE-MIII | 1 100/00.7 1 11 |
| Mankato | KTOE-AM | | | KBGG-AM | 1700/101.3 FM | | | |
| | ve mill | | | KGLO-AM | 1300 | | | |
| | | | | KICD-AM | 1240/102.5 FM | | | |



TWINS 2023 RADIO BROADCASTERS



CORY PROVUS

Cory Provus joined the Twins radio broadcast team in 2012, sharing play-by-play and analyst duties for all regular, postseason and spring training broadcasts. Provus, 44, is a three-time winner (2015, 2020 & 2022) of the Minnesota Sportscaster of the Year by the National Sports Media Association. Prior to joining the Twins, Provus spent the previous three seasons (2009-11) in Milwaukee, where he did play-by-play with Hall of Famer Bob Uecker on WTMJ-AM and the Brewers Radio Network.

The Chicago native began his MLB broadcast career in 2007 as the Cubs pre- and post-game show host. He also handled play-by-play duties, backing up Pat Hughes during games and anchored the morning and afternoon drive sportscasts as a reporter for WGN-AM in Chicago. In the offseason, Provus broadcasts college football and basketball for Big Ten Network and FS1.

In June of 2006, Provus was named the voice of the University of Alabama-Birmingham Blazers, where he handled radio play-by-play for UAB football, men's basketball and baseball. While at UAB, he was named the 2006 Radio Sportscaster of the Year by the Alabama Broadcasters Association.

Provus also has various experience hosting studio shows, managing production and doing play-by-play for various International Sports Properties. He handled play-by-play for the Conference USA Football Championship Game, the ACC Men's Basketball Tournament and various play-by-play duties for Georgia Tech, Wake Forest and Virginia Tech baseball, football and basketball.

A graduate of the S.I. Newhouse School of Public Communications at Syracuse University, Provus also worked at WAER-FM in Syracuse from 1996-2000, handling radio play-by-play and acting as studio host for Orange football, basketball and lacrosse. Provus, his wife, Dana, son, Cooper (6/3/13) and daughter, Mia (10/24/15), make their home in Minnetonka, MN. Provus proudly serves as a spokesperson for the local nonprofit Roots for the Home Team. "Roots" partners with youth garden programs in ethnically diverse areas of the Twin Cities.



DAN GLADDEN PLAY-BY-PLAY/ANALYST

Former Twin Dan Gladden enters his 25th year in the Twins radio broadcast booth and his 21st as a full-time analyst. Gladden played in the major leagues for 11 years and retired from professional baseball following the 1994 season. He finished his career batting .270 with 203 doubles, 40 triples, 74 home runs, 446 RBI and 222 stolen bases in 1,197 games.

He made his big league debut in 1983 with the San Francisco Giants, with whom he played for three seasons, and was named to both Topps and *Baseball Digest* All-Rookie teams in 1984. He was acquired along with pitcher David Blakely by Minnesota in exchange for pitchers Jose Dominguez, Bryan Hickerson and Ray Velasquez on

March 31, 1987 and spent five years with the Twins before signing as a free agent with Detroit in 1992. He spent his last year in professional baseball playing for the Yomiuri Giants of the Japan Central League in 1994. From there, Gladden was a major league advance scout for the Colorado Rockies from 1996-98 and a minor league roving instructor for San Francisco in 1999.

Gladden was inducted to the Twins Hall of Fame as part of the Class of 2022, and was a key ingredient in the Twins 1987 and 1991 World Championship teams. His grand slam in Game 1 of the 1987 Series vs. St. Louis capped a seven-run fourth inning and he scored the game-winning run in the 10th inning in Game 7 of the 1991 Series vs. Atlanta.

Dan and his wife, Janice, make their home in Eden Prairie, MN. His daughter Ashley is married to Joe Gaetti, son of Twins Hall of Famer Gary Gaetti, and lives in Minnesota with their two children, Luca and Malone. Daughter Whitney currently also lives in Minnesota with son, Maxwell.



KRIS ATTEBERRY

Kris Atteberry begins his 17th season hosting the Pregame Lineup Card and Postgame Download on the Twins Radio Network as well as providing play-by-play and analysis for select games. Kris has also called men's and women's college basketball on CBS Sports Network.

Kris joined the Twins after spending five summers (2002-06) calling games on radio and television for the St. Paul Saints. Prior to joining the Saints, Kris spent three seasons as the lead broadcaster for the Sioux Falls Canaries. Additionally, he has broadcast men's basketball at Cal State Fullerton, as well as basketball, volleyball and baseball at Pepperdine

University. From 2002 to 2006 he served as the voice of Montana State football and basketball, twice earning Montana Sportscaster of the Year accolades. Atteberry, 48, is a native of Bozeman, MT and a 1996 graduate of Stanford University where, in addition to earning a degree in English Literature, he was awarded a National Association of Athletic Directors post-graduate scholarship for his broadcast work with Cardinal athletics. Kris, his wife, Jennifer, and daughter, Jessica, reside in southwest Minneapolis.

TREASURE ISLAND BASEBALL NETWORK PRODUCTION CREW

 Executive Producer
 Mark Genosky
 Director of Broadcast
 Andrew Halverson

 Venue Engineer/Director
 Kyle Hammer
 Spanish Broadcast Engineer
 Blake LaBarre

SPANISH LANGUAGE RADIO BROADCAST



The Twins will broadcast 50 Spanish language games through a stream on the homepage of Twinsbeisbol. com. In addition to the stream, these broadcasts will be transmitted via SAP (secondary audio program) on the Twins television partner Bally Sports North. The Twins, who were the first professional sports team in the Twin Cities market

to broadcast games in Spanish, return Hall of Famer and color analyst Tony Oliva, and play-by-play announcer Alfonso Fernandez, to the broadcast booth for their 18th season together. All 50 games will include a 15 minute pre- and post-game show.



ALFONSO FERNANDEZ

SPANISH RADIO, PLAY-BY-PLAY

Fernandez begins his 18th season in 2023 with the Minnesota Twins serving as the Spanish play-by-play

Fernandez also served as the Spanish broadcast voice for the Minnesota Timberwolves from 2005-15. Fernandez has called the action in Spanish for five other professional sports teams including the Minnesota Vikings (2005-09), the Los Angeles Clippers (1993-95), the Los Angeles Lakers (1988-90) and the Los Angeles Rams (1987-91).

He was the first to broadcast basketball in Spanish in the Los Angeles area and has spent 33 years behind the microphone. Fernandez and his wife, Rosalia, daughter, Angela, and son, Jared, make their home in Apple Valley, MN.



TONY OLIVA SPANISH RADIO, ANALYST

Pedro 'Tony' Oliva Jr., or 'Tony-O' to those who followed his 24-year career as a Twins player and coach, was a man who seemed to excel in all aspects of the game. He could hit for power and average, run, field and throw, and his versatility made him one of the most feared hitters of his day. He was inducted to the National Baseball Hall of Fame on July 24, 2022.

Tony-O collected 1,917 hits and retired with a .304 career average. He is the only player to win batting titles in his first two seasons and was the winner of three in his 15-year career. His prowess as a hitter was demonstrated in the fact that he led the league in hits five times, and his 220 career home runs rank fourth all-time among Twins.

Oliva, the 1964 American League Rookie of the Year, began his coaching career in 1976. He also works as a hitting instructor in the Twins minor league system and scouts for the club. He had his number 6 retired July 14, 1991 and was selected to the Twins 25th Anniversary Team in 1986 and the 40th Season Anniversary All-Time Team in 2000. He was inducted into the Twins Hall of Fame on August 12, 2000, and was named one of the "50 Greatest Twins" in 2010. In 2013, he became the eighth ever recipient of the Herb Carneal Lifetime Achievement Award.



TWINS 2023 TELEVISION BROADCASTERS



DICK BREMER TWINS TELEVISION, PLAY-BY-PLAY

The 2023 season will be Dick Bremer's 40th season as a broadcaster for the Twins. The Minnesota native graduated from St. Cloud State University in 1978. Following his graduation he worked for three years in Cedar Rapids, IA as a sportscaster for WMT-Radio and TV (now KGAN-TV). While there, he began his play-by-play career doing University of lowa basketball for two years.

He was named weekend sportscaster at WTCN-TV (now KARE-11) in 1981. After two years, he left to begin his Twins play-by-play career with Spectrum Sports in 1983. He remained there until 1985, while also doing Minnesota North Stars games. He rejoined the Twins broadcast team in 1987 and has remained there working

for Twinsvision, Midwest Sports Channel and Bally Sports North. In 2013, Dick was the recipient of the Silver Circle Emmy for Broadcast Excellence and inducted into the Minnesota Museum of Broadcasting Hall of Fame.

Throughout his career, he has also done Minnesota Vikings preseason football, University of Minnesota men's hockey, football and basketball, Big Ten basketball, and the Minnesota State High School League's football and girls' and boys' basketball tournaments.

Dick and his wife, Heidi, make their home in St. Michael, MN. His son, Erik, is a broadcaster for the Double-A Pensacola Blue Wahoos (Miami Marlins affiliate) and his daughter, Hannah, is a marketing manager in the Twin Cities.

LATROY HAWKINS

TWINS TELEVISION, COLOR ANALYST

See page 48

JUSTIN MORNEAU TWINS TELEVISION, GOLOR ANALYST

See pages 48 & 509



ROY SMALLEY TWINS TELEVISION, GOLOR ANALYST

The 2023 season will be Roy Smalley's 21st season overall in some capacity with the Twins television broadcasts. Smalley played in the major leagues for 13 years, including 10 seasons for the Twins, from 1976-82 and '85-87. He was a part of the Twins first World Championship team in 1987 and named to the AL All-Star team in 1979.

Smalley also played at the major league level with Texas, New York-AL and Chicago-AL. As a Twin, he hit .262 with 1,046 hits, 184 doubles, 21 triples, 110 home runs, 485 RBI and 551 runs scored in 1,148 games and ranks near the top of many all-time Twins offensive categories. The Los Angeles, CA native played collegiately at the University of Southern California and was inducted into the USC Athletic Hall of Fame in 2007 and the

College Baseball Hall of Fame in 2013.

Smalley currently makes his home in Edina, MN and is Senior Vice President, Portfolio Manager at Morgan Stanley Wealth Management. He serves as President on the Board of Directors for the nonprofit organization Pitch In For Baseball and is an advocate for the Boys & Girls Clubs of the Twin Cities.



GLEN PERKINS

TWINS TELEVISION, PRE AND POST GAME ANALYST/COLOR ANALYST

The 2023 season will mark Minnesota native Perkins' fifth season in a broadcasting role for the Twins, after beginning as a pre and post game analyst in 2019. He is slated to serve both in that role and as a color analyst for select Twins television broadcasts in 2023.

The St. Paul native was selected by the Twins in the first round (22nd overall) of the 2004 First-Year Player Daft out of the University of Minnesota. The southpaw made his major league debut on September 2,2006 and spent his entire 12-year career with the Twins, going 35-25 with a 3.88 ERA (624.1 IP, 269 ER), 120 saves, 158 walks and 504 strikeouts in 409 games (44 starts). He ranks among the club's all-time pitching leaders in saves (3rd),

games finished (228, 5th) and games played (6th).

Perkins is one of eight players in Twins history to spend their entire career (min. 10 years played) with the club. He was also a three-time All-Star (2013-15) and earned the save in the American League's 5-3 win in the 2014 MLB All-Star Game at Target Field.

| Producers | Rick Palermo, John Stroh, Craig Rothberg |
|------------------------|--|
| Directors | Matt Gangl, Matt Laaksonen |
| Pre/Post Game Producer | Jordan Austin, Halley Harris |
| Pre/Post Game Host | Anthony LaPanta, Katie Storm |
| Sideline Reporters | Marney Gellner, Audra Martin |
| | Tim Laudner, Roy Smalley, Glen Perkins |
| Graphics | Mike Mee, Tom Mee |

MINNESOTA TWINS MEDIA POLICIES

This is an abbreviated version of the Twins' media policies for the 2023 regular season; for the club's full policies, please visit the Twins' club content page on the MLB Credentials Portal, credentials.mlb.com, or contact the Twins directly.

CREDENTIALS

Full season credentials will be issued for 2023 regular season games at Target Field to media who will cover 70 percent of Twins home games. BBWAAC ards and Gold Cards will be accepted for the 2023 season; cardholders are not required to notify the Twins in advance but are asked to do so. Daily credentials are also available and single-day credential requests must be submitted online through credentials. mlb.com at least 24 hours ahead of the requested date. No other credential requests will be accepted, via email or otherwise. The application deadline for each day will be 5:00 p.m. CT the day before. If media members are approved for a daily credential and cannot attend, please notify the Twins Communications staff as soon as possible. By submitting a request and receiving a media credential for access to Target Field, a media member will be required to observe all MLB and Twins rules. Credentials are not transferable and are subject to terms and conditions. The Twins also reserve the right to designate credential access to media.

MEDIA ENTRY/PARKING

Media will pick up credentials and enter through the Target Field Media Entrance, located off Target Plaza between Gates 29 and 34. The media entrance will open three hours before first pitch for day games and 4.5 hours before first pitch for night games. The Twins do not provide gameday parking for media; media are recommended to park in the various City of Minneapolis parking ramps adjacent to Target Field, namely Ramps A, B and C, and the Hawthorne Ramp.

PRESSBOX ACCESS

The Herb Carneal Pressbox is located on Level 2 at Target Field, near the Delta SKY360° Club. Seating charts will be in effect for select games with high media capacity and media are asked to follow the charts when posted. Every game, priority seating access will be given to affiliates who routinely cover the Twins and/or the opposing team.

MEDIA DINING

The Twins Room, located on the Service Level (-2) near the Press Elevator, will be open for media dining during the 2022 season. It will open one hour prior to gates opening, stay open until game time and cost \$13. Cash will not be accepted.

INTERVIEWS

Most interviews may be conducted on the field during batting practice where the manager, players and coaches are usually available, as long as the interview does not interrupt their pre-game routine. Members of the media must stay in foul territory between first and third base. In-depth interviews that require more time with a player should be pre-arranged through the Twins Communications department. Reporters and broadcasters must leave the field, with photographers reporting to their assigned photo positions, no later than one-half hour before game time.

CLUBHOUSE ACCESS

Clubhouse access will be limited to members of the Baseball Writers' Association of America (BBWAA) and to coverage reporters of area daily newspapers, radio and TV stations. The Twins clubhouse will be open to media with clubhouse credentials until one hour prior to each game and then reopen no longer than 10 minutes following each game; pregame clubhouse timings could vary, so please check with a member of the Twins Communications department for precise timings. Still photographers are not allowed in the clubhouse at any time. On the occasion of a team meeting, the clubhouse will be closed until the conclusion of the meeting, Clubhouse access is limited to the player-locker area and the manager's office. The training room, dining room and weight room are off-limits to everyone except the manager, coaches, players, trainers and certain Club officials.

GAMEDAY INFORMATION

Printed materials (game notes, rosters, lineup sheets, statpacks, etc.) will be available in both the Twins Communications Office and pressbox on gamedays. These materials will also be electronically disseminated to media when available and can be found on twinspressbox.com.

PHOTOGRAPHERS AND VIDEOGRAPHERS

Due to a limited number of on-field photo spots, the first and third base photo wells are limited to local newspapers, wire services, Twins photographers and whomever is assigned for that particular game. As an alternative, the Twins can provide designated photo positions around the concourse. Photographers assigned to the on-field locations should remain in the photo wells at all times during the game. Photographers in the photo wells should leave or change locations between innings only. Photos are allowed during batting practice, but photographers must remain on the dirt in foul territory, between first and third base. No photographs are to be taken from the baseball pressbox. The Target Field photo workroom is located on the Service Level (-2) down the Media Field Access Tunnel near the Baseball Communications Office.

FOR ADDITIONAL INFORMATION including interview or information requests, contact: Dustin Morse (DustinMorse@twins.com), Mitch Hestad (Mitch-Hestad@twins.com), Matt Hodson (MattHodson@twins.com) or Nina Zimmerman (NinaZimmerman@twins.com).

| 12:10 PM START | PM START 1:10 PM START | | | 3:05/3:10 PM START | | |
|-------------------|------------------------|-------------------|-----------------|--------------------|----------------|--|
| Twins Hitting | 9:20-10:20 | Twins Hitting | 10:20-11:20 | Twins Hitting | 12:20-1:20 | |
| Visitors Hitting | 10:20-11:20 | Visitors Hitting | 11:20-12:20 | Visitors Hitting | 1:20-2:20 | |
| Field Preparation | 11:20-Game Time | Field Preparation | 12:20-Game Time | Field Preparation | 2:20-Game Time | |
| 6:10 PM START | | 6:40 PM START | | 7:10 PM START | | |
| Twins Hitting | 3:20-4:20 | Twins Hitting | 3:50-4:50 | Twins Hitting | 4:20-5:20 | |
| Visitors Hitting | 4:20-5:20 | Visitors Hitting | 4:50-5:50 | Visitors Hitting | 5:20-6:20 | |
| Field Preparation | 5:20-Game Time | Field Preparation | 5:50-Game Time | Field Preparation | 6:20-Game Time | |

CHAIRPERSON - TWIN CITIES CHAPTER BASEBALL WRITERS' ASSOCIATION OF AMERICA

| 1961 1962 1963 1964 1965 1966 1967 1968 1970 1971 1972 1973 1974 1975 1976 1977 1978 1979 1980 1981 1982 1982 1984 | Charles Johnson Minneapolis Star and Tribune Bill Boni St. Paul Dispatch-Pioneer Press Tom Briere Minneapolis Tribune Arno Goethel. St. Paul Pioneer Press Bob Martel United Press International Bill Hengen Minneapolis Star Lew Ferguson Associated Press Glenn Redmann St. Paul Dispatch Sid Hartman. Minneapolis Tribune Mike Lamey Minneapolis Star Paul Dispatch Sid Hartman. Minneapolis Star Bob Fowler St. Paul Pioneer Press Dick Gordon. Minneapolis Star Pat Thompson Associated Press Dan Stoneking Minneapolis Star Patrick Reusse St. Paul Pioneer Press Jon Roe. Minneapolis Star Patrick Reusse St. Paul Pioneer Press Jon Roe. Minneapolis Star Patrick Reusse St. Paul Pioneer Press Max Nichols. Minneapolis Star Mike Augustin St. Paul Pioneer Press Scott Papillon. Associated Press Doug Grow Minneapolis Star Joe Soucheray. Minneapolis Star Joe Soucheray. Minneapolis St. Paul Pioneer Press Scott Papillon. Associated Press Scott Papillon. St. Paul Pioneer Press Scott Papillon. St. Paul Pioneer Press Scott Papillon. St. Paul Pioneer Press Scott Papillon. St. Paul Pioneer Press Scott Papillon. St. Paul Pioneer Press Scott Papillon. St. Paul Pioneer Press Scott Papillon. St. Paul Pioneer Press Scott Papillon. Minneapolis Star Doug Grow Minneapolis Tribune Charley Walters St. Paul Pioneer Press Howard Sinker. Minneapolis Star and Tribune | 199 199 199 199 199 200 200 200 200 200 200 200 200 201 201 |
|--|--|---|
| 1979 | Mike AugustinSt. Paul Pioneer Press | 201 |
| 1981 | Doug Grow Minneapolis Star | 201 |
| | Joe SoucherayMinneapolis Tribune | |
| 1984 1985 1986 | Howard SinkerMinneapolis Star and Tribune Curt BrownSt. Paul Pioneer Press Dispatch Carrie MuskatUnited Press International | 201 201 201 |
| 1987 1988 | Gregg WongSt. Paul Pioneer Press Dispatch Mike NadelAssociated Press | 201 202 |
| 1989 1990 1991 | Mark VancilMinneapolis Star Tribune Tom PowersSt. Paul Pioneer Press Dispatch Jeff LenihanStar Tribune | 202 202 202 |
| 1992 | Jim CapleSt. Paul Pioneer Press | |
| | | |

| 1993 | Steve Aschburner | Star Tribune |
|------|----------------------|------------------------|
| 1994 | | St. Paul Pioneer Press |
| 1995 | | St. Paul Pioneer Press |
| 1996 | | Associated Press |
| 1997 | | Star Tribune |
| 1998 | Jim Souhan | Star Tribune |
| 1999 | | St. Paul Pioneer Press |
| 2000 | La Velle E. Neal III | Star Tribune |
| 2001 | Gordon Wittenmyer | St. Paul Pioneer Press |
| 2002 | Dave Campbell | Associated Press |
| 2003 | | Star Tribune |
| 2004 | La Velle E. Neal III | Star Tribune |
| 2005 | | Star Tribune |
| 2006 | | Star Tribune |
| 2007 | | Star Tribune |
| 2008 | | Star Tribune |
| 2009 | | Star Tribune |
| 2010 | | Star Tribune |
| 2011 | | Star Tribune |
| 2012 | | Star Tribune |
| 2013 | | MinnPost.com |
| 2014 | | MinnPost.com |
| 2015 | | MinnPost.com |
| 2016 | Mike Berardino | Pioneer Press |
| 2017 | | Star Tribune |
| 2018 | Dave Campbell | Associated Press |
| 2019 | Pat Borzi | MinnPost.com |
| 2020 | | Star Tribune |
| 2021 | | Pioneer Press |
| 2022 | Dan Hayes | The Athletic |
| 2023 | Do-Hyoung Park | MLB.com |
| | | |

| | BBWAA - TWIN CI | TIES CHAPTER | |
|------------------|------------------------|------------------------|------------------------|
| Pat Borzi | Aaron Gleeman | La Velle E. Neal III | Bob Sansevere |
| At Large | The Athletic | Star Tribune | Honorary Member |
| Dennis Brackin | Dan Hayes | Do-Hyoung Park | Howard Sinker |
| Honorary Member | The Athletic | MLB.com | Star Tribune |
| Dave Campbell | Betsy Helfand | Tom Powers | Jim Souhan |
| Associated Press | St. Paul Pioneer Press | Honorary Member | Star Tribune |
| Joe Christensen | Kenny Jackelen | Tad Reeve | John Shipley |
| Star Tribune | Baseball Reference | St. Paul Pioneer Press | St. Paul Pioneer Press |
| Glen Crevier | Chris Miller | Patrick Reusse | Charley Walters |
| Honorary Member | Star Tribune | Star Tribune | St. Paul Pioneer Press |
| Barry Fritz | Phil Miller | Megan Ryan | Gregg Wong |
| Honorary Member | Star Tribune | Star Tribune | Honorary Member |

| ROBERT O. FISHEL AWARD - PUBLIC RELATIONS EXCELLENCE | | | | | | | |
|--|-------------------------|------|---------------------|------|---------------------|--|--|
| YEAR | WINNER CLUB | YEAR | WINNER CLUB | YEAR | WINNER CLUB | | |
| 1981 | Robert O. FishelAL | 1995 | Howard Starkman TOR | 2009 | Patrick CourtneyMLB | | |
| 1982 | Robert W. Brown BAL | 1996 | Bill GuifoileHOF | 2010 | Jay AlvesCOL | | |
| 1983 | Larry ShenkPHI | 1997 | Dick BrescianiBOS | 2011 | Jim TrdinichPIT | | |
| 1984 | Arthur E. Patterson CAL | 1998 | Jay Horwitz NYM | 2012 | Staci SlaughterSF | | |
| 1985 | Jim FergusonCIN | 1999 | Bob DiBiasio CLE | 2013 | Tim Hevly SEA | | |
| 1986 | Fred ClaireLAD | 2000 | Tim MeadANA | 2014 | Jason ZilloNYY | | |
| 1987 | Jim ToomeySTL | 2001 | Rob MatwickHOU | 2015 | Brian BartowSTL | | |
| 1988 | Tom Mee MIN | 2002 | Mike Swanson ARI | 2016 | Bart Swain CLE | | |
| 1989 | Donald DavidsonHOU | 2003 | Rick VaughnTB | 2017 | Gene DiasHOU | | |
| 1990 | Ned CollettiCHC | 2004 | Jeff IdelsonHOF | 2018 | Josh RawitchARI | | |
| 1991 | Phyllis MerhigeAL | 2005 | Randy Adamack SEA | 2019 | Tyler BarnesMIL | | |
| 1992 | Richard Griffin MON | 2006 | Rob ButcherCIN | 2020 | Dustin Morse MIN | | |
| 1993 | John BlakeTEX | 2007 | Richard LevinMLB | 2021 | Mike TeevanMLB | | |
| 1994 | Katy FeeneyNL | 2008 | Scott Reifert CWS | 2022 | Kevin GreggPHI | | |

TWINS COMMUNICATIONS STAFF



DUSTIN MORSE

VICE PRESIDENT, COMMUNICATIONS & CONTENT

Dustin Morse was named Vice President of Communications & Content in November of 2021 after serving as Senior Director of Communications for seven seasons from 2015-2021. A member of the Twins organization since 2006, he is responsible for all baseball and business communications, day-to-day baseball information, publications, photography, media relations, club archives, player and alumni relations, game day experience,

digital content and video/multimedia production. He also collaborates and contributes to the club's brand marketing efforts. In addition, Morse oversees the Twins Hall of Fame Committee where he continues to grow the Twins brand. In December 2020, Morse was given the Robert O. Fishel Award for Public Relations Excellence by Major League Baseball, becoming the second Twins employee to win the award, ioining Tom Mee (1988).

Morse has spent 20 years working in Major League Baseball, including an internship at the National Baseball Hall of Fame in Cooperstown, NY and serving as the press liaison for Team Netherlands during the World Baseball Classic. The Twins mark his fourth different major league organization having previously spent time with the San Diego Padres (2004-05), Texas Rangers (2003) and Chicago Cubs (2002). Prior to being hired by the Twins, Morse served as the Baseball Information Coordinator for the Padres where he was responsible for statistical research, day-to-day media relations needs and played a role in the opening of PETCO Park in 2004. In 2003, Morse spent the year working as the Texas Rangers Media Relations Assistant, working on a variety of projects that included baseball information and alumni relations. Additionally, Morse completed a media relations internship with the Chicago Cubs in 2002. Morse, 43, is a graduate of the University of Wisconsin-Madison, where he majored in Communications and Legal Studies.

He makes his home in Lakeville, MN along with his wife, Meghann, daughter, Madison, and son, Griffin.



MATT HODSON DIRECTOR, BUSINESS COMMUNICATIONS

Matt Hodson was promoted to Director, Business Communications in January 2023. He joined the Twins Communications Department in January 2019. In his role, he is responsible for public relations efforts surrounding the club's business, corporate and community initiatives.

Hodson, 44, joined the Twins organization with extensive strategic communications and public relations experience, including nearly eight years with the San Francisco Giants (2001-08) and roles with several Twin Cities-based organizations. He spent four years as the Associate Commissioner for Marketing and Communications at the Western Collegiate Hockey Association (WCHA). Hodson also enjoyed successful stints with PR agency Carmichael Lynch Relate, the University of Minnesota and the Stanford University Athletics Department.

A graduate of Santa Clara (CA) University with a degree in English, Matt resides in New Brighton, MN with his wife, Betsey, their son, Max, and their daughter. Ellie.



MITCH HESTAD SENIOR MANAGER, BASEBALL COMMUNICATIONS

Mitch Hestad was named Senior Manager, Baseball Communications in December 2015. He previously served as Senior Manager, Baseball Information in 2015 and Manager of Baseball Communications in 2014. He interned with the Twins' Baseball Communications department from 2006-07 and was hired as Baseball Communications Coordinator in 2008. Hestad, 40, assists the Vice President, Communications & Content in various media relations areas and is

responsible for all baseball-related information within the department, including the club's official media guide, season summary, daily game notes and statistics. Additionally, he assists numerous departments within the organization with Twins historical research.

Prior to joining the Twins, he worked for a year in the University of North Dakota's Sports Information Department and graduated from UND in 2005, earning a degree in Communication with a study of emphasis in Public Relations and Sports Marketing.

Mitch currently resides in Eagan, MN with his wife, Megan.



NINA ZIMMERMAN GOORDINATOR, COMMUNICATIONS

Nina Zimmerman was promoted to Coordinator, Communications in January 2023 after being named Assistant, Communications in February 2021. She originally joining the Twins as a Communications Intern in January 2020.

Zimmerman serves as the club's primary media credential contact and media servicing liaison. She also supports the department's efforts in a variety of areas, including baseball information, archiving, corporate communications and publications. Prior to joining the Twins, Zimmerman interned in a communications capacity with the Kansas City Royals (2019), Cleveland Guardians (2018) and Miami Marlins (2017), and worked in marketing/communications for the Australian Baseball League from 2014-17.

Originally from the Chicago area, Nina obtained her bachelor's degree in American Studies and Modern Languages (Italian/Spanish) from Kenyon College. She currently resides in Minneapolis.



BRACE HEMMELGARN SENIOR PHOTOGRAPHER, BASEBALL CONTENT

Brace Hemmelgarn was named Manager, Content & Photography in July 2022. He joined the Twins in 2011 in a part-time photography role and was hired full-time as Team Photographer in 2014.

Hemmelgarn, 33, is responsible for all photography needs throughout the organization as well as overseeing graphic design and daily content creation. He also oversees the club's ballpark artwork and publications.

After graduating from St. Cloud Cathedral High School, Hemmelgarn attended Saint John's University in Collegeville, MN, where he played baseball and graduated in 2012 with a degree in Communication.

A native of St. Cloud, MN, Brace makes his home in Minnetonka, MN.

LEE COUNTY SPORTS COMPLEX

The Twins will spend their 33rd spring training season in Lee County at the Lee County Sports Complex in 2023. Spurred by their first year in the state-of-the-art facility, the Twins won the 1991 World Series after enjoying their most successful Spring Training camp in history as they posted a record-high 21 wins. In the 32 years, the Twins have drawn at total of 3,232,950 fans over 475 dates, (total does not include 17 replacement games in 1995 – 49,240 fans).



In the aftermath of Hurricane lan in 2022, the Twins, in partnership with the Boston Red Sox, gave a financial contribution to five Lee County-based nonprofits to assist with their relief and recovery efforts. The two clubs donated a combined \$200,000, with half going to the Collaboratory (formerly the Southwest Florida Community Foundation), and the remaining half distributed equally amongst the Harry Chapin Food Bank of Southwest Florida, Lee Health Foundation's SWFL Stronger Together employee relief fund, Foundation for Lee County Public Schools, Inc. and Community Cooperative's Lee County Strong relief fund. The Twins also hosted first responders for 60 days following the Hurricane, which included EMS, National Guard, Public Safety and the World Central Kitchen. The World Central Kitchen made more than 1 million meals and the academy served as the staging area to assist residents in the wake of the disaster.

Located south of the city of Fort Myers near Interstate 75, the Lee County Sports Complex is the spring training home to the Twins and their six minor league affiliates. The centerpiece of the facility is an 8,730-seat stadium in which the major league Twins play their exhibition games and conduct some of their daily workouts. The complex also features five full practice fields and two half-fields.



On August 3, 2004, the Twins signed an extension with Lee County for use of the complex through 2020, and on November 6, 2012 the Lee County Board of County Commissioners approved a \$42.5 million renovation and a new 30-year lease. Also in 2012, the Twins named their infield drills field "Tom Kelly Field" in honor of their former manager. Combined with the Twins contribution, the total for the renovations increased to \$48.5 million. The renovations prior to the 2015 season increased the seating capacity to 8,730 and include a new party deck, expanded gift shop and an outfield boardwalk around the playing field to create a 360-degree walk-around the stadium, similar to Target Field. The plan also renovated previously existing concession stands, restrooms, suites and press box areas. The project was designed by Populous out of Kansas City, MO, with designed assistance by Parker Mudgett Smith, based out of Fort Myers, FL, and was constructed by Manhattan Construction.

A signature feature of the renovated facilities is the Twins Player Development Academy which includes a 58-room residence hall for players and staff, dining facilities, recreational spaces, meeting rooms, educational classrooms and Champions Hall, a 220-seat tiered theater used by players and staff for meetings, conferences and presentations throughout the year. The Academy contains state of the art technology, Wi-Fi throughout and high-tech video systems for player instruction for both major league and minor league players.

In addition to the Player Development Academy, the entire minor league building was renovated including expanded clubhouse with new

lockers for players and staff, new 1,800 square foot training room, high tech video facilities, expanded office space and a new game field for the minor league teams.

The major league facility, team and player upgrades include new attentic training and strength and conditioning rooms, new lockers for players and staff, dedicated dining room space, state-of-the-art video facilities and complete renovation of all office and meeting rooms. The overall project earned the Twins the Ballpark Digest's Best Major Renovations of 2015.

Continuing the renovations at Hammond Stadium prior to the 2016 season, Lee County and the Twins added a shade structure along the leftfield line of the Boardwalk and a permanent serving area on the 4th floor Sky Deck.

Installed prior to 2017, the old scoreboard was replaced with a new full-feature LED video board. The screen measures 18' x 35' and was installed by Daktronics of Brookings, SD. Additionally, the GCL Twins home playing field was named "Bill Smith Field" in honor of the former Twins General Manager and in 2018 a practice field adjacent to the main stadium was named "Stelly Field" in honor of longtime Twins coach Rick Stelmaszek, who passed away the previous year.

The LCSC is home to two Twins minor league affiliates, housing



both the Fort Myers Mighty Mussels of the Low-A Southeast League, West Division and the Rookie Level Florida Complex League Twins.

The main stadium was renamed Bill Hammond Stadium late in the 1994 spring season in honor of the longtime Deputy County Manager who was instrumental in getting the complex approved and bringing the Twins to Lee County.

Major league home and visiting clubhouses are included in the stadium proper, and complete facilities for the minor league teams are contained in a building adjacent to their playing fields. Prior to the start of the 2005 spring training, a 6,000 square foot state-of-the-art fitness training room and conference center was built next to the minor league facility.

The major league club's administrative offices are located in the stadium, with the minor league administrative offices in the building adjacent to its fields.

The facility also features a four-field softball complex and other athletic facilities for use by Lee County organizations and visiting amateur baseball and softball teams, plus an 11-acre water-management lake.

The Twins trained in Orlando, FL, from 1936 through 1990 (with the exception of the war years of 1943, 44 and 45, when they conditioned in College Park, MD) and their minor league clubs moved to Terry Park in Fort Myers in 1990, after headquartering in Melbourne, FL, from 1964-89. The entire organization was united for the first time in Lee County in 1991.

The Sports Complex, an \$18.2 million undertaking, was completed in February, 1991. Lescher and Mahoney, an architectural and engineering firm based in Tampa, FL, was the lead architect for the project, with design assistance from Ellerbe Becket of Kansas City, Missouri. Case Contracting Company of Plant City, FL, was the contractor.



MISCELLANEOUS

SPRING TRAINING RECORDS

INDIVIDUAL RECORDS

All stats since 19

| BATTING | |
|------------------|-------------------|
| Average (25+ AB) | |
| Games | 28, Maxwell, 2000 |
| | Tyner, 2007 |
| At-Bats | 96, Puckett, 1985 |
| Runs | 24, Gaetti, 1983 |
| Hits | 35, Allen, 1999 |
| Total Bases | 67, Gaetti, 1983 |
| Singles | 32, Allen, 1999 |
| Doubles | |
| | W. Ramirez, 2013 |
| Triples | |
| Home Runs | |
| RBI | |
| Walks | |
| Strikeouts | |
| | |
| Stolen Bases | |
| Caught Stealing | |
| | J. Nettles, 1973 |
| | Lawton, 1996 |
| GIDP | |
| Sacrifice Hits | |
| Sacrifice Flies | |
| | Hocking, 2001 |
| Hit-by-Pitch | |
| | Cordova, 1996 |

| PITCHING | |
|-----------------|--------------------------|
| Wins | 5, Blyleven, 1975 |
| | O'Connor, 1983 |
| | Viola, 1985 |
| | Lohse, 2006 |
| Losses | |
| | Aldred, 1997 |
| Saves | |
| | Sanders, 1973 |
| Win Percentage. | |
| | 1.000 (4-0), Mays, 2002 |
| EDA (00 0 - ID) | 1.000 (5-0), Lohse, 2006 |
| ERA (20.0+ IP) | |
| Innings Pitched | |
| Hits | Koosman, 1981 |
| Runs | |
| Earned Runs | |
| Home Runs | |
| Walks | |
| Strikeouts | |
| Games | |
| Games Started | 8. Grant. 1965 |
| Complete Games | |
| Hit-Batsmen | |
| Wild Pitches | 5, Decker, 1975 |
| | Morris, 1991 |
| | |

TEAM RECORDS

| BAITING | |
|-----------------|------------|
| Average | |
| At-Bats | 1281, 1998 |
| Runs | 199, 2001 |
| Hits | 363, 1998 |
| Total Bases | 546, 2001 |
| Singles | |
| Doubles | 74, 2004 |
| Triples | 15. 1977 |
| Home Runs | |
| RBI | 180, 2001 |
| Walks | 127, 1977 |
| Strikeouts | 253, 2017 |
| Stolen Bases | 32, 2016 |
| Caught Stealing | |
| GIDP | |
| Sacrifice Hits | 15. 1979 |
| Sacrifice Flies | 16, 1989 |
| Hit-by-Pitch | |
| | |

| PITCHING | |
|--------------------|-------------------|
| Wins | 21, 1991 |
| Losses | 22, 1974 |
| Saves | 12, 1972 and 73 |
| Win Percentage | 739 (17-6), 1983 |
| ERA | 2.82, 1972 |
| Innings Pitched | 322.0, 1998 |
| Hits | 387, 1997 |
| Runs | 220, 1997 |
| Earned Runs | 195, 1997 |
| Home Runs | 44, 2000 & 2019 |
| Walks | |
| Strikeouts | 269, 2019 |
| Games Started | 37, 1998 |
| Complete Games | 2, 1979 |
| Relief Appearances | 140, 2004 |
| Shutouts | 5, 1973 |
| Hit-Batsmen | 15, 1997 and 2017 |
| Wild Pitches | 26. 2001 |

MISCELLANEOUS RECORDS

| 14, 1989 |
|-----------------------|
| 9, 1988 |
| 4, 1968 and 96 |
| 5, 1967 |
| 5, 1973 and 75 |
| 3, many years |
| 20, 1991 and 2004 |
| 21, 1998 |
| 13, 1991 |
| 11, 1997 |
| 12, 2012 |
| 13, 1988 |
| 15, 1996, 2001 and 04 |
| 17, 1999 |
| 13, 1991 |
| 12, 1974 |
| 15, 1991 |
| 15, 1998 |
| 11, 1973, 89 and 2004 |
| 13, 1974 and 86 |
| 41, 1991 |
| 49, 1996 |
| 44, 1967 |
| 47, 1991 |
| 1974 and Meares, 1996 |
| 258, 1998 |
| 257, 1998 |
| |
| |

| Attendance, Season | |
|--|----|
| Home170,497 (15), 2010 (two exhibition games at Target Field | d) |
| Road | |
| Florida | |
| Orlando | 9 |
| Lee County | |
| Road | |
| Average, Season | _ |
| Orlando | ęq |
| Lee County | |
| Road | |
| Average, Florida | |
| Orlando | 2 |
| Lee County | |
| Road | |
| Attendance, Game High | U |
| Home | ш |
| April 1, 1989 at Metrodom | |
| Road37,637, Colorad | |
| March 30, 1996 at Denve | |
| Florida | 51 |
| | |
| Orlando | |
| Lee County | |
| Road | .3 |
| Attendance, Game Low | |
| Orlando | |
| Lee County | |
| Poad 300 Montreal March 14 107 | |

SPRING TRAINING INFORMATION

| | | TWI | NS ANNUAL | . SPRING | RECORD | | |
|------|--------|------|-----------|----------|---------|--------|------------|
| YEAR | RECORD | YEAR | RECORD | YEAR | RECORD | YEAR | RECORD |
| 1961 | 15-14 | 1977 | 14-15 | 1993 | 17-13 | 2009 | 19-13 |
| 1962 | 12-13 | 1978 | 15-10 | 1994 | 14-18 | 2010 | 16-14 |
| 1963 | 7-20 | 1979 | 13-13 | 1995 | 8-6 | 2011 | 20-12 |
| 1964 | 16-10 | 1980 | 15-6 | 1996 | 18-15 | 2012 | 18-15 |
| 1965 | 11-16 | 1981 | 15-13 | 1997 | 13-21 | 2013 | 17-16 |
| 1966 | 15-13 | 1982 | 9-16 | 1998 | 15-21-1 | 2014 | 9-16-3 |
| 1967 | 12-17 | 1983 | 17-6 | 1999 | 13-21 | 2015 | 13-16-3 |
| 1968 | 12-16 | 1984 | 13-13 | 2000 | 17-17 | 2016 | 19-11-2 |
| 1969 | 12-12 | 1985 | 13-16-1 | 2001 | 19-14 | 2017 | 17-13-3 |
| 1970 | 7-20 | 1986 | 11-19 | 2002 | 18-14-1 | 2018 | 14-14-3 |
| 1971 | 11-15 | 1987 | 14-10 | 2003 | 19-13 | 2019 | 14-13-3 |
| 1972 | 16-9 | 1988 | 11-18 | 2004 | 20-11 | 2020 | 7-9-4 |
| 1973 | 15-14 | | 19-12 | | 15-14-2 | | 11-15-2 |
| 1974 | 5-22 | | 6-9 | | 19-13 | | 9-10 |
| 1975 | 17-13 | | 21-10 | | 14-17 | TOTALS | 868-860-29 |
| | 10-5 | | 12-15-1 | | 15-15 | | 222 000 20 |

| | ATTENDANCE AT HAMMOND STADIUM | | | | | | |
|-------------|---|------------|---------|--------|-------|------------|---------|
| YEAR | DATES | ATTENDANCE | AVERAGE | YEAR | DATES | ATTENDANCE | AVERAGE |
| 1991 | 18 | 123,753 | 6,875 | 2008 | 16 | 124.934 | 7,808 |
| 1992 | 17 | 119,920 | 7,054 | 2009 | 17 | 122,555 | 7,209 |
| 1993 | 16 | 90,503 | 5,656 | 2010 | 13 | 104.712 | 8,054 |
| 1994 | 15 | 100,930 | 6,729 | 2011 | 16 | 129,453 | 8,091 |
| 1995* | 7 | 18,737 | 2,677 | 2012 | 16 | 117.503 | 7,344 |
| 1996 | 17 | 80,027 | 4,707 | 2013 | 17 | 113.845 | 6,697 |
| 1997 | 18 | 89,743 | 4,986 | 2014 | 14 | 107.806 | 7,700 |
| 1998 | 19 | 90,523 | 4,764 | 2015 | 16 | 123,994 | 7,294 |
| 1999 | 16 | 82,527 | 5,158 | 2016 | 15 | 121.005 | 8,067 |
| 2000 | 17 | 99,432 | 5,849 | 2017 | 15 | 108,365 | 7,224 |
| 2001 | 18 | 94,513 | 5,251 | 2018 | 16 | 115.147 | 7,196 |
| 2002 | 17 | 102,238 | 6,014 | 2019 | 18 | 121,798 | 6,766 |
| 2003 | 15 | 106,209 | 7,081 | 2020 | 9 | 69,998 | 6,509 |
| 2004 | 15 | 110,331 | 7,355 | 2021** | 14 | 34,586 | 2,470 |
| 2005 | 15 | 111,691 | 7,446 | 2022 | 9 | 45,055 | 5,006 |
| 2006 | 17 | 121,574 | 7,151 | TOTAL | 475 | 3.232.950 | 6,806 |
| 2007 | 17 | 129,543 | 7,620 | | | -,2,000 | 3,000 |
| * - does no | * - does not include 17 replacement games which drew 49,240 | | | | | | |



TWINS 2023 SPRING TRAINING DATA

HEADQUARTERS: Drury Inn & Suites Fort Myers

STADIUM:

Airport FGCU

9950 University Plaza Dr. Fort Myers, FL 33913 239-267-1340

Lee County Sports Complex

14100 Six Mile Cypress Parkway Fort Myers, FL 33912 239-533-7610

REPORTING DATES:

FIRST WORKOUTS:

PHOTO DAY:

Full Squad - Feb. 20

Pitchers & Catchers - Feb. 15

Position Players - Feb. 19

Feb. 24 from 7:30am-10am


EXHIBITION SCHEDULE

| DATE 2/25 | <mark>DAY</mark> Saturday | OPPONENT vs. Tampa Bay (ss) | SITE Hammond Stadium | TIME 1:05 pm |
|------------------|------------------------------|--------------------------------|-------------------------|-----------------|
| | | at Baltimore (ss) | Sarasota | 1:05 pm |
| 2/26 | Sunday | at Philadelphia | Clearwater | 1:05 pm |
| 2/27 | Monday | at Boston | JetBlue Park | 1:05 pm |
| 2/28 | Tuesday | vs. Atlanta | HAMMOND STADIUM | 1:05 pm |
| 3/1 | Wednesday | vs. Philadelphia | HAMMOND STADIUM | 1:05 pm |
| 3/2 | Thursday | at Tampa Bay | St. Petersburg | 1:05 pm |
| 3/3 | Friday | vs. Boston | HAMMOND STADIUM | 1:05 pm |
| 3/4 | Saturday | at Atlanta | North Port | 1:05 pm |
| 3/5 | Sunday | at Pittsburgh (ss) | Bradenton | 1:05 pm |
| 0.10 | | vs. Detroit (ss) | HAMMOND STADIUM | 1:05 pm |
| 3/6 | Monday | OFF DAY | | 4.0= |
| 3/7 | Tuesday | vs. Baltimore | HAMMOND STADIUM | 1:05 pm |
| 3/8 | Wednesday | at Toronto | Dunedin | 1:07 pm |
| 3/9 | Thursday | vs. Dominican Republic | HAMMOND STADIUM | 1:05 pm |
| 3/10 | Friday | at Baltimore | Sarasota | 6:05 pm |
| 3/11 | Saturday | vs. Boston | HAMMOND STADIUM | 1:05 pm |
| 3/12 | Sunday | at Detroit | Lakeland | 1:05 pm |
| 3/13 | Monday | vs. New York-AL | HAMMOND STADIUM | 1:05 pm |
| 3/14 | Tuesday | at Tampa Bay (ss) | St. Petersburg | 1:05 pm |
| 0/15 | | vs. Pittsburgh (ss) | HAMMOND STADIUM | 1:05 pm |
| 3/15 | Wednesday | OFF_DAY | | 4.0= |
| 3/16 | Thursday | vs. Tampa Bay | HAMMOND STADIUM | 1:05 pm |
| 3/17 | Friday | vs. Baltimore | HAMMOND STADIUM | 1:05 pm |
| 3/18 | Saturday | at Pittsburgh | Bradenton | 1:05 pm |
| 3/19 | Sunday | vs. Atlanta | HAMMOND STADIUM | 1:05 pm |
| 3/20 | Monday | OFF_DAY | | |
| 3/21 | Tuesday | vs. Tampa Bay | HAMMOND STADIUM | 6:05 pm |
| 3/22 | Wednesday | at Boston | JetBlue Park | 6:05 pm |
| 3/23 | Thursday | vs. Toronto | HAMMOND STADIUM | 1:05 pm |
| 3/24 | Friday | at New York-AL | Tampa | 1:05 pm |
| 3/25 | Saturday | at Atlanta (ss) | North Port | 1:05 pm |
| 3/26 | 0 1 | vs. Atlanta (ss) | HAMMOND STADIUM | 1:05 pm |
| 3/27 | Sunday | at Boston | JetBlue Park | 1:05 pm |
| 3/28 | Monday | vs. Pittsburgh | HAMMOND STADIUM | 1:05 pm |
| 3/29 | Tuesday | at Pittsburgh | Bradenton | 1:05 pm |

NOTE: All times Eastern ... schedule subject to change.



NATIONAL BASEBALL HALL OF FAME INFORMATION



NATIONAL BASEBALL HALL OF FAME AND MUSEUM

25 Main Street, Cooperstown, New York 13326 Phone: (607) 547-7200 Fax: (607) 547-2044

Public Relations: (607) 547-0215

E-mail Address: info@baseballhalloffame.org

Website: baseballhall.org

Summer Hours: Memorial Day Weekend - Labor Day Weekend: 9 a.m. to 7 p.m.

Regular Hours: 9 a.m. to 5 p.m.

Holiday Closings: Thanksgiving Day, Christmas Day and New Year's Day.

DIRECTORY

Jane Forbes Clark (Chairman), Josh Rawitch (President), Shilpa Ketharaju (Vice President Finance and Administration/Chief Financial Officer), Sean Gahagan (Vice President, Retail Merchandising & Licensing), Ken Meifert (Vice President, Sponsorship & Development), Ryan Selzner (Vice President, People and Culture), Jon Shestakofsky (Vice President, Communications and Education) and Craig Muder (Communications Director).

2023 HALL OF FAME WEEKEND - JULY 21-24

Induction Ceremony: Sunday, July 23 at 1:30 p.m. ET, Clark Sports Center — Awards: Saturday, July 22

BBWAA Class of 2023: Fred McGriff, Scott Rolen

MINNESOTA TWINS IN THE HALL OF FAME

A total of eight former players to earn enshrinement in the Baseball Hall of Fame spent some of their professional careers with the Minnesota Twins, including 2018 electee Jim Thome. 2011 BBWAA electee Bert Blyleven (1970-1976, 1985-1988) joined Rod Carew (1967-1978), Harmon Killebrew (1961-1974) and Kirby Puckett (1984-1995) as Hall of Famers who spent the majority of their careers with the Twins. Paul Molitor (1996-1998), Steve Carlton (1987-1988) and Dave Winfield (1993-1994) also played for the Twins. For more information on Twins in the Hall of Fame, visit the Hall of Famers team pages at www.baseballhall.org.

NOTABLE TWINS ARTIFACTS AT THE HALL OF FAME

- Cap worn by Kenta Maeda on Sept. 29, 2020, when he started the first game in the history of the Wild Card round.
- Spikes worn by Jorge Polanco on April 5, 2019, when he hit for the cycle.
- Helmet worn by Joe Mauer when he recorded his 2,000th career hit on April 12, 2018.
- Jersey worn by Miguel Sano on July 10, 2017 during the All-Star Home Run Derby.
- Jersey worn by Brian Dozier on Sept. 22, 2016 when he set a new AL record with his 40th homer of the year as a second baseman.
- Cap worn by Phil Hughes when he set a big league record with a strikeout-to-walk ratio of 11.63-to-1 during the 2014 season.
- Cap and ball from Francisco Liriano's no-hitter on May 3, 2011 against the White Sox.
- Jim Thome's 587th home run bat from Sept. 11, 2010 to become eighth on the all-time list.
- Bat used by Jason Kubel to hit the first home run at Target Field on April 12, 2010.
- Dirt taken from the playing surface of Target Field on April 12, 2010, where the Twins played their first regular-season outdoor home game since Sept. 30, 1981.
- Bat and jersey worn by 2009 AL MVP and batting champion Joe Mauer.
- Ticket, ball and third base from Game #163 when the Twins earned the division title in the final regular-season game at the Metrodome on Oct. 6, 2009.
- Bat used by Michael Cuddyer to hit for cycle on May 22, the second Twin to hit for the cycle and one of the record-tying eight in the Majors during the 2009 season.
- . Bat used by Joe Mauer during the final game of 2006, to seal the AL batting title.
- Batting gloves used by Hall of Famer and seven-time batting champion Rod Carew.

A LOOK AHEAD TO 2024

Ballots for the 2024 Hall of Fame/BBWAA election will be distributed following the 2023 season with results from the voting scheduled to be announced in January 2024. A partial list of first-year candidates for election includes Adrián Beltré, Joe Mauer, Chase Utley and David Wright. Historical information on past BBWAA elections and the election process can be accessed at www.baseballhall.org or by contacting the Hall of Fame Communications department.

CONNECT TO COOPERSTOWN

- For news from Cooperstown, visit at www.baseballhall.org. Stay up-to-date on all the activity at the Hall of Fame's official site, on Twitter @ baseballhall and through social networking on Facebook, Instagram and YouTube.
- If you would like to receive interesting stories and timely news items direct from the Hall of Fame and get the inside track on the latest happenings in Cooperstown, sign up for Inside Pitch. There's no cost to receive our weekly electronic newsletter in your e-mail box at home or work and it's easy to enroll: Just log on to www.baseballhall.org/media/museum-facts.
- If you have an interest in receiving Around The Horn, the Hall's monthly media newsletter, please send an e-mail to info@baseballhall.org. Be sure to include your name, name of organization and e-mail address. Or visit www.baseballhall.org/media-info.

RESEARCH ASSISTANCE

The Hall of Fame is pleased to provide assistance in baseball research and members of the media are encouraged to utilize this valuable baseball resource whenever necessary by calling the Public Relations department at (607) 547-0215, or the Library Reference desk at (607) 547-0330.

FORMER TWINS/SENATORS IN THE NATIONAL BASEBALL HALL OF FAME

| NAME | INDUCTION YEAR | PRIMARY TEAM |
|------------------|----------------|---|
| | 1936 | |
| | 1937 | |
| George Sisler | 1939 | St. Louis Browns ² |
| | 1945 | |
| Clark Griffith | 1946 | |
| | 1953 | |
| | 1975 | |
| Harmon Killebrew | 1984 | Minnesota Twins |
| Rick Ferrell | 1984 | Boston Red Sox9 |
| Rod Carew | 1991 | Minnesota Twins |
| Steve Carlton | 1994 | Philadelphia Phillies ¹⁰ |
| Kirby Puckett | 2001 | Minnesota Twins |
| | 2001 | |
| Paul Molitor | 2004 | Milwaukee Brewers ¹² |
| Whitey Herzog | 2010 | St. Louis Cardinals (Manager) ¹³ |
| Bert Blyleven | 2011 | Minnesota Twins |
| Jack Morris | 2018 | Detroit Tigers ¹⁴ |
| Jim Thome | 2018 | |
| | 2022 | |
| | 2022 | |
| | 2022 | |

- "Former" in this context is defined as played for, coached for or managed at the major league level.
- ¹Speaker played for the Senators in 1927. ²Sisler played for the Senators in 1928.
- ³ Delahanty played for the Senators from 1902-03.
- ⁴Simmons played for the Senators from 1937-38.
- ⁵Cronin played for the Senators from 1928-34 and managed them from 1933-34.
- ⁶ Coveleski played for the Senators from 1925-27.
- Gomez played for the Senators from 1939. '41-44, '46-48 and coached for the Twins from 1967-69.

 *Wynn played for the Senators from 1939, '41-44, '46-48 and coached for the Twins from 1967-69.

 *Ferrell played for the Senators from 1937-41, '44-45, '47.
- ¹⁰ Carlton played for the Twins from 1987-88.
- ¹¹ St. Paul native Winfield played for the Twins from 1993-94.
- ¹² St. Paul native Molitor played for the Twins from 1996-98, coached from 2000-01, '14 and managed from 2015-18.
- 13 Herzog played for the Senators from $\underline{1}956-58$.
- ¹⁴ St. Paul native Morris played for the Twins in 1991.
- ¹⁵Thome played for the Twins from 2010-11.
- ¹⁶ Ortiz played for the Twins from 1997-2002.



MINNESOTA TWINS MAJOR LEAGUE ROSTER

MANGER 5 Rocco Baldelli, COACHE 35 Hank Conger (First Base/Catching, 75 Nate Dammann (Quality Control), 46 Tony Diaz (Assistant Benchinfield), 63 Rudy Hemandez (Hitting), 88 Pete Main (Pitching), 79 David Popkins (Hitting), 91 Luis Ramirez (Assistant Pitching), 57 Deek Shomon (Assistant Hitting), 88 Pete Main (Pitching), 79 David Popkins (Hitting), 91 Luis Ramirez (Assistant Pitching), 57 Deek Shomon (Assistant Hitting), 91 Luis Ramirez (Assistant Pitching), 67 Deek Shomon (Assistant Hitting), 91 Luis Ramirez (Assistant Pitching), 67 Deek Shomon (Assistant Hitting), 91 Luis Ramirez (Assistant Pitching), 67 Deek Shomon (Assistant Hitting), 91 Luis Ramirez (Assistant Pitching), 67 Deek Shomon (Assistant Hitting), 91 Luis Ramirez (Assistant Pitching), 92 Deek Shomon (Assistant Hitting), 93 Luis Ramirez (Assistant Pitching), Protein Res (24, 11), R. H. NT Res (37, 203) Res (37, 203) 7(281995) Jordan Balazonic RR. 6.5" 203 7(281995) Matt Carterino RR. 6.5" 215 12/14/1997 Ment Headrick LL. 6.6" 238 12/17/1997 Brent Headrick LL. 6.6" 238 12/17/1997 Remy Bernt Headrick LL. 6.6" 238 12/17/1997 Remy Lipez RR. 5.10" 190 11/17/1999 Brown Lipez RR. 6.7" 207 21/10/1994 Fablo Lipez LR. 6.6" 238 12/17/1994 Freer Lipez RR. 6.7" 207 21/10/1994 Fembli Lipez RR. 6.7" 207 21/10/1994 Freer Megill LR. 6.6" 223 9/20/1994 Freer Megill LR. 6.7" 200 4/24/1997 Balley Ober RR. 6.7" 21 5/1/1995 Cohe Dinis Paddacout RR. 6.7" 21 5/1/1995 Louis Variand RR. 6.7" 21 1/1/1/1996 <th></th> <th>Colby Suggs (Bu</th> <th>(lipen), 33</th> <th>Jayce Ting</th> <th>gler (Bench), 40</th> <th>) Tommy Watkins (Third Base/Outfield</th> <th>84 Colby Suggs (Bullopa) 3.3 Jayce Ingrer (Bench), 4.0 Iommy Watkins (Third Base/Dutheld), HEAD ATHLETIC (TRAINER: Mor Paparesta, ASSISTANT ATHLETIC TRAINERS. Mass Abe, Jason Kirkman, STRENGTH & CONDITIONNE: Chuck Bradway, Aeron Khodes</th> <th>HESTA; ASSISTANT ALBELTO INALIBERS: MASS</th> <th>od AUC, Jasoni Milmidii; SINENC</th> <th>W 2011</th> <th></th> <th>: CHUCK B</th> <th>rauway, A</th> <th>aloli niloli</th> <th></th> <th></th> <th></th> | | Colby Suggs (Bu | (lipen), 33 | Jayce Ting | gler (Bench), 40 |) Tommy Watkins (Third Base/Outfield | 84 Colby Suggs (Bullopa) 3.3 Jayce Ingrer (Bench), 4.0 Iommy Watkins (Third Base/Dutheld), HEAD ATHLETIC (TRAINER: Mor Paparesta, ASSISTANT ATHLETIC TRAINERS. Mass Abe, Jason Kirkman, STRENGTH & CONDITIONNE: Chuck Bradway, Aeron Khodes | HESTA; ASSISTANT ALBELTO INALIBERS: MASS | od AUC, Jasoni Milmidii; SINENC | W 2011 | | : CHUCK B | rauway, A | aloli niloli | | | |
|--|-------------------------|-----------------|-------------|------------|------------------|--------------------------------------|---|--|---------------------------------|--------|-------|-------------|-----------|--------------|----------|---------|--------|
| Particularies Fig. 577 1917, 1929 Standarde Maria Ma | - 3 | | | MĮ. | - 1 | BIRTHPLACE | RESIDENCE | 2022 CLUB | W L ERA | 5 | S | ₽ | = | ~ | 65 | 88 S | Ī |
| Participation | 66 Jorge Alcala | | | 203 | | | Santo Domingo, DR | A- Fort Myers | 0 1 0.00 | | 0 0 | 1.0 | 7 | - | 0 | 0 | 1 3.01 |
| Fig. 67 54 51 51 51 51 51 51 51 51 51 51 51 51 51 | | | | | | | | MINNESOTA | 0 0 0.00 | 2 | 0 0 | 2.1 | 2 | 0 | 0 | 2 | 2 |
| Fig. 677 259 15071099 Southbale Tr. | 81 Jordan Balazovic | | | 194 | | Oakville, CAN | Mississauga, CAN | A- Fort Myers | 0 0 18:00 | - | 0 0 | | 4 | 4 | | | |
| Fig. 67 25 25 25 25 25 25 25 2 | | | | | | | | AAA St. Paul | 0 7 7.39 | | | | | 99 | | | 9 |
| R. R. S. S. S. S. S. S. S. S. S. S. S. S. S. | 83 Matt Canterino | | | | | Southlake, TX | Southlake, TX | FCL Twins | 0 0 3.38 | | | | | - | | | |
| 1, 1, 1, 1, 1, 1, 1, 1, 1, 1, 1, 1, 1, | | | | | | | | AA Wichita | 0 1 1.83 | | | | | ∞ | 7 | | |
| State 17,17,199 Suppose 17,17,17,199 Suppose 17,17,199 Suppose 17,17,199 Suppose 17,17,199 Suppose 17,17,199 | 59 Jhoan Duran | | | 259 | | Esperanza, DR | Esperanza, DR | MINNESOTA | 2 4 1.86 | | | | | 15 | | | |
| Fig. 1, 1, 1, 1, 1, 1, 1, 1, 1, 1, 1, 1, 1, | Sonny Gray | | | 190 | | Smyrna, TN | Nashville, TN | A- Fort Myers | 00'0 0 | - | 1 0 | | | 0 | 0 | | |
| Columniciary Colu | | | | | | | | MINNESOTA | | | | | | 4 | | | 7 |
| Part | Brent Headrick | | | 238 | | Braidwood, IL | Joliet, IL | A+ Cedar Rapids | 8 2 2.34 | | | | | 17 | | | |
| Part | | | | | | | | AA Wichita | 2 3 4.81 | | | | | 24 | | | |
| No. 1. 1. 1. 1. 1. 1. 1. | Ronny Henriquez | | | 163 | | Bonao, DR | Bonao, DR | AAA St. Paul | 3 4 5.66 | | 4 1 | 95.1 | | 09 | | | |
| R. S. Colore R. S. S. Colore R. S. S. Colore R. S. S. S. S. S. S. S. S. S. S. S. S. S. | | | | | | | | MINNESOTA | 0 1 2.31 | | 0 0 | 11.2 | | 4 | | | |
| Fig. 67 Fig. 7 Fig. 68 Fig. | Griffin Jax | | | | | Phoenix, AZ | Tucson. AZ | AAA St. Paul | 1 0 0:00 | | 0 0 | 2.0 | | 0 | | | - |
| Fig. 657 270 2101953 Capture, RP Capture, RP MANNESTY 1 1 1 1 1 1 1 1 1 | | | | | | | | MINNESOTA | 7 4 3.36 | | 0 | 72.1 | | 29 | | | |
| P. R. 65 | Jorge López | | | 207 | | Caguas. PR | Cayey, PR | BALTIMORE | 4 6 1.68 | | 0 19 | 48.1 | | 15 | | | |
| Fig. 67 214 3717995 Chainea, KP Chainea, CP Chai | | | | | | | | MINNESOTA | 0 1 4.37 | | 0 4 | 22.2 | | = | | | |
| a R.R. 62** 135 41/17/389 Cooke, Japan FONCE TIME 1 441 a 10 164 9 21 3 11 II L.R. 65** 223 92/29/994 Meyord Eleach, CA Seal Beach, CA Seal Beach, CA MINKSTAN 1 441 4 6 16.1 9 14.4 9 16.1 9 14 4 9 16.1 9 16.2 9 14.4 4 4 9 16.1 9 16.1 9 16.2 17 14 4 9 16.1 9 16.2 17 17 18 4 4 9 16.2 17 17 18 6 4 4 16 6 1.4 4 9 16.2 17 18 6 4 4 16 4 4 16 16 16 18 16 4 4 16 6 18 16 16 16 1 | Pablo López | | | 214 | | Cabimas, VZ | Cabimas, VZ | MIAMI | 10 10 3.75 | | 2 0 | 180.0 | | 78 | | | ~ |
| F. R. 6'3' 223 9/29/1994 Wenyord Beach, CA Humington Beach, CA MANISTPAIR 1 4.4 4 4 6 61 1 6 6 6 6 6 6 | Kenta Maeda | | | 195 | 4/11/1988 | Osaka, Japan | Tokyo, Japan | | | | N QIQ | OT PLAY - I | NURED | | | | 7.00 |
| 1 | Tyler Mahle | | | | 9/29/1994 | Newport Beach, CA | Huntington Beach, CA | CINCINNATI | 5 7 4.40 | 19 1 | 9 0 | 104.1 | | 53 | 51 | | |
| 1. L. C. C. C. C. C. C. C | | | | | | | | MINNESOTA | 1 1 4.41 | 4 | 4 0 | 16.1 | | œ | ~ | | 2 |
| Harrison Life City Cit | Trevor Megill | | | 252 | | Long Beach, CA | Seal Beach, CA | AAA St. Paul | 0 2 3.00 | 10 | 0 2 | 12.0 | | 9 | 4 | 4 | |
| Part | | | | | | | | MINNESOTA | 4 3 4.80 | 39 | 0 0 | 45.0 | | 29 | | | 6 |
| NAMESTON R.R. 65" 247 7/12/1995 Humberstile, NC Dennet, CO Africation | Jovani Moran | | | 200 | | Mayaguez, PR | | AAA St. Paul | 1 2 6.00 | 20 | 0 0 | 24.0 | | 16 | | | 3 0.12 |
| R.R. G.S. 247 712/1995 Hunkersville, NC Advisite Adv | | | | | | | | MINNESOTA | 0 1 2.21 | 31 | 0 1 | 40.2 | | Ξ | | | 4 |
| MAKISTPAII 16.19 MAKISTPAII 1.6.1 1. | Bailey Ober | | | 247 | - 1 | | Denver, CO | A Fort Myers | 0 0 1.29 | 2 | 2 0 | 7.0 | | 1 | | | 6 1.12 |
| MINISTRY R. C. C. C. C. C. C. C. C. C. C. C. C. C. | | | | | | | | AAA St. Paul | 0 1 4.66 | 2 | 2 0 | 9.2 | | 9 | | | 3 |
| Part | | | | | | | | MINNESOTA | 2 3 3.21 | = | 1 0 | 56.0 | | 22 | | | |
| H. H. G. 27 13 6/5/1996 San Francisco CA San Angeline, SC Challotte, NC MANASi Paul 0 0 0 0 0 0 0 0 4 0 0 | Chris Paddack# | | | 217 | | Austin, TX | Crowley, TX | MINNESOTA | 1 2 4.03 | 2 | 5 | 22.1 | | 2 | | | |
| R-R 62" 193 6/5/1996 San Francisco, CA San Ariseline, CA MAASI, Paul 1 0 0 0.00 1 1 1 0 3.0 1 1 0 0 0 0 0 0 1 1 1 1 0 1 1 1 1 1 1 | Emilio Pagán | - 1 | | 217 | 5/7/1991 | Simpsonville, SC | Charlotte, NC | MINNESOTA | 4 6 4.43 | 59 | 0 9 | 63.0 | | 36 | | | |
| MAINTEGEN FR. 6.2" 120 1471 1915 1918 1818 | Joe Ryan | | | 193 | 9661/5/9 | San Francisco, CA | San Anselmo, CA | AAA St. Paul | 0 0 0 0 | | 1 0 | 3.0 | | 0 | | | |
| R-R 63° 227 71/17/1997 Tallalussee, FL MANKESTPA 3 6 558 19 13 0 612 78 42 38 24 72 19 | | | | | | | | MINNESOTA | 8 | | 7 0 | 147.0 | | 99 | | | |
| R. 67" 150 4/12/1996 San Pedro de Macoris, DR Waddeli, AZ MAN Round Mack 0 0 0 0 0 0 0 0 0 | Cole Sands | | | 227 | - 1 | Tallahassee, FL | Tallahassee, FL | AAA St. Paul | 3 6 5.55 | | 3 0 | 61.2 | | 42 | | | |
| R.R. 652 190 4/12/1996 San Pedro de Macoris, DR Waddell, AZ TEAKS. Paul AASI: Paul ASI: | | | | | | | MINNESOTA | 0 3 5.87 | | 3 | 30.2 | | 21 | | | |
| R-1 6'0" 216 1/31/1987 Northfield, MN Brookings, SD 7AASI, Paul 0 0 1 1 1 1 1 1 1 1 | Dennis Santana | | | 190 | | San Pedro de Macoris, DR | Waddell, AZ | AAA Round Rock | 00'0 0 | 2 | 0 | 3.2 | | 0 | | - | |
| R-L 6/2* 216 1/31/1387 Nathfilled, MN Brookings, SD MINNSOTA 4 3 346 1 591 51 26 23 18 80 L-R 6/2* 2/20 12/9/1997 St. Paul, MN Maplewood, MN AAA St. Paul 7 4 3 34 6 10 0 0 1 80 R-R 6/2* 2/20 12/9/1997 St. Paul, MN Maplewood, MN AAA St. Paul 1 1 169 4 4 0 211 15 4 3 27 R-R 6/3* 240 1 1 1 1 1 6 4 0 211 15 5 4 3 27 R-R 6/3* 240 1 1 1 1 6 7 4 4 2 3 4 4 2 3 4 4 2 3 4 4 2 < | : | | | | - 1 | | | TEXAS | - 1 | 63 | | 58.2 | | 39 | | | |
| F.R. 6.2" 220 12/9/1997 St.Paul.MM Maplewood, MM MM MM MM MM MM MM MM | Caleb Thielbar | | | 216 | | Northfield, MN | Brookings, SD | AAA St. Paul | - 3 | 1 | 0 | 1.0 | | 0 | | | |
| H.R. 652 220 12/9/1997 St. Paul, MM Maplewood, MM AAASt. Paul AAASt. Paul B 652 220 12/9/1997 St. Paul, MM Maplewood, MM AAASt. Paul B 652 220 121 15 63 39 39 119 | | | | | | | | MINNESOTA | - 1 | | 0 | 59.1 | | 26 | | | |
| MANSTPAIL 1 169 4 4 0 211 15 5 4 3 27 | Louie Varland | | | 220 | - 1 | St. Paul, MN | Maplewood, MN | AA Wichita | - 1 | | 9 | 105.0 | | 46 | | | |
| R.R. 6'5" 240 10/11/396 Richmond, W Chesterfield, W AFort Myers 0 1 2 3 4 4 2 3 R.R. 6'3" 233 5 6 1 8 0 1 6 0 2 3 4 4 2 3 MINNESOTA AAMSI: Paul 0 0 3 3 5 0 1 7 6 6 11 R.R. 6'3" 232 9/27/2000 SugarLand, TX Houston, TX AAMWichita 3 3 3 1 6 7 6 1 3 MINNESOTA 4 6 4.70 1 1 0 6 3 3 2 2 1 4 7 6 6 1 4 7 1 3 1 3 1 3 3 2 2 3 3 2 3 3 3 2 3 3 | | | | | | | | AAA St. Paul | 1 1.69 | 4 | 4 0 | 21.1 | | 2 | 4 | | 7 |
| R.R. 6'S" 240 10/11/1996 Richmond, War Chesterfield, War A Fort Mees 0 1 800 1 1 0 2.0 3 4 2 3 4 2 3 4 4 2 3 4 4 2 3 3 4 4 2 3 3 4 4 2 3 4 4 2 3 4 4 2 3 4 4 2 3 4 4 2 3 4 4 2 3 4 4 2 3 3 8 1 1 0 6 11 1 0 6 11 1 0 6 1 1 0 1 2 6 1 1 2 6 6 1 1 0 1 3 8 4 2 2 2 2 2 2 2 2 2 2 2 | | | | | | | | MINNESOTA | 1 2 3.81 | 5 | 5 0 | 26.0 | | = | = | | |
| AMASt.Paul 0 0 3.38 5 5 0 160 11 7 6 6 11 MINNESUTA 4 6 4.70 15 11 0 61.0 68 37 35 18 47 MINNESUTA AMASt.Paul 2 0 2.21 7 7 0 56 22 21 10 9 10 38 MINNESUTA 0 1 3.60 1 1 0 5.0 3 3 2 2 3 | Josh Winder | | | 240 1 | | Richmond, VA | Chesterfield, VA | A Fort Myers | 0 1 18.00 | - | 1 0 | 2.0 | | 4 | 4 | | |
| MINNESOTA MANURESITA 4 6 4,70 15 11 0 61,0 69 37 35 18 47 1 0 61,0 69 37 35 18 47 1 0 61,0 69 37 35 18 47 1 0 61,0 69 37 35 18 47 1 0 61,0 69 37 35 18 47 1 0 61,0 61,0 61,0 61,0 61,0 61,0 61,0 | | | | | | | | AAA St. Paul | 0 0 3.38 | 5 | 5 0 | 16.0 | | 7 | 9 | | 1 |
| R-R 6-3" 222 9/77/2000 SugarLand, TX Houston, TX AAM/Minhta 2 0 2.21 7 7 7 0 56.2 5 24 26 77 AMMINEOTA 0 1 3.60 1 0 5.0 3 3 2 2 3 MINNEOTA 0 1 3.60 1 0 5.0 3 3 2 2 3 | | | | | | | | MINNESOTA | 4 6 4.70 | 15 | - | 67.0 | | 37 | 35 | | |
| 2 0 221 7 7 0 362 21 10 9 10 0 1 3.60 1 1 0 5.0 3 3 2 2 | Simeon Woods Richardson | | | 232 | | Sugar Land, TX | Houston, TX | AA Wichita | 3 3 3.06 | 16 1 | 5 0 | 70.2 | | 25 | 24 | | |
| 1 0 1 3.60 1 1 0 5.0 3 3 2 2 | | | | | | | | AAA St. Paul | 2 0 2.21 | 7 | 7 0 | 36.2 | | 10 | 6 | | 00 |
| | | | | | | | | MINNESOTA | 0 1 3.60 | - | 1 0 | 5.0 | | ო | 2 | | 8 |

| 品 |
|-----------|
| \equiv |
| E |
| 늘 |
| 0 |
| ပ |
| ä |
| E |
| 2 |
| 2 |
| ш |
| <u> </u> |
| 8 |
| щ |
| \approx |
| 띌 |
| 8 |
| ≥ |
| 2 |
| \leq |
| ≥ |
| Ξ |
| Ξ |
| NESO |
| ¥ |
| ź |
| ₹ |
| _ |
| |

| | | | | | E | MAJUK | LEAGUE KUSIEK, CUNI | IINOED | | | | | | | | | | |
|---------------------------------------|--------------|--------|------|------------|--------------------------|--------------------------|------------------------------|--------|------------|-------|--------|-------------------|---------------|-------|----------|------------|------------|---|
| NU. CAICHERS (Z): | <u>-</u> | ij. | W. | BUKN | BIRIMPLACE | KESIDENGE | ZUZZ CLUB | AVG | ·5 | | | | 8 | ¥° | | ₹. | 3 | S S |
| 27 Ryan Jeffers | R-R | 6.4 | 237 | 6/3/1997 | Raleigh, NC | Wilmington, NC | AAA St. Paul MINNESOTA | .229 | 6 2 | 35 | 25 44 | ~ = | o - | 5 6 | 77 73 | ₽ 69 | | 2.089 |
| 8 Christian Vázquez | R-R | 2.6. | 205 | 8/21/1990 | Bayamón, PR | Dorado, PR | BOSTON | .282 | * | | | | . 0 | . 8 | | 21.5 | | 8.031 |
| | | | | | | | HOUSTON | .250 | 35 | | | | 0 | - | | 18 | 0 | |
| NO INCIDIODO (9 1 II). | 12 | 5 | TW. | NGUA | PIDTUDIACE | DECIDENCE | AHI J COUC | V | ٥ | | | | g | | | 5 | 8 | o IM |
| | | 9 | 215 | 755/1994 | Santa Isahel PR | Houston TX | MINNESOTA | 291 | 136 | | | | , - | | | 2 8 | , - | 7 119 |
| 12 Kyle Farmer | - 4- - 2- | .0.9 | 202 | 8/17/1990 | Atlanta, GA | Atlanta, GA | CINCINNATI | .255 | 145 | | 58 134 | | - | 14 7 | 78 33 | 66 | 4 | 4.129 |
| | L-R | 6.1" | 177 | 10/24/1995 | Avon Park, FL | Winter Garden, FL | MINNESOTA | .272 | 136 | | | | 4 | | | 105 | 9 | 1.136 |
| | L-R | 6.2" | 205 | 4/30/1999 | Québec City, CAN | Québec City, CAN | AA Wichita | 300 | 113 | | | | m | | | 125 | 19 | 0.000 |
| 23 Royce Lewis# | R-R | 0.9 | 214 | 6/5/1999 | Aliso Viejo, CA | Frisco, TX | AAA St. Paul | .313 | 34 | | | | - | | | 32 | 12 | 0.142 |
| | | | | | | | MINNESOTA | .300 | 12 | | | | 0 | | | 2 | 0 | |
| 64 Jose Miranda | R-R | 6.2 | 206 | 6/29/1998 | Vega Alta, PR | Vega Alta, PR | AAA St. Paul | .256 | 21 | | | | 0 | | | 14 | 0 | 0.157 |
| - 1 | | | | | | | MINNESOTA | .268 | 125 | | | | 0 | | | 91 | - | |
| 11 Jorge Polanco | S-R | 0.9 | 214 | 7/5/1993 | San Pedro De Macorís, DR | San Pedro De Macorís, DR | AAA St. Paul | .500 | 1 | | | | 0 | | | 0 | 0 | 6.024 |
| | | | | | | | MINNESOTA | .235 | 104 | - | | - | 0 | | ı | 92 | က | |
| 39 Donovan Solano | R-R | 00 | 210 | 12/17/1987 | Barranquilla, COL | Miami, FL | AAA Louisville Cincinnati | .345 | o c | 29 | 2 10 | 4 4 | o c | 1 4 | 3 2 | ժ 5 | o c | 7.081 |
| | | | | | | | | \$ | 3 | | | | , | | | 5 | • | |
| NO. OUTFIELDERS (8): | B-T | Ħ | , M. | BORN | BIRTHPLACE | RESIDENCE | 2022 CLUB | AVG | G | | ~ | . 1 28 | æ | | | S | 器 | MLS |
| | R-R | 6.3 | 201 | 12/18/1993 | Baxley, GA | Baxley, GA | MINNESOTA | .224 | 92 | 340 (| 61 76 | 5 13 | ო | 28 5 | 51 34 | 116 | 9 | 6.160 |
| 21 Gilberto Celestino | F. | 6.1" | 191 | 2/13/1999 | Santo Domingo, DR | Santo Domingo, DR | AAA St. Paul | 000 | 2 | | | 0 0 | 0 | | | m | - | 1.057 |
| | | | | | | | MINNESOTA | .238 | 122 | | | 4 12 | - | | | 11 | 4 | |
| 13 Joey Gallo | L-R | 9 | 245 | 11/19/1993 | Henderson, NV | Dallas, TX | NEW YORK-AL | .159 | 82 | - 1 | 32 37 | 7 4 | - | 12 2 | | 106 | 2 | 6.103 |
| | | | | | | | LOS ANGEL ES-NL | .162 | 4 | | | 4 | - | | | 22 | - | |
| 26 Max Kepler | 7 | 6.4 | 227 | 2/10/1993 | Berlin, Germany | Naples, FL | MINNESOTA | .227 | 115 | | | 8 18 | - | | | 99 | က | 6.152 |
| 19 Alex Kirilloff | ⇉ | 6.2 | 214 | 11/9/1997 | Pittsburgh, PA | Fort Myers, FL | AAA St. Paul | .359 | 35 | | | 7 7 | 0 | | | 56 | - | 1.141 |
| | | | | | | | MINNESOTA | .250 | 45 | | | 5 7 | 0 | | | 36 | 0 | |
| 9 Trevor Lamach | L-R | 6.4" | 220 | 2/26/1997 | Walnut Creek, CA | Corvallis, OR | AA Wichita | .125 | 2 | | | 1 0 | 0 | | | 3 | 0 | 1.101 |
| | | | | | | | AAA St. Paul | .222 | 10 | | | | 0 | | | = | 0 | |
| | | | | | | | MINNESOTA | .231 | 51 | | | | 0 | | | 22 | 0 | |
| Michael A. Taylor | R-R | 6.4" | 210 | 3/26/1991 | Fort Lauderdale, FL | Boca Raton, FL | AAA Omaha | .250 | 2 | | | | 0 | | | 2 | 0 | 7.129 |
| - 1 | | | | | | | KANSAS CITY | .254 | 124 | | | | က | | | 109 | 4 | |
| 38 Matt Wallner | L-R | 6.2 | 247 | 12/12/1997 | Forest Lake, MN | Forest Lake, MN | AA Wichita | .299 | 78 | | | | Т | | | 107 | ∞ | 0.019 |
| | | | | | | | AWA St. Paul | .247 | 20 | 130 | 29 47 | 7 17 | m (| 9 6 | 31 35 | 8 8 | ٠, | |
| | | | | | | | MINNESULA | 877 | 2 | | | | - | | | 67 | - | |
| | | | | | | NON-ROSTER PLAYERS (28) | LAYERS (28) | | | | | | | | | | | |
| NO. PITCHERS (11): | B-T | Ħ | M. | BORN | BIRTHPLACE | RESIDENCE | 2022 CLUB | * | L ERA | 5 | es | | _ | H | <u>۳</u> | 88 | S | MLS |
| 53 Danny Coulombe | 1 | 5.10 | 213 | 10/26/1989 | St. Louis, MO | Plano, TX | AA Wichita | 0 | | - | - | | 1.0 | 0 0 | 0 (| - | 0 | 4.008 |
| | | | | | | | AAA St. Paul | 0 | | П | 0 | | 1.0 | 2 1 | 1 | 0 | - | |
| | | | | | | | MINNESOTA | 0 | - 1 | 0 | 0 | | 2.1 | 7 3 | 3 2 | 6 | 6 | *************************************** |
| 87 José De León | R-R | 6.2" | 217 | 8/7/1992 | Isabela, PR | Isabela, PR | FCL Blue Jays | 0 | - 1 | | - | | 1.0 | 0 0 | 0 (| 0 | 2 | 2.095 |
| | | | | | | | ADunedin | 0 | - 1 | | 0 | | 2.0 | 1 | - | - | e | ĺ |
| | | | | | | | AAA Buffalo | 0 | 0 4.35 | 00 | 2 | 0 | 0.1 | 0 8 | 3 | 7 | 15 | |
| 68 Randy Dobnak | R-R | 6.1" | 227 | 1/17/1995 | South Park, PA | Falling Waters, WV | FCL Twins | 0 | | | 2 | - 1 | 3.0 | 4 | | 0 | 4 | 3.038 |
| | | | | | | | A Fort Myers | 0 | | | T | | | | | 0 | 0 | *************************************** |
| 20 Discourse Paris | 4 | 1010 | | 00000000 | O. A | 4 | AAA St. Paul | T | - 3 | | m • | | | | | Je | 19 | |
| /o blayne cillow | n-n | 0.0 | /17 | 3/21/1999 | ot. Amami, LA | sorrello, LA | A FOIL MYBIS AA Wichita | | - 1 | | | | 1.2 57.1 6 | 60 33 | 28.0 | 30 | 1 79 | 000 |
| 57 leff Hoffman | R-R | 6.5" | 235 | 1/8/1993 | Latham, MY | Scottsdale, A7 | CINCINNATI | 2 | 0 3.83 | 35 | - | , c | | | | 3 8 | 5 | 4.105 |
| | | 2 | 2 | 5 | | | | | | ŀ | | , | l | İ | | 1 | : | 2 |

NON-ROSTER PLAYERS, CONTINUED (28)

| Otto Statistics of Statistics St | Cody Laweryson Patrick Murphy Oliver Ortega | R- R- | 4 tr | 717 | 3/10/1338 | SKOWIEGAII, ME | MOSCOW, ME | A+cedar kapids AA Wichita | 2 | 0 1.06 | 19 | 7 00 1 | | | 3 12 | | 12 | 7 4 | 0000 |
|--|---|---------|-------|------|------------|---------------------|---------------------|------------------------------|------|--------|----|--------|------|-----|------|--------|----------|----------------|-------|
| Part | Patrick Murphy. Oliver Ortega | R-R | 6.5" | | | | | WAY HIGHING | , | 5 | 2 | | | | | | 2 | CO | |
| Fig. 67 25 20 20 20 20 20 20 20 | atrick Mulphy Uliver Ortega | ¥ ¥ | | 000 | 0000 | | | | | | • | | i | i | İ | | | ŕ | 000 |
| Fig. 67 26 1027299 Birther CA Birt | Oliver Ortega | | 2 | 67.7 | 6/10/1995 | Chandler, AZ | Scottsdale, AZ | AAA Kochester | n (| | 9 | , | | i | | | | ε. | 1.023 |
| P. P. P. C. 17 1027995 Page P | Dliver Ortega | | | | | | | WASHINGTON | 0 | | 9 | 0 | | | | | ∞ | 4 | |
| Part | Loren Constant | R-R | .0.9 | 204 | 10/2/1996 | Nagua, DR | Nagua, DR | AAA Salt Lake | 2 | | 23 | 0 | | | | | ∞ | 27 | 0.116 |
| Page 19 Page | Joseph Conobor | | | | | | | LOS ANGELES-AL | - | | 12 | 0 | | | | | 8 | 33 | |
| MASS Post Post | Adion Sanchez | R-R | 6.4" | 217 | 7/1/1992 | Barstow, CA | Barstow, CA | AAA Rochester | - | | m | m | | | | | 2 | 10 | 6.113 |
| Part | | | | | | | | AMA St. Paul | m | | 10 | 10 | | | | | 15 | 33 | |
| Fig. | | | | | | | | WASHINGTON | က | | 7 | 7 | | | | | ∞ | 16 | |
| He ST 27 188 1272 1985 From M MW Weekha 0 0 0.0.3 2.0 2.0 2.0 1 1 1 2 2 2 2 1 2.2 2 1 2.0 2 1 2.0 2 1 2.0 2 1 2.0 2 2 1 2.0 2 2 1 2.0 2 2 2 1 2.0 2 3 | | | | | | | | MINNESOTA | 0 | | œ | က | | | | | 7 | 25 | |
| Fig. | ustin Schulfer | R-R | 6.2" | 186 | 12/22/1995 | Plover, WI | Plover, WI | A Wichita | 0 | | 15 | 0 | | | | | 4 | 30 | 0000 |
| Charton, N. C. Charton, N. Charton, N. C. Charton, | | | | | | | | AAA St. Paul | | | 83 | - | | | | | 13 | 31 | |
| MAST Part MAST | rock Stewart | <u></u> | 6.3" | 218 | 10/3/1991 | Normal: II. | Charlotte, NC | FCI Twins | | | - | - | | | | | 0 | 2 | 1.105 |
| State Stat | | | | | | | | A Fort Myers | | | | - | | | | | 3 | m | |
| Part Part With | | | | | | | | AMA St. Paul | 0 | | 7 | 0 | | | 9 6 | 5 | - | = | |
| 84. 84. <td></td> <td></td> <td></td> <td></td> <td></td> <td></td> <td></td> <td></td> <td></td> <td></td> <td></td> <td></td> <td></td> <td></td> <td></td> <td></td> <td></td> <td></td> <td></td> | | | | | | | | | | | | | | | | | | | |
| P. R. 511 225 10011959 | TCHERS (6): | | Ħ | M. | BORN | BIRTHPLACE | RESIDENCE | 2022 CLUB | AVG | 5 | | | i 2B | 38 | £ | _ | | æ | MLS |
| P. R. 511 223 71/1599 Barranquilla, OLI Ratinopolila, OL | ivid Bañuelos | | 5'11" | 225 | 10/1/1996 | Ontario, CA | Ontario, CA | AAA St. Paul | .204 | 22 | | | 7 7 | 0 | | | | 0 | 0.000 |
| P. R. 67 229 101/1992 Columbia SS Avector Paper | ir Camargo | | 5.11" | 237 | 7/1/1999 | | | FCL Twins | .273 | m | | | | - | | | | 0 | 0.000 |
| Part Part Columbia SC Columbia SC Awkerba 229 45 121 20 3 5 0 0 0 0 0 0 0 0 0 0 0 0 0 0 0 0 0 | | | | | | | | A+ Cedar Rapids | .296 | 28 | | | | 0 | | | | 0 | |
| Part | | | | | | | | AA Wichita | .239 | 46 | | | | 0 | | | | 4 | |
| P. R. 60° 206 1122/1996 Corona C.A. Stritschell, A. M. Wichita 187 19 10 10 10 10 10 10 10 | ayson Greiner | R-R | 9.9 | 252 | 10/11/1992 | Columbia, SC | Columbia, SC | AAA Reno | .232 | 45 | | | | 0 | | | | - | 3.046 |
| Colore C | | | | | | | | ARIZONA | .167 | 2 | | | | 0 | | 0 2 | က | 0 | |
| P. P. Color 1723 1949 1723 1949 1723 1949 1723 1949 1723 1949 1723 1949 1723 1949 1723 1949 | ance Sisco | L-R | 6.5 | 216 | 2/24/1995 | Corona, CA | Sarasota, FL | AAA St. Paul | .194 | 10 | | | | 0 | | | | 0 | 3.009 |
| C12 | is Williams | R-R | 0.9 | 509 | 11/23/1996 | Garden Grove, CA | Garden Grove, CA | AA Wichita | .277 | 75 | | | | - | | | | 2 | 0.000 |
| 1. L.R. 5110' 194 6/91/1992 Vista, CAA Scottsciale, AZ LIGAMSELESMI 1000 2 4 0 0 0 0 0 | | | | | | | | AAA St. Paul | .192 | 42 | | | | 0 | | | | 0 | |
| CIC B-T HT WT BORN BIRTIPLICE RESIDENCE 220 CLUB NW CHILD 2723 CLUB N | Wolters | | 5.10" | 194 | 6/9/1992 | Vista, CA | Scottsdale, AZ | AMA Oklahoma City | .230 | 61 | | | | П | | | | 0 | 5.040 |
| CD CD CD CD CD CD CD CD | | | | | | | | LOS ANGELES-NL | .000 | 2 | | | | 0 | | | | 0 | |
| Total RR 62" 230 4/18/1996 Chadds Ford, PA Chadds Ford, PA MWitchia 288 87 320 43 76 13 0 0 0 0 0 0 0 0 0 0 0 0 0 0 0 0 0 0 | ELDERS (7): | B-T | Ħ | , MT | BORN | BIRTHPLACE | RESIDENCE | 2022 CLUB | AVG | | | | | 88 | | | | SB | MLS |
| Part | rew Bechtold | R-R | 6.2 | 230 | 4/18/1996 | | Chadds Ford, PA | AA Wichita | .238 | | | | | 0 | | | | 2 | 0.000 |
| S-R 6.2" 128 5/23/1996 Lincoln, NE AMSKI-Paul 2.59 144 34 40 6 2 | | | | | | | | AMA St. Paul | 220 | | | | | 0 | | | | 0 | |
| S-R 61" 217 21/4/2001 San Luis Obispo, CA | nael Helman | R-R | 6.2 | 189 | 5/23/1996 | Lincoln, NE | Lincoln, NE | AA Wichita | .278 | | | | | 2 | | | | 9 | 0.000 |
| S. F. G. T. 217 2714/2001 San Luis Obispo, CA San Luis Obispo, CA F. C. Minss 333 4 17 2 6 2 0 R. F. F. G. T. 28 3723/1999 DeLand, F. Orange Park, F. F. C. Minss 375 2 8 1 1 3 0 0 R. F. F. G. T. 288 6/4/1999 Rye Brook, NY Chapel HII, MC AN Wichita 250 226 89 288 50 65 13 0 R. F. F. G. T. 288 6/4/1999 Rye Brook, NY Chapel HII, MC AN Wichita 250 220 22 89 28 50 65 13 0 R. F. F. G. T. 288 6/4/1999 Rye Brook, NY Chapel HII, MC AN Wichita 250 220 22 89 28 50 65 13 0 R. F. F. G. T. 280 10/23/1990 Mooresboro, MC Houston, TX ANA Nashrille 250 75 289 39 62 11 2 R. F. F. G. T. 260 10/23/1990 Mooresboro, MC Houston, TX ANA Nashrille 250 75 289 39 62 10 2 R. F. F. G. T. 260 10/23/1990 Mooresboro, MC Houston, TX ANA Nashrille 250 250 39 62 10 2 R. F. F. G. T. 260 10/23/1990 Mooresboro, MC Moreno Walley, CA MAN Nashrille 250 250 39 62 10 2 R. F. F. G. T. 250 10/23/1990 Mooresboro, MC Moreno Walley, CA MASSIVIBATI 220 250 39 62 10 2 R. F. F. G. T. 250 11/24/1995 Moore Valley, CA Moreno Walley, CA MASSIVIBATI 221 11/24/1997 Moore Valley, CA MASSIVIBATI 231 11/24/1997 Moore Valley, CA MASSIVIBATI 231 11/24/1997 Moore Valley, CA MASSIVIBATI 231 11/24/1997 Moore Valley, CA MASSIVIBATI 231 11/24/1997 Moore Valley, CA MASSIVIBATI 231 11/24/1997 Moore Valley, CA MASSIVIBATI 231 11/24/1997 Moore Valley, CA MASSIVIBATI 231 11/24/1997 Moore Valley, CA MASSIVIBATI 231 11/24/1997 Moore Valley, CA MASSIVIBATI 231 11/24/1997 Moore Valley, CA MASSIVIBATI 231 11/24/1997 Moore Valley, CA MASSIVIBATI 231 11/24/1997 Moore Valley, CA MASSIVIBATI 231 11/24/1997 Moore Valley, CA MASSIVIBATI 231 11/24/1997 Moore Valley, CA MASSIVIBATI 231 11/24/1997 Moore Valley, CA MASSIVIBATI 231 11/24/1997 Moore Valley, CA MASSIVIBATI 231 11/24/1997 Moore Valley, CA MASSIVIBATI 231 11/24/1997 Moore Valley, CA MASSIVIBATI 231 11/24/1997 | | | | | | | | AMA St. Paul | .250 | | | | | 1 | | | | 30 | |
| AWY With the Company of Company | ks Lee | S-R | 6.1 | 217 | 2/14/2001 | San Luis Obispo, CA | San Luis Obispo, CA | FCL Twins | 353 | | | | | 0 | | 3 0 | 0 | 0 | 0.000 |
| R.R. G.C. 155 3723/1999 DeLand, FL Change Park, FL AWWehla 241 90 36 59 8 1 3 0 0 0 0 0 0 0 0 0 0 0 0 0 0 0 0 0 0 | | | | | | | | A+ Cedar Kapids | 5289 | | | | | 0 0 | | | | 0 6 | |
| Name | | | | | | | | AA Wichita | .375 | | | | | 0 0 | | - 1 | | ۰, | |
| Part | tin Martin | R-R | 0.9 | 185 | 3/23/1999 | DeLand, FL | Orange Park, FL | FCL Twins | .250 | | | | | 0 | | | | - 3 | 0.000 |
| R. R. 510° 174 82/1/1999 Eign. IL AMS. Paul 223 92 301 48 67 20 2 | on Cohoto | 0 0 | 6.3 | 950 | 0/4/1000 | Dun Brook MV | Chand Lill NO | At Coder Decide | 147 | | | | | n c | | | | * ° | 0000 |
| F.R. 6'1" 260 10729/1990 Mooreshoro, N.C. Houston, IX AAA AKI, Paul 223 92 301 48 67 20 2 | Oppor | | 4 | 3 | 000 | | | AA Wichita | 179 | | | | | , . | | | | 2 6 | 8 |
| R.R. 61" 260 107.95/1990 Moorestoro, N.C. Houston, T.K. AAA Mashulile 230 75 269 39 62 11 2 2 2 2 2 2 2 2 | rt Soto | | 5.10" | 174 | 8/21/1989 | Elgin, IL | Elgin, IL | AAA St. Paul | .223 | | | | | 2 | | | | 6 | 0.021 |
| Skd); B-1 H. WT BORN BIRTHPLACE RESIDENCE 2022 CLUB AKG C AB R H 29 20 2 0 0 0 0 0 0 0 | r White | | 6.1 | 260 | 10/29/1990 | boro, | Houston, TX | AMA Nashville | .230 | | | | | 2 | | | | 4 | 2.101 |
| S (4). B-T H.T. WT. BORN BIRTHPLACE RESIDENCE 2022 CLUB AVG 6 AB B H 28 34 2 9 2 0 4.8 S.R 5.T 2.05 4.24/1997 R.O FROTTSI, Lucie, F.L. AMA FRONT 2.55 8 34 2 9 2 0 4.8 S.R 1.7 AMA STAND 2.27 1.12 37 1.12 38 4 8 1 1 0 AMASTR PAUL 2.27 1.26/1992 La Habura, CA Chino HHIS, CA AMASTR PAUL 2.27 1.22 3.5 8 9 7 1 0 AMASTR PAUL 2.2 1.726/1992 La Habura, CA Chino HHIS, CA AMASTR PAUL 2.20 1.1 40 5 1 1 1 1 1 1 1 1 1 1 1 1 1 1 1 1 1 1 1 | | | | | | | | AAA Gwinnett | .227 | | | | | 0 | | | | - | |
| S-R 61" 2.06 4/24/1997 Ro Piedras PR Port St Lucie R. AM-Toledo 265 8 34 2 9 2 0 as L-R 60" 156 1/24/1995 MorenoValley, CA MorenoValley, CA MAST Paul 237 112 376 47 88 10 2 B RN 61" 221 1/26/1992 La Habria CA Chino Hills, CA MAST Paul 237 122 36 19 1 1 0 RR 61" 221 1/26/1992 La Habria CA Chino Hills, CA MAST Paul 329 11 40 5 10 1 1 B Royal Obs. MIN MINNESSOR 237 155 33 46 10 0 | FIELDERS (4): | В-Т | Ħ | , MT | BORN | BIRTHPLACE | RESIDENCE | 2022 CLUB | AVG | | | | | 38 | | RBI BB | S | SB | MLS |
| s L-R 6'0" 195 1/24/1995 Mareno Valley, CA Mareno Valley, CA Mareno Valley, CA Mareno Valley, CA Mareno Valley, CA Mareno Valley, CA Mareno Valley, CA Mareno Valley, CA Mareno Valley, CA Mareno Canno Hills, CA Mareno | Castro | S-R | 6.1" | 506 | 4/24/1997 | Rio Piedras, PR | Port St. Lucie, Fl. | AAA Toledo | ,265 | | | | | 0 | | | 10 | m | 3.017 |
| s L-R 6'0° 195 1/24/1995 Moreno Valley, CA Moreno Valley, CA AMA St. Paul 237 1'102 3'16 64 89 21 1 1 minimizara 1.21 28 58 9 7 1 0 minimizara 1.21 28 58 9 7 1 0 minimizara 1.22 1 1/26/1992 La Habra, CA Chino Hills, CA AMA St. Paul 2.55 11 40 5 10 1 1 1 minimizara 2.33 66 150 3.3 3 0 0 R-L 6'2° 213 11/21/1988 Royal Coak, MI Royal Coak, MI AMA Scranton/Miles-Barre 2.27 53 155 33 46 10 0 | | | | | | | | DETROIT | .241 | | | | | 2 | | 31 15 | 82 | 6 | |
| NAMESOTA NAMESOTA 121 28 58 9 7 1 0 | rk Contreras | L-R | 0.9 | 195 | 1/24/1995 | Moreno Valley, CA | Moreno Valley, CA | AAA St. Paul | 237 | | | | | - | | | 125 | 23 | 0.042 |
| R.R. 6.1" 221 1/26/1992 La Habra, CA Chino Hills, CA MASI, Paul 259 11 40 5 10 1 1 1 1 1 1 1 1 1 1 1 1 1 1 1 1 1 | | | | | | | | MINNESOTA | .121 | | | | | 0 | | | 21 | - | |
| MINNESOTA 233 35 3 0 R-1 6.2" 213 11/21/1988 Royal Odk M Royal Odk M AMA Scranton Milkes-Barre 297 53 155 33 46 10 0 | e Garlick | R-R | 6.1 | 221 | 1/26/1992 | La Habra, CA | Chino Hills, CA | AAA St. Paul | .250 | | | |) 1 | 1 | | 9 / | 16 | 0 | 2.163 |
| R-1, 6.2" 2.13 1.1/21/1988 Raya Dak, M Raya Dak, M AAA Scranton/Wilkes-Barre 2.97 5.3 1.55 3.3 4.6 1.0 0 | | | | | | | | MINNESOTA | .233 | | | | e . | 0 | | | | 0 | |
| | ın LaMarre | 군 | 6.2" | 213 | 11/21/1988 | Royal Oak, MI | Royal Oak, MI | AAA Scranton/Wilkes-Barre | .297 | | | | 3 10 | 0 | | | | 7 | 1.110 |



MINNESOTA TWINS 2023 SCHEDULE / TWINS.COM / 612-33-TWINS

| | SUN | MON | TUE | WED | THU | FRI | SAT | | SUN | MON | TUE | WED | THU | FRI | SAT |
|-------|------------------------|-------------------|-----------------------------|---------------------|---------------------|---------------------|---------------------|-----|-------------------------------|-----------------------|------------------------|------------------------------|-------------------|---------------------|----------------|
| | | | | | 30 S/B KC | 31 | 1 B KC | > | | 1 | 2 S/B | 3 B | 4 B | 5 B | 6 B |
| PR | | | | | 3:10 | | 3:10 | Σ | | | CWS 6:10 | CWS 6:10 | CWS 1:10 | CLE 6:10 | 5:10 |
| AP | 2 S/B KC | 3 B MIA | 4 S/B MIA | 5 B MIA | 6 S/B | 7 | 8 B | ~ | 7 S/B CLE | 8 | 9 S/B | 10 B | 11 B | 12 B | 13 B |
| | 1:10 | 5:40 | 5:40 | 12:10 | 3:10 | | 1:10 | | 12:40 | | 6:40 | 6:40 | 12:10 | C 7:10 | C 1:10 |
| | 9 S/B | 10 B | 11 S/B | 12 B | 13 B NYY | 14 B NYY | 15 B NYY | | 14 S/B | 15 B LAD | 16 B LAD | 17 B LAD | 18 | 19 B LAA | 20 B LAA |
| | 1:10 | S 1:10 | 6:40 | \$, 12:10 | 6:05 | 6:05 | 12:05 | | C _{1:10} | 9:10 | 9:10 | 2:10 | | 8:38 | 9:07 |
| | 16 S/B NYY | 17 | 18 S/B BOS | 19 BOS | 20 B BOS | 21 B | 22 B | | 21 S/B LAA | 22 B/F1 | 23 S/B | 24 B | 25 | 26 B | 27 B |
| | 12:35 | | 6:10 | 6:10 | 12:35 | 7:10 | 1:10 | | 3:07 | ₩ 6:40 | 6:40 | 12:10 | | 7:10 | 1:10 |
| | 23 WSH S/B 1:10 | 24 B | 25 S/B | 26 B | 27 B | 28 B | 29 B | | 28 S/B | 29 B HOU | 30 s/B HOU | 31 B HOU | | | |
| | 30 KC s/B 1:10 | 1 6:40 | 1 6:40 | 11 12:10 | KC _{-6:40} | FC 3:10 | KC. 1:10 | | 1:10 | 3:10 | 7:10 | 7:10 | | | |
| | SUN | MON | TUE | WED | THU | FRI | SAT | | SUN | MON | TUE | WED | THU | FRI | SAT |
| Щ | | | | | 1 B | 2 B | 3 F | ≻ | | | | | | | 1 BAL |
| NO | | | | | C 6:40 | | C 6:15 | OLY | | | | | | | 3:05 |
| 7 | 4 S/B | 5 | 6 S/B TB | 7 B TB | 8 B | 9 B | 10 B TOR | 7 | 2 S/P BAL | 3 B | 4 B | 5 B | 6 | 7 B | 8 B |
| | C 1:10 | | 5:40 | 5:40 | 12:10 | 6:07 | 2:07 | | 11:05 | KC _{.6:40} | KC 1:10 | KC _{.6:40} | | 7:10 | 1:10 |
| | 11 S/B | 12 | 13 S/B | 14 B | 15 B | 16 B | 17 B | | 9 S/B | 10 ALL:STAR | | 12 L-STAR B | | 14 B OAK | 15 B OAK |
| | 12:37 | 10 - | 6:40 | 12:10 | 担 6:10 | 担 7:10 | 担 1:10 | | 1:10 | o o | | ATTLE | | 8:40 | 6:07 |
| | 18 S/B | 19 B | 20 S/B | 21 B | 22 B | 23 B DET | 24 F DET | | 16 S/B OAK | 17 B/F1 SEA | 18 B | 19 B | 20 B SEA | 21 B | 22 F |
| | 到 1:10 25 S/B | ⊅ 6:40 | 5 6:40 27 S/B | 5 6:40 | B _{12:10} | 6:10 30 B | 6:15 | | 3:07 23 CWS | 8:40 24 SEA | 8:40 25 \$/B | 8:40 26 B | 2:40 27 | % 7:10 | % 6:15 29 B |
| | DET | ATL | ATL | ATL | 29 | BAL | | | 30 KC | 8 6:40 31 | @ | Ø | 21 | KC | KC |
| | 12:40 | 6:20 | 6:20 | 11:20 | | 6:05 | | | S/B 1:10 | 31 | 6:40 | 12:10 | | 7:10 | 6:10 |
| | SUN | MON | TUE | WED | THU | FRI | SAT | | SUN | MON | TUE | WED | THU | FRI | SAT |
| F | | | 1 S/B STL | 2 B STL | 3 B STL | 4 B | 5 B | C | | | | | | 1 B | 2 F TEX |
| Š | 6 C/D | | 6:45 | 6:45 | 6:45 | 7:10 | 6:10 | ŏ | 2 0/2 | 4 5 | = 0/D | 4 5 | _ | 7:05 | 6:15 |
| UGUST | 6 S/B | 7 B DET | 8 S/B DET | 9 B DET | 10 B DET | 11 B PHI | 12 B PHI | 7 | 3 S/B TEX | 4 B CLE | 5 S/B CLE | 6 B | 7 | 8 B | 9 B |
| A | 13 S/B | 6:10 14 | 6:10 | 6:10 | 12:10 | 6:05 | 5:05 | П | 1:35 10 S/B | 5:10 | 5:10 | 12:10 | 14 B | 7:10 | 1:10 16 B |
| | PHI | | 70 | 油 | " | | | S | ₩. | | - | | CWS | CWS | cws |
| | 12:35 20 S/B | 21 | 22 S/B | 23 B | 24 B | 7:10 25 B | 6:10 26 F | | 17 S/B | 1B _{6:40} | 1B _{6:40} | 1B _{12:10} | 6:10 21 | 6:40 22 B | 6:10 |
| | | | MIL | MIL | ng. | A D | A | | CWS | CIN | CIN | CIN | | * | * |
| | 1:10 27 S/B | 28 B | 7:10 29 S/B | 1:10 30 B | 31 6:10 | <u>4</u> . 7:10 | ≜ . 6:15 | | 1:10 24 LAA | 5:40 25 | 5:40 26 \$/B | 11:35 27 B | 28 B | 29 B | 30 B |
| | 110 | Com | Com | Cuara | | | | | 5/B 1:10 1 COL 5/B 2:10 | | A 's 6:40 | A 's _{-6:40} | A 's 12:10 | COL | COL |
| | <u>■</u> 1:10 | 6:40 le Home | 6:40 | 12:10 | oloot Ho | mo Com | 05 | | S/B 2:10 | | ~ ₹ 6:40 | ~ ₹ 6:40 | ~ ₹ 12:10 | 7:10 | 7:10 |
| | Vail | re Home | Gaines | | elect Ho | me Gam | les | | | | | | | | |

All games on News Talk 830 WCCO, 102.9 The Wolf, Treasure Island Basebali Network and streaming on the Audacy app. Schedule subject to change. All Spanish game broadcasts are streaming on twinsbeisbol.com and on SAP through BSN.

Premium Home Games Home Opener







