

TABLE OF CONTENTS

All-Star Game	401 403	Logos Interleague History,
Boxscores, '65, '85, '14 Future's Game, Twins	400	Major League Basel
Home Run Derby, Twins	400	Media Policies
Players Twins	404	Regular Season
Players, Twins American League Leaders, Twins	239	Spring Training
Anniversary Teams		Metrodome Metropolitan Stadiu
25th Season	422	Metropolitan Stadiu
40th Season	422	Minor Leagues
All-Metrodome Team	423	Affiliate History Affiliates and S
	424	Affiliates and S
Attendance Data		All-Stars, 2016
Annual, Home/Road		Awards, Twins, Bios, Front Office
Crowds of 50,000-plus	189	Bios, Minor Lea
Hammond Stadium, All-Time	190	Bios, Players
Home Highs	190	Dominican Aca
Opponents' Highs in Minnesota	2/19	Organization In
Target Field Top Attendance Figures	190	Organization Le
Misc. Attendance Facts & Figures	189	Recap, 2016
Awards		Records, Annua
Robert O. Fishel Award	431	Scouting & Min
John Gordon Award	426	Schedules, 201
Killebrew Community Service Award Twins Annual	385	Stadiums and
Twins Annual	234-236	Trainers
Twins Individual and Organization	237-238	Opening Day
Twins TraditionBBWAA, Twin Cities Chairmen and Chapter	5	Information
BBWAA, IWIN Cities Chairmen and Chapter	431	Lineups Starters, Openi
Batting Data Annual Team Figures	100	
Alinual lealii Figures	100	Starts, Opening Pinch-Hitting Data
Average, 300	206	All-Time, Twins
Curlo Performances	38	Twins 2016
Cycle Performances	209	Twins, 2016 Yearly Leaders,
Hits, 200 in Season	194	Pitching Data
Hitless Streaks	205	Annual Team Fi
Hitting Streaks	208	Career, Twins
Pitchers	276	Low-Hit Games
Rookies, Top Ten	201	Position Players
lop len. Season & Career	196-198	Rookies, Top Te
Yearly Leaders, Twins	208	Scoreless Innin
Bios		Shutout Inform
Communications, Twins	432	Top Ten, Season
Clubhouse Staff, Twins	27-28	20-Game Winn 200 Innings Pit
Coaches, 2017 Twins	19-26	Yearly Leaders.
Molitor, Paul	16 19	Poeteogeon
Players 2017 Twins	20 1/12	Postseason Boxscores
Players, 2017 Twins Pohlad, Jim	5	Leaders, Battin
St. Peter, Dave	6	Records
Falvey, Derek		Date, Record B
Levine, Thad	10	Franchise, 190 Home & Road,
Broadcast		Home & Road,
Broadcasters, 2017	427-429	Monthly, All-Tin
Radio Affiliates	426	Twins Individua
Radio Production Crew	427	Twins Individua
Spanish Language Radio Broadcast Television Production Crew	428	Twins Team, Ga
Television Production Crew	428	Twins Team, Se
Treasure Island Baseball Network Teams, Year-by-Year	426	Retired Numbers, T
leams, tear-by-tear	425	Roster All-Time, Twins
Community, Twins Draft Picks, Twins First Round	406-407	Built, 2017 Ros
Draft, Twins 2016	221	40-Man Spring
Fielding Data	331	Invites, 2017
Annual Team Figures	199	Rules
Trinle Plays	188	Earned Runs
Triple Plays Front Office Directory	2-4	Player Limits
Hall of Fame		Qualifying Num
National Baseball Info	439	Rookie Qualific
Twins	410-416	Saves
Home Run Data		Schedule
By Position, 2016	158	2017 Regular S
Grand Slams, Twins	212-213	Target Field Wo
Grand Slam Records, Twins	213	Scouting Staff
Home & Road, Annual	210	Spring Training Info
In First Game as Twins	/0	CenturyLink Sp
Individual Breakdown, 2016	158	Standings Major League
Inning, 3-or-more	214	Major League,
Inside-the-Park	211	Yearly, Twins Statistics, Twins, 1
Last By Twins Pitcher Leadoff Homers, Twins Career	210	
Leadoff Homers, Iwins Career Longest, Twins	ZIU	Target Field Accolades
	100	Concerts
Three Game	100	
Three Game	100	Information
Three, Game		Information Firsts

	435
ogos	418
nterleague History, Twins	184
lajor League Baseball Directory	168
ledia Policies Regular Season	
Spring Training	13/
letrodome	421
Spring Training letrodome letropolitan Stadium	420
linor Leagues	
Affiliate History	315
Affiliates and Statistics31	2-325
All-Stars, 2016	313
Awards, Iwins, 201632	7-328
Rios Minor League Coordinators	311
Bios Players. 3	32-38
Ilinor Lagues	325
Organization Information	308
Organization Leaders, 2016	318
Recap, 2016	310
Records, Annual	321
Schodules 2017	326
Stadiums and Attendance	308
Trainers	316
pening Day	
Information 24	9-252
Lineups25	0-252
Lineups	252
inch-Hitting Data All-Time, Twins. Twins, 2016 Yearly Leaders, Twins	164
Twins, 2016.	164
Yearly Leaders, Twins	186
itching Data	
Annual Team Figures	187
Career, Iwins	207
Position Players	102
Rookies Ton Ten	202
Scoreless Innings Streak, Twins Starters	193
Career, Twins	7-218
Top Ten, Season & Career19	8-200
20-Game Winners, Twins	215
200 Innings Pitched, Twins	217
ostseason	213
Boxscores28	
Leaders, Batting/Pitching	306
ecords	
Date, Record By, 1961-16 Franchise, 1901-2016	204
Franchise, 1901-201624	0-245
Home & Road, Annual	205
Twins Individual Game 19	1_193
Twins Individual Season	194
Twins Team, Game	2-193
Twins Team, Season	195
Home & Koad, Annual	8-409
All-Time, Twins	9-223
Built, 2017 Roster	0.441
Invites, 2017	1/12
ulos	
Earned Runs Player Limits Qualifying Numbers Rookie Qualifications Saves	117
Player Limits	10
Qualifying Numbers	140
Rookie Qualifications	98
Saves	384
chedule 2017 Regular SeasonInside Back	Cover
Target Field Worknut	430
couting Staff. pring Training Information	329
pring Training Information43	3-438
CenturyLink Sports Complex	433
tandings	
Wajor League, 2016	163
Major League, 2016 Yearly, Twins	3-285
arget Field	0-200
Accolades39	3-394
Concerts	395
Information38	8-389
E. I.	

Renovations	397
Seating DiagramStatues	392
Statues	395
Target Field Station	396
Target Field Station	390
ades, Twins 1961-2016	220 233
Last Trade With. Twins	
niforms	Z33
	417 410
History of Uniforms	
Sleeve Patches	
Uniform Numbers, All-Time Twins	224-228
ar in Review, 2016	
Extra-Inning Games	153
Dav-Bv-Dav	155-15/
Designated Hitters, Twins	164
Final Stats	150-152
At a Glance, Twins	165
Highe & Lowe	150
Pacesetters, Twins	165
Transactions, Twins	160 162
Vs. Left-handers	
Vs. Right-handers	15A
vs. Right-handers	154

AREAS OF INTEREST

30 2B/30 HR, Twins	51
Air Miles Traveled, 2017	7
AL Central History	133
Arizona Fall League, Twins	90
Baseball America Top 10 Prospects	114
Baseball America Top League Prospects	317
Biggest Innings, Twins	
Birthdates, Twins	
Calculating Baseball Statistics	
Clinching Dates, Twins	275
Coaches, 1961-17	24
Come From Behind Wins, Twins	
Entire Career With Twins	
Home Runs. Both Sides Of Plate	
Homestand, Twins Best	202
Longest Games By Inning, Twins	
Longest Game By Time, Twins	
Losing Streaks, Twins	
Magic Number	282
Managers, 1961-17, Twins	18
Milestone Wins. Twins	108
Minnesota Natives, Twins	103
MLB Team Batting Ranks Since 1961	
Most Games By Position, Twins	31
Most Years By Position, Twins	236
Opposition, Top Hitters/Pitchers	183
Professional Debut With Twins	323
Pronunciation Guide, Twins	53
RBI, 100-Plus Seasons	279
Record by Decade, Franchise	
Roberto Clemente Award	88
Rookie of the Year, Twins	
Runs, Most Scored in a Game, Twins	95
Stolen Base Leaders, Twins Yearly Minor Leaguers	319
Straight Steal of Home, Twins	58
Ten-or-More Years with Twins	272
Twins Leadership History	8
Twins on Twitter	148
Winning Streaks	260
Wins, Consecutive vs. Opponent	280
World Baseball Classic Participants, 2017	34

MEDIA GUIDE SECTI	ONS
Front Office Directory/Bios	2-14
Coaches and Staff	15-28
Player Bios	29-148
2016 Year In Review	149-166
Opponents	167-184
History and Records	185-246
Year to Year	247-285
Twins In Postseason	287-306
Minor Leagues and Scouting	307-385
Target Field	387-397
All-Star Game	399-404
Miscellaneous	405-442

The 2017 Minnesota Twins Media Guide was researched, written and edited by Dustin Morse, Mitch Hestad, Mike Kennedy, Brace Hemmelgarn, Cori Frankenberg, Carlos Font, Hannah Hilbert and Matt McMullen, Erik Bremer and Dukes Knutson and is based on information available through February 9, 2017. All statistics were provided by Major League Baseball and are considered unofficial, Images courtesy of Brace Hemmelgarn, Wayne Knyduba, Mike Janes, Bruce Kluckhohn, Howard Gray, Steve Woltmann, Mike Kennedy, Getty Images, MLB Photos, Mortenson Construction and Populous. The information contained is copyrighted and prepared for the use of members of the media. Those wishing to use any of the enclosed material for commercial purposes should contact the Minnesota Twins Communications department.

MINNESOTA TWINS BASEBALL CLUB TARGET © FIELD

1 Twins Way

Minneapolis, MN 55403
Telephone (612) 659-3400
Ticket Information: (612) 33-TWINS or 1-800-33-TWINS
@Twins • facebook.com/twins • www.twinsbaseball.com

EXECUTIVE BOARD

BILL POHLAD

JIM POHLAD

BOB POHLAD

DAVE ST. PETER

	ADMINISTRATION
Executive Chair	Jim Pohlad
	Dave St. Peter
	Laura Day
Executive Vice President, Chief Administrative Of	ficer/Chief Financial OfficerKip Elliott
	Derek Falvey
	Mike Clough
Senior Vice President, Honor Gales and Golffelm	Mary Giesler
	Matt Hoy
	Thad Levine
Vice President Assistant General Manager	Rob Antony
Vice President Technology	John Avenson
Vice President, reciniology	Raenell Dorn
Vice President Ticket Operations	Paul Froehle
Vice President Player Personnel	Mike Radcliff
Senior Director Rallnark Development and Planni	ing
Spacialist Laral Operations	Jenaye Brown
Evacutiva Assistants	Danielle Berg, Joan Boeser
	Bert Blyleven, Rod Carew, Kent Hrbek, Tom Kelly, Jack Morris, Tony Oliva
Special Assistants	bert blylevell, hou datew, helit filben, folli helly, Jack Morris, folly oliva
	BASEBALL OPERATIONS
Special Assistants to Baseball Operations	Michael Cuddyer, LaTroy Hawkins, Torii Hunter
Director, Minor League Operations	Brad Steil

brockett of Enrice	
Special Assistants to Baseball Operations	Michael Cuddyer, LaTroy Hawkins, Torii Hunter
Director, Minor League Operations	Brad Steil
Director, Minor League Operations Senior Advisor, Scouting Director, Scouting Director, Team Travel	
Director, Scouting	Sean Johnson
Director, Team Travel	Mike Herman
Minor League Field Coordinator	Joel Lepel
Minor League Field Coordinator Pro Scouting Coordinator Director, Baseball Research	Vern Followell
Director, Baseball Research	Jack Goin
Senior Manager, Minor League Administration	
Senior Manager, Scouting and International Administration Senior Manager, Florida Operations and Dominican Academy	Amanda Daley
Senior Manager, Florida Operations and Dominican Academy	Brian Maloney
Administrative Assistant Scouting	Rrittany Minder
Assistant, Florida & Latin American Operations	Rafael Yanez
Assistant, Florida Operations Assistant	Victor Gonzalez
Assistant, Florida & Latin American Operations Assistant, Florida Operations Assistant Analyst, Baseball Research	Zane McPhee
Baseball Operations Assistant	Nick Beauchamp

COMMUNICATIONS

Senior Director, Communications	
Senior Manager, Communications	Mitch Hestad
Manager, Communications and Publications	Mike Kennedy
Assistants, Communications	Carlos Font, Cori Frankenberg
Team Photographer	Brace Hemmelgarn
Team Curator	

COMMUNITY RELATIONS

Senior Director, Community Relations	Brvan Donaldson
Senior Manager, Community Relations	
Manager, Community Programs	Josh Ortiz
Manager, Community Programs	Gloria Westerdahl
Coordinator, Community Relations	Sondra Ciesielski
회 [2] 전 10 10 10 10 10 10 10 10 10 10 10 10 10	

	ITENT
Multimedia Specialists	Peter Nelson, Matt Semke, Michael Richmond
Specialist, Digital Communications	Brea Hinegardner
Specialist, Digital Content	
Public Address Announcer	Adam Abrams
BRO	NDCAST
Manager, Broadcast	Andrew Halverson
Radio Network Executive Producer	
Radio Network Play-by-Play	
Radio Network Studio Host/Play-hy-Play	Dan Gladden Kris Atteberry
Radio Network/Television Analyst	
Radio Engineer	Kyle Hammer
Television Play-by-Play	
Spanish Radio Play-by-Play	Bert Blyleven, LaTroy Hawkins, Torii Hunter, Roy Smalley Alfonso Fernandez
Spanish Radio Analyst	Alfonso Fernandez
CORPORATE	PARTNERSHIPSJeff Jurgella
Senior Director, Corporate Partnerships	Jeff Jurgella
Senior Account Executives	Doug Beck, Karen Cleary, Chad Jackson, Jordan Woodcroft
Manager, Client Services	Amelia Johnson
Senior Coordinator, Client Services	
Coordinator Client Services	
Research and Project Specialist	
	KETING
	Brandon Johnson
Senior Manager. Business Strategy and Analytics	
Director, Diversity Marketing	Miguel Ramos
Senior Manager, Marketing and Promotions	Julie Vavruska
Manager Marketing Communications	Will Delaney Beth Vail Palm
Senior Coordinator, Brand Marketing	Mitch Retelny
Coordinator, Database Marketing	Jeffrey Yang
Mascot Supervisor	Jack Hogan Greg Wilfahrt
Senior Director Ticket Sales and Service	S AND SERVICEEric Hudson
Senior Director, Group Ticket Sales and Service	Rob Malec
Senior Director, Suite and Premium Sales	Scott O'Connell
Senior Manager, New Business Development and Service	Craig Gumz PJ. Williams Phil McMullen
Manager, Group Ticket Sales and Service	Phil McMullen
Senior Season licket Sales and Service Executive	Andrea Krav. lodd Krulewich
Senior Group Sales and Service Executive	Landon Oldenburger, Andrew Reichert Alex Hover, Dan Strong
Season Ticket Sales and Service Executive	Cory Johnson, Katelyn Munson,
	Nick Sarnicki, Bryan Sowieia
Group Ticket Sales and Service Executives	Luis Breazeale, Nićk Corcorán Brian Bessler, Col Erlandson, Tyler Flakne, Garret Gordon,
New Business Development Representatives	Brian Bessier, Coi Eriandson, Tyler Flakne, Garret Gordon, Josh Landrum, Jake Langer
Ticket Sales Coordinators	
Inside Sales and Service Executives	Nick Denn, Peter Farley, Jack Heruth, Caleb Peabody
TARRET F	ELD EVENTS
Senior Director, Target Field Events and Tours	David Christie
Senior Coordinator, Target Field Events and Tours	David Christie Quinn Handahl
Coordinators, Target Field Events	Brooklyn Reilly
	Rick Olson
HUMAN	RESOURCES
Senior Director, Human Resources	Leticia Silva Lori Beasley
Human Resources Generalist	
Coordinator, Payroll and Benefits	Alison Lemke
	THOU COME

	FINANCE & PROCUREMENT
Senior Director, Finance	Andy Weinstein
Senior Manager, Accounting	Lori Windschitl
Senior Manager, Financial Planning an	d Analysis Mike Kramer
Senior Manager, Ticket Accounting	Jerry McLaughlin
Senior Accountant	Lyndsey Taylor
Coordinator, Accounting	Ka Her
Senior Director, Procurement	
Manager, Procurement	
	TECHNOLOGY
Senior Director, Event Technology	
Senior Manager, Jechnology Intrastruct	ure
Administrator Infrastructure Systems	Brent Hildebrandt
Broadcast Tachnology Sangices Engine	erRyan Schmit
Manager Rusiness Systems	Shelley Andrew
Developer Business Systems	Noah Spannhauer
Senior Developer, Baseball Systems	Jeremy Raadt
Developer, Baseball Systems	Jerad Parish
Data Engineer	Jason Neubauer
Technology Operations Specialist	Jason Neubauer Bilal Ghandour
	BALLPARK OPERATIONS
Senior Director, Ballnark Operations	
Senior Director, Facilities	
Senior Director, Guest Experience	Patrick Forsland
Head Groundskeeper	Larry DiVito
Manager, Field Maintenance	Jared Alley
Manager, Grounds	Al Kuehner
Supervisor, Grounds Grew	
Maintenance Mechanics	Dana Minion Dan Deephouse, Aaron Goldenstein, Sean Grady, Taylor McCabe, Ryan Rikkola
Maintenance Mechanic/Master Flectric	ianJason Bifulk
	Matthew Saros
Senior Manager, Premium Services	Jeffrey Kroll
Manager, Guest Services	Katié Rock
Manager, Building Security	Jeff Reardon
Manager, Event Security	Scott Larson
Coordinator Office Services	Jase Miller Josh Fallin
Rallnark Operations Assistant	Chalcay Falzona
Manager Authentics and Retail Sales	Chelsey Falzone Venika Streeter
Assistant, Front Office	Tina Flowers
	TICYCT ODCDATIONS
Soniar Director Roy Office	TICKET OPERATIONSMike Stiles
Manager Roy Office	Ashley Geldert
Manager Call Center	Mark Engstrom
Supervisor Roy Office	Colleen Seeker
	Chris Frogge
Coordinator Ticket Operations/Special	Fvents Kelton Snlett
Coordinator, Ticket Operations	Colin Sheehan
Manager, Florida Business Operations	Events Kelton Splett Colin Sheehan Mark Weber
	el linitoller
Fauinment Manager	Rod McCormick
Visiting Clubbouse Manager	Tim Burke Jason Lizakowski
Director Major League Video	Sean Harlin
Head Chef	Kyle McCleary
	3 11 November 2018 (1918) (Salika Selika
Director Medical Carriage	MEDICAL STAFF
Orthopodic Physicians	
Internal Medicine Physicians	Dr. Diane Dahm, Dr. Pearce McCarty Dr. Vijay Eyunni, Dr. Tom Jetzer, Dr. Amy Beacom
Employee Assistance Program Physicia	in
	Dr. Rick Aberman
	Dave Pruemer
Assistant Athletic Trainer	Tony Leo
	oordinatorLanning Tucker
Strength and Conditioning Coordinator	Perry Castellano



JIMPOHLAD EXECUTIVE CHAIR

2017 marks Jim Pohlad's 34th season with the Minnesota Twins. Jim provides leadership to the Minnesota Twins on behalf of the Pohlad family. The Pohlad family has owned the Minnesota Twins since 1984.

In addition to his position with the Minnesota Twins, Jim currently holds various leadership roles throughout the Pohlad Companies, including Twins Sports Inc., Go: A Modern Creation Company, United Properties and the Pohlad Family Investment Group. He also serves on several committees for Major League Baseball.

Jim's civic engagements include work on behalf of organizations and programs that support the well-being and interests of children and families in the Twin Cities and surrounding communities. He currently serves on the board of the Pohlad Family

Foundation. In past years, he has supported and provided leadership to the Greater Twins Cities United Way, Minneapolis Institute of Arts, the Greater Minneapolis Chamber of Commerce, The Minneapolis Foundation and Park Nicollet Health Services and Melrose Center.

Jim resides with his family in Minneapolis. He holds a degree in Business Administration from the University of Southern California



* THE TWINS TRADITION

PASSION

From our team to our front office to everyone in our organization, we are an accountable, hardworking group that is dedicated to success, attention to detail and getting better every day. We take great pride in being part of the Twins family and all that it represents.

HUSTLE

Every day, on and off the field, we bring it — effort, pure and simple. It's the Twins trademark. It's part of our character. We thrive on respect for the game and each other while focusing on an organization—wide commitment to innovation, collaboration and responsiveness to our partners and the millions of fans who come through our turnstiles every season.

HEAR

We are loyal, invested in our community and NEVER give up. That's why we play all nine innings and are committed to going above and beyond to be responsible, philanthropic and steadfast in our efforts to enhance the lives of everybody in Twins Territory.

FUN

We love the game, we love our fans, we love our ballpark and we love to entertain. From families to corporations and everyone in between, we strive to offer world-class service, unmatched amenities, and fun and excitement for everyone.



TWINS TRADITION AWARD

Given annually to a Twins employee who best exemplifies the four pillars of the Twins Tradition.

2012 - Jim Rantz, Senior Director of Minor League Operations

2013 – Lori Beasley, Director of Payroll

2014 – Patrick Forsland, Director of Guest Services

2015 - Mike Stiles, Director of Box Office

2016 – Beth Vail Palm, Manager of Marketing Communications



DAVEST.PETER PRESIDENT AND CHIEF EXECUTIVE OFFICER

Dave St. Peter was named the fourth president in Minnesota Twins history on November 26, 2002. St. Peter also assumed the Chief Executive Officer title on December 21, 2016 and continues to oversee the team's day-to-day operations, strategic planning and interaction with Major League Baseball.

St. Peter played a central role in the approval, design, construction and opening of Target Field, which was named 2011 Sports Facility of the Year by the Sports Business Journal/Sports Business Daily. He also recently led the Twins effort to secure and host the 2014 Major League Baseball All-Star Game; expansion of the CenturyLink Sports Complex in Fort Myers, FL — named Ballpark Digest's 2015 Major Ballpark Renovation of the Year; as well as the team's partnership with Hennepin County on the design and programming

of Minnesota's award-winning intermodal transit hub - Target Field Station.

At age 50, St. Peter begins his 28th year with the Twins. He joined the organization as an intern in 1990 and over his first decade with the franchise held a variety of positions including Pro Shop Manager, Communications Manager, Vice President of Corporate Communications and Senior Vice President of Business Affairs. As the club president, the Twins established a new single season franchise attendance record in 2010 by attracting more than 3.2 million fans to Target Field while the team was recognized by ESPN as having the best stadium experience in all of professional sports. St. Peter's leadership has been integral in the team's growing corporate partnership base; development of the "Magic Moments" customer service initiative; the "Go Twins, Go Green" environmental stewardship platform; expansion of the Treasure Island Baseball Network; aggressive community outreach; and enhanced alumni involvement -- including creation of the Twins Hall of Fame.

St. Peter has been part of a leadership team helping the franchise win six American League Central Division championships (2002-04, 06 and 09-10). During St. Peter's leadership tenure, the Twins have twice been named "Organization of the Year" by Baseball America (2002 and 04). In 2006, the entire Twins organization was recognized as the Minneapolis Star Tribune's "Sports Person of the Year." The franchise received the Atlanta Sports Council's Horizon Award (2002) as the Professional Sports Organization of the Year while the Twins Community Fund was a 2000 recipient of the Greater Minneapolis Chamber of Commerce's Quality of Life Award and a 2006 recipient of a Project Evergreen Award. The State of Minnesota named the Twins organization a Yellow Ribbon Company in 2014. Six of the past seven years (2010, 2012-2016) the Twins have been honored by the Star Tribune as one of the "Top 100" workplaces in Minnesota. In 2011, the Twins were the recipient of the Minneapolis Park and Recreation Board's "Living the Dream" Award. In 2016, the Minneapolis Regional Chamber of Commerce presented the Twins with an "Honored Company" Award in recognition of outstanding community service. Individually, St. Peter has been named to the Street and Smith's Sports Business Journal and Minneapolis-St. Paul Business Journal's "Forty under 40" lists.

At the league level, St. Peter serves as a Trustee on the MLB-MLBPA Player Pension Committee. In the community, St. Peter currently serves on the boards of the Ronald McDonald House Charities of the Upper Midwest, the YMCA of the Twin Cities and 2020 Partners.

St. Peter was born in Bismarck, North Dakota, and graduated Magna Cum Laude from the University of North Dakota in 1989. Dave, son Jack and twin sons Eric and Ben make their home in Chanhassen, MN.





LAURADAY Executive vice president, Chief Business officer

Laura Day is in her 22nd season with the Twins. She was named Executive Vice President, Chief Business Officer on December 21, 2016 and oversees the Twins revenue generating efforts including ticket sales and service, premium seating, corporate partnerships and Target Field events. She is also responsible for the club's marketing, broadcast, game presentation, Community relations and emerging markets effort. She plays a key role in shaping the team's strategic business plan, and has oversight of the Twins customer retention and loyalty programs.

Day got her start in sports working for the Twins from 1991-99 and 2003-04 where she held a variety of posts including Vice President of Sales and Marketing and Director of Corporate Marketing. She also served as Vice President of Sales for Victory Sports One

(the Twins former Regional Sports Network). She rejoined the Twins in August, 2006, as SVP, Business Development, and played a central role in the planning, development, sales and marketing of Target Field's launch in 2010. That year, the Twins established a franchise attendance record by attracting more than 3.2 million fans and the club was recognized by ESPN as having the best stadium experience in all of professional sports. She was named EVP, Business Development for the Twins in January, 2012.

Prior to rejoining the Twins, Day was one of the first Minnesota Wild employees, helping launch the Xcel Energy Center as Vice President of Corporate Partnerships from 1999-2002. During her tenure with the Wild, she led the sales strategy and development teams, launched the Twin Cities first premium seating program and spearheaded the acquisition of naming rights and building founding partners.

In 2007, Day was named to the Minneapolis-St. Paul Business Journal's "Women to Watch" list. She was a recipient of the Sports Business Journal's "Game Changer" award, which recognizes women who have a major impact on the sports business, in 2015. In the community, she currently serves on the Minnesota State University/Sports Management Program Advisory Board, the Board of Directors for Greater Twin Cities United Way, and is an Executive Committee member and Board member of the Minneapolis Downtown Council. She is also a board member of the Minnesota Women's Economic Roundtable. She previously served as a Board member for Cornerstone and was an active member of the Executive Leadership Team for the Start! Heart Walk benefiting the American Heart Association.

The Stillwater, MN native attended Lakewood Community College and splits her time between residences in Minneapolis, and their home in Hudson, WI, with her husband Mike.



KIPELLIOTT Executive vice president, chief administrative officer / chief financial officer

Kip Elliott enters his 26th year with the Twins in 2017 and was named to his current title on December 21, 2016. He previously served as Executive Vice President, Business Administration and Chief Financial Officer since January of 2012, after serving as Chief Financial Officer since January of 1999.

Elliott joined the Twins in May of 1992 as Accounting Manager and held the position of Controller from 1995-98. He was named Senior Vice President on August 28, 2006. He was employed by the public accounting firm of Coopers and Lybrand from 1989-92.

Elliott, who was named the "CFO of the Year" by the Minneapolis/St. Paul Business Journal in 2010, is responsible for overseeing the accounting, human resources, procurement,

technology, ticket operations and ballpark operations departments, including management of the annual financial reporting for the organization and the financial relationship with Major League Baseball. As part of the senior management team, he also plays a key role in the structuring and implementation of the club's strategic plan, as well as the ongoing facility planning for Target Field, Century Link Sports Complex, and the Dominican Republic.

Elliott serves on, Board of Directors for the Minneapolis Regional Chamber of Commerce and the Sports Minneapolis Board of Directors. Additionally, he is a member of the University of Northern Iowa Accounting Advisory Council as well as on the Finance Committee of the Hudson Hockey Association.

Elliott, a certified public accountant, was raised in rural Fredericksburg, IA, and graduated summa cum laude from the University of Northern lowa in 1989. Kip, wife, Jodi, and children, Carter, Maxwell and Maree, make their home in Hudson, WI.

DID YOU Know?

...that the Twins will travel 28,489 total air miles on 39 flights in 2016, covering 78 hours. Their longest flight will take place on June 11, when they fly 1,589 air miles from SFO (San Francisco) to MSP (Minneapolis).



DEREKFALVEY EXECUTIVE VICE PRESIDENT, CHIEF BASEBALL OFFICER

Derek Falvey was hired as Executive Vice President, Chief Baseball Officer in October of 2016 after spending nine seasons as a member of the Cleveland Indians organization. He was appointed as Indians Assistant General Manager on October 6, 2015 after spending the previous four seasons as Director of Baseball Operations after being named to the position in December of 2011.

As the EVP/Chief Baseball Officer, Falvey is responsible for establishing the vision and related strategies for the club's baseball operation. Specifically, overseeing all aspects of the department including: major league team, coaches, and support staff, contract negotiations, player development, scouting, research and development, medical and

communications. Falvey becomes the sixth head of the Twins baseball operations department, joining Calvin Griffith (1961-84), Howard Fox (1985-86), Andy MacPhail (1986-94), Bill Smith (2007-11) and Terry Ryan (1994-2007, 2011-16).

During his time as Assistant General Manager for the Indians, Derek assisted President of Baseball Operations Chris Antonetti and General Manager Mike Chernoff in all areas of baseball operations, including financial, statistical, and contractual dealings, and contributed to all aspects of professional and amateur player procurement and development. He also oversaw the Advance Scouting process and worked closely with Manager Terry Francona and the Major League Coaching Staff to assist in the day-to-day management of Major League operations.

Falvey's career in baseball started with the Indians in November 2007 when he began an internship in Baseball Operations. In his first three years in Cleveland, Derek assisted both the Amateur and International Scouting Departments before spending the 2011 season as Assistant Director of Baseball Operations.

Derek played baseball at Trinity College in Hartford, CT where he earned a degree in economics in June 2005. After graduating, Falvey returned home to the Boston, MA area where he worked until joining the Indians in the fall of 2007. Derek resides in Minneapolis with his wife, Meghan, and their son, Jack



TWINS LEADERSHIP HISTORY

OWNERSHI

Carl R. Pohlad Family, 1984-present Calvin R. Griffith Family, 1961-84

PRESIDENTS

Dave St. Peter, 2002-present Jerry Bell, 1987-2002 Howard Fox, 1984-87 Calvin Griffith, 1961-84

CHIEF BASEBALL OFFICERS

Derek Falvey, 2016-present

GENERAL MANAGERS

Thad Levine, 2016-present Terry Ryan, 1994-2007, 2011-16 Bill Smith, 2007-11 Andy MacPhail, 1986-94 Howard Fox, 1985-86 Calvin Griffith, 1961-84



MIKECLOUGH SENIOR VICE PRESIDENT, TICKET SALES & SERVICE

Mike Clough, who enters his ninth season with the Twins was named Senior Vice President, Ticket Sales and Service in December of 2016. Clough joined the organization in 2009 serving in the roles of Senior Director, Ticket Sales & Service from 2009 to 2013 and Vice President, Ticket Sales & Service from 2014 to 2016.

In his current role, Clough is responsible for the team's ticket sales and service efforts, which includes management of the Twins season, premium, group and single-game ticket holder relationships. Clough played a critical role in developing and launching the Twins season ticket holder Sweet Spot benefit program. Prior to joining the Twins, Clough served in a leadership role with the NHL's Tampa Bay Lightning from 2003-09, and a five-year sales-focused stint with the New York Islanders from 1998-2003. He is on the Board of

Directors for the Positive Coaching Alliance and is a youth soccer coach with the Maplebrook Soccer Association. Clough is also a 2015 Twins Cities Finest honoree as recognized by the Cystic Fibrosis Foundation.

A native of Long Island, NY, Clough graduated with a degree in sports management from Robert Morris University where he was also a member of the men's soccer team.

Mike and his family reside in Maple Grove, MN.



MARYGIESLER SENIOR VICE PRESIDENT, GENERAL COUNSEL

Mary Giesler joined the Twins organization as its first General Counsel on March 24, 2014. She was promoted to Senior Vice President, General Counsel in December of 2016. In her role as the organization's chief legal officer, Giesler provides legal counsel and oversight on all business-related matters, serves as the team's liaison with Major League Baseball's legal department, and manages outside-counsel relationships.

Since joining the Twins, Giesler led the legal effort for the Twins' in the public-private development of Target Field Station, a unique transit hub with public gathering spaces immediately adjacent to Target Field, and in the construction of a new player development academy in the Dominican Republic, which opened in January 2017.

Prior to joining the Twins organization, Giesler was a long-time partner at the Minneapolis-based law firm of Kaplan, Strangis and Kaplan (KSK) where she served a variety of clients in the areas of public-private partnerships, corporate governance, mergers and acquisitions, and securities law matters. Through her work at KSK, Giesler played a key role in the negotiation and preparation of many agreements that were integral to the approval, design, construction and opening of Target Field. Prior to joining KSK, Giesler spent eight years at the Minneapolis firm of Lindquist & Vennum. In 2014, she was named an Attorney of the Year by Minnesota Lawyer.

Giesler received her law degree from William Mitchell College of Law and her BA from Gustavus Adolphus.

A native of Aitkin, MN, she and her fiancé Loren make their home in Woodbury, MN.



MATTHUY
SENIOR VICE PRESIDENT, OPERATIONS

Matt Hoy, who is in his 32nd year with the Twins in 2017, was named Senior Vice President of Operations on January 18, 2012.

Hoy joined the Twins in January, 1986 as a member of the sales staff and has held positions as Director of Novelty Operations and Director of Sales. He was the Director of Operations before his promotion to Vice President in April of 1992.

His responsibilities include overseeing ballpark operations, guest and premium services, security, office services, grounds, maintenance, concessions and merchandise sales. He is the Twins liaison to the Minnesota Ballpark Authority and serves as the Chair of the JDRF Walk to Cure Diabetes, which is held in February at the Mall of America and is one of the largest fundraising events in the Twin Cities area. He also serves on the Board of

Directors for the Warehouse District Business Association and the Board of Meet Minneapolis.

Hoy was born in St. Paul and attended Blake School in Hopkins, MN. He and his sons, Matt and Dan, reside in Mound, MN.



THADLEVINE SENIOR VICE PRESIDENT, GENERAL MANAGER

Thad Levine was hired as Twins Senior Vice President, General Manager in November of 2016. Thad partners with Chief Baseball Officer, Derek Falvey, to lead all facets of the Twins' baseball operations including Major League operations, scouting, player development and player procurement.

Thad spent 11 seasons as Assistant General Manager for the Texas Rangers, a position he held since October of 2005. While working as Assistant General Manager for the Rangers, he assisted President of Baseball Operations/General Manager Jon Daniels in all major league operations responsibilities, including player acquisitions, roster composition, contract negotiations, statistical and financial analyses and oversaw Texas' international scouting department. Prior to his time with the Rangers, Levine spent six seasons as Senior

Director, Baseball Operations for the Colorado Rockies and prior to that was Colorado's Director of Baseball Administration (2002-04) and the team's Assistant Director of Baseball Administration (1999-2002).

Thad went to the Rockies from Los Angeles, where he worked one season for the Dodgers (business development) and earned an MBA from UCLA in 1999. He has marketing experience with Coca-Cola, the Rockport Company and Reebok, Ltd. Thad has served on the Board of Directors for several non-profit entities.

Born in Alexandria, Virginia, Thad earned a bachelor's degree in 1994 from Haverford (Pa.) College, where he played baseball. Thad fulfilled some of his graduate work for his MBA from UCLA abroad in Cape Town, South Africa.

Thad and his wife, Claudette, reside in Edina with their three children Greta, Tess, and Quinn.



PLAYER LIMITS

Major League rosters are limited to 25 active players from Opening Day through August 31, with the exception of any split or regular doubleheaders that aren't contained in the original schedule or created to reschedule games, in which case, teams can temporarily add a 26th player. Teams may expand their active rosters to as many as 40 players on September 1. During the course of the season, a team may place as many players as it wants on the 10-day disabled list, during which they must remain inactive for a minimum of 10 days (no maximum). Teams may also place as many players as they need to on the 60-day emergency disabled list, where they must remain for a minimum of 60 days, but only when the club is at the maximum of 40 players. Players carried on this list are not counted in 40-man roster limit. If placed or transferred there after 60 days prior to the final game of the season, the player must remain there through the postseason.



ROBANTONY VICE PRESIDENT, ASSISTANT GENERAL MANAGER

Rob Antony begins his 30th season in the Twins organization and his 10th as Assistant General Manager, after being named to that role on September 13, 2007. He assumed the role of interim General Manager from July 18-October 3, 2016 before transferring back to his current role. He was promoted to Vice President in mid-December, 2013. He is responsible for major league contracts, including arbitration and evaluating major and minor league players.

Prior to his current position, he was Director of Baseball Operations for 12 seasons and was responsible for various duties in the minor league and scouting departments, including the spring training operation and free agent draft preparations. He was also responsible for establishing and overseeing the budget for the minor league, major league

and scouting departments. He worked closely with the scouting department and scouted players eligible for the free agent draft, as well as amateurs in Australia and Latin America.

Antony was hired as Assistant Director of Media Relations in 1988 after graduating from the University of Minnesota. In June, 1991, he was promoted to Director of Media Relations and held that post until December, 1995, when he was promoted to Director of Baseball Operations.

Rob and his wife, Lynn, have two children, Tyler and Emily, and reside in Plymouth, MN.



JOHNAVENSON VICE PRESIDENT TECHNOLOGY

John Avenson, who is in his 24th season with the Twins, was named Vice President of Technology on December 22, 2006. Prior to being named to his current position, Avenson served as Director of Baseball IS/Network.

Avenson oversees and manages the purpose of technology for all disciplines of the organization. Maintaining a close relationship with the Baseball Department, he wrote the application the team uses for Scouting and Player Development. Avenson also wrote the fanbased "Twingo" application that has been widely adopted by many other major and minor league teams. He continues to play an integral part in the planning and implementation of innovative technology at Target Field, Century Link Sports Complex and the Twins Dominican

Academy. He was named 2013 Chief Information Officer (CIO) of the Year by the Minneapolis-St. Paul Business Journal.

Prior to joining the Twins, Avenson served with the United States Marine Corps where he maintained aircraft information for RF-4B and F/A-18 squadrons.

A graduate of the University of Minnesota with a degree in Computer Science, Avenson and his wife Katie, reside in Minnetonka, MN, along with their children Perry, Simon, Lucy and Sidney.



RAENELLDORN VICE PRESIDENT, HUMAN RESOURCES/DIVERSITY

Raenell Dorn begins her 45th season with the Twins in 2017, her 19th since being promoted to Vice President of Human Resources and Diversity in January 1999, oversees all aspects of Twins human resources, including risk management, workers compensation, employee assistance programs, benefits administration and payroll. In addition she heads the diversity efforts within the organization including the joint Minnesota Twins/ Major League Program which was established to ensure that opportunities for diverse candidates and is a member of the Major League Baseball Diverse Partner's Task Force. She also serves on the Major League Baseball Executive Development selection committee, the Major League Baseball's Quality Control Council, the YWCA marketing committee and is on the board of Crescent Cove.

She established a Sports Career Fair held toward the end of the season which offers participants access to many sports teams and sports divisions of our media partners. Dorn is the liaison to the Twins Wives Organization and leads the group's efforts in both fundraising and in-kind giving.

Dorn was named Industry Leader and received the Women in Business award in 2008 by the Minneapolis/St. Paul Business journal.

She was born in New Prague, MN and graduated from Metropolitan State University with a degree in Business Administration. She resides in Eden Prairie, MN with her husband Harvey. They have two grown children, Bryan and Christopher (daughter-in-law Laurel and grandson Brandon).



PAULFROEHLE Vice president, ticket operations

Paul Froehle, who is in his 32nd season with the Twins, was promoted to Vice President of Ticket Operations on December 18, 2013. Froehle joined the Twins in November of 1985 as Ticket Manager for the club. He was promoted to Director of Ticket Operations in 1999. Prior to being named to his current position, he served as Senior Director of Ticket Operations since 2010.

He oversees all ticket related events hosted at Target Field and Hammond Stadium during Spring Training. His responsibilities include distribution, processing, design layout and reporting of all tickets associated with Twins Baseball and Target Field. He has been an active member of INTIX — International Ticketing Association, a nonprofit membership organization committed to leading the forum for the entertainment ticketing industry.

He is also a local member of TSG Ticket Services Group Upper Midwest, which promotes the common interests of ticket service professionals through the sharing of ideas, information, knowledge and experiences. Prior to joining the Twins, he was the Assistant Ticket Manager with the Minnesota North Stars. In 2003, Froehle was voted Ticketing Professional of the Year by the INTIX Association.

The Hibbing, MN, native graduated from Fridley High School and attended North Hennepin Community College and graduated from Metropolitan State University. Froehle resides in Minneapolis, MN.



NANCYO'BRIEN VICE PRESIDENT, BRAND MARKETING

Nancy O'Brien, who is in her 17th season with the Twins, was named Vice President, Brand Marketing in December 2013. Prior to being named to her current position, O'Brien served as Senior Director, Brand Marketing for the organization. She held a similar position with the Oakland Athletics as their Director of Advertising and Premium Seating until she returned home to the Twins Cities and joined the Twins.

O'Brien leads the club's branding process from strategy development to creative direction and execution through overseeing the club's promotions, special events, marketing communications and diversity marketing initiatives. During her tenure, she helped launch the popular "Get to Know 'Em" and "Twins Territory" marketing campaigns, which have been recognized with many creative honors.

Nancy received her Bachelor's degree in Economics from St. Olaf College and her MBA in marketing from the University of Minnesota, Carlson School of Business.

O'Brien along with husband, John, and children, Danny, Shea and Joey, reside in Plymouth, MN.



MIKERADCLIFF VICE PRESIDENT, PLAYER PERSONNEL

Mike Radcliff, a member of the Twins organization since 1987, was named Vice President, Player Personnel in September of 2007. He was named 2011 Scout of the Year in the Midwest by his peers in Major League Baseball and inducted into the Professional Scouts Hall of Fame in July of 2014. In addition, Radcliff was the 2016 recipient of the George Genovese Lifetime Achievement Award. In his current role, he leads the club's overall player evaluation process at both the major and minor league levels, assists Derek Falvey, Thad Levine and Rob Antony in negotiating player contracts and oversees the club's professional and amateur scouting staff, including the scouting of international players.

Radcliff, who was named the Director of Scouting in 1993, was the longest tenured scouting director in Major League Baseball. As Scouting Director, Radcliff managed 27

full-time and 34 part-time scouts and coordinated the annual amateur draft as well as the international scouting staff.

Radcliff is a 1979 graduate of the University of Missouri and began his scouting career as an area scout with the
Major League Scouting Bureau in 1983. He was hired as an area scout by the Twins in 1987 and promoted to Midwest
Supervisor in 1988.

Mike and his wife, Sherry, have two grown children and reside in Overland Park, KS.



MICHAELCUDDYER

Michael Cuddyer joined the Twins front office on November 28. Cuddyer, 37, was drafted by the Twins in the first round of the 1997 First-Year Player Draft and played 15 seasons in the major leagues, including 11 seasons with the Twins from 2001-11. He also played three seasons in Colorado and one with New York-NL, winning the NL batting title for the Rockies with a .331 batting average in 2013.

Cuddyer's responsibilities will include, but not are limited to, helping position player development by focusing on transition programs and teaching an understanding of major league expectations, environment, and culture. He will also be involved in the amateur draft process and throughout the year as a resource for player acquisitions.

The former outfielder played a key role on six different Twins AL Central Division championship teams. The two-time All-Star (2011 with Twins and 2013 with Rockies) played 1,139 career games in a Twins uniform, hitting 141 home runs with 580 RBI. He ranks ninth on the Twins all-time list in doubles (239), 11th in RBI (580) and 12th in hits (1,106).



LATROYHAWKINS SPECIAL ASSISTANT, BASEBALL OPERATIONS

LaTroy Hawkins joined the Twins front office on November 28. Hawkins, 44, was drafted by the Twins in the seventh round of the 1991 First-Year Player Draft and played 21 seasons in the major leagues with 11 different teams.

Hawkins' responsibilities will include, but are not limited to, contributing to the development of the organizational pitching philosophies used in the selection and development of all players. He will contribute to the amateur scouting process and trade deadline preparation meetings. Additionally, Hawkins will occasionally serve as analyst for Twins television broadcasts.

He pitched nine seasons in Minnesota from 1995-2003, appearing in 366 games. The Gary, Indiana native ranks 10th on baseball's all-time list in games, appearing in 1,042

over his 21-year career. He is one of 13 relievers in baseball history to record at least one save against all 30 teams and appeared in 60-plus games in 10 different seasons. He was a set-up man on two straight Twins AL Central Division Championship teams in 2002 and 2003, posting an ERA OF 2.13 in 65 games in '02 and 1.86 in 74 games in '03.



SPECIAL ASSISTANT, BASEBALL OPERATIONS

Torii Hunter joined the Twins front office on November 28. Hunter, 41, was drafted by the Twins in the first round of the 1993 First-Year Player Draft and played 19 seasons in the major leagues, including 12 for Minnesota from 1997-2007 and again in 2015. Additionally, he played five seasons in Los Angeles-AL and two in Detroit.

Hunter's responsibilities will include, but are not limited to, emphasizing heavy focus on organizational culture and major league environment, and spending time with the major league team and baseball operations decision making staff. He will also be involved with the amateur draft process, scouting, minor leagues and trade deadline preparation. Additionally, Hunter will occasionally serve as analyst for Twins television broadcasts.

He helped lead the Twins to three consecutive AL Central division titles in 2002, '03 and '04, then again in '06. In 2002, Hunter became the first Twin since Kirby Puckett (1995) to start an All-Star Game. He finished his Twins career playing in 1,373 games with 1,343 hits, 281 doubles, 26 triples, 214 home runs, 792 RBI, 739

runs scored, 354 walks and 128 stolen bases.

Hunter was a five-time All-Star with the Twins, Angels and Tigers, won nine Rawlings Gold Glove Awards and won two Louisville Slugger Silver Slugger Awards over his 19-year career. He completed his Twins career ranking fifth on the Twins all-time list in home runs, sixth in RBI and extra-base hits (521), and seventh in games, hits, doubles, runs and total bases (2,318). Additionally, he was named one of the "50 Greatest Twins" in 2010 and named to the "All-Metrodome" Team in 2009.



Class of 2017









PAUL Molitor

NAMED MANAGER NOVEMBER 4, 2014

BATS/THROWS: R/R BORN: 8/22/56 in St. Paul, MN RESIDES: Edina. MN



MANAGER

4

PERSONAL: Paul Leo Molitor...nickname "Mollie"...wife Destini...daughters Blaire and Julia and sons Joshua and Ben...1974 graduate of Cretin High School in St. Paul, where he played soccer and was All-State in baseball and basketball...one of 10 players from Cretin High School to be drafted by MLB team, a list that includes Joe Mauer (1st round by Minnesota in 2001) and Chris Weinke (22nd round by Toronto in 1990)...played in the International Games in Montreal in summer of 1975...attended University of Minnesota 1975-77...participates annually in Twins Winter Caravan.

PLAYING CAREER HIGHLIGHTS: Inducted in the National Baseball Hall of Fame in 2004 (first ballot)...is one of only seven players in MLB history (Ty Cobb, Honus Wagner, Eddie Collins, Lou Brock, Rickey Henderson and Ichiro Suzuki) to amass at least 3,000 hits and 500 stolen bases in a career...one of five players in MLB history (Cobb, Collins, Wagner and Suzuki) to amass at least 3,000 hits, 500 stolen bases and a .300 average-or-higher...ranks ninth on baseball's all-time list in hits (3,319), 12th in doubles (605), 14th in at-bats (10,835), 19th in runs (1,782), 33rd in games (2,683) and 38th in stolen bases (504).

MANAGERIAL CAREER: 2016: Suffered fourth career ejection May 4 at Houston, arguing balls and strikes...earned 100th managerial win June 7 vs. Miami in a Twins 6-4 victory...went 17-for-28 in managerial challenges...2015: Earned first managerial win in a Twins 6-0 victory April 10 at Chicago-AL...ejected three times on the season: June 10 vs. Kansas City (balls and strikes), July 25 vs. New York-AL (balls and strikes) and August 23 at Baltimore (balls and strikes)...went 26-for-42 in managerial challenges...named third best manager in AL by Baseball America's annual tools survey, behind Baltimore's Buck Showalter and Cleveland's Terry Francona...named AL Manager of the Year by *The Sporting News*, an award voted on by his peers...finished third in the AL Manager of the Year voting with 33 voting points (2 first place votes, 3 second place votes and 14 third place votes), behind Texas' Jeff Bannister (112 points) and Houston's AJ. Hinch (82 points).

COACHING CAREER HIGHLIGHTS: 2017 marks his 17th season either managing or coaching at the professional level...named Twins coach October 22, 2013 under Ron Gardenhire, overseeing baserunning, bunting, infield instruction and positioning, plus assisting with in-game strategy...served as part-time Twins scout and special assistant in 2002...began professional coaching career as Twins bench coach under Tom Kelly in 2000.

PLAYING CAREER: Played 21 major league seasons with Milwaukee (1978-92),
Toronto (1993-95) and Minnesota (1996-98)...played mostly second base and third
base for Milwaukee, mostly designated hitter for Toronto and first base/designated hitter for Minnesota...was nicknamed "The Ignitor."

PROFESSIONAL TIMELINE

2015-PRESENT MINNESOTA MANAGER
2014 MINNESOTA ASSISTANT COACH
2005-13 Twins Minor League Baserunning/IF Coordinator
2004 SEATILE HITTING COACH
2003 Twins Minor League Baserunning/IF Coordinator
2000-01 TWINS BENCH COACH

- * Began career with Milwaukee in 1978 after spending one season in minor leagues with Single-A Burlington.
- Began rookie season as shortstop, but moved to second base upon Robin Yount's return from injury.
- Made major league debut April 7 vs. Baltimore and singled off Mike Flanagan for first major league hit...finished second in the AL Rookie of the Year voting, behind Detroit's Lou Whitaker...named AL Rookie of the Year by The Sporting News and Baseball Digest in 1978.
- * Made transition from second base to centerfield in 1981.
- Made transition to third base in 1982.
- # Finished 12th in AL MVP voting in 1982, hitting .302 (201-for-666), leading the AL in runs scored (136) and at-bats.
- Played in first career World Series, setting a World Series record for hits (5) in a single World Series game (Game 1 October 12, 1982 at St. Louis).
- Set career-high with 39-game hitting streak July 16-August 25, 1987...the streak was stopped by John Farrell August 26; fifth longest streak in modern major league history.
- Finished fifth in AL MVP voting in 1987, hitting a career-high .353 (164-for-465), leading the AL in doubles (41) and runs scored (114).
- * Led the AL in 1991 in hits (216), triples (13) and runs scored (133).
- Finished second in AL MVP voting in 1993, hitting .332 (211-for-636), leading the AL in hits.
- Received AL Outstanding Designated Hitter Award and Bart Giamatti Award in 1993 after hitting career-high 22 home runs.

- Member of 1993 World Series Champion Toronto Blue Jays, earning World Series MVP honors with homers in Games 3 and 6 against Philadelphia.
- Signed with Twins December 5, 1995 and made Twins debut April 1, 1996 vs. Detroit, becoming 22nd native Minnesotan to play for the Twins.
- Posted second highest average of career in 1996 at .341 (225-for-660), leading the AL in hits.
- Recorded 3,000th career hit, tripling off Jose Rosada in the fifth inning September 16, 1996 at Kansas City (21st player at the time, first
 on a triple).
- Recorded 500th stolen base August 8, 1998 vs. Baltimore.
- * Won Branch Rickey Award and Players Choice Man of the Year Award in 1998.
- * Seven-time American League All-Star: 1980, '85, '88, '91, '92, '93 and '94.
- Four-time Louisville Silver Slugger Award winner: 1987, '88, '93 and '96.

COLLEGIATE CAREER: Attended University of Minnesota 1975-77, playing shortstop exclusively, where he was All-Conference in his final two seasons, 1976 and '77...hit .376 (70-for-186) with seven doubles, three triples, 10 home runs, 40 RBI and 47 runs scored in 49 games as a sophomore in 1976, and .325 (54-for-166) with nine doubles, two triples, six home runs, 37 RBI and 47 runs scored in 49 games as a junior in 1977...hit .350 (159-for-454) with 19 doubles, 11 triples, 18 home runs, 99 RBI, 112 runs scored, 52 stolen bases (53 chances), 44 walks and just 32 strikeouts in 130 career games at the U of M._ranks fourth on the Golden Gophers all-time list in career triples and eighth in stolen bases...is one of 156 Gophers to ever be drafted by MLB team, one of 30 to play Major League Baseball and one of two in the National Baseball Hall of Fame (Dave Winfield).

PROFESSIONAL: Selected by Milwaukee in first round (3rd overall) of 1977 First-Year Player Draft; signed by scout Dee Fondy...originally drafted by St. Louis in the 28th round of the 1974 First-Year Player Draft, but did not sign.

MOLITOR'S RECORD AS MANAGER						
YEAR	CLUB	LEAGUE	POSITION	WON	LOST	PCT.
2015	Minnesota	American League	2nd (Central Division)	83	79	.512
2016	Minnesota	American League	5th (Central Division)	59	103	.364
Major	League Totals			142	182	.438

						MOL	.ITOR'	S PLA	YING	RECO	RD								
YEAR	CLUB	AVG	G	AB	R	Н	2B	3B	HR	RBI	SH	SF	НВ	BB	SO	SB	CS	E	OB
1977	Burlington	.346	64	228	52	79	12	0	8	50	4	4	3	47	25	14	2	28	.45
1978	MILWAUKEE	.273	125	521	73	142	26	4	6	45	7	5	4	19	54	30	12	22	.30
1979	MILWAUKEE	.322	140	584	88	188	27	16	9	62	6	5	2	48	48	33	13	16	.372
1980	MILWAUKEE	.304	111	450	81	137	29	2	9	37	6	5	3	48	48	34	7	20	.372
1981	MILWAUKEE	.267	64	251	45	67	11	0	2	19	5	0	3	25	29	10	6	3	.341
1982	MILWAUKEE	.302	160	666	136	201	26	8	19	71	10	5	- 1	69	93	41	9	32	.366
1983	MILWAUKEE	.270	152	608	95	164	28	6	15	47	7	6	2	59	74	41	8	16	.333
1984	MILWAUKEE	.217	13	46	3	10	1	0	0	6	0	1	0	2	8	- 1	0	2	.245
1985	MILWAUKEE	.297	140	576	93	171	28	3	10	48	7	4	1	54	80	21	7	19	.356
1986	MILWAUKEE	.281	105	437	62	123	24	6	9	55	2	3	0	40	81	20	5	15	.340
1987	MILWAUKEE	.353	118	465	114	164	41	5	16	75	5	1	2	69	67	45	10	5	.438
1988	MILWAUKEE	.312	154	609	115	190	34	6	13	60	5	3	2	71	54	41	10	17	.384
1989	MILWAUKEE	.315	155	615	84	194	35	4	- 11	56	4	9	4	64	67	27	-11	18	.379
1990	MILWAUKEE	.285	103	418	64	119	27	6	12	45	0	2	1	37	51	18	3	10	.343
265	Beloit	.500	1	4	1	2	0	0	1	- 1	0	0	0	0	0	0	0	0	.500
1991	MILWAUKEE	.325	158	665	133	216	32	13	17	75	0	1	6	77	62	19	8	6	.399
1992	MILWAUKEE	.320	158	609	89	195	36	7	12	89	4	11	3	73	66	31	6	2	.389
1993	TORONTO	.332	160	636	121	211	37	5	22	111	1	8	3	77	71	22	4	3	.402
1994	TORONTO	.341	115	454	86	155	30	4	14	75	0	5	- 1	55	48	20	0	0	.410
1995	TORONTO	.270	130	525	63	142	31	2	15	60	3	4	5	61	57	12	0	0	.350
1996	MINNESOTA	.341	161	660	99	225	41	8	9	113	0	9	3	56	72	18	6	1	.390
1997	MINNESOTA	.305	135	538	63	164	32	4	10	89	2	12	0	45	73	11	4	1	.351
1998	Salt Lake	.500	2	10	0	5	1	0	0	0	0	0	0	0	0	0	0	0	.500
	MINNESOTA	.281	126	502	75	141	29	5	4	69	1	10	1	45	41	9	2	0	.335
Minor	League Totals	.355	67	242	53	86	13	0	9	51	4	4	3	47	25	14	2	28	.459
Major	League Totals	.306	2683	10835	1782	3319	605	114	234	1307	75	109	47	1094	1244	504	131	208	.369

3					MOI	.ITOR	'S DIV	VISIO)	I SER	IES R	ECORD								
YEAR	OPPONENT	AVG	G	AB	R	Н	2B	3B	HR	RBI	SH	SF	HB	BB	SO	SB	CS	E	OBP
1981	New York-AL	.250	5	20	2	5	0	0	1	1	1	0	0	2	5	0	0	. 0	.318

				MOLI	TOR'S	LEAG	UE C	IAMP	IONS	IIP SE	RIES	RECO	RD						
YEAR	OPPONENT	AVG	G	AB	R	Н	2B	3B	HR	RBI	SH	SF	НВ	BB	SO	SB	CS	E	OBP
1982	California	.316	5	19	4	6	1	0	2	5	0	0	0	2	3	1	- 1	0	.381
1993	Chicago-AL	.391	6	23	7	9	2	1	1	5	0	0	1	3	3	0	0	0	.481
League	Championship Totals	.357	11	42	11	15	3	1	3	10	0	0	- 1	5	6	1	- 1	0	.438

					MC	LITO	R'S W	ORLD	SERI	ES RE	CORD								
YEAR	OPPONENT	AVG	G	AB	R	Н	2B	3B	HR	RBI	SH	SF	НВ	BB	SO	SB	CS	E	OBP
1982	St. Louis	.355	7	31	5	11	0	0	0	3	0	0	0	2	4	1	1	0	.394
1993	Philadelphia	.500	6	24	10	12	2	2	2	8	0	0	1	3	0	1	0	0	.571
World	Series Totals	.418	13	55	15	23	2	2	2	11	0	0	1	5	4	2	1	0	.475

					MOL	.ITOR	'S AL	L-ST/	R GA	ME R	CORL								
YEAR	HOST	AVG	G	AB	R	Н	2B	3B	HR	RBI	SH	SF	НВ	BB	SO	SB	CS	E	OBP
1980	Los Angeles-NL				182	100		D	ID NOT	PLAY			.016					T. 5	
1985	Minnesota	.000	1	1	0	0	0	0	0	0	0	0	0	0	1	0	0	0	.000
1988	Cincinnati	.000	1	3	0	0	0	0	0	0	0	0	0	0	1	0	0	0	.000
1991	Toronto	.000	1	0	0	0	0	- 0	0	0	0	0	0	0	0	0	0	0	.000
1992	San Diego	.500	1	2	0	1	0	- 0	0	0	0	0	0	0	1	0	0	1	.500
1993	Baltimore	.000	1	1	0	0	0	0	0	0	0	0	0	1	0	0	0	0	.500
1994	Pittsburgh	.000	1	1	0	0	0	0	0	0	0	0	0	0	0	0	0	0	.000
All-Sta	ar Game Totals	.125	6	8	0	1	0	0	0	0	0	0	0	11	3	0	0	1	.222

MANAGERS	SEASONS	FINISHES	WON	LOST	PCT.
Cookie Lavagetto*	1961	9th	25	41	.379
Sam Mele	1961-67	7th-2nd-3rd-6th-1st-2nd-6th	522	431	.548
Cal Ermer*	1967-68	2nd-7th	145	129	.529
Billy Martin*	1969	1st	97	65	.599
Bill Rigney*	1970-72	1st-5th-3rd	208	184	.531
Frank Quilici	1972-75	3rd-3rd-3rd-4th	280	287	.494
Gene Mauch*	1976-80	3rd-4th-4th-4th-4th	378	394	.490
Johnny Goryl	1980-81	3rd-6th	34	38	.472
Billy Gardner	1981-85	(7th-4th)-7th-5th-2nd-6th	268	353	.432
Ray Miller	1985-86	(7th-4th)-7th-5th-2nd-6th	109	130	.456
		6th-1st-2nd-5th-7th-1st-2nd-5th-4th-5th-4th-4th-4th-5th-5th-2n			
Ron Gardenhire	2002-14	1st-1st-1st-3rd-1st-3rd-2nd-1st-1st-5th-5th-4th-5th	1068	1039	.507
Paul Molitor	2015-16	2nd-5th	142	182	.438



NEIL ALLEN

NAMED PITCHING COACH NOVEMBER 25, 2014

BATS/THROWS: R/R

BORN: 1/24/58 in Kansas City, KS RESIDES: Sarasota, FL



PITCHING COACH

41

PERSONAL: Neil Patrick Allen...son, Bobby...attended Bishop Ward (KS) High School where he played baseball, basketball and football.

COACHING CAREER HIGHLIGHTS: 2017 marks his 36th season in professional baseball...named Twins pitching coach on November 25, 2014...in his first season with the Twins, the pitching staff had their lowest ERA since 2010 (4.07)...named pitching coach for the SiriusXM Futures Game in 2013...coached at Single-A Staten Island from 2000-02, winning the New York-Penn League championship in his final season there with a staff ERA of 2.57.

PLAYING CAREER: Pitched 11 years in the majors for New York-NL (1979-83), St. Louis (1983-85), New York-AL (1985, 1987-88), Chicago-AL (1986-87) and Cleveland (1989).

PROFESSIONAL: Selected by New York-NL in 11th round of 1976 First-Year Player Draft.

PR	OFESSIONAL TIMELINE
2015-PRESENT	MINNESOTA PITCHING COACH
2011-14	Triple-A Durham Pitching Coach
2010	Single-A Charlotte Pitching Coach
2007-09	
2006	Triple-A Columbus Pitching Coach
2005	NEW YORK-AL BULLPEN COACH
2003-04	Triple-A Columbus Pitching Coach
2000-02	Single-A Staten Island Pitching Coach
1998-99	Single-A St. Catharines Pitching Coach
	lookie-Level Medicine Hat Pitching Coach
	Single-A St. Catharines Pitching Coach
1995 Mobile (Inc	d. Texas-Louisiana League) Pitching Coach

						ALI	LEN'S	PLA	YING R	ECOR	1								
YEAR	CLUB	W-L	ERA	G	GS	CG	SH	SV	IP	Н	R	ER	HR	HB	BB	SO	WP	BK	BA
1976	Marion	2-0	1.91	6	4	2	1	1	33.0	23	8	7	1	0	6	29	1	0	-
	Wausau	4-2	3.75	6	6	2	0	0	48.0	51	27	20	4	1	20	34	1	0	10
1977	Lynchburg	10-2	2.79	20	20	11	2	0	142.0	136	55	44	7	3	43	126	6	3	
1978	Jackson	5-9	2.10	16	16	8	3	0	120.0	88	38	28	6	2	38	111	3	0	
	Tidewater	2-7	4.42	10	10	2	0	0	57.0	65	35	28	10	0	12	30	0	0	-
1979	NEW YORK-NL	6-10	3.55	50	5	0	0	8	99.0	100	46	39	4	0	47	65	6	0	.26
1980	NEW YORK-NL	7-10	3.70	59	0	0	0	22	97.1	87	43	40	7	0	40	79	2	1	.24
1981	NEW YORK-NL	7-6	2.97	43	0	0	0	18	66.2	64	26	22	4	0	26	50	3	0	.25
1982	NEW YORK-NL	3-7	3.06	50	0	0	0	19	64.2	65	22	22	5	1	30	59	4	0	.260
1983	NEW YORK-NL	2-7	4.50	21	4	1	1	2	54.0	57	29	27	6	0	36	32	2	0	.278
	ST. LOUIS	10-6	3.70	25	18	4	2	0	121.2	122	55	50	6	1	48	74	6	1	.26
1984	ST. LOUIS	9-6	3.55	57	1	0	0	3	119.0	105	54	47	6	0	49	66	6	0	.23
1985	ST. LOUIS	1-4	5.59	23	1	0	0	2	29.0	32	22	18	3	1	17	10	1	1	.283
	NEW YORK-AL	1-0	2.76	17	0	0	0	_ 1	29.1	26	9	9	1	0	13	16	2	0	.234
1986	CHICAGO-AL	7-2	3.82	22	17	2	2	0	113.0	101	50	48	8	2	38	57	4	0	.244
1987	CHICAGO-AL	0-7	7.07	15	10	0	0	0	49.2	74	40	39	6	2	26	26	1	0	.365
	NEW YORK-AL	0-1	3.65	8	1	0	0	0	24.2	23	12	10	2	0	10	16	0	0	.242
	Daytona Beach	0-1	2.00	4	4	0	0	0	18.0	17	6	4	1	0	7	17	1	0	_
1988	NEW YORK-AL	5-3	3.84	41	2	0	1	0	117.1	121	51	50	14	2	37	61	2	0	.268
	Fort Lauderdale	0-0	0.00	3	3	0	0	0	9.0	2	0	0	0	0	1	5	0	0	-
	Columbus	0-1	0.60	2	2	1	0	0	15.0	7	2	1	0	0	0	7	0	0	_
1989	CLEVELAND	0-1	15.00	3	0	0	0	0	3.0	8	5	5	1	0	0	0	0	0	.500
	Colorado Springs	5-3	3.42	21	15	0	0	0	100.0	105	57	38	9	2	27	52	8	5	_
1990	Nashville	0-0	6.60	12	0	0	0	1	15.0	22	12	11	3	1	6	10	0	0	
Minor	League Totals	28-25	2.92	100	80	26	6	2	557.0	516	240	181	41	9	160	421	20	8	3.
Ameri	can League Totals	13-14	4.30	106	30	2	3	1	337.0	353	167	161	32	6	124	176	9	0	.273
Nation	nal League Totals	45-56	3.66	328	29	5	3	74	988.1	985	464	426	73	3	417	611	30	3	.259
Major	League Totals	58-70	3.88	434	59	7	6	75	988.1	985	464	426	73	9	417	611	39	3	.264



GENE GLYNN

NAMED THIRD BASE COACH NOVEMBER 12, 2014

BATS/THROWS: R/R BORN: 9/22/56 in Waseca, MN RESIDES: Waseca, MN



THIRD BASE COACH

13

PERSONAL: Eugene Patrick Glynn...wife Julie, sons Gino and Christopher...graduated from Waseca (MN) High School in 1975 where he was an All-American in both basketball and baseball and was named the first ever "Mr. Basketball" in the state of Minnesota...attended Minnesota State University-Mankato from 1975-79 where he played baseball and basketball...participates annually in Twins Winter Caravan.

COACHING CAREER HIGHLIGHTS: 2017 marks his 25th season as professional coach...named Twins third base coach November 12, 2014...made major league coaching debut as Rockies first base coach in 1994...won division title as manager for Single-A South Bend in 1992...named Northwest League Manager of the Year in 1990 with Single-A Spokane after team went 49-27 and won a league championship... made coaching debut in Montreal system as a player/coach for Triple-A Indianapolis.

PLAYING CAREER: Played seven seasons in the minor leagues from 1979-85 in Montreal's system, hitting. 230 (308-for-1340) with 48 doubles, 11 triples, seven home runs, 137 RBI and 244 runs scored in 525 games...played third base, second base and shortstop.

PROFESSIONAL: Signed by Montreal as an undrafted free agent in 1979.

PR	OFESSIONAL TIMELINE
2015-PRESENT	MINNESOTA THIRD BASE COACH
2012-14	Triple-A Rochester Manager
2007-11	Pro Scout for Tampa Bay Rays
2003-06	SAN FRANCISCO THIRD BASE COACH
2000-02	CHICAGO-NL THIRD BASE COACH
1999	MONTREAL FIRST BASE COACH
1996-98	COLORADO THIRD BASE COACH
1995	Colorado Minor League Field Coordinator
1994	COLORADO FIRST BASE COACH
1993	Colorado Minor League Field Coordinator
1992	Single-A South Bend Manager
1990-91	Single-A Spokane Manager
1985-89 Coach	/Mgr in Montreal system at various levels

						GLY	NN'S	PLAY	ING R	ECORI]								
YEAR	CLUB	AVG	G	AB	R	Н	2B	3B	HR	RBI	SH	SF	НВ	BB	SO	SB	CS	E	OBP
1979	Jamestown	.293	64	208	71	61	16	3	2	36	0	5	4	70	34	26	1	4	.470
1980	West Palm Beach	.216	109	291	50	63	10	1	1	23	3	2	2	64	49	17	12	28	.359
1981	Memphis	.210	113	276	46	58	3	2	2	23	2	2	0	45	36	11	9	27	.319
1982	Memphis	.240	96	300	50	72	12	2	2	25	15	1	4	45	36	16	10	27	.346
	Wichita	.263	10	19	4	5	0	1	0	3	0	0	0	1	4	0	0	1	.300
1983	Memphis	.125	7	24	0	3	0	0	0	1	0	0	0	3	2	0	2	0	.222
	Wichita	.198	61	111	14	22	3	2	0	17	2	1	1	11	11	5	0	- 5	.274
1984	Jacksonville	.000	6	2	0	0	0	0	0	1	0	0	0	2	0	0	0	0	.500
	Indianapolis	.212	56	104	9	22	4	0	0	8	5	0	0	13	14	0	4	6	.299
1985	Indianapolis	.400	3	5	0	2	0	0	0	0	0	0	0	0	1	0	0	0	.400
Minor	League Totals	.230	525	1340	244	308	48	- 11	7	137	27	11	-11	254	187	75	38	98	.355

			GLYNN'S RECORD AS MANAGER			
YEAR	CLUB	LEAGUE	POSITION	WON	LOST	PCT.
1986	Jacksonville	New York-Penn	4th	30	46	.395
1987	Jacksonville	New York-Penn	2nd	44	33	.571
1990	Spokane	Northwest	1st, Northwest League Champions	49	27	.645
1991	Spokane	Northwest	4th	24	52	.316
1992	Bend	Northwest	1st, Northwest League Champions	43	33	.566
2012	Rochester	International	4th	72	72	.500
2013	Rochester	International	2nd	77	67	.535
2014	Rochester	International	4th	77	67	.535
Minor	League Totals			416	397	.512



EDDIE GUARDADO

NAMED BULLPEN COACH NOVEMBER 25, 2014

BATS/THROWS: R/L BORN: 10/2/70 in Stockton, CA RESIDES: Tustin, CA



BULLPEN COACH

18

PERSONAL: Edward Adrian Guardado...nicknamed "Everyday Eddie" during playing days...wife, Lisa (Limbaugh)...sons, Niko (12/24/96) and Jakob (2/26/02), and daughter, Ava Rose (5/17/05)...1989 graduate of Franklin (CA) High School, where he played baseball and football...as a senior was all-area and Most Valuable Player of his league in baseball and MVP of the football team...attended San Joaquin Delta (CA) Junior College...brother Danny was an infielder at Lewis & Clark College...was the MVP of his Babe Ruth team in 1985 and American Legion team in 1989... hosts an annual Stars & Strikes celebrity bowling tournament near his home in southern California to benefit autistic children and their families.

COACHING CAREER: 2017 marks his third season as a major league coach, all as Twins bullpen coach after being hired to that role in November of 2014...spent time previously as special instructor at Twins spring training.

PLAYING CAREER: Played 17 seasons with Minnesota, Seattle, Cincinnati and Texas...inducted into Twins Hall of Fame in 2013...named one of "50 Greatest Twins" in 2010...played 12 seasons for Twins from 1993-2003 and again in 2008, going 37-48, 4.53 ERA (704.2 IP, 355 ER) in 648 career games, the most in club history...ranks fourth on Twins all-time list in saves (116)...Twins all-time leader in relief innings (579.0)...led AL in appearances (83) in 1996 and led AL in saves (45) in 2002...named to AL All-Star team in 2002 and '03...ranks 22nd on baseball's all-time list in games (908)...his 83 appearances in 1996 rank second on Twins all-time single-season list and 79 appearances in 1998 are tied for fourth.

PROFESSIONAL: Selected by Twins in 21st round of 1990 First-Year Player Draft; signed by scout Kevin Murphy.

INOI	ESSIUNAL: Selecte	a by IWIII	13 111 21,	ot roun					LAYING			cour no	VIII IVIC	arpiny.		0.05			
YEAR	CLUB	W-L	ERA	G	GS	CG	SH	SV	IP	H	R	ER	HR	НВ	BB	SO	WP	BK	BAA
1991	Elizabethton	8-4	1.86	14	13	3	1	0	92.0	67	30	19	5	2	31	106	6	2	.199
1992	Kenosha	5-10	4.37	18	18	2	1	0	101.0	106	57	49	5	4	30	103	2	7	.274
	Visalia	7-0	1.64	7	7	1	1	0	49.1	47	13	9	- 1	0	10	39	0	1	.258
1993	Nashville	4-0	1.24	10	10	2	2	0	65.1	53	10	9	- 1	2	10	57	2	0	.221
	MINNESOTA	3-8	6.18	19	16	0	0	0	94.2	123	68	65	13	1	36	46	0	0	.319
1994	Salt Lake	12-7	4.83	24	24	2	0	0	151.0	171	90	81	23	2	51	87	3	1	.290
	MINNESOTA	0-2	8.47	4	4	0	0	0	17.0	26	16	- 16	3	0	4	8	0	0	.351
1995	MINNESOTA	4-9	5.12	51	5	0	0	2	91.1	99	54	52	13	0	45	71	5	1	.280
1996	MINNESOTA	6-5	5.25	83	0	0	0	4	73.2	61	45	43	12	3	33	74	3	0	.228
1997	MINNESOTA	0-4	3.91	69	0	0	0	1	46.0	45	23	20	7	2	17	54	2	0	.251
1998	MINNESOTA	3-1	4.52	79	0	0	0	0	65.2	66	34	33	10	0	28	53	2	0	.265
1999	MINNESOTA	2-5	4.50	63	0	0	0	2	48.0	37	24	24	6	2	25	50	0	0	.222
	New Britain	0-0	1.93	3	0	0	0	0	4.2	3	1	1	0	0	0	5	0	0	.176
2000	MINNESOTA	7-4	3.94	70	0	0	0	9	61.2	55	27	27	14	1	25	52	1	1	.238
2001	MINNESOTA	7-1	3.51	67	0	0	0	12	66.2	47	27	26	5	_ 1	23	67	4	0	.197
2002	MINNESOTA	1-3	2.93	68	0	0	0	45	67.2	53	22	22	9	1	18	70	0	0	.215
2003	MINNESOTA	3-5	2.89	66	0	0	0	41	65.1	50	22	21	7	0	14	60	5	0	.207
2004	SEATTLE	2-2	2.78	41	0	0	0	18	45.1	31	14	14	8	1	14	45	0	0	.194
2005	SEATTLE	2-3	2.72	58	0	0	0	36	56.1	52	23	17	7	0	15	48	1	0	.239
2006	SEATTLE	1-3	5.48	28	0	0	0	5	23.0	29	14	14	8	0	11	22	0	0	.309
	CINCINNATI	0-0	1.29	15	0	0	0	8	14.0	15	5	2	2	1	2	17	0	0	.278
2007	Dayton	0-0	0.00	3	0	0	0	1	3.0	2	0	0	0	0	0	3	0	0	.182
	Louisville	0-0	4.50	9	0	0	0	0	8.0	11	4	4	2	0	4	3	0	0	.335
	CINCINNATI	0-0	7.24	15	0	0	0	0	13.2	16	11	11	2	1	4	8	0	0	.286
2008	TEXAS	3-3	3.65	55	0	0	0	4	49.1	38	20	20	3	0	17	28	1	0	.220
	MINNESOTA	1-1	7.71	9	0	0	0	0	7.0	12	6	6	1	0	2	5	0	0	.387
2009	TEXAS	1-2	4.46	48	0	0	0	0	38.1	39	21	19	- 8	2	15	20	1	0	.267
Minor	League Totals	36-21	3.26	88	72	10	5	1	474.1	460	205	172	37	10	136	403	13	11	.256
	can League Totals	46-61	4.31	223	878	25	0	179	917.0	864	460	439	134	14	342	773	25	2	.250
_	nal League Totals	0-0	4.23	30	0	0	0	8	27.2	31	16	13	4	2	6	25	0	0	.282
Major	League Totals	46-61	4.31	908	25	0	0	187	944.2	894	476	452	138	16	348	798	25	2	.251



RUDY Hernandez

NAMED ASSISTANT HITTING COACH NOVEMBER 12, 2014

BATS/THROWS: R/R BORN: 4/9/66 in Turmero, Aragua, VZ RESIDES: Maracay, VZ



ASSISTANT HITTING COACH

63

PERSONAL: Rodolfo Jesus Hernandez...wife. Andrea...son. Bryan...resides in Maracay. VZ.

COACHING CAREER HIGHLIGHTS: 2017 marks his 17th season in Twins organization...named Twins assistant hitting coach November 12, 2014... named Appalachian League Manager of the Year after 41-22 first place finish in 2001...managed San Joaquin in Venezuelan Summer League in 2000... managed Aragua in Venezuelan Winter League in 1999 and 2000...has career minor league managerial record of 139-102 (.577).

PLAYING CAREER: Played five seasons in New York Mets system (1987-91), hitting .250 (410-for-1637) with 55 doubles, 14 triples, three home runs and 156 RBI in 493 games...played second base and third base...played three years of summer ball in Venezuela, 1993-96...played in Mexican League in 1992.

PROFESSIONAL: Signed by New York-NL as an undrafted free agent in 1986.

PR	OFESSIONAL TIMELINE
2015-PRESENT	MINNESOTA ASSISTANT HITTING COACH
2013-14	GCL Twins Coach
2012	Double-A New Britain Coach
2011	GCL Twins Coach
2010	Double-A New Britain Coach
2009	GCL Twins Coach
2005-08	Single-A Beloit Coach
2004	Single-A Quad City Coach
2002-03	GCL Twins Manager
2001	Rookie-Elizabethton Manager
1996-2000	Instructor at Twins Venezuelan Academy

						ERN	NDEZ	'S PL	AYINI	REC	ORD								
YEAR	CLUB	AVG	G	AB	R	H	2B	3B	HR	RBI	SH	SF	НВ	BB	SO	SB	CS	E	OBP
1987	Kingsport	.264	66	216	33	57	10	- 1	2	27	4	2	1	31	41	8	3	22	.356
1988	Kingsport	.296	72	284	52	84	14	3	1	54	3	0	2	44	38	15	7	18	.394
1989	St. Lucie	.250	115	348	49	87	8	5	0	23	11	2	2	22	50	14	10	16	.297
1990	Jackson	.242	123	443	63	107	14	5	0	30	7	4	3	41	61	32	16	13	.308
1991	Williamsport	.217	117	346	38	75	9	0	0	22	6	2	0	67	69	25	14	21	.342
Minor	League Totals	.250	493	1637	235	410	55	14	3	156	31	10	8	205	259	94	50	90	.335

			HERNANDEZ'S RECORD AS MANA	GER		
YEAR	CLUB	LEAGUE	POSITION	WON	LOST	PCT.
2000	San Joaquin	Venezuelan Summer	2nd in division	35	24	.593
2001	Elizabethton	Appalachian	1st in division	41	22	.651
2002	GCL Twins	Gulf Coast	2nd in division	35	25	.583
2003	GCL Twins	Gulf Coast	3rd in division	28	31	.475
Minor	League Totals			139	102	.577



...that on September 22, 1968 vs. Oakland at Metropolitan Stadium, Cesar Tovar became the second major leaguer ever to play all nine positions in one game. He is also the only position player to be the starting pitcher in Twins history, as he tossed a scoreless first inning, including a strikeout of Reggie Jackson. He went on to catch, play first base, shortstop, third base, left field, center field and right field for an inning apiece.





NAMED MAJOR LEAGUE COACH / COORDINATOR OF MAJOR LEAGUE DEVELOPMENT DECEMBER 21, 2016

BATS/THROWS: L/R BORN: 1/6/76 in Garden Grove, CA RESIDES: Chandler, AZ



MAJOR LEAGUE COACH / COORDINATOR OF MAJOR LEAGUE DEVELOPMENT

31

PERSONAL: Jeff Blaine Pickler...wife, Erica...1994 graduate of Foothill High School (CA)...attended the University of Tennessee from 1995-98, earning his Bachelor of Science degree in Business Administration with an emphasis in Marketing; graduated magna cum laude and was named Scholar Athlete of the Year in 1998...attended National University from 2006-08, earning a Master's degree in Teaching and Learning.

COACHING CAREER HIGHLIGHTS: 2017 will mark first season coaching at the professional level...as Major League Coach and Coordinator of Major League Development, he oversees outfield instruction, advises all coaches and players on game preparation and strategy, and coordinates communication between the major leagues and player development.

PLAYING CAREER: Played eight seasons in the minor leagues; played in Milwaukee's (1998-2001), Texas' (2002-04) and Colorado's organizations (2005)...hit .299 (1023-for-3421) with 165 doubles, 23 triples, 15 home runs, 361 RBI and 525 runs scored in 904 career minor league games.

PROFESSIONAL TIMELINE

PROFESSIONAL: Selected by Milwaukee in 11th round of the 1998 First-Year Player Draft.

						PIC	(LER'S	PLA	TING I	RECOR	łD								
YEAR	CLUB	AVG	G	AB	R	Н	2B	3B	HR	RBI	SH	SF	НВ	BB	SO	SB	CS	OBP	OPS
1998	Ogden	.364	71	280	55	102	22	0	4	49	4	2	2	39	25	20	8	.443	.928
1999	Stockton	.338	80	311	40	105	14	3	1	42	1	1	0	23	29	7	6	.382	.794
	Huntsville	.279	51	183	20	51	8	1	1	23	2	2	0	15	25	9	4	.330	.680
2000	Huntsville	.303	71	254	34	77	11	0	0	26	4	2	1	30	28	15	12	.376	.723
	Indianapolis	.307	56	189	34	58	6	1	1	20	1	0	1	24	27	14	3	.388	.753
2001	Huntsville	.287	134	523	74	150	17	2	0	32	6	2	1	60	51	34	14	.360	.687
2002	Tulsa	.167	6	24	2	4	0	0	0	0	0	0	0	2	3	1	0	.231	.397
	Oklahoma	.299	96	394	62	118	19	0	0	32	5	2	1	54	44	17	- 8	.384	.731
2003	Oklahoma	.222	125	486	68	108	20	5	2	36	10	3	3	64	74	32	5	.315	.611
2004	Oklahoma	.311	86	354	64	110	22	5	1	51	1	2	0	34	49	15	3	.369	.779
2005	Colorado Springs	.331	128	423	72	140	26	6	5	50	6	4	1	41	46	16	6	.388	.844
Minor	League Totals	.299	904	3421	525	1023	165	23	15	361	40	20	10	386	401	180	69	.370	.744

MAJOR LEAGUE ALL-TIME TEAM BATTING LEADERS

1.	Colorado Rockies	.2/5
2.	Boston Red Sox	.269
3.	Kansas City Royals	.265
4.	Minnesota Twins	.264
5.	New York Yankees	.264
HIT	2	
		,827
1.	Boston Red Sox 82 Minnesota Twins 81	,827 , 048
1. 2.	Boston Red Sox 82	,048
1. 2. 3.	Boston Red Sox 82 Minnesota Twins 81	, 048

5. Cleveland Indians 79,749

AVERAGE

	New York Yankees	42,170	
3.	Detroit Tigers	40,754	
4.	Minnesota Twins	40,214	
5.	Texas Rangers	40,144	
	UBLES		
1.	Boston Red Sox	16,320	
2.	Minnesota Twins	14,661	
3.	Cincinnati Reds	14,626	
4.	Pittsburgh Pirates	14,383	
5.	St. Louis Cardinals	14.360	

ON	-BASE PERCENTAGE	
1.	Colorado Rockies	340
2.	Boston Red Sox	339
3.	New York Yankees	335
4.	Minnesota Twins	329
5.	St. Louis Cardinals	329
TR	PLES	
1	Pittehurgh Pirates	2 3/1/

TR	IPLES	
1.	Pittsburgh Pirates	. 2,344
2.	St. Louis Cardinals	. 2,222
3.	Philadelphia Phillies.	. 2,186
	Minnesota Twins	
5.	Detroit Tigers	. 2,061



JAMES ROWSON

NAMED HITTING COACH DECEMBER 2, 2016

BATS/THROWS: R/R BORN: 9/12/76 in Mount Vernon, New York RESIDES: Spring Hill, FL



HITTING COACH

33

PERSONAL: James Frank Rowson...wife, Maria...children, Katiria, Kiana and Gabriella...1994 graduate Mount St. Michael High School (Bronx, NY).

COACHING CAREER HIGHLIGHTS: 2017 will mark his 16th season coaching at the professional level...hired as Twins hitting coach December 2, 2016.


PLAYING CAREER: Spent three minor league seasons in the Seattle (1995-96) and New York-AL (1997) organizations before playing for Cook County in the Independent Heartland League in 1998...hit .204 (111-for-544) with 26 doubles, seven triples, nine home runs, 60 RBI, 73 runs scored and 23 stolen bases in 178 career professional games.

PROFESSIONAL: Selected by Seattle in ninth round of 1994 First-Year Player Draff

	PROFESSIONAL TIMELINE
2017-PRESENT.	MINNESOTA HITTING COACH
2014-16	.New York-AL Minor League Hitting Coordinator
2012-13	CHICAGO-NL HITTING COACH
2012	Chicago-NL Minor League Hitting Coordinator
2008-11	.New York-AL Minor League Hitting Coordinator
2006-07	Single-A Tampa Hitting Coach
2004-05	Single-A Rancho Cucamonga Hitting Coach
2003	Single-A Cedar Rapids Hitting Coach
2002	Rookie-Provo Hitting Coach

						ROW	SON'S	PLAY	/ING I	RECO	2D								
YEAR	CLUB	AVG	G	AB	R	Н	2B	3B	HR	RBI	SH	SF	HB	BB	SO	SB	CS	OBP	OPS
1995	AZL Mariners	.189	30	106	9	20	6	1	0	9	1	1	3	6	38	9	2	.250	.514
1996	Everett	.221	53	181	30	40	9	2	4	24	0	1	3	26	68	4	2	.327	.686
1997	Oneonta	.195	12	41	8	8	2	2	0	4	0	0	0	4	17	1	0	.267	.608
	Greensboro	.286	8	21	1	6	1	0	0	2	1	0	0	5	8	0	0	.423	.756
	Tampa	.060	25	50	2	3	2	0	0	4	1	0	1	4	29	2	1	.145	.245
1998	Cook County (Ind.)	.234	50	145	23	34	6	2	5	17	0	2	0	11	41	7	2	.285	.692
Indepe	endent League Totals	.234	50	145	23	34	6	2	5	17	0	2	0	11	41	7	2	.285	.692
Minor	League Totals	.193	128	399	50	77	20	5	4	43	3	2	7	45	160	16	5	.285	.583

		TWINS COACHES	
Allen, Neil .	2015-17	Liddle, Steve	*Robertson, Sherry1970
Anderson, R	ick 2002-14	*Lopat, Ed1961	Rodgers, Bob
*Baker, Floy	rd 1961-64	*Lyons, Eddie1976	*Rowe, Ralph 1972-75
Brunansky,	Tom 2013-16	*Maltzberger, Gordon 1962-64	Rowson, James2017
*Case, Geor	ge1968	*Martin, Billy1965-68	*Sain, John1965-66
*Crosetti, F	rank 1970-71	*McCullough, Clyde1961	Shellenback, Jim1983
Crowley, Ter	ry 1991-98	*McMahon, Don 1976-77	Silvera, Charlie1969
Cuellar, Bob	by 2013-14	Mele, Sam1961	Stange, Lee1975
Davis, Butc	h 2015-16	Molitor, Paul 2000-01, 14	Steinbach, Terry
Fitzgerald, I	Ed 1962-64	*Morgan, Vern	Stelmaszek, Rick
*Fowler, Art	1969	Naragon, Hal1963-66	*Strickland, George1962
Gardenhire,	Ron 1991-2001	Newman, Al 2002-05	Smith, Jeff2017
Gardner, Bil	ly1981	Nossek, Joe1976	Such, Dick1985-2001
Glynn, Gene	9 2015-17	Oldis, Bob1968	Terwilliger, Wayne
Goryl, John.	1968-69, 79-80	Oliva, Tony1976-78, 85-91	Ullger, Scott
*Grissom, N	Marv 1970-71	Pascual, Camilo 1978-80	Vavra, Joe 2006-17
Guardado,	Eddie 2015-17	Pickler, Jeff2017	White, Jerry 1989, 95, 99-2012
Hernandez,	Rudy 2015-17	*Podres, Johnny 1981-85	Worthington, Al
	1983-86	Quilici, Frank	*Wynn, Early 1967-69
*Kuehl, Kar	l 1977-82	Randall, Bobby1980	*Zimmerman, Jerry 1967, 76-80
*Lemon, Jin	11965-67, 81-84	Renick, Rick 1987-90	(* - deceased)



JEFF SMITH

NAMED FIRST BASE COACH DECEMBER 21, 2016

BATS/THROWS: L/R BORN: 6/17/74 in Akron, OH RESIDES: Naples, FL



FIRST BASE COACH

40

PERSONAL: Jeff Harold Smith...wife, Ronna...sons, Cooper and Cutter...makes off-season home in Naples, FL...1992 graduate of Naples (FL) High School...attended Stetson University from 1993-95.

COACHING CAREER HIGHLIGHTS: 2017 will mark his 13th season coaching or managing at the professional level and first in the major leagues...hired as Twins first base coach December 21, 2016; also oversees catching instruction and baserunning...named FSL Manager of the Year in 2009 leading the Miracle to a record of 80-58.

PLAYING CAREER: Played nine seasons in the Twins (1996-2002), Texas (2003-04) and Boston (2003) organizations...played 503 career minor league games at catcher, 14 at first base and two in the outfield...hit .282 (600-for-2130) with 115 doubles, three

PROFESSIONAL TIMELINE

2017-PRESENT MINNESOTA FIRST BASE COACH
2015-16 Single-A Ft. Myers Manager
2010-14 Double-A New Britain Manager
2008-09 Single-A Ft. Myers Manager
2006-07 Single-A Beloit Manager
2005 GCL Twins Hitting Coach

triples, 44 home runs, 285 RBI and 242 runs scored in 658 career minor league games...playing career ended prior to 2005 season after a major left knee injury.

PROFESSIONAL: Selected by Minnesota in 20th round of 1994 First-Year Player Draft.

						5M	ITH'S	PLAY	NG R	ECOR									
YEAR	CLUB	AVG	G	AB	R	Н	2B	3B	HR	RBI	SH	SF	НВ	BB	SO	SB	CS	E	OBP
1996	Ft. Wayne	.236	63	208	20	49	6	0	2	26	1	2	0	22	32	2	1	.306	.599
1997	Ft. Myers	.281	49	121	17	34	5	0	4	26	0	6	0	12	18	0	2	.331	.752
	New Britain	.222	5	18	1	4	1	0	0	3	0	0	0	2	4	0	0	.300	.578
	Salt Lake	.250	7	12	2	3	2	0	0	2	0	0	0	1	3	0	0	.308	.724
1998	Ft. Myers	.348	6	23	4	8	2	0	0	1	0	0	1	1	2	1	0	.400	.835
	New Britain	.274	27	84	11	23	11	0	1	12	1	2	1	5	21	0	0	.315	.756
	Salt Lake	.254	23	67	9	17	3	0	0	2	2	0	0	4	13	0	0	.296	.594
1999	New Britain	.253	79	265	25	67	13	0	6	31	3	4	3	23	40	1	0	.315	.685
	Salt Lake	.389	5	18	5	7	3	0	1	3	0	0	0	0	1	0	0	.389	1.111
2000	New Britain	.386	37	140	23	54	13	1	5	30	0	0	0	7	17	1	1	.415	1.015
	Salt Lake	.286	25	84	10	24	4	0	2	9	0	0	1	2	20	1	0	.310	.715
2001	New Britain	.285	102	351	38	100	15	1	7	42	2	2	4	15	57	0	0	.320	.713
2002	New Britain	.296	90	297	40	88	15	0	11	48	4	5	5	21	47	1	2	.348	.805
	Edmonton	.074	10	27	0	2	1	0	0	2	2	0	0	3	8	0	0	.167	.278
2003	Red Sox	.182	7	22	2	4	0	0	0	2	0	0	0	2	2	0	0	.250	.432
	Frisco	.255	31	102	5	26	2	1	1	10	1	0	3	6	14	1	0	.315	.639
	Portland	.286	10	35	4	10	2	0	1	5	0	- 0	0	1	8	0	0	.306	.734
2004	Frisco	.330	69	221	23	73	15	0	3	28	1	1	2	20	32	0	0	.389	.828
	Oklahoma	.200	13	35	3	7	2	0	0	3	1	0	1	4	4	0	0	.300	.557
Minor	League Totals	.282	658	2130	242	600	115	3	44	285	18	22	21	151	343	8	6	.332	.733

	XXXXXXXXXXXXXXXXXXXXXXXXXXXXXXXXXXXXXX		SMITH'S RECORD AS MANAG	ER		
YEAR	CLUB	LEAGUE	POSITION	WON	LOST	PCT.
2006	Beloit	Midwest	4th	74	64	.536
2007	Beloit	Midwest	2nd	79	61	.584
2008	Ft. Myers	Florida State	1st	77	59	.566
2009	Ft. Myers	Florida State	1st	80	58	.580
2010	New Britain	Eastern	12th	44	98	.310
2011	New Britain	Eastern	7th	72	70	.507
2012	New Britain	Eastern	5th	75	67	.528
2013	New Britain	Eastern	10th	66	76	.465
2014	New Britain	Eastern	4th	73	69	.514
2015	Ft. Myers	Florida State	3rd	76	63	.547
2016	Ft. Myers	Florida State	3rd	78	61	.561
Minor	League Totals	A churchoffee		794	746	.516





NAMED BENCH COACH NOVEMBER 25, 2014

BATS/THROWS: L/R

BORN: 11/16/59 in Chippewa Falls, WI

RESIDES: Menomonie, WI



BENCH COACH

46

PERSONAL: Joseph Alan Vavra (pronounced VAW-vra)...wife, Lesa (Heise), sons, Tanner (7/6/89), Treysen (9/17/91) and Terrin (5/12/97)...1978 graduate of Chippewa Falls (WI) Senior High School...named captain and MVP in baseball during senior season...1985 graduate of University of Wisconsin-Stout with a degree in Industrial Technology with a concentration in Plant Engineering...son Tanner was drafted by the Twins in the 30th round of the 2013 First-Year Player Draft out of Valparaiso University - spent 2016 as infielder with St. Paul Saints of the American Association... son Trey drafted by Twins in 33rd round of 2014 First-Year Player Draft out of Florida Southern College - spent 2016 with Single-A Ft. Myers...son Terrin plays baseball at University of Minnesota - 2017 marks sophomore year...participates annually in Twins winter Caravan.

COACHING CAREER HIGHLIGHTS: Named Twins bench coach November 25, 2014...named Manager for Melbourne Aces for 2015-16 in the Australian Baseball League...2001 head coach at University of Wisconsin-Stout before becoming interim Director of Player Development for Los Angeles-NL...named Northwest League Manager of the Year in 1994 and 1996 with Single-A Yakima...led Yakima to Northern Division title in 1994 and Northwest League Championship in 1996...managed Rookie-Level Great Falls Dodgers to consecutive league championships in 1989-90.

PLAYING CAREER: Played five seasons in the Dodgers organization from 1982-86...hit .307 (92-for-300) in 96 games for Double-A San Antonio in 1984 and .312 (131-for-420) in 110 games with Lodi in 1983.

PROFESSIONAL: Selected by Los Angeles-NL in the eighth round of the 1982 First-Year Player Draft; signed by scout Dale McReynolds.

PR	OFESSIONAL TIMELINE
2015-PRESENT	MINNESOTA BENCH COACH
2013-14	MINNESOTA THIRD BASE COACH
2006-12	MINNESOTA HITTING COACH
2002-05	Twins Minor League Field Coordinator
2001Inter	rim Director of Player Dev Los Angeles-NL
	geles-NL Baserunning/Bunting ml Instructor
1999Los An	geles-NL ml Field Coordinator/Roving Coach
1998 Los Angeles-	-NL Special Assignments Coach/ml Field Coord.
1994-97	Single-A Yakima Manager
1993	Single-A Vero Beach Manager
1991-92	Single-A Yakima Manager
1989-90	Rookie-League Great Falls Manager
1987	Single-A Sarasota Coach

			VAVRA'S PLAYING RECORD																
YEAR	CLUB	AVG	G	AB	R	Н	2B	3B	HR	RBI	SH	SF	НВ	BB	SO	SB	CS	E	OBP
1982	Lodi	.242	49	149	19	36	5	0	1	10	2	1	0	16	17	2	3	19	.313
1983	Lodi	.312	110	420	58	131	19	2	0	37	0	5	1	37	26	6	4	16	.365
1984	San Antonio	.307	96	300	36	92	15	1	1	40	0	3	0	32	17	4	3	4	.370
	Albuquerque	.227	11	44	5	10	0	0	0	3	1	0	0	3	3	0	1	4	.277
1985	Albuquerque	.272	61	202	31	55	9	1	1	15	1	0	3	21	13	2	0	13	.350
1986	Albuquerque	.250	38	72	11	18	3	1	0	5	1	0	0	7	8	0	2	4	.316
Minor	League Totals	.288	365	1187	160	342	51	5	3	110	5	9	4	116	84	14	13	60	.351

			VAVRA'S RECORD AS MANAGER			
YEAR	CLUB	LEAGUE	POSITION	WON	LOST	PCT.
1989	Great Falls	Pioneer	1st (Northern Division)	53	14	.791
1990	Great Falls	Pioneer	1st (Northern Division)	48	20	.706
1991	Yakima	Northwest	1st (Northern Division)	44	32	.579
1992	Yakima	Northwest	2nd (Northern Division)	36	40	.474
1993	Vero Beach	Florida State	6th (E. Div., 1st half), 2nd (E. Div., 2nd half)	56	77	.471
1994	Yakima	Northwest	1st (Northern Division)	49	27	.645
1995	Yakima	Northwest	4th (Northern Division)	28	48	.368
1996	Yakima	Northwest	1st (Northern Division)	40	36	.526
1997	Yakima	Northwest	4th (Northern Division)	23	53	.303
2015	Melbourne	Australian	6th	20	35	.364
Minor	League Totals	POSTERIORE DO		397	382	.510

TWINS STAFF



DAVEPRUEMER HEAD ATHLETIC TRAINER

Dave Pruemer enters his 23rd season in the Twins organization and fifth as Head Athletic Trainer after serving eight seasons as Assistant Athletic Trainer. Pruemer attended the University of Southern Illinois, where he received his B.S. in Athletic Training.

A native of Teutopolis, IL, he began his career with the Twins organization in 1995 and served as Athletic Trainer for Rookie Elizabethton. After one year at Elizabethton, Pruemer was promoted to Single-A Ft. Myers, where he spent the

1996-97 seasons. He was the Athletic Trainer for Double-A New Britain from 1998-2001, and was named the Eastern League Trainer of the Year in 2000. Selected by Major League Baseball to work the Arizona Fall League in 2001 and 03, Pruemer also served as the Twins Triple-A athletic trainer from 2002-04. He was named International League Trainer of the Year in 2004 and was named the Head Athletic Trainer for the American League for the 2014 All-Star Game held at Target Field.

Dave and his wife, Tina, along with daughter, Hannah, and sons, Dylan and Tyler, live in Woodbury, MN.



TONYLEO ASSISTANT ATHLETIC TRAINER

Tony Leo enters his 20th season with the Twins organization and his seventh as Assistant Athletic Trainer. Leo attended Bowling Green State University, where he received his B.S. in Sports Management with an Athletic Training emphasis. A native of Salem, OH, he began his career in 1997 with the GCL Twins. Leo was hired full time in 1998 and served as the Trainer for Rookie Elizabethton. He was promoted to Single-A Quad Cities, where he spent the 2000-OI seasons. Leo was the Trainer for Double-A New Britain from 2002-OI and was named the 2003 Eastern League All-Star Trainer.

In 2005, Leo was promoted to Triple-A Rochester and selected by MLB to work the Arizona Fall League. He served as the Triple-A Trainer from 2005-10 and selected as the Triple-A All-Star Game Trainer in 2009. Leo is also a Fellow of Applied Functional Science (FAFS) through the Gray Institute. Tony, his wife, Jennifer, and their daughter, Olivia, live in Schaumburg, IL.



LANNINGTUCKER ASSISTANT ATHLETIC TRAINER AND REHAB COORDINATOR

Lanning Tucker enters his fifth season in the major leagues as Assistant Athletic Trainer and Rehab Coordinator for the club. His first season in the Twins Minor League system was 1992 and has worked at various levels in the Minor Leagues from 1992-98. From 1999 to 2012 he served as the Head Minor League Athletic Trainer and Rehab Coordinator. Lanning earned his Bachelor's degree at Texas A&M University in 1987 and his Master's degree from the United States Sports Academy in 1992.

Lanning has two sons, Aaron and Bryan, and resides in Ft. Myers, FL.



PERRYCASTELLANO STRENGTH AND CONDITIONING COACH

Perry Castellano enters his 18th season as a strength coach in professional baseball. 2017 marks his 11th season as the Director of Strength and Conditioning for the Twins. He spent five years as the Minor League Strength and Conditioning Coordinator for the Twins and two years with the Texas Rangers. His responsibilities include day-to-day instruction for the major league club, as well as developing and designing various programs throughout the entire organization. Castellano, 56, was the 2010 recipient of the Nolan Ryan Award, given to the MLB Strength Coach of the year and

was selected as the American League Strength and Conditioning Coach for the 2014 MLB All-Star Game at Target Field. Perry received a B.Sc. degree in Kinesiology from Pepperdine University and an M.A. degree in Management from National University in San Diego.

Perry, wife, Lori, and sons, Cory and Brady, reside in Cape Coral, FL.



NATEDAMMANN RIII I PEN CATCHER

Nate Dammann enters his 11th season as bullpen catcher for the Twins. His responsibilities include preparing the field for batting practice, as well as catching pitchers in the bullpen prior to and during games. In addition, he assists Twins minor league coaches during Instructional League and has traveled to the Twins Academy in the Dominican Republic to coach minor league players each of the past four off-seasons.

Dammann is a 2004 graduate of Hamline University in St. Paul, with a degree in Secondary Education. He played four years of baseball for the Pipers and also played quarterback on their football team.

Nate, wife, Kate, and daughters, Ada and Avery, reside in St. Paul, MN.

TWINS STAFF



RODMCCORMICK EQUIPMENT MANAGER

Rod McCormick enters his 24th season with the Twins, and 11th as the club's Equipment Manager. McCormick joined the Twins as a ball boy in 1994, and became the Home Clubhouse Assistant in 1998. He was named home Clubhouse Manager in April 2007.

A graduate of Minnetonka High School, McCormick attended the University of Minnesota from 1993-96. He oversees all the upkeep of team and personal player equipment and the movement of equipment on all road trips and spring fraining.

Rod, wife, Kristen, and twin sons, Charlie and Parker, reside in Minnetonka, MN.



JASONLIZAKOWSKI VISITING CLUBHOUSE MANAGER

Jason Lizakowski enters his 20th season with the Twins and fifth as Visiting Clubhouse Manager. Lizakowski joined the Twins as a ball boy in 1998, and became the Visiting Clubhouse Assistant in 2000. He was named Visiting Clubhouse Manager in January of 2012.

A graduate of Rosemount High School in 1991, Lizakowski, along with his father, started a small construction business serving the metro area before joining the Twins in 1998. He oversees all the upkeep of visiting team needs and the movement of equipment in and out of Target Field.

Jason, wife, Katie, and daughter, Ava, reside in Ramsey, MN.



SEANHARLIN DIRECTOR, MAJOR LEAGUE VIDED

Sean Harlin enters his 26th year with the Twins and fourth as the Director of Major League Video, a position he was named to in December of 2012. Harlin attended St. John's University in Collegeville, MN, where he received his BA in English. In his role as Director of Major League Video, Harlin is responsible for selecting video and baseball data for coaching and scouting purposes for the major leagues as well as overseeing the Twins minor league video coaching program. Harlin began his career with the Twins in 1992 as an office services assistant until joining the Twins media relations

department, where he served as Manager of Media Relations from 1995-2005.

Sean, his wife, Andrea, and their son, Tadhg, reside in Eagan, MN.



MIKEHERMAN DIRECTOR, TEAM TRAVEL

Mike Herman enters his 19th season with the Twins and sixth as Director of Team Travel. He is responsible for planning and implementing the club's travel needs, including charter aircraft, ground transportation and hotel accommodations for the entire traveling party during spring training and the regular season.

Herman began his career with the Twins as a Media Relations Intern in 1999, before being hired full-time as a Media Relations Assistant at the start of the 2000 season. He also held the positions of Assistant Manager of Media Relations (2001-03) and Manager of Media and Player Relations (2004-06). He was named Director of Baseball Communications in 2007 and served in that role until being named to his current position in June of 2012.

After graduating from Hopkins High School, Herman attended St. Olaf College, where he played baseball and graduated in 1998 with a degree in Communications.

Mike, his wife, Brittany, and their sons, Cole and Chase, reside in Plymouth, MN.



JACKGUIN Director. Baseball research

Jack Goin enters his 15th season with the Twins and second as Director of Baseball Research. The 1999 graduate of Lake Forest College majored in Business Administration and earned an MBA from the University of St. Thomas.

Goin has been with the Twins since 2001, before being hired full-time in 2003. He has held several positions with the Twins including Administrative Asst. to Scouting, Administrative Asst. to the General Manager (2005-09), Manager of Major League Administration (2009-11), and Manager of Major League Administration and Baseball Research (2011-15).

He oversees the baseball research department, advance scouting process, and technology initiatives in Baseball Operations. He also assists the General Manager and Assistant General Manager with roster management, arbitration preparation, negotiating player contracts with less than three years of major league service, and interpretation of the CBA and major league rules.

Jack, his wife, Amy, and their children, Grace and Jackson, reside in Eagan, MN.





EHIRE ADRIANZA

HEIGHT/WEIGHT: 6-1/170
BATS/THROWS: S/R
BORN: 8/21/1989 in Guarenas, Miranda, VZ
OPENING DAY AGE: 27
RESIDES: Guarenas, Miranda, VZ
ACQUIRED: Claimed off waivers from MIL, 2/6/17

Hits: 2, 2x, last 9/21 at LAD

RBI: 1, 7x, last 9/21 at LAD

Hit-Streak: 4, 8/19-24

Hits: 3, 4/17/14 vs. LAD

WALK-OFF HITS

None

RBI: 2, 2x, last 9/16/15 vs. CIN Hit-Streak: 7, 6/14-7/13/14

ACQUIRED: Claimed off waivers from M M.L. SERVICE: 2 years, 131 days CONTRACT STATUS: Signed thru 2017



INFIELDER

16

HR: 1, 2x, last 9/21 at LAD

HR: 1, 3x, last 9/21/16 at LAD

SB: 1, 4x, last 9/22/15 at SD

MULTI-HOMER GAMES

GS- - -

SB: - -

CAREER SINGLE-GAME HIGHS

PERSONAL: Ehire Enrique Adrianza Palma (pronounced AY-ray AY-dree-ahn-zuh)...married his childhood sweetheart, Vielimar, in 2011...they have one son, Ehimar (born in 2012).

2016:

- Placed on the 15-day disabled list April 15 with a fractured left foot...suffered the injury after fouling a ball off his back foot in the eighth inning on April 14 at Colorado...a second set of diagnostic tests revealed the fracture.
- Transferred to the 60-day disabled list April 22, allowing the team to add Conor Gillaspie to the 40-man roster.
- Reinstated from the 60-day disabled list August 2 after missing 95 games.
- * Went 5-for-18 (.278) with a double, four RBI and one walk as a pinch-hitter.
- * Made 10 starts for San Francisco (6 at shortstop, 3 at second base and 1 at third base).
- Designated for assignment and claimed off waivers by Milwaukee January 31; designated by Milwaukee February 2 and claimed by Minnesota February 6.

2015: Split season between Triple-A Sacramento and San Francisco...hit .316 with 10 extra base hits and 15 RBI in 44 games with the River Cats...hit .186 in 52 games (31 starts) with the Giants...designated for assignment by the Giants April 5...cleared waivers and was outrighted to Triple-A April 11...spent first three months at Triple-A before having contract purchased June...stuck with Giants the rest of the season from June 30-Oct. 4, starting 31 games (13 at second, 16 at short, 1 at first, 1 at third)...played first base for the first time in his career on September 22 at San Diego...hit in the face with a groundball and stayed in the game, but was dizzy afterward...was diagnosed with a concussion the next day and missed the final 12 games of the season.

2014: Made his first career Opening Day roster...missed most of the season with a right hamstring strain, which placed him on the disabled list on two different occasions, first from June 23-July 10 and then again from July 25-through the end of the season...on July 22 at Philadelphia he had seven at-bats in a game in which he didn't even start, which matched an all-time Giants franchise record with Art Fletcher, who didn't start but had seven at-bats on July 26, 1909 (Elias)...Adrianza entered the game at second base in the bottom of the second inning in place of Joe Panik, who suffered a sprained right ankle in the first linning; the game lasted 14 innings.

2013: Spent majority of season at Double-A Richmond...made major league debut September 8 vs. Arizona, becoming the 300th Venezuelan to play in the big leagues...entered the game as a pinch runner in the 11th and scored the game-winning run.

2012: Spent seventh professional season with Double-A Richmond, hitting. 220 (99-for-451) with three home runs and 32 RBI in 127 games... placed on disabled list June 16 with a left thumb injury; reinstated June 28...had a season-high 12-game hitting streak from August 3-16, hitting .313 (15-for-48)...drove in the game-winning run with a walk-off RBI-single August 30 vs. Harrisburg.

2011: Split season between Single-A Augusta and Single-A San Jose, hitting .273 (102-for-373) with 34 doubles, six home runs and 44 RBL...did not make his season debut until May 14 after suffering a left thumb sprain to begin the season.

2010: Spent season at Single-A San Jose hitting .256 (114-for-445) with 22 doubles, five triples, three home runs and 35 RBI in 114 games... ranked third on team in games (124), fourth in runs (70) and triples (5)...named Defense Player of Year for San Jose and rated by Baseball America as best defensive infielder in San Francisco's farm system...named Single-A Defensive Player of the Year.

2009: Spent entire season at Single-A Augusta, hitting .258 (100-for-388) with 54 runs, 15 doubles, three triples, two home runs and 46 RBI in 117 games...hit safely in season-long 13-straight games from June 30-July 14, hitting .487 (19-for-39).

2008: Split the season between AZL Giants, Salem-Keizer and Fresno, however, missed most of season with a broken foot...began the season in San Francisco's extended spring training...combined to hit .288 (19-for-66) with five doubles, one home run and six RBI in just 18 games.

2007: Hit .241 (60-for-249) with 17 doubles, two triples and 30 RBI in 66 games with DSL-Giants.

2006: Spent first professional season with DSL Giants, hitting .156 (19-for-122) in 44 games.

PROFESSIONAL: Signed by San Francisco as minor league free agent April 26, 2006.

		ADRIANZA'S PLAYING RECORD																	
YEAR	CLUB	AVG	AVG G AB R H 2B 3B HR RBI SH SF HBP BB SO SB								CS	OBP	OPS						
2006	DSL Giants	.156	44	122	17	19	2	1	0	7	4	1	4	24	31	3	2	.311	.500
2007	DSL Giants	.241	66	249	44	60	17	2	0	30	3	5	4	41	31	23	6	.351	.676
2008	Fresno	.500	2	6	2	3	1	0	0	0	0	0	0	2	1	. 0	0	.625	1.292
	AZL Giants	.255	15	55	13	14	4	0	1	6	0	0	1	7	4	0	1	.349	.731
	Salem-Keizer	.400	1	5	3	2	0	0	0	0	0	0	0	0	1	0	0	.400	.800
2009	Augusta	.258	117	388	54	100	15	3	2	46	6	7	5	42	66	7	1	.333	.660
2010	San Jose	.256	124	445	70	114	22	5	3	35	10	1	5	47	87	33	15	.333	.681
2011	Augusta	.231	38	143	18	33	10	1	3	17	- 6	1	0	18	32	3	2	.315	.693
	San Jose	.300	56	230	34	69	24	3	3	27	1	2	6	23	46	5	1	.375	.845
2012	Richmond	.220	127	451	52	99	22	5	3	32	13	3	4	41	90	16	4	.289	.599
2013	Richmond	.240	73	250	31	60	12	0	2	23	4	2	4	31	45	- 11	6	.331	.643
	Fresno	.310	45	145	23	45	7	6	0	12	6	1	2	23	31	6	2	.409	.850
	SAN FRANCISCO	.222	9	18	3	4	1	0	- 1	3	- 1	0	0	1	5	0	0	.263	.707
2014	Fresno	.316	6	19	6	6	0	0	1	1	1	0	0	2	4	0	0	.381	.855
	SAN FRANCISCO	.237	53	97	10	23	6	0	0	5	2	1	1	5	22	1	1	.279	.578
2015	Sacramento	.316	44	171	16	54	6	1	3	15	5	0	2	17	37	6	1	.384	.799
	SAN FRANCISCO	.186	52	113	- 11	21	7	1	0	11	2	0	4	15	20	3	2	.303	.568
2016	San Jose	.333	9	33	8	11	3	0	5	11	0	1	0	2	4	0	0	.361	1.240
3000	Sacramento	.257	8	35	6	9	2	0	1	3	0	0	0	2	4	1	3	.297	.697
2	SAN FRANCISCO	.254	40	63	3	16	2	0	2	7	4	0	2	2	13	0	-1	.299	.680
Minor	League Totals	.254	775	2747	397	698	147	27	27	265	59	24	37	322	514	114	44	.338	.694
Major	League Totals	.220	154	291	27	64	16	1	3	26	9	::1	7	23	60	4	4	.292	.605

		ADRI	ANZA'S CAR	EER FIELDING	RECORD			
POSITION	PCT	G	PO	Α	E	TC	DP	PB
Second Base	.975	52	57	102	4	163	23	
Shortstop	.974	46	41	106	4	151	21	
Third Base	1.000	11	1	5	0	6	0	_
Totals	.975	109	99	213	8	320	44	

POS	PLAYER	GAMES	NEXT
P	Eddie Guardado (1993-03, 08)	648	Rick Aguilera (1989-99), 490
C	Joe Mauer (2004-13)	920	Earl Battey (1961-67), 831
1B	Kent Hrbek (1981-94)	1,609	Justin Morneau (2003-13), 1,124
2B	Rod Carew (1967-78)	1,128	Chuck Knoblauch (1991-97), 999
SS	Greg Gagne (1983-92)	1,112	Zoilo Versalles (1961-67), 1,062
3B	Gary Gaetti (1981-90)	1,311	Rich Rollins (1961-68), 771
LF	Dan Gladden (1987-91)	621	Bob Allison (1962-70), 519
CF	Kirby Puckett (1984-95)	1,433	Torii Hunter (1998-2007, '15), 1,172
RF	Tony Oliva (1962-72)	1,137	Tom Brunansky (1982-88), 795
DH	Paul Molitor (1996-98)	380	Randy Bush (1982-93), 347



MATT BELISLE

HEIGHT/WEIGHT: 6-3/230
BATS/THROWS: R/R
BORN: 6/6/80 in Austin, TX
OPENING DAY AGE: 36
RESIDES: Austin, TX
ACQUIRED: Signed as free agent, 2/2/17
M.L. SERVICE: 11 years, 19 days
CONTRACT STATUS: Signed thru 2017



RIGHT-HANDED PITCHER

9

PERSONAL: Matthew Thomas Belisle (pronounced bah-LYull)...1998 graduate of McCallum High School in Austin, Texas, where he lettered in baseball and basketball...named Sophomore of the Year for his district in baseball...was the district's Most Valuable Player as a junior.

CAREER HIGHLIGHTS: Minnesota marks his sixth organization (Atlanta 1999-03, Cincinnati 2003-08, Colorado 2009-14, St. Louis 2015, Washington 2016)...enters 2017 tied for ninth in baseball in appearances since 2010...his 392 appearances with the Rockies (2009-14) are the most in franchise history and in 2012, set a Rockies franchise record by appearing in 80 games... began career as a starter, but transitioned to reliever in 2009.

2016 SINGLE-GAME HIGHS IP: 3.0, 8/23 at BAL Walks: 1, 7x, last 9/8 vs. PHI

CAREER SINGLE-GAME HIGHS

 IP: 9.0, 4/28/07 at PIT
 Walks: 5, 9/26/06 at FLA

 \$0: 9, 2x, last 9/16/07 at MIL
 CG: 1, 4/28/07 at PIT

 Win-Streak: 6, 8/8/11-4/20/12
 Low-Hit: 5, 4/28/07 at PIT

2016

- Spent first season with Washington after signing as minor league free agent February 17 and was non-roster invite to spring training.
- Placed on disabled list April 27 with a right calf strain; reinstated June 1, missing 45 games.
- Posted a 1.53 ERA (29.1 IP, 5 ER) with four walks and 20 strikeouts from July 7 through the end
 of the season.
- Allowed just two earned runs in final 16.0 IP (1.13 ERA).
- Allowed just two home runs on the season, one of five pitchers in the AL to allow two-or-fewer homers (minimum of 45.0 innings pitched).
- Posted career-highs in ERA (1.76), hits-per-9.0 IP (8.41) and walks-per-9.0 IP (1.37)...his 1.09
 WHIP and 4.57 strikeouts-per-walk were his best marks since 2010.
- Combined to go 0-1, 2.04 (53.0 IP, 12 ER) with seven walks and 38 strikeouts in 46 games between Washington, Syracuse and Harrisburg.

2015: Went 1-1 with a 2.67 ERA in 34 appearances, his fewest since 2009, after missing 68 games with a right elbow injury...it was his first DL stint since the end of September 2008 (422 appearances between injuries)...allowed only one HR in 33.2 innings, ranking ninth among NL relievers in HR per nine innings (0.27)...of his 34 hits allowed, only six went for extra bases...tossed six outings of four outs or more, all scoreless, with a season high of 2.2 IP on May vs. ARI...allowed runs in only 7-of-34 total appearances, and only one run in five of those seven...posted a 1.20 ERA in 16 appearances (15.0 IP) against NL Central opponents.

2014: Made 66 appearances in his final season in Colorado, including one start...it was his fifth-straight season of at least 65 appearances...threw at least 1.0 inning in 49 of his 64 relief appearances and was 3-2 with a 3.69 ERA (22 ER/53.2 IP) during those 49 games...allowed just one run in nine relief appearances during May...his start on August 15 vs. CIN was his first since May 25, 2008 at SDP with Cincinnati.

2013: Appeared in 72 games, his fourth-straight season of at least 70 appearances...one of two pitchers to have an active streak of four consecutive 70 app. seasons (Tyler Clippard)...ranked second in appearances for the Rockies behind Wilton Lopez's 75...of his 72 appearances, 64 were at least 1.0 inning or more...had 24 holds and carried a 1.96 ERA in those games (5 ER/23.0 IP) with 19 strikeouts against just six walks...Rockies were 21-3 in games he was credited with a hold...his 24 holds ranked tied for seventh in the National League.

2012: Set a Rockies franchise record with 80 appearances...one of 32 major league pitchers since 2000 to appear in at least 80 games with at least 80.0 innings pitched in a single season...in 22 appearances from May 22-June 6, allowed just two runs (0.75 ERA) over 24.0 innings while striking out 23...owned a 1.93 ERA (10 ER/46.2 IP) in 43 appearances prior to the All-Star break.

2011: Led the club in games (74), relief innings (72.0) and relief wins (10)...10 wins set a new career-high, and were the most relief victories in the majors and the second-most relief victories for a Rockies pitcher in franchise history (Gabe White 11 wins in 2000)...proved tougher to hit for left-handers (,250 opp. avg.) than right-handers (,291 opp. avg.)...owned a sub-3.00 ERA in four of the season's six months, which includes allowing

MLB LEADERS	
GAMES SINCE 2010	
1. Tyler Clippard	509
2. Javier Lopez	496
3. Brad Ziegler	488
4. Luke Gregerson	486
5. Joe Smith	466
6. John Axford	464
7. Fernando Rodney	459
8. David Robertson	454
9. Matt Belisle	442
Francisco Rodriguez	442

zero earned runs in the month of September (11 games, 9.2 innings)...allowed runs in just four of his final 25 games from August through the end of the season...44 inherited runners were second-most on the club (M. Reynolds - 51 IR) and 12th-most in the NL...27.3 IR scored percentage (12 IRS) was also second on the club, 19th in the NL and a career-best mark.

2010: In his first full season with the Rockies, posted a career-low 2.93 ERA...also set a career-high in appearances with 76, leading all Rockies pitchers...his 92.0 relief innings were the third-most in the majors and second-most in the National League...his 91 strikeouts as a relief pitcher T7th in the majors and were most among Rockies relievers...his 5.69 strikeout-to-walk ratio was fifth among NL relief oitchers.

2009: Began season with Colorado after joining the club as a non-roster invite to spring training...made three stints on the Major League roster in his first season with Colorado..designated for assignment on May 25 and reported to Triple-A Colorado Springs after clearing waivers...had contract purchased July 11...designated again on July 16 and completed the Triple-A season with the Sky Sox...converted all nine of his save opportunities at Triple-A...returned to Colorado on September 8...recorded a pair of scoreless outings (2.0 IP) in the National League Division Series vs. Philadelphia, pitching one hitless, scoreless inning in both Game 2 and Game 3.

2008: Began season on Cincinnati's 15-day disabled list with soreness in his right forearm...made three rehab starts, one each for Single-A Sarasota, Double-A Chattanooga and Triple-A Louisville...reinstated from the DL on April 21 to make a start vs. LAD...from April 21-May 25, went 1-4 with a 7.28 ERA in six starts for CIN before being optioned to Louisville on May 29...spent rest of the season with Louisville and made 25 appearances in relief...recalled on September 9 and was placed on the 60-day DL...underwent season-ending surgery on Aug. 19 (Dr. Timothy Kremchek) to repair torn anterior cruciate ligament in his right knee.

2007: Was a starter the entire season for the first time in his career...began season with Cincinnati and went 6-8, 5.40 ERA in 24 starts before being optioned to Louisville on August 11...made one start for the Bats before a return to Cincinnati on Aug. 25...won his first two starts of the season and in April won three games (3-1, 3.45 ERA) in five starts...threw a five-hitter in his first career complete game (0 BB, 5K, 91 pitches) on April 28 at PIT, an 8-1 win...retired the first 16 batters faced until Ronny Paulino doubled with one out in the sixth inning...in the fourth inning gave the Reds a 2-0 lead with his first career RBL..made 100th career appearance on April 22 vs. PHI (9-3 loss).

2006: Made 30 appearances despite being plagued by a back injury...was on the 15-day disabled list twice with a strained lower back...began the season with 28 relief appearances...made his last two outings as a starter (0-0, 0.93 ERA, 9.2 IP, 8 H, 7 BB, 4 K)...saved his best appearance of the season for the finale on October 1 at PIT (1-0 loss); started and threw 6.0 shutout innings allowing five hits...optioned on August 31 to Single-A Sarasota...recalled on September 4 after Sarasota's season concluded...pitched for Manati in the Puerto Rican Winter League where he made eight appearances (5 starts) going 3-1 with a 2.53 ERA with two saves.

2005: Made 55 relief appearances and five starts in his first full season in the majors...five starts came during his first 15 games of the season, then his last 45 apps, came in relief...was twice was called upon to replace that day's starting pitcher and went 2-0 with a 2.45 ERA in those two starts...on April 13 at STL, made his first major league start after the starter was scratched that morning...Reds won 6-5 and he became the first Reds pitcher to win his first MLB start since Luis Pineda on 6/25/02 at CHI (5-2 win)...on July 4 at SFG, earned the first save of his professional career (11-10 win)...on May 31 at HOU had an infield single off Brandon Backe for his first career hit.

2004: In his first full season at Triple-A, led Louisville in wins (9), losses (11), starts (28) and innings pitched (162.2)...his 28 starts tied the franchise record...from August 20-22, spent three days with the Reds but did not pitch...named Louisville's Pitcher of the Month for April (4 games, 2-2, 1.88 ERA)...in a 6-0 victory on April 19 vs. Norfolk, threw his first professional shutout to earn International League Pitcher of the Week honors... on August 13 vs. Indy hit his first career home run.

2003: In 28 minor league starts for Richmond, Louisville and Greenville combined to go 8-12 with a 3.41 ERA...after being acquired from the Braves on August 14 (was the player to be named in a deal for LHP Kent Mercker), made four starts at Louisville before promotion to the Reds on September 7...that afternoon at STL, threw 2.0 innings in his major league debut (2H, 1BB, 1 HBP)...earned first career victory in 10-6 win vs. PIT on September 9 with 1.0 scoreless inning...when he debuted on Sept. 7 at STL became the 56th player and 29th pitcher to appear for the Reds, extending both club records that eventually would reach 57 and 30, respectively.

2002: Led Double-A Greenville in innings pitched (159.1) and strikeouts (123) and tied for staff lead in starts (26)...walks-to- 9.0 IP ratio of 2.14 was second-best among Southern League starters...named Greenville's Pitcher of the Month for May (2-0, 1.98).

2001: Missed entire season with a ruptured disc in his back that required surgery on March 29 (Dr. Lee Kelley)...suffered the injury during spring training...pitched in instructional league and Arizona Fall League after the season.

2000: Pitched at Single-A Macon and Single-A Myrtle Beach...led all Braves minor leaguers with 168 strikeouts while issuing just 29 walks...named South Atlantic League Pitcher of the Month for May (5-0, 2.18)...at Macon allowed just 8.88 runners per 9.0 IP, fewest among SAL starting pitchers.

1999: Began professional career at Rookie-Danville after signing his first professional contract on August 23, 1998.

PROFESSIONAL: Selected by Atlanta in second round of 1998 First-Year Player Draft.

		BEL		BEL	ISLE'S CAREER FIELDING RECORD															
POSIT	ON	N PCT G			PO A			E	E. 12.	TC			DP		PB					
Pitche			.958	3187	598		Pile	63	01.8	97		7			167		8	8, 1		88 .
G138		og me	10000		E0 1		BELL	SLE'	S BAT	TING	RECO	RD				300	on or			500000
BATTIN	IG				AVG	AB	R	Н	2B	3B	HR	RBI	SH	SF	HBP	BB	SO	SB	CS	OBI
Career			100		.079	89	2	7	3	0	0	3	18	0	1	3	49	1	0	.118
-	A CONTRACTOR	000000	211.00000	4 300.		BEL	ISLE	'S DI	VISION	SER	IES R	ECOR	0			1-00	0.1(100)		0000000	
YEAR	OPPONENT	102	W-L	ERA	G	GS	CG	SH	SV	IP	H	R	ER	HR	НВ	BB	SO	WP	K/9	BA
2000	Philadelphia	I #50	0_0	0.00	2	0	0	n	0	20	n	0	n	0	0	0.1	2	0	9.00	000

				BELISLE'S PITCHING RECORD															
YEAR	CLUB	W-L	ERA	G	GS	CG	SH	SV	IP	Н	R	ER	HR	НВ	BB	SO	WP	K/9	BAA
1999	Danville	2-5	4.67	14	14	0	0	0	71.1	86	50	37	3	8	23	60	6	7.6	.291
2000	Macon	9-5	2.37	15	15	1	0	0	102.1	79	37	27	7	4	18	97	7	8.5	.216
	Myrtle Beach	3-4	3.43	12	12	0	0	0	78.2	72	32	30	5	2	11	71	9	8.1	.246
2002	Greenville	5-9	4.35	26	26	1	0	0	159.1	162	91	77	18	10	39	123	6	6.9	.261
2003	Greenville	6-8	3.52	21	21	1	0	0	125.1	128	59	49	5	6	42	94	3	6.8	.272
	Richmond	1-1	2.25	3	3	0	0	0	20.0	17	6	5	1	2	0	10	0	4.5	.230
	Louisville	1-3	3.81	4	4	0	0	0	26.0	31	15	11	2	1	5	15	0	5.2	.304
	CINCINNATI	1-1	5.19	6	0	0	0	0	8.2	10	5	5	1	1	2	6	0	6.2	.303
2004	Louisville	9-11	5.26	28	28	2	1	0	162.2	192	104	95	16	11	51	106	7	5.9	.303
2005	CINCINNATI	4-8	4.41	60	5	0	0	1	85.2	101	49	42	11	6	26	59	3	6.2	.294
2006	Dayton	1-0	0.00	2	0	0	- 0	1	4.0	3	1	0	0	0	0	3	0	6.8	.200
	Chattanooga	0-0	0.00	2	1	0	0	0	3.1	3	0	0	0	0	0	4	1	10.8	.231
	Louisville	1-0	0.00	8	1	0	0	0	9.0	4	0	0	0	0	1	9	0	9.0	.129
	CINCINNATI	2-0	3.60	30	2	0	0	0	40.0	43	18	16	5	3	19	26	3	5.8	.277
2007	Louisville	0-1	3.00	1	1	0	0	0	6.0	7	4	2	0	0	2	7	0	10.5	.269
	CINCINNATI	8-9	5.32	30	30	1	0	0	177.2	212	111	105	26	7	43	125	6	6.3	.301
2008	Sarasota	1-0	0.00	1	1	0	0	0	8.2	2	0	0	0	0	0	3	0	3.1	.071
	Chattanooga	1-0	2.00	1	1	1	0	0	9.0	7	3	2	0	0	0	3	0	3.0	.206
	Louisville	5-1	4.26	26	1	0	0	4	38.0	43	22	18	1	4	-11	27	1	6.4	.281
	CINCINNATI	1-4	7.28	6	6	0	0	0	29.2	47	27	24	4	0	6	14	2	4.2	.353
2009	Colorado Springs	1-1	3.09	33	4	0	0	9	58.1	58	20	20	2	0	15	47	1	7.3	.264
	COLORADO	3-1	5.52	24	0	0	0	0	31.0	35	21	19	6	1	5	22	1	6.4	.280
2010	COLORADO	7-5	2.93	76	0	0	0	- 1	92.0	84	34	30	7	2	16	91	3	8.9	.246
2011	COLORADO	10-4	3.25	74	0	0	0	0	72.0	77	33	26	5	4	14	58	2	7.2	.276
2012	COLORADO	3-8	3.71	80	0	0	0	3	80.0	91	36	33	5	3	18	69	1	7.8	.282
2013	COLORADO	5-7	4.32	72	0	0	0	0	73.0	76	37	35	6	0	15	62	3	7.6	.262
2014	COLORADO	4-7	4.87	66	1	0	0	0	64.2	74	35	35	5	1	19	43	3	6.0	.292
2015	ST. LOUIS	1-1	2.67	34	0	0	0	0	33.2	34	10	10	1	3	15	25	0	6.7	.266
2016	Potomac	0-0	4.50	3	0	0	0	0	4.0	6	2	2	1	0	1	5	0	11.2	.353
	Harrisburg	0-0	4.50	3	0	0	0	0	4.0	5	2	2	0	0	0	2	0	4.5	.313
	Syracuse	0-1	3.00	3	0	0	0	0	3.0	4	1	1	0	1	0	4	0	12.0	.308
	WASHINGTON	0-0	1.76	40	0	0	0	0	46.0	43	13	9	2	1	7	32	2	6.3	.244
Minor	League Totals	46-50	3.81	206	133	6	1	14	893.0	909	449	378	61	49	219	690	41	7.0	.266
_	League Totals	49-55	4.20	598	44	1	0	5	834.0	927	429	389	84	32	205	632	29	6.8	.283

POS	PLAYER	TEAM
RHP	Jose Berrios	Puerto Rico
RHP	Yohan Pino	Colombia
RHP	Dereck Rodriguez	Puerto Rico
1B	Reynaldo Rodriguez	Colombia
OF	Eddie Rosario	Puerto Rico
LHP	Hector Santiago	Puerto Rico
RHP	Todd Van Steensel	Australia
1B	Kennys Vargas	Puerto Rico
LHP	Lachlan Wells	Australia
OF	Aaron Whitefield	Australia



JOSÉ Berríos

HEIGHT/WEIGHT: 6-0/198
BATS/THROWS: R/R
BORN: 5/27/94 in Bayamon, PR
OPENING DAY AGE: 22
RESIDES: Bayamon, PR
ACQUIRED: 1st round (32nd overall),
2012 First-Year Player Draft

M.L. SERVICE: 75 days

CONTRACT STATUS: Signed thru 2017



RIGHT-HANDED PITCHER

17

PERSONAL: José Orlando Berríos (pronounced ba-REE-ohs)... wife, Jannieliz...daughter, Valentina (5/15/14)...son, Sebastian (8/8/16)...2012 graduate of Papa Juan XXIII High School, one of four players from that high school to be drafted...named 2011 Underclass High Honorable Mention and 2012 Rawlings Second-Team All-American...participated in 2017 Twins Winter Caravan.

CAREER HIGHLIGHTS: Made major league debut April 27, 2016 at 21 years, 336 days old, becoming the youngest Twin to debut as starter since Pat Mahomes (21 years, 247 days) in 1992... named International League All-Star in 2016...named Twins second best prospect entering 2016, as well as best curveball,

20	16 SINGLE-GAME HIGHS
IP: 6.0, 8/1 at CLE	Walks: 5, 2x, last 8/25 vs. DET
SO: 8, 5/2 at HOU	CG:
Win-Streak: 2, 5/2-8/1	Low-Hit:
CAR	EER SINGLE-GAME HIGHS
IP : 6.0, 8/1/16 at CLE	Walks: 5, 2x, last 8/25/16 vs. DET
SO : 8, 5/2/16 at HOU	CG:
Win-Streak: 2, 5/2-8/1	/16 Low-Hit:

best changeup and best control in Twins system by Baseball America...started for the World Team in the SiriusXM Futures Game in consecutive seasons, 2014 at Target Field and 2015 at Great American Ball Park in Cincinnati, pitching 1.0 scoreless inning in each...given 2014 and 2015 Jim Rantz Award for Twins minor league Pitcher of the Year, the first ever back-to-back winner of the award...led all of minor league baseball in strikeouts (175) in 2015...named third best prospect and best control in Twins organization by Baseball America entering 2015...also best pitching prospect, best breaking pitch and best changeup in Florida State League by Baseball America...named 32nd best prospect in baseball by MLB. com entering 2015...named Midseason All-Star each of last three seasons: 2015 with Double-A Chattanooga, 2014 with Single-A Ft. Myers and 2013 with Single-A Cedar Rapids.

2016-

- Was Twins spring training invite for second time in career...reassigned to minor league camp March 18 and began season with Triple-A Rochester.
- Went 2-0, 1.06 ERA (17.0 IP, 2 ER) in three starts and had contract purchased by Minnesota April 26 after Kyle Gibson and Ervin Santana were both placed on 15-day disabled list.
- Made major league debut in a start April 27 vs. Cleveland, allowing five runs on six hits in 4.0 innings pitched and was dealt the loss... at 21 years, 336 days, he became the youngest Twins pitcher to debut as a starter since Pat Mahomes (21 years, 247 days) April 12, 1992 against Texas.
- Earned first major league win May 2 at Houston, allowing two runs on three hits in 5.1 innings pitched, with five walks and eight strikeouts.
- * Optioned to Rochester May 17 after making four starts for the Twins, posting a 10.20 ERA.
- Set season-high at Rochester with 11 strikeouts June 6 vs. Buffalo (8.0 IP).
- Named Twins minor league Player of the Week June 26, making one start at Columbus pitching 8.0 shutout innings with three hits allowed, two walks and nine strikeouts.
- Named Twins minor league Pitcher of the Month in June, going 4-1, 2.02 ERA (35.2 IP, 8 ER) with 10 walks and 38 strikeouts in five starts for Rochester.
- Pitched fourth career complete game while at Rochester, July 3 at Syracuse...named International League Pitcher of the Week.
- * Named to International League All-Star team and pitched 1.0 scoreless inning with one hit and one strikeout July 13 in Charlotte.
- * Recalled by Minnesota August 1 and made five starts before being optioned again August 25.
- Made one start for the Red Wings, coming August 31 vs. Syracuse, pitching 8.0 innings and setting a career-high with 14 strikeouts.
- * Recalled for final time September 5.
- Combined to go 13-12, 4.40 ERA (169.2 IP, 83 ER) with 71 walks and 174 strikeouts in 31 starts between Rochester and Minnesota.

2015: Was Twins spring training invite for first time in career; was reassigned to minor league camp March 15 and began season at Double-A Chattanooga...named Southern League Pitcher of the Week May 18, making one start at Birmingham, pitching 9.0 shutout innings, allowing two hits with eight strikeouts...named Southern League Midseason All-Star while pitching for Chattanooga...started for the World Team in the SiriusXM Futures Game for the second straight season, July 12 at Great American Ball Park, pitching 1.0 shutout inning with one walk allowed...named Twins minor league Player of the Week August 28, pitching 7.0-shutout innings with three hits allowed, one walk and a season-high 12 strikeouts for the Red Wings...named Twins minor league Pitcher of the Month for August, going 3-2, 2.03 ERA (40.0 IP, 9 ER) with just three walks and 48 strikeouts in six starts for the Red Wings...combined to go 14-5, 2.87 ERA (166.1 IP, 53 ER) with 38 walks and 175 strikeouts in 27 starts between Chattanooga and Rochester...led all of minor league baseball in strikeouts and tied for ninth in wins...named Triple-A All-Star and Minor League All-Star by Baseball America...recipient of the Jim Rantz Award as Twins minor league Pitcher of the Year for the second straight season, becoming the first back-to-back winner of the award...named right-handed starting pitcher on Mil.B.com Twins organizational All-Star team...named ninth best prospect in both the International League and Southern League by Baseball America...ranked second best prospect, best curveball, best changeup and best control in Twins system in Baseball America, entering 2016.

2014: Named Florida State League Pitcher of the Week June 2...named Florida State League Pitcher of the Week for second time June 23, making one start, tossing 7.0 shutout innings, allowing one hit, two walks and nine strikeouts, earning the wim...named Twins minor league Pitcher of the Month in June, going 4-1, 1.54 ERA (41.0 IP, 7 ER) with 53 strikeouts, five walks and one complete game in six starts...named Florida State League Mid- and Postseason All-Star...started for the World Team in the SiriusXM Futures Game July 13 at Target Field, pitching 1.0 perfect inning...left a start July 29 with right shoulder tightness and was placed on 7-day disabled list with right shoulder strain August 2; reinstated August 10... combined to go 12-8, 2.76 ERA (140.0 IP, 43 ER) with 140 strikeouts and 38 walks in 25 starts between all three stops...140 strikeouts were third-most in the organization behind Phil Hughes (186) and Alex Meyer (153), while his 38 walks were tied 11th fewest in the organization...2.76 ERA was the third lowest among Twins minor leaguers and his 12 wins were second most...named right-handed starter on Twins MilB.com organizational All-Star team...named Perfect Game minor league Second-Team All-Star...recipient of the Jim Rantz Award as Twins minor league Pitcher of the Year...named third best prospect and best control in Twins organization by Baseball America entering 2015...also best pitching prospect, best breaking pitch and best changeup in Florida State League by Baseball America...named to Florida State League All-Star and Second-Team All-Minor Leagues by Baseball America...named 32nd best prospect in baseball by MLB.com entering 2015.

2013: Played for Puerto Rico in the World Baseball Classic and made two appearances, going 0-1, 18.00 ERA (2.0 IP, 4 ER) with five hits allowed, one walk and one strikeout in two games...named Midwest League Midseason All-Star..named Midwest League Pitcher of the Week August 12, going 1-0, 0.68 ERA (13.1 IP, 1 ER) in two starts...named fifth best prospect in Twins organization by Baseball America entering 2014...named 90th best prospect in baseball by MIB.com and 75th best by BaseballProspectus.com entering 2014.

2012: Named Twins minor league Pitcher of the Month for August, going 3-0, 0.90 ERA (20.0 IP, 2 ER) with 29 strikeouts and nine hits allowed in four starts...named Twins minor league Player of the Week August 31, tossing 6.0 shutout innings with one hit allowed and six strikeouts in a win...ranked sixth best prospect in Twins organization by Baseball America entering 2013 season.

PROFESSIONAL: Selected by Twins in first compensation round (32nd overall) of 2013 First-Year Player Draft; signed by scout Hector Otero.

						BER	RÍOS'	PIT	CHING	RECO	RD								
YEAR	CLUB	W-L	ERA	G	GS	CG	SH	SV	IP	Н	R	ER	HR	НВ	BB	SO	WP	K/9	BAA
2012	GCL Twins	1-0	1.08	8	1	0	0	4	16.2	7	2	2	0	0	3	27	0	14.6	.121
	Elizabethton	2-0	1.29	3	3	0	0	0	14.0	8	2	2	1	1	1	22	1	14.1	.163
2013	Cedar Rapids	7-7	3.99	19	19	0	0	0	103.2	105	58	46	6	9	40	100	13	8.7	.262
2014	Ft. Myers	9-3	1.96	16	16	1	1	0	96.1	78	29	21	4	4	23	109	5	10.2	.218
	New Britain	3-4	3.54	8	8	1	0	0	40.2	33	17	16	2	2	12	28	1	6.2	.226
	Rochester	0-1	18.00	1	1	0	- 0	0	3.0	7	6	6	0	0	3	3	0	9.0	.438
2015	Chattanooga	8-3	3.08	15	15	1	1	0	90.2	77	32	31	6	5	24	92	0	9.1	.232
	Rochester	6-2	2.62	12	12	0	0	0	75.2	59	24	22	6	6	14	83	4	9.9	.212
2016	Rochester	10-5	2.51	17	17	1	0	0	111.1	74	39	31	8	3	36	125	3	10.1	.191
	MINNESOTA	3-7	8.02	14	14	0	0	0	58.1	74	56	52	12	5	35	49	1	7.6	.310
Minor	League Totals	46-25	2.89	99	92	4	2	4	552.0	448	209	177	33	30	156	589	27	9.6	.221
Major	League Totals	3-7	8.02	14	14	0	0	0	58.1	74	56	52	12	5	35	49	1	7.6	.310

				BER	RIOS'	' WO	RLD I	BASE	BALL C	LASS	IC R	ECOR							
YEAR	CLUB	W-L	ERA	G	GS	CG	SH	SV	IP	H	R	ER	HR	HB	BB	SO	WP	K/9	BAA
2013	Puerto Rico	0-1	18.00	2	0	0	0	0	2.0	5	4	4	0	0	1	1	0	4.5	

			BERK	líos'	BATT	ING R	ECO	RD								
BATTING	AVG	AB	R	Н	2B	3B	HR	RBI	SH	SF	HBP	BB	SO	SB	CS	OBP
Career	1.000	1	0	1	0	0	0	0	0	0	0	0	0	0	. 0	1.000

		BEI	RRÍOS' CAREI	ER FIELDING	RECORD			
POSITION	PCT	G	PO	A	E	TC	DP	PB
Pitcher	.929	14	1	12	1	14	0	8239 <u>11</u> 53



BUDDY Boshers

HEIGHT/WEIGHT: 6-3/205 BATS/THROWS: L/L

BORN: 5/9/88 in Huntsville, AL

OPENING DAY AGE: 28
RESIDES: Huntsville, AL

ACQUIRED: Signed as minor league free agent, 12/14/15

M.L. SERVICE: 1 year, 9 days CONTRACT STATUS: Signed thru 2017



LEFT-HANNEN PITCHER

62

Walks: 1, 7x, last 9/23 vs. SEA

Walks: 1, 15x, last 9/23/16 vs. SEA

2016 SINGLE-GAME HIGHS

CARFER SINGLE-GAME HIGHS

CG: - -

CG- -

I nw-Hit- -

Low-Hit: - -

IP: 2.0, 3x, last 8/9 vs. HOU

IP: 2.0, 3x, last 8/9/16 vs. HOU

Win-Streak: 2, 6/7-10/1/16

Win-Streak: 2, 6/7-10/1

SO: 3, 5/31/16 at OAK

SO: 3, 5/31 at OAK

PERSONAL: Jeffry Alan Boshers (pronounced bo-SHEERS)... attended Lee High School in Huntsville, AL and Calhoun Community College.

2016:

- Was an invite to Twins spring training...reassigned to minor league camp March 23 and began season with Triple-A Rochester
- Appeared in 15 games for the Red Wings April 12-May 20, posting 12 scoreless appearances of relief.
- Contract purchased by Minnesota May 25.
- Did not allow an earned run in each of his first 10 appearances for the Twins (7.2 IP) May 28-June 17.
- * Optioned to Rochester July 4 when Trevor May was reinstated from disabled list.
- Recalled by Minnesota July 21.
- Placed on 15-day disabled list August 11 with left elbow inflammation; reinstated September 2.
- * Posted a 0.79 ERA (11.1 IP, 1 ER) from September 3 through the rest of the season.
- * Allowed just four of 18 inherited runners to score (22.2%) on the season.
- Combined to go 3-1, 2.90 ERA (62.0 IP, 20 ER) with 18 walks and 66 strikeouts in 59 games between Rochester and Minnesota.

2015: Spent entire season with Somerset Patriots of the Independent Atlantic League...went 3-1, 1.00 ERA (54.0 IP, 6 ER) with 14 walks, 71 strikeouts and one home run allowed for the Patriots...ranked second in the Atlantic League in ERA and strikeouts-per-9.0 IP (11.8), and fifth in lowest WHIP (0.98)...named Atlantic League Reliever of the Year.

2014: Split season between Triple-A Salt Lake and Double-A Arkansas (Los Angeles-AL), going 4-4, 3.28 ERA (74.0 IP, 27 ER) with 40 walks and 82 strikeouts in 40 appearances combined...began season at Salt Lake and pitched in 11 games...went 1-0, 6.23 ERA (13.0 IP, 9 ER) for the Bees... transferred to Arkansas May 13, spent the rest of the year with them...went 2-3 with a 2.66 ERA (61.0 IP, 18 ER) in 29 games (8 starts) for the Travelers...allowed just one home run over 61.0 innings at Arkansas.

2013: Began season with Double-A Arkansas (Los Angeles-AL) and went 3-2 with one save and a 3.14 ERA (28.2 IP, 10 ER) in 28 relief appearances for the Travelers...promoted to Triple-A Salt Lake June 22...made 16 appearances for Salt Lake and went 1-0, 3.66 ERA (19.2 IP, 8 ER) with one save, 12 walks and 26 strikeouts...had contract selected by Angels August 10 and made major league debut that night at Progressive Field in Cleveland... struck out his only batter faced (Jason Kipnis) and became the sixth player in Angels history to fan the only batter faced during major league debut.

2012: Split the season between Single-A Inland Empire and Double-A Arkansas (Los Angeles-AL) and went 5-2, 2.98 ERA (63.1 IP, 21 ER) with 21 walks and 75 strikeouts in 45 games between both levels combined...pitched for Scottsdale in the Arizona Fall League, going 0-1, 10.12 ERA (2.2 IP, 3 ER) in five games.

2011: Spent entire season with Single-A Inland Empire (Los Angeles-AL) and went 2-5, 4.30 ERA (75.1 IP, 36 ER) in 43 games (4 starts), marking only season as a professional with a losing record.

2010: Spent entire season with Single-A Cedar Rapids (Los Angeles-AL), going 3-0, 4.31 ERA (77.1 IP, 37 ER) with five strikeouts in 36 games (7 starts).

2009: Split season between Triple-A Salt Lake, Rookie Orem and Single-A Cedar Rapids (Los Angeles-AL), combining to go 5-2, 4.37 ERA (57.2 IP, 28 ER) with 15 walks and 51 strikeouts in 13 games (11 starts) for the three clubs.

2008: Made professional debut with Rookie Orem (Los Angeles-AL) and went 5-0, 2.68 ERA (57.2 IP, 28 ER) in 13 games (12 starts) for the Owlz... named Pioneer League Pitcher of the Week August 18.

PROFESSIONAL: Selected by Los Angeles-AL in fourth round of 2008 First-Year Player Draft; signed by Jim Bryant.

						BOSH	ERS'	PIT	CHING	RECO	RD								
YEAR	CLUB	W-L	ERA	G	GS	CG	SH	SV	IP	Н	R	ER	HR	НВ	BB	SO	WP	K/9	BAA
2008	Orem	5-0	2.68	13	12	0	0	0	50.1	43	24	15	1	1	22	43	4	7.7	.221
2009	Salt Lake	0-0	0.00	2	0	0	0	0	1.1	1	0	0	0	0	0	1	0	6.8	.200
	Orem	2-1	2.55	5	5	0	0	0	24.2	24	11	7	2	0	8	23	0	8.4	.247
	Cedar Rapids	3-1	5.97	6	6	1	0	0	31.2	31	21	21	5	1	7	27	0	7.7	.254
2010	Cedar Rapids	3-0	4.31	36	7	1	0	0	77.1	84	44	37	5	3	20	75	4	8.7	.270
2011	Inland Empire	2-5	4.30	43	4	0	0	1	75.1	88	43	36	7	1	41	61	5	7.3	.299
2012	Inland Empire	4-2	2.52	26	0	0	0	1	39.1	30	15	11	4	0	16	48	1	11.0	.201
	Arkansas	1-0	3.75	19	0	0	0	0	24.0	28	10	10	3	1	5	27	2	10.1	.292
2013	Arkansas	3-2	3.14	28	0	0	0	1	28.2	20	12	10	1	0	13	35	3	11.0	.196
	Salt Lake	1-0	3.66	16	0	0	0	1	19.2	18	11	8	1	0	12	26	3	11.9	.247
35	LOS ANGELES-AL	0-0	4.70	25	0	0	0	0	15.1	13	8	8	0	1	8	13	0	7.6	.241
2014	Salt Lake	1-0	6.23	11	0	0	0	0	13.0	10	9	9	1	0	13	12	0	8.3	.227
	Arkansas	2-3	2.66	29	8	0	0	0	61.0	47	21	18	1	1	27	70	10	10.3	.211
2015	Somerset (Ind.)	3-1	1.00	52	0	0	0	1	54.0	39	9	6	1	1	14	71	5	11.8	
2016	Rochester	1-1	1.04	22	0	0	0	2	26.0	18	8	3	1	0	11	29	2	10.0	.194
	MINNESOTA	2-0	4.25	37	0	0	0	0	36.0	35	21	17	3	1	7	37	1	9.3	.248
Indep	endent League Tota	als 3-1	1.00	52	0	. 0	0	1	54.0	39	9	6	-1	. 1	14	71	5	11.8	
Minor	League Totals	28-15	3.53	256	42	2	0	6	472.1	442	229	185	32	8	195	477	34	9.1	.245
Major	League Totals	2-0	4.38	62	0	0	0	0	51.1	48	29	25	3	2	15	50	1	8.8	.246

		BOS	HERS' CARE	ER FIELDING	RECORD			
POSITION	PCT	G	PO	Α	E	TC	DP	PB
Pitcher	.917	62	3	8	1	12	0	1 3 4 1

		CYCLE P	ERFORMANC	ES		
			TWINS			
PLAYER	DATE	TEAM	AT-BATS	INN	SCORE	PITCHERS
Rod Carew	5-20-70	at Kansas City	5	9	10-5	Johnson-Fitzmorris
Cesar Tovar	9-19-72	Texas	5	9	5-3	Bosman-Lindblad
Larry Hisle	6-4-76	at Baltimore	5	10	8-6	Alexander-Flanagan
Lyman Bostock	7-24-76	at Chicago-AL	4	9	17-2	Vuckovich-Knapp-Odom
Mike Cubbage	7-27-78	Toronto	4	9	6-3	Clancy-Garvin
Gary Ward	9-18-80	at Milwaukee	4	9	8-9	Caldwell-Cleveland
Kirby Puckett	8-1-86	Oakland	5	9	10-1	Young-Akerfelds
Carlos Gomez	5-7-08	at Chicago-AL	6	9	13-1	Buehrle-Wasserman
Jason Kubel	4-17-09	Los Angeles-AL	5	9	11-9	Moseley-Rodriguez-Bulger
Michael Cuddyer	5-22-09	Milwaukee	5	9	11-3	Parra-DiFelice-Julio
		OP	PONENTS			
PLAYER	DATE	TEAM	AT-BATS	INN	SCORE	PITCHERS
Fred Patek	7-9-71	Kansas City	5	9	3-6	Perry
Fred Lynn	5-13-80	at Boston	5	9	5-10	Williams-Verhoeven-Marshal
Paul Molitor	5-15-91	Milwaukee	5	9	2-4	Tapani
Travis Hafner	8-14-03	Cleveland	5	9	3-8	Radke-Baldwin
Adrian Beltre	8-24-12	at Texas	4	9	0-8	Deduno-Waldrop



<mark>CRAIG</mark> BRESLOW

HEIGHT/WEIGHT: 6-0/190 BATS/THROWS: L/L

BORN: 8/8/80 in New Haven, CT

OPENING DAY AGE: 36
RESIDES: Trumbull, CT

ACQUIRED: Signed as minor league free agent, 2/7/17

M.L. SERVICE: 8 years, 129 days CONTRACT STATUS: Signed thru 2017

LEFT-HANDED PITCHER

47

NON-ROSTER INVITE

PERSONAL: Craig Andrew Breslow...(pronounced: BREHZ-loh)...married to Kelly...is a 1998 graduate of Trumbull (CT) High School...graduated from Yale University in 2002 with degrees in molecular biophysics and biochemistry...earned All-by honors as a junior... was the 24th Bulldog to reach the majors and the first pitcher since Ron Darling in 1983...named the "Smartest Man in Baseball" by The Wall Street Journal in 2009, and ranked 1st on The Sporting News list of Top 20 Smartest Athletes in 2010... garnered 2010 Most Valuable Jewish Pitcher of the Year honors by Jewish Major Leaguers, Inc....was the 2013 recipient of the Unsung Hero Award from the Boston chapter of the Baseball Writers Association of America...founded the "Strike 3 Foundation" in 2008 to heighten awareness, mobilize support,

| 2016 SINGLE-GAME HIGHS | Walks: 2, 5/10 vs. MIL | S0: 1, 7x, last 4/20 vs. WAS | CG: -- | Low-Hit: -- | Low-Hit: -- | | Walks: 3, 5x, last 4/12/15 at NYY | S0: 4, 6/4/10 vs. MIN | CG: -- | Low-Hit: -- | Low-Hit: -- | CG: -- | Low-Hit: -- | Low-Hit: -- | CG: -- | Low-Hit: -- | Low

and raise funding for childhood cancer research...to date, the foundation has raised nearly \$3 million...in 2013, was named the recipient of the Tim Wakefield Community.

Award and the Red Sox "Man of the Year"...was also nominated by the Red Sox for the Roberto Clemente Award for his outstanding contributions to the community.

2016

- * Made Miami's Opening Day roster after being signed to minor league contract with a spring training invite.
- Appeared in 15 games for the Marlins and was designated for release or assignment May 11; outrighted to Triple-A New Orleans and eventually released July 18 after appearing in 14 games for the Zephyrs.
- * Signed by Texas on minor league contract July 26.
- * Appeared in just three games for Triple-A Round Rock.

2015: In 45 appearances with Boston, posted 0-4 record with 4.15 ERA (65.0 IP, 30 ER)...recorded second-most strikeouts (46) and tossed second-most innings of career (71 SO and 74.2 IP in 2010)...final two appearances of season were first two career starts in the majors...first start was on September 26 vs. Baltimore (4.0 IP, 2 H, 2 BB, 2 SO)...second start was on October 3 at Cleveland (L, 5.1 IP, 2 ER).

2014: Made 60 appearances for Boston, fifth-most on the staff despite missing the first week of the season while on the DL...began the season on the disabled list with a mild left shoulder strain...stranded 14 of 16 inherited runners...made 10 straight scoreless appearances from May 2-24 (9.2 IP)...threw a scoreless 10th inning to record the save on Aug. 25 at Toronto.

2013: Posted a career-best 1.81 ERA (59.2 IP, 12 ER) in 61 games for the Red Sox...ranked sixth among all AL relievers in ERA (11th in MLB), and third among lefties in the AL (fifth in MLB)...began the season on the 15-day disabled list with left shoulder tendinitis...appeared in 10 games between the ALDS, ALCS, and World Series, going 1-0 with a 2.45 ERA (7.1 IP, 2 ER) and four holds...made the third-most appearances out of the Boston bullpen in the postseason, and was tied for the fourth-most games for any pitcher in the 2013 postseason...recorded a hold in his postseason debut in ALDS Game 2 vs. Tampa Bay, throwing 1.2 scoreless innings...was the winning pitcher in Boston's series-clinching victory over the Rays in ALDS Game 4 on Oct. 8...made 4 appearances in the ALCS against Detroit, recording 3 holds...appeared in three World Series games against St. Louis...was charged with a blown save in Game 2 vs. St. Louis on Oct. 26...appeared in both Game 4 at St. Louis, but did not record an out in either appearance.

2012: Split the season between Arizona and Boston...acquired by the Red Sox at the July 31 trade deadline for RHP Matt Albers and OF Scott Podsednik...began the year with Arizona and went 2-0 with a 2.70 ERA (43.1 IP, 13 ER) in 40 relief outings...fanned 42 batters with Arizona, 8th-most among left-handed NL relievers at the time of the trade...16 of his 1st 18 appearances were scoreless.

2011: Second season with Oakland, made 67 appearances and led all relief pitchers with a career-high five pickoffs...led AL relievers in caught stealing (7)...traded to Arizona on Dec. 9 with RHP Trevor Cahill and cash considerations in exchange for RHPs Jarrod Parker and Ryan Cook and OF Collin Cowgill.

2010: Established career highs in saves (5), strikeouts (71), and innings pitched (74.2)...set an Oakland record for strikeouts by a left-handed reliever... finished tied for the sixth-most outings for an A's pitcher in a single season...ranked among AL relievers in appearances (2nd), IP (T-4th), SO (T-6th) and opponents AVG (10th)...struck out a career-high four batters in 1.2 IP on June 4 vs. Minnesota...retired 19 consecutive batters from June 13-27.

2009: Spent majority of season with OAK after being claimed off waivers in May...set career highs with 8 wins, 7 losses, and 77 appearances between MIN and OAK...ranked among AL relievers in wins (2nd), appearances (2nd), opponents AVG (T-10th, 197), and losses (T-1st)...began season with MIN and was 1-2 with a 6.28 ERA (14.1 IP. 10 ER) in 17 games before being claimed off waivers by the A's May 20...recorded 1st ML win May 14 with MIN vs. DET (1.2 IP. 0 ER).

2008: Posted a career-best 1.91 ERA (47.0 IP, 10 ER) in 49 games between Cleveland and Minnesota...marked the 9th-best ERA among AL relievers with at least 40.0 IP...began year in Red Sox organization but was claimed off waivers by the Indians on March 23...was designated for assignment by the Indians on May 23 and claimed off waivers by the Twins on May 29...tallied a 3.24 ERA (8.1 IP, 3 ER) in seven games with the Indians and

1.63 ERA (38.2 IP, 7 ER) in 42 games with the Twins...earned his first save with 3.0 scoreless IP on Aug 29 at Oakland.

2007: Spent entire season with BOS's Triple-A Pawtucket club and was named to the International League Mid-Season All-Star Team...recalled by the Red Sox on Sept. 1 but did not pitch before being optioned back to Pawtucket on Sept. 2.

2006: Signed by Boston as a minor league free agent...spent most of the season with Triple-A Pawtucket and was named to the International League Mid-Season All-Star Team and tabbed as Pawtucket's Most Valuable Pitcher.

2005: Made ML debut and pitched in 14 games over three stints with San Diego after signing as minor league free agent before the season... selected to the ML roster on July 23 and made big league debut at Philadelphia...after the season, pitched for Peoria in the Arizona Fall League.

2004: Split the season between MIL's High-A High Desert affiliate and New Jersey of the Independent Northeast League.

2003: Went 3-4 with a 5.12 ERA (65.0 IP, 37 ER) in 33 relief appearances with Single-A Beloit.

2002: Made professional debut with Advanced Rookie Ogden, going 6-2 with a 1.82 ERA (54.1 IP, 11 ER) and 2 saves in 23 games.

PROFESSIONAL: Selected by Milwaukee in 26th round of 2002 First-Year Player Draft; signed by scout Tom Tanous.

Company Comp						- 1	RES	LOW'	S PI	TCHIN	REC	ORD								
Selorit Selo	YEAR														HB				_	BAA
Page High Desert 1-3 7.19 23 0 0 0 0 4.11 54 39 33 5 2 24 41 4 8.9 3.6 5 2 20 31 37 3 2.6 5 2 20 5 3 37 3 2.6 5 2 2 2 2 3 3 3 3 5 2 2 2 3 3 3 3 3 3 3	2002						0	0							1			7		.218
New Incress Section	2003																			.254
Portland	2004	High Desert	1-3	7.19		0	0	0	0	41.1				5	2	24	41	4	8.9	.305
Portland							0								0					.204
SAN DIEGO 0-0 2.20 14 0 0 0 0 15 15 5 6 4 1 1 1 3 14 1 7.7 2 2006 Paywucket 7-1 2.59 39 0 0 0 0 7 7 67.0 49 21 20 3 4 24 77 6 13 2 2007 Paywucket 2-3 4.06 49 1 0 0 0 1 2.0 12 5 5 5 0 1 6 12 2 9 0.3 2 2007 Paywucket 2-3 4.06 49 1 0 0 0 1 8.2 70 38 31 6 2 2 5 73 8 9.6 2 2008 CLEVELAND 0-0 3.24 7 0 0 0 0 0 8.1 10 3 3 1 0 0 5 7 0 7 0 7 0 7 6 2 MINNESOTA 0-2 1.53 42 0 0 0 0 1 38.2 24 9 7 0 0 1 4 32 4 7.4 1 2009 MINNESOTA 1-2 6.28 17 0 0 0 0 0 5 51 37 20 16 5 2 18 44 0 7 72 1 2009 MINNESOTA 1-2 6.28 17 0 0 0 0 0 5 51 37 20 16 5 2 18 44 0 7 72 1 2010 OAKLAND 4-4 3.01 75 0 0 0 0 5 51 37 20 16 5 2 18 44 0 7 72 1 2011 OAKLAND 0-2 3.79 67 0 0 0 0 5 54.2 55 26 25 9 0 29 71 0 8.6 1 2012 ARIZOMA 2-0 270 40 0 0 0 0 5 51 69 29 25 4 2 21 44 3 67 2 8 8 8 8 8 8 15 13 8 8 15 13 8 12 1 1 1 1 1 1 1 1 1 1 1 1 1 1 1 1 1	2005	Mobile	2-1				0	0			38	16		3	1	17			8.1	.212
Particular Par		Portland	0-1	4.00	7	0	0	0	0	9.0	- 11	4	4	1	0	1	9	0	9.0	.314
BOSTON		SAN DIEGO	0-0	2.20	14	0	0	0	0	16.1	15	6	4	1	1	13	14	1	7.7	.238
2007 Pawtucket	2006	Pawtucket	7-1	2.69	39	0	0	0	7	67.0	49	21	20	3	4	24	77	6	10.3	.200
Color Cleveland Color		BOSTON	0-2	3.75	13	0	0	0	0	12.0	12	5	5	0	1	6	12	2	9.0	.261
MINNESOTA 0-2 1.63 42 0 0 0 1 38.2 24 9 7 0 0 14 32 4 7.4 1	2007	Pawtucket	2-3	4.06	49	1	0	0	1	68.2	70	38	31	6	2	25	73	8	9.6	.262
NAMESOTA 1-2 6.28 17 0 0 0 0 14.1 11 11 10 3 1 11 11 3 6.9 2	2008	CLEVELAND	0-0	3.24	7	0	0	0	0	8.1	10	3	3	1	0	5	7	0	7.6	.286
OAKLAND		MINNESOTA	0-2	1.63	42	0	0	0	1	38.2	24	9	7	0	0	14	32	4	7.4	.180
Color Oakland A-4 3.01 75 0 0 0 5 74.2 53 26 25 9 0 29 71 0 8.6 71 2011 Oakland O-2 3.79 67 0 0 0 0 59.1 69 29 25 4 2 21 44 3 6.7 2.20 2012 ARIZONA 2-0 2.70 40 0 0 0 0 43.1 38 15 13 5 1 13 42 1 8.7 2.20 BOSTON 1-0 2.70 23 0 0 0 0 20.0 14 7 6 0 1 9 19 1 8.6 2.20	2009	MINNESOTA	1-2	6.28	17	0	0	0	0	14.1	11	11	10	3	1	11	- 11	3	6.9	.220
Part		OAKLAND	7-5	2.60	60	0	0	0	0	55.1	37	20	16	5	2	18	44	0	7.2	.191
BOSTON	2010	OAKLAND	4-4	3.01	75	0	0	0	5	74.2	53	26	25	9	0	29	71	0	8.6	.194
BOSTON	2011	OAKLAND	0-2	3.79	67	0	0	0	0	59.1	69	29	25	4	2	21	44	3	6.7	.296
Paytucket 0-0 2,45 4 0 0 0 0 0.0 3,2 4 1 1 0 0 0 0 0.0 3,3 3 3 0 0 0 1 0 0 0 0 0 0.0 1.0 Paytucket 0-0 2,45 4 0 0 0 0 0 3,2 4 1 1 0 0 0 3 4 0 9.8 3 BOSTON 5-2 181 61 0 0 0 0 59.2 49 16 12 3 2 18 33 2 5.0 2 1014 Paytucket 1-0 0.00 3 1 0 0 0 0 2,2 1 0 0 0 0 0 2 2 1 0 3,4 1 BOSTON 2-4 5.96 60 0 0 0 1 54.1 73 40 36 8 2 28 37 3 6.1 3 2015 BOSTON 0-4 4.15 45 2 0 0 1 65.0 69 33 30 12 2 2 23 46 2 6.4 2 2016 MIMM 0-2 4.50 15 0 0 0 0 14.0 21 9 7 1 0 4 7 2 4.5 3 PARTICLE STORM NOTICE STORM N	2012	ARIZONA	2-0	2.70	40	0	0	0	0	43.1	38	15	13	5	1	13	42	1	8.7	.233
Paytucket 0-0 2,45 4 0 0 0 0 0.0 3,2 4 1 1 0 0 0 0 0.0 3,3 3 3 0 0 0 1 0 0 0 0 0 0.0 1.0 Paytucket 0-0 2,45 4 0 0 0 0 0 3,2 4 1 1 0 0 0 3 4 0 9.8 3 BOSTON 5-2 181 61 0 0 0 0 59.2 49 16 12 3 2 18 33 2 5.0 2 1014 Paytucket 1-0 0.00 3 1 0 0 0 0 2,2 1 0 0 0 0 0 2 2 1 0 3,4 1 BOSTON 2-4 5.96 60 0 0 0 1 54.1 73 40 36 8 2 28 37 3 6.1 3 2015 BOSTON 0-4 4.15 45 2 0 0 1 65.0 69 33 30 12 2 2 23 46 2 6.4 2 2016 MIMM 0-2 4.50 15 0 0 0 0 14.0 21 9 7 1 0 4 7 2 4.5 3 PARTICLE STORM NOTICE STORM N						0	0	0		20.0	14				1				8.6	.206
Pawtucket	2013														0			0		1.000
BOSTON 5-2 1.81 61 0 0 0 0 59.2 49 16 12 3 2 18 33 2 5.0 2						0														.308
Registron 2-4 5-96 60 0 0 0 0 2.2 1 0 0 0 0 2 2 1 0 3.4 1 1 1 1 1 1 1 1 1																				.228
BOSTON 2-4 5.96 60 0 0 0 1 54.1 73 40 36 8 2 28 37 3 6.1 3	2014					1														.111
2016 MIAMI	=:::::::					n			1											.319
New Orleans	2015		**********						1											.279
New Orleans									'n											.362
Round Rock Quantity Quantit	2010																			.330
Minor League Totals 23-18 4.07 239 3 0 0 14 389.2 375 201 176 27 11 161 417 28 9.6 2.2 2.4 2.5																				.455
American League Totals 20-27 3.43 470 2 0 0 8 459.1 191 199 175 45 13 182 356 20 7.0 .2	Minor								A			1,110								.252
Residence Company Co	_								_				_	-				_		.244
BRESLOW'S CAREER FIELDING RECORD PB PB PB PB PB PB PB P							_	_			_							_	_	.261
BRESLOW'S CAREER FIELDING RECORD PB PB PB PB PB PB PB P	_					1 111									_				_	.247
Position Pct G	ajo:	Zeague Tetale	9.0	0.00		87		W.	4	SUCCE.	9025	5	N.	-						alge:
STATING					enne»	BINES.		_	Maa	VI. 11 (1)	.DING	_				-				
SATING AVG AB R H 2B 3B HR RBI SH SF HBP BB SO SB OBP OB	_														1000			000		PB
ANG AB R H 2B 3B HR RBI SH SF HBP BB SO SB 0BP 01 Career	Pitche		.950		539			20		56			60.3		80		3		9,31	
Career .000 4 0 0 0 0 0 0 0 0						BRES	LOW	'S C/	AREE	R BAT	TING	RECO	RD							
	BATTI	VG.	San Bay		AVG	AB	R	Н	2E	3 B	HR	RBI	SH	SF	HBP	BB	SO	SB	OBP	OPS
VALUE VALU	Career				.000	4	0	0	(0 0	0	0	0	0	0	0	2	0	.000	.000
VALUE VALU						8865	HIIIW	/'S N	WEI	ON SE	RIFS	RECO	RN					2,53		
1-0 0.00 3 0 0 0 3.2 2 0 0 0 1 1 4 0 9.8 .1	YEAR	OPPONENT	W-I	ERA	G			_						HR	HP	BR	SO	WP	K/9	BAA
BRESLOW'S LEAGUE CHAMPIONSHIP SERIES RECORD	2013							4 1 1 1 1 1 1 1												.167
VAL ERA G GS CG SHO SV IP H R ER HR HP BB SO WP K/9 B R/9 SO WP K/9		pu 50)			99110		1001	E000	9010	252.83		(1880)		000		1126	1000		5.0	Miles !
2013 Detroit	VEAD	ODDONENT	W												шр	DP	00	WD	V /0	DAA
BRESLOW'S WORLD SERIES RECORD Year opponent w-l era g gs cg sho sv ip h r er hr hp bb so wp k/9 b.												_								BAA
(EAR OPPONENT W-L ERA G GS CG SHO SV IP H R ER HR HP BB SO WP K/9 B	2013	Detroit	0-0	0.00	4				litte		011	TEN.	2010	U	U	4	2	U	5.4	.091
							_													
2013 St. Louis 0-0 54.00 3 0 0 0 0 0.1 3 3 2 0 1 2 0 0.0 1.0	YEAR	The state of the s	7111111111				1000													BAA
	2013	St. Louis	0-0	54.00	3	0	0	0	0	0.1	3	3	2	0	1	2	0	0	0.0	1.000



@OFFICIALBUCK103

BYRON BUXTON

HEIGHT/WEIGHT: 6-2/189
BATS/THROWS: R/R
BORN: 12/18/93 in Baxley, GA
OPENING DAY AGE: 23
RESIDES: Baxley, GA
ACQUIRED: 1st round (2nd overall), 2012 First-Year
Player Draft

M.L. SERVICE: 1 year, 65 days
CONTRACT STATUS: Signed thru 2017



OUTFIELDER

25

PERSONAL: Byron Keion Buxton...son, Brixton Scott (12/6/13)...2012 graduate of Appling County (GA) High School... ranked top high school prospect in the country at the time of the MLB First-Year Player Draft by Baseball America...named 2011-12 Gatorade Georgia Player of the Year, leading Appling County High School to the Georgia Class AA State Championship in 2012... named First-Team Rawlings Preseason All-American after hitting .513 with 17 doubles, three home runs, 35 RBI and 38 stolen bases during senior season; as a pitcher, went 10-1 with five saves and 154 strikeouts in 81.0 innings pitched...struck out 18 batters in 7.0 innings pitched in the deciding game of the Georgia Class AA State Championship Series...selected to play in the Under Armour All-American Game in 2011...played football and was an All-State

			20	16 SING	LE-GAME	HI	GHS				
	Hits: 3,			CWS					.0/2 at	CWS	
	RBI: 4, 9	9/4 vs.	CWS		G	S : 9	/4 vs.	CWS			
	Hit-Stre	ak: 7,	4/24-6/	5	S	B : 1	, 10x,	last 9	/25 vs	. SEA	
			CAR	EER SIN	GLE-GAN	1E H	IIGHS				
	lits: 3, 4	x, last S	9/4/16 v	s. CWS	Н	R : 1	, 12x, I	ast 10	0/2/16	at CWS	3
F	RBI: 4, 9,	/4/16 v	s. CWS		G	S: 9	/4/16	vs. CV	NS		
H	lit-Strea	ak: 7, 4	/24-6/5	/16	S	B : 1	, 12x, I	ast 9/	/25/16	vs. SEA	l .
	WAL	K-OFF	HITS			Μl	JLTI-H	OME	R GAM	ES	
		None						None			

defensive back and receiver as a senior and All-Region as a quarterback as a junior...participated in Twins Winter Caravan in 2016 and '17.

CAREER HIGHLIGHTS: Given 2016 Jim Kaat Award for Twins Defensive Player of the Year as voted on by the Twin Cities Chapter of the BBWAA... named Twins top prospect entering 2016, as well as best hitter for average, fastest baserunner, best athlete, best defensive outfielder and best outfield arm in Twins system by Baseball America...named Twins top prospect entering 2015, as well as best hitter for average, fastest baserunner, best athlete, best defensive outfielder and best outfield arm in the Twins system by Baseball America...named top prospect in baseball by MLB. com entering 2015...named 2013 Most Valuable Player and Prospect of the Year in the Midwest League by Baseball America...awarded with 54th annual J.G. Taylor Spink Award as Topps/Minor League Baseball's Player of the Year in 2013...named 2013 Minor League Player of the Year by Baseball America...given 2013 Sherry Robertson Award as Twins minor league Player of the Year...named top prospect, best hitter for average, fastest baserunner, best athlete, best defensive outfielder and best outfield arm in Twins system by Baseball America entering 2014...selected to play for the U.S. in the 2013 SiriusXM All-Star Futures Game at Citi Field.

2016

- Made Twins Opening Day roster for first time in career and was Opening Day centerfielder April 4 at Baltimore, batting ninth.
- # Hit .156 (7-for-45) in 17 games and was optioned to Triple-A Rochester April 25.
- Named International League Player of the Week May 29, hitting .478 (11-for-23) with three doubles, three home runs, five RBI, eight runs scored and three walks in six games.
- * Recalled by Minnesota May 31 (Danny Santana disabled list).
- Recorded first career three-hit game with Twins June 5 vs. Tampa Bay.
- # Hit .204 (31-for-152) in 46 games for the Twins in second stint and was optioned to Triple-A Rochester August 8.
- Named International League Player of the Week for second time August 28, hitting .353 (12-for-35) with one double, four home runs, eight RBI and eight runs scored in seven games.
- * Recalled by Minnesota for final time September 1.
- # Hit first career grand slam September 4 vs. Chicago-AL, off Anthony Raunado...was part of a stretch in which he hit five home runs with 12 RBI in an eight-game span for the Twins September 1-9.
- # Hit inside-the-park home run October 2 at Chicago-AL, off Chris Sale, which was also his first career leadoff homer (first time hitting out of leadoff position all season)...also marked his 10th home run, becoming the 11th different Twin to reach double-digit home run totals, tying an MLB record (Detroit 2004 and Houston 2015).
- # Hit .287 (29-for-101) with six doubles, two triples, nine home runs, 22 RBI, 24 runs scored and 10 walks in 29 September/October games; 24 runs scored led the AL, nine home runs were tied for seventh, and 22 RBI ranked 10th.
- Combined to hit .256 (125-for-488) with 30 doubles, nine triples, 21 home runs, 62 RBI, 85 runs scored and 17 stolen bases in 141 games between Rochester and Minnesota.
- Given 2016 Jim Kaat Award for Twins Defensive Player of the Year as voted on by the Twin Cities Chapter of the BBWAA.

2015: Was an invite to Twins spring training for second straight season and was reassigned to minor league camp March 15...named Twins minor league Player of the Week May 3, hitting. 423 (11-for-26) with one double, one home run, six RBI, nine runs scored, six walks and four stolen bases... this second professional grand slam May 19 vs. Montgomery...had his contract selected by Minnesota June 14...named Southern League All-Star, but did not play in game due to promotion to Minnesota...made major league debut June 14 at Texas, starting in centerfield and batting ninth, going 0-for-4 with a run scored, the game-winning run in the ninth inning in a 4-3 Twins win...recorded first major league hit, June 15 at St. Louis, tripling off John Lackey; became the fourth Twin to ever triple for first major league hit, joining Jorge Polanco (June 27, 2014), Jimmie Hall (April-16, 1963) and Bernie Allen (April 10, 1962)...recorded first career stolen base June 21 vs. Chicago-NL...placed on 15-day disabled list June 26 with a left thumb sprain, an injury he suffered on June 23 vs. Chicago-AL, attempting to steal second base...named International League Player of the Week August 10-16, hitting, 400 (14-for-35) with one triple, one home run, four RBI and seven runs scored in eight games...recalled by Minnesota August 20 when the Twins placed Aaron Hicks on the disabled list...recorded first career RBI August 22 at Baltimore, singling in Torii Hunter...hit first career home run September 27 at Detroit, a solo shot off Jose Valdez...named an outfielder on MiLB.com Twins organizational All-Star team...named second best prospect in the Southern League by Baseball America (teammate Miguel Sano ranked first)...ranked top prospect, best hitter for average, fastest baserunner, best athlete, best defensive outfielder and best outfield arm in Twins system by Baseball America, entering 2016.

2014: Played in first career Twins spring training and was reassigned to minor league camp March 9, reporting to Single-A Ft. Myers...began season on 7-day disabled list with a sprained left wrist after diving for a fly ball in a minor league spring training game March 16; reinstated May...played in just five regular season games for the Miracle and was placed back on DL May after re-aggravating his wrist diving for a fly ball; reinstated July 6...played one game for the Rock Cats in centerfield August 13 vs. Bowie; in that game collided with rightfielder Mike Kvasnicka, both diving for a ball, and Buxton suffered a concussion...placed on 7-day disabled list August 14, ending his season...played for Salt River in Arizona Fall League, hitting .263 (15-for-57) in 13 games; dove for a ball October 27 and fractured left middle finger ending his AFL season...named an outfielder on the AFL Top Prospect Team...named Twins top prospect, best hitter for average, fastest baserunner, best athlete, best defensive outfielder and best outfield arm in the Twins system by Baseball America entering 2015...named top prospect in baseball by MLB.com entering 2015.

2013: Named Twins minor league Player of the Month for April, hitting .392 (31-for-79) with five doubles, three triples, four home runs, 21 RBI, 25 runs scored and nine stolen bases in 22 games...hit first professional grand slam May 16 vs. Burlington...named Twins minor league Player of the Week June 14, hitting .406 (13-for-32) with three doubles, nine RBI and six runs scored in seven games...named a Midwest League Midseason All-Star... ranked top prospect in baseball at midseason by Baseball America and MLB.com...selected to play for the U.S. in the SiriusXM All-Star Futures Game at Citi Field in New York, going 0-for-2 with two strikeouts off the bench...named Florida State League Player of the Week July 29, hitting .333 (10-for-30) with three triples, three home runs, six RBI, eight runs scored and six walks in seven games for the Miracle...named Twins minor league Player of the Month for August, hitting .402 (35-for-87) with 20 walks, 16 stolen bases, 21 runs scored and a .523 on-base percentage in 26 games...also named August Player of the Month by Topps...combined to hit .334 (163-for-488) with 19 doubles, 18 triples, 12 home runs, 77 RBI, 109 runs scored and 55 stolen bases in 125 games between both levels...led all minor league full-season players in triples (18), second in runs scored (109), tied for sixth in OPS (.944), 10th in hits (163) and 12th in stolen bases (55)...named Postseason All-Star, Most Valuable Player and Prospect of the Year in the Midwest League by Baseball America...awarded with 54th annual J.G. Taylor Spink Award as Topps/Minor League Baseball's Player of the Year; at 19-years-old, he joined Mike Trout (2010), Delmon Young (2005) and Andruw Jones (1996) as only players to win the award as teenager...named to Topps/Minor League Baseball's Class-A All-Star Team...named Minor League Player of the Year by Baseball America after being named Minor League All-Star, High Class-A All-Star, Low-Class A Player of the Year and Low Class-A All-Star by same publication...was given the Sherry Robertson Award as Twins minor league Player of the Year...played in 12 games in the Arizona Fall League with Glendale Desert Dogs, hitting .212 (11-for-52) with one double, three home runs, eight RBI and 10 runs scored before being shutdown with a right shoulder strain...named to West Division Fall Stars Team...ranked number one on the Top 20 AFL Prospect List by Baseball America...named to AFL Top Prospects Team...named an outfielder on MiLB. com Twins organizational All-Star team...named top prospect, best hitter for average, fastest baserunner, best athlete, best defensive outfielder and best outfield arm in Twins system by Baseball America entering 2014.

2012: Ranked top prospect in Gulf Coast League by Baseball America...ranked 10th best prospect in Appalachian League by Baseball America...ranked second best prospect in Twins organization by Baseball America entering 2013...ranked 19th best prospect in baseball by MLB.com and 10th best by Baseball America entering 2013.

PROFESSIONAL: Selected by Twins second overall in first round of 2012 First-Year Player Draft, the highest Twins draft pick since selecting Joe Mauer with the number one pick in the 2001 draft...was just the third second overall pick in Twins history, previous two being right-handed pitcher Adam Johnson in 2000 and first baseman Travis Lee in 1996...signed by scout Jack Powell.

						BUXT	ON'S	PLAY	ING	RECO	RD								
YEAR	CLUB	AVG	G	AB	R	Н	2B	3B	HR	RBI	SH	SF	HBP	BB	SO	SB	CS	OBP	OPS
2012	GCL Twins	.216	27	88	17	19	4	3	4	14	0	0	3	11	26	4	3	.324	.790
	Elizabethton	.286	21	77	16	22	6	1	1	6	0	0	2	8	15	. 7	0	.368	.797
2013	Cedar Rapids	.341	68	270	68	92	15	10	8	55	3	3	1	44	56	32	11	.431	.990
	Ft. Myers	.326	57	218	41	71	4	8	4	22	0	1	2	32	49	23	8	.415	.887
2014	Ft. Myers	.240	30	121	19	29	4	2	4	16	0	0	3	10	33	6	2	.313	.718
	New Britain	.000	1	3	0	0	0	0	0	0	0	0	0	0	3	0	0	.000	.000
2015	Chattanooga	.283	59	237	44	67	7	12	6	37	0	4	1	26	51	20	2	.351	.840
	Rochester	.400	13	55	11	22	3	1	1	8	0	0	0	4	12	2	1	.441	.986
0123	MINNESOTA	.209	46	129	16	27	7	. 1	2	6	2	0	-1	6	44	2	2	.250	.576
2016	Rochester	.305	49	190	41	58	11	3	11	24	0	2	3	14	58	7	0	.359	.927
	MINNESOTA	.225	92	298	44	67	19	6	10	38	4	3	3	23	118	10	2	.284	.714
Minor	League Totals	.302	325	1259	257	380	54	40	39	182	3	10	15	149	303	101	27	.380	.881
Major	League Totals	.220	138	427	60	94	26	7	12	44	6	3	4	29	162	12	4	.274	.672

		BUX	KTON'S CAREI	R FIELDING	RECORD			
POSITION	PCT	G	P0	A	E	TC	DP	PB
Outfield	.989	136	358	4	4	366	0	



JASON CASTRO

HEIGHT/WEIGHT: 6-3/212 BATS/THROWS: L/R

BORN: 6/18/87 in Castro Valley, CA

OPENING DAY AGE: 29
RESIDES: Houston, TX

ACQUIRED: Signed as free agent, 11/30/16 M.L. SERVICE: 6 years, 104 days CONTRACT STATUS: Signed thru 2019

CATCHER

21

2013

PERSONAL: Jason Michael Castro...wife, Maris...son, Brady...2005 graduate of Castro Valley (CA) High School...attended Stanford University from 2006-08...Jason and his wife began the charity program Castro's Kids in 2013, which has donated more than 60,000 books to the Houston Independent School District...he and Maris have also been active in supporting Friends for Life, a no kill animal shelter based in Houston, and the Astros Foundation's cornerstone programs - the Community Leaders program, the Astros Urban Youth Academy and the Astros RBI program.

CAREER HIGHLIGHTS: Twins mark second organization (Houston, 2008-15)...in 2015, named finalist for AL Gold Glove Award as catcher...appeared in postseason with Houston in 2015...named Astros nominee for 2014 Roberto Clemente Award...in 2013, was an American League All-Star, a two-time AL Player of the Week

Hits: 3, 8/11 at MIN HR: 1. 11x. last 9/13 vs. TEX RBI: 4, 2x, last 8/20 at BAL GS- -Hit-Streak: 6, 2x, last 8/20-9/2 SB: 1, 2x, last 6/8 at TEX **CAREER SINGLE-GAME HIGHS** Hits: 4, 5/26/13 vs. OAK HR: 2, 3x, last 8/24/13 vs. TOR RBI: 4, 5x, last 8/20/16 at BAI GS: 3, last 8/3/15 at TEX Hit-Streak: 12, 7/31-8/14/13 SB: 1. 5x. last 6/8/16 at TEX MULTI-HOMER GAMES WAI K-OFF HITS 6/27/14 vs. DET (HR) 9/28/12 at MIL 7/30/15 vs. LAA (HR) 5/25/13 vs OAK 8/23/15 vs. LAD (HR) 8/24/13 vs. TOR

2016 SINGLE-GAME HIGHS

and was named the Astros Team MVP by the Houston Chapter of the BBWAA...in 2012, named Astros Darryl Kile "Good Guy" Award as voted on by the Houston Chapter of the BBWAA...ranks fourth in games caught (572) on Houston's all-time list and ranks second on same list in home runs (59), trailing Alan Ashby (69)...ranked number one prospect and the best defensive catcher in Houston system following the 2008 and 2009 seasons by Baseball America.

2016:

- Played fifth season with Houston, spending entire season with Astros for third straight year...made fifth consecutive Opening Day roster;
 made fifth consecutive Opening Day start April 5 at New York-AL.
- Missed three games while on the Paternity List May 10-12.
- Recorded two triples April 11 and April 13, both against Kansas City...became second catcher since 2000 to record two triples within his club's first nine games of a season (J.P. Arencibia in 2011 with Toronto).
- Made first career appearance at first base July 26 vs. New York-AL; his first career appearance at any position other than catcher...also played first base on July 29 and July 30, both at Detroit.
- Finished the season first among AL catchers in triples (3), second in walks (43), fifth in on-base percentage (.309) and tied for fifth in doubles (16).
- Reached 100 catcher caught stealings in his career in final game September 30 at Los Angeles-AL...became one of just four catchers in Astros franchise history to reach the mark, joining Alan Ashby (251), Brad Ausmus (209) and Craig Biggio (104).
- * Started 102 games at catcher, the fifth most in the AL...caught 22.4 percent of attempting base stealers (13-of-58).
- Stole two bases, tying a career-high, previously accomplished in 2013.

MLB LEADERS	
GAMES CAUGHT SINCE	2013
1. Salvador Perez	550
2. Yadier Molina	518
3. Jonathan Lucroy	474
4. Russell Martin	471
5. Buster Posey	
6. Derek Norris	449
7. Jason Castro	426

2015: Made fourth consecutive Opening Day start for Houston...placed on the 15-day disabled list with strained right quad August 29; reinstated September 17....named one of three finalists for the 2015 AL Gold Glove Award at catcher...made 102 starts at catcher with Houston going 60-42 (.588) in his starts...threw out 24-of-66 runners attempting to steal (32.3%), marking the best caught stealing percentage by a Houston catcher since Brad Ausmus threw out 40% of runners attempting to steal (30-for-75) in 2001...ranked fifth among AL catchers in caught stealing percentage, and second in fielding percentage (.999, 840 total chances, 1 error)...was AL's second-best pitch framer, behind only Tyler Flowers of the White Sox, according to Baseball Prospectus; added 12.6 runs with his framing, behind Flowers' mark of 17.5...caught first no-hitter of career on August 21 vs. Los Angeles-NL (Mike Fiers)...started at catcher in all six of Houston's postseason games, hitting .063 (1-for-16)...in the Wild Card Game at New York-AL, became first Houston catcher to catch a shutout

in the postseason since Brad Ausmus in Game 5 of the 2004 NLCS vs. St. Louis...recorded first career postseason hit and RBI in Game 3 of ALDS, giving Houston the lead with a two-run single in the fifth inning.

2014: Made third consecutive Opening Day roster and remained with Houston for entire season... named Astros nominee for the 2014 Roberto Clemente Award...played a career-high 126 games, making a career-high 121 starts (110 at catcher, 11 at designated hitter)...ranked tied for sixth in homers (14) among AL catchers and tied for fifth in doubles (21)...threw out a career-high 21 runners attempting to steal (21-of-102, 20.6%)...saved nine runs above an average MLB catcher with his pitch framing, according to StatCorner.com...ranked 11th among all MLB catchers in Baseball Prospectus' pitch framing metric.

2013: Was Astros Opening Day catcher for second time in careernamed AL Player of the Week	,
hitting .579 with three HR, five RBI and a .636 OBP for the week of May 20-26named AL Playe	r

	AL LEADERS	
0	CATCHER ERA SINCE 201 (MINIMUM 1500.0 INNINGS PI	
8	1. Russell Martin	3.72
8	2. Salvador Perez	3.87
g	3. Jason Castro	3.88
	4. Stephen Vogt	4.02
	5. Brian McCann	4.06

of the Week again August 26 after hitting .529 with six extra-base hits (2 doubles, 1 triple, 3 homers), five RBI and a 1.913 OPS...named to AL All-Star team as reserve but did not appear..placed on the 15-day disabled list September 17 with right knee discomfort...had cyst on right knee disabled september 3 and had a minor arthroscopic procedure done September 19...named Astros Team MVP by the Houston Chapter of the BBWAA...finished by setting single-season Astros records by a catcher in doubles (35), homers (18), runs scored (63), extra-base hits (54), SLG (.485), multi-hit games (33) and OPS (.835)...led AL catchers in slugging (min. 450 plate appearances) and finished second in OPS (.835), third in runs (63) and OBP (.350), tied for third in doubles (35), fourth in homers (18) and tied for sixth in hits (120)...finished second among AL catchers in WAR (4.5) behind Joe Mauer (5.4).

2012: Returned to game action in Astros spring training after missing 2011 with a right knee injury...made first career Opening Day start April 6 vs. Colorado...led Houston catchers with a 4.34 catcher's ERA (646.2 IP, 312 ER) in 79 games (73 starts)...caught 12 of 69 attempting base stealers on the season (17%)...named Astros 2012 Darryl Kile "Good Guy" Award as voted on by the Houston Chapter of the BBWAA.

2011: Missed entire season recovering from a right knee injury...sustained the injury while trying to avoid a tag at first base on March 2 against Detroit in Lakeland, FL in the club's third game of spring training...underwent surgery March 4 at Houston Methodist Hospital, which repaired a large tear of the medial meniscus and reconstructed his anterior cruciarte ligament (ACL)...spent season rehabbing before returning to baseball activities in September...participated in the Astros Instructional League in October before joining the Arizona Fall League...played in 12 games for Salt River, hitting .289 (11-for-38) with one double, four RBI and a .404 on-base percentage.

2010: Spent most of spring training with the Astros as non-roster invitee; was youngest player invited to major league spring training...began season with Triple-A Round Rock; had contract selected June 22...recorded first major league hit in first major league plate appearance June 22 against San Francisco, singling off Tim Lincecum...also threw out two base stealers in his MLB debut.

2009: Played for seven different teams during the 2009 calendar year, including the 2009 spring training Astros, Single-A Lancaster, Double-A Corpus Christi Hooks, the US squad in the XM All-Star Futures Game, the US team in the IBAF World Cup, the Peoria Saguaros in the Arizona Fall League and the West squad in the AFL Rising Stars Game...began season as a non-roster invitee to Astros Spring Training; was youngest player invited to spring training at the age of 21...earned Lancaster Defensive Player of the Month for April and May...invited to play in the All-Star Futures Game held in St. Louis on July 12; hit a three-run home run in the fifth inning for the U.S. Futures off Blue Jays left-handed pitching prospect Luis Perez...following the season, was one of two catchers selected to represent the United States in the 2009 IBAF World Cup, where the US captured the gold medal after going 14-1 in pool play..after the international tournament, Castro returned to the States and was assigned to the Peoria Saguaros of the Arizona Fall League...played his final game of the season on Nov. 5, as the starting catcher of the West squad in the Rising Stars Game of the AFL...named Houston's number one prospect and Best Defensive Catcher in system by Baseball America, entering 2010; named 41st best prospect in baseball by same publication.

2008: Spent first professional season with Single-A Tri-City...made his professional debut July 14...named Defensive Player of the Month for August... played in the Hawaiian Winter League following the season, and earned Postseason All-Star honors...named Houston's number one prospect and Best Defensive Catcher in system by Baseball America, entering 2009; named top prospect in New York-Penn League by same publication.

AMATEUR CAREER: Attended Stanford University from 2006-08...in 2008, his junior year at Stanford, hit a team-leading .376 with 14 home runs and 73 RBI en route to being named to the All Pac-10 team...helped Stanford to the College World Series in 2008 and was named the team's MVP...graduated from Stanford in the fall of 2013, after taking classes in consecutive off-seasons...received a degree in sociology with a concentration in business organizations.

PROFESSIONAL: Selected by Houston in the first round (10th overall) of the 2008 First-Year Player Draft; scout Joe Graham...originally selected by Boston in the 43rd round of the 2005 First-Year Player Draft but elected to attend Stanford University (2006-08).

						CAS	TRO'S	PLAY	ING	RECO	RD								
YEAR	CLUB	AVG	G	AB	R	Н	2B	3B	HR	RBI	SH	SF	HBP	BB	SO	SB	CS	OBP	OPS
2008	Tri-City	.275	39	138	10	38	9	0	2	12	0	0	2	22	32	0	2	.383	.767
2009	Lancaster	.309	56	207	27	64	20	1	7	44	0	3	3	30	41	1	1	.399	.916
	Corpus Christi	.293	63	239	38	70	11	1	3	29	0	2	2	25	35	2	1	.362	.747
2010	Round Rock	.265	57	211	31	56	7	0	4	26	0	0	1	32	34	1	1	.365	.720
	HOUSTON	.205	67	195	26	40	8	- 1	2	8	0	0	0	22	41	0	0	.286	.573
2012	Corpus Christi	.800	3	5	1	4	2	0	0	0	. 0	0	0	2	0	0	0	.857	2.057
	Oklahoma City	.462	4	13	1	6	1	0	- 1	2	0	0	0	2	1	0	0	.533	1.302
	HOUSTON	.257	87	257	29	66	15	2	6	29	2	4	1	31	61	0	0	.334	.735
2013	HOUSTON	.276	120	435	63	120	35	1	18	56	0	4	2	50	130	2	-1	.350	.835
2014	HOUSTON	.222	126	465	43	103	21	2	14	56	1	3	9	34	151	1	0	.286	.652
2015	HOUSTON	.211	104	337	38	71	19	0	11	31	0	3	2	33	115	0	0	.283	.648
2016	HOUSTON	.210	113	329	41	69	16	3	11	32	1	0	1	45	123	2	1	.307	.684
Minor	League Totals	.293	222	813	108	238	50	2	17	113	0	5	8	113	143	4	5	.382	.804
Major	League Totals	.232	617	2018	240	469	114	9	62	212	4	14	15	215	621	5	2	.309	.699

		CAS	TRO'S CARE	ER FIELDING	RECORD			
POSITION	PCT	G	PO	A	E	TC	DP	PB
Catcher	.995	572	4013	288	22	4323	35	55
First Base	1.000	3	7	1	0	8	0	-
Fielding Totals	.995	575	4020	289	22	4331	35	55

					CAST	'RO'S	WIL	D CAI	RD G/	ME R	ECO	RD							
YEAR	OPPONENT	AVG	G	AB	R	Н	2B	3B	HR	RBI	SH	SF	HBP	BB	SO	SB	CS	OBP	OPS
2015	New York-AL	.000	1	2	0	0	0	0	0	0	0	0	0	1	1	0	0	.333	.333

					CAS	TRO'S	5 DIV	SOX	SER	ES R	e COR]							
YEAR	OPPONENT	AVG	G	AB	R	H	2B	3B	HR	RBI	SH	SF	HBP	BB	SO	SB	CS	OBP	OPS
2015	Kansas City	.071	5	14	1	1	0	0	0	2	0	0	0	1	7	0	0	.133	.205

					CAS	TRO'S	S ALI	STA	R GA	ME R	ECOR								
YEAR H	IOST	AVG	G	AB	R	Н	2B	3B	HR	RBI	SH	SF	HBP	BB	SO	SB	CS	OBP	OPS
2012 No	low Vork MI		W.	2000		D	ID NOT	DI AV		500	5 233	SHEV	0.000	Huni	OLIG	183 U.	200	00-	DIGIE







HEIGHT/WEIGHT: 6-3/200
BATS/THROWS: S/R
BORN: 12/3/90 in Sulphur, LA
OPENING DAY AGE: 26
RESIDES: League City, TX
ACQUIRED: 2nd round (72nd overall),
2012 First-Year Player Draft

M.L. SERVICE: 58 days

CONTRACT STATUS: Signed thru 2017



RIGHT-HANDED PITCHER

60

PERSONAL: Jon Thomas Chargois (pronounced shag-wa)...2009 graduate of Sulphur (LA) High School, where he pitched and played shortstop...earned 5A All-State honors...named First-Team All-District 3-5A pitcher...named the pitcher on 2009 All-Southwest team after posting a 1.02 ERA in 61.2 innings; also hit .393 with 12 home runs and an .827 slugging percentage...named to the Louisiana Baseball Coaches All-Starteam...named to Louisiana's 5A All-Academic team; graduated summa cum laude...member of the National Honor Society, 4-H, Calcasieu Junior Leaders and student council.

		2	016 SINGLE-G	AME H	GHS			
IP: 2.2,	8/11	vs. HOU		Walk	s: 2, 2x	, last 8	/31 at CLE	
SO: 3,	9/2 vs.	CWS		CG:				
Win-St	reak: 1	1, 9/10		Low-	Hit:			
		CA	REER SINGLE-	GAME	HIGHS			
IP: 2.2,	8/11/1	6 vs. HO	U	Walk	s : 2, 2x,	last 8/31	1/16 at CLE	
SO : 3, 9	/2/16	vs. CWS		CG: -	-			
Win-St	reak: 1	1, 9/10/1	6	Low-	Hit:			

2016-

- * Optioned from Twins spring training to Double-A Chattanooga March 14.
- Pitched in 11 games for the Lookouts, posting a 1.54 ERA (11.2 IP, 2 ER) with seven saves and was promoted to Triple-A Rochester May 10.
- Pitched in 11 games for the Red Wings, posting a 0.73 ERA (12.1 IP, 1 ER) and was recalled by Minnesota July 26 (Trevor May disabled list).
- * Made major league debut June 11 vs. Boston, allowing five runs on three hits in 0.2 innings pitched.
- * Optioned back to Triple-A June 12 when Twins claimed Neil Ramirez off waivers.
- . Selected to play in the SiriusXM Futures Game July 10 at PETCO Park, allowing three runs on two hits and did not record an out.
- * Recalled by Minnesota August 10.
- Posted a 2.82 ERA (22.1 IP, 7 ER) from August 11 through the end of the season (excludes his 5 runs allowed in ML Debut).
- * Earned first major league win September 10 vs. Cleveland, pitching 1.0 scoreless inning.
- Posted scoreless appearances in 12 of final 13 games from September 5-October 1, including nine consecutive (9.0 IP) September 5-22.
- Combined to go 3-2, 2.45 ERA (69.2 IP, 19 ER) with 25 walks and 72 strikeouts in 64 games between Chattanooga, Rochester and Minnesota.
- * Named 11th best prospect in Twins system by Baseball America, entering 2017.

2015: Began season with Single-A Ft. Myers...15 of 16 appearances for the Miracle were scoreless, including a stretch of 14 straight (13.2 IP) April 17-May 23...promoted to Double-A Chattanooga May 26...named Florida State League All-Star but did not pitch in the game June 20 at Port St. Lucie due to promotion...allowed just one home run on the season, a solo shot by Christian Marrero July 3 vs. Birmingham while with Chattanooga... went 11-for-11 in save opportunities for the Lookouts, including saves in five straight games June 9-21...17 of final 18 appearances for Lookouts were scoreless, posting a 0.46 ERA (19.2 IP, 1 ER) from July 15 through end of season...held left-handed hitters to a .171 (13-for-76) average while right-handers hit .243 (25-for-103) at both levels combined...combined to go 2-1, 2.63 ERA (48.0 IP, 14 ER) with 15 saves, 25 walks and 53 strikeouts in 48 games at both levels...ranked eighth in the Southern League in saves (11), despite playing in only 32 games for Chattanooga... ranked second in the Twins organization in saves (15), trailing only Glen Perkins (32)...added to Twins 40-man roster November 20...ranked 15th best prospect and best fastball in Twins system by Baseball America entering 2016.

2014: Missed entire season due to injury...ranked 21st best prospect in the Twins system by Baseball America entering 2015.

2013: Missed entire season with a right forearm strain.

2012: Spent first professional season with Rookie Elizabethton, striking out 22 and walking five in 16.0 innings pitched...ranked 11th best Twins prospect MLB.com entering 2013.

AMATEUR CAREER: Pitched three seasons for Rice University from 2010-12, going 7-5, 3.63 ERA (72.0 IP, 29 ER) with 10 saves, 25 walks and 59 strikeouts in 47 career games (2 starts)...named First-Team All-Conference USA in 2012, going 4-1, 2.15 ERA (37.2 IP, 9 ER) with eight saves, 12 walks and 38 strikeouts in 25 games, led Rice and was among Conference USA leaders in saves...notable teammates during three seasons at Rice included right-handed pitcher Tyler Duffey, left-handed pitcher Tony Cingrani and infielder Anthony Rendon.

PROFESSIONAL: Selected by Twins in second round (72nd overall) of 2012 First-Year Player Draft; signed by scout Greg Runser.

						CHAR	GOIS	' PI1	CHING	RECO	RD								
YEAR	CLUB	W-L	ERA	G	GS	CG	SH	SV	IP	Н	R	ER	HR	НВ	BB	SO	WP	K/9	BAA
2012	Elizabethton	0-0	1.69	12	0	0	0	5	16.0	10	4	3	0	0	5	22	1	12.4	.182
2013	St. li neo m		5				D	ID NO	T PLAY -	INJURE	D								
2014							D	ID NO	T PLAY -	NJURE	D								
2015	Ft. Myers	1-0	2.40	16	0	0	0	4	15.0	12	8	4	0	0	5	19	2	11.4	.200
	Chattanooga	1-1	2.73	32	0	0	0	11	33.0	26	12	10	1	2	20	34	1	9.3	.218
2016	Chattanooga	0-0	1.54	11	0	0	0	7	11.2	8	3	2	1	0	5	14	0	10.8	.190
3 75	Rochester	2-1	1.29	28	0	0	0	9	35.0	27	7	5	1	0	8	41	6	10.5	.208
0.50	MINNESOTA	1-1	4.70	25	0	0	0	0	23.0	25	12	12	0	- 1	12	17	3	6.7	.291
Minor	League Totals	4-2	1.95	99	0	0	0	36	110.2	83	34	24	3	2	43	130	10	10.6	.204
Major	League Totals	1-1	4.70	25	0	0	0	0	23.0	25	12	12	0	1	12	17	3	6.7	.291

		CHA	RGOIS' CAREI	ER FIELDIN	G RECORD			
POSITION	PCT	G	PO	A	E	TC	DP	PB
Pitcher	1.000	25	0	1	0	1	0	

HOW TO FIGURE ...

BATTING AVERAGE: Divide the number of safe hits by the total number of at-bats (at-bats do not include walks, sacrifices, hit by pitch, or times awarded first on obstruction or interference).

SLUGGING PERCENTAGE: Divide the total bases of all safe hits by the total number of at-bats.

ON-BASE PERCENTAGE: Add the total number of hits, walks and hit by pitch and divide by the total of at-bats, walks, hit-by-pitches and sacrifice flies.

EARNED RUN AVERAGE: Multiply the total number of earned runs by nine, then divide the result by the number of innings pitched.

FIELDING AVERAGE: Divide the total putouts and assists by the total of putouts, assists and errors (total chances).

CONSECUTIVE HITTING STREAKS: A consecutive hitting streak shall not be terminated if the plate appearance results in a base on balls, hit batsman, defensive interference, or a sacrifice bunt. A sacrifice fly shall terminate the streak.

WON-LOST PERCENTAGE: Divide the number of games won by the total number of games played.



BRIAN Dozier

HEIGHT/WEIGHT: 5-11/198
BATS/THROWS: R/R
BORN: 5/15/87 in Fulton, MS
OPENING DAY AGE: 29
RESIDES: Hattiesburg, MS
ACQUIRED: 8th round, 2009 First-Year Player Draft

M.L. SERVICE: 4 years, 100 days CONTRACT STATUS: Signed thru 2018



SECOND BASEMAN

2

2015

PERSONAL: James Brian Dozier (pronounced DOE-zher)...wife, Renee (Hrapmann)...2005 graduate of Itawamba Agricultural (MS) High School, where he also earned three letters in football, two in golf and one in basketball...was four-year starter while there... was two-time All-State selection and four-time All-Area and All-Division selection in baseball as well as "Player of the Year" in north Mississippi...attended the University of Southern Mississippi from 2006-09, hitting .355 (307-for-864) with 55 doubles, seven triples, 16 home runs, 152 RBI and 185 runs scored in 224 career games...named Second-Team All-C-USA as junior, NCAA All-Oxford Regional Team as sophomore and Louisville Slugger Freshman All-American and C-USA All Freshman Team...participates annually in Twins Winter Caravan...also travels annually to Central America with his wife, Renee, for mission trips involving such efforts as building a school, digging ditches to houses for clean water systems, etc. for an organization called Amigos for Christ...created Dozier's Heroes which purchases tickets for and visits with recently

		21	116 SINGLE-	GAME HI	GHS				
Hits: 3	, 11x, la	st 9/13	at DET	HR: 3	3, 9/5 vs	. KC			
RBI: 4,	2x, las	t 9/5 vs.	KC	Gran	d Slam:				Щ
Hit-Str	eak : 24	, 8/27-9	/22	SB : 2	2, 2x, las	t 9/27	at KC	;	
		CAI	REER SINGLE	-GAME I	HIGHS				
Hits: 4,	5/3/15	vs. CWS		HR: 3	3, 9/5/16	vs. KC			
RBI: 4,	7x, last	9/5/16	vs. KC	Gran	d Slam:				
Hit-Str	eak: 24	, 8/27-9	/22/16	SB : 2	9x, las	t 9/27/	16 at	KC	
WA	LK-OFF	HITS		MI	ULTI-HO	MER (AME	S	
									-
					4		-		
6/7/	l6 vs. N	IIA (HR)			9/5/15	vs. KC	(3)		
	RBI: 4, Hit-Str Hits: 4, RBI: 4, Hit-Str 8/2/1 6/20/ 7/6/1 7/10/	RBI: 4, 2x, las Hit-Streak: 24 Hits: 4, 5/3/15 RBI: 4, 7x, last Hit-Streak: 24 WALK-OFF 8/2/13 vs. H 6/20/14 vs. G 7/6/15 vs. B 7/10/15 vs. I	Hits: 3, 11x, last 9/13 RBI: 4, 2x, last 9/5 vs. Hit-Streak: 24, 8/27-9 CAI Hits: 4, 5/3/15 vs. CWS RBI: 4, 7x, last 9/57 WALK-OFF HIS 8/2/13 vs. HOU (1B)	Hits: 3, 11x, last 9/13 at DET RBI: 4, 2x, last 9/5 vs. KC Hit-Streak: 24, 8/27-9/22 CARFER SINGLE Hits: 4, 5/3/15 vs. CWS RBI: 4, 7x, last 9/5/16 vs. KC Hit-Streak: 24, 8/27-9/22/16 WALK-OFF HITS 8/2/13 vs. HOU (1B) 6/20/14 vs. CWS (1B) 7/6/15 vs. BAL (HR) 7/10/15 vs. DET (HR)	Hits: 3, 11x, last 9/13 at DET RBI: 4, 2x, last 9/5 vs. KC Gran Hit-Streak: 24, 8/27-9/22 CARRER SINGLE-GAME HR: 5 RBI: 4, 7x, last 9/5/16 vs. KC Gran Hits-Streak: 24, 8/27-9/22/16 WALK-OFF HITS 8/2/13 vs. HOU (1B) 6/20/14-vs. CWS (1B) 7/6/15 vs. BAL (HR) 7/10/15 vs. DET (HR)	RBI: 4, 2x, last 9/5 vs. KC Hit-Streak: 24, 8/27-9/22 SB: 2, 2x, las CARFER SINGIE-GAME HIGHS HIts: 4, 5/3/15 vs. CW RBI: 4, 7x, last 9/5/16 vs. KC Hit-Streak: 24, 8/27-9/22/16 SB: 2, 9x, las WALK-OFF HITS 8/2/13 vs. HOU (1B) 6/2/0/14 vs. CWS (1B) 7/6/15 vs. BAL (HR) 7/10/15 vs. DET (HR) Grand Slam: SB: 2, 9x, las WULTI-HO 6/28/14 vs. CWS (1B) 7/6/15 vs. BAL (HR) 7/10/15 vs. DET (HR) 7/31/1	Hits: 3, 11x, last 9/13 at DET RBI: 4, 2x, last 9/5 vs. KC Grand Slam: - SB: 2, 2x, last 9/27 GREER: SINGLE-GAME HIGHS Hits: 4, 5/3/15 vs. CWS RBI: 4, 7x, last 9/5/16 vs. KC Grand Slam: - SB: 2, 9x, last 9/27 WALK-07F HITS MULTI-HOMER (7/6/15 vs. RAL (HB) 7/13/14 at C 5/24/15 at C 7/10/15 vs. BAL (HB) 6/28/16 at C 7/10/15 vs. BAL (HB) 7/13/16 vs. C 7	Hits: 3, 11x, last 9/13 at DET RBI: 4, 2x, last 9/5 vs. KC Grand Slam: - Hit-Streak: 24, 8/27-9/22 SB: 2, 2x, last 9/27 at KC GREER SINGLE-GAME HIGHS Hits: 4, 5/3/15 vs. CWS RBI: 4, 7x, last 9/5/16 vs. KC Grand Slam: - SB: 2, 9x, last 9/27/16 at KC Grand Slam: - SB: 2, 9x, last 9/27/16 at CMS 8/2/13 vs. HOU (1B) 6/2/0/14 vs. CWS (1B) 7/6/15 vs. BAL (HR) 6/2/2/16 at CWS 7/10/15 vs. DET (HR)	Hits: 3, 11x, last 9/13 at DET RBI: 4, 2x, last 9/5 vs. KC Grand Slam: - Hit-Streak: 24, 8/27-9/22 SB: 2, 2x, last 9/27 at KC CAREER SINGLE-GAME HIGHS Hits: 4, 5/3/15 vs. KC RBI: 4, 7x, last 9/5/16 vs. KC Hit-Streak: 24, 8/27-9/22/16 WALK-OFF HITS 8/2/13 vs. HOU (1B) 6/2/0/14 vs. CWS (1B) 7/6/15 vs. BAL (HR) 7/10/15 vs. DET (HR) HR: 3, 9/5 vs. KC Grand Slam: - SB: 2, 9x, last 9/27/16 at KC WILL-HOMER GAMES 7/13/14 at COL 5/24/15 at CWS 7/31/16 vs. CWS

returning military members and their families...hosts the annual Celebrity Waiter Event which benefits the Boys & Girls Clubs of the Twin Cities.

CAREER HIGHLIGHTS: Leads Twins in games (488), hits (458), runs scored (317), home runs (93) and walks (211) since 2014...has led Twins in home runs in each of last four seasons (18 in 2013, 23 in 2014, 28 in 2015 and 42 in 2016)...is club's all-time leader in home runs at second base (109)...hit 42 home runs in 2016, second Twin to ever reach 40, joining Harmon Killebrew; hit 40 as a second baseman, setting an AL record at the position...recorded an extra-base hit in 11 straight games June 18-30, 2016, setting a Twins record and marking the longest streak in baseball since Alex Rodriguez had an 11-game streak from the end of 2006 to the 2007 season...hit three home runs September 5, 2016 vs. Kansas City, becoming sixth player in club history with a three-homer game, joining Bob Allison, Harmon Killebrew, Tony Oliva, Justin Morneau and Max Kepler. has scored 100-plus runs in three consecutive seasons (112 in 2014, 101 in 2015 and 104 in 2016) and became the second Twin (since 1961) to score 100 runs in three consecutive seasons (Chuck Knoblauch, 1995-97),...2016 winner of Calvin R. Griffith Award for Most Valuable Twin. Charles O. Johnson Award for Most Improved Twin and Bob Allison Award for Twins Leadership...has 19 career leadoff home runs, second on the Twins all-time list, trailing Jacque Jones (20)...named to 2015 AL All-Star team as reserve...entered the game as pinch hitter in the eighth inning and homered off Pittsburgh's Mark Melancon...became 16th player to ever homer in his first All-Star Game at-bat and third Twin to ever homer in an All-Star Game, joining Kirby Puckett (1993) and Harmon Killebrew (1961, '65, '71)...represented the Twins as a finalist for the 2015 Hank Aaron Award...given 2015 Carl R. Pohlad Award for Twins Outstanding Community Service...was a finalist among AL second basemen in the 2015 Rawlings Gold Glove Award...participated in the 2014 Gillette Home Run Derby at Target Field with his brother Clay pitching to him; hit two home runs in the first round and did not advance...given 2014 Twins Heart and Hustle Award, voted on by the MLB Players Alumni Association...given 2014 Jim Kaat Award for Twins Defensive Player of the Year as voted on by the Twin Cities Chapter of the BBWAA...given 2013 Charles O. Johnson Award as Twins Most Improved Player and the Mike Augustin "Media Good Guy" Award, both voted on by the Twin Cities Chapter of the BBWAA... played primarily as shortstop through Twins system but made permanent move to second base prior to 2013 season.

2016-

- Was Twins Opening Day second baseman and leadoff hitter April 4 at Baltimore, his fourth straight season as club's Opening Day second baseman.
- Did not commit an error in 41 straight games April 19-June 8, second longest streak of career (49, May 20-July 13, 2013).
- * Had third career two-homer game June 28 at Chicago-AL; second career two-homer game at U.S. Cellular Field.
- ## Hit .369 (38-for-103) with nine doubles, two triples, eight home runs and 21 RBI in 27 June games...for the month, tied for second in the AL in doubles, tied for fourth in hits, tied for sixth in home runs, seventh in batting average and tied for ninth in RBI.
- Reached base safely in 25 straight games June 7-July 3...also reached safely via hit, walk or hit-by-pitch in 36 of 37 games from May 24-July 3.
- Recorded an extra-base hit in 11 straight games June 18-30, setting a Twins record...it marked the longest streak in baseball since Alex Rodriguez had an 11-game streak from the end of 2006 to the 2007 season; it marked the longest in baseball by a middle infielder since Rogers Hornsby hit an extra-base hit in 12 consecutive games in 1928...according to Elias, the 20 hits, which included six homers, over the 11 games made him one of five Twins to ever produce those totals over an 11-game span, joining Joe Mauer (2009), David Ortiz (2002), Dave Winfield (1993) and Kirby Puckett (1987).

- Hit fourth career two-homer game July 31 vs. Chicago-AL, second of season.
- # Hit 20th home run August 2 at Cleveland, becoming first Twin since Jason Kubel (2008-10) to hit 20-plus homers in three straight seasons.
- Tied career-high with 28th home run August 18 at Kansas City; set career-high with 29th August 19 at Kansas City...28th was 15th career leadoff home run which tied Chuck Knoblauch for second on Twins all-time list; passed Knoblauch with 16th August 30 at Cleveland.
- Hit .302 (38-for-126) with nine doubles, two triples, 13 home runs, 27 RBI, 27 runs scored and 11 walks in 29 August games...led baseball in home runs...ranked first among AL players in extra-base hits (24) and total bases (90), and tied for first in RBI (27)...13 home runs were second most in club history for a single month, trailing Harmon Killebrew's June 1964 total of 14.
- Hit three home runs September 5 vs. Kansas City, becoming sixth player in club history with a three-homer game, joining Bob Allison (May 17, 1963 at Cleveland), Harmon Killebrew (September 21, 1963 at Boston), Tony Oliva (July 3, 1973 at Kansas City), Justin Morneau (July 6, 2007 at Chicago-AL) and Max Kepler (August 1, 2016 at Cleveland).
- 1. Harmon Killebrew, 1969..... Harmon Killebrew, 1964 3. Harmon Killebrew, 1962.. 48 4. Harmon Killebrew, 1961..... 46 5. Harmon Killebrew, 1963..... .45 6. Harmon Killebrew, 1967..... 44 7. Brian Dozier, 2016 8. Harmon Killebrew, 1970......41 9. Harmon Killebrew, 1966..... .39 10. Bob Allison, 1963 Josh Willingham, 2012

TWINS ALL-TIME LEADERS

SINGLE-SEASON HOME RUN LEADERS

- # Hit leadoff homers in consecutive games September 5-6 vs. Kansas City, becoming the first Twin to do so since Jacque Jones did it August 19-20, 2002 against Chicago-AL.
- # Homered in five straight games September 2-6, tying a club record, previously held by Harmon Killebrew (3 times 1964, 1970 and 1970) and Marty Cordova (1995).
- Hit 40th home run September 12 at Detroit, off Daniel Norris, joining Harmon Killebrew as the only Twins to ever reach the 40-homer mark.
- Hit 42nd home run September 22 vs. Detroit; was 40th as a second baseman, passing Alfonso Soriano (2002) and setting a new AL record... also scored 100th run, becoming the second player in club history to score 100-plus in three straight seasons, joining Chuck Knoblauch who did it from 1995-97 (107, 140 and 117).
- # Hit safely in career-high 24 straight games August 27-September 22 (Game 1), tied with Lenny Green (1961) for third longest streak in club history, trailing Ken Landreaux (31 in 1980) and Brian Harper (25 in 1990)...hit .351 (35-for-101) with six doubles, 12 home runs, 23 RBI and 20 runs scored during the streak...fourth longest streak in baseball for the season.
- # Hit six leadoff home runs on the season, finishing with 19 for career, second most in club history, trailing Jacque Jones (20).
- Finished with 40 home runs as second baseman (2 as designated hitter), tied with Ryne Sandberg (1990) for third most in baseball history at the position, trailing Davey Johnson (1973) and Rogers Hornsby (1922), who each hit 42...according to Elias, broke the AL record for homers by a second baseman after the break with 28; previous mark held by Joe Gordon (1940), when he hit 21 with the Yankees.
- Led baseball in home runs (28) post-All-Star break, also led in total bases (195) and extra-base hits (49), fourth in runs scored (57) and slugging percentage (.646), and fifth in RBI (56).
- Hit 11 home runs against Kansas City, the most for a player against one team since Alex Rodriguez hit 11 against Los Angeles-AL in 2003.
- Finished tied for third in baseball in home runs (42) with Khris Davis and Edwin Encarnacion, trailing Mark Trumbo (47) and Nelson Cruz (43); became just the second Twin to ever finish among top three in any season (Killebrew, 6 times: 1961-64, '66 and '69)...additionally, he ranked 12th in the AL in runs scored (104).
- Finished seventh on Twins all-time list in home runs for a single-season; finished with second-most extra-base hits (82), trailing only Tony Oliva's 1964 total of 84.
- Only player in baseball with 40-plus home runs, 100-plus runs and 15-plus stolen bases and only player in club history to do so...first player
 in baseball since Curtis Granderson in 2011 to reach those levels.
- Finished as one of six players in baseball with 35-plus homers, 100-plus runs and 90-plus RBI, joining Nolan Arenado, Kris Bryant, Robinson Cano, Josh Donaldson and Manny Machado.
- # Hit .282 (40-for-142) with 11 home runs against left-handed pitching and .264 (125-for-473) with 31 home runs against right-handed pitching.
- * Finished 13th in the AL MVP voting, tallying nine voting points.
- Given 2016 Calvin R. Griffith Award for Most Valuable Twin, Charles O. Johnson Award for Most Improved Twin and Bob Allison Award for Twins Leadership, all voted on by the Twin Cities Chapter of the BBWAA.

2015: Was Twins Opening Day second baseman and number two hitter, his third straight season as club's Opening Day second baseman...had second career two-homer game May 24 at Chicago-AL...recorded 20 extra-base hits in May, tying the Twins record for the most extra-base hits in May (Zoilo Versalles - 1965, Kirby Puckett - 1990)...stole 50th career base June 22 vs. Chicago-AL; along with his 61 career home runs at the time, he became the 16th Twin to ever reach 50 career steals and 50 career home runs...hit first career walk-off home run July 6 vs. Baltimore, a two-run shot off Tommy Hunter in the bottom of the 10th, giving the Twins the 4-2 win...hit second career walk-off home run July 10 vs. Detroit, a three run shot off Joakim Soria in the bottom of the ninth, giving the Twins the 8-6 win, capping a six-run comeback and seven-run ninth...he became the second player in Twins/Senators franchise history to record multiple walk-off homers in a single homestand...Roy Sievers achieved that feat for the Washington Senators in 1958, having hit game-ending homers against the Indians on July 16 and the White Sox on July 20... finished pre-All-Star break with 48 extra-base hits, the most in Twins/Senators franchise history...was on AL's final vote ballot but was not elected... eventually named to AL All-Star team as a reserve, replacing Toronto's Jose Bautista...entered the game as pinch hitter in the eighth inning and homered off Pittsburgh's Mark Melancon...became 16th player to ever homer in his first All-Star Game at-bat and third Twin to ever homer in an All-Star Game, joining Kirby Puckett (1993) and Harmon Killebrew (1961, '65, '71)...named Twins winner of the Heart and Hustle Award near end of July, for the second straight season...hit 23rd home run August 2 vs. Seattle, tying his single-season career-high, done in 2014; set new season-high with 24th August 7 at Cleveland...recorded 63rd extra-base hit with a triple August 30 vs. Houston, setting a Twins single-season record for extra-base hits by a second baseman, passing Chuck Knoblauch's 1996 total of 62...set new single-season career-high with 34th double September 1 vs. Chicago-AL...scored 100th run September 26 at Detroit, becoming the third Twin to score 100 runs in consecutive seasons (Knoblauch, 1995-97 and Tony Oliva, 1964-65)...also recorded 73rd RBI, setting Twins record for most RBI by second baseman in single season

(Knoblauch, 72 in 1996)...led the club in home runs (28), doubles (39) and runs scored (101) and ranked second in hits (148) and walks (61)... finished tied for fifth in the AL in runs scored (101) and tied for ninth most in baseball...played 1,383.0 innings at second base, the second most in club history, trailing Bernie Allen's 1962 total of 1,410.1...ranked fourth among AL second basemen with a .990 fielding percentage (minimum 1,000.0 innings played) and led all of baseball in innings played at the position (1383.0)...represented the Twins as a finalist for the Hank Aaron Award...given Carl R. Pohlad Award for Twins Outstanding Community Service.

2014: Made Twins Opening Day roster for second straight season and was Opening Day second baseman and leadoff hitter March 31 at Chicago-AL...led baseball in April in runs scored (25), fourth in AL in walks (19) and tied for fourth in AL in home runs (7)...25 runs in April set a club record for the month, passing Paul Molitor's 1996 total of 24...hit 15th home run June 14 at Detroit and stole 15th base two days later on June 16 at Boston, marking the 15th time in club history and 12th different player to hit 15 homers and steal 15 bases in one season...according to Elias Sports Bureau, since 1914, Dozier and Larry Hisle (21 homers and 15 steals in 1977) are the only Twins in franchise history to hit 15 home runs and steal 15 bases in a first half of a season...had first career two-homer game July 13 at Colorado, one of two for the Twins in 2014 (Arcia the other)...

MLB LEADERS	
HOME RUNS BY SECOND BASEMAN S	INCE 2013
1. Brian Dozier	
2. Robinson Cano	
3. Jedd Gyrko	79
4. Neil Walker	
5. lan Kinsler	69

led AL and ranked second in baseball in runs scored pre-All-Star break (69)...hit 18 home runs pre-All-Star break and was selected by AL Captain, Toronto's Jose Bautista, to participate in the Gillette Home Run Derby at Target Field, hit two home runs in the first round and did not advance...had brother Clay pitch to him...became the sixth different Twin to participate in the Home Run Derby (Tom Brunansky - 1985, Gary Gaetti - 1989, Torii Hunter - 2002, Justin Morneau - 2007 and 08, and loe Mauer - 2009)...became 17th player from host team to participate and second in club history, joining Brunansky...sixth player ever to not be named to an All-Star team to participate (Rafael Palmeiro - 2004, Hee-Seop Choi - 2005, Ryan Howard - 2007, Yoenis Cespedes - 2013, Justin Morneau - 2014)...recorded 20th stolen base August 20 vs. Cleveland, becoming the sixth different player (7th time) in club history to hit 20 homers and steal 20 bases, the first since Torii Hunter in 2004...scored 100th run September 3 vs. Chicago-AL (Game 2), becoming the 13th different Twin (20th time) to reach 100 runs and first since Michael Cuddyer scored 102 times in 2006...finished with 112 runs scored, the most by a Twin since Chuck Knoblauch scored 117 in 1997 and seventh most by a Twin all-time...led Twins in hits (145), home runs (23), walks (89), runs (112), stolen bases (21), games (156), at-bats (598) and ranked second in RBI (71)...ranked second in the AL and third in baseball in runs scored (112), ranked third in the AL in walks, tied for eighth in times on base (243)...among all second basemen in baseball, he ranked first in runs and walks, tied for first in home runs, third in times on base (243)...among all second basemen in baseball, he ranked first in runs and walks, tied for first in home runs, geven the Twins Hart and Hustle Award, voted on by the MLB Players Alumni Association...given the Jim Kaat Award for Twins Defensive Player of the Year ovded on by the Twin Cities Chapter of the BBWAA.

	MLB LEADERS	
	RUNS SCORED SINCE 2014	
	1. Mike Trout	
į	2. Josh Donaldson	337
	3. Brian Dozier	317
į	4. lan Kinsler	
į	5. Charlie Blackmon	286

2013: Made first career Opening Day roster and started Opening Day at second base April 1 vs. Detroit...hit 30th double September 1 at Texas, becoming the fourth second baseman in club history to reach 30 doubles, and first since 1999 when Todd Walker hit 37...hit 14th home run August 29 vs. Kansas City, tying Tim Teufel's 1984 total for most ever by a Twins second baseman...passed Teufel with his 15th August 31 at Texas...led all MLB second basemen in assists (461) and was involved in 110 double plays, second most among MLB second basemen...led the Twins in home runs (18); was second in doubles (33), hits (136) and RBI (66), and third in walks (51)...ranked second in home runs among AL second basemen; third in extra-base hits (55) and fifth in doubles...finished as the Twins all-time leader in home runs by a second baseman, also finished second in RBI, fifth in

slugging percentage (.414), tied for fifth in total bases (231), and sixth in doubles...committed six errors, tying him with three others for fewest ever by a Twins second baseman: Luis Castillo (2006), Chuck Knoblauch (1992) and Steve Lombardozzi (1986)...given the Charles O. Johnson Award as Twins Most Improved Player and the Mike Augustin "Media Good Guy" Award, both voted on by the Twin Cities Chapter of the BBWAA.

2012: Was an invite to Twins spring training and started the season with Triple-A Rochester...named Twins minor league Player of the Week April 13, batting .391 (9-for-23) with three doubles, one home run and four RBI in six games...had contract selected by Minnesota May 7 as the Twins placed Justin Morneau on 15-day disabled list...made major league debut May 7 vs. Los Angeles-AL, going 1-for-4 with his first major league hit, singling off David Carpenter; came around to score first major league run...recorded first career RBI in next game May 8 vs. Los Angeles-AL...hit first career double May 12 vs. Toronto...had first career home run the next day, a solo shot off Ricky Romero May 13 vs. Toronto...had first career stolen base June 4 at Kansas City.

2011: Named Twins minor league Player of the Week May 21, batting .433 (13-for-30) with two doubles, two triples, seven RBI, three runs scored and two walks in seven games...named Twins minor league Player of the Month for May after batting .337 (33-for-98) with seven doubles, three runs scored, 14 walks and seven stolen bases...named Florida State League Midseason All-Star, but did not play in the game due to promotion...placed on 7-day disabled list with left cheekbone fracture June 10; reinstated June 19...named Eastern League Player of the Week August 8 after batting .520 (13-for-25) with four doubles and four RBI in six games...given the Sherry Robertson Award as the Twins minor league Player of the Year, voted on by the Twin Cities Chapter of the BBWAA...combined to bat .320 (157-for-491) with 33 doubles, 12 triples, nine home runs, 56 RBI, 92 runs scored and 24 stolen bases in 127 games at both levels combined...led the Twins organization in runs scored and triples, was third in hits (157), stolen bases and total bases (241), sixth in doubles, and eighth in walks (55)...named shortstop on MiLB. com's 2011 Twins organizational All-Star team...played for Mesa Solar Sox in Arizona Fall League, batting .296 (32-for-108) with 27 runs, eight doubles, three home runs and 22 RBI in 26 games...earned roster spot in AFL Rising Stars Game representing the East division as the starting second baseman; went 1-for-2 in the game with a solo home run...ranked 10th best prospect in the Twins minor league system, best strike zone discipline and best defensive infielder by *Baseball America* entering the 2012 season.

DOZIER'S CAREER LEADOFF HOME RUNS

2013 (3)

August 6 at KC off Shields August 12 vs. CLE off Salazar August 31 at TEX off Garza

2014 (4)

April 5 at CLE off Carrasco April 12 vs. KC off Shields April 17 (2) vs. TOR off McGowan July 4 vs. NYY off Whitley

2015 (6)

May 10 at CLE off Salazar May 24 at CWS off Quintana June 14 at Texas off Martinez June 26 at MIL off Lohse July 17 at OAK off Gray July 30 vs. SEA off Happ

2016 (6)

August 18 at KC off Gee
August 30 at CLE off Tomlin
September 3 vs. CWS off Shields
September 5 vs. KC off Kennedy
September 6 vs. KC off Gee
September 22 (1) vs. DET off Sanchez

2010: Named Twins minor league Player of the Week June 25 after batting .412 with 14 hits, one double, one home run, five RBI and six runs scored in eight games...ranked 30th best prospect in Twins organization by Baseball America entering 2011 season.

2009: Named Appalachian League Player of the Week August 10...finished second in Appalachian League in batting average (.353), hits (77) and on-base percentage (.417)...named Appalachian League Postseason All-Star.

AMATEUR CAREER: Attended the University of Southern Mississippi where he was named a Louisville Slugger Freshman All-American and to Conference USA All-Freshman team in 2006...named Second-Team All-Conference USA as a junior...led team in at-bats (269), hits (92), total bases (128), RBI (tied with 46) and doubles (17) as a junior...started 64 games at shortstop in 2008, missing just two innings the entire year.

PROFESSIONAL: Selected by Twins in eighth round of 2009 First-Year Player Draft; signed by scout Earl Winn.

	DOZIER'S BATTING RECORD																		
YEAR	CLUB	AVG	G	AB	R	H	2B	3B	HR	RBI	SH	SF	HBP	BB	SO	SB	CS	OBP	OPS
2009	GCL Twins	.286	5	14	1	4	0	0	0	0	0	0	0	2	1	0	0	.375	.661
	Elizabethton	.353	53	218	38	77	17	0	0	14	1	3	3	23	26	3	0	.417	.848
2010	Beloit	.278	39	151	24	42	7	1	0	17	3	0	0	16	16	6	1	.347	.685
AT 30	Ft. Myers	.274	93	350	44	96	11	1	5	42	9	6	1	44	41	10	4	.352	.706
2011	Ft. Myers	.322	49	180	32	58	11	5	2	22	3	2	6	27	20	13	4	.423	.895
	New Britain	.318	78	311	60	99	22	7	7	34	7	0	5	28	46	11	7	.384	.886
2012	MINNESOTA	.234	84	316	33	74	11	1	6	33	4	3	1	16	58	9	2	.271	.603
	Rochester	.232	48	181	15	42	11	1	2	17	1	3	1	14	34	3	2	.286	.623
2013	MINNESOTA	.244	147	558	72	136	33	4	18	66	3	4	6	51	120	14	7	.312	.726
2014	MINNESOTA	.242	156	598	112	145	33	- 1	23	71	3	8	9	89	129	21	7	.345	.761
2015	MINNESOTA	.236	157	628	101	148	39	4	28	77	0	8	7	61	148	12	4	.307	.751
2016	MINNESOTA	.268	155	615	104	165	35	5	42	99	2	5	8	61	138	18	2	.340	.886
Minor	League Totals	.298	365	1405	214	418	79	15	16	146	24	14	16	154	184	46	18	.370	.779
Major	League Totals	.246	699	2715	422	668	151	15	117	346	12	28	31	278	593	74	22	.320	.762

		DO	ZIER'S CAREI	ER FIELDING	RECORD			
POSITION	PCT	G	PO	A	E	TC	DP	PB
Second Base	.988	610	1117	1811	37	2965	437	
Shortstop	.964	83	111	287	15	413	70	
Totals	.985	693	1228	2098	52	3378	507	32-23

					DOZ	IER'S	i all	-STAI	R GAI	ME RI	ECORI]							
YEAR	HOST	AVG	G	AB	R	Н	2B	3B	HR	RBI	SH	SF	HBP	BB	SO	SB	CS	OBP	OPS
2015	Cincinnati	1.000	1	1	1	1	0	0	1	1	0	0	0	0	0	0	0	1.000	4.000
All-Sta	ar Game Totals	1.000	1	- 1	-1	1	0	0	1	1	0	0	0	0	0	0	0	1.000	4.000



		TWINS WITH 30-DOUR	BLE 30-HOMER SEASONS		
Tony Oliva	1964	43 2B, 32 HR	Justin Morneau	2007	31 2B, 31 HI
Kirby Puckett	1986	37 2B, 31 HR	Michael Cuddyer	2009	34 2B, 32 HI
Gary Gaetti	1986	34 2B, 34 HR	Justin Morneau	2009	31 2B, 30 H
		36 2B, 31 HR	Josh Willingham	2012	30 2B, 35 H
Justin Morneau	2006	37 2B. 34 HR	Brian Dozier	2016	35 2B. 42 H



TYLER Duffey

HEIGHT/WEIGHT: 6-3/222
BATS/THROWS: R/R
BORN: 12/27/90 in Houston, TX
OPENING DAY AGE: 26
RESIDES: Houston, TX
ACQUIRED: 5th round, 2012 First-Year Player Draft

M.L. SERVICE: 1 year, 43 days
CONTRACT STATUS: Signed thru 2017



RIGHT-HANDED PITCHER

56

Walks: 4, 7/7 at TEX

Walks: 5, 8/15/15 vs. CLE

CG- --

CG: -

Low-Hit: -

Low-Hit: - -

2016 SINGLE-GAME HIGHS

CAREER SINGLE-GAME HIGHS

@THEDOOF13

PERSONAL: Tyler Blinn Duffey (pronounced DUFF-ee)...2009 graduate of Bellaire (TX) High School...attended Rice University from 2010-12, where he went 11-5, 3.06 ERA (153.0 IP, 52 ER) with 55 walks and 189 strikeouts in 92 career games (I start)... named MVP of the 2011 Conference USA championship...finished third in the league with 30 appearances and eighth with 76 strikeouts in 2011...led Rice with four saves as a freshman in 2010...participated in 2016 Twins Winter Caravan.

2010

- Optioned from Twins spring training March 29 and began season with Triple-A Rochester.
- * Made just three starts for the Red Wings, posting a 1.72 ERA (15.2 IP, 3 ER) and was recalled April 23.
- Went 1-2, 1.85 ERA (24.1 IP, 5 ER) in first four starts for Twins, including a career-high nine strikeouts May 8 at Chicago-AL (7.0 IP)...struck
 out four batters in one inning (7th) in that start.

IP: 8.0, 6/26 at NYY

SO: 9. 2x. last 7/7 at TEX

IP: 8.0. 6/26/16 at NYY

SO: 9. 2x. last 7/7/16 at TEX

Win-Streak: 5, 8/15-26/15

Win-Streak: 3, 2x, last 8/3-13

- * Tied season and career-high with nine strikeouts July 7 at Texas (6.0 IP).
- ₱ Optioned to Triple-A Rochester August 25.
- * Made two starts for the Red Wings and was recalled by Minnesota September 6.
- * Struck out six-plus batters 11 times for the Twins.
- # Held left-handed hitters to a .266 (74-for-278) batting average with the Twins while right-handers hit .337 (93-for-276).
- * Led Twins in wins (9) and losses (12), second in strikeouts (114) and third in innings pitched (133.0).
- * Had 6.16 run support average, the highest on the Twins staff and seventh in the AL (minimum 125.0 IP).

2015: Was Twins spring training invite and attended first career Twins spring training; reassigned to minor league camp March 15...began season with Double-A Chattanooga with 16.2 scoreless inning streak over first three starts, including 10 strikeouts (6.2 IP) in first start April 9 at Montgomery...named Southern League Pitcher of the Week and Twins minor league Player of the Week April 19, after making one start April 15 vs. Birmingham, pitching 7.0 shutout innings with two hits allowed, one walk and eight strikeouts...set minor league career-high with 12 strikeouts (7.0 IP) May 17 vs. Montgomery...went 2-2, 2.56 ERA (52.2 IP, 15 ER) with 12 walks and 54 strikeouts in eight starts and was promoted to Triple-A Rochester May 22; led Southern League in innings pitched and was second in strikeouts at time of promotion...named International League Pitcher of the Week June 30, making two starts for the Red Wings, going 2-0, 0.00 ERA (14.1 IP) with two walks and 10 strikeouts, including a 7.0-inning complete game June 28 vs. Charlotte...posted 33.2-inning scoreless streak June 17-July 9...contract selected by Minnesota August 3...made major league debut in a start August 5 at Toronto, allowing six runs on five hits in 2.0 innings pitched and was issued the loss...optioned back to Rochester August 6, then recalled August 14 when the Twins placed Phil Hughes on the disabled list...earned first major league win August 15 vs. Cleveland, pitching 6.0 shutout innings with one hit, five walks and seven strikeouts; carried a no-hitter into the sixth inning...went 3-0, 2.35 ERA (30.2 IP, 8 ER) with eight walks and 27 strikeouts in five September starts...tied for second most wins among AL rookies during the month... posted opponent batting averages of .157 (13-for-83) first time through the lineup, .257 (19-for-74) second time through and .368 (21-for-57) third time through...after first start, went 5-0, .2.25 ERA (50.0 IP, 14 ER) with 18 walks and 55 strikeouts in final nine starts...combined to go 12-9, 2.71 ERA (196.0 IP,

2014: Split season between Single-A Ft. Myers, Double-A New Britain and Triple-A Rochester...named Eastern League Pitcher of the Week July 28, going 2-0, 1.29 ERA (14.0 IP, 2 ER) with no walks and 16 strikeouts in two starts...placed on 7-day disabled list August 25 with an oblique injury, ending his season...combined to go 13-3, 3, 67 EPA (149.2 IP, 61 ER) with 30 walks and 113 strikeouts in 25 starts between three levels combined...named 16th best prospect in Twins system by Baseball America entering 2015.

2013: Split season between Single-A Cedar Rapids and Single-A Ft. Myers...named Twins minor league Player of the Week April 12, going 1-0, 0.00 ERA (7.0 IP) with no walks and seven strikeouts in one start...named Midwest League Midseason All-Star...placed on 7-day disabled list August 16 with a right foot sprain; reinstated August 28...combined to post a 3.64 ERA (121.0 IP, 49 ER), 10th lowest in the Twins minor league system.

2012: Spent first professional season with Rookie Elizabethton and began season on 7-day disabled list with right shoulder impingement syndrome; reinstated July 6...struck out 27 and walked just two in 19.0 innings pitched.

PROFESSIONAL: Selected by Twins in fifth round of 2012 First-Year Player Draft; signed by scout Greg Runser.

	DUFFEY'S PITCHING RECORD																		
YEAR	CLUB	W-L	ERA	G	GS	CG	SH	SV	IP	Н	R	ER	HR	НВ	BB	SO	WP	K/9	BAA
2012	Elizabethton	2-0	1.42	12	0	0	0	2	19.0	10	3	3	1	0	2	27	1	12.8	.154
2013	Cedar Rapids	3-2	2.78	9	9	0	0	0	58.1	49	19	18	5	1	6	47	0	7.3	.221
	Ft. Myers	4-5	4.45	15	9	0	0	0	62.2	67	37	31	3	4	17	44	4	6.3	.272
2014	Ft. Myers	3-0	2.82	4	4	0	0	0	22.1	22	8	7	0	0	5	13	0	5.2	.244
or s	New Britain	8-3	3.80	18	18	0	0	0	111.1	104	52	47	14	5	19	84	4	6.8	.248
	Rochester	2-0	3.94	3	3	0	0	0	16.0	16	7	7	3	1	6	16	0	9.0	.258
2015	Chattanooga	2-2	2.56	8	8	0	0	0	52.2	46	19	15	0	1	12	54	1	9.2	.236
	Rochester	5-6	2.53	14	14	1	1	0	85.1	73	32	24	1	1	18	68	3	7.2	.224
	MINNESOTA	5-1	3.10	10	10	0	0	0	58.0	56	20	20	4	0	20	53	_ 1	8.2	.256
2016	Rochester	1-1	2.93	5	5	1	0	0	30.2	24	10	10	4	0	12	25	0	7.3	.212
	MINNESOTA	9-12	6.43	26	26	0	0	0	133.0	167	103	95	25	6	32	114	9	7.7	.301
Minor	League Totals	30-19	3.18	88	70	2	1	2	458.1	411	187	162	31	13	97	378	13	7.4	.236
Major	League Totals	14-13	5.42	36	36	0	0	0	191.0	223	123	115	29	6	52	167	10	7.9	.288

		DUF	FEY'S CARE	ER FIELDING	RECORD			
POSITION	PCT	G	PO	A	E	TC	DP	PB
Pitcher	.943	36	16	17	2	35	1	

		DUF	FEY'S	CAR	EER I	BATTI	NG R	ECOR								
BATTING	AVG	AB	R	Н	2B	3B	HR	RBI	SH	SF	HBP	BB	SO	SB	OBP	OPS
Career	.000	- 1	0	0	0	0	0	0	1	0	0	0	- 1	0	.000	.000

PRONUNCI.	ATION GUIDE
EHIRE ADRIANZA AY-ray AY-dree-ahn-zuh	O'ROURKEoh-ROARK
BELISLEbah-LY-ull	PALKAPAL-kah
BERRIOS ba-REE-ohs	REGINATTOreh-gin-AH-toe
BOSHERS bo-SHEERS	ROHLFINGROLL-fing
CHARGOIS shag-wa	ROSARIOrow-SAW-ree-oh
DOZIER DOE-zhur	RUCINSKIruh-SIN-skee
DUFFEYDUFF-ee	SANOsah-NO
HAGUEhayg	SLEGERSSLAY-gers
HALEY HAY-lee	TEPESCHTEP-ish
IORGE HOR-hay	KENNYS (VARGAS) KEN-ees
ADALBERTO MEJIA ah-dawl-BARE-toh meh-HEE-uh	VAVRAVAH-vrah
MELOTAKIS meh-lah-TAH-kiss	ENGELB VIELMAEN-jel vee-EL-ma



EDUARDO ESCOBAR

HEIGHT/WEIGHT: 5-10/185
BATS/THROWS: S/R
BORN: 1/5/89 at Villa de Cura, VZ
OPENING DAY AGE: 28
RESIDES: La Pica, Palo Negro, VZ
ACQUIRED: Trade with Chicago-AL, 7/28/12
M.L. SERVICE: 4 years, 128 days

CONTRACT STATUS: Signed thru 2017



INFIELDER

5

@ESCOBARMARACAY

PERSONAL: Eduardo Jose Escobar...wife Eucaris (Alvarez)... four sons, Eduardo Jr., Raul, Jose Emmanuel and Diego, and one daughter Isadora...acquired by Twins in a trade July 28, 2012 in exchange for pitcher Francisco Liriano...listens to American music to help improve his English...named winner of Gold Glove at shortstop in Venezuelan Winter League in 2014 while playing for Tigres de Aragua...participated in 2016 Twins Winter Caravan... purchases game tickets for and visits with local, Spanish-speaking students...visits local schools to share his story of perseverance and hard work with Spanish-speaking students... given 2016 Carl R. Pohlad for Outstanding Community Service... participated in 2016 and '17 Twins Winter Caravan.

CAREER HIGHLIGHTS: Recorded consecutive 30-double seasons with 35 in 2014 and 31 in 2015, becoming the first switch hitter

Hits: 3, 4x, last 7/30 vs. CWS HR: 1. 6x. last 9/27 at KC GS: - -RBI: 3, 7/30 vs. CWS Hit-Streak: 7, 2x, last 7/28-8/3 SB: 1, 7/2 vs. TEX CAREER SINGLE-GAME HIGHS Hits: 5, 8/22/14 vs. DET HR: 2, 8/26/15 at TB GS: - -RBI: 6, 9/27/14 at DET Hit-Streak: 8 5/10-18/14 SB: 1. 7x. last 7/2/16 vs. TEX WALK-OFF HITS **MULTI-HOMER GAMES** 6/24/12 vs. MIL (1B) 8/26/15 at TB 4/3/13 vs. DET (2B) 8/11/15 vs. TEX (2B)

2016 SINGLE-GAME HIGHS

in Twins history to reach 30-doubles in consecutive seasons; 35 being the most in a single season for switch hitters...had first career two-homer game August 26, 2015 at Tampa Bay...scored a run in 12 straight games August 20-September 3, 2015, tied for third longest streak in Twins history with Rich Rollins (1964), trailing only Kirby Puckett's 14 (1986) and Orlando Cabrera's 13 (2009)...given 2013 Charles O. Johnson Award for Twins Most Improved Player as voted on by the Twin Cities Chapter of the BBWAA...acquired by Minnesota July 28, 2012 in exchange for left-handed pitcher Francisco Liriano.

2016:

- * Made Twins Opening Day roster for fourth consecutive season and fifth of major league career (Chicago-AL 2012).
- Placed on 15-day disabled list May 7 with a left groin strain; reinstated May 23.
- # Hit safely in season-high seven straight games June 17-24, hitting .440 (11-for-25) with one double, two triples, two home runs and nine RBI during the streak.
- * Homered in back-to-back games for the second time in career June 17 and 18 vs. New York-AL.
- # Hit .306 (11-for-36) with three doubles, two home runs and six RBI in 11 July games.
- Made first career pitching appearance August 11 vs. Houston (Game 1), pitching 1.0 scoreless inning with one hit allowed...12th time in club history for position player to pitch and ninth different player.
- # Hit .249 (60-for-241) as left-handed hitter and .207 (23-for-111) as right-handed hitter.
- Played 71 games at shortstop (66 starts), 23 at third base (20 starts), six at second base (2 starts) and two in leftfield (no starts).
- * Given 2016 Carl R. Pohlad for Outstanding Community Service.

2015: Made Twins Opening Day roster for third consecutive season and fourth of his major league career...recorded third career walk-off hit and second of career as a Twin August 11 vs. Texas off Spencer Patton, hitting an RBI-double with two outs in the ninth inning in a Twins 3-2 win...recorded first career two-homer game August 26 at Tampa Bay, both as a left-handed batter...scored a run in 12 straight games August 20-September 3, tied for third longest streak in Twins history with Rich Rollins (1964), trailing only Kirby Puckett's 14 (1986) and Orlando Cabrera's 13 (2009)...the streak was tied with Colorado's Nolan Arenado for longest in baseball in 2015...hit 30th double September 22 vs. Cleveland, giving him consecutive 30-plus double seasons...ranked fourth in batting average (.286) among AL shortstops from July 31 until end of season; also ranked first in doubles (18), second in slugging percentage (.524), tied for third in home runs (8) and tied for fourth in runs (31)...became everyday shortstop at end of August and hit .287 (39-for-136) with 12 doubles, one triple, seven home runs, 23 RBI and 23 runs scored in final 38 games of season...hit .277 (36-for-130) with seven home runs as right-handed batter and .254 (71-for-279) with five home runs as left-handed batter... set single-season career-highs in home runs (12), triples (4), RBI (58) and walks (28)...played 71 games at shortstop (all starts), 35 in leftfield (27 starts), 11 games at second (4 starts), five at third (all starts) and one in rightfield.

2014: Made Twins Opening Day roster for second consecutive season and third of his career (Chicago-AL in 2012)...became Twins primary shortstop in early May when Twins optioned Pedro Florimon...hit .322 (29-for-90) in 27 May games with 13 doubles — tied with lan Kinsler (May) and Denard Span (Une) for most doubles in any month among all major leaguers...recorded career-high five hits August 22 vs. Detroit, falling a double short of the cycle...according to Elias Sports Bureau, he became the first player to collect five hits, including a home run, in a game from either the eighth or

ninth slot in the lineup since Detroit's Carlos Pena had six hits, including a pair of homers, at Kansas City in 2004...became second Twin on the season to get hits off five different pitchers in the same game — Danny Santana did it against the Chicago-AL on August 3...ranked second on the Twins in doubles (35) and tied for 10th in the AL...given the Charles O. Johnson Award for Twins Most Improved Player as voted on by the Twin Cities Chapter of the BBWAA.

2013: Made Twins Opening Day roster, marking his second time on a major league Opening Day roster (Chicago-AL in 2012)...hit walk-off two-run double April 3 vs. Detroit, giving the Twins the 3-2 victory and his second career walk-off hit...hit first career home run April 9 at Kansas City, a solo shot off Jeremy Guthrie...named International League Player of the Week September 3 after leading the IL with 12 hits, three home runs, nine RBI, seven runs scored and a .867 slugging percentage in the season's final eight games.

2012: Made White Sox Opening Day roster, the first of his career...entered season ranked 10th best prospect and best defensive infielder in White Sox organization for third straight season by Baseball America...acquired from Chicago-AL in exchange for Francisco Liriano July 28, 2012; spent entire

season on White Sox 25-man roster prior to being traded to Twins...added to Twins 40-man roster and assigned to Triple-A Rochester...made Twins debut, going 2-for-4 with three RBI and two runs scored September 4 at Chicago-AL.

	AL LEADERS	
HIT	S AMONG SWITCH-HITTER	S SINCE 2014
1.	Melky Cabrera	518
2.	Victor Martinez	456
3.	Carlos Santana	403
4.	Kendrys Morales	392
5.	Carlos Beltran	389
6.	Erick Aybar	345
7.	Chase Headley	318
8.	Eduardo Escobar	309
9.	Jose Ramirez	307
10.	Francisco Lindor	304

2011: Spent majority of season with Triple-A Charlotte (Chicago-AL)...recalled September 3 and made major league debut that night at Detroit... entered game as defensive replacement at shortstop and picked up first major league hit, a single off Justin Verlander...hit. 255 (47-for-184) with one home run and 19 RBI in 53 games with La Guaira in Venezuelan Winter League...entered season ranked by Baseball America as best defensive infielder and fifth best prospect in White Sox organization.

2010: Named to Mid- and Postseason Carolina League All-Star teams...named best defensive shortstop in CL by Baseball America...ranked among White Sox organizational leaders in triples (2nd, 11), runs scored (T-2nd, 158) and total bases (T-6th, 224)...appeared in 28 games with Peoria Saguaros in Arizona Fall League, hitting .300 (33-for-110) with four home runs, 15 RBI and 22 runs scored..ranked among AFL leaders in total bases (1st, 59), triples (T-1st, 5), runs scored (2nd), home runs (T-3rd) and hits (T-3rd)...named to AFL West Division Rising Stars team...entered season ranked as best defensive infielder in the White Sox organization by Baseball America...played six games with La Guaira in Venezuelan Winter League.

2009: Spent season at Single-A Kannapolis (Chicago-AL)...led team in runs scored (64) and stolen bases (20)...hit .269 (7-for-26) in 26 games with La Guaira in Venezuelan Winter League.

2008: Began season with Rookie Great Falls before being promoted to Single-A Kannapolis, batting, 281 (75-for-267) in 66 combined games.

2007: Spent entire season with the Dominican Summer League White Sox.

2006: Made professional debut with Venezuelan Summer League White Sox.

PROFESSIONAL: Signed by Chicago-AL as undrafted free agent January 28, 2006.

						ESCO	BAR'S	PLA	YING	RECO	RD								
YEAR	CLUB	AVG	G	AB	R	Н	2B	3B	HR	RBI	SH	SF	HBP	BB	SO	SB	CS	OBP	OPS
2006	VSL O's/White Sox	.236	46	123	21	29	3	1	0	17	6	1	1	14	25	7	6	.317	.593
2007	DSL White Sox2	.291	64	247	56	72	5	4	0	18	6	2	5	22	45	19	14	.359	.703
2008	Great Falls	.417	6	24	6	10	2	1	1	4	0	1	1	2	3	1	1	.464	1.172
	Kannapolis	.267	60	243	37	65	6	1	0	22	8	2	0	13	65	4	3	.302	.602
2009	Kannapolis	.256	128	464	64	119	10	7	3	41	17	3	1	29	91	20	6	.300	.628
2010	Winston-Salem	.285	87	368	57	105	18	8	3	39	11	4	2	23	76	8	5	.327	.729
(a.811)	Birmingham	.262	49	202	22	53	8	3	3	22	5	0	0	9	35	3	0	.294	.670
2011	Charlotte	.266	137	489	55	130	23	4	4	49	15	4	1	27	104	13	8	.303	.657
017	CHICAGO-AL	.286	9	7	0	2	0	0	0	0	0	0	0	0	1	0	0	.286	.572
2012	CHICAGO-AL	.207	36	87	14	18	4	1	0	3	1	0	0	9	23	2	0	.281	.557
	Rochester	.217	35	138	19	30	3	3	1	9	4	1	0	8	26	3	1	.259	.563
	MINNESOTA	.227	14	44	4	10	0	0	0	6	1	1	1	2	8	1	0	.271	.498
2013	Rochester	.307	43	166	22	51	16	2	4	27	1	1	3	17	37	6	2	.380	.880
	MINNESOTA	.236	66	165	23	39	5	2	3	10	2	1	0	11	34	0	2	.282	.627
2014	MINNESOTA	.275	133	433	52	119	35	2	6	37	4	2	2	24	93	1	1	.315	.721
2015	MINNESOTA	.262	127	409	48	107	31	4	12	58	2	5	2	28	86	2	3	.309	.754
2016	Ft. Myers	.364	3	11	1	4	1	1	0	0	0	0	0	1	1	0	0	.417	1.053
	MINNESOTA	.236	105	352	32	83	14	2	6	37	2	1	1	21	72	1	3	.280	.618
Minor	League Totals	.270	658	2475	360	668	95	35	19	248	73	19	14	165	508	84	46	.317	.676
Major	League Totals	.253	490	1497	173	378	89	-11	27	151	12	10	6	95	317	7	9	.298	.679

		ESC	DBAR'S CAR	ER FIELDING	RECORD			
POSITION	PCT	G	P0	A	E	TC	DP	PB
Shortstop	.978	291	351	713	24	1088	169	
Third Base	.954	101	36	130	8	174	18	
Second Base	.994	49	63	91	1	155	23	-
Outfield	.986	43	67	6	1	74	1	-
Pitcher		1	0	0	0	0	0	-
Totals	.977	485	517	940	34	1491	211	



RAUL FERNANDEZ

HEIGHT/WEIGHT: 6-2/180 BATS/THROWS: R/R

BORN: 6/22/90 in Boca Chica, DR

OPENING DAY AGE: 26 RESIDES: Boca Chica, DR

ACQUIRED: Signed as free agent 12/12/15

M.L. SERVICE: None

CONTRACT STATUS: Signed thru 2017



RIGHT-HANDED PITCHER

81

NON-ROSTER INVITE

PERSONAL: Raul Antonio Fernandez...Twins are his third organization (Colorado, 2009-14 and Chicago-AL, 2015). 2016:

- * Spent first full season with Minnesota organization after being signed as free agent December 12, 2015.
- # Held opponents scoreless in 11 of 17 games for the Single-A Ft. Myers and was promoted to Double-A Chattanooga June 6.
- * Named Florida State League Midseason All-Star.
- * Became Lookouts primary closer in mid-August, going 6-for-8 in save opportunities to finish the season.
- © Combined to go 4-3, 3.05 ERA (65.0 IP, 22 ER) with 23 walks and 47 strikeouts in 43 games between Ft. Myers and Chattanooga...held left-handed hitters to a .211 (20-for-95) average and right-handers to a .265 (39-for-147) average.

2015: Spent first full season with Chicago-AL organization, pitching entire season for Double-A Birmingham...placed on 7-day disabled list August 17 with eye pterygium...went 5-for-9 in save opportunities for the Barons...held right-handed hitters to a .220 (31-for-141) average.

2014: Was a non-roster invite to spring training with Colorado and began season with Single-A Modesto...claimed off waivers by Chicago-AL July 16...held right-handers to a .186 (8-for-43) average and lefties to a .200 (6-for-30) average at Winston-Salem...combined to go 2-4, 4.99 ERA (48.2 IP, 27 ER) with 40 strikeouts and seven saves in 43 games between Modesto and Winston-Salem.

2013: Spent the season with Single-A Asheville (Colorado), averaging 14.1 strikeouts-per-9.0 IP...ranked third in Rockies organization in saves (16)...converted 11 straight save opportunities April 19-August 22...placed on 7-day disabled list May 27-July 25 with a strained right elbow.

2012: Made transition from starter to reliever, appearing in 30 games of relief for Rookie-Grand Junction (Colorado)...held right-handers to a .217 (13-for-60) batting average.

2011: Led Casper (Colorado) in starts (14) and innings pitched (63.2)...named Pioneer League Pitcher of the Week for August 1-7, pitching 6.0 scoreless innings with one hit allowed August 3 vs. Ogden.

2010: Third straight season with DSL Rockies...went 4-3 with a 1.65 ERA (11 ER/60.0 IP) over 11 starts and did not allow a home run.

2009: Began second professional season with DSL Rockies and was converted from catcher to pitcher prior to the season...posted 1.90 ERA (28.1 IP, 6 ER) in final 18 games, compared to a 6.39 ERA (12.2 IP, 9 ER) in his first seven.

2008: Began professional career as a catcher with DSL Rockies, hitting .221 (15-for-68) with three doubles and six RBI in 21 games.

PROFESSIONAL: Originally signed by Colorado as an undrafted free agent November 13, 2014.

					1	RNA		'S P	ITCHIN	G RE	CORD								
YEAR	CLUB	W-L	ERA	G	GS	CG	SH	SV	IP	Н	R	ER	HR	НВ	BB	SO	WP	K/9	BAA
2009	DSL Rockies	2-1	3.29	25	0	0	0	2	41.0	39	17	15	0	3	10	27	4	5.9	.245
2010	DSL Rockies	4-3	1.52	12	- 11	0	0	0	65.0	55	15	11	0	4	21	46	6	6.4	.232
2011	Casper	4-7	8.20	14	14	0	0	0	63.2	91	64	58	11	9	18	50	14	7.1	.330
2012	Grand Junction	1-1	3.52	30	0	0	0	2	30.2	28	16	12	3	4	6	27	4	7.9	.231
2013	Asheville	2-2	6.29	35	0	0	0	16	34.1	40	25	24	6	0	11	55	3	14.4	.284
2014	Modesto	0-1	7.00	29	0	0	0	7	27.0	37	28	21	2	2	15	20	8	6.7	.322
	Winston-Salem	2-3	2.49	14	0	0	0	0	21.2	14	7	6	1	2	17	20	1	8.3	.192
2015	Birmingham	4-7	4.26	36	0	0	0	5	61.1	57	32	29	4	2	22	45	4	6.6	.246
2016	Ft. Myers	1-1	2.33	17	0	0	0	0	27.0	24	8	7	3	0	8	18	2	6.0	.235
	Chattanooga	3-2	3.55	26	0	0	0	6	38.0	35	15	15	2	2	15	29	8	6.9	.250
Minor	League Totals	23-28	4.35	238	25	0	0	38	409.2	420	227	198	32	28	143	337	54	7.4	.263



school to reach the majors.

TOMMY FIELD

HEIGHT/WEIGHT: 5-10/185 BATS/THROWS: R/R

BORN: 2/22/87 in Austin, TX OPENING DAY AGE: 30

RESIDES: Hewitt, TX
ACQUIRED: Signed as minor league free agent, 12/15/16

NON-ROSTER INVITE

Hits: - -

RRI- - -

Hit-Streak: - -

Hits: 4, 9/25/11 at HOU

RBI: 3, 9/25/11 at HOU

WALK-OFF HITS

None

M.L. SERVICE: 94 days

CONTRACT STATUS: Signed thru 2017



INFIELDER

30

2016 SINGLE-GAME HIGHS

CAREER SINGLE-GAME HIGHS

Hit-Streak: 3, 2x, last 9/24/13-5/12/15 SB: 1, 5/11/15 vs. KC

HR- - -

GS- - -

SB: - -

GS: - -

HR: 1, 2x, last 5/16/15 vs. CLE

MULTI-HOMER GAMES

None

PERSONAL: Thomas Samuel Field...2005 graduate of Midway High School in Waco, TX...played college baseball at Texas State University from 2006-08, becoming the sixth player from that

2010

- * Started season with Triple-A Toledo (Detroit).
- Played in 15 games for the Mud Hens, hitting .162 (6-for-37) with one double and was released by Detroit's organization May 6.
- Signed by Minnesota as minor league free agent May 14 his second time in Twins organization, having spent 26 days on Twins roster in November of 2012 when he was claimed off waivers by Minnesota from Colorado, then claimed off waivers by Los Angeles-AL from Minnesota.
- Recorded fourth career two-homer game in third game with Triple-A Rochester May 17 at Charlotte.
- Played 33 games (all starts) at second base with Rochester, 26 games (22 starts) at third base, 15 games (14 starts) at shortstop, and five games (1 start) in rightfield, committing just eight errors with the Wings.

2015: Spent first season in Texas' organization, signing as minor league free agent December 19, 2014...spent most of season with Triple-A Round Rock...had contract purchased by Texas May 11...hit first major league home run May 11 vs. Kansas City, a solo home run off Yohan Pino...played in 14 games for the Rangers before being designated for assignment May 30 and outrighted to Round Rock June 3...homered in four straight for the Express July 4-7...played 64 games at second base for the Express, 19 at shortstop, 10 in right field, four in left field and one at third base.

2014: Split season between Los Angeles-AL and Pittsburgh organizations...began season with Triple-A Salt Lake (Los Angeles-AL)...placed on 7-day disabled list April 25-May 23 with a right hamstring strain...designated for assignment by the Angels August 24...claimed off waivers by Pittsburgh August 29 and assigned to Triple-A Indianapolis...played in 10 games with Indianapolis, hitting .297 (11-for-37)...combined to hit .286 (97-for-339) with 19 doubles, four triples, seven home runs, 42 RBI and 61 runs in 90 games between Salt Lake and Indianapolis.

2013: Claimed off waivers by Minnesota November 2, 2012 then claimed off waivers again by Los Angeles-AL November 28, 2012...spent first professional season outside Colorado's organization...played in 96 games between Triple-A Salt Lake and Los Angeles-AL...recalled by Angels four separate times during season...placed on 7-day disabled list with right digit three fracture April 28-May 25, with Salt Lake...played eight games with Salt Lake in the PCL Playoffs and hit .152 (5-for-33) with two runs scored, a home run and two...combined to hit .291 (99-for-340) with 20 doubles, 11 home runs, 49 RBI and 60 runs scored in 96 games between Salt Lake and Los Angeles-AL...selected an Angels organizational All-Star by MiLB.com...ranked second on Bees in batting average (.303) and on-base percentage (.391).

2012: Spent majority of season with Triple-A Colorado Springs (Colorado)...recalled by Colorado July 28, playing two games, going 0-for-2 with a walk...optioned to Colorado Springs July 31..ranked second on Sky Sox in runs scored (74)...played 117 games (112 starts) at shortstop - his only position on the season.

2011: Began season with Double-A Tulsa (Colorado)...named Texas League postseason All-Star Team...led all Texas League qualifiers at second base with a .983 (462 total chances, eight errors) fielding percentage...had contract purchased by Colorado September 11 and played in 16 games with the Rockies...made major league debut on September 11 vs. Cincinnati, going 0-for-3 with a walk...recorded first major league hit September 14 at Milwaukee, singling off Shaun Marcum...had first career four-hit game and three-RBI game September 25 at Houston.

2010: Spent season at Single A Modesto (Colorado)...led Modesto with 15 home runs and was second in runs (84) and RBI (72)...placed on 7-day disabled list with a left oblique strain September 6-28...named a Rockies organizational All-Star by MiLB.com...played 18 games with Scottsdale in the Arizona Fall League and hit .209 (14-for-67) with nine runs scored, three doubles, one home run and five RBI...rated as the best defensive infielder in the Rockies system by Baseball America entering 2011.

2009: Completed first full pro season playing in 89 games with Single-A Asheville (Colorado), playing in 61 games at shortstop and 31 games at second base, making just 13 errors overall...placed on 7-day disabled list with a left hamstring strain June 15-July 7 with a left hamstring strain.


2008: Made professional debut with Single-A Tri-City (Colorado)...ranked second in Northwest League in walks (42)...led club in on-base percentage (.403).

PROFESSIONAL: Selected by Colorado in the 24th round of the 2008 First-Year Player Draft.

						FIE	LD'S	PLAY	NG R	ECOR									
YEAR	CLUB	AVG	G	AB	R	Н	2B	3B	HR	RBI	SH	SF	HBP	BB	SO	SB	CS	OBP	OPS
2008	Tri-City	.247	56	182	34	45	8	2	5	32	1	1	6	42	34	10	6	.403	.799
2009	Asheville	.257	89	304	42	78	17	0	2	32	5	2	11	26	58	8	3	.335	.667
2010	Modesto	.284	124	440	84	125	21	7	15	72	9	7	21	66	114	16	5	.397	.863
2011	Tulsa	.271	134	472	77	128	22	3	17	61	3	4	12	53	108	9	4	.357	.796
	COLORADO	.271	16	48	4	13	0	0	0	3	0	0	0	3	14	0	0	.314	.585
2012	COLORADO	.000	2	2	0	0	0	0	0	0	0	0	0	1	_ 1	0	0	.333	.333
	Colorado Springs	.246	121	435	74	107	31	6	8	49	8	4	5	41	76	4	0	.315	.715
2013	Salt Lake	.303	81	314	56	95	20	2	11	49	4	5	5	44	68	6	2	.391	.875
	LOS ANGELES-AL	.154	15	26	4	4	0	0	0	0	0	0	0	- 1	7	0	0	.185	.339
2014	Salt Lake	.285	80	302	55	86	18	4	7	33	3	4	5	28	63	5	1	.351	.791
35	Indianapolis	.297	10	37	6	11	- 1	0	0	9	0	1	1	6	6	0	0	.400	.724
2015	TEXAS	.195	14	41	6	8	1	0	2	5	1	0	1	2	16	1	0	.250	.616
	Round Rock	.247	103	369	51	91	23	3	14	44	0	6	7	53	82	5	1	.347	.786
2016	Toledo	.162	15	37	5	6	1	0	0	2	0	0	2	5	12	1	0	.295	.484
	Rochester	.235	82	281	33	66	13	2	11	42	2	2	7	26	59	1	2	.313	.726
Minor	League Totals	.264	895	3173	517	838	175	29	90	425	35	36	82	390	680	65	24	.356	.779
Major	League Totals	.214	47	117	14	25	- 1	0	2	8	- 1	0	-1	7	38	1	0	.264	.538

		FI	ELD'S CAREE	R FIELDING I	RECORD			
POSITION	PCT	G	P0	A	E	TC	DP	PB
Second Base	.961	24	32	42	3	77	5	
Shortstop	.986	21	22	50	1	73	8	-
Third Base	1.000	3	1	2	0	3	0	182
Outfield	1.000	-1	1	0	0	= 1	0	
Totals	.974	49	56	94	4	154	13	

Vic Power Ted Uhlaender	5th	Dailey	Cleveland	6-0	8-(
Ted Uhlaender	011			0.0	0-1
	8th	Stigman	Boston	7-2	7-:
John Roseboro	4th	Clark	at California	4-0	6-
Rod Carew	5th	Nelson	at Kansas City	3-2	3-
Rod Carew	7th	Wilhelm	California	5-5	6-
Rod Carew	5th	Brandon	Seattle	5-0	6
Cesar Tovar *	3rd	Lolich	Detroit	2-1	2-
Rod Carew *	3rd	Lolich	Detroit	1-2	2-
Rod Carew	8th	McDaniel	New York-AL	4-2	4-
Rod Carew	1st	Murphy	California	2-0	8-
Rod Carew	2nd	Nyman	Chicago-AL	6-2	9-
Cesar Tovar	2nd	Kekich	New York-AL	6-0	8-:
Rod Carew	1st	Kline	at New York-AL	1-0	7-:
Rod Carew #	10th	Farmer	Cleveland	5-4	5-4 (10 inn.
Jim Nettles	4th	Hunter	Oakland	4-2	4-
Rod Carew	3rd	Broberg	at Texas	2-0	4-1
Rod Carew	1st	Perry	Cleveland	1-0	3-
Rod Carew	1st	Norris	Oakland	1-0	5
Rod Carew	1st	Augustine	Milwaukee	1-2	10-
Rod Carew	4th	Hinds	Milwaukee	7-3	10-
Dan Gladden	7th	Wells	Toronto	5-2	6-
Dan Gladden	7th	Petry	at California	3-2	6-
Rich Becker	5th	Juden	at Cleveland	2-0	6-
	Rod Carew Rod Carew Cesar Tovar * Rod Carew * Rod Carew Rod Carew	Rod Carew 7th Rod Carew 5th Cesar Tovar * 3rd Rod Carew 8th Rod Carew 1st Rod Carew 2nd Cesar Tovar 2nd Rod Carew 2nd Cesar Tovar 2nd Rod Carew 1st Rod Carew 4th Dan Gladden 7th	Rod Carew 7th Wilhelm Rod Carew 5th Brandon Casar Tovar* 3rd Lolich Rod Carew 8th McDaniel Rod Carew 1st Murphy Rod Carew 2nd Nyman Cesar Tovar 2nd Kekich Rod Carew 1st Kline Rod Carew 1st Kline Rod Carew 1st Kline Rod Carew 3rd Rod Carew 1st Kline Rod Carew 1st Kline Rod Carew 1st Kline Rod Carew 1st Farmer Jim Nettles 4th Hunter Rod Carew 3rd Broberg Rod Carew 1st Perry Rod Carew 1st Norris Rod Carew 1st Norris Rod Carew 1st Augustine Rod Carew 4th Hinds Dan Gladden 7th Wells	Rod Carew 7th Wilhelm California Rod Carew 5th Brandon Seattle Cesar Tovar * 3rd Lolich Detroit Rod Carew * 3rd Lolich Detroit Rod Carew 8th McDaniel New York-AL Rod Carew 1st Murphy California Rod Carew 2nd Nyman Chicago-AL Cesar Tovar 2nd Kekich New York-AL Rod Carew 1st Kline at New York-AL Rod Carew 1st Kline Cesar Tovar Rod Carew 1st Kline Toward Ceveland Jim Nettles 4th Hunter Oakland Rod Carew 3rd Broberg at Texas Rod Carew 1st Norris Oakland Rod Carew 1st Augustine Milwaukee Rod Carew 4th Hinds Milwaukee Dan Gladden 7th Wells Toronto	Rod Carew 7th Wilhelm California 5-5 Rod Carew 5th Brandon Seattle 5-0 Cesar Tovar* 3rd Lolich Detroit 2-1 Rod Carew* 3rd Lolich Detroit 1-2 Rod Carew 8th McDaniel New York-AL 4-2 Rod Carew 1st Murphy California 2-0 Rod Carew 2nd Nyman Chicago-AL 6-2 Cesar Tovar 2nd Kekich New York-AL 6-0 Rod Carew 1st Kline at New York-AL 1-0 Rod Carew# 10th Farmer Cleveland 5-4 Jim Nettles 4th Hunter Oakland 4-2 Rod Carew 1st Perry Cleveland 1-0 Rod Carew 1st Norris Oakland 1-0 Rod Carew 1st Augustine Milwaukee 1-2 Rod Carew 4th Hinds



MITCH GARVER

HEIGHT/WEIGHT: 6-1/220 BATS/THROWS: R/R

BORN: 1/15/91 in Albuquerque, NM

OPENING DAY AGE: 26
RESIDES: Albuquerque, NM

ACQUIRED: 9th round, 2013 First-Year Player Draft

M.L. SERVICE: None

CONTRACT STATUS: Signed thru 2017



CATCHER

43

@MITCHGARVER

PERSONAL: Mitchell Lynn Garver...2009 graduate of La Cueva (NM) High School...attended University of New Mexico for four years from 2010-13... hit .351 (284-for-809) with 66 doubles, 11 triples, 18 home runs, 167 RBI and 175 runs scored in 211 career games for Lobos...Honorable Mention catcher on 2013 Louisville Slugger/CollegeBaseballInsider.com team.

2016

- * Was an invite to Twins spring training for second straight season; reassigned to minor league camp March 18 and began season with Double-A Chattanooga.
- Placed on 7-day disabled list May 12 with concussion-like symptoms; reinstated May 25.
- * Named Southern League Midseason All-Star.
- Named Twins minor league Player of the Week July 9, hitting .455 (10-for-22) with four doubles, one home run, five RBI, seven runs scored and six walks in six games for the Lookouts.
- * Promoted to Triple-A Rochester August 9.
- Combined to hit .270 (117-for-434) with 30 doubles, 12 home runs, 74 RBI, 50 runs scored and 50 walks in 117 games between Chattanooga and Rochester...caught 60 games and played 16 games at first base.
- * Added to Twins 40-man roster November 18.
- Played 19 games for Surprise in the Arizona Fall League, hitting .229 (16-for-70) with four doubles, four home runs and 14 RBI...named to AFL's Top Prospect Team.
- * Named 17th best prospect in Twins system by Baseball America, entering 2017.

2015: Was an invite to Twins spring training; reassigned to minor league camp March 15 and spent entire season with Single-A Ft. Myers...hit .330 (29-for-88) with eight doubles and 10 RBI in 24 June games...hit safely in season-high 10 straight games August 5-15, hitting .400 (14-for-35) with three doubles, one triple, one home run, eight RBI and eight walks in that span...led Miracle in doubles (24), RBI (58), total bases (144) and walks (69), and ranked third in hits (106) and runs (46)...led Florida State League in walks (69) and ranked seventh in on-base percentage (.356)...hit .282 (37-for-131) against left-handed pitching and .228 (69-for-302) against right-handed pitching for the Miracle...played 77 games (75 starts) at catcher for the Miracle, 14 games at first base (all starts) and 34 games as designated hitter...played for Scottsdale in the Arizona Fall League, hitting .317 (13-for-41) with five doubles, one home run and nine RBI in 12 games.

2014: Spent entire season with Single-A Cedar Rapids...named Twins minor league Player of the Week April 11, hitting .400 (8-for-20) with three doubles, four home runs, six RBI, five walks and six runs scored in seven games...named Twins minor league Player of the Month for April, hitting .321 (25-for-78) with seven doubles, five home runs, 16 RBI, 13 runs scored and 11 walks in 23 games...hit safely in season-high 10 straight games May 25-June 4, hitting .436 (17-for-39) in that time...reached base safely via hit or walk in 28 straight games May 21-June 22, posting a .458 on-base percentage in that time...had first professional three-homer game July 21 vs. Ft. Wayne, including season-high five RBI...named Twins minor league Player of the Month for August, hitting .308 (28-for-91) with nine doubles, one home run, 13 RBI and 20 walks in 26 August games...hit .323 (31-for-96) against left-handed pitching and .290 (97-for-334) against right-handed pitching...named Midwest League Postseason All-Star..ranked fourth in the Midwest League in batting average (.298)...named catcher on Midwest League All-Star Team by Baseball America... was named catcher on Twins MiLB.com organizational All-Star team.

2013: Began professional career with Rookie Elizabethton...led E-Twins in doubles (15) and tied for team lead in RBI (30)...tied for fourth in the Appalachian League in doubles.

PROFESSIONAL: Selected by Twins in ninth round of 2013 First-Year Player Draft; signed by scout Ted Williams.

						GARV	/ER'5	HATT	ING .	RECO	RD								
YEAR	CLUB	AVG	G	AB	R	Н	2B	3B	HR	RBI	SH	SF	HBP	BB	SO	SB	CS	OBP	OPS
2013	Elizabethton	.243	56	202	16	49	15	2	2	30	1	1	2	19	31	0	0	.313	.679
2014	Cedar Rapids	.298	120	430	65	128	29	1	16	79	0	1	12	61	65	7	5	.399	.880
2015	Ft. Myers	.245	127	433	46	106	24	1	4	58	0	8	10	69	82	5	3	.356	.689
2016	Chattanooga	.257	95	358	44	92	25	0	11	66	0	5	1	43	86	1	3	.334	.753
	Rochester	.329	22	76	6	25	5	0	1	8	0	1	0	7	21	0	0	.381	.815
Minor	League Totals	.267	420	1499	177	400	98	4	34	241	1	16	25	199	285	13	11	.359	.764





HEIGHT/WEIGHT: 6-6/216 BATS/THROWS: R/R

BORN: 10/23/87 in Greenfield, IN

OPENING DAY AGE: 29 RESIDES: Ft. Myers, FL

ACQUIRED: 1st round (22nd overall), 2009 First-Year Player Draft

M.L. SERVICE: 3 years, 56 days
CONTRACT STATUS: Signed thru 2017



RIGHT-HANDED PITCHER

44

PERSONAL: Kyle Benjamin Gibson...wife, Elizabeth (Straatmann)... daughter, Hayden Leigh (3/6/14)...2006 graduate of Greenfield-Central High School in Greenfield, IN...was a Louisville Slugger preseason All-American in 2006...named Hancock County Player of the Year...named Hoosier Heritage Conference Player of the Year...was a two-time Indianapolis Star All-East team selection... attended University of Missouri in Columbia, MO and was a communications major...went 28-10, 3.66 ERA (261.0 IP, 106 ER) with 61 walks, 304 strikeouts and seven complete games in 63 career games (29 starts) for the Tigers...participates annually in Twins Winter Caravan...is involved with Cheerful Givers, an

2016 SINGLE-GAME HIGHS

IP: 9.0, 8/17 at ATL

S0: 8, 9/29 at KC

Win-Streak: 2, 2x, last 7/22-8/7

Low-Hit: 8, 8/17 at ATL

Low-Hit: 8, 8/17 at ATL

CAREER SINGLE-GAME HIGHS

 IP: 9.0, 8/17/16 at ATL
 Walks: 5, 3x, last 4/6/16 at BAL

 S0: 9, 2x, last 9/30/15 at CLE
 CG: 2, last 8/17/16 at ATL

 Win-Streak: 4, 6/27-7/12/15
 Low-Hit: 8, 8/17/16 at ATL

association that supports helping children in need, providing gifts to disadvantaged children...annually hosts a fantasy football league to benefit various charities including the Twins Community Fund and Big League Impact.

CAREER HIGHLIGHTS: Since the start of 2014 has induced 70 ground ball double plays, second most in baseball...had a 2.35 ground ball-per-fly ball ratio 2014-15, which was third best in the AL...was awarded the 2015 Joseph W. Haynes Award for Twins Pitcher of the Year as voted on by the Twin Cities Chapter of the BBWAA after leading the Twins in innings pitched (194.2); starts (32), strikeouts (145) and quality starts (17)... recorded double-digit win totals twice in career (13 in 2014 and 11 in 2015)...since start of 2014, leads Twins staff in innings pitched (521.1) and starts (88)...2010 recipient of ninth annual Jim Rantz Award, given to Twins minor league Pitcher of the Year.

2016:

- * Made third career Opening Day roster and was club's number two starter.
- Placed on 15-day disabled list April 26 with a right shoulder strain; made three starts between Single-A Ft. Myers and Triple-A Rochester and was returned from rehab assignment and reinstated June 10.
- Recorded first win of season June 28 at Chicago-AL, pitching 7.0 shutout innings, snapping five-game losing streak to start season.
- Set season-high and tied career-high with 8.0 innings pitched July 22 at Boston, allowing just one run on two hits and earned the win; only run allaowed was Mookie Betts' leadoff homer.
- Pitched second career complete game August 17 at Atlanta, allowing three runs on eight hits with three walks and six strikeouts; made five plate appearances (0-for-4, walk, run), tying a Twins record and most for a Twins pitcher since Johan Santana June 19, 2007 at New York-NL.
- * Set season-high with eight strikeouts (6.1 IP) in final start September 29 at Kansas City.
- Pitched 5.0-plus innings in 23 starts, 6.0-plus in 12 starts and 7.0-plus in five starts.
- * Held right-handed batters to a .273 (84-for-308) batting average and left-handed batters to a .326 (91-for-279) average.
- * Induced 21 ground ball double plays, tied for fifth most in the AL.
- Ranked second on Twins staff in innings pitched (147.1), and third in starts (25) and strikeouts (104), and tied for third in wins (6).

2015: Made second career Opening Day roster and was club's third starter...posted a 20.0-inning scoreless streak April 26-May 12, tied for 10th longest in AL in 2015...posted a 19.2-scoreless inning streak September 8-19, the 14th longest in the AL...was only pitcher in baseball to post multiple scoreless inning streaks of 19.2-or-longer...posted a 2.85 ERA (113.2 IP, 36 ER) in 18 starts pre-All-Star break, the fourth lowest ERA for a Twins starter since 1992 (minimum 80.0 innings pitched), trailing francisco Liriano (1.83 in 2006), Johan Santana (2.75 in 2007) and Brad Radke (2.77 in 1998)...ranked fourth in baseball in groundball double plays induced (27) and ranked second on club, trailing Mike Pelfrey (29)... also ranked fourth in baseball in groundball-doubleplays-per-9.0 IP (1.25) and 10th in ground ball-per-Ify ball ratio (2.37)...led Twins in innings pitched (194.2), starts (32), strikeouts (145), quality starts (17) and tied with Phil Hughes for most wins (11)...pitched 6.0-plus innings in 20 starts and 7.0-plus in 10 starts...given Joseph W. Haynes Award for Twins Pitcher of the Year as voted on by the Twin Cities Chapter of the BBWAA.

2014: Made first career Opening Day as the club's fifth starter...won each of first three starts becoming the first Twin since Livan Hernandez (2008) to make the Twins starting rotation and start the season with three straight victories...pitched 8.0 shutout innings April 17 vs. Toronto (Game 1), which lowered his ERA to 0.93...according to Elias Sports Bureau, since the original Washington Senators relocated to Minnesota in 1961, the only other Twins pitchers to win their first three starts of a season while posting an ERA below 1.00 were Bill Krueger in 1992 (0.75 ERA) and Francisco Liriano in 2006 (0.56 ERA)...recorded first major league hit in fourth career at-bat June 2 at Milwaukee, singling off Matt Garza...posted a 22.0

scoreless inning streak June 2-18, the fifth longest in club history for a starter (Elias); fifth longest for an AL starter in 2014...ranked second on Twins staff in wins (13), starts (31), innings pitched (179.1) and third in strikeouts (107)...allowed just 12 home runs, tied for third fewest in the AL (minimum 170.0 innings pitched) and tied for sixth fewest in baseball...posted a 0.60 home run-per-9.0 innings pitched ratio, the seventh lowest in the AL...posted a ground ball percentage of 55.8%, the fifth highest in the AL...posted a 2.32 groundball-per-flyball ratio, the fourth highest in the AL...posted an ERA of 1.31 (96.0 IP, 14 ER) in his 13 wins and 8.10 ERA (83.1 IP, 75 ER) in his 12 losses...pitched 6.0-plus innings in 20 of his 31 sta http://www.iheartradio.com/cc-common/widget/detail.html?wid=7558 ts and 7.0-plus in 13 starts.

2013: Pitched in Twins major league spring training for the first time in his career and was optioned March 14...named Twins minor league Pitcher of the Week May 12 after pitching a complete game shutout May 8 at Toledo, allowing four hits, with two walks and eight strikeouts, earning the win...recalled by Minnesota June 25...at the time of his promotion, ranked first among International League pitchers in shutouts (2), tied for third in wins (7) and strikeouts (79), fourth in innings pitched (92.2), sixth in WHIP (1.14), and eighth in ERA (3.01)...made major league debut June 29 vs. Kansas City, allowing two runs on eight hits in 6.0 innings pitched with no walks and five strikeouts, earning the win...according to Elias, the win and five strikeouts made him just the third Twin to win his major league debut while striking out five-or-more batters, the others being Bert Blyleven in 1970 at RFK Stadium against Washington and Darrell Jackson in 1978 at Metropolitan Stadium against Detroit; they each had seven strikeouts...with the win, he became the 10th Twin to win in his debut as starter, first since Anthony Swarzak May 23, 2009 vs. Milwaukee...named right-handed starter on MilB.com Twins organizational All-Star team.

2012: Made first start with GCL Twins July 10 vs. GCL Red Sox while on rehab assignment after recovering from "Tommy John" surgery on right elbow...pitched for Peoria Javelinas in the Arizona Fall League, going 3-2, 5.40 ERA (23.1 IP, 14 ER) with eight walks and 28 strikeouts in six starts...named Arizona Fall League Pitcher of the Week for Week 2, going 1-0, allowing six hits and one run with eight strikeouts and no walks in 5.0 innings...named to AFL's Top Prospect team and was ranked fourth best prospect in the AFL by Baseball America...ranked fourth best prospect and best slider in the Twins system by Baseball America entering the 2013 season...added to the Twins 40-man roster in November.

2011: Named International League Pitcher of the Week May 23-29 after going 2-0, 1.42 ERA with 18 strikeouts in 12.2 innings...selected to the All-Star Futures Game at Chase Field in Arizona, tossing 1.1 innings while giving up two hits and no runs...placed on disabled list August 2 with an injury to right arm, ending his season...had "Tommy John" surgery on right elbow September 7...ranked eighth best prospect and best slider in the Twins minor league system by Baseball America entering the 2012 season.

2010: Named Twins minor league Player of the Week May 1 after going 1-0 with one run allowed, five hits, five walks and 10 strikeouts in two starts (14.0 IP)...also earned Florida State League Pitcher of the Week honors May 3...named Twins minor league Pitcher of the Month for May, going 5-0, 1.62 ERA (39.0 IP, 7 ER) with 10 walks and 35 strikeouts in six starts between Ft. Myers and New Britain...named to the Eastern League All-Star team, representing the Eastern Division, pitching 1.0 scoreless inning...disabled for remainder of season with a left ankle sprain August 26...recipient of ninth annual Jim Rantz Award, given to Twins minor league Pitcher of the Year...ranked top prospect, as well as best slider and best change-up, in the Twins organization by Baseball America entering the 2011 season; also ranked 34th best prospect in baseball by Baseball America's top 100 pre-2011 rankings...named to Mil.B.com's 2010 Twins organizational All-Star team.


2009: Ranked third best prospect and best slider in the Twins system by Baseball America entering 2010...also ranked 61st on Baseball America's top 100 pre-2010 rankings.

AMATEUR CAREER: Named to the All-Big 12 honorable mention team in 2007 and 2008 and All-Big 12 First-Team in 2009 while playing at University of Missouri...tied school record for strikeouts in a season (131) in 2009...went 11-3, 3.21 ERA (106.2 IP, 38 ER) and tossed five complete games in 2009...named Baseball America All-America All-America and Education of 2007...named Golden Spikes Award semifinalist in 2009...named to USA Baseball Collegiate national team following the 2008 season and led team in wins (5)...earned the win for USA in 1-0 victory over Japan in the 2007 FISU World Championships gold medal game.

PROFESSIONAL: Selected by Twins in first round (22nd overall) of 2009 First-Year Player Draft; signed by scout J.R. DiMercurio...originally selected by Phillies in 36th round of 2006 First-Year Player Draft, but did not sign.

						GIBS	ON'S	PIT	CHING	RECO	RD								
YEAR	CLUB	W-L	ERA	G	GS	CG	SH	SV	IP	Н	R	ER	HR	НВ	BB	SO	WP	K/9	BAA
2010	Ft. Myers	4-1	1.87	7	7	1	1	0	43.1	33	11	9	2	2	12	40	2	8.3	.213
10.50	New Britain	7-5	3.68	16	16	1	0	0	93.0	91	39	38	5	4	22	77	3	7.5	.259
10000	Rochester	0-0	1.72	3	3	0	0	0	15.2	12	5	3	0	1	5	9	1	5.2	.214
2011	Rochester	3-8	4.81	18	18	0	0	0	95.1	109	57	51	11	1	27	91	5	8.6	.282
2012	GCL Twins	0-0	2.45	9	7	0	0	0	14.2	9	4	4	1	0	4	16	1	9.8	.176
	Ft. Myers	0-0	2.57	2	2	0	0	0	7.0	6	2	2	1	1	1	7	0	9.0	.231
	Rochester	0-2	9.45	2	2	0	0	0	6.2	11	7	7	1	0	1	10	0	13.5	.367
2013	MINNESOTA	2-4	6.53	10	10	0	0	0	51.0	69	38	37	7	5	20	29	4	5.1	.327
	Rochester	7-5	2.92	17	17	2	2	0	101.2	85	36	33	5	0	33	87	3	7.7	.227
2014	MINNESOTA	13-12	4.47	31	31	0	0	0	179.1	178	91	89	12	2	57	107	11	5.4	.258
2015	MINNESOTA	11-11	3.84	32	32	1	0	0	194.2	186	88	83	18	7	65	145	7	6.7	.252
2016	Ft. Myers	0-0	0.96	2	2	0	0	0	9.1	9	1	1	0	0	1	8	1	7.7	.273
	Rochester	1-0	1.50	1	1	0	0	0	6.0	7	2	1	0	0	3	2	0	3.0	.292
	MINNESOTA	6-11	5.07	25	25	1	0	0	147.1	175	89	83	20	4	55	104	9	6.4	.298
Minor	League Totals	22-21	3.42	77	75	4	3	0	392.2	372	164	149	26	9	109	347	16	8.0	.250
	League Totals	32-38	4.59	98	98	2	0	0	572.1	608	306	292	57	18	197	385	31	6.1	.273
		200			GIBS	SON'S	CAR		FIELD	ING R	ECO	10			-		14.0	3300	

POSITION	PCT	G	3.3	P	0	280	A	N.E.	E			TC		DP			PB
Pitcher	.993	98	1055	5	9		85		1			145		8			
			GIB	ON'S	CAR	EER I	АШ	NG R	ECOR								
BATTING	2	AVG	AB	R	Н	2B	3B	HR	RBI	SH	SF	HBP	BB	SO	SB	OBP	OPS
Career	Contract to the	125	- 16	2.1	2	0	0	0	0	0	0	0	1	q	0	176	301



CHRIS GIMENEZ

HEIGHT/WEIGHT: 6-2/230 BATS/THROWS: R/R BORN: 12/27/82 in Gilroy, CA OPENING DAY AGE: 34 RESIDES: Reno. NV

ACQUIRED: Signed as minor league free agent, 1/12/16

M.L. SERVICE: 4 years, 163 days CONTRACT STATUS: Signed thru 2017

NON-ROSTER INVITE

RRI- 3 8/5 at NYY

Hits: 4, 5/22/14 at DET

RBI: 4, 8/27/10 vs. KC

Hit-Streak: 8, 5/22-6/6/14

WALK-OFF HITS

None

Hits: 2, 5x, last 8/13 vs, LAA

Hit-Streak: 3, 4x, last 8/29-9/4

2016 SINGLE-GAME HIGHS

CAREER SINGLE-GAME HIGHS

GS- - -

SB: - -



CATCHER

38

HR: 1. 4x. last 8/23 at OAK

HR: 1, 15x, last 8/23/16 at OAK

MULTI-HOMER GAMES

None

SB: 2, 8/4/15 vs. HOU

PERSONAL: Christopher Paul Gimenez...wife, Kellie...sons, Jace (11/15/11) and Jaxon (8/31/14)...2001 graduate of Gilroy (CA) High School where he played baseball and basketball...played baseball for three seasons at the University of Nevada-Reno...named 1st-team All-WAC in 2003 as a sophomore and 2nd-team All-WAC in 2004 as a junior...his wife played volleyball at Nevada-Reno.

2016

- Spent spring training with Texas and missed time late in camp with a left ankle injury that eventually turned into a staph infection that required surgery and one-week hospital stay in early April.
- Began season on 15-day disabled list...went on rehab assignment at Double-A Frisco.
- Designated for assignment by Texas May 3 and traded to Cleveland in exchange for cash May 4; assigned to Indians roster.
- Returned to Cleveland organization for the third time in career, serving in a back-up catcher role when Roberto Perez was suffering a thumb injury in early May and when Yan Gomes was suffering a shoulder injury in mid-July.
- Made second and third career pitching appearances: July 3 at Toronto allowing four runs on four hits in 2.0 innings pitched and August 27
 at Texas, pitching 1.0 scoreless inning.
- * Set career-high with three walks August 30 vs. Minnesota.
- * Made first career start at third base September 27 at Detroit, following the club's division clinch the night before.
- Played 59 games (42 starts) at catcher as the Indians went 22-20 (.524) in his starts...threw out 4 of 21 runners (19%) attempting to steal.
- * Was on Indians postseason roster but did not appear.

2015: Was a non-roster invite to Rangers spring training...began season with Triple-A Round Rock (Texas)...placed on disabled list May 22 with a left groin straight; reinstated May 30 with left groin strain had contract purchased by Texas July 31...hit first career major league triple September 25 at Houston...started 32 regular season games at catcher with Texas going 25-7 in those games...had a 3.32 catchers ERA, second lowest in the AL among catchers with at least 35 games...made starts at catcher (24), first base (19), designated hitter (13), third base (8), and rightfield (3)...set career-highs in runs (19), total bases (48), home runs (5), and RBI (14)...started two games in ALDS vs. Toronto going 1-for-6 in Game 2 and 1-for-2 in Game 5.

2014: Spent spring training with Oakland before being claimed off waivers by Texas March 28...on Texas roster for Opening Day March 31 but did not play and was designated for assignment April 1...cleared waivers April 3 and was granted free agency April 5 before re-signed to a minor league contract April 10...had contract purchased by Texas May 20...pitched a scoreless in hinning July 10 vs. Los Angeles-AL...placed on Paternity List August 4-6..designated for assignment again August 7 and outrighted to minor leagues August 9..traded to Cleveland August 23...placed on Paternity List again August 29-31...combined to hit .241 (28-for-116) with 11 RBI in 42 games between Texas and Cleveland.

2013: Spent entire season at Triple-A Durham (Tampa Bay)...threw out 10-of-40 (25.0%) attempted base stealers...placed on 7-day disabled list May 28 with sprained left hand; reinstated June 15...recalled by Tampa Bay September 1 and played in four games in September...on Tampa Bay's roster for AL Wild Card Game October 2, at Cleveland but did not play.

2012: Spent majority of season at Durham (Tampa Bay)...spent two stints with Ray: April 15-May 28 and September 1-end of season...started 31 games at catcher in two stints with the Rays...started the final 5 games of the season and hit .500 (7-for-14), hitting safely in each game.

2011: Was assigned to Triple-A Tacoma at the end of spring training but did not appear in any games before having contract selected by Seattle April 10...spent entire season with Seattle but placed on 15-day disabled list June 29 with left oblique strain; reinstated September 1...made starts with Seattle at catcher (17), first base (2), and leftfield (1).

2010: Began season on Triple-A Columbus (Cleveland), playing in 55 games...recalled by the Indians July 10 and started 19 games at catcher... threw out 9 of 32 runners attempting to steal...hit only home run August 27 vs. Kansas City.

2009: Began season with Triple-A Columbus...recalled by Cleveland May 31...made major league debut as defensive replacement at first base June 3 at Minnesota...recorded first career hit and home run June 4 at Minnesota off Scott Baker...also homered in next game June 7 at Chicago-AL.

2008: Combined to hit .304 with nine homers and 45 RBI in 109 games with Double-A Akron and Triple-A Buffalo...produced the second highest average among Cleveland full-season minor leaguers...among the Eastern League leaders with a .339 average when promoted to Buffalo June 19.

2007: Combined to hit .264 with 26 homers and 80 RBI in 138 games at Single-A Kinston and Double-A Akron (Cleveland)...ranked second in the Indians farm system in homers and slugging (.526)...tied for 3rd in the Carolina League in homers (20) at Kinston...named a CL midseason All-Star and won the league's All-Star Home Run Derby...played for both Surprise and Scottsdale in the Arizona Fall League.

2006: Moved to catcher (62 games) at Single-A Lake County...led South Atlantic League in hit by pitches (26)...named SAL Batter of the Week July 16.

2005: Made starts at third base (46), leftfield (36), first base (20), and rightfield (2) at Single-A Lake County...led the South Atlantic League in hit by pitches (25).

2004: Made professional debut at Mahoning Valley (Short-A)...led the New York-Penn League in total bases (137), slugging (.527), doubles (23) and extra base hits (36), ranked 2nd in OBP (.419), was 4th in HR (10) and placed 5th in hits (78)...named a NYPL postseason All-Star

PROFESSIONAL: Selected by Cleveland in the 19th round of 2004 First-Year Player Draft signed by scout Don Lyle...originally selected by Colorado in 34th round of 2001 First-Year Player Draft.

						GIME	NEZ'S	BAT	TING	RECO	RD				0.000000			COLUMN	
YEAR	CLUB	AVG	G	AB	R	H	2B	3B	HR	RBI	SH	SF	HBP	BB	SO	SB	CS	OBP	OPS
2004	Mahoning Valley	.300	71	260	40	78	23	3	10	38	1	1	24	30	62	2	2	.419	.946
2005	Lake County	.234	112	384	54	90	24	1	13	66	2	4	25	48	90	. 4	3	.354	.758
2006	Lake County	.255	91	329	55	84	25	1	11	40	1	5	26	33	72	6	8	.364	.802
2007	Akron	.221	30	113	20	25	6	0	6	12	0	0	1	9	31	1	0	.285	.719
	Kinston	.283	83	269	56	76	14	1	20	54	2	3	8	50	55	3	2	.406	.971
2008	Akron	.339	55	177	46	60	15	1	6	26	1	2	1	52	33	0	1	.487	1.024
	Buffalo	.272	54	195	23	53	9	1	3	19	3	4	4	23	60	2	1	.354	.728
2009	Columbus	.235	39	136	20	32	8	0	6	15	2	1	3	15	40	0	0	.323	.749
	CLEVELAND	.144	45	111	12	16	2	0	3	7	1	1	0	17	36	1	1	.256	.499
2010	Columbus	.276	55	196	32	54	10	0	9	32	2	1	0	20	38	1	1	.341	.805
	CLEVELAND	.190	28	58	6	11	5	0	1	8	1	0	0	8	22	0	0	.288	.616
2011	Tacoma	.265	13	49	8	13	1	0	1	4	0	0	0	7	13	0	1	.357	.704
	SEATTLE	.203	24	59	6	12	1	0	1	6	0	1	0	10	13	0	1	.314	.585
2012	Durham	.310	71	261	39	81	15	0	10	49	0	4	3	33	57	0	3	.389	.872
	TAMPA BAY	.260	42	100	10	26	4	0	1	9	1	0	0	8	24	0	0	.315	.645
2013	Durham	.224	95	308	43	69	16	- 0	3	22	4	2	4	57	63	1	1	.350	.655
	TAMPA BAY	.333	4	3	0	1	1	0	0	0	0	0	0	1	1	0	0	.500	1.167
2014	TEXAS	.262	33	107	13	28	10	0	0	11	0	0	0	11	26	0	1	.331	.686
	Round Rock	.284	39	134	18	38	4	2	6	22	0	3	0	19	30	0	1	.365	.843
	CLEVELAND	.000	8	9	0	0	0	0	0	0	0	0	0	1	3	0	0	.100	.100
2015	Round Rock	.243	69	247	28	60	10	0	6	33	1	2	3	24	62	2	0	.315	.671
	TEXAS	.255	36	98	19	25	6	- 1	5	14	4	0	1	10	19	2	0	.330	.820
2016	Frisco	.240	7	25	3	6	0	0	1	4	0	0	1	3	8	0	0	.345	.705
	CLEVELAND	.216	67	139	17	30	4	0	4	11	4	. 1	1	10	41	0	0	.272	.603
Minor	League Totals	.266	884	3083	485	819	180	10	111	436	19	32	103	423	714	22	24	.369	.808
Major	League Totals	.218	287	684	83	149	33	1	15	66	11	3	2	76	185	3	3	.297	.632

					GIME	NEZ	S DIV	ISION	SER	IES R	ECOR	0							
YEAR	OPPONENT	AVG	G	AB	R	H	2B	3B	HR	RBI	SH	SF	HBP	BB	SO	SB	CS	OBP	OPS
2015	Toronto	.250	2	8	1	2	0	0	0	0	1	0	0	0	1	0	0	.250	.500
Divisio	n Series Totals	.250	2	8	1	2	0	0	0	0	1 .:	0	0	0	(1)	0	0	.250	.500

		GIM	ENEZ'S CARE	ER FIELDING	RECORD			
POSITION	PCT	G	PO	A	Ε	TC	DP	PB
Catcher	.991	215	1308	90	12	1410	12	9
First Base	.995	36	195	6	1	202	18	
Outfield	1.000	26	30	0	0	30	0	
Third Base	1.000	6	1	3	0	4	1	
Totals	.992	283	1534	99	13	1646	31	9



STEPHEN GONSALVES

HEIGHT/WEIGHT: 6-5/225
BATS/THROWS: L/L
BORN: 7/8/94 in San Diego, CA
OPENING DAY AGE: 22
RESIDES: San Marcos, CA
ACQUIRED: 4th round, 2013 First-Year Player Draft
M.L. SERVICE: None

Mun and a second second

LEFT-HANDED PITCHER

67

@THESGONSALVES

NON-ROSTER INVITE

PERSONAL: Stephen William Gonsalves...2013 graduate of Cathedral Catholic High School in San Diego, CA...went 10-0 with 79 strikeouts in 66.0 innings in junior season...went 6-1, 2.19 ERA in nine starts as a senior...struck out 202 in 174.0 innings in four seasons in high school...pitched a complete game and struck out eight in the CIF San Diego Section Division III championship game in 2012.

2016:

- * Began season with Single-A Ft. Myers.
- Named Twins minor league Pitcher of the Week April 23, making one start against Jupiter, allowing one run on two hits in 7.0 innings pitched with one walk and eight strikeouts.
- * Named Twins minor league Pitcher of the Month in April, going 2-1, 1.44 ERA (25.0 IP, 4 ER) in fours starts for the Miracle.

CONTRACT STATUS: Signed thru 2017

- * Named Florida State League Midseason All-Star.
- * Promoted to Double-A Chattanooga June 22.
- Named Southern League Pitcher of the Week August 21, making one start against Montgomery, pitching 6.0 shutout innings with no hits allowed, two walks and nine strikeouts, earning the win.
- Named Southern League Player of the Month in August, going 4-0, 0.28 ERA (32.2 IP, 1 ER) with 11 walks, 37 strikeouts and one complete game in five starts for the Lookouts...also named Twins minor league Pitcher of the Month.
- * Named to Double-A All-Star team and overall minor league All-Star team by Baseball America.
- * Named left-handed starting pitcher on the Twins Organizational All-Star team by MiLB.com.
- Recipient of the Jim Rantz Award for minor league Pitcher of the Year, after combining to go 13-5, 2.06 ERA (140.0 IP, 32 ER) with 57 walks and 155 strikeouts in 24 starts for Ft. Myers and Chattanooga.
- Played for Surprise in the Arizona Fall League, going 0-2, 8.31 ERA (8.2 IP, 8 ER) with four walks and seven strikeouts in four starts.
- * Named second best prospect and best changeup in Twins system by Baseball America, entering 2017.


2015: Began season with Single-A Cedar Rapids...named Midwest League Pitcher of the Week April 27 after pitching 7.0 innings, allowing one hit and one walk while striking out a career-high 11 on April 23...promoted to Single-A Ft. Myers June 4...pitched first career complete game August 18 vs. Charlotte, allowing one run on four hits in 7.0 innings...finished with second lowest ERA (2.01) in the Twins minor league system... finished second in the Twins minor league system in the Start early as a ninth best prospect in the Twins system by Baseball America following the season...named left-handed starting pitcher on the Twins Organizational All-Star team by MiLB.com.

2014: Began season with Rookie-Elizabethton before being promoted to Single-A Cedar Rapids July 25...named Twins minor league Player of the Week August 15 after pitching a 7.0-inning shutout, allowing three hits, no walks with five strikeouts...named 14th best prospect in the Twins system by Baseball America entering 2015.

2013: Began professional career with GCL Twins allowing just one run in 14.1 innings...transferred to Rookie-Elizabethton August 4 and made three starts, striking out 21 and walking four...named the 13th best prospect in the Twins system by Baseball America entering 2014.

PROFESSIONAL: Selected by Twins in fourth round of 2013 First-Year Player Draft; signed by scout John Leavitt.

					G	ONS/	NV:	S' PI	TCHIN	REC	ORD								
YEAR	CLUB	W-L	ERA	G	GS	CG	SH	SV	IP	Н	R	ER	HR	НВ	BB	SO	WP	K/9	BAA
2013	GCL Twins	1-0	0.63	5	2	0	0	0	14.1	8	1	1	0	0	7	18	0	11.3	.163
	Elizabethton	1-1	1.29	3	3	0	0	0	14.0	10	2	2	0	0	4	21	2	13.5	.200
2014	Elizabethton	2-0	2.79	6	6	0	0	0	29.0	23	12	9	1	1	10	26	1	8.1	.225
	Cedar Rapids	2-3	3.19	8	8	0	0	0	36.2	31	17	13	1	2	11	44	1	10.8	.228
2015	Cedar Rapids	6-1	1.15	9	9	0	0	0	55.0	29	8	7	2	4	15	77	2	12.6	.154
2	Ft. Myers	7-2	2.61	15	15	1	0	0	79.1	66	26	23	2	1	38	55	7	6.2	.225
2016	Ft. Myers	5-4	2.33	11	11	1	0	0	65.2	43	19	17	2	0	20	66	4	9.0	.188
	Chattanooga	8-1	1.82	13	13	1	0	0	74.1	43	17	15	1	4	37	89	5	10.8	.171
Minor	League Totals	32-12	2.13	70	67	3	0	0	368.1	253	102	87	9	12	142	396	22	9.7	.195



BENGIE Gonzalez

HEIGHT/WEIGHT: 5-11/160 BATS/THROWS: S/R

BORN: 1/16/90 in Caguas, PR

OPENING DAY AGE: 27
RESIDES: Caguas, PR

ACQUIRED: Signed as minor league free agent, 12/13/16

NON-ROSTER INVITE

M.L. SERVICE: None

CONTRACT STATUS: Signed thru 2017

ETHORIE CONTRACTOR

INFIELDER

68

PERSONAL: Benjamin A. Gonzalez...attended Puerto Rico Baseball Academy High School. 2016:

- * Spent season with Double-A Jackson in Seattle's organization.
- # Hit .323 (31-for-96) with six doubles, two triples, one home run, 15 RBI, 14 walks and 21 runs scored in 28 May games.
- # Hit .289 (35-for-121) against left-handed pitching and .265 (101-for-381) against right-handed pitching.
- * Played exclusively at shortstop for 129 games, all starts and making just 16 errors.
- Led Jackson in runs scored (78) and doubles (33); second in walks (57) and total bases (194); and third in stolen bases (19), games (129), hits (144) and triples (5).
- Played 22 games with Indios de Mayaguez in Puerto Rican Winter Leagues, hitting .270 (20-for-74) with a .341 on-base percentage in 22 games.
- * Signed minor league contract with Minnesota December 13.
- 2015: Split season between AZL Padres, Single-A Lake Elsinore, Double-A San Antonio and Triple-A El Paso, combining to hit .271 (71-for-262) with 36 runs, 16 doubles, three triples, one home run and 23 RBI in 72 games...placed on 7-day disabled list April 16 with right wrist tendinitis; reinstated June 26...played 17 games for El Paso, hitting .315 (17-for-54) with eight doubles and a .362 on-base percentage.
- 2014: Began season in Pittsburgh organization...outrighted May 2 and traded to San Diego's organization...spent season with Single-A Lake Elsinore, setting career-highs in runs (61), hits (115), doubles (28), RBI (41) and average (.306).
- 2013: Spent entire season with Single-A Bradenton (Pittsburgh) for third straight season...set then-career-highs in doubles (15), runs (55), walks (43) and stolen bases (27).
- 2012: Spent second full season with Single-A Bradenton (Pittsburgh)...played 67 games (63 starts) at second base, 21 games (15 starts) at third base and 12 games (11 starts) at shortstop, committing just 14 errors...played with Ponce in Puerto Rican Winter Leagues following season.
- 2011: Spent fourth professional season with Single-A Bradenton (Pittsburgh), hitting .222 (86-for-388) with 12 doubles, one home run and 34 RBI in 120 games...played 120 games (116 starts) at shortstop, his only position of season.
- 2010: Spent season with Single-A West Virginia (Pittsburgh)...hit .292 (59-for-202) with one home run and 24 RBI in final 60 games.
- 2009: Began season with GCL Pirates...promoted to West Virginia in September...combined to hit .287 (49-for-171) with six doubles and 24 runs in 52 games.
- 2008: Made his professional debut with GCL Pirates, appearing in 37 games, recording eight steals in nine attempts.
- PROFESSIONAL: Selected by Pittsburgh in seventh round of 2008 First-Year Player Draft; signed by scouts Joe Salermo and Jose Rosario.

						GONZ	ALEZ'	S BAT	TINE	REC	ORD								
YEAR	CLUB	AVG	G	AB	R	Н	2B	3B	HR	RBI	SH	SF	HBP	BB	SO	SB	CS	OBP	OPS
2008	GCL Pirates	.207	37	121	17	25	2	0	0	14	5	1	1	22	28	8	1	.331	.554
2009	GCL Pirates	.289	49	159	23	46	5	1	0	13	5	1	2	17	33	7	5	.363	.696
	West Virginia	.250	3	12	2	3	1	0	0	1	1	0	0	1	1	0	1	.308	.641
2010	West Virginia Power	.236	122	406	40	96	12	1	1	35	14	2	3	35	71	18	14	.300	.578
2011	Bradenton	.222	120	388	55	86	12	4	1	34	9	7	4	40	88	19	7	.296	.577
2012	Bradenton	.265	99	294	49	78	11	3	. 1	20	9	1	2	27	63	8	8	.330	.663
2013	Bradenton	.232	105	384	55	89	15	3	1	25	9	2	4	43	66	27	13	.314	.608
2014	Lake Elsinore	.306	102	376	61	115	28	3	3	41	11	4	3	45	62	13	7	.381	.801
2015	AZL Padres	.538	4	13	6	7	2	1	0	1	0	0	0	2	1	0	1	.600	1.446
	Lake Elsinore	.125	2	8	0	1	0	0	0	1	0	0	0	0	1	0	0	.125	.250
	El Paso	.315	17	54	6	17	8	1	0	8	3	0	0	4	9	1	0	.362	.862
	San Antonio	.246	49	187	24	46	6	1	1	13	3	1	0	17	24	2	2	.307	.612
2016	Jackson	.271	129	502	78	136	33	5	5	59	2	7	- 1	57	83	19	8	.342	.728
Minor	League Totals	.257	838	2904	416	745	135	23	13	265	71	26	20	310	530	122	67	.330	.662



<mark>niko</mark> Goodrum

HEIGHT/WEIGHT: 6-3/198 BATS/THROWS: S/R BORN: 2/28/92 in Atlanta, GA OPENING DAY AGE: 25 RESIDES: Jonesboro, GA

ACQUIRED: 2nd round pick in 2010 First-Year Player Draft

M.L. SERVICE: None

CONTRACT STATUS: Signed thru 2017



INFIELDER

71



PERSONAL: Cartier Niko Goodrum...2010 graduate of Fayette County (GA) High School.

2016:

- Began season on 7-day disabled list with a right foot sprain; reinstated June 23 and transferred from Double-A Chattanooga to Single-A Ft. Myers.
- Played in six games for the Miracle before being promoted to Chattanooga July 1.
- Placed on 7-day disabled list again July 26 with a right hamstring sprain; reinstated August 2.
- Named Southern League Player of the Week September 4, hitting .500 (15-for-30) with three doubles, one triple, two home runs, eight RBI and three stolen bases in five games.
- © Combined to hit. 275 (57-for-207) with 14 doubles, two triples, seven home runs, 33 RBI, 28 runs scored and nine stolen bases in 55 games between Ft. Myers and Chattanooga.
- Played 29 games for Caribes de Anzoategui in the Venezuelan Winter League, hitting .284 (33-for-116).
- 2015: Began season with Single-A Ft. Myers...transferred to Double-A Chattanooga June 10...finished the season with 29 stolen bases between Ft. Myers and Chattanooga, third most in the Twins minor leagues...played 60 games at third base, 31 games at shortstop, 16 in the outfield and three at first base on the season.
- 2014: Spent season with Single-A Ft. Myers...led Twins minor league system in stolen bases (35) and seventh in walks (58)...rated as having the best infield arm in the Florida State League by Baseball America...named the 29th best prospect in the Twins system by Baseball America entering 2015.
- 2013: Spent season with Single-A Cedar Rapids as the everyday shortstop...named a Midwest League Midseason All-Star...named the 26th best prospect in the Twins system by Baseball America entering 2014.
- 2012: Played season with Rookie-Elizabethton, ranking third on club in RBI (38)...ranked 20th among Twins prospects by MLB.com, entering the 2013 season.
- 2011: Played season with Rookie-Elizabethton...ranked 19th best prospect in Twins organization by Baseball America entering 2012.
- 2010: Began professional career with GCL Twins...ranked as having the best infield arm in the Twins system and 19th best prospect by Baseball America, entering 2011.

PROFESSIONAL: Selected by Twins in second round of 2010 First-Year Player Draft, signed by scout Jack Powell.

						GOOD	RUM'S	BAT	TING	RECO	RD								
YEAR	CLUB	AVG	G	AB	R	Н	2B	3B	HR	RBI	SH	SF	HBP	BB	SO	SB	CS	OBP	OPS
2010	GCL Twins	.161	36	118	10	19	4	0	0	5	0	1	0	9	34	4	2	.219	.414
2011	Elizabethton	.275	59	204	39	56	10	3	2	20	0	1	4	21	56	8	1	.352	.734
2012	Elizabethton	.242	58	227	38	55	12	8	4	38	0	3	1	38	56	6	3	.349	.768
2013	Cedar Rapids	.260	103	385	62	100	22	4	4	45	4	2	4	60	105	20	4	.364	.733
2014	Ft. Myers	.249	122	438	63	109	19	5	3	49	2	4	2	58	99	35	4	.337	.673
2015	Ft. Myers	.220	53	205	24	45	11	1	4	19	0	1	2	32	59	-11	5	.329	.670
	Chattanooga	.244	61	209	33	51	6	5	5	19	0	1	0	28	51	18	4	.332	.724
2016	Ft. Myers	.280	6	25	3	- 7	4	0	1	5	0	0	0	1	7	1	0	.308	.868
3023	Chattanooga	.275	49	182	25	50	10	2	6	28	0	1	2	22	52	8	2	.357	.808
Minor	League Totals	.247	547	1993	297	492	98	28	29	228	6	14	15	269	519	111	25	.339	.707



<mark>nick</mark> Gordon

HEIGHT/WEIGHT: 6-0/175
BATS/THROWS: L/R
BORN: 10/24/95 in Avon Park, FL
OPENING DAY AGE: 21
RESIDES: Winter Garden, FL
ACQUIRED: 1st round (5th overall), 2014 First-Year
Player Draft

ACQUIRED: 1st round (5th overall), 2014 First-Year
Player Draft
M.L. SERVICE: None
CONTRACT STATUS: Signed thru 2017



INFIELDER

83

PERSONAL: Nicholas Chad Gordon...2014 graduate of Olympia (FL) High School)...hit .494 with 10 doubles, two triples, five home runs, 27 RBI and 13 stolen bases as a senior, and .505 with 15 doubles, six triples and 12 stolen bases as a junior...named Gatorade Florida Baseball Player of the Year in 2013 and '14 and named a Perfect Game All-American...rated as fifth best prospect, in the 2014 draft by MLB.com...ranked as the sixth best prospect, and as having the best infield arm, in the 2014 draft by Baseball America...verbally committed to Florida State, but elected to play professional baseball...is the son of three-time All-Star right-handed pitcher Tom "Flash" Gordon and brother of current Marlins infielder Dee Gordon.

NON-ROSTER INVITE

2016

- * Spent entire season with Single-A Ft. Myers.
- Named Twins minor league Player of the Week April 16, hitting .444 (12-for-27) with five doubles, one home run, four RBI, five runs scored and two stolen bases in six games for the Miracle.
- ₱ Placed on 7-day disabled list May 4 with a concussion; reinstated May 11.
- # Hit .315 (108-for-343) against right-handed pitching and .220 (26-for-118) against left-handed pitching.
- * Led Miracle in hits (134), doubles (23), triples (6), RBI (52), total bases (178), runs (56), at-bats (461) and stolen bases (19).
- * Ranked fourth in Florida State League in hits, tied for seventh in triples and 11th in total bases.
- Played 103 games (102 starts) at shortstop for Miracle, two games (both starts) at second base and one game (1 start) at third base, committing 26 total errors.
- * Named Florida State League Mid- and Postseason All-Star.
- * Named shortstop on the Twins Organizational All-Star team by MiLB.com.
- Played in Arizona Fall League for Surprise, hitting .346 (28-for-81) with four doubles, two triples, seven RBI, eight walks and a .481 on-base percentage in 21 games...named to AFL Rising Starts Team and All-Prospect Team.
- * Named top prospect in Twins system by Baseball America, entering 2017.

2015: Spent entire season with Single-A Cedar Rapids...led Kernels in hits (133), runs (79), RBI (58) and doubles (23), and was second in stolen bases (25) and triples (7)...ranked second in Midwest League in runs scored (79)...finished with the fifth most stolen bases in the Twins system and sixth in batting average (.277)...ranked as the fourth best prospect in the Twins system by Baseball America entering 2016...also ranked 53rd best prospect in baseball by Baseball Merica, 91st by MLB.com and 62nd by BaseballProspect.com entering 2016.

2014: Spent first professional season with Rookie-Elizabethton...selected to Appalachian League postseason All-Star team...finished with a .294 batting average, ranking fourth among Twins minor leaguers and eighth in the Twins organization...named sixth best prospect in the Twins system by Baseball America and the 33rd best prospect in baseball by MLB.com entering 2015.

PROFESSIONAL: Selected by Twins in first round (5th overall) in 2014 First-Year Player Draft; signed by scout Brett Dowdy.

GORDON'S BATTING RECORD																			
YEAR	CLUB	AVG	G	AB	R	Н	2B	3B	HR	RBI	SH	SF	HBP	BB	SO	SB	CS	OBP	OPS
2014	Elizabethton	.294	57	235	46	69	6	4	1	28	0	4	5	11	45	11	7	.333	.699
2015	Cedar Rapids	.277	120	481	79	133	23	7	1	58	3	4	6	39	88	25	8	.336	.696
2016	Ft. Myers	.291	116	461	56	134	23	6	3	52	1	0	8	23	87	19	13	.335	.721
Minor	League Totals	.285	293	1177	181	336	52	17	5	138	4	8	19	73	220	55	28	.335	.706



<mark>ZACK</mark> Granite

HEIGHT/WEIGHT: 5-10/175

BORN: 9/17/92 in Staten Island, NY

OPENING DAY AGE: 24
RESIDES: Staten Island, NY

ACQUIRED: 14th round of 2013 First-Year Player Draft

M.L. SERVICE: None

CONTRACT STATUS: Signed thru 2017



OUTFIELDER

66

PERSONAL: Zachary Thomas Granite...2010 graduate of Tottenville High School in Staten Island, NY, the same high school as former Twins pitcher Jason Marquis...named captain for his junior and senior year...was two-time MVP and Advance All-Star...selected to First-Team All-City and chosen to play in the PSAL, CHSAA All-Star game...helped become city champions his senior year with a .360 average, nine RBI and four triples...recorded a .436 average with three RBI, one home run and 14 runs during his junior season...played three seasons for Seton Hall from 2011-13, hitting .299 (189-for-633) with 23 doubles, 10 triples and 53 RBI in 156 career games...named 2013 All-Big East First-Team, 2013 Rawlings/ABCA All-East Region Second-Team and 2012 All-Big East Third-Team...went back to Seton Hall in winter of 2016-17 to earn degree in Criminal Justice.

2016-

- * Spent entire season with Double-A Chattanooga, his first at that level.
- Named Twins minor league Player of the Week August 27, hitting .357 (10-for-28) with two doubles, two RBI, six runs scored and six stolen bases in seven games.
- Recorded at least one stolen base in 41 of 127 games and multiple stolen bases in 11 games, including season-high of four April 20 at Mississippi.
- Played 108 games (107 starts) in centerfield and 18 (all starts) in leftfield.
- Led Lookouts in stolen bases (56), hits (155), runs (86), games (127), triples (8) and total bases (201).
- Ranked tied for first in all of minor league baseball in stolen bases (56)...went 56-for-70 in steal attempts (80%).
- * Named Southern League Postseason All-Star.
- * Named outfielder on the Twins Organizational All-Star team by MiLB.com.
- * Given Sherry Robertson Award as Twins minor league Player of the Year.
- * Added to Twins 40-man roster November 18.
- * Named 18th best prospect, fastest baserunner and best defensive outfielder in Twins system by Baseball America, entering 2017.

2015: Began season with Single-A Cedar Rapids...named Twins minor league Player of the Month for April after hitting .358 (27-for-67) with five doubles, five RBI and 17 runs scored for the Kernels...transferred to Single-A Ft. Myers May 1...had 28 stolen bases on the season, which were fourth most among all Twins minor leaguers...his .266 combined batting average was the ninth best in the Twins system.

2014: Began season with Single-A Cedar Rapids...made three stints on the 7-day disabled list: April 7-June 14 after diving for a ball, July 5-August 1, making a rehab assignment with GCL Twins; and was placed on the 7-day disabled list for the remainder of the season, appearing in four games.

2013: Led Rookie-Elizabethton in at-bats (242), runs (39), hits (69), walks (29) and stolen bases (14)...led Appalachian League in at-bats, was tied for third in hits and stolen bases, tied for fourth in games played (61) and was fifth in runs...named to the Appalachian League Postseason All-Star team.

PROFESSIONAL: Selected by Twins in 14th round of 2013 First-Year Player Draft; signed by scout John Wilson.

						GRAN	ITE'S	BAT	TING	RECO	RD								
YEAR	CLUB	AVG	G	AB	R	H.	2B	3B	HR	RBI	SH	SF	HBP	BB	SO	SB	CS	OBP	OPS
2013	Elizabethton	.285	61	242	39	69	4	5	0	24	2	3	2	29	25	14	7	.362	.705
2014	Cedar Rapids	.291	21	79	9	23	2	2	0	2	1	1	0	4	8	1	4	.321	.688
	GCL Twins	.214	4	14	4	3	0	0	0	0	0	0	0	2	4	3	0	.313	.527
2015	Cedar Rapids	.358	19	67	17	24	5	1	0	5	3	0	1	12	6	7	1	.463	.926
	Ft. Myers	.249	105	381	59	95	10	4	1	26	11	3	5	41	63	21	12	.328	.632
2016	Chattanooga	.295	127	526	86	155	18	8	4	52	8	5	3	42	43	56	14	.347	.729
Minor	League Totals	.282	337	1309	214	369	39	20	5	109	25	12	11	130	149	102	38	.349	.703

SHERRY ROBERTSON	AWARD
TWINS MINOR LEAGUE PL YEAR AWARD WINNERS S	
Zack Granite	2016
Max Kepler	
Kennys Vargas	2014
Byron Buxton	
Oswaldo Arcia	2012
Brian Dozier	2011
Joe Benson	2010
Ben Revere	2009
Ben Revere	2008
Brian Buscher	2007
Alexi Casilla	2006



ROBBIE GROSSMAN

HEIGHT/WEIGHT: 6-0/215 BATS/THROWS: S/L

BORN: 9/16/89 in San Diego, CA OPENING DAY AGE: 27 RESIDES: Houston, TX

ACQUIRED: Signed as minor league free agent, 5/16/16

M.L. SERVICE: 2 years, 61 days CONTRACT STATUS: Signed thru 2017



OUTFIELDER

36

PERSONAL: Robert Edward Grossman...grew up in Cypress, TX and graduated from Cy-Fair High School in 2008...was a Rawlings First-Team All-American in 2008 and a member of the USA Baseball Junior National Team in 2007...also played football as a freshman and sophomore...signed a national letter of intent to play baseball at the University of Texas, but ultimately signed with the Pirates after getting selected by the club in the sixth round of the June 2008 Draft...was ranked by Baseball America as the 49th best prospect in the country entering the draft...has never been placed on the disabled list in his major league career.

2	J16 SINGLE-GAME	HIGHS		
Hits: 4, 9/18 at NYM	H	R: 1, 11x, la	st 9/20 vs. DET	
RBI: 3, 5/20 vs. TOR	GS	S:		
Hit-Streak: 8, 6/29-7/	7 SE	3: 1, 2x, las	t 9/27 at KC	
CAI	REER SINGLE-GAM	E HIGHS		
Hits: 4, 2x, last 9/18/16	at NYM H	R: 1, 22x, las	st 9/20/16 vs. DET	
RBI: 4, 8/23/13 vs. TOI	GS GS	S:		
Hit-Streak: 14, 8/13-2	7/13 SE	3: 2, 5/7/13	vs. LAA	
WALK-OFF HITS		MULTI-HO	MER GAMES	
None		N	lone	

2016

- Was a spring training invite with Cleveland; reassigned to Triple-A Columbus April 6.
- # Hit .256 (30-for-117) with five doubles, six home runs and 13 RBI in 34 games for the Clippers.
- Opted out of minor league contract with Cleveland, becoming free agent May 16...signed as minor league free agent with Minnesota May 16 and reported to Triple-A Rochester.
- Played in one game with Triple-A Rochester after signing, going 1-for-4 with a stolen base May 17...contract selected by Minnesota May 19.
- Made Twins debut May 20 vs. Toronto, going 3-for-4 with a double, a home run and three RBI.
- Reached safely in each of his first nine games with the Twins and in 26 of his first 27 from May 20-June 17.
- * Walked 23 times in June, tied for first in the AL for the month and tied for second in baseball.
- * Set season-high and tied career-high with four hits September 18 at New York-NL.
- # Hit .339 (20-for-59) in 20 September games.
- # Hit .344 (43-for-125) against left-handed pitching, the third best in the AL and seventh best in baseball.
- * Ranked third in the AL in OPS (.828) among switch-hitters (minimum of 300 at-bats).
- * Ranked third on club in walks (55).
- Set single-season career-highs in hits (93), doubles (19), home runs (11) and runs (49) and tied career-high in walks (55).

AL LEADERS	
OPS AMONG SWITCH-HITTERS IN (MINIMUM OF 350 AT-BATS	
1. Carlos Santana, CLE	865
2. Carlos Beltran, NYY-TEX	850
3. Robbie Grossman, MIN	828
4. Victor Martinez, DET	826
5. Jose Ramirez, CLE	825

2015: Opened the year with Houston and appeared in two games during the club's opening series against Cleveland April 8-9...appeared in 17 games in leftfield and four games in rightfield for the Astros...went 3-for-31 from April 19-May 12 and was optioned to Triple-A Fresno May 12...spent the remainder of the season in Fresno and hit .303 (43-for-142) off left-handers with a .797 OPS...hit .281 (9-for-32) in the Pacific Coast League playoffs with five runs, a double and three RBI in nine games for the Triple-A champions, who beat Columbus, 7-0, in the finals.

4. Victor Martinez, DET. 826
5. Jose Ramirez, CLE. 825
1. Jose Ramirez, CLE. 825
2014: Made first career Opening Day roster with Houston, starting in leftfield on April 1 vs. New York-AL..saw time at all three outfield spots (67 games in left, 6 games in center, 32 games in right)...appeared in a career-high flog games over three stints in the majors...his 13.0 percent walk rate ranked seventh in the AL (min. 400 PA)...knocked a career-high four hits with a double, homer, two RBI and a run scored on July 9 at Texas...

batted .307 (27-for-88) with five doubles and a .367 OBP over 23 games in the month of September, and hit safely in 17 of his last 18 games.

2013: Made major league debut with the Astros April 24, going 2-for-5 with two doubles and a run...recorded first MLB hit in his second plate appearance...became just the second player in franchise history to hit two doubles in ML debut (also James Mouton on April 4, 1994)...saw time at all three outfield spots (45 games in left, 29 games in center, 2 games in right) with Housen...owned the club's longest hitting streak of the season after hitting in 14 straight games from August 13-27; it marked the second-longest hitting streak of the season by an AL rookie, behind Jose Iglesias' 18-game; was the longest hitting streak by an Astros rookie since Chris Johnson hit in 14 straight in 2010...hit .329 vs. lefties,

which ranked sixth all-time in Astros history for a single-season by a rookie (min. 50 at-bats)...suffered a strained right oblique on September 3 vs. Minnesota and missed the final 24 games of the season, but was not placed on the DL...from July 28 through the end of the season, ranked second among MLB rookies with a .322 batting average (min. 130 at-bats)...hit his first major league homer on July 31 at Baltimore...ranked by ESPN.com as the Astros No. 7 prospect entering the season.

2012: Began the year with Altoona in the Pirates organization...traded to the Astros on July 24 along with left-handed pitchers Colton Cain and Rudy Owens in exchange for left-handed pitcher Wandy Rodriguez...posted a combined .266 (129-for-485) average with 28 doubles, 10 homers, 13 stolen bases and a .376 on-base percentage in 131 games between Double-A Altoona (95 games) and Double-A Corpus Christi (36 games)... entered the season ranked by Baseball America as eighth best prospect with the best strike zone discipline in the Pirates system.

2011: Was Pittsburgh's Minor League Player of the Year after spending the entire season in Single-A Bradenton...hit .294 (144-for-490) with a .869 OPS (.418 OBP/.451 SLG)...led all of minor league baseball in runs (127) and walks (104), and tied for fifth in the Florida State League in doubles (34) and hits (144)...became the first minor league player since Nick Swisher in 2004 to score at least 100 runs and walk at least 100 times...scored the most runs by any minor league player since 2005...was a Florida State League Postseason All-Star and an MiLB.com Organization All-Star..reached base safely in a Florida State League-high 42 straight games from July 3-August 18...played in the Arizona Fall League following the conclusion of the season...hit .375 (39-for-104) with seven homers and a 1.097 OPS (.472 OBP/.625 SLG) in 26 games for the Mesa Solar Sox... played in the AFL Rising Stars Game and was named to the AFL All-Prospect Team.

PROFESSIONAL: Selected by Pittsburgh in sixth round of 2008 First-Year Player Draft; signed by scout Mike Leuzinger.

						anies	MATE	C DAT	a arvi	e DEC	non					200	2011		20000
YEAR	CLUB	AVG	G	AB	R	Н	2B	3B	HR	RBI	SH	SF	HBP	BB	SO	SB	CS	OBP	OPS
2008	GCL Pirates	.188	5	16	3	3	1	0	0	1	0	0	1	4	7	1	0	.381	.631
2009	West Virginia	.266	116	451	83	120	21	2	5	42	7	0	2	75	164	35	12	.373	.728
2010	Bradenton	.245	125	470	84	115	29	3	4	50	12	6	8	66	118	15	8	.344	.689
2011	Bradenton	.294	134	490	127	144	34	2	13	56	9	7	6	104	111	24	10	.418	.869
2012	Altoona	.266	95	350	59	93	20	4	7	36	4	0	4	59	78	9	10	.378	.784
	Corpus Christi	.267	36	135	22	36	8	2	3	11	1	1	5	18	43	4	1	.371	.793
2013	Oklahoma City	.281	70	253	42	71	11	2	2	20	7	1	1	48	66	15	8	.396	.760
	HOUSTON	.268	63	257	29	69	14	0	4	21	5	1	2	23	70	6	7	.332	.702
2014	Oklahoma City	.337	44	175	30	59	16	0	4	15	0	0	2	22	38	10	8	.417	.914
	HOUSTON	.233	103	360	42	84	14	2	6	37	3	2	2	55	105	9	3	.337	.670
2015	HOUSTON	.143	24	49	7	7	2	0	1	5	0	0	0	5	17	0	0	.222	.467
	Fresno	.254	93	347	54	88	16	1	5	37	1	4	1	55	85	14	8	.354	.703
2016	Columbus	.256	34	117	14	30	5	0	6	13	1	0	0	21	25	3	1	.370	.823
	Rochester	.250	1	4	1	1	0	0	0	1	0	0	0	0	1	1	0	.250	.500
	MINNESOTA	.280	99	332	49	93	19	- 1	- 11	37	0	0	2	55	96	2	3	.386	.829
Minor	League Totals	.271	753	2808	519	760	161	16	49	282	42	19	30	472	736	131	66	.379	.771
Major	League Totals	.254	289	998	127	253	49	3	22	100	. 8	3	6	138	288	17	13	.347	.721

		GROS	SMAN'S CAR	EER FIELDIN	G RECORD			
POSITION	PCT	G	P0	A	E	TC	DP	PB
Outfield	.970	258	439	12	14	465	2	

PLAYER	DATE	AT-BAT	COUNT	OPPONENT	PITCHER
Rick Renick	7-11-68	1st	3-1	Detroit	Mickey Lolich
Hal Haydel	9-7-70	2nd	0-0	Milwaukee	Al Downing
Eric Soderholm	9-3-71	2nd	1-1	Oakland	Diego Segui
Dave McKay	8-22-75	1st	1-1	Detroit	Vern Ruhle
Kent Hrbek	8-24-81	5th	2-2	at New York-AL	George Frazier
Tim Laudner	8-28-81	3rd	0-1	Detroit	Dave Rozema
Gary Gaetti	9-20-81	1st	1-1	at Texas	Charlie Hough
Andre David	6-29-84	1st	1-2	at Detroit	Jack Morris
Luke Hughes	4-28-10	1st	2-2	at Detroit	Max Scherzer
Eric Fryer*	9-11-13	1st	3-1	Oakland	Tommy Milone
Eddie Rosario	5-6-15	1st	0-0	Oakland	Scott Kazmir



MATT Hague

HEIGHT/WEIGHT: 6-3/225 BATS/THROWS: R/R

BORN: 8/20/85 in Bellevue, WA

OPENING DAY AGE: 31
RESIDES: Kent. WA

ACQUIRED: Signed as minor league free agent, 12/20/16

NON-ROSTER INVITE

Hits: - -

RBI: - -

Hit-Streak: - -

Hits: 2, 6/1/12 at MIL

RBI: 2, 5/30/12 vs. CIN

Hit-Streak: 8, 5/25-6/2/12

WALK-OFF HITS

5/26/12 vs. CHC (HBP*)

M.L. SERVICE: 93 days

CONTRACT STATUS: Signed thru 2017

INFIELDER

37

2016 SINGLE-GAME HIGHS

CAREER SINGLE-GAME HIGHS

HR: - -

GS: - -

SB: - -

HR- -

GS---

SB: 1, 6/5/12 at CIN

MULTI-HOMER GAMES

None

PERSONAL: Matthew Donald Hague...2004 graduate of Kentwood High School in Covington, WA...attended University of Washington from 2005-07, where he hit .353 with 49 RBI as a junior in 2007, .381 with 45 RBI as a sophomore and .419 with 34 RBI as a freshman...played one year at Oklahoma State University in 2008, hitting .360 with 18 doubles, 12 home runs and 57 RBI in 62 games...hit .299 with two homers and 19 RBI for Falmouth in

the Cape Cod League in the summer of 2007.

2010.

- Played entire season with Hanshin Tigers of the Japan Central League.
- * Appeared in 31 games, hitting .231 (24-for-104) with six doubles, two home runs and 11 RBI.
- * Played 30 games (all starts) at third base and one game (no starts) at first base.

2015: Began season with Triple-A Buffalo (Toronto)...named International League Player of the Week May 24, hitting .414 (12-for-29) with eight doubles, nine RBI and four runs scored in seven games for the Bisons...named MiLB.com International League Player of the Month in July, hitting .376 (44-for-117) with seven doubles, four home runs, 27 RBI, 16 runs scored and 10 walks in 28 games for the Bisons...named Mid- and Postseason All-Star...recalled vince during season by Toronto: August 17 and September 8 appearing in just 10 games for the Blue Jays...named to Toronto's MiLB.com organizational All-Star team...named International League Most Valuable Player; led the IL in batting average (.338), total bases (245), on-base percentage (.416) and hits (177), second in RBI (92), and third in doubles (33) and walks (61).

2014: Began season with Triple-A Indianapolis (Pittsburgh)...named Midseason All-Star...led Indy in home runs (14) and RBI (66)...appeared in three games for the Pirates in July...designated for release or assignment August 14; claimed off waivers by Toronto August 18...played 13 games for Triple-A Buffalo to finish the season...combined to hit .282 (108-for-383) with 23 doubles, 15 home runs and 76 RBI in 106 games between Indianapolis and Buffalo; 76 RBI ranked fifth in the International League.

2013: Spent season with Triple-A Indianapolis (Pittsburgh)...named International League Player of the Week May 27, hitting .360 (9-for-25) with five doubles, three home runs and eight RBI in six games for the Indians...made first professional pitching appearance in final game of the regular season September 2 at Louisville; suffered a blown save and loss, allowing five runs on three hits in 0.2 innings pitched...led International League in games (142), at-bats (536) and hits (153) while tying for the league lead in doubles (37).

2012: Made Pittsburgh's Opening Day roster, the first of his career, after hitting .400 with a team-high seven home runs in spring training... made major league debut April 7 vs. Philadelphia, playing first base, going 0-for-3...recorded first major league hit April 8 vs. Philadelphia, an BBI-single off Antonio Bastardo...recorded game-winning, two-run single in 2-1 victory over Johnny Cueto May 30 vs. Cincinnati...had first career walk-off RBI May 26 vs. Chicago-NL, getting hit by a pitch...split season between Pittsburgh and Triple-A Indianapolis, hitting .275 (120-for-437) with 15 doubles, four home runs and 61 RBI in 121 games combined.

2011: Spent season with Triple-A Indianapolis (Pittsburgh), hitting .309 (165-for-534) with 37 doubles, 12 home runs and 75 RBI...named to Mid- and Postseason All-Star team...led International League in hits (165), games (141) and at bats (594)...named to Pittsburgh's MiLB.comorganizational All-Star team...played for Toros in Dominican Winter League following the season.

2010: Spent season with Double-A Altoona (Pittsburgh)...named midseason All-Star...helped the Curve win an Eastern League Championship... named to Pittsburgh's MiLB.com organization All-Star team...played for Mexicali in Mexican Pacific Winter League following the season.

2009: Spent second professional season with Single-A Lynchburg (Pittsburgh)...led Hillcats in batting average (.293) and third in the Carolina League.

2008: Split first professional season between Single-A State College and Single-A Hickory (Pittsburgh), hitting .322 (78-for-242) with 17 doubles, six home runs, 32 RBI and 31 runs scored in 64 games at both stops combined.

PROFESSIONAL: Selected by Pittsburgh in the ninth round of the 2008 First Year Player Draft; signed by scout Matt Bimeal...originally selected by Cleveland in the 11th round of the 2007 First-Year Player Draft.

						HAG	UE'S	PLAY	ING F	ECOR	D								
YEAR	CLUB	AVG	G	AB	R	Н	2B	3B	HR	RBI	SH	SF	HBP	BB	SO	SB	CS	OBP	OPS
2008	State College	.333	7	27	6	9	3	0	0	3	0	0	0	3	5	0	0	.400	.844
431	Hickory	.321	57	215	25	69	14	0	6	29	0	3	4	20	28	1	0	.384	.854
2009	Lynchburg	.293	122	454	52	133	30	0	8	50	0	6	8	40	67	3	2	.356	.768
2010	Altoona	.295	135	509	90	150	30	0	15	86	0	4	7	61	62	3	6	.375	.817
2011	Indianapolis	.309	141	534	70	165	37	3	12	75	0	4	9	47	68	4	3	.372	.829
2012	Indianapolis	.283	91	367	41	104	13	0	4	54	1	3	2	26	50	3	1	.332	.683
	PITTSBURGH	.229	30	70	5	16	2	0	0	7	0	0	- 1	3	14	- 1	0	.270	.527
2013	Indianapolis	.285	142	536	67	153	37	2	8	69	1	3	11	71	96	4	3	.378	.785
2014	Indianapolis	.267	93	330	52	88	16	1	14	66	0	3	7	46	66	1	2	.365	.814
	Buffalo	.377	13	53	8	20	7	0	1	10	0	0	0	3	10	0	1	.411	.977
35	PITTSBURGH	.000	3	2	0	0	0	0	0	0	0	0	0	0	- 1	0	0	.000	.000
2015	Buffalo	.338	136	523	70	177	33	1	11	92	0	2	10	61	65	5	1	.416	.885
	TORONTO	.250	10	12	- 1	3	1	0	0	0	0	0	- 1	2	4	0	0	.400	.733
2016	Hanshin (Japan)	.231	31	104	13	24	6	0	2	11	0	2	2	16	21	1	0	.339	.685
Japan	Totals	.231	31	104	13	24	6	0	2	. 11	0	2	2	16	21	1.	0	.339	.685
Minor	League Totals	.301	937	3548	481	1068	220	7	79	534	2	28	58	378	517	24	19	.375	.809
Major	League Totals	.226	43	84	6	. 19	3	0	0	7	0	0	2	5	19	1	0	.286	548

		HA	GUE'S CAREE	R FIELDING	RECORD			
POSITION	PCT	G	PO	A	DO E	TC	DP	PB
First Base	.993	19	131	13	1	145	13	- 1.4L X
Third Base	1.000	1	0	1	0	1	0	<u> </u>
Totals	.993	20	131	14	1	146	13	-

		TWINS 2017 RO	STER - HOW CONSTRUC	TED	
	FIRST-YEAR PLAYER DRAFT (15)	VIA TRADE (6)	SIGNED AS FREE AGENT (16)	RULE-5 DRAFT (2)	CLAIMED OFF WAIVERS (1
2001:	Joe Mauer (1st round)				
2004:	Glen Perkins (1st round)				
2007:			Danny Santana		
2008:	Michael Tonkin (30th round)	1700			
2009:	Brian Dozier (8th round) Kyle Gibson (1st round)		Max Kepler Jorge Polanco Miguel Sano Kennys Vargas		
2010:	Ryan O'Rourke (13th round) Eddie Rosario (4th round)		Randy Rosario		
2011:			Felix Jorge Fernando Romero Engelb Vielma		
2012:	Jose Berrios (1st round) Byron Buxton (1st round) J.T. Chargois (2nd round) Tyler Duffey (5th round) Mason Melotakis (2nd round) Taylor Rogers (11th round)	Eduardo Escobar (CWS) Trevor May (PHI)		Ryan Pressly (BOS)	
2013:	Mitch Garver (9th round) Zack Granite (14th round)	E III	Phil Hughes		
2014:			Ervin Santana		
2015:		John Ryan Murphy (NYY)	Buddy Boshers Brandon Kintzler		
2016:		Adalberto Mejia (SF) Daniel Palka (ARI) Hector Santiago (LAA)	Jason Castro Robbie Grossman	Justin Haley (BOS)	
2017:			Matt Belisle		Ehire Adrianza (MIL)
	NOTE: LIST INCLUDES 40-MAN RO	DOTED AND EVOLUDES NON I	DOCTED INVITES	cc	



@JUSTINCASEHALEY



HEIGHT/WEIGHT: 6-5/230 BATS/THROWS: R/R

BORN: 6/16/91 in Orangevale, CA

OPENING DAY AGE: 25
RESIDES: Dracut. MA

ACQUIRED: Trade with San Diego, via Rule 5 Draft, 12/8/16

M.L. SERVICE: None

CONTRACT STATUS: Signed thru 2017



RIGHT-HANDED PITCHER

58

PERSONAL: Justin Haley (pronounced HAY-lee)...2009 graduate of Bella Vista (CA) High School...attended Sierra College in 2010, pitching one season, going 4-5, 4.88 ERA (66.1 IP, 36 ER) in 13 games (11 starts)...attended Fresno State from 2011-12, going 8-4, 3.08 ERA (125.2 IP, 43 ER) with 122 strikeouts in 31 appearances (17 starts)...earned second Team All-WAC honors in 2012.

2016-

- * Began season with Double-A Portland (Boston).
- Went 5-4, 2.20 ERA (61. IP, 15 ER) in 12 starts for the Sea Dogs and was promoted to Triple-A Pawtucket June 17.
- * Placed on temporarily inactive list from August 14-17.
- © Combined to go 13-10, 3.01 ERA (146.2 IP. 49 ER) with 45 walks and 126 strikeouts between Portland and Pawtucket.
- * Named pitcher on Boston's MiLB.com's organizational All-Star team.
- Pitched for Leones del Escogido in the VZL, going 2-0, 0.38 ERA (23.2 IP, 1 ER) with four walks and 14 strikeouts.
- Acquired via trade with San Diego December 8 along with a player to be named later or cash, in exchange for right-handed pitcher Miguel Diaz, whom the Twins selected first overall that same day in the Rule 5 Draft...prior to that, Haley was selected by Los Angeles-AL in the Rule 5 Draft from Boston with the eighth pick.
- * Named 20th best prospect in Twins system by Baseball America, entering 2017.

2015: Spent entire season with Double-A Portland (Boston)...placed on 7-day disabled list May 3-11 with a right groin strain; reinstated May 12... led Red Sox minor leaguers in losses (16) and tied for first in starts (27)...led Sea Dogs in strikeouts (95) and ranked second in innings (124.0)... led Eastern League in losses and wild pitches (15)...pitched for Scottsdale in the Arizona Fall League, going 2-1, 0.64 ERA (14.0 IP, 1 ER) in four starts...ranked second in the AFL in ERA and third in WHIP (0.86)...among league starters, allowed the fewest base runners-per-9.0-innings pitched (7.71) and the second fewest unintentional BB/9.0 IP (1.29), also recording the fourth lowest opponent batting average (289).

2014: Split season between Single-A Salem and Double-A Portland (Boston), going 10-6, 2.35 ERA (130.1 IP, 34 ER), and a .227 opponent batting average...named Carolina League mid-season All-Star...earned Pitcher of the Week honors in both the CL and the EL...tied for the team lead in wins (7) while at Salem...named CL Pitcher of the Week June 9 after throwing 6.0 shutout innings June 5 vs. Frederick...also named EL Pitcher of the Week September 2.

2013: Spent season with Single-A Greenville (Boston)...posted eighth-lowest ERA (3.68) among Red Sox minor league pitchers...ranked third in South Atlantic League in strikeouts-per-9.0-innings pitched (8.80) and fifth in opponent batting average (.219)...led the Drive in innings (124.2) and second in strikeouts (124).

2012: Made professional debut with Single-A Lowell (Boston)...tied for second on Spinners staff in starts (12).

PROFESSIONAL: Selected by Boston in the sixth round of the 2012 First-Year Player Draft; signed by scout Desmond Smith...originally selected by Cleveland in the 46th round of the 2010 First-Year Player Draft.

					HAL	.EY'S	PLA	YING	(ECOI	łD 💮								
CLUB	W-L	ERA	G	GS	CG	SHO	SV	IP	Н	R	ER	HR	HP	BB	SO	WP	K/9	BAA
Lowell	0-1	1.89	13	12	0	0	0	33.1	23	11	7	- 1	2	16	. 33	2	8.9	.200
Greenville	7-11	3.68	26	24	0	0	0	124.2	97	64	51	10	0	74	124	10	9.0	.219
Salem	7-4	2.82	19	11	1	1	1	92.2	77	34	29	4	6	23	74	6	7.2	.229
Portland	3-2	1.19	6	6	0	0	0	37.2	30	5	5	2	2	16	33	1	7.9	.222
Portland	5-16	5.15	27	27	0	0	0	124.0	142	80	71	7	6	50	95	15	6.9	.289
Portland	5-4	2.20	12	12	1	1	0	61.1	49	15	15	1	2	19	59	0	8.7	.219
Pawtucket	8-6	3.59	15	14	1	1	0	85.1	70	34	34	8	2	26	67	1	7.1	.230
League Totals	35-44	3.41	118	106	3	3	1	559.0	488	243	212	33	20	224	485	35	7.8	.238
	Lowell Greenville Salem Portland Portland Portland Portland Pawtucket	Lowell 0-1 Greenville 7-11 Salem 7-4 Portland 3-2 Portland 5-16 Portland 5-4 Pawtucket 8-6	Lowell 0-1 1.89 Greenville 7-11 3.68 Salem 7-4 2.82 Portland 3-2 1.19 Portland 5-16 5.15 Portland 5-4 2.20 Pawtucket 8-6 3.59	Lowell 0-1 1.89 13 Greenville 7-11 3.68 26 Salem 7-4 2.82 19 Portland 3-2 1.19 6 Portland 5-16 5.15 27 Portland 5-4 2.20 12 Pawtucket 8-6 3.59 15	Lowell 0-1 1.89 13 12 Greenville 7-11 3.68 26 24 Salem 7-4 2.82 19 11 Portland 3-2 1.19 6 6 Portland 5-16 5.15 27 27 Portland 5-4 2.20 12 12 Pawtucket 8-6 3.59 15 14	Lowell 0-1 1.89 13 12 0 Greenville 7-11 3.68 26 24 0 Salem 7-4 2.82 19 11 1 Portland 3-2 1.19 6 6 0 Portland 5-16 5.15 27 27 0 Portland 5-4 2.20 12 12 1 Pawtucket 8-6 3.59 15 14 1	Lowell 0-1 1.89 13 12 0 0 Greenville 7-11 3.68 26 24 0 0 Salem 7-4 2.82 19 11 1 1 Portland 3-2 1.19 6 6 0 0 Portland 5-16 5.15 27 27 0 0 Portland 5-4 2.20 12 12 1 1 Pawtucket 8-6 3.59 15 14 1 1	Lowell 0-1 1.89 13 12 0 0 0 Greenville 7-11 3.68 26 24 0 0 0 Salem 7-4 2.82 19 11 1 1 1 1 Portland 3-2 1.19 6 6 0 0 0 Portland 5-16 5.15 27 27 0 0 0 Portland 5-4 2.20 12 12 1 1 0 Pawtucket 8-6 3.59 15 14 1 1 0	Lowell 0-1 1.89 13 12 0 0 0 33.1 Greenville 7-11 3.68 26 24 0 0 0 124.2 Salem 7-4 2.82 19 11 1 1 1 92.2 Portland 3-2 1.19 6 6 0 0 0 37.2 Portland 5-16 5.15 27 27 0 0 0 124.0 Portland 5-4 2.20 12 12 1 1 0 61.1 Pawtucket 8-6 3.59 15 14 1 1 0 85.1	Lowell 0-1 1.89 13 12 0 0 0 33.1 23 Greenville 7-11 3.68 26 24 0 0 0 124.2 97 Salem 7-4 2.82 19 11 1 1 1 92.2 77 Portland 3-2 1.19 6 6 0 0 0 37.2 30 Portland 5-16 5.15 27 27 0 0 0 124.0 142 Portland 5-4 2.20 12 12 1 1 0 61.1 49 Pawtucket 8-6 3.59 15 14 1 1 0 85.1 70	Lowell 0-1 1.89 13 12 0 0 0 33.1 23 11 Greenville 7-11 3.68 26 24 0 0 0 124.2 97 64 Salem 7-4 2.82 19 11 1 1 1 92.2 77 34 Portland 3-2 1.19 6 6 0 0 0 37.2 30 5 Portland 5-16 5.15 27 27 0 0 0 124.0 142 80 Portland 5-4 2.20 12 12 1 1 0 61.1 49 15 Pawtucket 8-6 3.59 15 14 1 1 0 85.1 70 34	Lowell 0-1 1.89 13 12 0 0 0 33.1 23 11 7 Greenville 7-11 3.68 26 24 0 0 0 124.2 97 64 51 Salem 7-4 2.82 19 11 1 1 1 92.2 77 34 29 Portland 3-2 1.19 6 6 0 0 0 37.2 30 5 5 Portland 5-16 5.15 27 27 0 0 0 124.0 142 80 71 Portland 5-4 2.20 12 12 1 1 0 61.1 49 15 15 Pawtucket 8-6 3.59 15 14 1 1 0 85.1 70 34 34	Lowell 0-1 1.89 13 12 0 0 0 33.1 23 11 7 1 Greenville 7-11 3.68 26 24 0 0 0 124.2 97 64 51 10 Salem 7-4 2.82 19 11 1 1 1 92.2 77 34 29 4 Portland 3-2 1.19 6 6 0 0 0 37.2 30 5 5 2 Portland 5-16 5.15 27 27 0 0 0 124.0 142 80 71 7 Portland 5-4 2.20 12 12 1 1 0 61.1 49 15 15 1 Pawtucket 8-6 3.59 15 14 1 1 0 85.1 70 34 34 8	Lowell 0-1 1.89 13 12 0 0 0 33.1 23 11 7 1 2 Greenville 7-11 3.68 26 24 0 0 0 124.2 97 64 51 10 0 Salem 7-4 2.82 19 11 1 1 92.2 77 34 29 4 6 Portland 3-2 1.19 6 6 0 0 0 37.2 30 5 5 2 2 Portland 5-16 5.15 27 27 0 0 0 124.0 142 80 71 7 6 Portland 5-4 2.20 12 12 1 1 0 61.1 49 15 15 1 2 Pawtucket 8-6 3.59 15 14 1 1 0 85.1 70 34 <td>Lowell 0-1 1.89 13 12 0 0 0 33.1 23 11 7 1 2 16 Greenville 7-11 3.68 26 24 0 0 0 124.2 97 64 51 10 0 74 Salem 7-4 2.82 19 11 1 1 92.2 77 34 29 4 6 23 Portland 3-2 1.19 6 6 0 0 0 37.2 30 5 5 2 2 16 Portland 5-16 5.15 27 27 0 0 0 124.0 142 80 71 7 6 50 Portland 5-4 2.20 12 12 1 1 0 61.1 49 15 15 1 2 19 Pawtucket 8-6 3.59 15 14<!--</td--><td>Lowell 0-1 1.89 13 12 0 0 0 33.1 23 11 7 1 2 16 33 Greenville 7-11 3.68 26 24 0 0 0 124.2 97 64 51 10 0 74 124 Salem 7-4 2.82 19 11 1 1 92.2 77 34 29 4 6 23 74 Portland 3-2 1.19 6 6 0 0 0 37.2 30 5 5 2 2 16 33 Portland 5-16 5.15 27 27 0 0 0 124.0 142 80 71 7 6 50 95 Portland 5-4 2.20 12 12 1 0 61.1 49 15 15 1 2 19 59</td><td>Lowell 0-1 1.89 13 12 0 0 0 33.1 23 11 7 1 2 16 33 2 Greenville 7-11 3.68 26 24 0 0 0 124.2 97 64 51 10 0 74 124 10 Salem 7-4 2.82 19 11 1 1 92.2 77 34 29 4 6 23 74 6 Portland 3-2 1.19 6 6 0 0 0 37.2 30 5 5 2 2 16 33 1 Portland 5-16 5.15 27 27 0 0 0 124.2 182 80 71 7 6 50 95 15 Portland 5-4 2.20 12 12 1 1 0 61.1 49 15</td><td>Lowell 0-1 1.89 13 12 0 0 0 33.1 23 11 7 1 2 16 33 2 8.9 Greenville 7-11 3.68 26 24 0 0 0 124.2 97 64 51 10 0 74 124 10 9.0 Salem 7-4 2.82 19 11 1 1 9.22 77 34 29 4 6 23 74 6 7.2 Portland 3-2 1.19 6 6 0 0 0 37.2 30 5 5 2 2 16 33 1 7.9 Portland 5-16 5.15 27 27 0 0 0 124.0 142 80 71 7 6 50 95 15 6.9 Portland 5-4 2.20 12 12 1</td></td>	Lowell 0-1 1.89 13 12 0 0 0 33.1 23 11 7 1 2 16 Greenville 7-11 3.68 26 24 0 0 0 124.2 97 64 51 10 0 74 Salem 7-4 2.82 19 11 1 1 92.2 77 34 29 4 6 23 Portland 3-2 1.19 6 6 0 0 0 37.2 30 5 5 2 2 16 Portland 5-16 5.15 27 27 0 0 0 124.0 142 80 71 7 6 50 Portland 5-4 2.20 12 12 1 1 0 61.1 49 15 15 1 2 19 Pawtucket 8-6 3.59 15 14 </td <td>Lowell 0-1 1.89 13 12 0 0 0 33.1 23 11 7 1 2 16 33 Greenville 7-11 3.68 26 24 0 0 0 124.2 97 64 51 10 0 74 124 Salem 7-4 2.82 19 11 1 1 92.2 77 34 29 4 6 23 74 Portland 3-2 1.19 6 6 0 0 0 37.2 30 5 5 2 2 16 33 Portland 5-16 5.15 27 27 0 0 0 124.0 142 80 71 7 6 50 95 Portland 5-4 2.20 12 12 1 0 61.1 49 15 15 1 2 19 59</td> <td>Lowell 0-1 1.89 13 12 0 0 0 33.1 23 11 7 1 2 16 33 2 Greenville 7-11 3.68 26 24 0 0 0 124.2 97 64 51 10 0 74 124 10 Salem 7-4 2.82 19 11 1 1 92.2 77 34 29 4 6 23 74 6 Portland 3-2 1.19 6 6 0 0 0 37.2 30 5 5 2 2 16 33 1 Portland 5-16 5.15 27 27 0 0 0 124.2 182 80 71 7 6 50 95 15 Portland 5-4 2.20 12 12 1 1 0 61.1 49 15</td> <td>Lowell 0-1 1.89 13 12 0 0 0 33.1 23 11 7 1 2 16 33 2 8.9 Greenville 7-11 3.68 26 24 0 0 0 124.2 97 64 51 10 0 74 124 10 9.0 Salem 7-4 2.82 19 11 1 1 9.22 77 34 29 4 6 23 74 6 7.2 Portland 3-2 1.19 6 6 0 0 0 37.2 30 5 5 2 2 16 33 1 7.9 Portland 5-16 5.15 27 27 0 0 0 124.0 142 80 71 7 6 50 95 15 6.9 Portland 5-4 2.20 12 12 1</td>	Lowell 0-1 1.89 13 12 0 0 0 33.1 23 11 7 1 2 16 33 Greenville 7-11 3.68 26 24 0 0 0 124.2 97 64 51 10 0 74 124 Salem 7-4 2.82 19 11 1 1 92.2 77 34 29 4 6 23 74 Portland 3-2 1.19 6 6 0 0 0 37.2 30 5 5 2 2 16 33 Portland 5-16 5.15 27 27 0 0 0 124.0 142 80 71 7 6 50 95 Portland 5-4 2.20 12 12 1 0 61.1 49 15 15 1 2 19 59	Lowell 0-1 1.89 13 12 0 0 0 33.1 23 11 7 1 2 16 33 2 Greenville 7-11 3.68 26 24 0 0 0 124.2 97 64 51 10 0 74 124 10 Salem 7-4 2.82 19 11 1 1 92.2 77 34 29 4 6 23 74 6 Portland 3-2 1.19 6 6 0 0 0 37.2 30 5 5 2 2 16 33 1 Portland 5-16 5.15 27 27 0 0 0 124.2 182 80 71 7 6 50 95 15 Portland 5-4 2.20 12 12 1 1 0 61.1 49 15	Lowell 0-1 1.89 13 12 0 0 0 33.1 23 11 7 1 2 16 33 2 8.9 Greenville 7-11 3.68 26 24 0 0 0 124.2 97 64 51 10 0 74 124 10 9.0 Salem 7-4 2.82 19 11 1 1 9.22 77 34 29 4 6 23 74 6 7.2 Portland 3-2 1.19 6 6 0 0 0 37.2 30 5 5 2 2 16 33 1 7.9 Portland 5-16 5.15 27 27 0 0 0 124.0 142 80 71 7 6 50 95 15 6.9 Portland 5-4 2.20 12 12 1





HEIGHT/WEIGHT: 6-5/238 BATS/THROWS: R/R

BORN: 6/24/86 in Mission Viejo, CA

OPENING DAY AGE: 30
RESIDES: Laguna Beach, CA

ACQUIRED: Signed as free agent, 12/5/13

M.L. SERVICE: 9 years, 113 days
CONTRACT STATUS: Signed thru 2019



RIGHT-HANDED PITCHER

45



Low-Hit: 4, 6/3/12 at DET

@PJHUGHES4S

PERSONAL: Philip Joseph Hughes...2004 graduate from Foothill High School in Santa Ana, CA, where he owns the school record for most career wins (23) and ranks third in school history with 182 strikeouts...named the 2004 Most Valuable Player with a 9-1 record and a 0.69 ERA...was honored as a pre-season All-American prior to his junior year and set school single-season records with 12 wins and a 0.64 ERA that season...tossed a perfect game on April 8, 2004 in a 9-0 win over Laguna Hills...named to the Los Angeles Times' 2004 All-Star team...prior to being drafted, was named by Baseball America as the top right-handed pitcher in the Orange County region...was primarily a third baseman until

2016 SINGLE-GAME HIGHS IP: 7.0, 4/23 at WAS Walks: 3, 5/28 at SEA

IP: 9.0, 6/3/12 at DET Walks: 5, 6x, last 6/12/13 at OAK S0: 11, 9/13/14 at CWS CG: 5, last 4/18/16 vs. MIL

Win-Streak: 9, 8/14/09-5/12/10

the Graige County region...was primary a time baseman until his sophomore year of high school...received the 2010 Ben Epstein-Dan Castellano "Good Guy" Award from the New York chapter of the BBWAA... participated in Twins Winter Caravan in 2015.

CAREER HIGHLIGHTS: Ranks second on Twins in wins (28) and strikeouts (314) since 2014...from 2014-15, had the second fewest walks (32 in 365.0 IP) in the majors among pitchers with at least 200.0 IP behind only Michael Pineda (28 walks in 237.0 IP)...ranked best control in AL in Baseball America's annual tools survey in 2015...given 2014 Calvin R. Griffith Award for Most Valuable Twin and the Joseph W. Haynes Award for Twins Pitcher of the Year, both awards voted on by the Twin Cities Chapter of the BBWAA...set MLB record for highest strikeout-to-walk ratio at 11.63 in 2014...in 2014, became sixth pitcher (7th time) in baseball history to reach 200.0 innings pitched and walk less than 20 batters... finished seventh in AL Cy Young Award voting in 2014...ranked third best control in AL in Baseball America's annual tools survey in 2014...named to AL All-Star team in 2010 with Yankees...won World Series with Yankees in 2009, appearing in nine postseason games...has recorded double-digit wins four times in his last six seasons (18 in 2010, 16 in '12, 16 in '14 and 11 in '15)...drafted by Yankees 23rd overall in 2004, one pick behind Glen Perkins (Twins).

2016:

- * Made Twins Opening Day roster as club's number three starter.
- Earned first and only win of season April 18 vs. Milwaukee, allowing four runs (3 earned) on six hits in 6.0 innings pitched; fifth career complete game (rain shortened game).
- * Left start in the seventh inning with shoulder fatigue May 17 at Detroit.
- Suffered a fractured left femur after being hit with a line drive June 9 vs. Miami, off the bat of J.T. Realmuto; placed on 15-day disabled list June 10.
- * Transferred to 60-day disabled list June 12.
- * Was announced he was to undergo season-ending surgery on right shoulder, suffering from thoracic outlet syndrome.

2015: Made first career Opening Day start April 6 at Detroit, allowing four runs on eight hits in 6.0 innings pitched with one walk and six strikeouts and was issued the loss...surpassed 1,000 career innings pitched April 12 at Chicago-AL...recorded 900th career strikeout June 24 vs. Chicago-AL, anning Jose Abreu in the sixth inning...pitched 40.2 innings in June (6 starts), tied for seventh most in the AL and tied for ninth most in baseball... won 10th game July 30 vs. Seattle, marking the fourth time in his career to reach double-digit victories and first time in consecutive seasons... placed on 15-day disabled list August 14 with lower back inflammation; reinstated September 15 and made two starts and two relief appearances to end his season...led baseball in fewest walks (16) among pitchers with a minimum of 15.0.0 innings pitched, his second straight season with fewer than 20 walks...ranked best control in AL in Baseball America's annual tools survey.

2014: Began first season with Twins and made Twins debut April 3 at Chicago-AL, allowing four runs on seven hits in 5.0 innings pitched with one walk and seven strikeouts (ND)...earned first victory as Twin April 20 at Kansas City, allowing three runs on nine hits in 6.0 innings pitched...walked Alcides Escobar on a full count in the second inning April 20 at Kansas City, his final walk before going 178 batters-faced without allowing a walk until Brian McCann's base on balls in the second inning June 1 at New York-AL...according to Elias Sports Bureau, it marked the second longest such streak in Twins history, trailing only Brad Radke's 191 consecutive in 2005...surpassed 200.0 innings pitched September 19 vs. Cleveland;

finished with 209.2 innings pitched, 10th most in AL...became 25th different Twin to reach 200.0 innings and first since Carl Pavano (222.0) in 2011...his 16 walks were the fewest in club history for a 200.0-inning pitcher...set MLB record for highest strikeout-to-walk ratio at 11.63...

became the sixth pitcher (7th time) in baseball history to reach 200.0 innings pitched and less than 20 walks, first since Cliff Lee in 2010 (212.1 IP and 18 walks)...won 16th and final game September 24 vs. Arizona...according to Elias, became the fourth pitcher in major league history to follow a season with four-or-fewer wins with 16-plus wins the following season (minimum 25 starts); the others being Frank Mountain (4-21 in 1882, 26-33 in 1883), Jerry Koosman (3-15 in 1978, 20-13 in 1979) and Matt Keough (2-17 in 1979, 16-13 in 1980). Koosman similar to Hughes: here wins in 1978 for New York-NL then won 20 in 1979 with Minnesota...finished the year with 16 wins and just 16 walks allowed...according to Elias, just three pitchers in the modern era registered as many or more wins as walks while winning at least 15 games: Christy Mathewson did it twice (25 wins, 21 walks in 1913 and 24 wins, 23 walks in 1914) and Slim Sallee (21 wins, 20 walks in 1919)...ranked third best control in AL in Baseball America's annual tools survey, behind David Price and Hissashi lwakuma...given the Calvin R. Griffith Award for Most Valuable Twin and the Joseph W. Haynes Award for Twins Pitcher of the Year, both awards voted on by the Twin Cities Chapter of the BBWAA...restructured and signed a new five-year contract extension December 22, covering 2015-19.

2013: Did not appear in official spring training game after experiencing upper back stiffness following the Yankees workout February 18 at Steinbrenner Field in Tampa, and later diagnosed with a bulging disc...placed on 15-day disabled list March 31 (retro March 22) with right upper back thoracic injury; missed four games and was reinstated prior to start April 6 at Detroit...posted a 0.70 groundball to flyball ratio, the second-lowest among all starters in baseball.

2012: Started the season as the Yankees third starter...made 100th career start September 13 at Boston...struck out four batters in the fourth inning September 20 vs. Toronto (Hechavarria reached on a passed ball)...made two postseason starts for the Yankees (ALDS Game 4 vs. Baltimore and ALCS Game 3 at Detroit), going 0-1, 1.86 ERA (9.2 IP, 2 ER)...removed from ALCS Game 3 with a stiff back after 3.0 innings...tied Hiroki Kuroda for the most wins (16) on the staff and ranked second in starts (32) to Kuroda...tied for second in majors in home runs allowed (35)...allowed 22 home runs at home, the most in baseball and most in a single season in franchise history...posted a 2.16 walks-per-9.0 IP ratio, eighth-lowest in the AL.

2011: Started the season as the Yankees third starter...placed on 15-day disabled list with right shoulder inflammation April 15, transferred to 60-day DL May 25...made two relief appearances in the ALDS vs. Detroit, tossing 2.1 scoreless innings.

2010: Began season as Yankees fifth starter...carried a no-hitter through 7.0 innings April 21 at Oakland, allowing one run on one hit in 7.1 innings with 10 strikeouts...named to first career AL All-Star team (named from player ballot); allowed two runs on two hits in 0.1 innings and charged with the loss in the 3-1 Nt victory...made three Postseason starts, going 1-2, 6.32 ERA (15.2 IP, 11 ER)...threw 7.0 scoreless innings in first career postseason start in Game 3 of the ALDS on September 9 vs. Minnesota, earning the win in the 6-1 victory to complete the series sweep...tied for fifth in the AL and tied for sixth in the majors in winning percentage (.692)...was the youngest Yankees right-hander to win at least 18 games in a season since 23-year-old Mel Stottlemyre won 20 games in 1965...allowed 20 home runs at home, tied for most in the majors...received a 7.49 run support average in starts, the highest mark among qualifying major leaguers.

2009: Moved to Yankees bullpen in June...posted a 23.1-inning scoreless stretch June 10-July 30, marking the longest single-season scoreless stretch for a Yankees reliever since Mariano Rivera's 30.2-inning scoreless stretch to finish the 1999 regular season, according to Elias...earned first career save July 23 vs. Oakland, tossing 2.0 perfect innings...led all major league relievers in ERA (1.44)...struck out 33.7% of batters faced as a reliever, the second-highest mark in baseball...led the AL in ERA post-All-Star break (1.64)...ranked fourth in baseball after the All-Star break with 12.55 strikeouts-per-9.0 IP ratio.

2008: Opened the season as the youngest pitcher in the majors and the second youngest player in the majors behind Arizona's Justin Upton (20 years old, born August 25, 1987); according to the Elias Sports Bureau, was the youngest pitcher to begin a season in the Yankees rotation since Bill Burbach in 1969 (Opening Day age of 21 years, 232 days)...underwent an MRI May 1, revealing a stress fracture in ninth right rib and was placed on 15-day disabled list that day...transferred to 60-day disabled list July 18...returned from rehab, reinstated from 60-day DL and optioned to Charleston July 30...pitched for Peoria Javelinas of the Arizona Fall League 2-0, 3.00 ERA (30.0 IP, 10 ER) in seven starts.

2007: Made major league debut in a start April 26 vs. Toronto, allowing four runs on seven hits in 4.1 innings pitched...was the youngest Yankees pitcher (20 years, 306 days old) to debut since Jose Rijo on April 5, 1984 (18 years, 328 days); since Rijo 6 first appearance, the only other Yankees to make their major league debuts under the age of 21 were Derek Jeter (20 years, 337 days), Dioner Navarro (20 years, 211 days) and Melky Cabrera (20 years, 330 days)...earned first major league win in second start on May 1 at Texas, tossing 6.1 hitless innings before being removed in the seventh inning with a left hamstring strain...placed on 15-day disabled list with a strained left hamstring May 3-August 4, missing 85 games... transferred to 60-day DL June 9...endured setback May 25 when he suffered a sprained left ankle while participating in agility drills in Tampa... selected to Triple-A All-Star Game July 11 at Isotopes Park in Albuquerque, pitching 0.2 innings of relief...named International League Pitcher of the Week July 23-29, going 2-0, 0.00 ERA (12.2 IP)...appeared in two ALDS games vs. Cleveland, allowing one earned run in 5.2 innings of relief.

2006: Selected to Eastern League All-Star Game and was named to the US team for the All-Star Futures Game at PNC Park in Pittsburgh...named Eastern League Pitcher of the Week August 7-13, going 2-0, 0.90 ERA (10.0 IP, 1 ER) with 15 strikeouts...led all EL pitchers in ERA (2.25) and fourth in strikeouts (138)...named to the minor league All-Star team as well as the Double-A All-Star team by Baseball America...ranked top right-handed pitching prospect in all of baseball by Baseball America entering 2007, also ranked as the Yankees top prospect for the second straight year and rated as having the best curveball and best control among Yankees minor leaguers...earned Kevin Lawn minor league Pitcher of the Year Award, given annually to the top pitching prospect in the Yankees organization.

2005: Spent two stints on DL with right shoulder inflammation...scheduled to start South Atlantic League All-Star Game June 28 but was scratched after being placed on the DL with mild inflammation in right shoulder...went 9-1, 2.19 ERA (86.1 IP, 21 ER) with 93 strikeouts in 17 combined appearances (16 starts) between both levels.

2004: Started professional career with GCL Yankees...appeared in just three games before suffering a fractured toe on his left foot.

PROFESSIONAL: Selected by New York-AL in first round (23rd overall) of 2004 First-Year Player Draft; signed by scout Jeff Patterson.

								AYING I		(U								
YEAR	CLUB	W-L	ERA	G	GS	CG SI	HO S		Н	R	ER	HR	HP	BB	SO	WP	K/9	BA
2004	GCL Yankees	0-0	0.00	3	3	0	0	5.0	4	0	0	0	0	0	8	0	14.4	.22
2005	Charleston	7-1	1.97	12	12	1	0	68.2	46	19	15	1	3	16	72	3	9.4	.19
	Tampa	2-0	3.06	5	4	0	0	17.2	8	6	6	0	3	4	21	0	10.7	.14
2006	Tampa	2-3	1.80	5	5	0	0	30.0	19	7	6	0	1	2	30	0	9.0	.17
	Trenton	10-3	2.25	21	21	0	0	116.0	73	30	29	5	2	32	138	5	10.7	.17
2007	Tampa	0-0	0.00	- 1	1	0	0	2.0	0	1	0	0	0	2	3	0	13.5	.00
	Trenton	0-0	1.29	2	2	0		7.0	5	1	1	0	0	2	11	0	14.1	.20
	Scranton/WB	4-1	2.20	5	5	0		28.2	16	7	7	0	1	8	28	2	8.8	.16
•••••	NEW YORK-AL	5-3	4.46	13	13	0		72.2	64	39	36	8	2	29	58	4	7.2	.23
2008	Charleston	2-0	0.00	2	0	0		0 6.2	3	0	0	0	0	2	6	2	8.1	.13
2000	Scranton/WB	1-0	5.90						34	19	19			9	31	0	9.6	
				6	6	0						2	2					.28
	NEW YORK-AL	0-4	6.62	8	8	0		34.0	43	26	25	3	1	15	23	2	6.1	.31
2009	Scranton/WB	3-0	1.86	3	3	0		19.1	17	4	4	2	0	3	19	0	8.8	23
	NEW YORK-AL	8-3	3.03	51	7	0		3 86.0	68	31	29	8	5	28	96	4	10.0	.21
2010	NEW YORK-AL	18-8	4.19	31	29	0		176.1	162	83	82	25	0	58	146	9	7.5	.24
2011	Staten Island	0-0	2.08	1	1	0	0	0 4.1	3	1	1	1	0	1	. 7	0	14.5	.18
	Trenton	1-0	1.86	2	2	0	0	9.2	6	2	2	0	0	4	11	0	10.2	.17
	NEW YORK-AL	5-5	5.79	17	14	1	1	74.2	84	48	48	9	4	27	47	3	5.7	.28
2012	NEW YORK-AL	16-13	4.19	32	32	1	0	191.1	196	101	89	35	6	46	165	3	7.8	.25
2013	NEW YORK-AL	4-14	5.19	30	29	0	0	145.2	170	91	84	24	5	42	121	6	7.5	.29
2014	MINNESOTA	16-10	3.52	32	32	1	0	209.2	221	88	82	16	5	16	186	1	8.0	.26
2015	MINNESOTA	11-9	4.40	27	25	1		155.1	184	76	76	29	2	16	94	1	5.4	.29
2016	MINNESOTA	1-7	5.95	12	11	1	0	59.0	76	40	39	11	0	13	34	0	5.2	.31
	League Totals	32-8	2.35	68	65	1	_	344.0	234	97	90	11	12	85	385	12	10.1	.19
	League Totals	84-76	4.41	253	200	5		3 1204.2	1268	623	590	168	30	290	970	33	7.2	.26
821																		
						HUGH	ES' B	ATTING I	RECOR	D								
BATTII	NG			AVIO	AD	D	ш				2.00							
Caree			1750	AVG	AB	R	Н	2B 3B	HR	RBI	SH	SF	HBP	BB	SO	SB	OBP	OP
	JUNE 10 35 400 (100 00)			.000	17	0	0	2B 3B 0 0	HR 0	RBI 0	SH 2	SF 0	HBP 0	BB 0	SO	SB 0	.000	OP
nie (17	0	0	0 0	0	0	2							
YFAR		W-I	FRA	.000	17 HU	O GHES'	o DWS	0 0 On seri	o Es ri	0	2	0	0	0	8	0	.000	.00
	OPPONENT	W-L	ERA	.000 G	17	O CG SI	O UWE S OH	0 0 On Seri V ip	0 ES RI H	0 COR R	2 ER	0 HR	0 HP	0 BB	8 SO	0 WP	.000 K/9	.00
2007	OPPONENT Cleveland	1-0	1.59	.000 G	17 HU GS 0	O CHES' CG SI O	0 DWE S 0H	0 0 ON SER V IP 0 5.2	0 ES R H 3	0 COR R 1	2 ER 1.	0 HR 1	0 HP 0	0 BB 0	SO 6	0 WP	.000 K/9 9.5	.00 BA
2007 2009	OPPONENT Cleveland Minnesota	1-0 0-0	1.59 9.00	.000 G 2	17 HU GS 0 0	O CG SI O O	0 I WE S 0 0	0 0 ON SER V IP 0 5.2 0 2.0	0 ES R H 3 5	0 COR R 1 2	2 ER 1 2	0 HR 1 0	0 HP 0 0	0 BB 0 1	\$0 6 3	0 WP 1 0	.000 K/9 9.5 13.5	.00 BA .14
2007 2009 2010	OPPONENT Cleveland Minnesota Minnesota	1-0 0-0 1-0	1.59 9.00 0.00	.000 G 2 3	17 HU GS 0 0	0 CHES' CG SI 0 0 0	0	0 0 ON SER V IP 0 5.2 0 2.0 0 7.0	0 ES R H 3 5 4	0 R 1 2 0	2 ER 1 2 0	0 HR 1 0	0 HP 0 0 0	0 BB 0 1 1	\$0 6 3 6	0 WP 1 0	.000 K/9 9.5 13.5 7.7	.00 BA .14 .50
2007 2009 2010 2011	OPPONENT Cleveland Minnesota Minnesota Detroit	1-0 0-0 1-0 0-0	1.59 9.00 0.00 0.00	.000 G 2 3 1	17 GS 0 0 1	0 EHES' CG SI 0 0 0 0	0	0 0 ON SER V IP 0 5.2 0 2.0 0 7.0 0 2.1	0 ES RI H 3 5 4 2	0 R 1 2 0 0	2 ER 1 2 0 0	0 HR 1 0 0	0 HP 0 0 0 0	0 BB 0 1 1 0	\$0 6 3 6 4	0 WP 1 0 0	.000 K/9 9.5 13.5 7.7 15.4	.00 BA .14 .50 .16
2007 2009 2010 2011 2012	OPPONENT Cleveland Minnesota Minnesota Detroit Baltimore	1-0 0-0 1-0 0-0 0-0	1.59 9.00 0.00 0.00 1.35	.000 G 2 3 1 2	17 GS 0 0 1 0	0 GHES' CG SI 0 0 0 0 0	0	0 0 ON SER V IP 0 5.2 0 2.0 0 7.0 0 2.1 0 6.2	0 ES R 1 H 3 5 4 2 4	0 R 1 2 0 0 1	2 ER 1 2 0 0 1	0 HR 1 0 0 0 1	0 HP 0 0 0 0	0 BB 0 1 1 0 3	\$0 6 3 6 4 8	0 WP 1 0 0	.000 K/9 9.5 13.5 7.7 15.4 10.8	.00 BA .14 .50 .16 .22
YEAR 2007 2009 2010 2011 2012 Divisio	OPPONENT Cleveland Minnesota Minnesota Detroit	1-0 0-0 1-0 0-0	1.59 9.00 0.00 0.00	.000 G 2 3 1	17 GS 0 0 1	0 EHES' CG SI 0 0 0 0	0	0 0 ON SER V IP 0 5.2 0 2.0 0 7.0 0 2.1	0 ES RI H 3 5 4 2	0 R 1 2 0 0	2 ER 1 2 0 0	0 HR 1 0 0	0 HP 0 0 0 0	0 BB 0 1 1 0	\$0 6 3 6 4	0 WP 1 0 0	.000 K/9 9.5 13.5 7.7 15.4	.00 BA .14 .50 .16 .22
2007 2009 2010 2011 2012	OPPONENT Cleveland Minnesota Minnesota Detroit Baltimore	1-0 0-0 1-0 0-0 0-0	1.59 9.00 0.00 0.00 1.35	.000 G 2 3 1 2	HU GS 0 0 1 0 1	0 GHES' CG SI 0 0 0 0 0	0	0 0 0 0 SER V IP 0 5.2 0 2.0 0 7.0 0 2.1 0 6.2 0 23.2	0 ES R H 3 5 4 2 4 18	0 R 1 2 0 0 1 4	2 ER 1 2 0 0 1	0 HR 1 0 0 1 2	0 HP 0 0 0 0	0 BB 0 1 1 0 3	\$0 6 3 6 4 8	0 WP 1 0 0	.000 K/9 9.5 13.5 7.7 15.4 10.8	.00 BA .14 .50 .16 .22
2007 2009 2010 2011 2012 Divisio	OPPONENT Cleveland Minnesota Minnesota Detroit Baltimore on Series Totals	1-0 0-0 1-0 0-0 0-0	1.59 9.00 0.00 0.00 1.35	.000 G 2 3 1 2 1 9	HU GS 0 0 1 0 1	0	0	ON SERR V IP O 5.2 O 2.0 O 7.0 O 2.1 O 6.2 O 23.2	0 ES R H 3 5 4 2 4 18	0 R 1 2 0 0 1	2 ER 1 2 0 0 1 1 4	0 HR 1 0 0 1 2	0 HP 0 0 0 0	0 BB 0 1 1 0 3	\$0 6 3 6 4 8	0 WP 1 0 0	.000 K/9 9.5 13.5 7.7 15.4 10.8	.000 BAA .144 .500 .166 .222 .166
2007 2009 2010 2011 2012 Divisio	OPPONENT Cleveland Minnesota Minnesota Detroit Baltimore on Series Totals OPPONENT	1-0 0-0 1-0 0-0 0-0 2-0	1.59 9.00 0.00 0.00 1.35 1.52	.000 G 2 3 1 2 1 9	17 HU GS 0 0 1 1 1 1 ES' L	0 CG SI 0 0 0 0 0 0 CHECK	0 DIVIS HO S O O O O O O O O O O O O O O O O O	ON SERI V IP O 5.2 O 2.0 O 7.0 O 2.1 O 6.2 O 23.2 V IP	0 ES RI H 3 5 4 2 4 18	0 R 1 2 0 0 1 4 R	2 ER 1 2 0 0 1 4	0 HR 1 0 0 1 2	0 HP 0 0 0 0	0 BB 0 1 1 0 3 5	\$0 6 3 6 4 8 27	0 WP 1 0 0 0 1	.000 K/9 9.5 13.5 7.7 15.4 10.8 10.3	.000 BAA .144 .500 .166 .222 .166 .200
2007 2009 2010 2011 2012 Divisio YEAR 2009	OPPONENT Cleveland Minnesota Minnesota Detroit Baltimore on Series Totals OPPONENT Los Angeles-AL	1-0 0-0 1-0 0-0 0-0 2-0 W-L 0-1	1.59 9.00 0.00 0.00 1.35 1.52 ERA 3.38	.000 G 2 3 1 2 1 9	17 HU GS 0 1 1 1 1 ES' GS 0	0 CG SI 0 0 0 0 0 0 EAGUE CG SI	0 DIVIS HO S O O O O O O O O O O O O O O O O O	0 0 0 SERI V IP O C.2.2 O O C.2.2 O O C.2.2 O O O O O O O O O	0 ES RI H 3 5 4 2 4 18	0 R R 1 2 0 0 1 4 4 R S R R 1 1	2 ER 1 2 0 0 1 4 ER 1 ER 1	HR 1 0 0 0 1 2 RIJ HR 0	0 HP 0 0 0 0 0	0 BB 0 1 0 3 5	\$0 6 3 6 4 8 27	0 WP 1 0 0 0 1	.000 K/9 9.5 13.5 7.7 15.4 10.8 10.3	.000 BA .144 .500 .166 .222 .166 .200 BA .300
2007 2009 2010 2011 2012 Division YEAR 2009 2010	OPPONENT Cleveland Minnesota Minnesota Detroit Baltimore on Series Totals OPPONENT Los Angeles-AL Texas	1-0 0-0 1-0 0-0 0-0 2-0 W-L 0-1 0-2	1.59 9.00 0.00 0.00 1.35 1.52 ERA 3.38 11.42	.000 G 2 3 1 2 1 9	17 HU GS 0 0 1 1 1 1 ES' L GS 0 2	0	0	ON SERN V IP O 5.2 O 2.0 O 7.0 O 2.1 O 6.2 O 23.2 V IP O 5.2 V IP O 8.2	0 ES R H 3 5 4 2 4 18	0 R R 1 2 0 0 0 1 4 4 KN 5 S R R 1 1 1 1 1	2 ER 1 2 0 0 1 4 ER ER 1 1 1 1	HR 1 0 0 0 1 1 2 RD HR 0 1 1	0 HP 0 0 0 0 0 0 HP 0	BB 0 1 1 0 3 5 5 BB BB 1 7	\$0 6 3 6 4 8 27	0 WP 1 0 0 0 0 1	.000 K/9 9.5 13.5 7.7 15.4 10.8 10.3 K/9 10.1 6.2	.000 BAA .144 .500 .166 .222 .166 .200 BAA .300 .36
2007 2009 2010 2011 2012 Divisio YEAR 2009 2010 2012	OPPONENT Cleveland Minnesota Minnesota Detroit Baltimore on Series Totals OPPONENT Los Angeles -AL Texas Detroit	1-0 0-0 1-0 0-0 0-0 2-0 W-L 0-1 0-2	1.59 9.00 0.00 1.35 1.52 ERA 3.38 11.42 3.00	.000 G 2 3 1 2 1 9	17	0	0	ON SERN V IP O 5.2 O 2.0 O 7.0 O 2.1 O 6.2 O 23.2 V IP O 2.2 O 3.0 O 3.0	0 ES R H 3 5 4 4 18 H H 4 4 4 3 3 6 6 6 6 6 6 6 6	R 1 2 0 0 1 4 1 1 1 1 1	2 ER 1 2 0 0 0 1 4 FRECO ER 1 1 1 1 1 1	HR 1 0 0 0 1 1 2 RD HR 0 1 1 1	HP 0 0 0 0 0 0 0 0 0 0 0 0 0 0 0 0 0 0 0	BB 0 1 1 1 0 3 3 5 5 BB BB 1 7 7 3	\$0 6 3 6 4 8 27 \$0 50 3 6 1	WP 1 0 0 0 1 1 WP 0 0 2 0 0	K/9 9.5 13.5 7.7 15.4 10.8 10.3 K/9 6.2 3.0	.000 BAA .144 .500 .166 .222 .166 .200 BAA .300 .366 .25
2007 2009 2010 2011 2012 Divisio YEAR 2009 2010 2012	OPPONENT Cleveland Minnesota Minnesota Detroit Baltimore on Series Totals OPPONENT Los Angeles-AL Texas	1-0 0-0 1-0 0-0 0-0 2-0 W-L 0-1 0-2	1.59 9.00 0.00 0.00 1.35 1.52 ERA 3.38 11.42	.000 G 2 3 1 2 1 9	17 HU GS 0 0 1 1 1 1 ES' L GS 0 2	0	0	ON SERN V IP O 5.2 O 2.0 O 7.0 O 2.1 O 6.2 O 23.2 V IP O 5.2 V IP O 8.2	0 ES R H 3 5 4 2 4 18	0 R R 1 2 0 0 0 1 4 4 KN 5 S R R 1 1 1 1 1	2 ER 1 2 0 0 1 4 ER ER 1 1 1 1	HR 1 0 0 0 1 1 2 RD HR 0 1 1	0 HP 0 0 0 0 0 0 HP 0	BB 0 1 1 0 3 5 5 BB BB 1 7	\$0 6 3 6 4 8 27	0 WP 1 0 0 0 0 1	.000 K/9 9.5 13.5 7.7 15.4 10.8 10.3 K/9 10.1 6.2	.000 BAA .144 .500 .166 .222 .166 .200 BAA .300 .366 .255
2007 2009 2010 2011 2012 Divisio YEAR 2009 2010 2012 Leagu	OPPONENT Cleveland Minnesota Minnesota Detroit Baltimore on Series Totals OPPONENT Los Angeles-AL Texas Detroit e Championship To	1-0 0-0 1-0 0-0 0-0 2-0 W-L 0-1 0-2 0-1 tals 0-4	1.59 9.00 0.00 0.00 1.35 1.52 ERA 3.38 11.42 3.00 8.16	.000 G 2 3 1 2 1 9 HIUI-H G 3 2 1 6	17 HU GS 0 0 1 1 1 1 ES' L GS 0 2 1 3	0	0	ON SERI V IP 0 2.0 0 2.0 0 7.0 0 2.1 0 6.2 0 23.2 V IP 0 0 2.2 0 3.0 0 14.1	0 ES RI	0 R R 1 2 0 0 0 1 4 4 R R R 1 1 1 1 1 3 1 3 CORD	ER 1 2 0 0 1 4 FIGURE 1 1 1 1 1 1 1 3	HR 1 0 0 1 1 1 2	HP 0 0 0 0 0 0 0 0 0 0 0 0 0 0 0 0 0 0 0	BB 0 1 1 0 3 3 5 5 BB 1 7 7 3 1 1 1	\$0 6 3 6 4 8 27 \$0 3 6 1 1	0 WP 1 0 0 0 0 1	K/9 9.5 13.5 7.7 15.4 10.8 10.1 6.2 3.0 6.3	.000 BAA .144 .500 .166 .222 .166 .200 BAA .300 .365 .255 .333
2007 2009 2010 2011 2012 Divisio YEAR 2009 2010 2012 Leagu	OPPONENT Cleveland Minnesota Detroit Baltimore on Series Totals OPPONENT Los Angeles-AL Texas Detroit e Championship To	1-0 0-0 1-0 0-0 0-0 2-0 W-L 0-1 0-2 0-1 tals 0-4	1.59 9.00 0.00 1.35 1.52 ERA 3.38 11.42 3.00 8.16	.000 G 2 3 1 2 1 9	17 GS 0 1 1 1 ES' L GS 0 2 1 3 HILL GS	0	0	ON SERI V IP D 5.2 D 2.0 D 7.0 D 2.1 D 6.2 D 23.2 MPIONSI V IP O 2.2 D 3.0 D 14.1	0 ES RI H 3 3 5 4 4 2 4 4 18 18 11 P S G H 4 4 1 4 4 3 2 2 1 5 S RE H	0 R R 1 2 0 0 1 4 4 R R R R 1 1 1 1 1 1 3 R R R R R R R R R	2 ER 1 2 0 0 0 1 4 4 ER 1 1 1 1 1 3 ER ER	HR 1 0 0 1 2 PRI 1 1 1 1 2 PRI 1 1 1 1 1 1 1 1 1 1 1 1 1 1 1 1 1 1 1	HP 0 0 0 0 0 0 0 0 0 0 0 0 0 0 0 0 0 0 0	BB 0 1 1 0 3 3 5 5 BB 1 7 3 3 11	\$0 6 3 6 4 8 27 \$0 3 6 1 10	WP 1 1 0 0 0 0 1 1 WP 0 0 2 2 WP	K/9 9.5 13.5 7.7 15.4 10.8 10.3 10.1 6.2 3.0 6.3	BAA .30 .366 .25 .33
2007 2009 2010 2011 2012 Divisio YEAR 2009 2010 2012 Leagu	OPPONENT Cleveland Minnesota Minnesota Detroit Baltimore on Series Totals OPPONENT Los Angeles-AL Texas Detroit e Championship To	1-0 0-0 1-0 0-0 0-0 2-0 W-L 0-1 0-2 0-1 tals 0-4	1.59 9.00 0.00 0.00 1.35 1.52 ERA 3.38 11.42 3.00 8.16	.000 G 2 3 1 2 1 9 HIUI-H G 3 2 1 6	17 HU GS 0 0 1 1 1 1 ES' L GS 0 2 1 3	0	0	ON SERI V IP 0 2.0 0 2.0 0 7.0 0 2.1 0 6.2 0 23.2 V IP 0 0 2.2 0 3.0 0 14.1	0 ES RI	0 R R 1 2 0 0 0 1 4 4 R R R 1 1 1 1 1 3 1 3 CORD	ER 1 2 0 0 1 4 FIGURE 1 1 1 1 1 1 1 3	HR 1 0 0 1 1 1 2	HP 0 0 0 0 0 0 0 0 0 0 0 0 0 0 0 0 0 0 0	BB 0 1 1 0 3 3 5 5 BB 1 7 7 3 1 1 1	\$0 6 3 6 4 8 27 \$0 3 6 1 1	0 WP 1 0 0 0 0 1	K/9 9.5 13.5 7.7 15.4 10.8 10.1 6.2 3.0 6.3	BAA .30 .366 .255 .333
2007 2009 2010 2011 2012 Divisio YEAR 2009 2010 2012 Leagu	OPPONENT Cleveland Minnesota Detroit Baltimore on Series Totals OPPONENT Los Angeles-AL Texas Detroit e Championship To	1-0 0-0 1-0 0-0 0-0 2-0 W-L 0-1 0-2 0-1 tals 0-4	1.59 9.00 0.00 1.35 1.52 ERA 3.38 11.42 3.00 8.16	.000 G 2 3 1 2 1 9	17 HU GS 0 1 1 1 ES' 1 GS 0 2 1 3 HI GS 0	0	0 DIVIS HO S O O O O O O O O O O O O O O O O O	ON SERI V IP 5.2 0 2.0 0 7.0 0 2.1 0 6.2 0 23.2 V IP 0 2.2 0 3.0 0 14.1 D SERI V IP 0 1.2	0 ES RI H 3 5 4 2 4 18 IIP SI H 4 3 21	0 R 1 2 0 0 0 1 4 4 1 1 1 1 1 1 1 3 R R 3	2 ER 1 2 0 0 1 4 11 1 1 1 1 1 1 1 1 1 1 3 ER 3	HR 1 0 0 1 2 PRI 1 1 1 1 2 PRI 1 1 1 1 1 1 1 1 1 1 1 1 1 1 1 1 1 1 1	HP 0 0 0 0 0 0 0 0 0 0 0 0 0 0 0 0 0 0 0	BB 0 1 1 0 3 3 5 5 BB 1 7 3 3 11	\$0 6 3 6 4 8 27 \$0 3 6 1 10	WP 1 1 0 0 0 0 1 1 WP 0 0 2 2 WP	K/9 9.5 13.5 7.7 15.4 10.8 10.3 10.1 6.2 3.0 6.3	
2007 2009 2010 2011 2012 Divisio YEAR 2009 2010 2012 Leagu YEAR 2009	OPPONENT Cleveland Minnesota Minnesota Detroit Baltimore on Series Totals OPPONENT Los Angeles-AL Texas Detroit e Championship To OPPONENT Philadelphia	1-0 0-0 1-0 0-0 2-0 W-L 0-1 0-2 0-1 tals 0-4	1.59 9.00 0.00 0.00 1.35 1.52 ERA 3.38 11.42 3.00 8.16	.000 G 2 3 3 1 2 9 HILLHI G 3 2 1 6	17 HU GS 0 0 1 1 1 1 ES' I GS 0 2 1 3 HI GS 0	0	0 DIVIS HO S O O O O O O O O O O O O O O O O O	ON SERI V IP 5.2 0 2.0 0 7.0 0 2.1 0 6.2 0 23.2 V IP 0 2.2 0 3.0 0 14.1 D SERI V IP 0 1.2	0 ES RI H 3 5 4 2 4 18 IIP SE H 4 2 ES RE H 2	0 R 1 2 0 0 0 1 4 4 1 1 1 1 1 1 1 3 8 R 3 3 4 0 0 0 0 0 0 0 0 0 0 0 0 0 0 0 0 0	2 ER 1 2 0 0 1 4 4 ER 1 11 1 1 1 1 3 ER 3	HR 1 0 0 0 1 2 ERD HR 0 1 2 ERD HR 1 1 2 ERD HR 1	HP 0 0 0 0 0 0 0 0 0 0 0 0 0 0 0 0 0 0 0	BB 0 1 1 0 3 3 5 5 BB 1 7 3 3 11 BB 2	\$0 6 3 6 4 8 27 \$0 3 6 1 10	WP 1 0 0 0 0 1 1 WP 0 0 2 2 WP 0	K/9 9.5 13.5 7.7 15.4 10.8 10.3 K/9 10.1 6.2 3.0 6.3	.000 BAA .144 .500 .166 .222 .166 .200 BAA .300 .336 .255 .333
2007 2009 2010 2011 2012 Divisio YEAR 2009 2010 2012 Leagu YEAR 2009	OPPONENT Cleveland Minnesota Detroit Baltimore on Series Totals OPPONENT Los Angeles-AL Texas Detroit e Championship To	1-0 0-0 1-0 0-0 0-0 2-0 W-L 0-1 0-2 0-1 tals 0-4	1.59 9.00 0.00 1.35 1.52 ERA 3.38 11.42 3.00 8.16	.000 G 2 3 1 2 1 9	17 HU GS 0 1 1 1 ES' 1 GS 0 2 1 3 HI GS 0	0	0	ON SERI V IP 5.2 0 2.0 0 7.0 0 2.1 0 6.2 0 23.2 V IP 0 2.2 0 3.0 0 14.1 D SERI V IP 0 1.2	0 ES RI H 3 5 4 2 4 18 IIP SI H 4 3 21	0 R 1 2 0 0 0 1 4 4 1 1 1 1 1 1 1 3 R R 3	2 ER 1 2 0 0 1 4 11 1 1 1 1 1 1 1 1 1 1 3 ER 3	HR 1 0 0 1 2 PRI 1 1 1 1 2 PRI 1 1 1 1 1 1 1 1 1 1 1 1 1 1 1 1 1 1 1	HP 0 0 0 0 0 0 0 0 0 0 0 0 0 0 0 0 0 0 0	BB 0 1 1 0 3 3 5 5 BB 1 7 3 3 11	\$0 6 3 6 4 8 27 \$0 3 6 1 10	WP 1 1 0 0 0 0 1 1 WP 0 0 2 2 WP	K/9 9.5 13.5 7.7 15.4 10.8 10.3 10.1 6.2 3.0 6.3	BAA .30 .366 .255 .333



FELIX Jorge

HEIGHT/WEIGHT: 6-2/170
RATS/THROWS: R/R

BORN: 1/2/94 in Santiago, DR **OPENING DAY AGE:** 23

RESIDES: Santiago, DR **ACQUIRED:** Signed as undrafted free agent, 2/21/11

M.L. SERVICE: None

CONTRACT STATUS: Signed thru 2017



RIGHT-HANDED PITCHER

76

PERSONAL: Felix De Jesus Jorge...signed by Twins as undrafted free agent in February of 2011 as a 17-year-old from Santiago, Dominican Republic.

- * Began season with Single-A Ft. Myers.
- Named Twins minor league Player of the Week June 18, making one start at Lakeland (June 15), allowing one run on six hits in 7.2 innings pitched with no walks and six strikeouts.
- Named MiLB.com Florida State League Player of the Month in June, going 5-0, 1.59 ERA (34.0 IP, 6 ER) with two walks, 31 strikeouts and two complete games (1 shutout) in five starts.
- * Named Florida State League Midseason All-Star.
- * Won seven straight games for the Miracle and was promoted to Double-A Chattanooga July 7.
- * Made 11 starts for the Lookouts, including a 9.0-inning complete game in final start September 5 at Jackson.
- © Combined to go 12-8, 2.69 ERA (167.1 IP, 50 ER) with 23 walks, 109 strikeouts and three complete games in 25 starts between Ft. Myers and Chattanooga.
- Added to Twins 40-man roster November 18.
- * Named eighth best prospect in Twins system by Baseball America entering 2017.

2015: Spent entire season with Single-A Cedar Rapids...named Midwest League Pitcher of the Week April 20 after going 1-0, 0.75 ERA (12.0 IP, 1 ER) with four walks and 19 strikeouts in two starts...named the Twins minor league Player of the Week July 24 after going 1-0, 2.57 ERA (7.0 IP, 2 ER) with one walk and seven strikeouts for the Kernels...named a Midwest League Midseason All-Star...finished the season with the seventh best ERA (2.79) among Twins minor leaguers and in the Midwest League...had the second lowest baserunners-per-9.0 IP (9.58) and opponent batting average (.225) in the Midwest League, and third lowest WHIP (1.06) in the ML...ranked 24th best prospect in the Twins system by Baseball America, entering 2016.

2014: Split season between Single-A Cedar Rapids and Rookie-Elizabethton...named the Appalachian League Pitcher of the Year and Postseason All-Star...finished third in the Appy League in innings (66.0), fourth in ERA (2.73), and fifth in strikeouts-per-9.0 innings (8.32) and WHIP (1.20)... named a Baseball America Rookie Class-A All-Star and the 28th best prospect in the Twins system by Baseball America entering 2015.

2013: Played entire season with Rookie-Elizabethton, making a team-high 12 starts...72 strikeouts were third most in the Appalachian League while his 10.62 strikeouts-per-9.0 innings pitched led the League...named the 17th best prospect in the Twins system by Baseball America entering 2014.

2012: Pitched second professional season with GCL Twins, appearing in 12 games (7 starts), recording 37 strikeouts in 34.2 innings pitched.

2011: Spent first professional season with DSL Twins, appearing in nine games (5 starts), posting a 2.67 ERA (27.0 IP, 8 ER).

PROFESSIONAL: Signed by Minnesota as undrafted free agent February 21, 2011; signed by scout Fred Guerrero.

							JO	IGE'S	PLA	YING F	ECOF	RD O								
YEAR	CLUB	CH'S	W-L	ERA	G	GS	CG	SHO	SV	IP	Н	R	ER	HR	HP	BB	SO	WP	K/9	BAA
2011	DSL Twins		2-1	2.67	9	5	0	0	1	27.0	19	12	8	0	2	9	26	4	8.7	.192
2012	GCL Twins		0-3	2.34	12	7	0	0	1	34.2	30	11	9	0	2	12	37	5	9.6	.221
2013	Elizabethton		2-2	2.95	12	12	0	0	0	61.0	56	26	20	2	2	18	72	5	10.6	.245
2014	Cedar Rapids		2-5	9.00	12	8	0	0	0	39.0	57	40	39	9	2	20	23	5	5.3	.354
	Elizabethton		4-2	2.59	12	12	2	1	0	66.0	58	20	19	2	4	14	61	4	8.3	.237
2015	Cedar Rapids	09	6-7	2.79	23	22	0	0	0	142.0	118	52	44	11	3	32	114	6	7.2	.225
2016	Ft. Myers	100	9-3	1.55	14	14	2	1	0	93.0	76	19	16	3	4	11	77	3	7.5	.226
12.00	Chattanooga		3-5	4.12	11	11	1	0	0	74.1	83	34	34	7	1	12	32	2	3.9	.290
Minor	League Totals	1	28-28	3.17	105	91	- 5	2	2	537.0	497	214	189	34	20	128	442	34	7.4	.246





HEIGHT/WEIGHT: 6-4/220 BATS/THROWS: L/L

AIS/IHKUWS: L/L

BORN: 2/10/93 in Berlin, Germany

OPENING DAY AGE: 24

RESIDES: San Francisco, CA

ACQUIRED: Signed as an undrafted free agent, 7/11/09

M.L. SERVICE: 153 days

CONTRACT STATUS: Signed thru 2017



OUTFIELDER

26

AL LEADERS

RBI FOR ROOKIES IN 2016

Nomar Mazara, TEX

 Max Kepler, MIN

 3. Dae-Ho Lee, SEA
 49

 4. Cheslor Cuthbert, KC
 46

5. Tyler Naquin, CLE.....

PERSONAL: Maximilian Kepler-Rozycki...attended John F. Kennedy School, an American school in Berlin and the St. Emmeram Academy in Regensburg in 2008, where he trained for baseball... attended Ft. Myers South (FL) High School in time for his junior year of high school...his parents Marek Rozycki and Kathy Kepler were both professional ballet dancers in Berlin...grew up playing baseball, soccer, tennis, swimming and skiing; was given a tennis scholarship to the Steffi Graf Tennis Foundation in Berlin...played baseball for Buchbinder Legionäre Regensburg of Bundesliga, the highest baseball league in Germany.

CAREER HIGHLIGHTS: Given 2016 Bill Boni Award for Twins Rookie of the Year...hit three home runs August 1, 2016 at Cleveland, becoming fifth player (6 now) in club history with a three-homer

2016 SINGLE-GAME HIGHS Hits: 4, 8/1 at CLE HR: 3, 8/1 at CLE **RBI:** 7, 7/2 vs. TEX GS: 1, 7/10 at TEX Hit-Streak: 9, 6/14-23 SB: 1, 6x, last 9/28 at KC **CAREER SINGLE-GAME HIGHS** Hits: 4, 8/1/16 at CLE HR: 3, 8/1/16 at CLE RBI: 7, 7/2/16 vs. TEX GS: 1, 7/10/16 at TEX Hit-Streak: 9, 6/14-23/16 SB: 1, 6x, last 9/28/16 at KC MULTI-HOMER GAMES WALK-OFF HITS 6/12/16 vs. BOS (HR) 7/2/16 vs. TEX 8/1/16 at CLE (3)

game, joining Bob Allison, Harmon Killebrew, Tony Oliva and Justin Morneau, (Brian Dozier became sixth later in season)...named Co-AL Player of the Week with teammate Joe Mauer August 8, 2016...ranked third best prospect in Twins system entering 2016, as well as best strike-zone discipline by Baseball America...earned Southern League Most Valuable Player Award in 2015...2015 recipient of Sherry Robertson Award for Twins minor league Player of the Year...selected to World Team for SiriusXM Futures Game in 2015...named Southern League Mid- and Postseason All-Star in 2015...named 12th best prospect in Twins system by Baseball America entering 2015...ranked eighth best prospect in Twins organization by Baseball America entering the 2013 season...one of 43 German-born players to play Major League Baseball entering 2016.

2016:

- * Optioned from Twins spring training to Triple-A Rochester March 25.
- Played two games for the Red Wings before being recalled from Rochester April 9 (Danny Santana - disabled list).
- Played just seven games for the Twins before being optioned back to Rochester April 25 (Santana reinstated).
- Hit .288 (30-for-104) with four doubles and six triples for the Red Wings before being recalled again June 1 (Miguel Sano - disabled list).
- # Hit first career home run June 12 vs. Boston off Matt Barnes, a three-run walk-off...became the fourth Twin to ever hit first career homer as walk-off, joining Jim Nettles (July 11, 1971 vs. KC), Dan Masteller (July 28, 1995 vs. NYY) and Terry Tiffee (April 4, 2004 vs. KC).
- Recorded first career three-hit game, including a double and home run, June 19 vs. New York-AL.
- # Hit nine doubles in June, tied for second most in the AL.
- * Recorded first career two-homer game July 2 vs. Texas, and set Twins rookie record with seven RBI in one game.
- # Hit eight home runs with 23 RBI in 25 July games; tied for first in the AL for the month in home runs and second in RBI.
- Went 4-for-6 with three home runs and six RBI August 1 at Cleveland, becoming fifth player in club history with a three-homer game, joining Bob Allison (May 17, 1963 at Cleveland), Harmon Killebrew (September 21, 1963 at Boston), Tony Oliva (July 3, 1973 at Kansas City) and Justin Morneau (July 6, 2007 at Chicago-AL)...became first rookie in Twins history with two games of six-plus RBI in one season...was second rookie in baseball in 2016 with three-homer game, joining Corey Seager (June 3 vs. ATL)...his 13 total bases were tied with C.J. Cron for third most in baseball in 2016, trailing Kris Bryant (16) and Yasmani Grandal (14); also most total bases for a rookie since Andrew McCutchen had 13 in 2009...tied Tim Teufel (September 16, 1983 vs. TOR) for most total bases for rookie in Twins history...according to Elias, he became the first European-bom player in baseball history to homer three times in a game.
- Named Co-AL Player of the Week with teammate Joe Mauer August 8...hit .370 (10-for-27) with nine runs scored, four home runs, 11 RBI, six walks and two stolen bases in seven games...ranked first in the AL in runs scored and RBI, tied for first in walks, tied for second in home runs and stolen bases, tied for fourth in total bases (22), fifth in slugging percentage (.815) and eighth in on-base percentage (.471)... became the fourth Twins rookie to ever win this award, joining Danny Santana (2014). Carlos Gomez (2008) and Marty Cordova (1995).

- # Hit five home runs and recorded 21 RBI in 28 August games; the RBI were tied for first among rookies during the month, while homers were tied for second.
- Finished with 17 home runs, ninth most among rookies in club history; finished with 63 RBI, 10th most among rookies in club history.
- Ranked third on club in home runs (17) and RBI (63), fourth in runs (52), and fifth in walks (42).
- Led all AL rookies in walks, second in RBI, third in home runs, fourth in games (113), and fifth in hits (93).
- @ Given 2016 Bill Boni Award for Twins Rookie of the Year, as voted on by the Twin Cities Chapter of the BBWAA.

2015: Played in second career Twins spring training and was optioned to Double-A Chattanooga roster March 15...named Twins minor league Player of the Week and Southern League Player of the Week May 25, hitting, 500 (12-for-24) with three doubles, two home runs, nine RBI, four walks and a .571 on-base percentage in seven games...named Southern League Player of the Week again June 22, hitting, 636 (14-for-22) with four triples, four RBI, four walks, six runs scored and a .704 on-base percentage in six games...named Twins minor league Player of the Month for June, hitting .364 (32-for-88) with six doubles, five triples, one home run, 17 RBI and 18 walks in 25 games...placed on 7-day disabled list from July 9-16 with left shoulder inflammation...selected to World Team for SiriusXM Futures Game but did not play due to shoulder injury...named Southern League Mid- and Postseason All-Star...named Twins minor league Player of the Month for July, hitting .306 (22-for-72) with five doubles, two triples, three home runs, 15 RBI and 13 walks in 20 games...named Southern League Most Valuable Player, hitting .322 (131-for-407) with 32 doubles, 13 triples, nine home runs, 71 RBI, 76 runs scored and 67 walks in 112 games for the Lookouts...hit three home runs (1 grand slam) in the five-game Southern League Championship against Biloxi, helping guide the Lookouts to Southern League Championship...named to Baseball America's Minor League Baseball All-Star team...recalled from Chattanooga September 22...made major league debut September 27 at Detroit, striking out in pinch-hit appearance...recorded first major league hit October 4 vs. Kansas City, singling off Johnny Cueto...recipient of Sherry Robertson Award for Twins minor league Player of the Year...named an outfielder on Milb.com Twins organizational All-Star team...ranked sixth best prospect in Southern League by Baseball America, entering 2016.

2014: Played in first career Twins spring training and was optioned to Single-A Ft. Myers March 9 and spent entire season there...placed on 7-day disabled list July 21 with a right thumb contusion; reinstated July 29...placed for Salt River in the Arizona Fall League, hitting .307 (23-for-75) with four doubles, three triples, seven RBI and 13 runs scored in 18 games...named 12th best prospect in Twins system by Baseball America entering 2015.

2013: Spent the season with Single-A Cedar Rapids...played in the Arizona Fall League with Glendale Desert Dogs, hitting .234 (15-for-64) with five doubles, four RBI, eight runs scored and seven walks in 18 games...added to Twins 40-man roster November 20.

2012: Spent second season with Rookie Elizabethton...named Twins minor league Player of the Month for July, hitting .333 (32-for-96) with seven doubles, seven home runs, 28 RBI and 19 runs scored...earned Appalachian League Topps/Minor League Baseball Player of the Year award... named Appalachian League Postseason All-Star...named Baseball America Rookie All-Star...ranked seventh best prospect in Appalachian League by Baseball America entering the 2013 season.

2011: Spent entire season with Rookie Elizabethton...hit first professional home run July 14 vs. Pulaski...ranked 20th best prospect in Twins organization by Baseball America entering 2012.


2010: Spent first professional season with the GCL Twins...finished fifth on team in hits (40)...ninth ranked prospect in Gulf Coast League and 11th best in the Twins organization by Baseball America entering 2011.

2009: Ranked 10th best prospect in the Twins organization by *Baseball America* entering 2010.

PROFESSIONAL: Signed by Twins as undrafted free agent by Twins July 11, 2009 by Twins Vice President of Player Personnel Mike Radcliff.

						KEP	LER'S	PLAY	'ING I	RECO	AU .								
YEAR	CLUB	AVG	G	AB	R	Н	2B	3B	HR	RBI	SH	SF	HBP	BB	SO	SB	CS	OBP	OPS
2010	GCL Twins	.286	37	140	15	40	6	1	0	11	0	0	0	13	27	6	1	.346	.689
2011	Elizabethton	.262	50	191	29	50	11	3	1	24	2	2	3	23	54	1	1	.347	.713
2012	Elizabethton	.297	59	232	40	69	16	5	10	49	0	2	8	27	33	7	0	.387	.926
2013	Cedar Rapids	.237	61	236	35	56	11	3	9	40	0	1	2	24	43	2	0	.312	.736
2014	Ft. Myers	.264	102	364	53	96	20	6	5	59	2	2	5	34	62	6	2	.333	.726
2015	Ft. Myers	.250	6	24	4	6	2	0	0	0	0	0	- 0	2	5	1	0	.308	.641
	Chattanooga	.322	112	407	76	131	32	13	9	71	1	5	2	67	63	18	4	.416	.947
-	MINNESOTA	.143	3	7	0	1	0	0	0	0	0	0	0	0	3	0	0	.143	.286
2016	Rochester	.282	30	110	16	31	4	6	1	19	0	2	- 0	16	14	1	1	.367	.822
	MINNESOTA	.235	113	396	52	93	20	2	17	63	1	5	3	42	93	6	2	.309	.733
Minor	League Totals	.281	457	1704	268	479	102	37	35	273	5	14	20	206	301	42	9	.363	.809
Major	League Totals	.233	116	403	52	94	20	2	17	63	1	5	3	42	96	6	2	.307	.726

		KEP	LER'S CARE	ER FIELDING	RECORD			
POSITION	PCT	G	P0	A	E	TC	DP	PB
Outfield	.971	114	227	9	7	243	4	
First Base	1.000	2	5	0	0	5	0	
Totals	.972	116	232	9	- 7	248	4	Mill = 30/20



BRANDON KINTZLER

HEIGHT/WEIGHT: 6-0/191
BATS/THROWS: R/R
BORN: 8/1/84 in Las Vegas, NV
OPENING DAY AGE: 32
RESIDES: Las Vegas, NV

ACQUIRED: Signed as minor league free agent, 12/15/15

M.L. SERVICE: 5 years, 3 days CONTRACT STATUS: Signed thru 2017



RIGHT-HANDED PITCHER

27

PERSONAL: Brandon L. Kintzler...wife, Melissa...son, Knox (10/27/15)...attended Palo Verde High School in Las Vegas, NV... attended Pasadena City College and Dixie State College...in 2004, served as manager at a Cold Stone Creamery in Las Vegas which was owned by his sister, Amy...worked in the front office of the Winnipeg Goldeyes during the 2008 offseason, selling season tickets for the independent team he once pitched for...during the 2009 offseason, worked as a limo driver for the Wynn Hotel in Las Vegas...participated in 2017 Twins Winter Caravan.

2016 SINGLE-GAME HIGHS	
IP: 1.2, 2x, last 8/29 at CLE Walks: 2, 9/4	1 vs. CWS
SO: 3, 9/4 vs. CWS CG:	
Save-Streak: 8, 6/8-7/23 Low-Hit:	
CAREER SINGLE-GAME HIGHS	
	12/14 at NYM
SO: 5, 4/25/11 vs. CIN CG: -	
Save-Streak: 8, 6/8-7/23/16	

2016.

- . Was an invite to Twins spring training, reassigned to minor league camp March 29 and began season at Triple-A Rochester.
- Appeared in 10 games for the Red Wings, going 4-1, 3.52 ERA (15.1 IP, 6 ER) with three walks and 11 strikeouts.
- * Had contract selected by Minnesota May 7 (Tommy Milone outrighted and Casey Fien claimed off waivers by Los Angeles-NL).
- * 10 of first 11 appearances were scoreless May 7-June 2, posting a 1.59 ERA in that span.
- * Recorded first career save June 8 vs. Miami with 1.0 scoreless inning and one strikeout.
- * Became Twins closer June 8 and converted eight straight save opportunities June 8-July 23.
- Did not allow a home run in 30 straight appearances (31.0 IP) June 21-September 15.
- Posted an ERA of 1.85 (24.1 IP, 5 ER) in 24 road games, compared to 4.20 (30.0 IP, 14 ER) in 30 home games.
- Allowed just two of 18 inherited runners to score (11.1%), lowest percentage among Twins relievers.
- * Went 17-for-20 in save opportunities, 14th most saves in the AL.
- * Issued just eight walks, tied for third fewest in baseball (minimum 50.0 IP).
- 2015: Began season at Triple-A Colorado Springs in Milwaukee organization...appeared in one game for the Sky Sox before being placed on 7-day disabled list April 11, with a tear in right middle finger; reinstated April 21...designated for release or assignment April 23 and reported back to Colorado Springs roster...made six appearances for the Sky Sox before having contract selected by Milwaukee May 8...appeared in seven games for the Brewers before being placed back on 15-day disabled list May 27 with left patella tendinitis...appeared in three games (1 start) on rehab assignment in early August; reinstated August 12 and optioned from Milwaukee to Colorado Springs...combined to go 1-2, 4.91 ERA (29.1 IP, 16 ER) with nine walks and 24 strikeouts in 27 games (1 start) at all three levels combined...elected free agency October 5.
- 2014: Spent entire season with Milwaukee for second straight season...placed on 15-day disabled list from April 12-23, with a strained right rotator cuff...ranked fourth on Brewers staff in games (54) and holds (8)...retired 40 of 64 first batters faced (62.5%)...stranded 26 of 37 inherited runners (70.3%)...signed a one-year contract on December 2, avoiding arbitration.
- 2013: Spent entire season with Milwaukee for first time in career...ranked second on the team in games (71), trailing only lefty Michael Gonzalez (75)...posted a 2.09 ERA (64.2 IP, 15 ER) in final 59 appearances, lowering his overall ERA from 5.84 to 2.69...did not allow an earned run over final nine outings (9 IP)...retired 52 of 71 first batters faced (73.2%)...stranded 16 of 21 inherited runners (76.2%).
- 2012: Began season on 15-day disabled list with right elbow inflammation; placed on the DL March 29...pitched in 45 games on rehab assignment between Single-A Brevard County (6 games), Double-A Huntsville (31 games) and Triple-A Nashville (8 games)...was on a rehab assignment at Single-A Brevard County and went 0-1 with a 3.00 ERA in six appearances...reinstated from the disabled list May 16 and optioned to Double-A Huntsville, where he went 0-2 with a 3.28 ERA and nine saves in 31 appearances...earned the save in a five pitcher no-hitter August 2 vs. Chattanooga...joined Triple-A Nashville in mid-August and went 0-1 with a 1.54 ERA in eight appearances...contract selected by Milwaukee September 3.

2011: Made first career Opening Day roster with Milwaukee...optioned to Triple-A Nashville (Milwaukee) April 5 after making one appearance for the Brewers...made one appearance with Nashville and was recalled on April 11 after Takashi Saito was placed on the 15-day disabled list...recorded first major league win in a 6-3, 12-inning victory April 18 at Philadelphia as he tossed 2.0 scoreless innings...placed on the 15-day disabled list May 13, with right triceps tendinitis...underwent season-ending surgery July 26, a surgery performed by Dr. William Raasch...pitched for Peoria in the Arizona Fall League following the season and went 0-0, 7.36 ERA (3.2 IP, 3 ER) in four relief appearances.

2010: Began season at Double-A Huntsville (Milwaukee)...named Southern League All-Star...promoted to Triple-A Nashville in June and went 3-0 with a 2.36 ERA and six saves in 22 relief appearances, while holding opponents to a .196 batting average...contract selected by Milwaukee September 7...made major league debut September 10 vs. Chicago-NL; recorded first career strikeout, fanning Micah Hoffpauir...pitched for Surprise in the Arizona Fall League, going 1-0, 3.14 ERA (14.1 IP, 5 ER) with two saves, two walks and 15 strikeouts in 11 relief appearances.

2009: Began the season with the St. Paul Saints of the Independent American Association and went 8-3 with a 2.79 ERA in 14 games (11 starts)... ranked third in the American Association in ERA...contract purchased by Milwaukee on July 24...spent the remainder of the season at Double-A Huntsville, where he went 1-2 with a 4.54 ERA in nine games (6 starts).

2008: Spent his second straight season with the Winnipeg Goldeyes of the Independent Northern League and went 7-6 with a 4.65 ERA in 20 games (19 starts).

2007: Went 5-2 with a 4.07 ERA and one save in 29 games (8 starts) with the Winnipeg Goldeyes of the Independent Northern League.

2006: Released by San Diego April 1 and missed the entire season...underwent arthroscopic surgery on his right shoulder September 15.

2005: Went 3-2 with a 3.11 ERA and one save in 30 relief appearances between the Rookie Arizona Padres, Single-A Eugene and Single-A Fort Wayne (San Diego).

2004: Split first professional season between Rookie Arizona Padres and Single-A Eugene (San Diego), going 3-2 with a 2.19 ERA and nine saves in 24 relief appearances.

PROFESSIONAL: Selected by San Diego in 40th round of 2004 First-Year Player Draft...originally drafted by New York-AL in 40th round of 2003 First-Year Player Draft.

						(I) i ż	LER'	S Pľ	TCHINE	REC	ORD_								
YEAR	CLUB	W-L	ERA	G	GS	CG	SH	SV	IP	Н	R	ER	HR	HB	BB	SO	WP	K/9	BAA
2004	AZL Padres	3-2	2.38	21	0	0	0	6	34.0	36	12	9	0	0	9	38	3	10.1	.277
	Eugene	0-0	0.00	3	0	0	0	3	3.0	3	0	0	0	0	0	4	0	12.0	.250
2005	AZL Padres	2-0	4.09	8	0	0	0	1	11.0	15	5	5	2	0	4	17	1	13.9	.306
	Eugene	0-0	0.00	3	0	0	0	0	3.1	3	0	0	0	0	0	1	0	2.7	.273
	Fort Wayne	1-2	3.09	19	0	0	0	0	23.1	20	12	8	2	2	7	19	0	7.3	.230
2007	Winnipeg (Ind.)	5-2	4.07	29	8	0	0	1	77.1	78	43	35	8	7	13	41	2	4.8	.258
2008	Winnipeg (Ind.)	7-6	4.65	20	19	0	0	0	112.1	139	68	58	8	1	36	73	8	5.8	.304
2009	St. Paul (Ind.)	8-3	2.79	14	11	1	0	0	80.2	89	28	25	3	1	24	46	1	0	
	Huntsville	1-2	4.54	9	6	0	0	0	35.2	41	21	18	5	1	9	32	1	8.1	.285
2010	Huntsville	1-0	0.40	20	0	0	0	10	22.1	11	2	1	0	1	1	23	0	9.3	.141
	Nashville	3-0	2.36	22	0	0	0	6	26.2	19	7	7	1	1	6	21	1	7.1	.196
	MILWAUKEE	0-1	7.36	7	0	0	0	0	7.1	10	6	6	2	0	4	9	- 1	11.0	.357
2011	Nashville	0-0	0.00	1	0	0	0	0	1.0	0	0	0	0	0	0	2	0	18.0	.000
	MILWAUKEE	1-1	3.68	9	0	0	0	0	14.2	14	9	6	3	0	3	15	0	9.2	.250
2012	Brevard County	0-1	3.00	6	0	0	0	0	6.0	7	2	2	.0	0	3	9	1	13.5	.292
	Huntsville	0-2	3.28	31	0	0	0	9	35.2	35	15	13	1	2	12	20	3	5.0	.269
100000	Nashville	0-1	1.54	8	0	0	0	0	11.2	8	2	2	0	0	2	11	1	8.5	.200
	MILWAUKEE	3-0	3.78	14	0	0	0	0	16.2	18	7	7	1	0	7	14	1	7.6	.277
2013	MILWAUKEE	3-3	2.69	71	0	0	0	0	77.0	66	26	23	2	1	16	58	- 1	6.8	.234
2014	MILWAUKEE	3-3	3.24	64	0	0	0	0	58.1	62	22	21	8	0	16	31	- 1	4.8	.284
2015	MILWAUKEE	0-1	6.43	7	0	0	0	0	7.0	12	6	5	- 1	0	5	7	1	9.0	.387
	AZL Brewers	0-0	0.00	3	1	0	0	0	3.1	2	0	0	0	0	0	3	0	8.1	.167
	Colorado Springs	1-1	5.21	17	0	0	0	0	19.0	23	13	11	0	0	4	14	6	6.6	.303
2016	Rochester	4-1	3.52	10	0	0	0	0	15.1	15	6	6	0	1	3	11	5	6.5	.273
	MINNESOTA	0-2	3.15	54	0	0	0	17	54.1	59	22	19	5	2	8	35	0	5.8	.276
Indep	endent Lg. Totals	20-11	3.93	63	38	1	0	1	270.1	306	139	118	19	9	73	160	11	5.3	.286
Minor	League Totals	16-12	2.94	181	7	0	- 0	35	251.1	238	97	82	11	8	60	225	22	8.1	.251
Major	League Totals	10-11	3.33	226	0	0	0	17	235.1	241	98	87	22	3	59	169	5	6.5	.270

		KINTZ	LER'S CAR	ER FIELDING	RECORD			
POSITION	PCT	G	PO	A	E C	TC	DP	PB
Pitcher	1.000	226	22	49	0	71	3	NICE LE

		K	INTZ	LER'S	S BAT	TING	REC	DRD								
BATTING	AVG	AB	R	H	2B	3B	HR	RBI	SH	SF	HBP	BB	SO	SB	OBP	OPS
Career	.000	2	0	0	0	0	0	0	0	0	0	0	1	0	.000	.000





HEIGHT/WEIGHT: 6-5/225

BATS/THROWS: L/R

BORN: 4/19/83 in St. Paul, MN

OPENING DAY AGE: 33 RESIDES: Ft. Myers, FL

ACQUIRED: 1st round (1st overall),

2001 First-Year Player Draft

M.L. SERVICE: 13 years

CONTRACT STATUS: Signed thru 2018



FIRST BASEMAN

7

2006 '08 '09 '10 '12 '13

2009



2008 '09 '10

2006 '08 '09

2006 '08 '09 '10 '13

PERSONAL: Joseph Patrick Mauer...wife, Maddie (Bisanz)...twin daughters, Maren Virginia and Emily Teresa (7/24/13)...2001 graduate of Cretin-Derham Hall (MN) High School where he played baseball, basketball and football...led football team to two straight appearances in the Minnesota Class 5A championship game, winning the state title in 2000...named Gatorade's National Player of the Year, Parade and USA Today Player of the Year, and Reebok/ ESPN High School All-American in football...signed letter of intent to play football at Florida State University...was All-State in basketball in junior and senior seasons...tied a national high school baseball record by homering in seven consecutive games...was District V Player of the Year and Gatorade Player of the Year in 2001...was member of Team USA Junior National Team 1998-2000...votd best hitter at the World Tournament in Panama in 2000...became seventh Minnesotan to be selected in first round and first to be selected first

2016 SINGLE-G	AME HIGHS
Hits: 4, 2x, last 8/3 at CLE RBI: 4, 8/3 at CLE	HR: 1, 11x, last 9/9 vs. CLE
Hit-Streak: 9, 4/9-18	SB : 1, 2x, last 7/19 at DET
CAREER SINGLE-	GAME HIGHS
Hits: 5, 5x, last 8/14/13 vs. CLE RBI: 7, 7/26/10 at KC	HR: 2, 4x, last 8/18/09 at TEX GS: 3, last 9/1/12 at KC
Hit-Streak: 16, 2x, last 6/19-8/15/14 WALK-OFF HITS	SB: 2, 7/19/05 vs. BAL
7/15/07 vs. OAK (1B) 7/29/16 vs. CWS (BB*) 9/10/16 vs. CLE (1B)	6/30/04 vs. CWS 6/24/07 at FLA 7/24/09 at LAA 8/18/09 at TEX

overall...donates time and effort in support of Twins Rookie League and R.B.I. programs...is active member of Minnesota Action Team, an expanding national youth volunteer initiative run by the Major League Baseball Players Trust and Volunteers of America...donates time and money in support of renovating and building baseball fields in St. Paul and surrounding areas...participates annually in Twins Winter Caravan...donates time and money annually to the Gillette Children's Hospital, along with his wife.

CAREER HIGHLIGHTS: Most major league service time among current Twins (13 years)...enters 2017 as one of three players in baseball with 13-plus seasons with just one team, joining New York-NL's David Wright (2004-16) and St. Louis' Yadier Molina (2004-16)...ranks second on wins all-time list in doubles (365) and intentional walks (137); third in walks (822); fourth in hits (1,826); fifth in runs (885); sixth in games (1,590), at-bats (5,919), extra-base hits (523) and RBI (804); and 12th in home runs (130)...Twins announced on November 11, 2013 his move from catcher to first base starting in 2014, due to inherent risks of future injury/concussions...named AL MVP in 2009, one of five Twins to ever win the award (Zoilo Versalles in 1965, Harmon Killebrew in '69, Rod Carew in '77 & Justin Morneau in '06)...three time AL Batting Champion (.347 in 2006, .328 in '08 and .365 in '09)...named AL All-Star in 2006, '08, '09, '10, '12 and '13...earned Rawlings Gold Glove Award at catcher in 2008, '09 and '10...named Louisville Slugger Silver Slugger in 2006, '08, '09, '10 and '13...participated in 2009 State Farm Home Run Derby in St. Louis, hitting five home runs and did not advance...one of four Twins to make 12-plus Opening Day starts (Harmon Killebrew, Rod Carew and Kent Hrbek)...named Calvin R. Griffith Award winner for Most Valuable Twin three times (2009, '10 and '13)...longest tenured player in Twins organization, after being drafted by Twins first overall in 2001 First-Year Player Draft; one of two players ever selected number one overall by Twins, the other was Tim Belcher in 1983 (did not sign).

2016

- Made 12th career Opening Day start, third straight at first base; tying Rod Carew and Kent Hrbek for second most in club history, trailing Harmon Killebrew (13).
- Started the season reaching base safely in first 28 games through May 4, the second longest in Twins history to begin a season (Hrbek, 33 in 1982)...reached in 28 straight again May 17-June 17, the streaks tied for his personal third longest of career...it marked the third time in club history for a player to post multiple streaks of 28-or-longer in the same season, joining Lenny Green (1961) with 28 and 30, and Rod Carew (1977) with 28 and 35.
- Recorded 758th career RBI April 15 vs. Los Angeles-AL, tying Gary Gaetti for seventh on Twins all-time list; recorded 759th April 18 vs. Milwaukee, moving into sole possession of seventh.
- Recorded 1,713rd career hit April 17 vs. Los Angeles-AL, tying Harmon Killebrew for sixth on Twins all-time list; recorded 1,714th April 18 vs. Milwaukee, moving into sole possession of sixth.
- Recorded 132nd career intentional walk April 26 vs. Cleveland, passing Tony Oliva and moving into sole possession of second on Twins all-time list, trailing only Harmon Killebrew (152).
- * Homered in three straight games May 27-29 at Seattle, tying his career-high, previously done May 23-25, 2009.

TWINS ALL-TIME I	LEADERS
HITS	
1. Kirby Puckett	2,304
2. Rod Carew	2,085
3. Tony Oliva	1,917
4. Joe Mauer	1,826
5. Kent Hrbek	1,749

- Recorded 1,749th career hit May 31 at Oakland, tying Kent Hrbek for fourth on Twins all-time list; recorded 1,750th June 2 vs. Tampa Bay, moving into sole possession of fourth.
- Named AL Player of the Week May 31, after hitting .440 (11-for-25) with seven runs scored, four home runs and seven RBI; his third career AL Player of the Week Award...led the AL in total bases (23), tied for first in homers, second in slugging percentage (.920), and tied second in runs.
- # Hit 350th career double June 21 vs. Philadelphia.
- * Recorded 800th career walk July 30 vs. Chicago-AL.
- Scored 870th career run August 1 at Cleveland, tying Tony Oliva for fifth on Twins all-time list; scored 871st run August 2 at Cleveland, moving into sole possession of fifth.
- Went 12-for-18 (.667) with five doubles, one triple, one home run, six RBI, eight runs scored and three walks in a four-game series at Cleveland August 1-4; the 12 hits is the most ever for a Twin in a four-game series...reached base safely five times in two different games: August 1 and 3, one short of his career-high of six, done August 10, 2005 at Seattle.
- Named Co-AL Player of the Week with teammate Max Kepler August 8...hit .560 (14-for-25) with eight runs scored, six doubles, a triple, a home run and nine RBI in six games; second weekly award in 2016 (also May 31) and fourth of career...led the AL in batting average, slugging percentage (1.000), on-base percentage (6.33), hits and doubles.
- # Hit 10th home run August 16 at Atlanta, giving him double-digit home run totals for the sixth time in career.
- Recorded 800th career RBI August 23 vs. Detroit, singling off Anibal Sanchez.
- # Hit .337 (31-for-92) with 10 doubles, one triple, two home runs, 14 RBI, 15 runs scored and 13 walks in 24 August games...posted a .419 on-base percentage during the month, sixth best in the AL.
- # Hit .295 (31-for-105) with runners in scoring position.
- Finished second on club in games (134), hits (129) and runs (68), tied for third in doubles (22), and tied for fourth in RBI (49).
- * Recorded 79 walks, tied for eighth most in the AL and tied for third most of his career.
- # Hit .272 (103-for-378) vs. right-handed pitching and .224 (26-for-116) vs. left-handed pitching.
- Was Twins finalist for the Roberto Clemente Award, given by Major League Baseball and Chevrolet for community service excellence; second time in career (2013).

ADERS
1,939
1,783
1,747
1,676
1,635
1,590

2015: Made 11th career Opening Day start, second straight at first base; tied with Kirby Puckett for fourth most Opening Day starts in club history, trailing Harmon Killebrew (13), Rod Carew (12) and Kent Hrbek (12)...hit 312th career double April 26 at Seattle, tying Kent Hrbek for third on the Twins all-time list; hit 313th career double April 27 vs. Detroit, passing Hrbek and moving into sole possession of third...recorded 700th career RBI April 29 vs. Detroit...homered in the 13th inning May 20 at Pittsburgh to give Twins an eventual 4-3 victory, his second career extra-innings home run; the home run was the 110th of his career, tying him with Roy Smalley for 12th on Twins all-time list... hit 111th career home run June 5 vs. Milwaukee, passing Smalley and moving into sole possession of 12th...played in 1,361st career game June 16 at St. Louis, tying Gary Gaetti for sixth on Twins all-time list; played in 1,362nd career game June 17 at St. Louis, passing Gaetti and moving into sole

possession of sixth...had 32-game Interleague on-base streak snapped June 16 at St. Louis, going 0-for-4; the streak spanned back to May 21, 2013...recorded two RBI August 5 at Toronto, giving him 735 for his career, passing Rod Carew and moving into sole possession of eighth on the Twins all-time list...hit 329th career double July 24 vs. New York-AL, tying Tony Oliva for second on the Twins all-time list, hit 330th August 11 vs. Texas, moving into second place...reached base safely in 43 straight games August 7-September 24, which set a club record and was the fourth longest streak in baseball in 2015...hit .352 (44-for-125) with runners in scoring position, the fourth best in the AL and 11th best in baseball.

2014: Started 10th career Opening Day March 31 at Chicago-AL, his first as a first baseman; the 10 Opening Day starts tied with Tony Oliva for fifth most in club history (Killebrew - 13, Carew - 12, Hrbek - 12, Puckett - 11)...recorded 289th and 290th career doubles June 2 at Milwaukee, tying and passing Justin Morneau and moving into sole possession of fifth place on the Twins all-time list...drew 641st career walk June 3 at Milwaukee, tying Bob Allison for third on the Twins all-time list; passed Allison the next day with his 642nd June 4 vs. Milwaukee, moving into sole possession of third...played in 1,234th career game June 9 at Toronto, tying Torii Hunter for ninth on the Twins all-time list; passed Hunter the next day with his 1,235th June 10 at Toronto, moving into sole possession of ninth...played in 1,236th career game the next day June 11 at Toronto, tying Bob Allison for eighth on Twins all-time list; passed Allison with his 1,237th June 13 at Detroit, moving into sole possession of eighth...was named Major League Baseball All-Star Ambassador, joining Bert Blyleven, Rod Carew, Paul Molitor and Tony Oliva...the role helped generate awareness for all events during All-Star Week, including the 85th MLB All-Star Game (July 15th); Gatorade All-Star Workout Day (July 14th), featuring the Home Run Derby; Taco Bell All-Star Sunday (July 13), including the SiriusXM All-Star Futures Game; the Taco Bell All-Star Legends & Celebrity Softball Game (July 13); and T-Mobile All Star FanFest at the Minneapolis Convention Center (July 11th-15)...placed on 15-day disabled list July 2 with right oblique strain...went on rehab assignment, playing four games with Single-A Cedar Rapids; reinstated August 11...recorded 300th career double August 11 at Houston...recorded 1,500th career hit two days later August 13 at Houston...became sixth Twin to record 1,500 hits joining Puckett (2,304), Carew (2,085), Oliva (1,917), Hrbek (1,749) and Killebrew (1,713)...drew 111th career intentional walk, passing Kent Hrbek and moving into sole possession of third on the Twins all-time list...played in 1,278th career game September 4 vs. Los Angeles-AL, tying him with Justin Morneau for seventh on the Twins all-time list; played in 1,279th September 5 moving into sole possession of seventh...hit 305th career double September 6 vs. Los Angeles-AL, tying Rod Carew for fourth on the Twins all-time list...hit 306th double September 9 at Cleveland, passing Carew and moving into sole possession of fourth on the Twins all-time list.

2013: Played in the World Baseball Classic with Team USA, hitting. 429 (9-for-21) with two doubles, one triple, two RBI and four runs scored in six games...started ninth Opening Day as catcher April 1 vs. Detroit...recorded 1,276th career hit April 7 at Baltimore, tying him with Gary Gaetti for sixth on the Twins all-time list; passed Gaetti with his 1,277th April 8 at Kansas City, moving into sole possession of sixth place...recorded 252nd career double April 15 vs. Los Angeles-AL, tying him with Gary Gaetti for seventh on Twins all-time list...passed Gaetti with his 253rd May 5 at Cleveland, moving into sole possession of seventh place...recorded 259th and 260th doubles of career May 10 vs. Baltimore, tying and passing Torii Hunter and moving into sole possession of sixth place on the Twins all-time list...scored three runs May 11 vs. Baltimore, the 646th, 647th and 648th runs of his career, the first tied Gary Gaetti and Cesar Tovar for ninth on the Twins all-time list, the second run passed them and

placed him ninth, the third run tied him with Bob Allison for eighth on the Twins all-time list...passed Allison with 649th May 13 vs. Chicago-AL and moved into sole possession of eighth place...was intentionally walked May 13 vs. Chicago-AL, the 99th of his career, tying Rod Carew for fifth most in Twins history...drew 100th May 21 at Atlanta...hit 100th career home run June 8 at Washington, a solo shot off Gio Gonzalez...scored 672nd career run June 23 at Cleveland, tying him with Torii Hunter for seventh on the Twins all-time list...passed Hunter with his 673rd June 25 at Miami...named starting catcher on the American League All-Star team, his sixth appearance and fourth start, compiling 5,443,856 votes, he batted eighth and went 1-for-2, singling off Cliff Lee...placed on Paternity List July 24-29 and traveled back to Minnesota for the birth of his twin daughters Maren Virginia and Emily Teresa, who were born two minutes apart, beginning at 3:05 a.m. July 24...placed on 7-day disabled list August 20 with concussion-like symptoms, after suffering multiple foul balls to the mask August 19 vs. New York-NL; missed the Twins final 39 games...ranked third in baseball in batting average (.324) with a minimum of 400 at-bats; his. 404 on-base percentage ranked sixth in baseball... hit .291 (78-for-268) with two strikes, the highest in baseball and fourth highest in Twins history...was Twins finalist for the Roberto Clemente Award, given by Major League Baseball and Chevrolet for community service excellence...won fifth Louisville Slugger Silver Slugger Award, one of seven Twins to ever win the award...given the Calvin R. Griffith Award for Most Valuable Twin voted on by the Twin Cities Chapter of the BBWAA, his third time winning the award...ranked by *Baseball America* in its annual tools survey as the third-best hitter in the AL (Miguel Cabrera and Mike Trout), second best strike zone judgment (Cabrera), and third best defensive catcher (Salvador Perez and Matt Wieters)...on November 11, it was announced that he w

2012: Was Twins Opening Day catcher for eighth time in career...recorded 1,164th and 1,165th career hits June 17 vs. Milwaukee, tying and passing Cesar Tovar (1,164) and moving into ninth place on the Twins all-time hit list...hit 232nd career double June 24 at Cincinnati, tying Harmon Killebrew for ninth on the Twins all-time list...passed Killebrew and moved into sole possession of ninth with his 233rd career double June 29 vs. Kansas City...selected as reserve on American League All-Star team, marking his fifth selection...finished second in voting among AL catchers (2,922,422) behind the Rangers Mike Napoli (4,317,718)...played 2.0 innings at first base and went 1-for-1 with a single...led American League in on-base percentage (.416) at All-Star break and ranked sixth batting average (.326)...recorded 1,197th and 1,198th career hits July 17 vs. Baltimore, tying and passing Chuck Knoblauch (1,197), moving into sole possession of eighth place on Twins all-time

TWINS ALL-TIME LEA	DERS
OPENING DAY START	S
Harmon Killebrew	13
Joe Mauer	12
Rod Carew	12
Kent Hrbek	12
Kirby Puckett	11
Tony Oliva	10

list...that game also marked his 1,000th major league game...drew 513th career walk July 20 at Kansas City, tying Chuck Knoblauch for sixth on Twins all-time list...passed Knoblauch with 514th career walk July 22 at Kansas City, moving into sole possession of sixth place...hit 239th career double August 6 at Cleveland, tying him with Michael Cuddyer for eighth on Twins all-time doubles list...passed Cuddyer and moved into sole possession of eighth place with his 240th double August 10 vs. Tampa Bay...recorded 1,218th career hit August 10 vs. Tampa Bay, tying him with Torii Hunter for seventh on Twins all-time hits list...passed Hunter and moved into sole possession of seventh place with 1,219th hit August 12 vs. Tampa Bay...caught 831st career game August 24 at Texas, tying him with Earl Battey for most games caught in Twins history... passed Battey with his 832nd game and moved into sole possession of first place August 27 vs. Seattle...recorded 549th career walk September 28 vs. Detroit, tying him with Roy Smalley for fifth place on the Twins all-time walks list...passed Smalley and moved into sole possession of fifth place with his 550th September 29 vs. Detroit...tied single-season career-high drawing 84th walk September 28 vs. Detroit; set single-season career-high drawing 85th walk September 29 vs. Detroit...finished first in baseball with .416 on-base percentage and tied for third in AL in times on base (266); reached base four-plus times in 11 games...ranked first in baseball in three-hit games (23) and fourth among American Leaguers in batting average (.319) and walks (90)...ranked third in AL and fifth in baseball in batting average with runners in scoring position (.372)... was only player in baseball with 30-plus doubles, 80-plus RBI, 80-plus runs, 90-plus walks, .300-plus batting average and .400-plus on-base percentage...was one of two players in baseball with 90-plus walks (90) and less than 90 strikeouts (88), the other being Joey Votto (94 walks, 85 strikeouts)...rated best strike zone judgment and second best defensive catcher in American League by Baseball America's annual best tools survey...finalist (Twins representative) for the Hank Aaron Award, recognizing the most outstanding offensive performer in each league...named to 2013 USA roster for World Baseball Classic.

2011: Was Twins Opening Day catcher for seventh time in career, marking the most ever by a Twins catcher, passing Butch Wynegar, who started six (1976-80, 82)...placed on the 15-day disabled list with bilateral leg weakness April 14...reinstated June 17...played first career game at first base, going 3-for-5 with two RBI July 7 vs. Chicago-AL...recorded 448th career walk, tying him with Tony Oliva for eighth on Twins all-time list July 23 vs. Detroit...passed Oliva and moved into sole possession of eighth place with 449th career walk July 27 at Texas...recorded 450th career walk July 28 at Texas, tying him with Kirby Puckett for seventh place on Twins all-time list...passed Puckett and moved into sole possession of seventh place with 451st career walk July 29 at Oakland...recorded 210th career double, tying Chuck Knoblauch for 10th on Twins all-time list, August 8 vs. Boston...moved into sole possession of 10th on the list with 211th career double August 10 vs. Boston...made first major league start in rightfield August 18 vs. New York-AL...caught 759th career game August 4 at Los Angeles-AL, tying Butch Wynegar for second on the Twins all-time list for most games caught...caught 760th career game, surpassing Wynegar, August 5 vs. Chicago-AL, and moving into sole possession of second place...recorded 85th career intentional walk, tying Kirby Puckett for fifth on the Twins all-time list, July 29 at Oakland...moved into sole possession of fifth place on the list with 86th career intentional walk September 7 vs. Chicago-AL...placed on 15-day disabled list with pneumonia, ending his season September 22...named second best defensive catcher in the American League by Baseball America behind Baltimore's Matt Wieters.

2010: Was Twins Opening Day catcher for sixth time...hit first double at Target Field by a Twins player (second inning off Jon Lester) April 12 vs. Boston...caught 657th career game June 16 vs. Colorado, tying Tim Laudner for third place on Twins all-time list...passed Laudner on June 18 at Philadelphia, catching 658th career game...voted American League's starting catcher in 2010 All-Star Game for third time in career (4th career All-Star appearance); went 0-for-2 in the game with fly out and reaching on an error...amassed 5,372,606 votes, marking third most votes all-time, trailing only Ken Griffey Jr. (6,079,688) in 1994 and Albert Pujols (5,397,374) in 2009...became first catcher to be MLB's overall top vote-getter since Ivan Rodriguez of Texas in 2000...joined Rod Carew (1975, 77-78) as only other Twin to lead baseball in votes...tied Cesar Tovar for 11th on club's all-time doubles list with his 193rd July 31 vs. Seattle...passed Tovar August 5 and moved into sole possession of 11th place with 194th career double August 5 at Tampa Bay...played in 800th career game August 13 vs. Oakland...named Pepsi's clutch performer for month of August after batting .380 (35-for-92) with seven doubles, two home runs, 16 RBI and 17 runs scored in 26 games...scored 500th career run September 7 vs. Kansas City...became 15th Twins player in club history with 500-plus runs...tied Bob Allison for 12th on club's all-time hits list with 999th career hit September 12 at Cleveland...recorded 1,000th career hit, a first-inning single off John Danks, September 14 at Chicago-AL...the hit also passed Bob Allison on Twins all-time hits list, moving him into sole possession of 12th place...hit 200th career double, becoming one of 11 Twins in club history with 200-plus doubles, September 16 at Chicago-AL...hit 43rd double, placing him second on baseball's all-time list for doubles by a catcher in one season (Ivan Rodriguez, 47 in 1996) October 3 vs. Toronto...passed Brian Harper's 1990 total of 42, moving into first on Twins all-time single-season doubles list for a catcher...was one of just four players in baseball with 40-plus doubles and a .320-plus batting average (Carlos Beltran, New York-NL; Miguel Cabrera, Detroit; and Josh Hamilton, Texas)...became just fourth Twin to post those numbers — Paul Molitor in 1996, Tony Oliva in 1964 and 65 and Kirby Puckett in 1988 and 89...awarded third consecutive Rawlings Gold Glove...won fourth Louisville Slugger Silver Slugger Award (3rd consecutive)...finished eighth in American League MVP voting with 97 points, including two third-place votes...named to Baseball America's major league All-Star team...ranked by Baseball America as the American League's best defensive catcher, second best overall hitter (Detroit's Miguel Cabrera) and second best strike-zone judgment (Boston's Kevin Youkilis) in their annual tools survey...was given the Dick Siebert Award for Upper Midwest Player of the Year and the Calvin R. Griffith Award for Most Valuable Twin by the Twin Cities Chapter of the BBWAA.

2009: Missed all of April on the 15-day disabled list due to inflammation of the right sacrolliac joint (April 2-30)...earned American League Player of the Week honors May 18-24...finished May with 11 home runs and 32 RBI, the first time in Twins history a player has reached 11 home runs and 30 RBI in same month...only other player in franchise history to accomplish the feat was Harmon Killebrew, who hit 13 home runs and drove in 37 runs in August 1960 with the Washington Senators...his 32 RBI set a Twins record for the month of May...earned American League Player of the Month honors for May after batting, 414 (41-for-99) with seven doubles, one triple, 11 home runs, 19 walks, 32 RBI, 27 runs scored and recording an on-base percentage of .500 and a slugging percentage of .838...his .373 first-half average was sixth highest in Twins pre-All-Star break history...selected to third All-Star game and voted by the fans as the starting catcher for the second straight season (in St. Louis)...went 1-for-3 in the All-Star game with a run scored and a game-tying RBI-double in the fifth inning...participated in State Farm Home Run Derby over the break, hitting five home runs and did not advance...won third American League batting title, becoming one of just 10 players in major league history to win three-or-more batting titles, and the first to win back-to-back batting titles since Nomar Garciaparra of Boston in 1999 and 2000... finished ninth in the American League in multi-hit games (55) and first in three-hit games (23)...led American League with .365 batting average. .444 on-base percentage and .587 slugging percentage...only 12 players have ever led the American League in all three, with the last being Kansas City's George Brett in 1980...of the 12 AL players to do it, 10 are in the Baseball Hall of Fame (Ted Williams, 5 times; Ty Cobb, 3; Napolean Lajoie, 2; and George Stone, Tris Speaker, Babe Ruth, Lou Gehrig, Jimmie Foxx, Frank Robinson, Carl Yastrzemski, Fred Lynn and George Brett, 1)... no catcher in either league had ever led in all three categories at the end of a season before Mauer...named Baseball America's Player of the Year and MLB Players Choice Award's American League Most Outstanding Player...was given the Calvin R. Griffith Award for Most Valuable Twin and the Dick Siebert Award for Upper Midwest Player of the Year by the Twin Cities chapter of the BBWAA...was given his second Rawlings Gold Glove Award...won Louisville Slugger Silver Slugger Award...was named the American League's Most Valuable Player, becoming the fifth player in club history to win the award (Zoilo Versalles, 1965; Harmon Killebrew, 1969; Rod Carew, 1977; and Justin Morneau, 2006)...became the first catcher to win the AL MVP since Ivan Rodriguez with Texas in 1999.

MLB LEADERS	
ALL-TIME GAMES PLAYI MINNESOTA-BORN PLA	
1. Dave Winfield	2,973
2. Paul Molitor	2,683
3. Kent Hrbek	1,747
4. Joe Mauer	1,590
5. Terry Steinbach	1,546
6. Roger Maris	1,463
7. Jim Eisenreich	1,422

2008: Finished first-half third in AL in batting (.322) behind lan Kinsler (.337) of Texas and Justin Morneau (.323)...became first Twins catcher to start an All-Star Game July 15 at New York-AL, going 1-for-1 with a walk...his .362 batting average with runners in scoring position ranked seventh in American League...finished season four points ahead of Dustin Pedroia (Boston) to win his second batting title in three years (2006)...it was 13th American League batting title won by a Minnesota Twin in 48-year existence of team as he joined Tony Oliva and Rod Carew as only Twins who have won multiple titles...joined Buddy Myer (Washington, 1935) and Joe Cronin (Washington, 1931) as only players in franchise history to hit over .300, score over 95 runs, record 30-plus doubles, drive in 80-plus runs and walk 80-plus times in a single season...was given the Dick Siebert Award for Upper Midwest Player of the Year and the Carl R. Pohlad Community Service Award by the Twin Cities chapter of the BBWAA...won first Rawlings Gold Glove Award, becoming second Twins catcher to win

the award (Earl Battey in 1961 and 62)...became first American League player to win batting title and Gold Glove in same season since Ichiro Suzuki (Seattle) in 2004...won Louisville Slugger Silver Slugger Award.

2007: Disabled with strained left quadriceps May 6-June 8...began rehab assignment at Single-A Ft. Myers June 6...hit first career grand slam June 29 at Detroit...hit inside-the-park home run July 21 vs. Los Angeles-AL.

2006: Named American League Player of the Week June 5-11...named AL Player of the Month for June...selected to first career All-Star team July 11 at Pittsburgh...was intentionally walked 21 times, second highest single-season total by a Twin (Killebrew, 23 in 1970)...finished season hitting .347 and won the AL batting title...became first AL catcher to win batting title and at 23, the youngest batting champ since Alex Rodriguez (21) in 1996...the last catcher to win batting title was Ernie Lombardi in 1942 with the Boston Braves...won Dick Siebert Award for Upper Midwest Player of the Year, by the Twin Cities chapter of the BBWAA...won Louisville Slugger Silver Slugger Award.

2005: Led Twins in batting (.294) and walks (61), tied for lead in intentional walks (12), second in hits (144) and multi-hit games (41), tied for second in stolen bases (13), and third in doubles (26).

2004: Made major league debut and singled off Rafael Betancourt for first big league hit April 5 vs. Cleveland...disabled with medial meniscus tear in left knee April 8.—hit first major league homer off Esteban Yan June 6 vs. Detroit... disabled for remainder of season with sore left knee July 19...won Bill Boni Award as Twins Outstanding Rookie, awarded by the Twin Cities chapter of the BBWAA...ranked top prospect in the Twins organization by Baseball America entering the 2005 season.

2003: Named Twins minor league Player of the Week May 24-30...played in Florida State League All-Star Game..played for United States team in the Futures Game at U.S. Cellular Field in Chicago...named Twins minor league Player of the Month for July...named Topps Eastern League Player of the Month for July...named Topps Eastern League Player of the Month for July...led both Florida State League and Eastern League in throwing out runners attempting to steal...led Twins minor leaguers in hits (172), second in RBI (85), and fourth in walks (49)...selected to Florida State League Postseason All-Star team...rated best hitting prospect and best defensive catcher in Florida State League by Baseball America...named to Baseball America's minor league All-Star team and All-Defensive team...rated best prospect in Eastern League and Florida State League...named Teenager of the Year by Sportsticker...named minor league Player of the Year by Baseball America and Sportsticker...won Sherry Robertson Award as Twins minor league Player of the Year...played for Team USA in Olympic Qualifying Tournament in Panama...ranked top prospect in the Twins organization by Baseball America entering the 2004 season.

2002: Selected to Midwest League All-Star team June 18 at Lansing...disabled for remainder of season after surgery to repair hernia August 30... named to Sportsticker's Midwest League All-Star Team... and to Topps Single-A All-Star Team... rated top minor league catching prospect, second best arm strength, third best receiving skills and best defensive catcher in Midwest League by Baseball America...selected to Low Single-A All-Star team by Baseball America...ranked top prospect in the Twins organization by Baseball America entering the 2003 season.

2001: Named Twins minor league Player of the Week, going 14-for-29 (.483) August 26-September 1...named Twins minor league Player of the Month for August, going 44-for-107 (.411)...rated as top prospect in Appalachian League and top minor league catching prospect by Baseball America.

PROFESSIONAL: Selected by Twins first overall in 2001 First-Year Player Draft; signed by scout Mark Wilson.

						MAL	ER'S	PLAY	ING I	RECOR	lD .								
YEAR	CLUB	AVG	G	AB	R	Н	2B	3B	HR	RBI	SH	SF	HBP	BB	SO	SB	CS	OBP	OPS
2001	Elizabethton	.400	32	110	14	44	6	2	0	14	0	0	- 1	19	10	4	0	.492	.983
2002	Quad City	.302	110	411	58	124	23	1	4	62	0	2	2	61	42	0	0	.393	.785
2003	New Britain	.341	73	276	48	94	17	1	4	41	0	4	5	25	25	0	0	.400	.853
	Ft. Myers	.335	62	233	25	78	13	1	1	44	0	3	1	24	24	3	0	.395	.807
2004	Ft. Myers	.667	2	6	0	4	0	0	0	2	0	0	0	2	2	0	0	.750	1.417
	Rochester	.316	5	19	1	6	3	0	0	2	0	1	0	1	4	0	0	.333	.807
	MINNESOTA	.308	35	107	18	33	8	- 1	6	17	0	3	- 1	- 11	14	1	0	.369	.939
2005	MINNESOTA	.294	131	489	61	144	26	2	9	55	0	3	- 1	61	64	13	1	.372	.783
2006	MINNESOTA	.347	140	521	86	181	36	4	13	84	0	7	1	79	54	8	3	.429	.936
2007	Ft. Myers	.000	1	3	0	0	0	0	0	0	0	0	0	1	0	0	0	.250	.250
90.	MINNESOTA	.293	109	406	62	119	27	3	7	60	2	3	3	57	51	7	-1	.382	.808
2008	MINNESOTA	.328	146	536	98	176	31	4	9	85	- 1	11	-1	84	50	1	1	.413	.864
2009	Ft. Myers	.400	5	15	2	6	2	0	0	4	0	1	0	2	1	0	0	.444	.977
	MINNESOTA	.365	138	523	94	191	30	1	28	96	0	5	2	76	63	4	1	.444	1.031
2010	MINNESOTA	.327	137	510	88	167	43	1	9	75	0	6	3	65	53	1	4	.402	.871
2011	Ft. Myers	.261	7	23	3	6	2	0	1	6	0	0	1	3	1	0	0	.370	.848
	MINNESOTA	.287	82	296	38	85	15	0	3	30	0	2	3	32	38	0	0	.360	.728
2012	MINNESOTA	.319	147	545	81	174	31	4	10	85	-1	3	2	90	88	8	4	.416	.862
2013	MINNESOTA	.324	113	445	62	144	35	0	11	47	0	2	0	61	89	0	1	.404	.880
2014	Cedar Rapids	.400	4	15	2	6	0	0	0	1	0	0	0	0	1	0	0	.400	.800
	MINNESOTA	.277	120	455	60	126	27	2	4	55	0	2	1	60	96	3	0	.361	.732
2015	MINNESOTA	.265	158	592	69	157	34	2	10	66	1	5	1	67	112	2	1	.338	.718
2016	MINNESOTA	.261	134	494	68	129	22	4	11	49	0	2	1	79	93	2	0	.363	.752
Minor	League Totals	.331	301	1111	153	368	66	5	10	176	0	- 11	10	138	110	7	0	.406	.833
Major	League Totals	.308	1590	5919	885	1826	365	28	130	804	5	54	20	822	865	50	17	.391	.837

		MA	UER'S CARE	R FIELDING	RECORD			
POSITION	PCT	G	PO	Α	E	TC	DP	PB
Catcher	.995	920	5831	323	30	6184	39	40
First Base	.996	388	3293	252	14	3559	335	
Outfield	1.000	1	3	0	0	3	0	_
Totals	.995	1309	9127	575	44	9746	374	40

					MA	UER'S	DIVI	SION	SER	ES R	CORI								
YEAR	OPPONENT	AVG	G	AB	R	Н	2B	3B	HR	RBI	SH	SF	HBP	BB	SO	SB	CS	OBP	OPS
2006	Oakland	.182	3	11	0	2	0	0	0	0	0	0	0	1	0	0	0	.250	.432
2009	New York-AL	.417	3	12	1	5	1	0	0	1	0	0	0	2	4	0	0	.500	1.000
2010	New York-AL	.250	3	12	0	3	0	0	0	0	0	0	0	1	3	0	0	.250	.558
Divisio	on Series Totals	.286	9	35	1	10	- 1	0	0	1	0	0	0	4	7	0	0	.359	.673

	MAUER'S ALL-STAR GAME RECORD																		
YEAR	HOST	AVG	G	AB	R	Н	2B	3B	HR	RBI	SH	SF	HBP	BB	SO	SB	CS	OBP	OPS
2006	Pittsburgh	.000	1	2	0	0	0	0	0	0	0	0	0	0	1	0	0	.000	.000
2008	New York-AL	1.000	1	1	0	1	0	0	0	0	0	0	0	1	0	0	0	1.000	2.000
2009	St. Louis	.333	1	3	1	- 1	1	0	0	1	0	0	0	0	0	0	0	.333	1.000
2010	Los Angeles-AL	.000	1	2	0	0	0	0	0	0	0	0	0	0	0	0	0	.000	.000
2012	Kansas City	1.000	1	1	0	1	0	0	0	0	0	0	0	0	0	0	0	1.000	2.000
2013	New York-NL	.500	1	2	0	1	0	0	0	0	0	0	0	0	0	0	0	.500	1.000
All-Sta	ar Game Totals	.364	6	11	1	4	-1	0	0	-1	0	0	0	- 1	. 1	0	0	.417	.871

9				MAL	IER'S	WO	RLD E	ASEB	ALL	CLAS	SIC R	ECOR	D						
YEAR	CLUB	AVG	G	AB	R	Н	2B	3B	HR	RBI	SH	SF	HBP	BB	SO	SB	CS	OBP	OPS
2013	USA	.429	6	21	4	9	2	1	0	2	0	0	0	5	4	0	0	.538	1.158



@TREVMAY6S

TREVOR MAY

HEIGHT/WEIGHT: 6-5/240
BATS/THROWS: R/R
BORN: 9/23/89 in Longview, WA
OPENING DAY AGE: 27
RESIDES: Kelso, WA
ACQUIRED: Trade with Philadelphia, 12/6/12

M.L. SERVICE: 2 years, 51 days
CONTRACT STATUS: Signed thru 2017



RIGHT-HANDED PITCHER

65

PERSONAL: Trevor J. May...2008 graduate of Kelso (WA) High School where he was a valedictorian...went 11-1 his senior year to help team to the Class 3A state championship game...produces music and enjoys DJing in spare time...participated in Twins Winter Caravan in 2016 and '17.

CAREER HIGHLIGHTS: Starting pitcher throughout professional career but moved to bullpen for most of 2015 and into 2016... selected to play in SiriusXM Futures Game at Target Field in 2014 but did not pitch (injury)...in 2014, finished third in Twins organization in strikeouts (138), behind Phil Hughes (186) and Alex

2016 SINGIE-GAME HIGHS

IP: 2.1, 7/24 at BOS
SO: 4, 4/4 at BAL
Win Streak: 2, 7/16-29
CAREER SINGIE-GAME HIGHS
IP: 7.0, 2x, last 6/3/15 at BOS
SO: 10, 9/14/14 at CWS
Win Streak: 4, 7/6-8/7/15
CO: 10, 9/14/14 at CWS
CO: 10, 9/14/1

Meyer (153)...ranked ninth best prospect and best changeup in Twins system by Baseball America entering 2015 and eighth best prospect and best changeup in the Twins system by Baseball America entering 2014...acquired by Twins from Philadelphia at Winter Meetings in December of 2012 along with pitcher Vance Worley in exchange for outfielder Ben Revere...originally Philadelphia's fourth round pick in 2008 First-Year Player Draft.

2016

- * Made Twins Opening Day roster for first time in career.
- Posted a 1.89 ERA (19.0 IP, 4 ER) with opponents hitting .181, eight walks and 27 strikeouts, through May 10.
- Ranked second in baseball in strikeouts (40) among relievers through games of June 1, trailing only New York-AL's Dellin Betances (47).
- * Placed on 15-day disabled list June 10 with low back spasms.
- Pitched in four games for Triple-A Rochester on rehab assignment; returned from rehab assignment and reinstated July 5.
- * Appeared in 100th career game August 4 at Cleveland.
- Placed back on 15-day disabled list August 10 with low back strain; reinstated September 9 but made just one more appearance before placed back on disabled list September 12, ending his season.
- Held left-handed hitters to a .153 (9-for-59) batting average with Minnesota and right-handed hitters to a .275 (30-for-109) average.
- Posted a strikeout-per-9.0 innings pitched ratio of 12.66, seventh best in the AL and 10th in baseball (minimum of 40.0 IP).

2015: Played in third career Twins spring training and was optioned to Triple-A Rochester March 28...was slated to be Triple-A Rochester third starter but was recalled by Minnesota on April 11 when Ricky Nolasco was placed on DL with right elbow inflammation...made start in Home Opener April 13 vs. Kansas City, allowing five runs on eight hits in 5.1 innings pitched with one walk and four strikeouts and was issued the loss... pitched 7.0-shutout innings with two hits allowed, no walks and nine strikeouts, which tied a season-high (previous May 23 at Chicago-AL) June 3 at Boston...moved to the bullpen upon Ervin Santana's reinstatement from the 80-day restricted list in beginning of July; had gone 4-7, 4.37 ERA (80.1 IP, 39 ER) with 18 walks and 71 strikeouts in 15 starts...held opponents scoreless in 14 consecutive relief appearances (13.0 IP) from July 25-August 28...recorded six holds from August 21 through the end of the season, the most on the Twins in that span...went 4-8, 4.43 ERA (83.1 IP, 41 ER) with 18 walks and 73 strikeouts in 16 starts and 4-1, 2.87 ERA (31.1 IP, 10 ER) with eight walks and 37 strikeouts in 32 relief appearances...led all AL rookies in strikeouts-per-walk (4.23) with a minimum of 100.0 IP and ranked fourth in strikeouts (110), tied for seventh in games (48) and tied for ninth in holds (7).

2014: Optioned to Triple-A Rochester from Twins spring training March 9...selected to pitch in SiriusXM Futures Game at Target Field, replacing St. Louis prospect Marco Conzalez (recall)...placed on 7-day disabled list June 26 with right calf strain (suffered June 21 at Buffalo); could not play in Futures Game (replaced by teammate Alex Meyer)...reinstated July 13 and made four starts for the Red Wings before being recalled August 9...made major league debut in a start August 9 at Oakland, allowing four runs on three hits and seven walks in 2.0 innings pitched, being dealt the loss...earned first major league win September 3 vs. Chicago-AL, allowing three runs on six hits in 5.0 innings pitched, with one walk and six strikeouts as the Twins won 11-4...set season and career-high with 10 strikeouts (6.0 HP) September 14 at Chicago-AL, eighth different rookie in club history to record double-digit strikeouts; 12th different time, and first since Matt Garza in 2007...combined to go 11-12, 4.44 ERA (144.0 HP, 71 ER) with 61 walks and 138 strikeouts between Rochester and Minnesota...finished third in the organization in strikeouts (138), behind Phil Hughes (186) and Alex Meyer (153)...ranked ninth best prospect and best changeup in Twins system by Baseball America entering 2015.

- 2013: Pitched in first Twins major league spring training and optioned March 11...named Twins minor league Player of the Week for June 21, tossing 7.2 shutout innings with four hits allowed, one walk and nine strikeouts, earning the win June 18 at Erie...named to Eastern League All-Star East team but did not league 19 lay...led the Eastern League in strikeouts (159), tied for first in starts (27) and ranked fifth in innings pitched (151.2)...led the Rock Cats in wins (9)...played in the Arizona Fall League with Glendale Desert Dogs, going 0-2, 3.21 ERA (14.0 IP, 5 ER) with four walks and 12 strikeouts in nine games (1 start)...named eighth best prospect and best changeup in the Twins system by Baseball America entering 2014.
- 2012: Led the Eastern League in strikeouts (151), was tied for first in starts (28), tied for eighth in wins (10), and 10th in innings (149.2)...struck out seven-plus batters in nine of 28 starts and eight-plus in four starts; averaged 9.1 strikeouts-per-9.0 innings pitched...acquired by Twins via trade with Philadelphia along with pitcher Vance Worley, in exchange for outfielder Ben Revere December 12.
- 2011: Named Phillies Pitcher of the Week May 30-June 5...named Phillies minor league Pitcher of the Month for June, going 2-2, 1.50 ERA (30.0 IP, 5 ER) with 13 walks and 40 strikeouts in five starts...named to Florida State League All-Star team and earned the win (1.0 IP)...named FSL Pitcher of the Week twice...struck out 208 batters in 151.1 IP (12.37 K/9.0 IP), third-most in all of minor league baseball...led the Florida State League in strikeouts and shutouts (2), tied for second in complete games (3) and starts (27), and ranked third in innings pitched (151.1)...given Paul Owens Award as best pitcher in the Phillies minor league system...named the top prospect in the Phillies minor league system by Baseball America entering 2012.
- 2010: Selected as a Florida State League Midseason All-Star...named Phillies minor league Pitcher of the Week July 26-August 1...named the fifth best prospect in the Phillies minor league system by Baseball America entering the 2011 season.

2009: Named Phillies minor league Pitcher of the Week August 31-September 7...averaged 11.06 strikeouts-per-9.0 IP...held opponents to a .211 batting average...went 1-0, 0.00 ERA (11.0 IP) with 11 strikeouts in two postseason starts.

2008: Began professional career with the GCL Phillies...participated in Florida Instructional League.

PROFESSIONAL: Selected by Philadelphia in fourth round of 2008 First-Year Player Draft; signed by Dave Ryles.

						MA	Y'S I	PITC	HING R	ECOR	0						1000		
YEAR	CLUB	W-L	ERA	G	GS	CG	SH	SV	IP	Н	R	ER	HR	НВ	BB	SO	WP	K/9	BAA
2008	GCL Phillies	1-1	3.75	5	2	0	0	0	12.0	11	7	5	0	1	7	11	1	8.3	.256
2009	Lakewood	4-1	2.56	15	15	0	0	0	77.1	58	24	22	3	2	43	95	6	11.1	.211
2010	Clearwater	5-5	5.01	16	14	0	0	0	70.0	53	41	39	7	5	61	90	9	11.6	.212
	Lakewood	7-3	2.91	11	11	0	0	0	65.0	51	22	21	3	1	20	92	5	12.7	.214
2011	Clearwater	10-8	3.63	27	27	3	2	0	151.1	121	65	61	8	5	67	208	8	12.4	.221
2012	Reading	10-13	4.87	28	28	0	0	0	149.2	139	87	81	22	11	78	151	8	9.1	.249
2013	New Britain	9-9	4.51	27	27	2	2	0	151.2	149	79	76	14	8	67	159	7	9.4	.256
2014	Rochester	8-6	2.84	18	18	- 1	1	0	98.1	75	33	31	4	0	39	94	2	8.6	.209
	MINNESOTA	3-6	7.88	10	9	0	0	0	45.2	59	41	40	7	2	22	44	3	8.7	.314
2015	MINNESOTA	8-9	4.00	48	16	0	0	0	114.2	127	53	51	- 11	4	26	110	4	8.6	.279
2016	Rochester	0-1	2.45	4	0	0	0	1	3.2	1	1	1	0	1	1	6	1	14.7	.083
	MINNESOTA	2-2	5.27	44	0	0	0	0	42.2	39	26	25	7	2	17	60	10	12.7	.232
Minor	League Totals	54-47	3.89	151	142	6	5	× 1	779.0	658	359	337	61	34	383	906	47	10.5	.230
Major	League Totals	13-17	5.14	102	25	0	0	0	203.0	225	120	116	25	8	65	214	17	9.5	.277

			MAY'S CAREER	FIELDING R	ECORD			
POSITION	PCT	G	P0	Α	E	TC	DP	PB
Pitcher	.864	102	7	12	3	22	0	

	MAY'S BATTING RECORD															
BATTING	AVG	AB	R	Н	2B	3B	HR	RBI	SH	SF	HBP	BB	SO	SB	OBP	OPS
Career	.000	3	0	0	0	0	0	0	0	0	0	0	3	0	.000	.000

ROBERTO CLEMENTE AWARD

Since 1971, Major League Baseball has annually presented an award that recognizes a player who best exemplifies the game of baseball through sportsmanship, community involvement and positive contributions to his team.

In 1973, following the tragic death of Roberto Clemente, the award was named to honor the man whose spirit and goodwill will always be remembered. The 12-time All-Star and Hall of Famer was killed in a plane crash in 1972 delivering food and medical supplies to earthquake victims in Nicaragua. The award recognizes those individuals who truly understand the value of helping others.

A panel of baseball dignitaries, including Vera Clemente and the Commissioner, annually selects the winner from a list of 30 candidates, one from each Major League Baseball Club. The winner of the national Roberto Clemente Award is announced during a pre-game ceremony at the World Series. Past winners include Jamie Moyer, Jim Thome, Rod Carew (Twins - 1977), Dave Winfield (Twins - 1994), Kirby Puckett (Twins - 1996), Curt Schilling, Al Leiter, Tony Gwynn, Willie Mays, Ozzie Smith, Derek Jeter, Albert Pujols, John Smöltz, Cal Ripken, Jr. and Andrew McCutchen.

The 2016 Minnesota Twins Roberto Clemente Award nominee was Joe Mauer. The winner was New York Mets' Curtis Granderson.



ADALBERTO Mejia

HEIGHT/WEIGHT: 6-3/210
BATS/THROWS: R/L
BORN: 6/20/1993 in Bonao, DR
OPENING DAY AGE: 23
RESIDES: Bonao, DR
ACQUIRED: Trade with San Francisco, 7/28/16

M.L. SERVICE: 1 day
CONTRACT STATUS: Signed thru 2017



LEFT-HANDED PITCHER

49

Walks: 1, 8/20 at KC

Walks: 1, 8/20/16 at KC

CG: - -

CG: - -

I nw-Hit- -

Low-Hit- - -

2016 SINGLE-GAME HIGHS

CAREER SINGLE-GAME HIGHS

PERSONAL: Adalberto Mejia (ah-dawl-BARE-toh meh-HEE-uh).

2016

- * Attended Giants spring training; optioned to Double-A Richmond March 14.
- Began season with Richmond going 3-2, 1.94 ERA (65.0 IP, 14 ER) with 16 walks and 58 strikeouts in 11 starts.
- Promoted to Triple-A Sacramento June 17...went 4-1, 4.20 ERA (40.2 IP, 19 ER) with 11 walks and 43 strikeouts in seven starts for Sacramento.
- Traded to Minnesota in exchange for infielder Eduardo Nunez July 28...reported to Triple-A Rochester.
- Made three starts for the Red Wings going 1-2, 4.66 ERA (19.1 IP, 10 ER) with three walks and 20 strikeouts before being recalled August 20.

IP: 2.1, 8/20 at KC

IP: 2.1, 8/20/16 at KC

Win-Streak: -

Win-Streak: - -

SO: - -

- Made major league debut August 20 at Kansas City, allowing two runs on five hits in 2.1 innings of relief...optioned back to Rochester following the game.
- Combined to go 9-5, 3.00 ERA (132.0 IP, 44 ER) with 30 walks and 126 strikeouts in 22 starts between Richmond, Sacramento and Rochester.
- * Named sixth best prospect and best control in Twins system by Baseball America, entering 2017.

2015: Returned from his suspension in June after testing positive for banned substance...posted a record of 5-2, 2.45 ERA (51.1 IP, 14 ER) over 12 appearances (nine starts) for Double-A Richmond...pitched in the Arizona Fall League, going 2-2 with a 3.48 ERA in seven starts for the Scottsdale Scorpions...was invited to Giants Major League spring training camp for the first time in his career...added to the Giants 40-man roster on November 20, 2015...ranked by Baseball America as the Giants No. 10 prospect entering the 2016 season.

2014: Ranked as the Giants fourth best prospect entering the season...spent entire season with Double-A Richmond (San Francisco), going 7-9, 4.67 ERA (108.0 IP, 56 ER) in 22 appearances (21 starts)...was placed on the disabled list with plantar fascitis from July 5-13...also missed seven days on the disabled list with a blister (July 21-27)...suspended for 50 games by Major League Baseball for testing positive for a banned stimulant on November 14, 2014.

2013: Spent a majority of the season with Single-A San Jose (San Francisco)...made 16 starts for San Jose going 7-4, 3.31 ERA (87.0 IP, 32 ER)... made one start for Triple-A Fresno allowing two runs on five hits in 5.0 innings.

2012: Spent entire season with Single-A Augusta (San Francisco), making 30 appearances (14 starts)...went 6-5, 4.04 ERA (78.0 IP, 35 ER) with 13 walks and 44 strikeouts in 14 starts.

2011: Began professional career with the DSL Giants, making 13 starts and posting a 1.42 ERA (76.0 IP, 12)...did not allow a home run all season and walked eight compared to striking out 71.

PROFESSIONAL: Signed by San Francisco as an undrafted free agent February 1, 2011.

	MEJIA'S CAREER FIELDING RECORD										
POSITION	PCT	G	PO	Α	E	TC	DP	PB			
Pitcher	1.000	1 0000	0	2	0	2	0				

						ME.	JIA'S	PITO	CHING	RECO	RD								
YEAR	CLUB	W-L	ERA	G	GS	CG	SHO	S	IP	Н	R	ER	HR	НВ	BB	SO	WP	K/9	BAA
2011	DSL Giants	5-2	1.42	13	13	0	0	0	76.0	58	18	12	0	6	8	71	2	8.4	.209
2012	Augusta	10-7	3.97	30	14	1	0	0	106.2	122	57	47	4	4	21	79	6	6.7	.284
2013	Fresno	0-0	3.60	1	1	0	0	0	5.0	5	2	2	2	0	2	2	0	3.6	.250
	San Jose	7-4	3.31	16	16	0	0	0	87.0	75	34	32	11	1	23	89	5	9.2	.228
2014	Richmond	7-9	4.67	22	21	0	0	0	108.0	119	62	56	9	0	31	82	2	6.8	.283
2015	Richmond	5-2	2.45	12	9	0	0	0	51.1	38	14	14	2	1	18	38	2	6.7	.204
2016	Richmond	3-2	1.94	11	11	0	0	0	65.0	48	16	14	4	1	16	58	3	8.0	.203
	Sacramento	4-1	4.20	7	7	0	0	0	40.2	42	19	19	5	0	11	43	0	9.5	.263
	MINNESOTA	0-0	7.71	1	0	0	0	0	2.1	5	2	2	0	0	_ 1	0	0	0.0	.455
	Rochester	2-2	3.76	4	4	0	0	0	26.1	28	11	11	3	1	3	25	0	8.5	.269
Minor	League Totals	43-29	3.29	116	96	_1	0	0	566.0	535	233	207	40	14	133	487	20	7.7	.247
Major	League Totals	0-0	7.71	- 1	0	0	0	0	2.1	5	2	2	0	0	. 1	0	0	0.0	.455

TWINS ARIZONA FALL LEAGUE PARTICIPANTS

GRAND CANYON Rex De La Nuez, OF Chip Hale, IF Jon Henry, P Ray Ortiz, OF Derek Parks, C Scott Ullger, Mgr.

SUN CITIES Tom Gourdin, P Jeff Harris, P Corey Koskie, IF Chad Moeller, C Mike Moriarty, IF Brad Niedermaier, P Dan Perkins, P Benj Sampson, P Al Newman, Mgr.

PHOENIX Rob Bowen, C Willie Eyre, F Brent Hoard, P Justin Morneau, IF Michael Restovich, OF Brad Thomas, P John Russell, Mgr.

PHOENIX Nick Blackburn, P Drew Butera, C Matt Macri, IF Eduardo Morlan, P Ryan Mullins, P Trevor Plouffe, IF Anthony Swarzak, P Gary Lucas, Ch.

2012

PEORIA Evan Bigley, OF Logan Darnell, P Kyle Gibson, P Chris Herrmann, C Nate Roberts, OF Dan Rohlfing, C Caleb Thielbar, P Michael Tonkin, P Alan Rail, Trn.

TEMPE Anthony Byrd, OF Mike Durant, C Sean Gavaghan, P Denny Hocking, IF Todd Ritchie, P Bill Wissler P Jim Kahmann, Trn.

PHOENIX Torii Hunter, OF Mike Lincoln, P Joe Mays, P Doug Mientkiewicz, IF A.J. Pierzynski, C Brent Stentz, P Lanning Tucker, Trn.

GRAND CANYON Henry Bonilla, P Rob Bowen, C Jake Mauer, C Pat Neshek, P Terry Tiffee, IF Brian Wolfe, P Dave Pruemer, Trn.

PHOENIX Rob Delanev, P Tim Lahey, Jeff Manship, P Dustin Martin, OF Anthony Slama, P Steve Tolleson, IF Danny Valencia, IF Stan Cliburn, Mgr.

2013

GLENDALE A.J. Achter, RHP Byron Buxton, OF Zach Jones, RHP Max Kepler, OF Trevor May, RHP Alex Meyer, RHP Eddie Rosario, IF Jeff Smith, Ch.

CHANDLER Marty Cordova, OF Gus Gandarillas, P Brian Raabe, IF Dan Serafini, P Scott Stahoviak, IF Scott Watkins P Gorman Heimueller, Ch. Rick McWane, Trn.

GRAND CANYON

Dan Cey, IF Michael Cuddyer, IF David Hooten, P Matt Kinney, P Chad Moeller, C Nate Yeskie, F Bill Springman, Ch.

GRAND CANYON

Scott Baker, P Jason Bartlett, IF Rob Bowen, C Jesse Crain, P J.D. Durbin, P Jason Kubel, OF Kevin West, OF Jose Marzan, Ch.

MESA

Alex Burnett, P Steve Hirschfeld, P Mike McCardell, P Chris Parmelee, IF Steve Singleton, IF Spencer Steedley, P Rene Tosoni, OF Larry Bennese, Trn.

2014 SALT RIVER

Jason Adam, RHP Byron Buxton, OF Max Kepler, OF Zack Jones, RHP Jake Reed, RHP Taylor Rogers, LHP Eddie Rosario, OF Alan Rail, Trn.

PEORIA

LaTroy Hawkins, P Matt Lawton, OF Dan Naulty, P Kevin Ohme, P Jamie Ogden, OF Mitch Simons. IF Todd Walker, IF

GRAND CANYON Bobby Kielty, OF Matt Kinney, F Matthew LeCroy, C Kyle Lohse, P Lee Marshall, P Rvan Mills, F Rick Anderson, Ch. Jeff Carter, Ch Dave Pruemer, Trn.

GRAND CANYON Ricky Barrett, P Travis Bowyer, P Garrett Jones, 1B Matt Moses, IF Glen Perkins, P Denard Span, OF Tony Leo, Trn.

PEORIA

Joe Benson, OF David Bromberg, P Carlos Gutierrez, P Chris Parmelee, IF Ben Revere, OF Tyler Robertson, P Kyle Waldrop, P Floyd Rayford, Ch.

2015

SCOTTSDALE Nick Burdi, RHP Mitch Garver, C Trevor Hildenberger, RHP Jake Reed, RHP Taylor Rogers, LHP Stuart Turner, C Adam Brett Walker II. OF Chad Allen, Ch.

SCOTTSDALE Jason Bell, P J.J. Johnson, OF Jamie Ogden, OF Mark Redman, P Todd Ritchie, P Dan Serafini. P Stu Cliburn, Ch.

GRAND CANYON Grant Balfour, P Rob Bowen, C Michael Cuddyer, IF Peter Fisher, P Kevin Frederick, P Matthew LeCroy, C Michael Restovich, OF

MESA Kevin Cameron, P Doug Deeds, OF Matt Moses, IF Jay Sawatski, P Errol Simonitsch, P Kevin Slowey, P Matt Tolbert, IF David Winfree, IF Larry Bennese, Trn.

MESA

Cole DeVries, P Brian Dozier, IF Chris Herrmann, C Aaron Hicks, OF Brett Jacobson, P Bruce Pugh, P Dakota Watts, P Steve Mintz, Ch.

2016

SURPRISE John Curtiss, RHP Mitch Garver, C Nick Gordon, IF Tanner English, OF Mason Melotakis, LHP Stephen Gonsalves, LHF Randy Rosario, LHP Ivan Árteaga, Ch



MASON Melotakis

HEIGHT/WEIGHT: 6-3/220 BATS/THROWS: R/L

BORN: 6/28/91 in Bloomington, IN

OPENING DAY AGE: 25
RESIDES: Colleyville, TX

ACQUIRED: 2nd round (63rd overall),

2012 First-Year Draft

M.L. SERVICE: None

CONTRACT STATUS: Signed thru 2017



LEFT-HANDED PITCHER

74

PERSONAL: Mason Emmanual Melotakis (pronounced meh-lah-TAH-kis)...2009 graduate of Grapevine (TX) High School...attended and pitched at Northwestern State University in Louisiana from 2010-12.

2016

- * Spent first career spring training with Minnesota; optioned to Double-A Chattanooga March 14.
- Placed on 7-day disabled list April 21 with a back strain; reinstated April 28.
- Placed on 7-day disabled list again August 18 with a left elbow ulnar collateral ligament injury; reinstated August 26; pitched in two more games for the Lookouts to finish the regular season.
- Held opponents scoreless in 15 of final 20 games from June 2 through the end of season, posting a 2.37 ERA (19.0 IP, 5 ER) in that span.
- Held left-handed hitters to a .231 (9-for-39) average with just three extra-base hits (all doubles) and right-handed hitters to a .297 (27-for-91) average.
- Pitched in 11 games for Surprise in the Arizona Fall League, going 1-1, 1.64 ERA (11.0 IP, 2 ER) with one walk and 11 strikeouts.
- Named 30th best prospect in Twins system by Baseball America entering 2017.

2015: Did not pitch, recovering from "Tommy John" surgery on left elbow, a surgery performed in October of 2014...added to Twins 40-man roster November 20...named 28th best prospect in Twins system by Baseball America, entering 2016.

2014: Began the season with Single-A Ft. Myers...10 of final 12 appearances for Miracle were scoreless, posting a 1.08 ERA (16.2 IP, 2 ER) with 19 strikeouts in that span...promoted to Double-A New Britain July 7...11 of 13 appearances for Rock Cats were scoreless...placed on the 7-day disabled list two separate times while with New Britain, both times with left elbow inflammation...made final appearance August 27 at Binghamton.

2013: Spent entire season with Single-A Cedar Rapids as one of the primary starters...led Kernels in wins (11), tied for second in Midwest League and tied for second among Twins minor leaguers...finished seventh among Twins minor leaguers in ERA (3.16)...ranked Twins 18th best prospect by Baseball America entering 2014.

2012: Split first professional season between Rookie Elizabethton and Single-A Beloit, combining to go 4-2, 1.88 ERA (24.0 IP, 5 ER) with six walks and 34 strikeouts in 20 games...ranked Twins 17th best prospect by MLB.com entering the 2013 season.

AMATEUR CAREER: Pitched three seasons at Northwestern State from 2010-12, going 5-7, 3.69 ERA (127.0 IP, 52 ER) with 43 walks and 129 strikeouts in 61 career games (9 starts)...second-highest selection in the draft in the history of Northwestern State (Brandon Emanuel, 61st pick by the California Angels in 1998).

PROFESSIONAL: Selected by Twins in second round (63rd overall) of 2012 First-Year Player Draft: signed by scout Greg Runser.

					1	(ELO	TAKE	s' Pl	TCHIN	REC	ORD								
YEAR	CLUB	W-L	ERA	G	GS	CG	SH	SV	IP	Н	R	ER	HR	HB	BB	SO	WP	K/9	BAA
2012	Elizabethton	1-1	1.35	7	0	0	0	0	6.2	2	2	1	0	0	2	10	0	13.5	.091
	Beloit	3-1	2.08	13	0	0	0	1	17.1	15	6	4	3	1	4	24	0	12.5	.221
2013	Cedar Rapids	11-4	3.16	24	18	0	0	1	111.0	106	50	39	6	5	39	84	12	6.8	.249
2014	Ft. Myers	3-1	3.45	25	2	0	0	1	47.0	50	20	18	3	3	24	45	4	8.6	.269
n in	New Britain	1-0	2.25	13	0	0	0	2	16.0	17	5	4	0	1	3	17	2	9.6	.274
2015					OHIGO		D	ID NO	T PLAY -	INJURE	D								
2016	Chattanooga	1-2	2.97	36	0	0	0	0	33.1	36	12	11	3	1	12	42	5	11.3	.277
Minor	League Totals	20-9	3.00	118	20	0	. 0	5	231.1	226	95	77	15	11	84	222	23	8.6	.253



@JRMURPHYS13

JOHN RYAN Murphy

HEIGHT/WEIGHT: 5-11/205 BATS/THROWS: R/R BORN: 5/13/91 in Bradenton, FL

DENING DAY ACE OF

OPENING DAY AGE: 25
RESIDES: Bradenton, FL

ACQUIRED: Trade with New York-AL, 11/11/15

M.L. SERVICE: 2 years, 13 days
CONTRACT STATUS: Signed thru 2017



CATCHER

12

PERSONAL: Attended IMG Academy in Bradenton, FL...was rated by Baseball America as the fifth-best catcher among the 2009 Draft class and as having the second-best "strike-zone judgment" among high school players...is a co-founder of a 501(c)3 non-profit organization named "I Am More"...through various sports, hobbies and crafts, the goal of "Immeasurably More" is to enhance the lives of individuals who suffer from illness or disability by helping them become identified by their passion, rather than their affliction...is a member of the board for a non-profit organization called "Where Love Grows" that visits Boys & Girls Clubs in the Tampa, FL area... within the organization is "Victoria's Good Table," which serves home-cooked meals to children at the Boys & Girls Clubs locations during the "Where Love Grows" visits...takes part in The Players

20	116 SINGLE-GAME	HIGHS
Hits: 3, 9/4 vs. CWS	HE	R: 1, 9/4 vs. CWS
RBI: 2, 9/4 vs. CWS	GS	S:
Hit-Streak: 2, 2x, last	9/28-29 SE	3:
CAR	EER SINGLE-GAN	IE HIGHS
Hits: 3, 4x, last 9/4/16	vs. CWS H	R: 1, 5x, last 9/4/16 vs. CWS
RBI: 3, 2x, last 7/25/15	at MIN G	S:
Hit-Streak: 8, 4/25-5/2	1/14 SI	B:
WALK-OFF HITS		MULTI-HOMER GAMES
None		None

Trust's "City Clinics" program, a campaign developed by—and featuring the active participation of—current major leaguers to promote the game of baseball to under-served children, ages 6-16, in cities across the country... with several teammates, participated in a program with the MLBPA Players Trust to promote baseball to children on May 8, 2015...as part of the event, coached children from the NYC Autism Charter School in a game at Harlem RBI's Field of Dreams...participated in Twins Winter Caravan in 2016 and '17.

2016:

- Made Twins Opening Day roster, his first with the Twins and second of career (New York-AL, 2015).
- * Made Twins debut April 7 at Baltimore, going 1-for-3 with a double.
- * Suffered first career ejection May 2 at Houston, arguing balls and strikes with home plate umpire Jerry Layne.
- * Hit .075 (3-for-40) with one double and two walks in 11 games and was optioned to Triple-A Rochester May 6.
- # Hit .328 (19-for-58) with two home runs and 10 RBI in 17 August games for Rochester.
- # Hit .236 (62-for-263) with 14 doubles, three home runs, 39 RBI and 24 runs scored in 83 games for the Red Wings...led the Wings in games caught (80).
- * Recalled by Minnesota September 3.
- * Caught 25 games for the Twins (23 starts).

2015: Made his first career Opening Day roster with New York-AL...at 23 years, 328 days old, was the youngest player to make the Yankees Opening Day roster since Eduardo Nunez in 2011 (23 years, 289 days)...spent the entire season at the major league level for the first time in his career... played in 22 spring training games and was named Yankees backup catcher on the final day of spring training April 4...made season debut April 9 vs. Toronto, going 2-for-4 with a run and two doubles, his first career game with multiple extra-base hits...hit a triple May 23 vs. Texas, his first triple since 2012 with Double-A Trenton...hit safely in six straight starts from July 23-August 5, batting .478 (11-for-23) with six runs, two doubles, a home run, five RBI, two doubles and four multi-hit games in those starts...went 3-for-4 with two runs in July 23 win vs. Baltimore, tying a career-high in hits (third time in career, second in 2015 - also June 14 at Baltimore)...hit game-winning three-run home run in ninth inning on July 25 at Minnesota, his second career home run (also April 26, 2014 vs. Los Angeles-AL)...caught 65 games for the Yankees (43 starts)...hit .266 (21-for-79) against left-handed pitching, including a .293 (12-for-41) average with three home runs vs. lefties post-All-Star break...overall hit .308 (24-for-78) with 14 runs, five doubles, three home runs and nine RBI in 33 games post-All-Star break...it .310-or-better in three of the final four full months of the season (June, July and September)...acquired via trade with New York-Al November 11 in exchange for outfielder Aaron Hicks.

2014: Spent two different stints with the Yankees and split season between there and Scranton/Wilkes-Barre; appeared in 51 games with Triple-A Scranton/Wilkes-Barre, hitting. 246 (44-for-179) with 17 runs, nine doubles, six home runs and 28 RBI in 51 games...hit safely in a career-high eight straight games for the Yankees from April 25-May 21, hitting. 500 (12-for-24) with a home run and six RBI over the stretch...hit a game-winning solo home run April 26 vs. Los Angeles-Al, the first home run of his major league career...was recalled for a second stint with the Yankees on September 2, hitting. 278 (5-for-18) with three runs, two doubles and an RBI in eight September games.

- 2013: Began season with Double-A Trenton (New York-AL) and played in 49 games...promoted to Triple-A Scranton/Wilkes-Barre June 13 and hit .270 (62-for-230) with 26 runs, 19 doubles, six home runs and 21 RBI in 59 games...contract selected by New York-AL September 1...made major league debut September 2 vs. Chicago-AL, pinch-hitting for Robinson Cano in the eighth inning, recording first major league hit with an infield single off David Purcey...made first major league start at catcher September 14 at Boston, going 0-for-2 with a walk...was behind the plate for Mariano Rivera's final career appearance September 26 vs. Tampa Bay.
- 2012: Began season with Single-A Tampa (New York-AL), hitting .257 (68-for-265) with 14 doubles, a triple, five home runs and 28 RBI and named FSL Midseason All-Star...promoted to Double-A Trenton July 3 and finished the season with the Thunder, hitting .231 (34-for-147) with four home runs and 16 RBI in 43 games...started all eight Trenton postseason games at catcher and tied a team-high with two home runs...combined to hit .248 (102-for-412) with 26 doubles, two triples, nine home runs and 44 RBI in 110 games between Tampa and Trenton.
- 2011: Started season with Single-A Charleston (New York-AL), hitting .297 (76-for-256) with 23 doubles, six home runs and 32 RBI in 63 games... transferred to Single-A Tampa for the remainder of the season June 23, where he hit .259 (22-for-85) with six doubles, a home run and 14 RBI in 23 games...combined to hit .287 (98-for-341) with 39 runs, 29 doubles, seven home runs and 46 RBI in 86 games between Charleston and Tampa.
- 2010: Appeared in 87 games with Single-A Charleston (New York-AL) hitting .255 (84-for-330) with 46 runs, 15 doubles, two triples, seven home runs and 54 RBL...caught 20-of-88 (22.7%) potential base stealers...went 3-for-6 with a grand slam, a three-run home run and nine RBI August 13 at Hickory, marking his first career multi-HR game and falling one RBI shy of the South Atlantic League single-game record.

2009: Made his professional debut with the GCL Yankees, batting .333 (11-for-33) with four runs, two doubles, a home run and seven RBI in nine games...hit safely in eight of those contests.

PROFESSIONAL: Selected by New York-AL in second round (76th overall) of 2009 First-Year Player Draft.

						MUR	PHY'S	BAT	TING	RECO	RD								
YEAR	CLUB	AVG	G	AB	R	Н	2B	3B	HR	RBI	SH	SF	HBP	BB	SO	SB	CS	OBP	OPS
2009	GCL Yankees	.333	9	33	4	11	2	0	1	7	0	0	1	3	8	0	0	.405	.890
2010	Charleston	.255	87	330	46	84	15	2	7	54	1	5	2	36	64	4	5	.327	.703
2011	Charleston	.297	63	256	31	76	23	0	6	32	0	2	0	19	38	2	0	.343	.800
	Tampa	.259	23	85	8	22	6	0	1	14	0	2	0	2	9	0	0	.270	.635
2012	Tampa	.257	67	265	39	68	14	1	5	28	2	1	0	26	41	4	3	.322	.696
	Trenton	.231	43	147	23	34	12	1	4	16	0	5	2	16	32	0	0	.306	.714
2013	Trenton	.268	49	183	34	49	10	0	6	25	1	2	1	24	32	1	0	.352	.773
	Scranton/WB	.270	59	230	26	62	19	0	6	21	0	1	3	23	41	0	1	.342	.772
	NEW YORK- AL	.154	16	26	3	4	1	0	0	1	0	0	0	1	9	0	0	.185	.377
2014	Scranton/WB	.246	51	179	17	44	9	0	6	28	1	3	0	13	42	0	0	.292	.689
	NEW YORK-AL	.284	32	81	7	23	4	0	1	9	0	0	0	4	22	0	0	.318	.688
2015	NEW YORK-AL	.277	67	155	21	43	9	1	3	14	1	3	1	12	43	0	0	.327	.733
2016	Rochester	.236	83	263	24	62	14	0	3	39	0	6	0	21	51	0	0	.286	.609
ngiji:	MINNESOTA	.146	26	82	4	12	3	0	. 1	3	2	1	0	5	19	0	0	.193	.413
Minor	League Totals	.260	534	1971	252	512	124	4	45	264	5	27	9	183	358	-11	9	.321	.717
Major	League Totals	.238	141	344	35	82	17	1	5	27	3	4	1	22	93	0	0	.283	.620

	MURPHY'S CAREER FIELDING RECORD												
POSITION	PCT	G	P0	A	E	TC	DP	PB					
Catcher	.994	135	810	53	5	868	2	13					

TEAM(S)	YEARS	RECORD	WINNING %
Washington Senators	1901-1909	480-833	.366
Washington Senators	1910-1919	755-737	.506
Washington Senators	1920-1929	792-735	.519
Washington Senators	1930-1939	806-722	.527
Washington Senators	1940-1949	677-858	.441
Washington Senators	1950-1959	640-898	.416
Washington Senators/Minnesota Twins	1960-1969	862-747	.536
Minnesota Twins	1970-1979	812-794	.506
Minnesota Twins	1980-1989	733-833	.468
Minnesota Twins	1990-1999	718-833	.463
Minnesota Twins	2000-2009	863-758	.532
Minnesota Twins	2010-present	501-633	.442
TOTALS		8639-9381	.479



@RYANO_ROURKE

<mark>ryan</mark> O'rourke

HEIGHT/WEIGHT: 6-3/228 BATS/THROWS: R/L BORN: 4/30/88 in Worcester, MA

OPENING DAY AGE: 28

OPENING DAY AGE: 28
RESIDES: Worcester, MA

ACQUIRED: 13th round, 2010 First-Year Player Draft

M.L. SERVICE: 1 year, 6 days CONTRACT STATUS: Signed thru 2017

LEFT-HANDED PITCHER

61

PERSONAL: Ryan Patrick O'Rourke...2006 graduate of St. John's (MA) High School...attended Merrimack College for four years from 2007-10, going 13-7, 1.95 ERA (189.0 IP, 41 ER) with 53 walks and 193 strikeouts in 34 games (22 starts).

2016

- Began season with Triple-A Rochester and made two appearances for the Wings before being recalled April 16.
- Recorded first career major league at-bat April 24 at Washington, grounding out in the 15th inning of a 16-inning Twins 6-5 defeat.
- IP: 3.2, 4/24 at WAS
 S0: 4, 10/2 at CWS

 Win-Streak:
 GARFER SINGLE-GAME HIGHS

 IP: 3.2, 4/24/16 at WAS

 S0: 4, 10/2./16 at CWS
 Win-Streak:
 Win-Streak: -
 Low-Hit: -
 Low-Hit: --

2016 SINGLE-GAME HIGHS

- Made eight appearances for the Twins, posting a 4.91 ERA (7.1 IP, 4 ER) with five walks and five strikeouts and was designated for release or assignment May 6 (Ervin Santana reinstated from disabled list).
- Posted scoreless appearances in 21 of 22 outings for the Red Wings from June 8-August 9, posting a 1.00 ERA (18.0 IP, 2 ER) with four walks and 21 strikeouts in that span.
- Contract selected from Rochester for last stint with Twins August 13.
- * Held left-handed batters to a .077 (2-for-26) average with Twins while right-handers hit .262 (16-for-61).
- * Allowed just two of 17 inherited runners to score (11.8%) second lowest percentage among Twins relievers.
- Combined to go 1-2, 2.89 ERA (53.0 IP, 17 ER) with 16 walks and 53 strikeouts in 59 games between Rochester and Minnesota,

2015: Was Twins spring training invite for first time in career and was reassigned to minor league camp March 25...began season with Double-A Chattanooga, appearing in two games before being promoted to Triple-A Rochester April 17...posted a 5.93 ERA (13.2 IP, 9 ER) with seven walks, 22 strikeouts and one home run allowed in 20 games for the Red Wings...held left-handed hitters to a .125 (3-for-24) batting average and right-handers to .357 (10-for-28)...contract selected by Minnesota July 7 as the Twins optioned Aaron Thompson to Rochester...made major league debut July 7 vs. Baltimore, tossing 1.0 shutout inning, including first career strikeout, fanning Steve Pearce...held opponents scoreless in first six appearances and in 11 of his 12 appearances July 7-August 4...held left-handed batters to a .171 (7-for-41) batting average with Minnesota and right-handed batters to a .231 (9-for-39) average...held first-batters-faced with Twins to a .120 (3-for-25) batting average...ranked third among AL left-handed rookies in appearances (25) post-All-Star Break and ranked seventh in baseball.

2014: Began season with Double-A New Britain...did not allow a run in 13 straight appearances (8.0 IP) May 17-June 27; allowed just two runs in a 22-game span May 17-July 25, posting a 1.38 ERA during that time...25 of 50 outings for Rock Cats were less than 1.0 inning pitched... held left-handed hitters to a .103 (7-for-68) batting average with 41 strikeouts and four walks for the Rock Cats...promoted to Triple-A Rochester August 31 and made one appearance for the Red Wings, pitching 1.0 scoreless inning of relief that day at Pawtucket...combined to go 2-4, 3.89 ERA (41.2 IP, 18 ER) with 16 walks and 53 strikeouts in 51 games between both levels...pitched for Aguilas del Zulia in the Venezuelan Winter League, going 1-1, 3.55 ERA (12.2 IP, 5 ER) in 21 games.

2013: Began season with Single-A Ft. Myers...placed on 7-day disabled list April 20 with left ribcage muscle strain; reinstated May 26...pitched 16.0 scoreless innings to begin season April 4-June 8...promoted to Double-A New Britain July 17...combined to go 5-3, 3.15 ERA (45.2 IP, 16 ER) with 15 walks and 40 strikeouts in 34 games between both levels combined.

2012: Began season with Single-A Beloit...went 2-5, 5.59 ERA (56.1 IP, 35 ER) for the Snappers, holding left-handed hitters to a .161 (9-for-56) batting average...promoted to Single-A Ft. Myers July 28...combined to go 2-6, 5.57 ERA (74.1 IP, 46 ER) in 38 games (2 starts) at both levels combined.

2011: Spent second professional season with Single-A Beloit...posted a 1.55 ERA (40.2 IP, 7 ER) in 16 appearances in May and June combined... went 0-1, 1.85 ERA (24.1 IP, 5 ER) in 17 relief appearances and 5-4, 3.56 ERA (86.0 IP, 34 ER) in 17 starts...struck out eight-plus in six of 17 starts...named a MiLB.com Twins Organizational All-Star.

2010: Spent first professional season with Rookie Elizabethton, going 1-3, 5.10 ERA (42.1 IP, 24 ER) with seven walks and 39 strikeouts in 13 games (5 starts).

PROFESSIONAL: Selected by Twins in 13th round of 2010 First-Year Player Draft; signed by scout John Wilson.

					['ROU	RKE'	S PI	CHINE	REC	ORD								
YEAR	CLUB	W-L	ERA	G	GS	CG	SH	SV	IP	Н	R	ER	HR	HB	BB	SO	WP	K/9	BAA
2010	Elizabethton	1-3	5.10	13	5	0	0	0	42.1	52	26	24	2	3	7	39	3	8.3	.306
2011	Beloit	5-5	3.18	34	17	0	0	1	110.1	116	45	39	7	2	32	107	5	8.7	.272
2012	Beloit	2-5	5.59	29	2	0	0	2	56.1	61	38	35	7	0	16	56	6	8.9	.272
	Ft. Myers	0-1	5.50	9	0	0	0	0	18.0	22	13	11	1	1	4	16	3	8.0	.297
2013	Ft. Myers	5-1	2.22	17	0	0	0	3	28.1	19	7	7	3	0	8	21	2	6.7	.190
	New Britain	0-2	4.67	17	0	0	0	2	17.1	15	10	9	0	0	7	19	3	9.9	.238
2014	New Britain	2-4	3.98	50	0	0	0	4	40.2	36	24	18	5	0	16	52	1	11.5	.232
	Rochester	0-0	0.00	1	0	0	0	0	1.0	1	0	0	0	0	0	1	1	9.0	.250
2015	Chattanooga	0-0	0.00	2	0	0	0	0	1.1	2	0	0	0	0	0	3	0	20.3	.333
	Rochester	0-0	5.93	20	0	0	0	0	13.2	13	9	9	1	0	7	22	1	14.5	.250
	MINNESOTA	0-0	6.14	28	0	0	0	0	22.0	16	15	15	3	0	15	24	2	9.8	.200
2016	Rochester	1-1	1.93	33	0	0	0	1	28.0	26	9	6	1	1	6	29	0	9.3	.255
	MINNESOTA	0-1	3.96	26	0	0	0	0	25.0	18	13	11	3	1	10	24	2	8.6	.207
Minor	League Totals	16-22	3.98	225	24	0	0	13	357.1	363	181	158	27	7	103	365	25	9.2	.264
Major	League Totals	0-1	4.98	54	0	0	0	0	47.0	34	28	26	6	1	25	48	4	9.2	.204

		O'RO	URKE'S CAR	ER FIELDIN	G RECORD			
POSITION	PCT	G	PO	A	E	TC	DP	PB
Pitcher	1.000	54	5	4	0	9	0	

		O'ROL	IRKE	'S CA	REER	BATI	TING	RECO	RD							
BATTING	AVG	AB	R	Н	2B	3B	HR	RBI	SH	SF	HBP	BB	SO	SB	OBP	OPS
Career	000	(A)11	0	0	0	0	0	0	0	0	0	-0	0	0	.000	000

TWINS MOST RUNS SCORED IN A GAME												
RUNS	DATE/OPPONENT	RUNS	DATE/OPPONENT RI	UNS	DATE/OPPONENT							
24	4/24/96 at Detroit	17	5/25/65 at Boston	15	5/14/64 vs. Chicago-AL							
23	6/4/02 vs. Cleveland		7/24/76 at Chicago-AL		7/2/64 at Boston							
21	5/20/94 vs. Boston		7/25/83 vs. Milwaukee		5/15/76 at California							
	6/4/94 at Detroit		5/29/92 vs. Detroit		7/10/77 vs. Seattle							
20	4/27/80 vs. Oakland		8/10/94 vs. Boston		5/7/78 at Baltimore							
	7/6/07 at Chicago-AL		7/2/16 vs. Texas		9/9/80 vs. Milwaukee							
	5/21/09 at Chicago-AL	16	9/7/69 at Oakland		5/22/88 at Texas							
	8/22/14 vs. Detroit		5/8/79 vs. Toronto		5/24/92 at Detroit							
19	6/26/77 vs. Chicago-AL		6/30/79 vs. Chicago-AL		6/4/92 vs. Texas							
	5/20/89 at Texas		5/18/83 vs. Oakland		9/19/00 vs. Texas							
	7/26/10 at Kansas City		4/24/90 vs. Detroit		6/12/03 vs. Colorado							
	7/16/12 vs. Baltimore		5/25/90 vs. Boston		5/9/06 at Texas							
18	9/5/76 vs. Chicago-AL		4/3/96 vs. Detroit		7/31/06 vs. Texas							
	9/10/76 vs. Kansas City		4/30/96 vs. Kansas City		5/21/10 vs. Milwaukee							
	4/15/79 at Seattle		7/15/96 vs. Chicago-AL		5/8/13 at Boston							
	5/16/03 vs. Chicago-AL		7/25/96 vs. Boston		8/20/15 at Baltimore							
	9/4/12 at Chicago-AL		6/19/03 at Kansas City		7/10/16 at Texas							
			6/1/04 vs. Tampa Bay									
			5/20/06 at Milwaukee									
			5/13/07 vs. Detroit									
			8/3/14 at Chicago-AL									



DANIEL Palka

HEIGHT/WEIGHT: 6-2/220 BATS/THROWS: L/L


BORN: 10/28/91 in Greenville, SC

OPENING DAY AGE: 25 RESIDES: Lyman, SC

ACQUIRED: Trade with Arizona, 11/10/15

M.L. SERVICE: None

CONTRACT STATUS: Signed thru 2017



NUTFIFURER

73

@DANIELBPALKA

PERSONAL: Daniel Bennett Palka (pronounced PAL-kuh)...2010 graduate of Greer (SC) High School where he was a 2010 Rawlings Second-Team All-American and 2010 First-Team All-Atlantic Region...attended Georgia Tech from 2011-13...2013 NCBWA First-Team All-American...2013 Baseball America First-Team All-American and Preseason All-American...2018 Louisville Slugger Third-Team All-American...2012 TD Ameritrade College World Series Home Run Derby participant...2012 Cape Cod League All-Star Game MVP.

2016

- Spent first season in Twins organization after being acquired November 10, 2015, in exchange for catcher/outfielder Chris Herrmann...split season between Double-A Chattanooga and Triple-A Rochester.
- Named Twins minor league Player of the Month for April while at Chattanooga, hitting .338 (27-for-80) with seven doubles, three home runs and 15 RBI...named again in June for Chattanooga, hitting .302 (29-for-96) with 13 home runs and 30 RBI.
- Named both Southern League Player of the Week and Twins minor league Player of the Week June 12, hitting .345 (10-for-29) with four home runs and 10 RBI.
- Named Milb.com Southern League Player of the Month in June, hitting .302 (29-for-96) with three doubles, three triples, 13 home runs, 30 RBI and 13 walks in 26 games.
- Ramed Southern League Midseason All-Star and Southern League Postseason All-Star.
- Ranked fourth in all of minor league baseball in home runs (34) and second in the entire Twins organization (Dozier 42)...also ranked second in Twins organization in RBI (90).
- Combined to hit .254 (128-for-503) with 24 doubles, 34 home runs and 90 RBI in 133 games between Chattanooga and Rochester.
- * Added to Twins 40-man roster November 18.
- * Played 22 games for Leones del Escogido in the Dominican Winter League following the season.
- * Named ninth best prospect in Twins system by Baseball America entering 2017.

2015: Spent entire season with Single-A Visalia (Arizona)...named California League All-Star...named to Arizona's MiLB.com organizational All-Star team...hit. 301 (117-for-389) with 26 of his 29 home runs against right-handed pitching...played 89 games in the outfield and 37 at first base...played for Salt River in the Arizona Fall League, hitting ..278 (25-for-90) with six doubles, three home runs and 17 RBI in 22 games... named to the AFL All-Prospect team.

2014: Named midwest League Midseason All-Star while playing for Single-A South Bend (Arizona)...named Midwest League Player of the Week July 28, hitting .450 (9-for-20) with two doubles, one triple, two home runs and four RBI in six games for South Bend...fractured left thumb August 14 missing remainder of season.

2013: Named Pioneer League All-Star while playing for Rookie-Missoula (Arizona)...named Pioneer League Player of the Week July 22, hitting .579 (11-for-19) with four doubles, three home runs and seven RBI in five games.

PROFESSIONAL: Selected by Arizona in the third round of the 2013 First-Year Player Draft; signed by scout T.R. Lewis...originally selected by Philadelphia in the 19th round of the 2010 First-Year Player Draft out of Greer (SC) High School but elected to play collegiately at Georgia Tech.

	PALKA'S BATTING RECORD																		
YEAR	CLUB	AVG	G	AB	R	Н	2B	3B	HR	RBI	SH	SF	HBP	BB	SO	SB	CS	OBP	OPS
2013	Missoula	.302	56	205	36	62	20	0	7	38	0	5	2	29	45	2	2	.386	.888
	Hillsboro	.340	12	47	10	16	1	2	2	10	0	1	0	7	16	1	0	.418	.992
2014	South Bend	.248	118	455	63	113	23	5	22	82	0	6	4	56	129	9	3	.332	.798
2015	Visalia	.280	129	511	95	143	36	3	29	90	0	5	4	56	164	24	7	.352	.884
2016	Chattanooga	.270	79	300	42	81	12	4	21	65	0	6	1	38	100	7	4	.348	.895
	Rochester	.232	54	203	31	47	12	0	13	25	0	1	1	18	86	2	1	.296	.779
Minor	League Totals	.268	448	1721	277	462	104	14	94	310	0	24	12	204	540	45	17	.346	.855



BYUNG HO Park

HEIGHT/WEIGHT: 6-1/220 BATS/THROWS: R/R

BORN: 7/10/86 in Seoul, South Korea

OPENING DAY AGE: 30
RESIDES: Seoul. South Korea

ACQUIRED: Signed as free agent, 12/1/15

M.L. SERVICE: 90 days

CONTRACT STATUS: Signed thru 2019



FIRST BASEMAN / DESIGNATED HITTER

52

NON-ROSTER INVITE

Hits: 3, 6/2 vs. TB

PERSONAL: Byung Ho Park...wife, Ji Yoon Yi...son, Seung Ri Park... attended Seong-Nam High School in Seoul, South Korea...played for South Korean under-18 national team and participated in the World Junior Baseball Championship in Taiwan, helping win the Bronze Medal along with current Pittsburgh Pirates infielder Jung Ho Kang.

2016

- Was in Twins Opening Day lineup and made major league debut April 4 at Baltimore; recorded first major league hit, singling off Tyler Wilson.
- Hit first major league home run April 8 at Kansas City, a solo shot off Joakim Soria.
- RBI: 3, 2x, last 6/18 vs. NYY
 Hit-Streak: 6, 4/30-5/6

 GAREER SINGLE-GAME HIGHS
 Hits: 3, 6/2/16 vs. TB
 RBI: 3, 2x, last 6/18/16 vs. NYY
 Hit-Streak: 6, 4/30-5/6/16

 WALK-OFF HITS
 None

 RS: -SB: 1, 5/6/16 at CUS

 MULTI-HOMER GAMES
 5/13/16 at CLE

2016 SINGLE-GAME HIGHS

HR: 2, 5/13 at CLE

- ## Hit second career home run, and first at Target Field, April 16 vs. Los Angeles-AL, an estimated 462 feet, the fifth longest in Target Field history at the time.
- # Hit six home runs in April, most among AL rookies and second most among rookies in baseball, trailing Colorado's Trevor Story.
- * Hit first two-homer game May 13 at Cleveland; also first three-RBI game.
- Recorded season-best six-game hitting streak for Twins April 30-May 6.
- ₱ Hit nine home runs in first 29 major league games, through May 13.
- ◆ Optioned to Triple-A Rochester July 1.
- Recorded three-homer game for the Red Wings July 28 at Pawtucket, including season-high five RBI.
- # Hit nine home runs in 14-game span July 14-28.
- Placed on 7-day disabled list with right wrist tendinitis August 10.
- * Had surgery to repair tendon in right middle finger August 25 by Dr. Thomas Varecka.
- * Finished tied for seventh among AL rookies in home runs (12), despite playing 62 major league games.

2015: Spent fifth straight season with Nexen Heroes of the Korean Baseball Organization...reached base safely in 28 straight games April 18-May 21...recorded four two-homer games on the season...hit at least .319 in April (.376), May (.324), June (.390), July (.357), August (.319) and September (.354)...hit .368 (35-for-95) against left-handed pitching and .329 (113-for-343) with 58 extra-bats hits (23 doubles, 1 triple, 34 home runs) off right-handed pitching...hit .312 (82-for-263) with bases empty, .374 (99-for-265) with runners on base, .429 (6-for-14) with bases loaded (3 grand slams), and .375 (54-for-144) with runners in scoring position...hit in number four spot in Nexen lineup with exception of one plate appearance (1 walk in 7th spot)...helped Nexen to lead KBO in runs scored (938) and home runs (212); hit 25% of Nexen's home runs...set career-highs in games (140), at-bats (528), runs scored (129), hits (181), doubles (35), home runs (53), RBI (146), batting average (.343) and slugging percentage (.714)...led the KBO in home runs, total bases (377) and RBI, while setting a new league record for RBI...also ranked second in runs scored and slugging percentage, third in hits, fifth in batting average and on-base percentage (.436), and tied for fifth in doubles...named Player of the Year by The Korean Professional Baseball Alumni Association...played in seven games for Korea in the WBSC Premier12 in Japan in November, hitting .207 (6-for-29) with one double, one triple, two homer runs, four RBI, four walks and four runs scored; including a three-run homer in the finals vs. USA...named seventh best prospect in Twins system by Baseball Anerica entering 2016.

2014: Spent fourth straight season with Nexen of KBO...won KBO RBI title (124) and home run title (52) for third straight season...also ranked second in KBO in runs scored (126) and OPS (1.119), third in slugging percentage (.686), and fifth in on-base percentage (.433)...named to KBO All-Star team and won game's MVP Award...won third straight Gold Glove Award at first base...given Best Slugger Award from The Korean Professional Baseball Alumni Association...played for South Korea in the 2014 Asian Games in Incheon, South Korea at Munhak Baseball Stadium and Mokdong Baseball Stadium from September 22-28 and earned the Gold Medal.

2013: Spent third straight season with Nexen...selected to KBO All-Star team...played all 128 games for Nexen as team's starting first baseman and number four hitter...won KBO slugging percentage title (.602), RBI title (117) and home run title (37) all for the second straight season...also led league in OPS (1.039), walks (92) and runs (91), tied for first in total bases (271) and ranked fourth in hits (143)...named KBO League Most Valuable Player for second straight season and earned second straight Gold Glove Award.

2012: Spent second season with Nexen...set career-high with 20 stolen bases (9 caught stealing)...recorded first career 20 steal/20 home run season...led club in home runs (31), doubles (34), RBI (105), walks (73) and slugging percentage (.561), second in batting average (.290) and on-base percentage (.393), and fourth in stolen bases...won KBO slugging percentage title (.561), RBI title (105) and home run title (31)...won KBO Most Valuable Player Award and Golden Glove Award at first base.

2011: Started season with LG Twins of the Korean Baseball Organization...hit .125 (2-for-16) with just two extra-base hits in 15 games before being traded to Nexen Heroes July 31...finished season with Nexen, hitting .265 (49-for-185) with 10 doubles, 12 home runs and 28 RBI in 51 games.

2010: Spent entire season with LG Twins, hitting .188 (30-for-160) with four doubles, seven home runs, 22 RBI, 26 walks and a .305 on-base percentage in 78 games.

2009: Returned to the LG Twins to hit .218 (41-for-188) with seven doubles, nine home runs, 25 RBI and 28 runs scored in 68 games.

2008: Did not play professionally, joining the Korea Armed Forces Athletic Corps Baseball Team, serving two-year military service.

2007: Did not play professionally, joining the Korea Armed Forces Athletic Corps Baseball Team, serving two-year military service.

2006: Spent second professional season with LG, hitting .162 (21-for-130) with two doubles, five home runs and 13 RBI in 48 games.

2005: Made KBO professional debut as 18-year-old for LG...converted from catcher to first baseman...hit .190 (31-for-163) with 11 doubles, three home runs, 21 RBI, 22 runs scored and 12 walks in 79 games.

PROFESSIONAL: Originally signed by LG Twins in first round of 2005 KBO First-Year Player Draft...signed with Twins on December 1, 2015 after Twins bid to reach agreement with Nexen Heroes was accepted on November 9, 2015.

						PA	RK'S E	Mil	NG R	ECOR]								
YEAR	CLUB	AVG	G	AB	R	Н	2B	3B	HR	RBI	SH	SF	HBP	BB	SO	SB	CS	OBP	OPS
2005	LG	.190	79	163	22	31	11	0	3	21	0	4	6	12	48	1	0	.265	.578
2006	LG	.162	48	130	7	21	2	0	5	13	1	0	2	9	42	1	3	.227	.519
2009	LG	.218	68	188	28	41	7	0	9	25	0	1	4	20	70	2	1	.305	.704
2010	LG	.188	78	160	25	30	4	0	7	22	2	2	2	26	55	5	1	.305	.649
2011	LG	.125	15	16	3	2	1	0	1	3	0	0	0	1	9	0	0	.177	.551
	Nexen	.265	51	185	28	49	10	2	12	28	0	1	2	25	67	2	0	.357	.892
2012	Nexen	.290	133	469	76	136	34	0	31	105	0	7	11	73	111	20	9	.393	.954
2013	Nexen	.318	128	450	91	143	17	0	37	117	0	6	8	92	96	10	2	.437	1.039
2014	Nexen	.303	128	459	126	139	16	2	52	124	0	4	12	96	142	8	3	.433	1.119
2015	Nexen	.343	140	528	129	181	35	1	53	146	0	4	12	78	161	10	3	.436	1.150
2016	Rochester	.224	31	116	18	26	5	0	10	19	0	0	6	6	32	0	0	.297	.823
nie (MINNESOTA	.191	62	215	28	41	9	1	12	24	0	3	5	21	80	- 1	0	.275	.684
Korea	n Baseball Org. Totals	.281	868	2748	535	773	137	5	210	604	3	29	59	432	801	59	22	.387	.951
Minor	League Totals	.224	31	116	18	26	5	0	10	19	0	0	6	6	32	0	0	.297	.823
Major	League Totals	.191	62	215	28	41	9	1	12	24	0	3	5	21	80	1	0	.275	.684

		P/	ARK'S CAREEI	R FIELDING I	RECORD			
POSITION	PCT	G	P0	A	E	TC	DP	PB
First Base	.995	24	189	17	1	207	25	-

ROOKIE QUALIFICATIONS

A player shall be considered a rookie unless, during a previous season, he had (a) exceeded 130 at-bats or 50 innings pitched in the major leagues; or (b) accumulated more than 45 days on the active roster of a major league club, or clubs, during the period of 25-man limit (excluding time in military service and time on the disabled list).



BEN Paulsen

HEIGHT/WEIGHT: 6-4/210 BATS/THROWS: L/R

BORN: 10/27/87 in Plymouth, WI

OPENING DAY AGE: 29
RESIDES: Tempe, AZ

ACQUIRED: Signed as minor league free agent, 12/3/16

M.L. SERVICE: 1 year, 66 days CONTRACT STATUS: Signed thru 2017

NON-ROSTER INVITE



FIRST BASEMAN

50

PERSONAL: Benjamin Michael Paulsen...2006 graduate of Kell High School (GA)...named All-State selection as senior in 2006... attended Clemson University from 2007-09...hit .367 with 95 hits, 18 doubles, four triples, 13 home runs and 61 RBI for the Clemson Tigers as a junior in 2009; led Tigers in batting average, hits, doubles, home runs, RBI, slugging percentage (.618), on-base percentage (.435) and total bases (160)...led Tigers in runs, hits, doubles and total bases as a sophomore in 2008...his father, Tom Riginos (now head coach at Winthrop University in Rock Hill, S.C.), was his hitting coach at Clemson.

2010

- * Made Colorado's Opening Day roster for first time in career.
- * Hit only home run of the season April 16 at Cincinnati, recording a season-high three RBI.
- Made two stints with the Rockies during the season...optioned to Triple-A Albuquerque May 13, recalled August 12 and optioned again August 24...designated for assignment September 6 and outrighted to the minors September 8.
- # Hit .250 (2-for-8) as a pinch hitter for the Rockies.
- Played 23 games (18 starts) at first base for the Rockies and seven games (3 starts) in left field.
- © Combined to hit .263 (100-for-380) with 22 doubles, five triples, seven home runs and 51 RBI in 117 games between Albuquerque and Colorado.

2015: Began season with Triple-A Albuquerque (Colorado)...recalled by Colorado May 19...hit .400 (8-for-20) as a pinch-hitter for the Rockies with five RBI; the batting average was the highest among NL batters with at least 20 pinch-hit at-bats...recorded first career four-hit game and first career two-homer game July 26 vs. Cincinnati...recorded first career walk-off hit July 20 vs. Texas.

2014: Had four separate stints on the major league roster: July 21-29, August 10-16, August 17 (recalled as 26th man for a doubleheader) and September 1 through the end of the season...made major league debut May 22 vs. San Francisco, recording first career hit, singling off Santiago Castilla in a pinch-hit role...hit safely in first nine major league games; recorded four doubles in first six career games...played 117 games at Triple-A Colorado Springs, hitting .294 (128-for-435) with 76 runs, 32 doubles, six triples, 20 home runs, 76 RBI...named Pacific Coast League All-Star.

2013: Spent first full season with Triple-A Colorado Springs (Colorado)...set then-career-highs in doubles (32) and extra-base hits (60)...posted third career season with at least 75 RBI...played 116 games at first base, marking the third time in four years playing at least 115 games.

2012: Spent second consecutive season at Double-A Tulsa (Colorado) as the club's regular first baseman...named Midseason Texas League All-Star after hitting .256 with 10 doubles, seven home runs and 27 RBI prior to the break.

2011: Spent first career spring training with Colorado; named co-winner (with Rex Brothers) of the Abby Greer Award for Rockies annual spring training award for outstanding play...spent entire season with Double-A Tulsa...named Texas League Midseason All-Star with the Drillers... played in the Arizona Fall League for Salt River Rafters, hitting .267 (24-for-90) with 12 runs, eight doubles, one triple and 13 RBI in 22 games.

2010: Spent second professional season at High-A Modesto (Colorado)...led the Nuts in hits (155), RBI (83) and games (130).

2009: Spent first professional season with Short-Season Tri-City (Colorado) as the club's regular first baseman hitting .280 (49-for-175) in 44 games.

PROFESSIONAL: Selected by Colorado in the third round of the 2009 First-Year Player Draft; signed by scout Jay Matthews.

						PAUL	SEN'S	BAT	TING	RECO	RD				200.1				
YEAR	CLUB	AVG	G	AB	R	Н	2B	3B	HR	RBI	SH	SF	HBP	BB	SO	SB	CS	OBP	OPS
2009	Tri-City	.280	44	175	28	49	10	2	1	25	0	3	- 1	12	32	2	1	.325	.702
2010	Modesto	.311	130	498	65	155	29	8	12	83	0	7	3	33	113	5	4	.353	.827
2011	Tulsa	.241	136	547	69	132	29	4	19	78	2	4	4	40	132	2	3	.296	.709
2012	Tulsa	.255	120	436	58	111	18	3	13	53	0	3	2	37	113	1	4	.314	.713
2013	Colorado Springs	.292	123	459	64	134	32	10	18	79	0	4	2	37	128	2	2	.345	.868
2014	Colorado Springs	.294	117	435	76	128	32	6	20	76	0	2	2	58	119	4	5	.378	.911
	COLORADO	.317	31	63	8	20	4	0	4	10	0	0	- 1	2	19	0	0	.348	.919
2015	Albuquerque	.256	36	125	19	32	8	2	3	15	0	0	1	15	34	1	0	.340	.764
	COLORADO	.277	116	325	42	90	19	4	11	49	1	3	2	23	92	- 1	2	.326	.788
2016	COLORADO	.217	39	92	8	20	5	0	1	11	0	0	0	5	27	0	0	.258	.562
90.	Albuquerque	.278	78	288	44	80	17	5	6	40	0	2	0	24	64	1	0	.331	.765
Minor	League Totals	.277	784	2963	423	821	175	40	92	449	2	25	15	256	735	18	19	.335	.791
Major	League Totals	.271	186	480	58	130	28	4	16	70	1	3	3	30	138	1	2	.316	.762

		PAU	LSEN'S CARE	ER FIELDING	RECORD			
POSITION	PCT	G	PO	A	E	TC	DP	PB
First Base	.996	129	915	61	4	980	80	
Outfield	1.000	30	32	0	0	32	0	<u> </u>
Fielding Totals	.996	159	947	61	4	1012	80	

		ALL-TIME	3-HOMER GAMES		
TWINS	NO.	PLAYER	DATE	OPPONENT	AT-BATS (AB HR HIT
	1	Bob Allison	5-17-63	at Cleveland	5 (3-4-5)
	2	Harmon Killebrew	9-21-63	at Boston	5 (1-3-5)
	3	Tony Oliva	7-3-73	at Kansas City	5 (1-3-5)
	4	Justin Morneau	7-6-07	at Chicago-AL	5 (1-2-4)
	6	Max Kepler	8-1-16	at Cleveland	6 (1-2-4)
	5	Brian Dozier	9-5-16	vs. Kansas City	5 (1-2-5)
OPPONENTS	NO.	PLAYER	DATE	OPPONENT	AT-BATS (AB HR HIT
	1	Tom McCraw	5-24-67	Chicago-AL	6 (2-4-6)
	2	Joe Lahoud	6-11-69	Boston	5 (1-3-5)
	3	Bobby Grich	6-18-74	at Baltimore	5 (2-3-4)
	4	Al Oliver	5-23-79	at Texas	4 (1-3-4)
	5	Eddie Murray	8-29-79	Baltimore	5 (3-4-5)
	6	Jeff Burroughs	8-14-81	Seattle	4 (1-3-4)
	7	Doug DeCinces	8-13-82	at California	5 (1-2-3)
	8	Harold Baines	9-17-84	Chicago-AL	4 (1-3-4)
	9	Cory Snyder	5-21-87	at Cleveland	4 (1-2-4)
	10	Joe Carter	7-19-89	Cleveland	5 (1-2-4)
	11	Dave Winfield	4-13-91	California	6 (1-2-3)
	12	Dave Henderson	8-3-91	at Oakland	5 (1-2-3)
	13	Juan Gonzalez	6-7-92	at Texas	4 (1-2-4)
	14	Darnell Coles	7-5-94	Toronto	5 (2-4-5)
	15	Ernie Young	5-10-96	at Oakland	5 (1-3-4)
	16	Geronimo Berroa	8-12-96	at Oakland	5 (1-2-5)
	17	Ivan Rodriguez	9-11-97	at Texas	4 (2-3-4)
	18	Edgar Martinez	5-18-99	at Seattle	5 (3-4-5)
	19	Ellis Burks	6-19-01	at Cleveland	7 (3-4-7)
	20	Hee-Seop Choi	6-12-05	at Los Angeles-NL	4 (1-4-6)
	21	Nick Markakis	8-22-06	at Baltimore	4 (1-2-3)
	22	Evan Longoria	9-18-08	at Tampa Bay	5 (1-3-4)
	23	Jose Bautista	5-15-11	Toronto	5 (2-3-4)
	24	Curtis Granderson	4-19-12	at New York-AL	5 (1-2-3)
	25	Alex Rodriguez	7-25-15	New York-AL	4 (2-3-4)
	26	Josh Donaldson	8-28-16	at Toronto	4 (2-3-4)



GLEN PERKINS

HEIGHT/WEIGHT: 6-0/205
BATS/THROWS: L/L
BORN: 3/2/83 in St. Paul, MN
OPENING DAY AGE: 34
RESIDES: Lakeville, MN
ACQUIRED: 1st round (22nd overall),
2004 First-Year Player Draft

M.L. SERVICE: 9 years, 10 days
CONTRACT STATUS: Signed thru 2017



LEFT-HANDED PITCHER

15

2013 '14 '15

PERSONAL: Glen Weston Perkins...wife, Alisha (Weber)... daughters, Addison (11/21/06) and Lyla (8/10/08)...2001 graduate of Stillwater (MN) High School where he was named All-State in 2001...attended University of Minnesota where he was named First-Team All-Big Ten, Big Ten Freshman of the Year, Baseball America First-Team Freshman All-American and was one of four collegiate baseball Freshmen of the Year in 2003...set school single-season record for strikeouts (117) in 2003...named Big Ten Pitcher of the Year and First-Team All-Big Ten in 2004...selected to Louisville Slugger team, Second-Team Collegiate Baseball News, Third-Team Baseball America and Third-Team BaSCA All-

2016 SINGLE-GAME HIGHS

IP: 1,0,2x, last 4/10 at KC
S0: 2, 4/9 at KC
Save-Streak: -
GAREER SINGLE-GAME HIGHS

Low-Hit: -
GAREER SINGLE-GAME HIGHS

IP: 8.0, 6x, last 4/19/09 vs. LAA
Walks: 4, 5/13/09 vs. DET
S0: 7, 6/30/08 vs. DET
CG: -Save-Streak: 28, 4/8-7/28/15

Low-Hit: --

American teams in 2004...named Midwest Scouts Association College Player of the Year in 2004...was first Big Ten pitcher in history to win all of his conference starts, going 8-0 in 2004...active supporter of the Leukemia & Lymphoma Society, participating in inaugural Lefties Lunkers fishing tournament and the Light The Night Walk...along with his wife Alisha, hosts Fifteen's 5K run to benefit the Cystic Fibrosis Foundation... participates annually in Twins Winter Caravan.

CAREER HIGHLIGHTS: Is third on Twins all-time list in saves (120), trailing Joe Nathan (260) and Rick Aguilera (254) and sixth in games (401)... started professional career as starting pitcher and became reliever in 2010; became Twins closer in 2012 replacing Matt Capps...saved 28 straight games to start 2015 season, the longest save streak in Twins history...saved 30 games in three straight seasons (2013-15), the fourth closer in club history with three-or-more consecutive 30-save seasons, joining Jeff Reardon (1987-89), Rick Aguilera (1990-93) and Joe Nathan (2004-09)...named AL All-Star in 2013, '14 and '15, earning the save in 2014 at Target Field and finishing the 2015 game at Great American Ball Park...2011 and '13 Joseph W. Haynes Award winner for Twins Pitcher of the Year...second longest tenured player in organization, having been drafted in 2004 (Mauer - 2001)...drafted 22nd overall by Twins in 2004, one pick ahead of Phil Hughes (New York-AL); the 22nd slot was a compensation pick from Seattle, for the Twins loss of Eddie Guardado...one of 29 Minnesota natives to ever play for Twins...one of 38 different University of Minnesota Golden Cophers to be drafted by the Twins.

2016

- * Made Twins Opening Day roster for seventh time in career and sixth straight season.
- Appeared in 400th career game April 9 at Kansas City; recorded 500th career strikeout, fanning Mike Moustakas.
- * Appeared in just two games for the Twins, pitching 2.0 total innings.
- Placed on 15-day April 13 with left posterior shoulder strain.
- Had season-ending surgery to repair torn labrum in left shoulder June 23, a surgery performed by Dr. Neal ElAttrache.

MLB LEADERS	
SAVES AMONG ACTIVE LEFT	-HANDERS
1. Glen Perkins	120
Zach Britton	120
3. Andrew Miller	49
4. Jake McGee	41
5. Sean Doolittle	33

2015: Made Twins Opening Day roster for sixth time in career and fifth straight season...made 300th career relief appearance April 17 vs. Cleveland... recorded 89th career save April 15 vs. Kansas City, passing Al Worthington and moving into sole possession of sixth on the Twins all-time list... recorded 100th career save May 15 vs. Tampa Bay, tossing 1.0 scoreless inning...did not walk a batter in first 19 games, a streak that lasted until May 20 at Pittsburgh, walking Jung-ho Kang; streak snapped at 19.0 innings...recorded 104th career save May 23 at Chicago-AL, tying Jeff Reardon for fifth on Twins all-time list... recorded 105th career save May 26 vs. Boston, passing Reardon and moving into sole possession of fifth...saved 18th consecutive game May 27 vs. Boston, setting a Twins record for a save streak to begin a season... previous record held by Eddie Guardado, who saved 17 from March 31-June 5, 2003...finished May with 13 saves, setting a Twins record for saves in a single month...recorded 108th career save June 3 at Boston, tying Ron Davis for fourth on Twins all-time list...recorded 109th career save June 7 vs. Milwaukee, passing Davis and moving into sole possession of fourth...made 327th career relief appearance June 27 at Milwaukee, tying Al Worthington for eighth on the Twins all-time list for relief appearance June 30 at Cincinnati, moving into sole possession of eighth place... made 329th career relief appearance June 30 at Cincinnati, moving into sole possession of eighth place... made 329th career relief appearance June 30 at Cincinnati, moving into sole possession of eighth place... made 329th career relief appearance June 30 at Cincinnati, moving into sole possession of eighth place... made 330th July 4 at Kansas City, moving into sole possession of seventh place...recorded 28th straight save July 8 vs. Baltimore, setting club record for a save streak, passing Mathan's 27 from May 8-August 15, 2004... the save also tied Guardado (116) for third on Twins all-time list... recorded 105th popeara

fourth Twins pitcher to ever be named to three consecutive All-Star teams (Camilo Pascual, 1961-1962 [2x]; Rick Aguilera, 1991-93; and Johan Santana, 2005-07)...pitched the ninth inning for the AL, allowing one run on one hit while throwing just nine pitches...appeared in 376th career game July 8 vs. Baltimore, tying Jesse Crain and Jim Perry for eighth on Twins all-time list; appeared in 377th career game July 11 vs. Detroit, passing both and moving into sole possession of eighth...blew first save July 18 at Oakland, allowing one run in the ninth inning of a 2-1 Twins lead, snapping save-streak at 28...appeared in 378th career game July 23 at Los Angeles-AL, tying Brad Radke for seventh on Twins all-time list; appeared in 379th career game July 25 vs. New York-AL, passing Radke and moving into sole possession of seventh...saved 30th game of season August 7 at Cleveland, pitching 1.0 scoreless inning, giving him three straight 30-save seasons...became fourth closer in club history with three-or-more consecutive 30-save seasons, joining Jeff Reardon (1987-89), Rick Aguilera (1990-93) and Joe Nathan (2004-09)...appeared in 386th career game August 15 vs. Cleveland, tying Juan Rincon for sixth on Twins all-time list; appeared in 387th career game August 16 vs. Cleveland, passing Rincon and moving into sole possession of sixth...left New York to travel to Minnesota to receive cortisone shot in neck August 19, missing one game and met team in Baltimore the next day...suffered back spasms in early September, missing 16 games...pitched primarily out of the seventh and eighth inning in final half of September..finished tied for eighth in the AL in saves (32).

2014: Converted first save April 3 at Chicago-AL with 1.0 scoreless inning, passing Mike Marshall and moving into sole possession of eighth on the Twins all-time list...set season-high with save streak of 10 straight, done twice: April 3-May 11 and June 21-August 5...selected to his second career All-Star Team — second consecutively — ranking fourth in the AL with 22 saves (25 opportunities) in 39 games pre-All-Star break, including a 2.97 ERA (39.1 IP, 13 ER)...selected by AL Manager Boston's John Farrell...made first career All-Star appearance, tossing a scoreless ninth inning to teammate Kurt Suzuki, earning the save and securing a 5-3 AL victory...recorded 76th career save July 10 at Seattle, tying Ron Perranoski for seventh on the Twins all-time list; saved 77th career game July 21 vs. Cleveland, moving into sole possession of seventh place...saved 30th game August 13 at Houston, becoming the sixth closer in Twins history to save 30 games in consecutive seasons, joining Ron Perranoski (1969-70), Jeff Reardon (1987-89), Rick Aguilera (1990-93), Eddie Guardado (2002-03) and Joe Nathan (2005-09)...allowed just one home run in a stretch of 44 games (44.1 IP) May 1 (Game 1)-August 24, the home run coming June 8 vs. Houston, a grand slam by Jon Singleton; posted a streak of 28 games (28.0 IP) without allowing a home run during that time June 10-August 24...recorded 88th career save September 14 at Chicago-AL, tying Al Worthington for sixth on the Twins all-time list...made final appearance September 16 vs. Detroit and was shutdown for the season with a left forearm muscle strain and nerve irritation in left elbow...saved 34 games (41 opportunities), the second most of his career and sixth most in the AL...appeared in 63 games, tied for 10th most among left-handed relievers in the AL...posted a strikeout-to-walk ratio of 6.00, the highest of career and ninth best in the AL among relievers.

2013: Earned the win in first appearance April 3 vs. Detroit, tossing 1.0 scoreless inning...converted each of his first seven save opportunities April 6-May 9...struck out at least one batter in 18 consecutive appearances April 16-June 4, totaling 31 in that span (17.2 IP)...did not allow a run in 11 June appearances (11.0 IP), allowing just four hits and one walk...converted 14 consecutive save opportunities May 29-July 22; did not allow a run in that span., 19 straight appearances (19.1 IP)...did not allow a home run in 23 consecutive appearances May 25-July 23; Twins went 22-1 in that span...walked just two batters in a 25-game span (25.1 IP) May 15-July 22...saved 21 games, posted a 1.82 ERA (34.2 IP, 7 ER) and held opponents to a .172 batting average in the first half and was selected to the American League All-Star team, the first of his career...he became the fourth Minnesota native to represent the Twins in the All-Star Game (Kent Hrbek, Jack Morris and Joe Mauer)...recorded 46th career save August 9 at Chicago-AL, passing Matt Capps (45) and moving into sole possession of 10th place on the Twins all-time list...recorded 30th save August 22 at Detroit, becoming the 13th pitcher in club history to reach the 30-save plateau in a single season...recorded 51st career save September 9 vs. Los Angeles-AL, tying Bill Campbell for ninth on Twins all-time list...recorded 52nd career save September 10 vs. Oakland, passing Campbell and moving into sole possession of ninth place...recorded 54th career save September 18 at Chicago-AL, tying Mike Marshall for eighth on the Twins all-time list...led Twins relievers in strikeouts (77) and ranked third in the AL among left-handed relievers...struck out at least one batter in 49 of 61 appearances and multiple batters in 25 appearances...ranked seventh in the AL in save percentage (90.0), ninth in saves (36) and opponent batting average for relievers (196)...was given the Joseph W. Haynes Award for Twins Pitcher of the Year, voted on by the Twins Cities Chapter of the BB

2012: Made Twins Opening Day roster for third time in career and second straight season...signed a three-year extension with club option for fourth year March 8...allowed just two runs in a 20-game span (19.1 IP) with an ERA of 0.93 May 13-June 30...earned first win of season, tossing 1.0 scoreless inning May 29 vs. Oakland...posted an ERA of 1.42 (12.2 IP, 2 ER) in 13 May appearances and a 1.54 ERA (11.2 IP, 2 ER) in 12 June appearances...recorded third and fourth career saves in back-to-back appearances June 20 at Pittsburgh and June 22 at Cincinnati in Matt Capps' absence (DL)...struck out at least one batter in nine straight games (13 total) June 5-25, his third longest streak of career...made 200th career appearance August 25 at Texas...set single-season career-high with 66th appearance September 23 at Detroit...converted 12 straight save opportunities July 20-September 28, which was third best in baseball at the time...18 of final 21 appearances were scoreless August 7-October 1, posting a 1.23 ERA (22.0 IP, 3 ER) in that span...walked just one batter in final 19 appearances (67 batters-faced) August 15-October 1...struck out multiple batters on 24 occasions and three batters on six occasions...was one of just two AL relievers and seven relievers in baseball with at least 10 holds (11) and 15 saves (16), the others being Santiago Casilla (12 H, 25 S), Steve Chisek (13 H, 15 S), Heath Bell (13 H, 19 S), Jonathan Broxton (10 H, 27 S), Grant Balfour (15 H, 24 S) and Tyler Clippard (13 H, 32 S)...ranked second in baseball in saves for a left-hander (16) behind Aroldis Chapman (38)...tied for fourth in AL in games among lefties (70)...named to 2013 USA roster for World Baseball Classic.

2011: Made Twins Opening Day roster for second time in career, and first time since 2009...did not allow a run in first 10 appearances (9.1 IP) April 1-24...allowed just one run in first 17 appearances (18.2 IP) April 1-24...allowed just one run in first 17 appearances (18.2 IP) April 1-May 13 for a 0.48 ERA in that span...struck out 13 of 31 batters faced (22%) in a seven-game span (8.0 IP) May 7-18...placed on 15-day disabled list with a right oblique strain May 22...went on rehab assignment to Triple-A Rochester June 11-16; reinstated June 17...did not allow a home run in first 47 appearances (45.1 IP) April 1-August 8, until allowing one to David Ortiz August 10 vs. Boston...walked just one batter (Paul Konerko, July 9; intentionally) in a 19-game stretch (16.2 IP) June 28-August 5... allowed just one run in a 20-game span, posting a 0.51 ERA (17.2 IP, 1 ER) June 26-August 5... allowed just two hits in an 18-game span, holding opponents to a .041 average (2-for-49) June 29-August 5...recorded first career save with 0.2 scoreless inning July 3 vs. Milwaukee...recorded second career save in next appearances July 5 vs. Tampa Bay, pitching 0.1 scoreless inning (3 pitches)...posted a three-game winning streak July 16-26...48 of 65 appearances were scoreless and allowed multiple runs on just two occasions (back-to-back appearances, August 6 vs. Chicago-AL and August 8 vs. Boston)...struck out two-plus batters in 20 of 65 appearances...posted 9.49 strikeouts-per-9.0 innings ratio...struck out at least one batter in 42 of 65 appearances...his 65 strikeouts were second most in the AL for a lefty reliever behind Chicago's Chris Sale (79), and were eighth most in baseball...his 65 appearances were sixth most for a lefty reliever in the American League...his strikeouts-per-9.0 innings ratio was 12th best in the American League for pitchers with a minimum of 50.0 innings pitched...ranked third on the Twins staff in appearances...led Twins Staff in strikeouts-per-9.0 innings...was the recipient of the Joseph W. Haynes Aw

2010: Started season with Triple-A Rochester...had season-high nine strikeouts (5.2 innings) May 27 at Durham...recalled by Twins August 11 and made a start that same night at Chicago-AL, allowing six runs (4 ER) on five hits in 4.2 innings pitched...made three appearances out of the bullpen for the Twins before being optioned to Rochester August 27...recalled to Twins September 6...finished season at Rochester with a record of 4-9, 5.81 ERA (124.0 IP, 80 ER) with 98 strikeouts and 36 walks in 26 games (24 starts)...pitched 6.0-plus innings in six of last 11 starts for Red Wings...recalled by Minnesota...did not allow a run in five consecutive appearances (6.1 IP) September 7-21...earned only major league win of season, fossing 1.0 scoreless inning of relief September 21 vs. Cleveland; the win was eventual AL Central clinching victory for the Twins.

2009: Made Twins Opening Day roster for first time in career as Twins number four starter...tossed 8.0 innings in each of first three starts April 9-19, including first win April 19 vs. Los Angeles-AL...allowed no more than two runs in any of those first three starts, becoming first pitcher to begin a season with three straight games of at least 8.0 innings and two-or-fewer runs allowed since Pat Hentgen did it for Baltimore in 2001... no other pitcher has started a season with a three-game streak of that kind for Twins since the club relocated to Minnesota in 1961...placed on 15-day disabled list with inflammation in left elbow May 18...made two rehab starts at Single-A Ft. Myers and returned to Twins June 16...placed on 15-day disabled list August 11 with left shoulder tendinitis...finished season with Triple-A Rochester.

2008: Began season at Triple-A Rochester...recalled and made first major league start May 10 vs. Boston...recorded first career win May 20 vs. Texas...earned second career win May 25 at Detroit...had season-high seven strikeouts June 30 vs. Detroit...tossed season-high 8.0 innings, allowing three runs on 10 hits, for third career win June 19 vs. Washington...won five straight decisions June 19-July 18...tied for first in American League in July for wins (4)...recorded five straight wins in a six start span July 29-August 27, including two 8.0 shutout inning performances vs. New York-AL August 11 and at Los Angeles-AL August 22...logged 10th win on August 17 vs. Seattle, becoming 11th Twins pitcher in history to win at least 10 games in rookie season...recorded third most wins (12) for a Twins pitcher in his rookie season, tying Francisco Liriano (2006), Jesse Crain (2005), Mark Redman (2000) and Kevin Tapani (1990)...tied Jim "Mudcat" Grant (1965) and Camilo Pascual (1965) for fifth highest single-season winning percentage (.750) all-time for a Twins starter (minimum of 20 starts), and fourth highest by a left-handed pitcher (Frank Viola, .774, 1988; Johan Santana, .769, 2004; Santana, .760, 2006)...was also the best winning percentage for a rookie pitcher...12 wins tied him for sixth in the American League for victories by a left-handed pitcher.

2007: Began season at Triple-A Rochester...recalled April 12...placed on 15-day disabled list with a muscle strain in left shoulder May 22...pitched in one game for GCL Twins on rehab assignment July 11...had rehab assignment transferred to Ft. Myers July 14-18...assigned to New Britain on injury rehab August 17-30...reinstated from disabled list September 11...did not allow a run in seven appearances (5.0 IP) September 12-28... ranked 14th best prospect in the Twins organization by Baseball America entering the 2008 season.

2006: Began season at Double-A New Britain and recorded first win May 19 allowing just one run in 7.0 innings...tossed a complete game shutout June 4...averaged 10.05 strikeouts-per-9.0 innings at New Britain...promoted to Rochester September 3...contract selected by Minnesota September 19...made major league debut September 21 at Boston, becoming 27th native Minnesotan to play for the Twins; pitched 1.1 scoreless innings and struck out first batter he faced in major leagues...ranked second best prospect in Twins organization by Baseball America entering the 2007 season.

2005: Began season at Single-A Ft. Myers...disabled with sprained left wrist April 15-22...had season-high 14 strikeouts June 11 at Lakeland... named Twins minor league Pitcher of the Week June 11-17...tossed season-high 9.0 innings and six-hit shutout June 16 vs. Clearwater...promoted to New Britain June 23...pitched for Grand Canyon in the Arizona Fall League...ranked fourth best prospect in Twins organization by Baseball America entering 2006 season.

2004: Began season at Rookie Elizabethton...was 1-0, 2.25 ERA (12.0 IP, 3 ER) in three starts July 6-17...promoted to Quad Cities July 21...was 2-0, 1.30 ERA (34.2 IP, 5 ER) in six starts August 8-September 4...pitched season-high 7.0 innings August 19 at Ft. Wayne.

PROFESSIONAL: Selected by Twins in first round (22nd overall) of 2004 First-Year Player Draft; signed by scout Mark Wilson...the 22nd slot was a compensation pick from Seattle for the Twins loss of Eddie Guardado over the off-season.

	MIN	INESOTA NATIVES	TO PLAY FOR TWINS
PLAYER	BIRTHPLACE	SEASONS	PLAYER
Fred Bruckbauer, rhp	New UIm	1961	Jack Morris, rhp
Tom Burgmeier, Ihp	St. Paul	1974-77	Greg Olson, c
Cole De Vries, rhp			Glen Perkins, Ihp
Jim Eisenreich, cf	St. Cloud	1982-84	Mike Poepping, rf
Bob Gebhard, rhp			Tom Quinlan, 3b
Paul Giel, rhp	Winona	1961	Brian Raabe, 2b
Dave Goltz, rhp	Pelican Rapids	1972-79	Michael Restovich,
Kent Hrbek, 1b			Terry Steinbach, c
Tom Johnson, rhp			Dick Stigman, Ihp
Tom Kelly, 1b			Jerry Terrell, ss
Jerry Kindall, 2b			Caleb Thielbar, Ihp
Jerry Koosman, Ihp			George Thomas, If
Mike Mason, Ihp			Charley Walters, rhp
Joe Mauer, c/1b			Dave Winfield, of
Paul Molitor, dh-1b			

PLAYER	BIRTHPLACE	SEASONS
Jack Morris, rhp	St. Paul	1991
Greg Olson, c	Marshall	1989
Glen Perkins, Ihp	St. Paul	2006-present
Mike Poepping, rf	Little Falls	1975
Tom Quinlan, 3b	St. Paul	1996
Brian Raabe, 2b	New Ulm	1995-96
Michael Restovich, of	Rochester	2002-04
Terry Steinbach, c	New Ulm	1997-99
Dick Stigman, Ihp	Nimrod	1962-65
Jerry Terrell, ss	Waseca	1973-77
Caleb Thielbar, Ihp	Northfield	2013-15
George Thomas, If	Minneapolis	1971
Charley Walters, rhp	Minneapolis	1969
Dave Winfield, of	St. Paul	1993-94

						PERI	(INS	PIT	CHING	RECO	RD								
YEAR	CLUB	W-L	ERA	G	GS	CG	SH	SV	IP	H	R	ER	HR	НВ	BB	SO	WP	K/9	BAA
2004	Elizabethton	1-0	2.25	3	3	0	0	0	12.0	8	3	3	0	0	4	22	0	16.5	.186
	Quad Cities	2-1	1.30	9	9	0	0	0	48.1	33	9	7	2	3	12	49	0	9.1	.205
2005	Ft. Myers	3-2	2.13	10	9	2	1	0	55.0	41	14	13	2	1	13	66	2	10.8	.205
	New Britain	4-4	4.90	14	14	0	0	0	79.0	80	45	43	4	8	35	67	3	7.6	.263
2006	New Britain	4-11	3.91	23	23	2	1	0	117.1	109	60	51	11	6	45	131	3	10.0	.243
1100	Rochester	0-1	2.08	1	1	0	0	0	4.1	6	1	1	0	0	5	3	0	6.2	.333
	MINNESOTA	0-0	1.59	4	0	0	0	0	5.2	3	1	1	0	0	0	6	0	9.5	.150
2007	Rochester	0-0	1.50	1	1	0	0	0	6.0	2	1	1	1	0	1	2	0	3.0	.105
	Ft. Myers	0-0	27.00	1	1	0	0	0	1.0	3	3	3	1	0	0	0	1	0.0	.500
	GCL Twins	0-0	1.80	3	3	0	0	0	5.0	3	1	1	0	1	2	6	1	10.8	.167
300	New Britain	0-2	11.05	3	3	0	0	0	7.1	11	9	9	4	0	7	7	2	8.6	.344
	MINNESOTA	0-0	3.14	19	0	0	0	0	28.2	23	10	10	2	2	12	20	2	6.3	.232
2008	Rochester	2-1	2.97	7	6	1	1	0	33.1	28	15	11	2	1	19	27	1	7.3	.220
	MINNESOTA	12-4	4.41	26	26	0	0	0	151.0	183	81	74	25	3	39	74	2	4.4	.301
2009	Ft. Myers	1-0	2.45	2	2	1	1	0	11.0	8	5	3	2	0	1	9	0	7.4	.195
	MINNESOTA	6-7	5.89	18	17	0	0	0	96.1	120	64	63	13	_ 1	23	45	2	4.2	.304
	GCL Twins	0-0	0.00	1	1	0	0	0	1.0	0	0	0	0	0	0	0	0	0.0	.000
2010	Rochester	4-9	5.81	26	24	0	0	0	124.0	160	91	80	14	5	36	98	1	7.1	.309
	MINNESOTA	1-1	5.82	13	1	0	0	0	21.2	29	16	14	3	4	5	14	0	5.8	.337
2011	Rochester	0-0	0.00	2	1	0	0	0	3.0	4	0	0	0	0	0	2	0	6.0	.333
	MINNESOTA	4-4	2.48	65	0	0	0	2	61.2	55	19	17	2	_ 1	21	65	3	9.5	.244
2012	MINNESOTA	3-1	2.56	70	0	0	0	16	70.1	57	25	20	8	3	16	78	3	10.0	.222
2013	MINNESOTA	2-0	2.30	61	0	0	0	36	62.2	43	16	16	5	3	15	77	0	11.1	.196
2014	MINNESOTA	4-3	3.65	63	0	0	0	34	61.2	62	29	25	7	2	11	66	3	9.6	.258
2015	MINNESOTA	3-5	3.32	60	0	0	0	32	57.0	58	21	21	9	0	10	54	4	8.5	.256
2016	MINNESOTA	0-0	9.00	2	0	0	0	0	2.0	5	2	2	0	0	1	3	2	13.5	.500
Minor	League Totals	21-31	4.01	106	101	6	4	0	507.2	496	257	226	43	25	180	489	14	8.7	.254
Major	League Totals	35-25	3.83	401	44	0	0	120	618.2	638	284	263	74	19	153	502	21	7.3	.267

					PE	KINS	, DI/	/ISIO)	(SERI	ES RE	COR								
YEAR	OPPONENT	W-L	ERA	G	GS	CG	SH	SV	IP	H	R	ER	HR	HB	BB	SO	WP	K/9	BAA
2006	Oakland	0-0	0.00	1	0	0	0	0	0.1	2	0	0	0	0	0	0	0	0.0	.667

				PER	KINS'	WO	RLDI	IASE	BALL C	LASS	IC R	ECOR							
YEAR	CLUB	W-L	ERA	G	GS	CG	SH	SV	IP	H	R	ER	HR	HB	BB	SO	WP	K/9	BAA
2013	USA	0-0	9.00	2	0	0	- 0	0	2.0	3	2	2	0	0	2	2	0	9.0	.429

					PER	KINS	' AL	L-ST/	AR GAI	1E RE	COR								
YEAR	HOST	W-L	ERA	G	GS	CG	SH	SV	IP	Н	R	ER	HR	НВ	BB	SO	WP	K/9	BAA
2013	New York-NL			210		0.0		DI	D NOT P	ITCH	3:8		0,00	200		98			- 30
2014	Minnesota	0-0	0.00	1	0	0	0	1	1.0	0	0	0	0	0	0	1	0	9.0	.000
2015	Cincinnati	0-0	9.00	1	0	0	0	0	1.0	1	1	1	0	0	0	0	0	0.0	.333
TOTAL	2	0-0	4.50	2	0	0	0	1	2.0	1	1.	1	0	0	0	1	0	4.5	.143

		PER	KINS' CARE	ER FIELDING	RECORD			
POSITION	PCT	G	P0	Α	E	TC	DP	PB
Pitcher	.963	401	17	86	4	107	3	

PERKINS' CAREER BATTING RECORD																
BATTING	AVG	AB	R	H	2B	3B	HR	RBI	SH	SF	HBP	BB	SO	SB	OBP	OPS
Career	.000	4	0	0	0	0	0	0	3	0	0	0	4	0	.000	.000



@JORGE_POLANCOI

<mark>Jorge</mark> Polanco

HEIGHT/WEIGHT: 5-11/198 BATS/THROWS: S/R

BORN: 7/5/93 in San Pedro de Macoris, DR

OPENING DAY AGE: 23

RESIDES: Santo Domingo, DR

ACQUIRED: Signed as an undrafted free agent, 7/6/09

M.L. SERVICE: 106 days

CONTRACT STATUS: Signed thru 2017



INFIELDER

11

PERSONAL: Jorge Luis Polanco...signed out of San Pedro de Macoris, Dominican Republic one day after 16th birthday July

CAREER HIGHLIGHTS: Ranked sixth best prospect in Twins system by Baseball America entering 2016...made major league debut June 26, 2014 at Los Angeles-AL, at 20 years and 356 days old, becoming the youngest Twin to debut since Joe Mauer at 20 years, 352 days in 2004...named Southern League All-Star in 2015... ranked eighth best prospect and best strike-zone discipline in Twins system by Baseball America entering 2015, and best defensive shortstop in Florida State League by Baseball America.

2016 SINGLE-GA	AME HIGHS
Hits: 3, 3x, last 9/13 at DET RBI: 4, 9/13 at DET	HR: 1, 4x, last 10/1 at CWS
Hit-Streak: 13, 5/20-8/11	SB : 1, 4x, last 9/17 at NYM
CAREER SINGLE-	SAME HIGHS
Hits: 3, 3x, last 9/13/16 at DET	HR: 1, 4x, last 10/1/16 at CWS
RBI: 4, 9/13/16 at DET	GS:
Hit-Streak: 13, 5/20-8/11/16	SB: 1, 5x, last 9/17/16 at NYM
WALK-OFF HITS	MULTI-HOMER GAMES
None	None

2016

- * Began season with Triple-A Rochester but had four different stints with the Twins during season.
- * Hit first major league home run May 15 at Cleveland, a solo shot off Trevor Bauer.
- Hit safely in season-high 13 straight games May 20-August 11 (time with Rochester in between), hitting .377 (20-for-53) with four doubles, two triples and six RBI in that span.
- Recorded first career three-hit game August 17 at Atlanta; recorded three hits again August 31 at Cleveland and September 13 at Detroit.
- * Hit .321 (34-for-106) with five doubles, four triples, eight RBI and 11 runs scored in 26 August games...among AL rookies, he ranked first in triples, second in hits and third in batting average.
- * Recorded career-high four RBI, going 3-for-4 with a home run and a double September 13 at Detroit.
- * From time of final recall (July 30) through end of season, ranked third among AL rookies in hits (63), fourth in games (56) and batting average (.288), and tied for fifth in doubles (12) and RBI (23).
- Combined to hit .279 (150-for-538) with 29 doubles, 10 triples, 13 home runs, 56 runs scored and nine stolen bases in 144 games between Rochester and Minnesota.
- # Hit .309 (21-for-68) as right-handed batter and .271 (48-for-177) as left-handed batter for Twins.
- Played 47 games (45 starts) at shortstop, nine (all starts) at third base and five (all starts) at second base.

2015: Optioned from Twins spring training to Double-A Chattanooga March 15...hit second career grand slam in second game April 10 at Montgomery..hit safely in season-high nine straight games May 22-June 2, hitting, 390 (16-for-41) in that span...hit, 364 (40-for-110) with four doubles, one triple, one home run, 15 RBI and 19 runs scored in 26 May games...recalled by Minnesota June 10 as Eddie Rosario was placed on Paternity List; optioned back after the game...named Southern League All-Star and went 2-for-2 with a run scored as a reserve for the North Division...promoted to Triple-A Rochester July 4...recorded four hits twice on season, once with Chattanooga May 10 vs. Jacksonville and once with Rochester July 12 at Syracuse...recalled by Minnesota again July 29 as Trevor Plouffe was placed on Paternity List; optioned to Chattanooga July 31...hit, 323 (21-for-65) against left-handed pitching at Chattanooga and .283 (93-for-329) against right-handed pitching...played 102 minor league games at shortstop and eight games at second base...ranked sixth best prospect in Twins system by Baseball America entering 2016... also ranked 14th best prospect in Southern League by same publication.

2014: Optioned from Twins spring training to Single-A Ft. Myers March 9...hit .327 (32-for-98) with six doubles, two home runs, 15 RBI and 20 runs scored in 25 April games...hit safely in 16 straight games May 1-19...named Florida State League Player of the Week June 16-22, hitting .444 (12-for-27) with one double, one triple, one home run, three RBI and four runs scored in seven games...recalled by Minnesota June 26 when the Twins placed Yohan Pino on the DL...made major league debut June 26 at Los Angeles-AL, entering game as pinch hitter and drawing a walk on four pitches, eventually coming around to score...at 20 years and 356 days old, he became the youngest Twin to debut since Joe Mauer at 20 years, 352 days...recorded first major league hit and RBI June 27 at Texas, hitting a two-run triple off Joakim Soria...according to Stats, LLC, he became the third player in Twins history to record a triple as first major league hit and the first since Jimmie Hall on April 16, 1963; the first was Bernie

Allen on April 10, 1962 vs. the Kansas City A's...optioned to Single-A Ft. Myers June 30 when the Twins activated Trevor Plouffe...recorded five-hit game for Miracle July 18 at Daytona...recalled again for a day July 24 when the Twins traded Kendrys Morales to Seattle; optioned to Double-A New Britain July 25...hit first Double-A home run August 27 at Binghamton...hit .347 (25-for-72) with three doubles, 13 RBI, 11 runs scored and a .413 on-base percentage in his final 19 games for Rock Cats...ranked eighth best prospect and best strike-zone discipline in Twins system by Baseball America.

America entering 2015...also rated best defensive shortstop in Florida State League by Baseball America.

2013: Played entire season with Single-A Cedar Rapids and hit two-run homer in first at-bat of the season April 4 vs. Beloit...hit .341 (30-for-88) in 22 April games, highest monthly average in 2013; hit safely in 17 of the 22 games with nine being multi-hit games...named Twins minor league Player of the Week May 3, batting .429 (12-for-28) with three doubles and 10 RBI in seven games...named Midwest League Midseason All-Star... named Twins minor league Player of the Week June 28, recording 11 RBI in five games June 22-27, hitting .500 (12-for-24) during that span... ended season with 12-game hitting streak August 6-September 2, hitting .327 (16-for-49) with six doubles in that span...finished the season sixth in the Midwest League in batting average (.308)...ranked 20th best prospect in Midwest League...played for Leones del Escogido in the Dominican Winter League following the season...added to Twins 40-man roster November 20...named shortstop on MiLB.com Twins organizational All-Star team...named 10th best prospect and best strike-zone discipline in the Twins system by *Baseball America* entering 2014.

2012: Spent entire season with Rookie Elizabethton...named second baseman on MiLB.com Twins organizational All-Star team.

2011: Played entire season with GCL Twins...ranked 28th best prospect in Twins organization by Baseball America entering 2012.

2010: Began season in the Dominican Summer League...transferred to GCL July 5...rated best defensive infielder in the Twins system by Baseball America for the second consecutive season...ranked 17th best prospect in Twins organization by Baseball America entering 2011.

2009: Rated best defensive infielder in the Twins system by Baseball America entering 2010.

PROFESSIONAL: Signed by Twins as undrafted free agent July 6, 2009; signed by scout Fred Guerrero.

						POLA	NCO'S	PLA	YING	RECO	RD		011/2/200				11/2/		
YEAR	CLUB	AVG	G	AB	R	Н	2B	3B	HR	RBI	SH	SF	HBP	BB	SO	SB	CS	OBP	OPS
2010	DSL Twins	.250	18	60	5	15	2	0	. 0	7	0	2	0	6	9	1	3	.309	.592
	GCL Twins	.223	34	103	12	23	5	0	1	12	2	2	0	12	9	2	4	.299	.600
2011	GCL Twins	.250	51	172	21	43	8	3	1	16	2	1	3	15	24	6	4	.319	.668
2012	Elizabethton	.318	51	173	35	55	15	2	5	27	3	5	3	20	26	6	3	.388	.902
2013	Cedar Rapids	.308	115	465	76	143	32	10	5	78	3	10	3	42	59	4	4	.362	.814
2014	Ft. Myers	.291	94	378	61	110	17	6	6	45	1	6	1	46	60	10	8	.364	.779
	MINNESOTA	.333	5	6	2	2	1	1	0	3	0	0	0	2	2	0	0	.500	1.333
	New Britain	.281	37	146	13	41	6	0	1	16	2	0	0	9	28	7	3	.323	.665
2015	Rochester	.284	22	88	7	25	6	0	0	6	0	2	0	4	10	1	0	.309	.661
1000 1	MINNESOTA	.300	4	10	1	3	0	0	0	1	0	0	0	2	1	1	0	.417	.717
	Chattanooga	.289	95	394	55	114	17	3	6	47	0	2	0	35	63	18	10	.346	.739
2016	Rochester	.276	75	293	32	81	14	6	9	39	0	4	1	27	51	5	4	.335	.792
	MINNESOTA	.282	69	245	24	69	15	4	4	27	2	3	3	17	46	4	3	.332	.756
Minor	League Totals	.286	592	2272	317	650	122	30	34	293	13	34	11	216	339	60	43	.346	.757
Major	League Totals	.284	78	261	27	74	16	5	4	31	2	3	3	21	49	5	3	.340	.769

POLANCO'S CAREER FIELDING RECORD										
POSITION	PCT	G	PO	Α	E	TC	DP	PB		
Shortstop	.940	55	56	146	13	215	31			
Third Base	.864	9	2	17	3	22	2	_		
Second Base	.958	5	9	14	1	24	3	— n		
Totals	.935	69	67	177	17	261	36			

	TWINS - 20 HR/	20 SB IN THE SAM	E SEASON		
YEAR	PLAYER	POS	HR	SB	
1977	Larry Hisle	0F	28	21	
1986	Kirby Puckett	0F	31	20	
1995	Marty Cordova	0F	24	20	
2001	Corey Koskie	3B	26	27	
2002	Torii Hunter	0F	29	23	
2004	Torii Hunter	0F	23	21	
2014	Brian Dozier	2B	23	21	





HEIGHT/WEIGHT: 6-3/210 BATS/THROWS: R/R BORN: 12/15/88 in Dallas, TX OPENING DAY AGE: 28 RESIDES: Argyle, TX

ACQUIRED: Rule 5 Draft from Boston, 12/6/12

M.L. SERVICE: 3 years, 53 days CONTRACT STATUS: Signed thru 2017



RIGHT-HANDED PITCHER

57

PERSONAL: Thomas Ryan Pressly...2007 graduate of Marcus (TX) High School...attended Carrollton American Heritage Academy for first three years of high school as pitcher and shortstop, leading the conference in 23 different offensive categories...transferred to Marcus High School for senior year...played baseball and football (defensive back) there...was tackled and suffered torn ACL during senior season, ending football career...received scholarship to play baseball at Texas Tech but elected to play professional baseball... participated in 2017 Twins Winter Caravan.

CAREER HIGHLIGHTS: Leads Twins in appearances (99) since 2015...appeared in 72 games in 2016, tied for fourth most in

2016 SINGLE-GAME HIGHS

AL...appeared in 49 games in 2013, tied for eighth most for a rookie in club history; pitched 76.2 innings, sixth most for a rookie reliever in club history...Twins are his second organization (Boston, 2008-12), after being drafted by Red Sox in 11th round of 2007 First-Year Player Draft... selected by Twins in major league phase of Rule 5 Draft at Winter Meetings in 2012 (4th overall)...is one of five Rule 5 selections for the Twins since 2010 (all pitchers — Justin Haley 2016, J.R. Graham 2014, Terry Doyle 2011, Scott Diamond 2010).

2016

- Made Twins Opening Day roster for second time in career and first since 2013; spent entire season with Twins.
- ₱ Posted a 1.98 ERA (13.2 IP, 3 ER) with one walk and 14 strikeouts in 14 June games.
- * Held opponents scoreless in 50 of 72 appearances.
- * Set career-highs in games (72), innings pitched (75.1), wins (6) and strikeouts (67).
- Held left-handed hitters to a .252 (30-for-119) average, compared to .275 (49-for-178) for right-handers.
- Posted an ERA of 2.41 (37.1 IP, 10 ER) in 37 home games, compared to 4.97 ERA (38.0 IP, 21 ER) in 35 road games.
- * Struck out multiple batters in 19 games, including tying his career-high of four, April 24 at Washington.
- * Led Twins in games (72) and holds (14) and tied for third in wins (6).
- Ranked fourth in AL in relief innings pitched (75.1) and tied for fourth in games (72)

2015: Optioned from Twins spring training to Triple-A Rochester March 21...appeared in seven games for the Red Wings and was recalled by Minnesota May 1 when Tim Stauffer was placed on disabled list...earned win in his first appearance, tossing a season-high 2.2 scoreless innings May 3 vs. Chicago-AL...posted 2.84 ERA (12.2 IP, 4 ER) in 12 June games...did not allow a home run on the season, one of two pitchers in baseball with a minimum of 25.0 innings pitched to not allow a homer, St. Louis' Adam Wainwright being the other...placed on 15-day disabled list July 6 with right lat strain and did not return...transferred to 60-day disabled list August 3 when the Twins selected contract of Tyler Duffey from Rochester.

2014: Optioned from Twins spring training to Triple-A Rochester March 24...posted 2.04 ERA (17.2 IP, 4 ER) with one save in nine May games... recorded at least one strikeout in 24 straight games April 26-July 8, fanning 45 in 42.1 innings during that time...did not allow a home run in first 25 appearances (43.0 IP) April 6-June 20; first home run allowed was to lose Pirela June 24 at Scranton/Wilkes-Barre...converted six of seven save opportunities for the Red Wings...recalled July 24 and spent rest of season with Minnesota...eight of first nine appearances for the Twins were scoreless July 24-August 15, posting a 0.75 ERA in that span...combined to go 3-4, 2.94 ERA (88.2 IP, 29 ER) with 29 walks and 77 strikeouts in 60 games between Rochester and Minnesota.

- 2013: Spent entire season on Twins roster, his first with a major league club...made major league debut April 4 vs. Detroit, tossing 1.0 scoreless inning with one hit allowed and one strikeout...earned first major league win May 8 at Boston, tossing a career-high 4.0 scoreless innings with two hits allowed...did not allow a home run in first 23 appearances (34.0 IP) April 4-June 22; allowed first home run June 26 at Miami to Placido Polanco...posted a 1.20 ERA (30.0 IP, 4 ER) in first 21 games April 4-June 14 with opponents hitting .200 (22-for-110)...posted ERA's of 1.69 (10.2 IP, 2 ER) in seven April games and 1.10 (16.1 IP, 2 ER) in 10 May games...appeared in 49 games, tied for eighth most for a rookie in club history; pitched 76.2 innings, sixth most for a rookie rilever in club history. and third among all MLB relievers...tied for fifth among AL rookies in appearances.
- 2012: Started season with Single-A Salem (Boston)...promoted to Double-A Portland July 15...converted from starter to reliever...held right-handed batters to a . 190 average (11-for-58)...combined to go 7-5, 5.38 ERA (103.2 IP, 62 ER) with 36 walks and 82 strikeouts in 34 games (12 starts) between both levels...pitched for Surprise Saguaros in the Arizona Fall League, going 0-0, 3.86 ERA (14.0 IP, 6 ER) with one save, one walk and 18 strikeouts in 10 games...selected by Minnesota in the major league phase of the Rule 5 Draft (4th overall) December 6, 2012.
- 2011: Spent entire season with Single-A Salem (Boston)...went 3-0, 2.33 ERA (19.1 IP, 5 ER) in four April starts...tossed at least 5.0 innings in 17 of 26 games...tied for first in Carolina League in starts (26)...led Salem in innings pitched (130.0).
- 2010: Spent entire season with Single-A Greenville (Boston)...tied for second on the club in starts (24)...ranked seventh among Red Sox minor leaguers in ERA (3.72).
- 2009: Spent entire season with Single-A Lowell (Boston)...led club in strikeouts-per-9.0 IP (9.65)...tied for first on the club in strikeouts (64), and tied for second in wins (6)...made one playoff appearance, allowing one run in 3.0 innings pitched.


2008: Spent first professional season with GCL Red Sox, going 1-4, 3.79 ERA (40.1 IP, 17 ER) in 10 games...went 0-4, 4.21 ERA (36.1 IP, 17 ER) in nine starts.

PROFESSIONAL: Selected by Boston in 11th round of 2007 First-Year Player Draft; signed by scout Jim Robinson.

	008 GCL Red Sox 1-4 3.79 10 9 0 0 40.1 41 18 17 2 3 21 34 4 7.6 277 009 Lowell 6-4 3.17 13 11 0 0 59.2 48 22 21 1 2 25 64 7 9.7 220 010 Greenville 5-7 3.72 26 24 0 0 0 113.2 110 55 47 9 5 43 96 5 7.6 256 011 Salem 6-11 4.50 26 26 0 0 130.0 125 84 65 9 13 53 72 11 5.0 251 012 Salem 5-3 6.28 20 12 0 0 76.0 86 58 53 9 4 26 61 10 7.2																		
YEAR	CLUB	W-L	ERA	G	GS	CG	SH	SV	IP	Н	R	ER	HR	HB	BB	SO	WP	K/9	BAA
2008	GCL Red Sox	1-4	3.79	10	9	0	- 0	0	40.1	41	18	17	2	3	21	34	4	7.6	.277
2009	Lowell	6-4	3.17	13	11	0	0	0	59.2	48	- 22	21	1	2	25	64	7	9.7	.220
2010	Greenville	5-7	3.72	26	24	0	0	0	113.2	110	55	47	9	5	43	96	5	7.6	.256
2011	Salem	6-11	4.50	26	26	0	0	0	130.0	125	84	65	9	13	53	72	11	5.0	.251
2012	Salem	5-3	6.28	20	12	0	0	0	76.0	86	58	53	9	4	26	61	10	7.2	.287
	Portland	2-2	2.93	14	0	0	0	0	27.2	23	9	9	2	0	10	21	2	6.8	.232
2013	MINNESOTA	3-3	3.87	49	0	0	0	0	76.2	71	37	33	5	0	27	49	7	5.8	.251
2014	Rochester	1-4	2.98	35	0	0	0	6	60.1	55	25	20	1	1	21	63	6	9.4	.238
	MINNESOTA	2-0	2.86	25	0	0	0	0	28.1	30	10	9	3	1	8	14	. 1	4.4	.278
2015	Rochester	0-2	4.50	7	0	0	0	0	10.0	6	7	5	1	0	6	15	3	13.5	.176
	MINNESOTA	3-2	2.93	27	0	0	0	0	27.2	27	9	9	0	0	12	22	2	7.2	.257
2016	MINNESOTA	6-7	3.70	72	0	0	0	1	75.1	79	34	31	8	2	23	67	7	8.0	.266
Minor	League Totals	26-37	4.12	151	82	0	0	6	517.2	494	278	237	34	28	205	426	48	7.4	.252
Major	League Totals	14-12	3.55	173	0	0	0	1	208.0	207	90	82	16	3	70	152	17	6.6	.261

		PRE!	SLY'S CARE	ER FIELDING	RECORD			
POSITION	PCT	G	P0	A	E	TC	DP	PB
Pitcher	.953	173	12	29	2	43	4	

WIN	DATE	OPPONENT	SCORE	WINNING PITCHER
1	April 11, 1961	at New York-AL	6-0	Pedro Ramos
500	August 23, 1966	at Washington	7-0	Jim Kaat
1,000	July 12, 1972	vs. Milwaukee	7-1	Bert Blyleven
1,500	August 17, 1978	vs. Kansas City	6-5	Roger Erickson
2,000	September 25, 1985	at Texas	5-1	Bert Blyleven
2,500	September 28, 1991	at Toronto	5-0	Jack Morris
3,000	May 4, 1999	vs. New York-AL	8-4	Mike Lincoln
3,500	May 7, 2005	at Tampa Bay	8-1	Kyle Lohse
4,000	September 12, 2010	at Cleveland	6-2	Kevin Slowev





HEIGHT/WEIGHT: 6-2/190 BATS/THROWS: R/R **BORN: 9/29/92 in Tucson, AZ OPENING DAY AGE: 24**

ACQUIRED: 5th round, 2014 First-Year Player Draft

M.L. SERVICE: None

CONTRACT STATUS: Signed thru 2017



RIGHT-HANDED PITCHER

@JAKEYREEDS

NON-ROSTER INVITE

PERSONAL: Jacob Hubert Reed...2011 graduate of Heliz High School in La Mesa, CA, where he was a three-sport athlete...went 9-1 with a 0.63 ERA and 90 strikeouts in 67.0 innings pitched as a senior...played football as a senior and helped Helix to the CIF San Diego Section Division II semifinals and Grossmont Hills League championship with an 11-0 record as the team's kicker...in 2009 as a quarterback for Helix, passed for 1,691 yards with 15 touchdowns...also played basketball for two seasons at Helix.

- * Spent first season in Twins spring training as non-roster invite...reassigned to minor league camp March 14; began season with Double-A Chattanooga.
- * Promoted to Tripled-A Rochester August 13.
- * Struck out multiple batters in 23 of 50 games between both levels.
- Posted a 2.00 ERA (27.0 IP. 6 ER) with six walks and 26 strikeouts in final 22 games for the Lookouts and Red Wings from July 3-end of season.
- * Combined to go 4-4, 3.57 ERA (70.2 IP, 28 ER) with 24 walks and 72 strikeouts in 50 games between Chattanooga and Rochester...held right-handed hitters to a .217 (33-for-152) batting average and left-handers to a .252 (26-for-103) average.
- * Ranked third among Twins minor league relievers in strikeouts (72).
- * Named 28th best prospect in Twins system by Baseball America entering 2017.

2015: Began season with Double-A Chattanooga...went 4-4, 6.32 ERA (47.0 IP, 33 ER) with 21 walks and 39 strikeouts in 35 games for the Lookouts...ranked second on Lookouts in games...transferred to Single-A Ft. Myers August 8...held opponents scoreless in eight of nine appearances for the Miracle, allowing just two unearned runs August 19 at Charlotte...combined to go 5-4, 5.01 ERA (59.1 IP, 33 ER) with two saves, 22 walks and 46 strikeouts in 44 games between both levels combined...pitched for Scottsdale in the Arizona Fall League, going 1-0, 0.00 (10.2 IP) with three saves, four walks and 10 strikeouts in 10 games...ranked tied for second in the AFL in games and tied for third in saves...named 20th best prospect in Twins system by Baseball America, entering 2016.

2014: Began season with Rookie Elizabethton...made four appearances, earning three saves and allowing just one hit...transferred to Single-A Cedar Rapids July 7...named Twins minor league Player of the Week August 22 after going 1-0, 0.00 (4.0 IP) with two saves, no hits, no walks and six strikeouts in three appearances...played for Salt River in the Arizona Fall League going 1-0, 0.71 ERA (12.2 IP, 1 ER) with one save, 10 strikeouts and three walks in 10 appearances...named an AFL Rising Star following the season...named the 19th best prospect in the Twins system by Baseball America entering 2015.

AMATEUR CAREER: Attended the University of Oregon for three seasons from 2012-14, going 18-11, 3.01 (251.0 IP, 84 ER) with 87 walks, 166 strikeouts and 13 saves in 65 career games (34 starts)...named a 2012 Louisville Slugger Freshman All-American...converted to closer for his junior season after making 34 straight starts as a freshman and sophomore...as Ducks closer in 2014, went 4-1 with 13 sayes, a 1.95 ERA (37.0 IP, 8 ER), 14 walks and 34 strikeouts in 31 appearances as a junior.

PROFESSIONAL: Selected by Twins in fifth round of 2014 First-Year Player Draft; signed by scout Trevor Brown...originally drafted by Chicago-AL in 40th round of 2011 First-Year Player Draft, but did not sign and elected to play collegiately at University of Oregon.

							RE	ED'S	PITC	HING R	ECORI									
YEAR	CLUB	W	L E	RA	G	GS	CG	SH	SV	IP	Н	R	ER	HR	НВ	BB	SO	WP	K/9	BAA
2014	Elizabethton	0-	0 0.	.00	4	0	0	0	3	6.0	1	0	0	0	0	0	8	0	12.0	.053
	Cedar Rapids	3-	0 0.	.36	16	0	0	0	5	25.0	10	2	1	0	1	3	31	0	11.2	.116
2015	Ft. Myers	1-	0 0.	.00	9	0	0	0	1	12.1	8	2	0	0	0	1	7	0	5.1	.195
	Chattanooga	4-	4 6.	.32	35	0	0	0	1	47.0	55	43	33	3	6	21	39	3	7.5	.289
2016	Chattanooga	3-	3 3.	.90	41	0	0	0	3	60.0	51	29	26	2	6	22	64	4	9.6	.235
	Rochester	1-	1 1.	.69	9	0	0	0	0	10.2	8	2	2	0	1	2	8	1	6.8	.211
Minor	League Totals	12-	8 3.	.47	114	0	0	0	13	161.0	133	78	62	5	14	49	157	8	8.8	.225



LEONARDO REGINATTO

HEIGHT/WEIGHT: 6-2/180 BATS/THROWS: R/R

BORN: 4/10/90 in Curitiba, Brazil

OPENING DAY AGE: 26
RESIDES: Curitiba. Brazil

ACQUIRED: Signed as free agent, 12./18/15

M.L. SERVICE: None

CONTRACT STATUS: Signed thru 2017

35

INFIELDER

72

@LEOREGINATTO


NON-ROSTER INVITE

PERSONAL: Leonardo Afonso Reginatto...hit .364 (4-for-11) for Brazil in three games in the 2013 World Baseball Classic, its first-ever trip to the tournament...in the November 2012 qualifying round in Panama, he hit .583 (7-for-12) with two RBI, three runs and a double in three games to lead the Brazil offense.

2016-

- * Began season with Double-A Chattanooga, his first season in the Twins organization.
- Reached base safely in 25 straight games for the Lookouts May 21-June 17, posting a .396 on-base percentage in that span.
- * Promoted to Triple-A Rochester August 9.
- Combined to hit .265 (128-for-483) with 20 doubles, two triples, two home runs, 46 RBI, 46 runs scored and nine stolen bases in 132 games between Chattanooga and Rochester...played 70 games (69 starts) at shortstop, 57 games (55 starts) at third base and two games (both starts) at second base; exclusively played third base at Rochester.
- Played three games for Team Brazil in the World Baseball Classic Qualifier in late September, hitting .417 (5-for-12) with three RBI.
- 2015: Began season with Triple-A Durham (Tampa Bay)...transferred between Durham and Double-A Montgomery five times throughout the season...made two pitching appearances, the first of his career; earned a win with 3.0 scoreless innings June 10 vs. Lehigh Valley...hit .329 (28-for-85) vs. left-handed pitching and .251 (69-for-275) vs. right-handed pitching...declared minor league free agency following the season.
- 2014: Split season between Single-A Charlotte and Double-A Montgomery (Tampa Bay)...hit .325 (39-for-120) vs. left-handed pitching and .279 (83-for-298) vs. right-handers...named Tampa Bay organizational All-Star by Mil.B.com...named Florida State League Mid- and Postseason All-Star.
- 2013: Spent season with Single-A Bowling Green (Tampa Bay)...set professional single-season career-highs in hits (134), doubles (17) and RBI (49)...ranked third in the organization and second in the Midwest League in batting average (.325)...named Midseason MWL All-Star.
- 2012: Spent season with Single-A Hudson Valley (Tampa Bay)...named a Midseason New York-Penn League All-Star...hit .303 (54-for-178) against right-handed pitching and .185 (10-for-54) against left-handed pitching.
- 2011: Spent season with Single-A Hudson Valley (Tampa Bay), playing 63 games 55 games (51 starts) at third base, seven games (all starts) at shortstop and one game at first base.
- 2010: Spent second professional season with Rookie-Princeton (Tampa Bay), hitting .279 (17-for-61) in 16 games, all 16 games at shortstop.
- 2009: Began professional career with VSL Rays, hitting .328 (61-for-186) with seven doubles, 29 RBI and 31 runs scored in 54 games.
- PROFESSIONAL: Signed by Tampa Bay as undrafted free agent February 2, 2009; signed by scouts Adriano de Souza, Carlos Alfonso and Andres Reiner.

						REGIN	ATTO'	S BA1	TIME	REC	ORD								
YEAR	CLUB	AVG	G	AB	R	Н	2B	3B	HR	RBI	SH	SF	HBP	BB	SO	SB	CS	OBP	OPS
2009	VSL Rays	.328	54	186	31	61	7	2	1	29	4	5	6	9	14	2	5	.369	.772
2010	Princeton	.279	16	61	4	17	4	0	0	4	0	0	0	4	8	2	2	.323	.667
2011	Hudson Valley	.198	63	207	20	41	5	0	2	17	2	1	4	12	47	11	3	.254	.506
2012	Hudson Valley	.276	65	232	22	64	8	0	1	29	2	1	3	16	26	8	4	.329	.653
2013	Bowling Green	.325	112	412	68	134	17	4	1	49	2	6	3	43	58	11	7	.388	.781
2014	Charlotte	.316	94	364	45	115	16	2	0	35	2	4	5	38	46	14	2	.384	.755
	Montgomery	.130	17	54	2	7	0	0	0	6	0	0	3	6	9	0	. 0	.254	.384
2015	Montgomery	.271	58	210	32	57	11	3	3	30	3	1	2	23	32	0	4	.347	.743
	Durham	.267	42	150	15	40	8	0	0	11	0	0	1	3	16	0	2	.286	.606
2016	Chattanooga	.270	109	404	44	109	17	2	2	37	5	6	7	31	66	9	3	.328	.665
	Rochester	.241	23	79	2	19	3	0	0	9	1	1	0	3	19	0	0	.265	.544
Minor	League Totals	.281	653	2359	285	664	96	13	10	256	21	25	34	188	341	57	32	.340	.686



<mark>eddy</mark> Rodriguez

HEIGHT/WEIGHT: 6-0/205 BATS/THROWS: R/R

BORN: 12/1/85 in Villa Clara, Cuba

OPENING DAY AGE: 31 RESIDES: Malabar, FL

ACQUIRED: Signed as minor league free agent, 12/15/16

NON-ROSTER INVITE

Hits- -

RBI: -

Hit-Streak: - -

Hits: 1, 8/2/12 at CIN

RBI: 1, 8/2/12 at CIN

Hit-Streak: 1, 8/2/12

WALK-OFF HITS

None

M.L. SERVICE: 9 days

CONTRACT STATUS: Signed thru 2017

CATCHER

70

2016 SINGLE-GAME HIGHS

HR. _ _

GS.

SR- -

GS: - -

SB- - -

GAME HIGHS

HR: 1, 8/2/12 at CIN

MULTI-HOMER GAMES

None

PERSONAL: Eddy Rodriguez...2003 graduate of Coral Gables (FL) High School where he was a second-team all-Dade County selection...attended the University of Miami from 2004-06...in 2006, was one of three finalists for the Johnny Bench Award as the nation's best collegiate catcher, and also earned first-team

2010

All-ACC accolades.

- Spent second season in New York-AL's organization, playing entire season with Scranton/Wilkes-Barre.
- Placed on 7-day disabled list June 16 with a left oblique strain; reinstated July 1.
- # Hit .242 (15-for-62) against left-handed pitching for the RailRiders and .192 (15-for-78) against right-handed pitching.
- * Caught 44 games (42 starts) for the RailRiders; threw out 22% (8-for-36) of potential base stealers.
- * Declared free agency November 7 and signed with Minnesota as minor league free agent December 15.

2015: Split first season in Yankees organization, between Triple-A Scranton/Wilkes-Barre (21 games) and Double-A Trenton (36 games), combining to hit. 170 (30-for-176) with seven doubles, three home runs and 20 RBI in 57 games...began season with the RailRiders, hitting .179 (12-for-67) in 21 games before being transferred to Trenton June 18...hit .165 (18-for-109) with three doubles, three home runs and 15 RBI with the Thunder...hit three-run homers in consecutive games July 11 and July 13 vs. Richmond...threw out 12-of-41 (29.3%) potential base stealers.

2014: Began season with Triple-A Durham (Tampa Bay), appearing in just 13 games, hitting .152 (7-for-46) with one double and four RBI before being released May 5...threw out 2-of-7 (28.6%) of potential base stealers...signed by Boston as a minor league free agent May 22 but did not appear in any games in the Red Sox system due to injury.

2013: Started the season with Double-A San Antonio (San Diego) hitting .240 (48-for-200) with 11 doubles, four home runs and 26 RBI in 56 games...promoted to Triple-A Tucson July 7 and hit .210 (17-for-81) in 27 games...pitched 1.0 scoreless inning August 27 vs. Reno, allowing one hit and one walk with one strikeout, his first professional pitching appearance...threw out 26.3% (24-for-91) of potential base stealers.

2012: Made major league debut with San Diego, homering in first career plate appearance August 2 at Cincinnati off Johnny Cueto...appeared in two games for the Padres, going 1-for-5 with a home run and two walks...spent the majority of the season at Single-A Lake Elsinore, hitting .223 (73-for-328) with 13 doubles, 13 home runs and 36 RBI in 87 games...also appeared in 27 games for Triple-A Tucson, hitting .180 (9-for-50) with four doubles, one home run and six RBI...combined at Lake Elsinore and Tucson to throw out 43-of-146 (29.5%) of potential base stealers.

2011: Combined at Single-A Elsinore (46 games), Double-A San Antonio (18 games) and Triple-A Tucson (6 games), hitting .246 (60-for-244) with 33 runs scored, 13 doubles, 10 home runs and 30 RBI in 70 games...spent majority of season with Lake Elsinore, hitting .272 (43-for-158) with 23 runs scored, 10 doubles, eight home runs and 21 RBI...combined to throw out 25-of-78 (32.1%) of potential base stealers.

2010: Played second season of Independent baseball, hitting .259 (75-for-290) with 44 runs scored, 20 doubles, 13 home runs and 55 RBI in 80 games with the Sioux Falls Pheasants of the American Association of Independent Professional.

2009: Spent entire season with the El Paso Diablos of the Independent American Association, hitting .264 (78-for-295) with 36 runs scored, 17 doubles, eight home runs and 42 RBI.

2008: Split season between Single-A Sarasota and Double-A Chattanooga (Cincinnati)...hit .201 (46-for-229) with five doubles, five home runs and 20 RBI in 70 games for Sarasota...appeared in seven games for Chattanooga, hitting .240 (6-for-25) with one double, two home runs and seven RBI...combined to throw out 24-of-68 (34.2%) of potential base stealers.

2007: Spent entire season with Single-A Dayton (Cincinnati), hitting .236 (66-for-280) with 32 runs, 15 doubles, six home runs and 33 RBI in 83 games...threw out 39-of-87 (44.8%) of potential base stealers.

2006: Made professional debut with GCL Reds, appearing in seven games, hitting .235 (4-for-17) with two doubles, one home run and four RBI... caught 75% (6-of-8) potential base stealer.

PROFESSIONAL: Selected by Cincinnati in 20th round of 2006 First-Year Player Draft; signed by scout Greg Zunino.

						TODRI (HIE74	S BAT	TIM	REC	ORD								
YEAR	CLUB	AVG	G	AB	R	Н	2B	3B	HR	RBI	SH	SF	HBP	BB	SO	SB	CS	OBP	OPS
2006	GCL Reds	.235	7	17	1	4	2	0	1	4	0	1	1	1	5	0	0	.300	.829
2007	Dayton	.236	83	280	32	66	15	0	6	33	0	2	4	16	61	1	1	.285	.638
2008	Sarasota	.201	70	229	20	46	5	1	5	20	1	1	3	14	63	0	0	.255	.552
	Chattanooga	.240	7	25	4	6	1	0	2	7	0	0	1	2	8	0	0	.321	.841
2009	El Paso (Ind.)	.264	84	295	36	78	17	0	8	42	5	3	4	24	82	0	0	.325	.729
2010	Sioux Falls (Ind.)	.259	80	290	44	75	20	1	13	55	9	1	2	18	77	1	0	.305	.774
2011	Lake Elsinore	.272	46	158	23	43	10	0	8	21	2	1	2	12	41	0	0	.329	.817
	San Antonio	.209	18	67	7	14	3	0	1	6	0	0	1	4	18	0	0	.264	.562
	Tucson	.158	6	19	3	3	0	0	1	3	0	0	0	2	5	0	0	.238	.554
2012	Lake Elsinore	.223	87	328	37	73	13	0	13	36	0	3	3	19	100	2	- 1	.269	.650
	Tucson	.180	14	50	3	9	- 4	0	1	6	0	0	1	2	13	0	0	.226	.546
	SAN DIEGO	.200	2	5	1	1	0	0	1	1	0	0	0	2	3	0	0	.429	1.229
2013	San Antonio	.240	56	200	20	48	11	1	4	26	0	2	0	12	58	0	1	.280	.645
	Tucson	.210	27	81	8	17	9	0	2	10	0	0	0	4	26	0	0	.247	.642
2014	Durham	.152	13	46	5	7	1	0	1	4	0	0	2	1	17	0	0	.204	.443
2015	Trenton	.165	36	109	6	18	3	0	3	15	0	2	2	3	29	0	0	.198	.474
2015	Scranton/WB	.179	21	67	4	12	4	0	0	5	0	2	0	3	24	0	0	.208	.447
2016	Scranton/WB	.214	44	140	11	30	7	0	3	13	2	1	2	8	60	0	1	.265	.593
Indep	endent Lg Totals	.262	164	585	80	153	37	-1	21	97	14	4	6	42	159	1	0	.316	.751
Minor	League Totals	.218	535	1816	184	396	88	2	51	209	5	15	22	103	528	3	4	.266	.619
Major	League Totals	.200	2	5	1	. 1	0	0	1	1	0	0	0	2	3	0	0	.429	1.229

		RODR	IGUEZ'S CAR	EER FIELDIN	IG RECORD			
POSITION	PCT	G	P0	A	E	TC	DP	PB
Catcher	1.000	2	20	1	0	21	0	0

		TWINS L	ONGEST GAMES	BY INNING		
DATE	OPPONENT	INN	TIME	SCORE	WINNER	LOSER
8-31-93	Cleveland	22	6:17	5-4	Merriman	Grimsley
5-12-72	Milwaukee	22	5:47	3-4	Colborn	Blyleven
8-9-67	Washington	20	5:40	7-9	Baldwin	Roland
8-25-76	at New York-AL	19	5:27	4-5	Jackson	Burgmeier
7-26-67	at New York-AL	18	4:35	3-2	Worthington	Tillotson
7-19-69	at Seattle	18	5:41	11-7	Perry	Gelnar
9-6-69	at Oakland	18	5:17	8-6	Kaat	Lauzerique
8-8-04	Oakland	18	4:57	5-6	Hammond	Mulholland
4-9-69	at Kansas City	17	4:32	3-4	Burgmeier	Miller
8-28-76	at Cleveland	17	4:55	3-4	Buskey	Hughes
9-17-77	at Texas	17	5:12	4-5	Barker	Carrithers
5-7-95	at Cleveland	17	6:36	9-10	Poole	Guthrie
7-25-69	at Cleveland	16	4:26	4-2	Perranoski	Paul
7-12-75	at New York-AL	16	5:11	7-8	Martinez	Burgmeier
4-20-82	at Oakland	16	5:03	3-4	Beard	Castillo
6-11-86	Texas	16	4:32	2-6	Williams	Jackson
5-4-04	at Seattle	16	4:48	3-4	Villone	Greisinger
8-15-05	at Chicago-AL	16	5:09	9-4	Romero	Adams
7-3-09	Detroit	16	5:07	9-11	Dolsi	Dickey
4-24-16	at Washington	16	5:56	5-6	Perez	Tonkin



TAYLOR ROGERS

HEIGHT/WEIGHT: 6-3/170

BATS/THROWS: L/L

BORN: 12/17/90 in Littleton, CO

OPENING DAY AGE: 26
RESIDES: Littleton. CO

ACQUIRED: 11th round, 2012 First-Year Player Draft

IP: 2.2. 8/30 at CLE

Win-Streak: 3, 6/2-22

IP: 2.2, 8/30/16 at CLE

SO: 4, 8/30/16 at CLE

Win-Streak: 3, 6/2-22/16

SO: 4, 8/30 at CLE

M.L. SERVICE: 146 days

CONTRACT STATUS: Signed thru 2017



LEFT-HANDED PITCHER

55

Walks: 2, 4x, last 9/28 at KC

Walks: 2, 4x, last 9/28/16 at KC

2016 SINGLE-GAME HIGHS

CAREER SINGLE-GAME HIGHS

CG: - -

CG- -

Low-Hit: -

Low-Hit: - -

PERSONAL: Taylor Allen Rogers...2009 graduate of Chatfield (CO) High School...attended University of Kentucky and pitched for three years from 2010-12, going 13-18, 5.35 ERA (249.0 IP, 148 ER) with 55 walks and 172 strikeouts in 45 games (42 starts)... has twin brother, Tyler, who was drafted by San Francisco in the 10th round of the 2013 First-Year Player Draft out of Austin Peay State University and is still in its organization...participated in 2017 Twins Winter Caravan.

2010

- * Began season with Triple-A Rochester.
- Pappeared in seven games (2 starts) for the Red Wings and was recalled by Minnesota April 13 (Glen Perkins disabled list).
- * Made major league debut April 14 vs. Chicago-AL, pitching 0.2 scoreless inning with one hit allowed.
- Recorded first career strikeout May 18 at Detroit, fanning J.D. Martinez.
- Recorded first major league win June 2 vs. Tampa Bay with 2.0 scoreless innings of relief.
- Allowed four home runs in first 12 appearances but did not allow one from June 11-August 30 (35.0 IP).
- * Posted a 17.0-inning scoreless streak June 17-July 23, the longest by a Twin for the season.
- # Held left-handed hitters to a .202 (17-for-84) average and right-handers to a .291 (46-for-158) average with Twins.
- * Ranked second on the Twins staff in holds (9) and third in games (57).
- Ranked fifth among AL rookies in games (57), first among left-handers...tied for ninth in games among all AL left-handed pitchers.
- Finished seventh on the Twins all-time list in games for rookies, fourth among left-handed pitchers (Jose Mijares, 2009 71; Gary Wayne, 1989 - 60; Len Whitehouse, 1983 - 60).

AL LEADERS	
GAMES AMONG ROOKIES IN 2	016
1. Ryan Dull, OAK	70
2. Mychal Givens, BAL	66
3. Joe Biagini, TOR	60
4. Matt Bush, TEX	58
5. Taylor Rogers, MIN	57

2015: Was an invite to Twins spring training; reassigned to minor league camp March 15 and spent entire season with Triple-A Rochester...pitched two 6.0-inning complete games, May 22 at Norfolk and July 10 at Syracuse, the fifth and sixth complete games of his professional career...named International League All-Star, pitching 1.0 inning of relief with one walk July 15 at Omaha...pitched 6.0-plus innings in 22 of 27 starts for Red Wings and 7.0-plus in nine starts...17 of 27 starts were quality starts...held left-handed batters to a .177 (34-for-192) average and right-handers to a .326 (156-for-479) average at Rochester...ranked second in minor league baseball in innings pitched (174.0), trailing only teammate Pat Dean (179.0)...ranked third in the organization in innings, trailing only Kyle Gibson (194.2) and Dean...led the Red Wings staff in strikeouts (126) and tied for

second in wins (11)...tied for first in the International League in starts (27), second in innings pitched and strikeouts, tied for second in complete games (2), and tied for third wins...pitched for Scottsdale in the Arizona Fall League, going 2-2, 2.88 ERA (25.0 IP, 8 ER) with 11 walks and 21 strikeouts in six starts...ranked second on Scorpions staff in innings pitched and strikeouts...tied for sixth in AFL in strikeouts and ranked 10th in innings pitched...added to Twins 40-man roster November 20...ranked 14th best prospect in Twins system by Baseball America entering 2016.

2014: Spent entire season with Double-A New Britain...named Twins minor league Player of the Week June 27 after allowing one run and one walk in 8.0 innings pitched while striking out 11 June 25 vs. Altoona...named Eastern League Midseason All-Star...placed on 7-day disabled list with left biceps tendinitis July 20; reinstated August 9...named Twins minor league Pitcher of the Month in August, going 3-0, 0.64 ERA (28.0 IP, 2 ER) in five starts...held left-handed batters to a 2.17 (31-for-143) batting average and right-handers to a .285 (119-for-417) average...led the Rock Cats in innings pitched (145.0), wins (11), strikeouts (113) and was second in starts (24)...tied for third in the Eastern League in wins, fifth in strikeouts, sixth in innings pitched and ERA (3.29)...pitched for Salt River in the Arizona Fall League, going 0-0, 1.59 ERA (5.2 IP, 1 ER) in three games (2 starts)...named 15th best prospect in Twins system by Baseball America entering 2015.

2013: Started season with Single-A Cedar Rapids where he made three starts before being transferred to Single-A Ft. Myers to finish the season... named Twins minor league Player of the Week May 31, tossing 7.0 shutout innings in a win vs. Bradenton...placed on 7-day disabled list with left groin strain July 4; reinstated July 11...pitched first career complete game shutout July 18 at Dunedin, allowing one hit (2-out double in the sixth), eight strikeouts and two walks in 9.0 innings; named the Florida State League Pitcher of the Week following that outing...named Twins minor

league Pitcher of the Month in August, going 2-1, 0.89 ERA (40.1 IP, 4 ER) with 32 strikeouts in six starts...led Florida State League in complete games (3), tied for first in shutouts (2), second in ERA (2.55), second in fewest baserunners-per-9.0 innings, and third in wins (11)...named Florida State League Postseason All-Star...ranked 19th best prospect in Twins system by Baseball America entering 2014.

2012: Began first professional season with Rookie Elizabethton...spent second half of season with Single-A Beloit...combined to go 4-3, 2.27 ERA (63.1 IP, 16 ER) with 17 walks and 74 strikeouts in 15 games (10 starts) at both levels combined.

PROFESSIONAL: Selected by Twins in 11th round of 2012 First-Year Player Draft; signed by scout Rick Sellers...originally drafted by Baltimore in 37th round of 2009 First-Year Player Draft.

						ROE	ERS'	PITO	CHING R	ECOR	D								
YEAR	CLUB	W-L	ERA	G	GS	CG	SH	SV	IP	H	R	ER	HR	НВ	BB	SO	WP	K/9	BAA
2012	Elizabethton	2-1	1.80	6	6	0	0	0	30.0	20	7	6	2	3	5	39	0	11.7	.187
	Beloit	2-2	2.70	9	4	0	0	0	33.1	33	18	10	5	2	12	35	5	9.4	.248
2013	Cedar Rapids	0-1	7.20	3	3	0	0	0	10.0	14	12	8	1	0	4	10	1	9.0	.304
	Ft. Myers	11-6	2.55	22	21	3	2	0	130.2	119	46	37	5	9	32	83	8	5.7	.248
2014	New Britain	11-6	3.29	24	24	1	0	0	145.0	150	63	53	4	6	37	113	4	7.0	.268
2015	Rochester	11-12	3.98	28	27	2	0	0	174.0	190	83	77	9	4	44	126	4	6.5	.283
2016	Rochester	0-1	4.50	7	2	0	0	0	18.0	24	15	9	1	0	6	15	0	7.5	.316
	MINNESOTA	3-1	3.96	57	0	0	0	0	61.1	63	29	27	7	5	- 16	64	1	9.4	.260
Minor	League Totals	37-29	3.33	99	87	6	2	0	541.0	550	244	200	27	24	140	421	22	7.0	.265
Major	League Totals	3-1	3.96	57	0	0	0	0	61.1	63	29	27	7	5	16	64	1	9.4	.260

		RO	GERS' CARE	R FIELDING	RECORD			
POSITION	PCT	G	PO	A	E	TC	DP	PB
Pitcher	.850	57	4	13	3	20	1	

Baseball America's top 10 prospects

TWINS TOP 10 PROSPECTS FROM 2003-2017

2003

- 1. Joe Mauer. C Justin Morneau JF 3. Michael Cuddyer, OF
- Michael Restovich, OF Denard Span, OF Scott Tyler, RHP
- 7. J.D. Durbin, RHP Jason Kubel, OF Lew Ford, OF
- 10. Adam Johnson, RHP

- Matt Garza, RHP Glen Perkins, LHP Kevin Slowey, RHP Chris Parmelee, OF
- Anthony Swarzak, RHP Pat Neshek, RHP Alexi Casilla, IF
- Joe Benson, OF 9. Paul Kelly, IF 10. J.D. Durbin, RHP

- Kyle Gibson, RHP Aaron Hicks, OF Miguel Sano, IF Joe Benson, OF
- Ben Revere, OF Liam Hendriks, RHP Alex Wimmers, RHP
- Adrian Salcedo, RHP Oswaldo Arcia, OF
- 10. Carlos Gutierrez, RHP

- 1. Byron Buxton, OF Miguel Sano, IF
- Jose Berrios, RHP Kohl Stewart, RHP Alex Mever, RHP
- Nick Gordon, IF Nick Burdi, RHP Jorge Polanco, IF
- Trevor May, RHP 10. Eddie Rosario, OF

2004

- 1. Joe Mauer, C Justin Morneau JF Matt Moses, IF 3
- 4. J.D. Durbin, RHP 5. Jesse Crain, RHP Jason Bartlett, SS Denard Span, OF
- lason Kuhel OF **Grant Balfour, RHP**

2008

- Nick Blackburn, RHP Joe Benson, OF
- Wilson Ramos, C Tyler Robertson, LHP Anthony Swarzak, RHP
- Ben Revere, OF Jason Pridie, OF
- Brian Duensing, LHP Jeff Manship, RHP 10. Trevor Plouffe, IF

2012

- Miguel Sano, IF Joe Benson, OF
- Eddie Rosario, 2B/OF Aaron Hicks, OF Oswaldo Arcia, OF
- Levi Michael, IF Liam Hendriks, RHP
- Kyle Gibson, RHP Chris Parmelee, 1B/OF 10. Brian Dozier, IF

- 1. Byron Buxton, OF 2 Inse Berrins RHP
- 3. Max Kepler, OF/1B 4. Nick Gordon, IF
- Tyler Jay, LHP 6. Jorge Polanco, IF 7. Byung Ho Park, 1B/DH
- Kohl Stewart, RHP 9. Stephen Gonsalves, LHP
- 10. Nick Burdi, RHP

10. Michael Restovich, OF 10. Scott Baker, RHP

3. Jesse Crain, RHP 4. J.D. Durbin, RHP 5. Francisco Liriano, LHP

1. Joe Mauer, C

6. Kyle Waldrop, RHP 7. Anthony Swarzak, RHP

Jason Kubel, OF

Matt Moses, IF Jason Bartlett, SS

2

- Aaron Hicks, OF Ben Revere, OF
- Wilson Ramos, C Jose Mijares, LHP
- 5 Danny Valencia, IF 6.
- Anthony Swarzak, RHP Shooter Hunt, RHP
- 8. Kevin Mulvey, RHP Carlos Gutierrez, RHP 10. Angel Morales, OF

2013

- Miguel Sano, IF Byron Buxton, OF
- Oswaldo Arcia, OF
- Kyle Gibson, RHP Aaron Hicks, OF
- Jose Berrios, RHP Eddie Rosario, 2B/OF
- Max Kepler, OF Danny Santana, IFLuke Bard, RHP

2017

- 1. Nick Gordon, IF
- 2. Stephen Gonsalves, LHP Alex Kirilloff, OF/1B
- 4. Fernando Romero, RHP
- 5. Tyler Jav. LHP 6. Adalberto Meija, LHP
- Kohl Stewart, RHF 8. Felix Jorge, RHP
- 9. Daniel Palka, OF 10. Travis Blankenhorn, 3B/2B

2006

- 1. Francisco Liriano, LHP lason Kuhel NF
 - Matt Moses, IF
- 3 Glen Perkins, LHP
- 5. Anthony Swarzak, RHP
- Denard Span, OF
- 7. Matt Garza, RHP
- Jay Rainville, RHP
- 9. Trevor Plouffe, IF

10. Kyle Waldrop, RHP 2010

- Aaron Hicks, OF
- Wilson Ramos, C 3. Kyle Gibson, RHP
- Miguel Sano, IF
- 5. Ben Revere, OF
- 6. Danny Valencia, IF Carlos Gutierrez, RHP
- Angel Morales, OF 8.
- David Bromberg, RHP 10. Max Kepler, OF

2014

- Byron Buxton, OF Miguel Sano, IF
- Alex Meyer, RHP Kohl Stewart, RHP
- Jose Berrios, RHP
- Eddie Rosario, IF Lewis Thorpe, LHP
- Trevor May, RHP
- Danny Santana, IF 10. Jorge Polanco, IF



DAN Rohlfing

HEIGHT/WEIGHT: 6-0/205 BATS/THROWS: R/R

BORN: 2/12/89 in St. Louis, MO

OPENING DAY AGE: 28
RESIDES: St. Louis. MO

ACQUIRED: Signed as minor league free agent, 12/9/16

M.L. SERVICE: None

CONTRACT STATUS: Signed thru 2017

CATCHER

78

@DANROHLFING



PERSONAL: Daniel Wayne Rohlfing (pronounced ROLL-fing)...2007 graduate of Oakville (MO) High School...named the Suburban West Conference Player of the Year, First-Team All-State and First-Team All-Conference as a catcher in senior season, batting .486 with three home runs, 27 RBI and a .591 on-base percentage...nominated as a High School All-American as senior...named First-Team All-Conference as a junior third baseman after batting .386...hit .305 as a sophomore.

2016

- * Spent first season in Arizona's organization signing as minor league free agent in off-season.
- * Began season with Double-A Mobile before being promoted to Triple-A Reno July 1.
- * Missed time in late May and all of June with a left hamstring strain.
- Recorded first career two-homer game July 27 vs. Sacramento, while at Reno.
- # Hit .296 (32-for-108) with five home runs against right-handed pitching at Reno and .259 (7-for-27) against left-handed pitching.
- Declared free agency November 7 and returned to Twins organization, signing a free agent minor league contract December 9.

2015: Was an invite to Twins spring training for fourth time in career; reassigned to minor league camp March 28...began season on 7-day disabled list with a left ankle sprain...outrighted April 23 and traded to New York-NL in exchange for cash considerations...reinstated April 24 and played entire season with Triple-A Las Vegas...spent another stint on disabled list with a sinus fracture from May 28-June 8 and again from August 2-12 with a left shin contusion...caught 47 games for Las Vegas.

2014: Was an invite to Twins spring training; was reassigned to minor league camp March 29 and spent entire season with Triple-A Rochester... hit first home run of season June 4 at Charlotte (Game 1), his third career Triple-A home run...recorded season-high six-game hitting streak June 13-23, hitting, 412 (7-for-17) with four doubles during the streak...earned save August 3 at Louisville with 1.0 scoreless inning and one hit allowed; pitched the 15th inning, making first professional pitching appearance...made second career appearance August 9 at Indianapolis, pitching 1.0 scoreless inning with a strikeout...played 58 games at catcher for the Red Wings, six at first base and four in the outfield (3 in left, 1 in right).

2013: Was an invite to Twins spring training; reassigned to minor league camp March 25 and began the season with Double-A New Britain...hit .310 (18-for-58) with a .412 on-base percentage in 18 April games...transferred to Triple-A Rochester May 28 and played in 26 games, hitting .314 (27-for-86) with a .402 on-base percentage; hit safely in 11 of first 12 games and in 15 of first 17...optioned back to New Britain June 30 and played in 47 games to finish the season...played 59 games at catcher, 41 in the outfield and seven at first base between both levels.

2012: Was an invite to Twins spring training; reassigned to minor league camp March 19...started the season with Single-A Ft. Myers...hit .218 (36-for-165) with eight doubles, one home run and 19 RBI in 45 games before being promoted to Double-A New Britain June 12...set season-high with four hits June 30 vs. Bowie...committed just two errors on the season, in consecutive games August 25 and 26 at New Hampshire, one in leftfield and one at catcher...hit .252 (41-for-163) with 12 doubles in 46 games for the Rock Cats...finished with minor league career-high in doubles (20) between both levels...played for Peoria Javelinas in the Arizona Fall League, batting .333 (6-for-18) with five RBI in five games; replaced Chris Herrmann on the roster, who left due to left shoulder inflammation.

2011: Started season with Single-A Ft. Myers and played in three games for the Miracle before being promoted to Double-A New Britain April 15... played 54 games for the Rock Cats...transferred to Single-A Ft. Myers July 11...recorded a career-high four hits in second game back with the Miracle July 13 vs. Daytona...batted .345 (20-for-58) against left-handed pitching at Ft. Myers...caught 74 games between Ft. Myers (34) and New Britain (40).

2010: Spent the season at Single-A Ft. Myers...was converted from an outfielder to a catcher, catching 28 games for the Miracle and playing six in the outfield...recorded a season-high seven-game hitting streak April 25-May 14...went 3-for-4 with a double, a home run, two RBI and two runs scored May 6 vs. St. Lucie...played final game July 8 before being placed on the 7-day disabled list with right knee infection July 12.

2009: Spent the season with Rookie Elizabethton...hit only home run of the season August 17 vs. Danville (season-high three RBI)...recorded eight RBI in final 11 games...batted .295 (13-for-44) against left-handed pitching...played 32 games in the outfield, committing just one error.

2008: Spent the season with GCL Twins...hit first professional home run August 24 vs. GCL Orioles.

2007: Spent first professional season with Rookie GCL Twins...batted .318 (7-for-22) in seven games in July.

PROFESSIONAL: Selected by the Twins in the 14th round of the 2007 First-Year Player Draft; signed by Twins scout Gregg Miller.

						ROHL	FING'	BAT	TING	RECO	JRD								
YEAR	CLUB	AVG	G	AB	R	Н	2B	3B	HR	RBI	SH	SF	HBP	BB	SO	SB	CS	OBP	OPS
2007	GCL Twins	.232	22	56	3	13	1	0	0	7	1	1	0	7	11	0	2	.313	.563
2008	GCL Twins	.200	25	70	10	14	3	1	1	8	0	0	3	7	17	0	0	.300	.614
2009	Elizabethton	.239	32	113	17	27	6	2	1	14	0	2	0	15	26	1	0	.323	.677
2010	Ft. Myers	.242	41	132	13	32	13	0	1	13	2	0	3	15	36	0	1	.333	.697
2011	Ft. Myers	.272	49	173	25	47	8	1	2	13	2	2	1	13	37	1	2	.323	.687
	New Britain	.247	54	166	19	41	7	0	0	21	1	0	0	12	33	1	2	.298	.587
2012	Ft. Myers	.218	45	165	10	36	8	0	1	19	1	2	2	17	34	0	1	.296	.581
	New Britain	.252	46	163	15	41	12	1	0	8	0	0	3	7	37	0	2	.295	.632
2013	New Britain	.253	86	289	31	73	13	1	1	30	2	1	3	34	76	0	0	.336	.651
	Rochester	.314	26	86	16	27	2	1	2	12	1	2	0	14	20	0	1	.402	.832
2014	Rochester	.205	76	219	29	45	17	0	2	23	0	2	5	28	56	0	-1	.307	.618
2015	Las Vegas	.230	55	161	21	37	13	0	3	21	1	2	3	9	48	0	0	.280	.646
2016	Mobile	.158	10	19	1	3	0	0	0	2	0	1	0	1	5	0	0	.190	.348
	Reno	.289	43	135	22	39	10	0	5	18	4	1	0	9	39	0	0	.331	.805
Minor	League Totals	.244	610	1947	232	475	113	7	19	209	15	16	23	188	475	3	12	.316	.654

TWINS BIRTHDAYS

AN		

January 2, 1994 January 5, 1989 January 15, 1991 January 16, 1990

February 10, 1993 February 12, 1989 February 22, 1987 February 28, 1992

MARCH

March 2, 1983

APRIL

April 10, 1990 April 19, 1983 April 30, 1988

May 9, 1998 May 11, 1993 May 13, 1991 May 15, 1987 May 18, 1994 May 27, 1994

June 6, 1980 June 16, 1991 June 18, 1987 June 18, 1987 June 20, 1993 June 22, 1990 June 22, 1994 June 24, 1986 June 28, 1991

JULY

July 5, 1993 July 8, 1994 July 10, 1986 July 22, 1977

PLAYER (OPENING DAY AGE)

Felix Jorge (23) Eduardo Escobar (28) Mitch Garver (26) Bengie Gonzalez (27)

Max Kepler (24) Dan Rohlfing (28) Tommy Field (30) Niko Goodrum (25)

Glen Perkins (34)

Leonardo Reginatto (26)

Joe Mauer (33) Ryan O'Rourke (28)

Buddy Boshers (28) Miguel Sano (23) John Ryan Murphy (25) Brian Dozier (29) Randy Rosario (22)

Matt Belisle (36) Justin Haley (25)

Jose Berrios (22)

Jason Castro (29) J.B. Shuck (29) Adalberto Mejia (23) Raul Fernandez (26) Engelb Vielma (22) Phil Hughes (30)

Mason Melotakis (25)

Jorge Polanco (23) Stephen Gonsalves (22) Byung Ho Park (30) Ryan Vogelsong (39)

AUGUST

August 1, 1984 August 1, 1990 August 8, 1980 August 20, 1985 August 21, 1989

SEPTEMBER

September 4, 1992 September 16, 1989 September 17, 1992 September 23, 1989 September 28, 1991 September 29, 1992

OCTOBER

October 4, 1984 October 12, 1988 October 23, 1987 October 24, 1995 October 27, 1987 October 28, 1991

NOVEMBER

November 1, 1988 November 7, 1990 November 19, 1989

December 1, 1985

December 3, 1990

DECEMBER

December 12, 1982 December 15, 1988 December 16, 1987 December 17, 1990 December 18, 1993 December 24, 1994

December 27, 1990 December 27, 1982 December 30, 1988

PLAYER (OPENING DAY AGE)

Brandon Kintzler (32) Kennys Vargas (26) Craig Breslow (36) Matt Hague (31) Ehire Adrianza (27)

Aaron Slegers (24) Robbie Grossman (27) Zack Granite (24) Trevor May (27)

Eddie Rosario (25) Jake Reed (24)

Drew Stubbs (32) Nick Tepesch (28) Kyle Gibson (29) Nick Gordon (21) Ben Paulsen (29) Daniel Palka (25)

Alex Wimmers (28) Danny Santana (26) Michael Tonkin (27)

Eddy Rodriguez (31) J.T. Chargois (26) Ervin Santana (34)

Ryan Pressly (28) Hector Santiago (29) Taylor Rogers (26) Byron Buxton (23) Fernando Romero (22) Tyler Duffey (26) Chris Gimenez (34) Drew Rucinski (28)

List includes non-roster invites



FERNANDO ROMERO

HEIGHT/WEIGHT: 6-0/215

BATS/THROWS: R/R

BORN: 12/24/1994 in San Juan de la Maguana, DR

OPENING DAY AGE: 22

RESIDES: San Juan de la Maguana, DR

ACQUIRED: Signed as undrafted free agent, 11/4/11

M.L. SERVICE: None

CONTRACT STATUS: Signed thru 2017



RIGHT-HANDED PITCHER

77

PERSONAL: Fernando Ernesto Romero...signed by Twins scout Fred Guerrero as 16-year old from San Juan de la Maguana, Dominican Republic in November of 2011.

2016

- Began season with Single-A Cedar Rapids on 7-day disabled list; reinstated May 20 (right elbow surgery).
- Named Midwest League Pitcher of the Week May 22, making one start against Quad Cities (May 20), pitching 5.0 no-hit innings, with no walks and four strikeouts; it marked his first start since returning from "Tommy John" surgery in 2014.
- * Made five starts for the Kernels and was promoted to Single-A Ft. Myers June 22.
- Named Twins minor league Player of the Week August 13, making one start against Charlotte (August 12), pitching 7.0 shutout innings, with six hits allowed, no walks and a career-high 11 strikeouts.
- © Combined to go 9-3, 1.89 ERA (90.1 IP, 19 ER) with 15 walks and 90 strikeouts in 16 starts between Cedar Rapids and Ft. Myers...held right-handed batters to a .187 (29-for-155) average and left-handed batters to a .215 (37-for-172) average.
- Added to Twins 40-man roster November 18.
- Ranked fourth best prospect and best fastball in Twins system by Baseball America, entering 2017.

2015: Missed entire season on the disabled list recovering from elbow surgery on July 22, 2014...ranked 29th best prospect in the Twins system by Baseball America entering 2016.

2014: Made three starts for Single-A Cedar Rapids before being placed on the 7-day disabled list with a right elbow UCL sprain June 27, missing the remainder of the season...named the 24th best prospect in the Twins system by Baseball America entering 2015.

2013: Ranked the 12th best prospect in the Twins system by Baseball America entering 2014.

2012: Spent first professional season with DSL Twins, going 1-4, 4.65 ERA (31.0 IP, 16 ER) with 14 walks and 28 strikeouts in 14 games (6 starts).

PROFESSIONAL: Signed as undrafted free agent November 4, 2011; signed by scout Fred Guerrero.

						ROM	ERO'S	FIT	CHING	RECO	RD.								
YEAR	CLUB	W-L	ERA	G	GS	CG	SH	SV	IP	Н	R	ER	HR	НВ	BB	SO	WP	K/9	BAA
2012	DSL Twins	1-4	4.65	14	6	0	0	0	31.0	26	19	16	0	3	14	28	6	8.1	.224
2013	GCL Twins	2-0	1.60	12	6	0	0	0	45.0	32	12	8	0	3	13	47	2	9.4	.196
2014	Cedar Rapids	0-0	3.00	3	3	0	0	0	12.0	13	4	4	1	0	5	9	2	6.8	.289
2015							D	ID NO	T PLAY -	INJURE	D								
2016	Cedar Rapids	4-1	1.93	5	5	0	0	0	28.0	18	6	6	0	1	5	25	3	8.0	.186
	Ft. Myers	5-2	1.88	11	11	0	0	0	62.1	48	15	13	1	3	10	65	2	9.4	.211
Minor	League Totals	12-7	2.37	45	31	0	0	0	178.1	137	56	47	2	10	47	174	15	8.8	.211


EARNED RUNS RULE

The determination of earned-runs is as follows:

An earned-run is a run for which the pitcher is held accountable. In determining earned-runs, the inning should be reconstructed without the errors and passed balls, and the benefit of the doubt should always be given to the pitcher in determining which bases would have been reached with errorless play.

would have been reached with errorless play.

Until 1969, a reliever could not be charged with an earned-run if he entered the game after the side could have been retired but for an error, no matter how many runs he subsequently gave up in that inning. Now, runs scored by batters who reach base off the reliever are charged as earned on that pitcher's record. They are not, however, charged as earned against the team as a whole. Therefore, a discrepancy may occur between the total earned-runs charged against a team and the sum total of the earned-runs charged against the individual pitchers of that team.



@EDDIEROSARIO09

<mark>eddie</mark> Rosario

HEIGHT/WEIGHT: 6-0/180 BATS/THROWS: L/R

BORN: 9/28/91 in Guayama, PR

OPENING DAY AGE: 25 RESIDES: Guayama, PR

ACQUIRED: 4th round, 2010 First-Year Player Draft

M.L. SERVICE: 1 year, 120 days CONTRACT STATUS: Signed thru 2017



OUTFIELDER

20

PERSONAL: Eddie Manuel Rosario (pronounced row-SAW-ree-oh)... attended Rafael Lopez Landron (PR) High School; one of five players from that school to be drafted by major league teams... he and his wife, Milany, had their third child, a boy named Lucas, on June 11. 2015.

CAREER HIGHLIGHTS: Named 2015 Jim Kaat Award winner for Twins Defensive Player of the Year...led all rookies in outfield assists (16) in 2015; tied Kirby Puckett's 1984 total for most outfield assists in Twins history for rookies and tied for fifth most among any Twins in club history...led baseball in triples (15) in 2015 and was the most for a rookie since 1991, when St. Louis' Ray Lankford had 15; third most among all players in Twins history...

2016 SINGLE-GAME HIGHS Hits: 4, 3x, last 7/23 at BOS HR: 1, 10x, last 9/17 at NYM **RBI:** 3, 8/3 at CLE Hit-Streak: 7. 3x. last 8/26-9/1 SB: 1, 5x, last 8/14 vs. KC CAREER SINGLE-GAME HIGHS Hits: 4, 3x, last 7/23/16 at BOS HR: 1, 23x, last 9/17/16 at NYM RBI- 4 9/3/15 vs CWS GS- 1 9/3/15 vs CWS Hit-Streak: 8, 5/24-6/3/15 SB: 1. 16x, last 8/14/16 vs. KC WALK-OFF HITS MULTI-HOMER GAMES None

ranked 10th best prospect in Twins system by Baseball America entering 2015.

2016:

- * Made Twins Opening Day roster, first of his career...was Opening Day leftfielder, batting fifth April 4 at Baltimore.
- # Hit first career pinch-hit homer April 19 at Milwaukee.
- Tied career-high with four hits, three times: April 21 at Milwaukee, July 9 at Texas and July 23 at Boston.
- # Hit .200 (23-for-115) with seven extra-base hits in 32 games and was optioned to Triple-A Rochester May 19.
- Played 41 games for the Red Wings and hit .319 (51-for-160), including a stretch of 25 games from May 25-June 21, where he hit .418 (41-for-98).
- * Recalled from Rochester July 1.
- # Hit .316 (24-for-76) in 20 July games and .311 (32-for-103) in 28 August games for Minnesota.
- Hit second career pinch-hit homer August 5 at Tampa Bay; came in the seventh inning that turned a 2-1 deficit into a 3-2 lead and eventual 6-2 Twins victory...according to the Elias Spots Bureau, it was the first pinch-hit home run that turned a deficit into a lead for the Twins since Matt LeCroy hit a pinch-hit grand slam at Toronto May 19, 2004.
- # Hit 10th home run September 17 at New York-NL, giving him double-digit home run totals in consecutive seasons.
- * Fractured left thumb sliding into first base September 17 at New York-NL, ending his season.
- Combined to hit .285 (141-for-495) with 31 doubles, 17 home runs and 57 RBI in 133 games between Rochester and Minnesota.

2015: Played in first career spring training with Twins and optioned to Triple-A Rochester March 28...played 23 games for the Red Wings, hitting .242 (23-for-95) with two doubles, one triple, three home runs and 12 RBI...recalled from Triple-A Rochester May 4 when Twins placed outfielder Oswaldo Arcia on 15-day disabled list...made major league debut May 6 vs. Oakland and homered on first pitch he saw, off Scott Kazmir, becoming the 10th Twin to ever homer in his first career game and sixth to ever homer in his first at-bat as Twin...according to Elias, he became one of 115 players in baseball history to homer in first career at-bat and one of 109 payers to homer in first plate appearance...according to Baseball Almanac, he became the 29th player in baseball history to homer on first pitch...drove in at least one run in each of first four career games May 6-9, setting a Twins/Senators franchise record...the last Twin/Senator who had an RBI in at least each of his first three career games was Bob Oldis, May 10-June 25, 1953...was third player in baseball to record an RBI in each of first four games played on season (Corey Dickerson and Lorenzo Cain)...hit safely in season-high eight straight games May 24-June 3, hitting .407 (11-for-27) in that span...placed on Paternity List June 9 to attend birth of son Lucas in Miami, missing one game...recorded 25 hits in June, fourth most among AL rookies...also scored 13 runs, tied for third most among AL rookies...tripled in three straight games July 28-30, becoming the fourth player in club history to do so, joining Rod Carew (1977), Dan Gladden (1991) and Delmon Young (2008)...went 3-for-5, falling a single short of the cycle July 30 vs. Seattle, lining out in final two at-bats, one to centerfield and one to shortstop...he became the first rookie in club history to have two games with at least three extra-base hits in one season...hit ninth triple August 16 vs. Cleveland, tying Tony Oliva for most triples by a rookie in Twins history; hit 10th August 25 at Tampa Bay, setting Twins rookie record...also homered in that game becoming the first Twins rookie to homer and triple in same game since Gary Gaetti, who did it twice in 1982...stole his 10th base August 30 vs. Houston, becoming the ninth different Twin (17th time) with 10-plus steals and 10-plus triples in a season and first-ever rookie; the last to do so was Denard Span in 2009 (10 triples, 23 steals)...also became the first rookie in baseball with 10-plus steals and 10-plus triples since Alcides Escobar and Austin Jackson both did it in 2010...hit first career grand slam September 3 vs. Chicago-AL, off Jeff Samardzija, one of three grand slams for a Twin on the season...hit 10th home run September 16 vs. Detroit, becoming the ninth different Twin (11th time) to record double-digit triple and homer totals in a single season and first since Cristian Guzman (2001); became first rookie in baseball to do so since Hanley Ramirez did it for Florida in 2006...was one of four players in baseball to post double-digit totals in doubles, triples and homer runs, joining Evan Gattis, Kevin Kiermaier and David Peralta...led baseball in triples (15), which was the most for a rookie since 1991 when St. Louis' Ray Lankford had 15...ranked first among AL rookies in triples, third in games (122) and multi-hit games (34), fourth in runs (60), tied for fifth in home runs (13), and fifth in RBI (50)...tied for second in baseball in outfield assists (16) and led all rookies; it marked the most for a rookie since 2007, when Delmon Young had 16 for Tampa Bay; also it tied Kirby Puckett's 1984 total for most in Twins history for rookies and tied for fifth most among any Twins in club history...given Jim Kaat Award for Twins Defensive Player of the Year as voted on by the Twin Cities Chapter of the BBWAA.

- 2014: Missed time serving 50-game suspension and reinstated May 29; began season with Single-A Ft. Myers...played eight games for the Miracle, hitting .300 (9-for-30) and promoted to Double-A New Britain June 6...recorded two-homer game July 22 vs. Altoona...combined to hit. 243 (84-for-346) with 20 doubles, three triples, eight home runs, 40 RBI and 45 runs scored in 87 games between both levels...played 72 games in the outfield (50 in centerfield) and 18 at second base at both levels combined...participated in the Arizona Fall League, for the Salt River Rafters, hitting .330 (33-for-100) with 18 RBI and 10 stolen bases in 24 games; lost batting title to Cincinnati prospect Jesse Winkler (.338) on final day of season...named to AFL East Fall Stars Team; went 4-for-5 with a double and home run...ranked 10th best prospect in Twins system by Baseball America entering 2015...added to Twins 40-man roster November 20.
- 2013: Began exhibition season playing for Team Puerto Rico in the World Baseball Classic, hitting .214 (3-for-14) with one double and four strikeouts in six games...converted to full-time second baseman from outfielder, playing 115 games at second between two levels combined... began regular season with Single-A Ft. Myers...hit .346 (36-for-104) with seven doubles, three home runs and 19 RBI in 25 April games, including two four-hit games: April 7 at Bradenton and April 19 at St. Lucie...promoted to Double-A New Britain June 10...named Eastern League Player of the Week for the period of August 19-25, hitting .433 (10-for-30) with four doubles, one home run, eight RBI, five runs scored and a .667 slugging percentage in seven games...combined to hit .302 (150-for-496) with 32 doubles, eight triples, 10 home runs, 73 RBI and 80 runs scored in 122 games between both levels...played in the Arizona Fall League with Glendale Desert Dogs, hitting .238 (19-for-80) with one double, one triple and seven RBI in 20 games...named to West Division Fall Stars Team...named second baseman on MilB.com Twins organizational All-Star team... received 50-game suspension January 4, 2014 for violating the Minor League Drug Prevention and Treatment Program.
- 2012: Started season with Single-A Beloit...hit .293 (70-for-239) in 62 games before being placed on 7-day disabled list June 12 with a broken cheek bone after getting hit in the face during batting practice; played five games on rehab assignment with GCL Twins and was reinstated July 31...named to Midwest League All-Star team...hit .309 (95-for-307) against right-handed pitching and .247 (21-for-85) against left-handed by Baseball America...named outfielder on MiLB.com's Twins organizational All-Star team...played in the Puerto Rican Winter League with Indios de Mayaguez and named Postseason All-Star...ranked seventh best prospect in Twins organization by Baseball America entering the 2013 season.
- 2011: Spent entire season with Rookie Elizabethton...named Appalachian League Player of the Week three times: June 27, August 22 and August 29...homered in four straight games June 26-29, including first career two-homer game June 29 at Johnson City; second two-homer game August 9 at Greeneville; and third two-homer game August 25 at Bluefield...named Twins minor league Player of the Week July 1, hitting .393 (11-for-28) with two doubles, five home runs and 12 RBI in seven games...named Appalachian League co-Player of the Year...named Appalachian League Postseason All-Star...named Topps Short-Season/Rookie All-Star..received Mil.B Round Tripper Award, Short-Season...named Mil.B. com Short-Season Hitter of the Year...named to Mil.B. com Twins organizational All-Star team...named to Baseball America Rookie All-Star team...played for Indios de Mayaguez in Puerto Rican Winter League, hitting .214 (9-for-42) in 16 games.
- 2010: Started professional career with GCL Twins...played all 51 games in the outfield (34 in centerfield)...led Gulf Coast League in stolen bases (22), finished third in hits (57), and 10th in batting average (.294)...ranked 21st best prospect in Twins organization by Baseball America entering 2011 season.

PROFESSIONAL: Selected by Twins in fourth round of 2010 First-Year Player Draft; signed by Twins scout Hector Otero.

Outfield

						ROS	ARIO'S	PLA	/ING	RECOR	lD								
YEAR	CLUB	AVG	G	AB	R	Н	2B	3B	HR	RBI	SH	SF	HB	BB	SO	SB	CS	OBP	OPS
2010	GCL Twins	.294	51	194	34	57	9	2	5	26	0	3	0	16	28	22	5	.343	.781
2011	Elizabethton	.337	67	270	71	91	9	9	21	60	1	0	0	27	60	17	6	.397	1.068
2012	GCL Twins	.368	5	19	2	7	3	0	1	4	0	0	0	1	2	0	0	.400	1.084
	Beloit	.296	95	392	60	116	32	4	12	70	0	5	1	31	69	11	11	.345	.835
2013	Ft. Myers	.329	52	207	40	68	13	5	6	35	0	5	2	17	29	3	6	.377	.903
	New Britain	.284	70	289	40	82	19	3	4	38	1	2	0	21	67	7	4	.330	.742
2014	Ft. Myers	.300	8	30	5	9	0	0	0	4	0	0	0	4	5	1	1	.382	.682
	New Britain	.237	79	316	40	75	20	3	8	36	0	2	1	17	68	8	4	.277	.672
2015	Rochester	.242	23	95	11	23	2	1	3	12	0	0	0	5	17	1	1	.280	.659
	MINNESOTA	.267	122	453	60	121	18	15	13	50	3	3	0	15	118	- 11	6	.289	.748
2016	Rochester	.319	41	160	26	51	14	0	7	25	0	2	0	7	25	5	3	.343	.881
	MINNESOTA	.269	92	335	52	90	17	2	10	32	2	3	2	12	91	5	2	.295	.716
Minor	League Totals	.294	491	1972	329	579	121	27	67	310	2	19	4	146	370	75	41	.340	.825
Major	League Totals	.268	214	788	112	211	35	17	23	82	5	6	2	27	209	16	8	.292	.735
				RO	SARIO	'S W	ORLD	MS I	ALL	CLAS	SIC RI	COR							
YEAR	CLUB	AVG	G	AB	R	Н	2B	3B	HR	RBI	SH	SF	HBP	BB	SO	SB	CS	OBP	OPS
2013	Puerto Rico	.214	6	14	0	3	1	0	0	0	0	0	0	0	4	0	0	.214	.500
					RO!	SARIO	'S CAI	REER	FIELD	ING R	ECOR								
POSITI	INN	PCT	1100	G	III SAV	SW.	PO .	S1195	A		E	500.1		TC	100	DP	0.025	9000	PB



RANDY ROSARIO

HEIGHT/WEIGHT: 6-1/210
BATS/THROWS: L/L
BORN: 5/18/94 in Nagua, DR
OPENING DAY AGE: 22
RESIDES: Rio San Juan, DR

ACQUIRED: Signed as undrafted free agent, 8/16/10

M.L. SERVICE: None

CONTRACT STATUS: Signed thru 2017



LEFT-HANDED PITCHER

64

@RANDY_ROSARIO47

PERSONAL: Randy Miguel Rosario (pronounced row-SAW-ree-oh)...signed as 16-year-old from Rio San Juan, Dominican Republic in 2010. 2016:

- * Spent first career spring training with Minnesota; optioned to Single-A Ft. Myers March 14, where he began the season.
- Began season as starter for the Miracle, going 6-6, 3.60 ERA (85.0 IP, 34 ER) in 16 starts before becoming reliever in early August; made five relief appearances for the Miracle, allowing one run in 9.1 innings pitched (0.96 ERA).
- ₱ Promoted to Double-A Chattanooga August 20.
- * Made four relief appearances for the Lookouts, allowing seven runs in 6.0 innings pitched (10.50 ERA).
- Combined to go 6-7, 3.77 ERA (100.1 IP, 42 ER) with one save, 39 walks and 78 strikeouts in 25 games (16 starts) between Ft. Myers and Chattanooga.
- Pitched for Surprise in the Arizona Fall League, going 1-0, 4.26 ERA (12.2 IP, 6 ER) with five walks and 11 strikeouts in 10 relief appearances.

2015: Began season on Single-A Cedar Rapids 7-day disabled list with a left ulnar collateral ligament injury...made two rehab starts with GCL Twins in late June and was reinstated July 1...made 11 appearances (10 starts) to finish the season, four of the starts being quality starts...went 1-1, 0.90 ERA (20.0 IP, 2 ER) with six walks and 18 strikeouts in final three starts...held left-handed batters to a .241 (13-for-54) average and right-handed batters to a .273 (42-for-154) average...added to Twins 40-man roster November 20...ranked 22nd best prospect in Twins system by Baseball America entering 2016.

2014: Started the season with Single-A Cedar Rapids...allowed two home runs in first start April 5 vs. Clinton, the first two allowed of his minor league career...made three starts before being placed on 7-day disabled list April 23 with a left flexor mass strain, missing the remainder of the season...had surgery on left elbow May 28.

2013: Spent the entire season with Rookie Elizabethton as a starter...was first season being used solely in starting rotation, making nine starts... placed on 7-day disabled list August 21 with left biceps tendinitis, missing the rest of the season...set a career-high in innings pitched (44.2)... ranked the 22nd best prospect in the Twins system by Baseball America entering 2014.

2012: Spent second professional season with GCL Twins, going 2-1, 1.64 ERA (38.1 IP, 7 ER) in 10 games (7 starts)...held opponents to a .147 (19-for-129) average with five extra-base hits.

2011: Spent first professional season with DSL Twins, tied for third on the staff in starts (8)...held opponents to a .212 (28-for-132) batting average: left-handed batters hit .167 (3-for-18) while right-handed batters hit .219 (25-for-114).

PROFESSIONAL: Signed by Twins as undrafted free agent August 16, 2010; signed by scout Fred Guerrero.

						ROS/	ARIO'S	S PIT	CHING	RECO	RD								
YEAR	CLUB	W-L	ERA	G	GS	CG	SH	SV	IP	Н	R	ER	HR	НВ	BB	SO	WP	K/9	BAA
2011	DSL Twins	2-4	3.86	13	8	0	0	0	35.0	28	22	15	0	1	19	26	8	6.7	.212
2012	GCL Twins	2-1	1.64	10	7	0	0	0	38.1	19	12	- 7	0	5	19	42	3	9.9	.147
2013	Elizabethton	4-3	2.82	9	9	0	0	0	44.2	42	16	14	0	1	18	37	3	7.5	.251
2014	Cedar Rapids	0-1	5.40	3	3	0	0	0	11.2	15	9	7	2	0	8	4	2	3.2	.333
2015	GCL Twins	1-0	0.00	2	2	0	0	0	8.0	5	0	0	0	1	1	9	0	10.1	.172
	Cedar Rapids	2-6	3.52	11	10	0	0	0	53.2	55	31	21	1	1	19	45	10	7.5	.264
2016	Ft. Myers	6-6	3.34	21	16	0	0	1	94.1	102	47	35	3	2	34	68	7	6.5	.278
	Chattanooga	0-1	10.50	4	0	0	0	0	6.0	6	7	7	1	0	5	10	1	15.0	.250
Minor	League Totals	17-22	3.27	73	55	0	0	- 1	291.1	272	144	106	7	11	123	241	34	7.4	.247



DREW RUCINSKI

HEIGHT/WEIGHT: 6-2/190 BATS/THROWS: R/R

BORN: 12/30/88 in Neenah, WI OPENING DAY AGE: 28 RESIDES: Columbus, OH

ACQUIRED: Signed as minor league free agent, 12/9/16

NON-ROSTER INVITE

M.L. SERVICE: 34 days

CONTRACT STATUS: Signed thru 2017

RIGHT-HANDED PITCHER

80

PERSONAL: Drew James Rucinski (pronounced ruh-SINskee)...2007 graduate of Tulsa Union High School in Tulsa, OK where he won state championships during his sophomore and junior seasons...attended Ohio State University from 2008-11, where he went 5-3, 2.95 ERA (82.1 IP, 27 ER) as a senior in 2011...was teammates with right-handed pitcher Alex Wimmers from 2008-10, who was drafted by the Twins in June of 2010; teammates with outfielder J.B. Shuck in 2008.

2010.

- Started first season in Chicago-NL's organization after signing a minor league contract in November of 2015.
- * Spent entire season in Iowa Cubs starting rotation.
- Placed on 7-day disabled list September 5 with a right calf strain.
- * Held left-handed batters to a .243 (63-for-259) average and right-handed hitters to a .342 (124-for-363) average.
- * Led lowa in starts (28), innings pitched (155.0), strikeouts (116) and tied for second in wins (7).
- Declared free agency November 7 and signed a minor league contract with Minnesota December 9; Twins are his fourth different organization (Cleveland 2011, Los Angeles-AL 2013-15, Chicago-NL 2016).

2015: Spent majority of season with Triple-A Salt Lake (Los Angeles-AL), going 5-7, 5.69 ERA (112.1 IP, 71 ER) in 22 starts...recalled three times by Los Angeles-AL, going 0-2, 7.71 ERA (7.0 IP, 6 ER) in four games (1 start) for the Angels...made major league season debut with the Angels April 11 vs. Kansas City, pitching 2.0 scoreless innings with two strikeouts...combined to go 5-9, 5.81 ERA (119.1 IP, 77 ER) with 50 walks and 91 strikeouts in 26 games (23 starts) between Los Angeles-AL and Salt Lake

2014: Began season with Double-A Arkansas (Los Angeles-AL)...named Texas League Player of the Week June 2-9, after pitching a complete game shutout vs. Northwest Arkansas, allowing just five hits with no walks and six strikeouts...named Texas League Midseason All-Star team...recalled by Los Angeles-AL in July and made his major league debut July 10 at Texas, allowing two runs in one inning...optioned two days later, but returned for a second stint with Angels September 19...finished second in Texas League in strikeouts (140), sixth in innings pitched (148.2) and tied for eighth in wins (10)...led Travelers in strikeouts, starts (26) and innings pitched...named to Los Angeles-AL's MiLB.com organizational All-Star team.

2013: Began second season with Rockford in the Independent Frontier League before signing as a minor league free agent with Los Angeles-AL in August...recorded a 2.88 ERA (100.0 IP, 32 ER) with 101 strikeouts in 15 starts with Rockford...made five starts with Single-A Inland Empire (Los Angeles-AL), going 2-2, 1.86 ERA (29.0 IP, 6 ER), with four walks and 21 strikeouts.

2012: Spent season in the Independent Frontier League with Rockford, going 7-4, 3.13 ERA (103.2 IP, 36 ER) in 22 games (15 starts)...ranked 12th in the Frontier League in strikeouts (91).

2011: Split first professional season between Single-A Mahoning Valley, Single-A Lake County and the Arizona League Indians (Cleveland)... combined to go 4-0, 2.92 ERA (37.0 IP, 12 ER) in 22 games.

PROFESSIONAL: Signed by Cleveland as undrafted free agent June 6, 2011; signed by scout Junie Melendez.

						NUCI	NSKI	S PI	TCHINE	REC	ORD								
YEAR	CLUB	W-L	ERA	G	GS	CG	SHO	S	IP	Н	R	ER	HR	НВ	BB	SO	WP	K/9	BAA
2011	Rockford (Ind.)	0-1	31.50	- 1	1	0	0	0	2.0	9	7	7	0	1	1	0	4	0.0	
	AZL Indians	1-0	4.32	5	0	0	0	0	8.1	8	4	4	0	0	2	10	2	10.8	.250
	Mahoning Valley	2-0	2.84	15	0	0	0	0	25.1	27	9	8	3	5	5	30	0	10.7	.284
	Lake County	1-0	0.00	2	0	0	0	0	3.1	1	0	0	0	1	3	7	0	18.9	.091
2012	Rockford (Ind.)	7-4	3.13	22	15	1	0	1	103.2	96	42	36	9	5	26	91	8	7.9	
2013	Rockford (Ind.)	4-6	2.88	15	15	2	0	0	100.0	86	43	32	4	6	27	101	5	9.1	618-
	Inland Empire	2-2	1.86	5	5	0	0	0	29.0	29	11	6	0	1	4	21	0	6.5	.266
2014	Arkansas	10-6	3.16	26	26	2	1	0	148.1	142	61	52	7	6	41	140	10	8.5	.257
	LOS ANGELES-AL	0-0	4.91	3	0	0	0	0	7.1	9	4	4	0	1	2	8	0	9.8	.290
2015	Salt Lake	5-7	5.69	22	22	0	0	0	112.1	141	73	71	21	5	44	87	2	7.0	.311
35	LOS ANGELES-AL	0-2	7.71	4	1	0	0	0	7.0	10	6	6	1	1	6	4	2	5.1	.357
2016	lowa	7-15	5.92	28	28	0	0	0	155.0	187	108	102	16	5	43	116	7	6.7	.301
Indepe	endent League Totals	11-11	3.28	38	31	3	0	1	205.2	191	92	75	13	12	54	192	17	8.4	
Minor	League Totals	28-30	4.54	103	81	2	1	0	481.2	535	266	243	47	23	142	411	21	7.7	.285
Major	League Totals	0-2	6.28	7	1	0	0	0	14.1	19	10	10	- 1	2	8	12	2	7.5	.322

		RUC	INSKI'S C	AREER FIELDING	RECORD			
POSITION	PCT	G	PO	A	E	TC	DP	PB
Pitcher	1.000	7	1	2	0	3	0	

			TWINS BIGGEST INNI	NGS		
INNING	RUNS	DATE	OPPONENT	SCORE	WINNER	LOSER
1	11	7-18-62	Cleveland	14-3	Stigman	Latman
2	10	8-6-12	at Cleveland	14-3	Diamond	McAllister
3	8	6x, last 9-3-16	Chicago-AL	11-3	Santiago	Shields
4	11	8-5-77	Cleveland	14-10	Zahn	Monge
	10	4-30-85	at Detroit	11-2	Butcher	Wilcox
	10	6-28-92	at Oakland	10-2	S. Erickson	Campbell
5	11	5-20-94	Boston	21-2	Pulido	Hesketh
6	9	7-31-88	at Cleveland	12-4	Toliver	Farrell
		9-14-04	Chicago-AL	10-2	Santana	Garcia
		8-22-14	Detroit	20-6	Pressly	Ray
7	10	6-4-02	Cleveland	23-2	Reed	Drese
8	9	9-11-66	Baltimore	11-6	Worthington	S. Miller
		8-3-14	at Chicago-AL	16-3	Gibson	Guerra
9	7	9-3-73	at Kansas City	11-5	B. Campbell	Garber
		5-6-78	at Baltimore	8-7	Thayer	Stanhouse
		7-10-15	Detroit	8-6	May	Soria
10	11	6-21-69	at Oakland	14-4	Grzenda	Lindblad
11	6	8-5-62	at Detroit	8-3	Kaat	Nischwitz
		9-1-70	at Milwaukee	7-1	Kaat	Bolin
12	4	8-14-93(1)	at Oakland	5-1	Casian	Honeycutt
13	5	5-19-64	at New York-AL	7-2	Roland	Reniff
14	4	8-10-05	at Seattle	7-3	Nathan	Nelson
15	4	6-6-73	at Cleveland	7-3	Corbin	Johnson
16	5	8-16-05	at Chicago-AL	9-4	Romero	Adkins
18	4	7-19-69	at Seattle	11-7	Perry	Gelnar
22	1	8-31-93	Cleveland	5-4	Merriman	Grimsley



@SANOMIGUEL

MIGUEL SANO

HEIGHT/WEIGHT: 6-4/262 BATS/THROWS: R/R

BORN: 5/11/93 in San Pedro de Macoris, DR

OPENING DAY AGE: 23

RESIDES: San Pedro de Macoris, DR

ACQUIRED: Signed as an undrafted free agent, 10/9/09

M.L. SERVICE: 1 year, 95 days
CONTRACT STATUS: Signed thru 2017



INFIELDER

22

PERSONAL: Miguel Angel (Jean) Sano (pronounced sah-NO)... signed as a 16-year-old from San Pedro de Macoris, Dominican Republic October 9, 2009...was one of the subjects of the 2011 "Ballplayer: Pelotero" documentary.

CAREER HIGHLIGHTS: Has hit 123 home runs between four levels of the Twins organization over his last four seasons, averaging 31 per season...2015 Calvin R. Griffin Award winner for Most Valuable Twin and Bill Boni Award for Twins Outstanding Rookie...finished third in the AL Rookie of the Year voting in 2015...named AL Rookie of the Month for August in 2015...named Southern League All-Star in 2015...missed entire 2014 season due to "Tommy John" surgery on right elbow...ranked second best prospect in Twins system by Baseball America entering both 2015 and '14, and number one

20	16 SINGLE-GAME	HIGH	S				
Hits: 3, 5x, last 9/4 vs. (IR: 2, 8	8/7 at	TB			
RBI: 4, 8/7 at TB Hit-Streak: 10, 7/5-19		38: 38: 1, 5	5/14 a	t CLE			
CAR	EER SINGLE-GAN	NE HIG	HS				
Hits: 3, 8x, last 9/4/16 v	s. CWS H	R: 2, 2	x, last	8/7/1	6 at T	В	
RBI: 6, 8/12/15 vs. TEX	G	S:					
Hit-Streak: 10, 7/5-19/1	S	B : 1, 2	x, last	5/14/	16 at	CLE	
WALK-OFF HITS		MULT	TI-HO	MER G	AMES	3	
4/26/16 vs. CLE (1B) 8/7/16 at TB		8	/12/1	5 vs. TI	EX		

prospect in Twins system entering both 2012 and '13...signed by Twins as shortstop but was primarily third baseman in minor leagues (since 2012).

2016:

- * Made Twins Opening Day roster for first time in career and was Opening Day rightfielder, batting third April 4 at Baltimore.
- Suffered first career ejection April 10 at Kansas City, arguing balls and strikes with home plate umpire John Hirschbeck.
- * Homered in four straight games May 25-29, one game short of the Twins record.
- Placed on 15-day disabled list June 1 with a left hamstring strain, an injury he suffered running to first base the previous night in Oakland.
- Reinstated from disabled list July 1.
- # Hit safely in career-high 10 straight games July 5-19.
- Recorded second career two-homer game August 7 at Tampa Bay; set season-high with four RBI.
- Reached 20 homers for first time in career August 12 vs. Kansas City.
- * Set Twins single-season record for strikeouts (178), which also tied for fourth in the AL.
- * Set career-highs in games (116), home runs (25), RBI (66), doubles (22), walks (54) and runs (57).
- Ranked second on club in home runs and RBI, third in runs, and tied for third in doubles.

2015: Optioned from Twins spring training to Double-A Chattanooga March 16...hit fifth career grand slam April 17 vs. Birmingham...hit .159 (10-for-63) in 18 April games, .303 (30-for-99) in 26 May games and .329 (26-for-79) in 22 June games, all with Chattanooga...named Twins minor league Player of the Week May 17, hitting .379 (11-for-29) with four doubles, three home runs, eight RBI, three walks and a .438 on-base percentage...named Southern League All-Star and started at third base, batting fourth for the North Division, going 2-for-5 with a double, RBI and a run...recalled from Double-A Chattanooga July 2...recorded first major league hit July 2 at Kansas City, hitting an infield single off Greg Holland...recorded first career RBI July 3 at Kansas City with a single...hit safely in first seven career games, marking the third longest for a Twin to start career...also walked six times in first seven games, tying him with Danny Ardoin for second most walks in club history in his first seven games...hit first career home run July 7 vs. Baltimore, a two-run shot off Kevin Gausman...missed two games in late July with a sprained right ankle...hit safely in season-high eight straight games twice: July 24-August 1 and September 13-20...recorded first career two-homer game August 12 vs. Texas, including six RBI, tying Twins single-game record for a rookie (Tony Oliva - 1964 and Oswaldo Arcia - 2013)...homered August 25 at Tampa Bay becoming the first player age 22-or-younger with 12 home runs within his first 45 career games since Adam Dunn (2001)...joined Orlando Cepeda (1958) and Albert Pujols (2001) as the only players that young with 12 home runs and 37 RBI in first 45 games (ESPN Stats & Info)...named AL Rookie of the Month for August after hitting .278 (27-for-97) with seven doubles, nine home runs and 26 RBI...led all AL rookies in home runs, RBI and slugging percentage (.629) in August...nine home runs tied for second most all-time among Twins rookies in any month: Jimmie Hall had 13 in August of 1963 and Tony Oliva had nine in May of 1964...hit game-winning solo home run in 12th inning September 9 at Kansas City, giving Twins a 3-2 victory...according to Elias, he became just the second rookie in the last 27 seasons (1989-2015) to hit a pinch-hit game-winning home run in the 12th inning-or-later (Lyle Overbay - 2003 and Mark Parent -1988)...combined to hit .271 (141-for-520) with 35 doubles, 33 home runs, 100 RBI and 91 walks in 146 games between Chattanooga and Minnesota...finished eighth on Twins all-time list in home runs (18) for rookies and most since Marty Cordova hit 24 in 1995; his 53 walks ranked 10th...ranked second among AL rookies in home runs and

fifth in baseball...ranked third in RBI (52) among AL rookies...among rookies with 200 at-bats, he ranked first in on-base percentage (.385) and slugging percentage (.530)...given Calvin R. Griffith Award for Most Valuable Twin and Bill Boni Award for Twins Outstanding Rookie, both awards voted on by the Twin Cities Chapter of the BBWAA...became second Twins rookie to ever win Calvin R. Griffith Award, the other being Tony Oliva in 1964...finished third in the AL Rookie of the Year voting with 20 voting points (all 3rd place votes), behind Carlos Correa (124 points) and Francisco Lindor (109 points)...named third baseman on MiLB.com Twins organizational All-Star team...named designated hitter on Topps MLB All-Star Rookie Team...ranked top prospect in Southern League by Baseball America (one spot in front of teammate Byron Buxton).

2014: Missed entire season due to "Tommy John" surgery on right elbow...surgery performed by Dr. David Altchek March 12...added to Twins 40-man roster November 20...ranked second best prospect in Twins system and best power hitter by Baseball America entering 2015...named 11th best prospect in baseball by MLB.com entering 2015.

2013: Started season with Single-A Ft. Myers and hit .368 (35-for-95) with seven doubles, nine home runs and 24 RBI in 25 April games...hit third career grand slam April 16 vs. Palm Beach...selected to play for the World Team in the SiriusXM All-Star Futures Game at Citi Field in New York, started at third base and batted fourth, going 0-for-2 with a walk...named Florida State League midseason All-Star; did not play due to promotion to Double-A New Britain June 10...ranked third best prospect in baseball at midseason by Baseball America, behind Byron Buxton and St. Louis' Oscar Taveras...named Eastern League Player of the Week August 12, hitting .417 (10-for-24) with four doubles, three home runs, 10 RBI and five runs scored in six games for the Rock Cats...recorded four multi-homer games, all coming after June 8, one with Ft. Myers and three with New Britain...combined to hit .280 (123-for-439) with 30 doubles, five triples, 35 home runs, 103 RBI, 86 runs scored, 65 walks and 11 stolen bases in 123 games between both levels...ranked third among all minor leaguers in home runs (35), second in slugging percentage (.610) and OPS (.992), tied for second in extra-base hits (70), sixth in total bases (268), and tied for seventh in RBI (103)...his 35 home runs were tied for sixth most ever for a Twins minor leaguer (since 1961) and most since Stan Holmes hit 37 for Single-A Visalia in 1983...named third baseman on MiLB.com ranked second best prospect and best power hitter in the Twins system by Baseball America entering 2014.

2012: Spent season with Single-A Beloit...hit first career grand slam April 6 vs. Peoria...named Twins minor league Player of the Month for April, hitting .276 (24-for-87) with five doubles, six home runs, 21 RBI and 17 runs scored...named Twins minor league Player of the Week May 4, hitting .500 (10-for-20) with two home runs and nine RBI...named Midwest League Player of the Week August 20...named Midwest League All-Star Game selection...led Midwest League in home runs (28), RBI (100) and total bases (238), and second in walks (80)...named Midwest League Prospect of the Year, Midwest League Mid- and Postseason All-Star...Baseball America Second-Team minor league All-Star...named Baseball America Low Class-A All-Star..ranked second best prospect in the Midwest League by Baseball America...named third baseman on MiLB.com's Twins organizational All-Star team...named top prospect in Twins organization by Baseball America entering 2013, ninth best prospect in baseball by Baseball America and 12th best prospect in baseball by MLB.com.

2011: Spent season with Rookie Elizabethton...named Twins minor league Player of the Week July 8...recorded first career multi-homer game July 19 vs. Bristol (3 on the season)...Appalachian League Player of the Week August 1-7 and August 29-September 5...named Appalachian League Postseason All-Star and Baseball America rookie All-Star...ranked top prospect in Appalachian League by Baseball America...named top prospect in Twins organization by Baseball America entering 2012, 18th best prospect in baseball by Baseball America and 23rd best prospect in baseball by Bultand America and 23rd best prospect in baseball by Baseball Baseb


2010: Began professional career with DSL Twins...homered in first career at-bat, hitting a solo home run in the first inning vs. DSL White Sox... named Twins minor league Player of the Week August 27...led team in average (.344), on-base percentage (.463) and slugging percentage (.547)... transferred to GCL Twins July 5...finished second on club in doubles (14) and slugging percentage (.466)...ranked second best prospect in Gulf Coast League by Baseball America...ranked third best prospect and best power hitter in the Twins organization by Baseball America...ranked 60th best prospect in baseball by Baseball America entering 2011...named to Milb.com's Twins organizational All-Star team.

2009: Ranked as the Twins fourth best prospect and 94th best in baseball by Baseball America entering the 2010 season.

PROFESSIONAL: Signed by Twins as undrafted free agent October 9, 2009; signed by Twins scout Fred Guerrero.

						SA	NO'S	PLAY	NG R	ECORD									
YEAR	CLUB	AVG	G	AB	R	Н	2B	3B	HR	RBI	SH	SF	НВ	BB	SO	SB	CS	OBP	OPS
2010	DSL Twins	.344	20	64	11	22	2	1	3	10	0	1	1	14	17	2	1	.463	1.009
	GCL Twins	.291	41	148	23	43	14	0	4	19	1	-1	1	10	43	2	2	.338	.804
2011	Elizabethton	.292	66	267	58	78	18	7	20	59	0	1	2	23	77	5	4	.352	.988
2012	Beloit	.258	129	457	75	118	28	4	28	100	0	8	8	80	144	8	3	.373	.893
2013	Ft. Myers	.330	56	206	51	68	15	2	16	48	0	2	6	29	61	9	2	.424	1.079
	New Britain	.236	67	233	35	55	15	3	19	55	0	3	4	36	81	2	1	.344	.915
2014							D	ID NO	PLAY	- INJUR	RED			8 9					
2015	Chattanooga	.274	66	241	55	66	18	1	15	48	0	4	3	38	68	5	1	.374	.918
	MINNESOTA	.269	80	279	46	75	17	1	18	52	0	2	1	53	119	1	1	.385	.916
2016	Rochester	.160	8	25	3	4	1	0	2	2	0	0	0	5	10	0	0	.300	.740
	MINNESOTA	.236	116	437	57	103	22	. 1	25	66	0	3	1	54	178	-1	0	.319	.781
Minor	League Totals	.277	453	1641	311	454	111	18	107	341	1	20	25	235	501	33	14	.372	.934
Major	League Totals	.249	196	716	103	178	39	2	43	118	0	5	2	107	297	2	1	.346	.835

		9	ANO'S CAREE	R FIELDING R	ECORD			
POSITION	PCT	G	PO	Α	E	TC	DP	PB
Third Base	.910	51	43	109	15	167	10	
Outfield	.962	38	75	0	3	78	0	
First Base	1.000	2	2	0	0	2	0	
Totals	.927	91	120	109	18	247	10	uculto <u>ut</u> (I).



@DANNYSANTANA39

DANNY SANTANA

HEIGHT/WEIGHT: 5-11/185 BATS/THROWS: S/R

BORN: 11/7/90 in Monte Plata, DR

OPENING DAY AGE: 26
RESIDES: Monte Plata. DR

ACQUIRED: Signed as an undrafted free agent, 12/6/07

M.L. SERVICE: 2 years, 111 days
CONTRACT STATUS: Signed thru 2017



OUTFIELDER / INFIELDER

39

HR: 1, 2x, last 6/26 at NYY

HR: 1. 9x. last 6/26/16 at NYY

SB: 2, 3x, last 5/19/16 vs. TOR

MULTI-HOMER GAMES

SB: 2, 5/19 vs. TOR

2016 SINGLE-GAME HIGHS

CAREER SINGLE-GAME HIGHS

GS- -

65---

PERSONAL: Daniel Ernesto Santana...wife, Johanny...daughter, Jazlin Daniella (10/25/13)...signed as 17-year-old from Monte Plata, Dominican Republic...is the youngest of four children, two brothers, Deivi and Danilo, and one sister, Rossy.

CAREER HIGHLIGHTS: Named AL Co-Player of the Week with Trevor Plouffe in August of 2014...2014 Bill Boni Award winner for Twins Most Outstanding Rookie...named ninth best prospect in the Twins system by Baseball America entering 2014 and '13...finished seventh in the 2014 AL Rookie of the Year voting.

2010.

- Made Twins Opening Day roster for second consecutive season.
- Placed on 15-day disabled list with a right hamstring strain April 9...played three games on rehab assignment with Single-A Ft. Myers and reinstated April 25.

Hits: 3, 4x, last 8/2 at CLE

RBI: 2, 5/21 vs. TOR

Hit-Streak: 7, 7/27-8/6

Hits: 5, 8/3/14 at CWS

RBI: 5, 6/7/14 vs. HOU

Hit-Streak: 10, 8/17-26/14

WALK-OFF HITS

5/27/14 vs. TEX (E*)

- Recorded season-high three hits four times: April 26 vs. Cleveland, April 27 vs. Cleveland, July 6 vs. Oakland and August 2 at Cleveland.
- Placed on 15-day disabled list with a left hamstring strain May 30...played three games on rehab assignment with Triple-A Rochester and reinstated June 17.
- Placed on 15-day disabled list for final time with a left shoulder AC joint sprain August 28...transferred to 60-day disabled list September 6 and did not play again.
- Ranked third on the club in stolen bases (12).
- # Hit .265 (49-for-185) with 12 extra-base hits as left-handed batter and .146 (7-for-48) with two extra-base hits as right-handed batter.
- Played 40 games (39 starts) in centerfield, 17 games (15 starts) in leftfield, six games (5 starts) in rightfield, three games (2 starts) at shortstop, three games (no starts) at second base and one game (1 start) at third base.

2015: Made Twins Opening Day roster for first time in career and was Opening Day shortstop and leadoff hitter April 6 at Detroit...hit .218 (39-for-179) with seven doubles, three triples, 11 RBI and two walks in 49 games and was optioned to Triple-A Rochester June 7...set season-high with four hits for Red Wings June 10 vs. Indianapolis...hit .308 (20-for-65) with six doubles and three triples in 15 games for the Wings and was recalled June 26 when the Twins placed Byron Buxton on disabled list...hit .217 (15-for-69) in 24 games for the Twins and was optioned back to Rochester July 31 when the Twins acquired Kevin Jepsen...hit .322 (49-for-152) at Rochester, including an average of .403 (27-for-67) in his final 15 games and .577 (15-for-26) in his final six; recalled by Minnesota September 1 as part of September additions...used primarily as pinch-runner and pinch-hitter for Twins in September...hit .254 (105-for-413) with 20 doubles, nine triples, 36 RBI and 54 runs scored in 126 games between Rochester and Minnesota combined.

2014: Optioned to Triple-A Rochester from Twins spring training March 16...hit 351 (13-for-37) with three doubles, four RBI and eight runs scored in final nine games for Red Wings April 20-May 1...recalled from Triple-A Rochester May 3 as the Twins placed Aaron Hicks on the 7-day Dt the previous day...made major league debut May 5 at Cleveland as pinch runner; later recorded first major league hit, singling off Cody Allen... recorded first career RBI May 7 vs. Cleveland; later in game hit first career double, off John Axford...was final batter in Twins walk-off win May 27 vs. Fexas, hitting the ball back to Joakim Soria, who bobbled the ball and committed the error allowing Eduardo Nunez to score the winning run in the bottom of the ninth...hit first career leadoff home run June 9 at Toronto off R.A. Dickey...placed on the 15-day disabled list June 27 with a deep bone bruise in left knee, an injury suffered running the bases June 25 at Los Angeles-AL; returned from rehab assignment and reinstated from the DL July 18...hit second career leadoff home run July 31 at Kansas City off Yordano Ventura...recorded five-hit game August 3 at Chicago-AL, becoming the fourth rookie in club history with five hits in a game, the previous being Zoilo Versalles (May 27, 1961 at Washington), Rod Carew (May 8, 1967 vs. Washington) and Tim Teufel (September 16, 1983 vs. Toronto)...was one of five rookies in baseball with a five-hit game on the season...recorded third four-hit game August 13 at Houston, his third leadoff four-hit game in just his 61st career game, the fastest for a leadoff hitter to three four-hit games since Ichiro Suzuki in his first 36 games of 2001; also fastest for a rookie in any spot in his order in his first 61 games since Kirby Puckett had 85 in 1984...named AL co-Player of the Week with Trevor Plouffe for the period ending August 24th, the first of his career...led baseball in hits (14) and was tied for first in triples (2) and total bases (23); also tied for third in the league in runs scored

(7) and was 10th in slugging percentage (.622)...recorded 41 hits in August; paired with Kennys Vargas' 38, totaling 79, it was the second most in Twins history for two rookies in one month, trailing only Bernie Allen (44) and Rich Rollins (40), who combined for 84 in August of 1962...hit .313 (41-for-131) with five doubles, four triples, three home runs, 14 RBI and 23 runs scored in 29 August games; tied with Victor Martinez (Detroit) for most hits in baseball during the month and third in runs scored...among all rookies in baseball in August, he ranked first in hits, tied for first in triples, second in runs scored, fifth in batting average, and tied for sixth in RBL...hit safely in 17 straight home games (with an at-bat) August 17-September 19, hitting .400 (32-for-80), the longest for a Twin since Marty Cordova in 1996...also the third-highest home hit-streak in baseball for the season (Denard Span, WAS - 22 and Michael Brantley, CLE - 19)...hit .337 (31-for-92) with 10 doubles in 23 September games: 10 doubles led all rookies in baseball for the month and his batting average ranked second...led all rookies in baseball post-All-Star break in runs scored (51), hits (85), doubles (17), second in triples (7), third in batting average (.314), and tied for fifth in RBI (24)...recorded eight bunt hits, fourth most in the AL and tied for seventh most in baseball...finished tied for third on Twins all-time rookie list in triples (7), tied for fourth in doubles (27) and tied for sixth in stolen bases (20)...129 hits were most for Twins rookie since 2001 (Luis Rivas - 150), 27 doubles most since 1995 (Marty Cordova - 27), 44 extra-base hits most since 1995 (Cordova - 55), seven triples most since 1979 (John Castino - 8) and 38 multi-hit games tied for most since 2001 (Rivas - 38)...hit .412 (54-for-131) in day games, the best in Twins history, best in baseball and highest since Barry Bonds hit .475 in day games in 2004...hit .301 (37-for-123) against left-handed pitching and .326 (92-for-282) off right-handed pitching...hit .307 (61-for-199) at home and .330 (68-for-206) on the road, the highest among all rookies in baseball...hit .333 (32-for-96) with runners in scoring position and .317 (13-for-41) with RISP and two outs...played 69 games in centerfield (62 starts) and 34 games at shortstop (31 starts); committed four errors in center and two at short...given the Bill Boni Award for Twins Most Outstanding Rookie voted on by the Twin Cities Chapter of the BBWAA.

2013: Participated in his first Twins major league spring training; optioned March 11...spent season with Double-A New Britain...named Twins minor league Player of the Week August 23, hitting. 429 (12-for-28) with one double, one home run, five RBI and four runs scored in seven games... played 125 games at shortstop, committing 32 errors...ranked third in the Eastern League and second among all Twins minor leaguers in stolen bases (30)...tied for second among Twins minor leaguers in triples (10)...hit .323 (51-for-158) with 14 extra-base hits off left-handed pitching and .286 (109-for-381) with 20 extra-base hits off right-handers...named Eastern League Postseason All-Star...named utility player on MiLB.com Twins organizational All-Star team...named ninth best prospect and best defensive infielder in the Twins system by Baseball America entering 2014.

2012: Spent season with Single-A Ft. Myers, hitting .556 (10-for-18) in first four games...named Twins minor league Player of the Week May 11, batting .414 (12-for-29) with one double, one home run, three RBI and eight runs scored in five games...named Florida State League All-Star Game selection...ranked third in the Twins entire organization in triples (9), fifth in hits (145), tied for eighth in stolen bases (17), and 10th in runs scored (70)...played 85 games at shortstop, 32 games at second base and two games in the outfield, committing 26 errors, which ranked third in the Twins organization...named shortstop on the MiLB.com Twins organizational All-Star team...ranked ninth best prospect in the Twins organization by Baseball America entering the 2013 season...added to Twins 40-man roster in November.

2011: Spent entire season with Single-A Beloit...led the Twins organization in errors, committing 28.

2010: Split season between Rookie Elizabethton and Single-A Beloit...named 20th best prospect in the Twins organization by Baseball America entering 2011.


2009: Spent entire season with GCL Twins...named Twins minor league Player of the Week August 8, batting .429 (9-for-21) with seven runs, 11 RBI, two home runs and one double in five games...led team in at-bats (70), runs (30), RBI (25) and stolen bases (12)...ranked 25th best prospect in Twins organization by Baseball America entering 2010 season.

2008: Spent first season with DSL Twins and led team and was second in DSL in triples (10).

PROFESSIONAL: Signed by Twins as undrafted free agent December 6, 2007; signed by scout Fred Guerrero.

						SAN	TANA'	S PLA	YING	RECO	RD								
YEAR	CLUB	AVG	G	AB	R	H	2B	3B	HR	RBI	SH	SF	HB	BB	SO	SB	CS	OBP	OPS
2008	DSL Twins	.274	51	190	37	52	6	10	1	27	3	4	2	20	38	15	4	.343	.769
2009	GCL Twins	.265	44	170	30	45	7	5	3	25	3	2	2	8	27	12	1	.302	.720
2010	Elizabethton	.264	30	140	23	37	8	1	4	16	0	0	- 1	3	30	5	4	.285	.706
	Beloit	.238	40	130	14	31	4	3	0	-11	2	2	3	7	40	10	4	.289	.604
2011	Beloit	.247	104	365	55	90	15	5	7	41	10	5	4	25	98	24	15	.298	.671
2012	Ft. Myers	.286	121	507	70	145	21	9	8	60	3	3	5	29	77	17	11	.329	.739
2013	New Britain	.297	131	539	66	160	22	10	2	45	11	5	8	24	94	30	13	.333	.719
2014	Rochester	.268	24	97	15	26	7	2	0	. 7	2	0	0	6	28	4	1	.311	.692
	Ft. Myers	.000	3	11	0	0	0	0	0	0	0	0	0	1	3	1	0	.083	.083
	MINNESOTA	.319	101	405	70	129	27	7	7	40	2	1	3	19	98	20	4	.353	.824
2015	Rochester	.322	35	152	24	49	10	4	3	15	1	2	0	7	25	6	3	.348	.848
	MINNESOTA	.215	91	261	30	56	10	5	0	21	7	0	3	6	68	8	4	.241	.532
2016	Rochester	.364	3	11	3	4	0	0	0	0	0	0	0	0	2	1	0	.364	.727
	Ft. Myers	.200	3	10	2	2	0	0	1	1	0	0	0	0	2	1	0	.200	.700
	MINNESOTA	.240	75	233	29	56	10	2	2	14	1	1	1	12	55	12	9	.279	.606
Minor	League Totals	.276	589	2322	339	641	100	49	29	248	35	23	25	130	464	126	56	.318	.717
Major	League Totals	.268	267	899	129	241	47	14	9	75	10	2	7	37	221	40	17	.302	.683

		SAI	ITANA'S CAR	EER FIELDING	RECORD			
POSITION	PCT	G	PO	A	E D	TC	DP	PB
Outfield	.978	135	311	7	7	325	1	010 E
Shortstop	.958	103	151	264	18	433	63	_
Second Base		3	0	0	0	0	0	
Third Base	.833	1	1	4	1	6	0	—
Totals	.966	242	463	275	26	764	64	W



ERVIN SANTANA

HEIGHT/WEIGHT: 6-2/175 BATS/THROWS: R/R

BORN: 12/12/82 in San Cristobal, DR

OPENING DAY AGE: 34
RESIDES: San Cristobal, DR

ACQUIRED: Signed as a free agent, 12/13/14

M.L. SERVICE: 11 years, 104 days CONTRACT STATUS: Signed thru 2018



RIGHT-HANDED PITCHER

54



@ERVINSANTANA_54

PERSONAL: Ervin Ramon Santana...wife, Amy...son, Jonathan, and daughter, Sofia...enjoys teaching young children baseball fundamentals and has been active in Angels and Royals baseball clinics...changed name from Johan in 2003.

CAREER HIGHLIGHTS: Given 2016 Joseph W. Haynes Award for Twins Pitcher of the Year...completed 2016 with second most major league service time among Twins (11 years, 104 days), trailing only Joe Mauer (13 years)...Twins mark his fourth organization (Los Angeles-AL, 2005-12; Kansas City, 2013; and Atlanta, 2014)...has 15 career complete games since 2008, ninth among actives during span...threw no-hitter July 27, 2011 at Cleveland.

2016 SINGLE-GAME HIGHS

IP: 9.0, 2x, last 7/26 vs. ATL

SO: 10, 8/21 at KC

Walks: 5, 8/27 at TOR

CG: 2, last 7/26 vs. ATL

Low-Hit: 2, 7/6 vs. OAK

CAREER SINGLE-GAME HIGHS

IP: 9.0, 15x, last 7/26/16 vs. ATL S0: 11, 5x, last 9/5/15 at HOU Win-Streak: 7, 6/6-7/20/06 Walks: 8, 7/20/06 at KC CG: 16, last 7/26/16 vs. ATL Low-Hit: 0, 7/27/11 at CLE

allowing an unearned run and a walk with 10 strikeouts; named Co-AL Player of the Week...ranks seventh on Angels all-time list in wins (96), innings pitched (1,475.2) and strikeouts (1,167)...named AL All-Star in 2008 with Angels and finished sixth in AL Cy Young voting...has recorded double-digit wins in six different seasons (12 in '05, 16 in '06, 16 in '08, 17 in '10, 11 in '11 and 14 in '14)...has pitched 200.0-plus innings in five seasons (204.0 in '06, 219.0 in '08, 222.2 in '10, 228.2 in '11 and 211.0 in '13); finished among top seven in AL in innings pitched in three different seasons (34 in '06, 35 in '10, 35 in '10, 33 in '11, 30 in '12, 32 in '13, 31 in '14 and 30 in '16) and in six of last seven.

2016:

- Was Twins Opening Day starter, the first of his career...made start April 4 at Baltimore but pitched just 2.0 innings due to a one hour and 10 minute rain delay after the second inning.
- Eclipsed the 2,000 career innings pitched mark April 14 vs. Chicago-AL...became just the sixth Dominican-born pitcher to do so, joining Juan Marichal, Bartolo Colon, Pedro Martinez, Pedro Astacio and Joaquin Andujar.
- Placed on 15-day disabled list April 26 with a lower back strain; reinstated May 6.
- * Pitched eighth career complete game shutout July 6 vs. Oakland, allowing two hits, no walks with eight strikeouts.
- # Had second complete game of the season and 16th of career July 26 vs. Atlanta; suffered the loss, allowing two runs on seven hits in a Twins 2-0 defeat.
- Finished July with a 1.90 ERA (42.2 IP, 9 ER) in six starts; tied for first in the AL in innings pitched for the month and sixth in ERA.
- Recorded season-high 10 strikeouts August 21 at Kansas City (7.0 IP), 17th career game with double-digit strikeouts.
- Pitched 6.0-plus innings in 20 starts, 7.0-plus in 10 starts and 8.0-plus in three starts; recorded 17 quality starts.
- Posted 2.65 ERA (88.1 IP, 26 ER) post-All-Star break, lowest for a Twin since Johan Santana's 2.54 ERA in 2006 (minimum 80 innings pitched).
- Posted a 3.38 ERA, the second lowest of career (3.24 in 2013); along with 181.1 innings pitched, he became first Twin since Johan Santana (2007, 3.33 ERA, 219.0 IP) with an ERA as low with as many innings pitched.
- Made 30-plus starts for eighth time in career and reached 180.0-plus innings for the seventh time.
- * Ranked 10th in AL in ERA (3.38).
- Ranked first on Twins staff in innings pitched (181.1), starts (30) and strikeouts (149), and second in wins (7).
- e Given 2016 Joseph W. Haynes Award for Twins Pitcher of the Year, as voted on by the Twin Cities Chapter of the BBWAA.

2015: Placed on Restricted List for violation of Major League Baseball's Joint Drug Prevention and Treatment Program and missed Twins first 80 games...made three starts for Rochester June 20-30, going 3-0, 1.74 ERA (20.2 IP, 4 ER)...made Twins debut July 5 at Kansas City, allowing two runs on three hits in 8.0 innings pitched with three walks and eight strikeouts, the eight strikeouts were tied for second most ever for a pitcher in his Twins debut (Boof Bonser - 8 in 2006 and Camilo Pascual - 12 in 1961)...earned first win as Twin July 17 at Oakland, tossing 7.2 shutout innings with five hits allowed and one walk...posted 15.2 scoreless inning streak July 17-23, the third longest for a Twins starter on the season...recorded consecutive double-digit strikeouts totals with 10 August 30 vs. Houston (7.0 IP) and tied his career-high with 11 in next start September 5 at Houston (8.0 IP)...marked the 15th and 16th time in career with double-digit strikeouts and second time to do it in consecutive

starts (2014)...first Twin since Francisco Liriano in 2012 to strikeout double-digit batters in consecutive starts...went 5-1, 1.62 ERA (50.0 IP, 9 ER) with 14 walks and 47 strikeouts in final seven starts from August 30-October 2, including a record of 4-0, 1.75 ERA (36.0 IP, 7 ER) with 11 walks and 34 strikeouts in five September starts...ranked fourth in AL in ERA for September, tied for ninth in innings pitched and tied for 10th in strikeouts...went 5-3, 3.64 ERA (64.1 IP, 26 ER) in 10 road starts and 2-2, 4.53 ERA (43.2 IP, 22 ER) in seven home starts.

2014: Spent first season with Atlanta and first in National League after signing with Braves March 12...earned win in first start April 9 vs. New York-NL, tossing 8.0 shutout innings with three hits allowed and no walks...recorded 11 strikeouts in second start April 14 at Philadelphia, 12th time in career with double-digit strikeouts...recorded 10-plus strikeouts in consecutive starts: 10 July 23 vs. Miami and 11 July 28 vs. San Diego (13th and 14th career time with double digits); one of 15 pitchers in NL to do so...went 6-0, 2.98 ERA (45.1 IP, 15 ER) in seven starts July 18-August 18; tied for second longest winning streak of career and one of 12 NL pitchers in 2014 to have six-game win-streak-or-longer...held right-handed batters to a .235 (77-for-328) batting average and left-handers to a .291 (116-for-398) average...went 10-4, 3.75 ERA (103.1 IP, 43 ER) in 16 home starts, tied for second most home wins in NL and tied third most in baseball; 10 home wins tied career-high (10-2 at home in 2006)...pitched over 195.0 innings for sixth time in career and struck out more than 175 batters for third time in career...ranked 12th in the NL in wins (14) and tied for team-lead with Julio Teheran.

2013: Played first and only season with Kansas City after offseason trade...recorded season-high 8.0 innings in two of his first three starts: April 8 vs. Toronto and April 14 vs. Minnesota...named the Royals Pitcher of the Month in April, going 3-1, 2.00 ERA (36.0 IP, 8 ER)...allowed four home runs May 23 vs. Los Angeles-AL, tying career-high...earned 100th career win June 8 vs. Houston...went 2-0, 1.99 ERA (40.2 IP, 9 ER) in six June starts...held opponents to a .207 batting average on road, fourth-best in the AL...posted a 5-3, 1.99 ERA (68.0 IP, 15 ER) in 10 starts against AL Central opponents...his 1.99 ERA and 1.87 opponent batting average within the division were best among pitchers with 10-or-more starts vs. the AL Central...his 0.87 WHIP within the division was second in the league among pitchers with 50.0-plus innings pitched...his run support (3.88) was the sixth-lowest in the AL...walked one batter-or-less in 15 of his 32 starts...ranked ninth in the AL in ERA (3.24), eighth in WHIP (1.14) and opponent batting average (.238), and tied for fourth in quality starts (23)...allowed just 51 walks in 211.0 innings for his lowest walks-per-9.0 innings ratio (2.18) since 2008 (1.93).

2012: Pitched final season with Los Angeles-AL...tossed first career one-hit shutout (7th career shutout) June 16 vs. Arizona, joining Nolan Ryan as the only two Angels that have thrown a no-hitter and a one-hitter with the club; fell seven outs shy of the second perfect game in club history... allowed just 49 hits in 67.0 innings in final 11 starts, the third-fewest in baseball from July 30 through the end of the season (minimum 60.0 IP)...recorded 50th career home victory September 21 vs. Chicago-AL, tying career-high with 11 strikeouts; marked fourth 10-plus strikeout game of 2012 and the 11th of career...posted a 4-10 record, 6.00 ERA in first 19 starts, but was 5-3, 3.76 ERA in final 11 starts...led baseball in home runs allowed (39), one shy of the Angels team record...held right-handed hitters to .213 (68-for-320) average compared to .262 (97-for-370) vs. lefties...made 30-or-more starts for third straight season...traded to Kansas City October 31 in exchange for left-handed pitcher Brandon Sisk.

2011: Pitched no-hitter July 27 at Cleveland, allowing an unearned run and a walk with 10 strikeouts, marking the eighth individual no-hitter in Angels history...following no-hitter, was named Co-AL Player of the Week July 25-31 (with Kansas City's Billy Butler)...tossed complete-game victory August 2 vs. Minnesota, becoming first pitcher since 1991 (Tommy Greene, PHI) to earn a complete game win in first start after a no-hitter...the no-hitter was the first in the history of Cleveland's Progressive Field...was sixth Dominican native to toss a no-no, joining Juan Marichal (1963), Ramon Martinez (1995), Jose Jimenez (1999), Ubaldo Jimenez (2010) and Francisco Liriano (2011)...pitched at least 7.2 innings, allowing one run-or-less in five straight starts July 22-August 12; since 1990, just three other pitchers accomplished that feat: Chris Carpenter (7 in 2005), Roger Clemens (5 in 1997) and John Smoltz (5 in 1992)...set career-bests in ERA (3.38) and innings pitched (228.2) and tied career-high in starts (33)...ranked tied for sixth in AL in starts, tied for fourth in complete games (4), and seventh in innings pitched...tossed 6.0 innings-or-more in each of final 17 starts.

2010: Recorded only 10-plus strikeout game of the year May 25, fanning 10 Blue Jays in a complete game, one of four complete games on season, including one shutout September 21 vs. Texas...tossed 6.0 innings-or-more in 17 of final 19 starts and 28 of 33 starts overall...tossed 7.0 innings-or-more 16 times, going 11-2 in those starts...set career-high in wins (17), tied for the seventh-most wins in the AL...tossed a career-high 222.2 innings...recorded second-best ERA of his career (3.92)...matched career-high with 33 starts on the season (also in 2006, 2011)...21 of 33 outings were quality starts, tied for the eighth in the AL.

2009: Tossed fourth career shutout in Angels division-clinching game September 29 vs. Texas, allowing seven hits and one walk with two strikeouts; became first pitcher to toss a shutout in a division-clinching game since Albie Lopez October 5, 2001 for Arizona...made four relief appearances in the ALCS vs. New York-AL...dealt the loss in Game 2, allowing an unearned run in the 12th inning...earned the victory in Game 3, pitching a scoreless 11th inning...became first pitcher in ALCS history to record a loss and a win in consecutive games in the same series.

2008: Selected to first career All-Star Game, allowing a run in 1.0 inning (5th) in the AL's 4-3, 15-inning win at New York-AL...struck out seven-plus in seven straight starts August 1-September 4, becoming first Angel pitcher to do so since Nolan Ryan in 1978 (seven starts)...ranked second in the AL in strikeouts (214), the most by an Angel since Chuck Finley had 215 in 1996 and most by a right-hander since Nolan Ryan (223) in 1979...among AL leaders, ranked tied for seventh in wins (16), fourth in innings pitched (219.0), second in strikeouts, and fourth in opponent batting average (237).

2007: Finished his first career major league game September 14, when he tossed 3.0 scoreless innings of relief against Chicago-AL...struck out a career high 11 batters on July 3 at Texas, first of two 10-plus strikeout performances of the season (also 10 on September 19 vs. Tampa Bay)... ranked third on the Angels staff in strikeouts (126).

2006: Completed first full major league season...became fifth pitcher in Angels history with at least 12 wins in both rookie and sophomore seasons (12-8 in 2005 & 12-5 in 2006)...ranked tied for eighth in wins in the AL, ninth in winning percentage (.667), second in opponent batting average (.241) and third in home ERA (3.02).

2005: Made major league debut May 17 at Cleveland, allowing six runs on eight hits in 4.0 innings and was dealt the loss...recorded first career major league win with five-hit complete game shutout May 23 vs. Chicago-AL, allowing five hits and one walk with seven strikeouts; became youngest Angel to throw complete game shutout (22 years, 4 months, 13 days) since Jim Abbott (21 years, 7 months, 25 days) May 17, 1989 vs. Boston...was pitcher of record in Game 5 ALDS clincher vs. New York-AL, allowing three runs on five hits in 5.1 innings pitched; became sixth rookie to win decisive postseason series game and third to accomplish feat in previous 20 years (John Lackey - 2002 World Series vs. San Francisco & Jaret Wright - 1997 ALDS vs. New York-AL).

2004: Made just eight starts for Double-A Arkansas (Los Angeles-AL) before suffering a strained right elbow July 15, missing the remainder of the season.

2003: Started season at Single-A Rancho Cucamonga (Los Angeles-AL) and led California League in ERA (2.53) and average against (.212), and ranked second in strikeouts-per-9.0 innings (9.39) and in runners-per-9.0 innings (10.57)...named the California League Pitcher of the Year and a California League All-Star...named by Baseball America as a High-A All-Star.

2002: Spent entire season with Single-A Cedar Rapids (Los Angeles-AL), going 14-8, 4.16 ERA (147.0 IP, 68 ER) in 27 starts.

2001: Split season between AZL Angels and Single-A Provo, going 5-3, 4.31 ERA (77.1 IP, 37 ER) in 14 games (13 starts).

PROFESSIONAL: Signed by Los Angeles-AL as undrafted free agent September 2, 2000; signed by Los Angeles-AL scout Clay Daniel.

						SANT	'ANA'	S PI	TCHINE	REC	ORD								
YEAR	CLUB	W-L	ERA	G	GS	CG	SH	SV	IP	Н	R	ER	HR	НВ	BB	SO	WP	K/9	BAA
2001	AZL Angels	3-2	3.22	10	9	1	1	0	58.2	40	27	21	0	2	35	69	8	10.6	.184
	Provo	2-1	7.71	4	4	0	0	0	18.2	19	17	16	1	2	12	22	3	10.6	.247
2002	Cedar Rapids	14-8	4.16	27	27	0	0	0	147.0	133	75	68	10	6	48	146	9	8.9	.240
2003	Rancho Cucamor	nga 10-2	2.53	20	20	1	0	0	124.2	98	44	35	9	7	36	130	14	9.4	.212
	Arkansas	1-1	3.94	6	6	0	0	0	29.2	23	15	13	4	3	12	23	1	7.0	.211
2004	Arkansas	2-1	3.30	8	8	0	0	0	43.2	41	19	16	3	4	18	48	5	9.9	.247
2005	Arkansas	5-1	2.31	7	7	0	0	0	39.0	34	12	10	2	2	15	32	1	7.4	.234
	Salt Lake	1-0	4.19	3	3	0	0	0	19.1	19	11	9	2	2	2	17	0	7.9	.260
	LOS ANGELES-AL	12-8	4.65	23	23	1	1	0	133.2	139	73	69	17	8	47	99	4	6.7	.266
2006	LOS ANGELES-AL	16-8	4.28	33	33	0	0	0	204.0	181	106	97	21	- 11	70	141	10	6.2	.241
2007	Salt Lake	2-1	5.01	5	5	0	0	0	32.1	39	19	18	4	3	10	32	1	8.9	.305
2007	LOS ANGELES-AL	7-14	5.76	28	26	0	0	0	150.0	174	103	96	26	8	58	126	7	7.6	.288
2008	LOS ANGELES-AL	16-7	3.49	32	32	2	1	0	219.0	198	89	85	23	8	47	214	5	8.8	.237
2009	Rancho Cucamor		5.79	1	1	0	0	0	4.2	4	3	3	2	0	0	3	0	5.8	.222
2003	Salt Lake		3.60			0	0	0	5.0	3	2	2	2	1		4		7.2	.158
		1-0		1	1										1	4	1		
	AZL Angels	0-0	0.00	1	1	0	0	0	3.1	3	0	0	0	0	0	107	0	18.9	.231
	LOS ANGELES-AL	8-8	5.03	24	23	2	2	0	139.2	159	83	78	24	10	47	107	4	6.9	.288
2010	LOS ANGELES-AL		3.92	33	33	4		0	222.2	221	104	97	27	12	73	169	11	6.8	.259
2011	LOS ANGELES-AL	11-12	3.38	33	33	4	1_	0	228.2	207	95	86	26	8	72	178	10	7.0	.241
2012	LOS ANGELES-AL	9-13	5.16	30	30	1.	1	0	178.0	165	109	102	39	9	61	133	4	6.7	.239
2013	KANSAS CITY	9-10	3.24	32	32	0	0	0	211.0	190	85	76	26	6	51	161	6	6.9	.238
2014	Gwinnett	1-0	8.44	1	1	0	0	0	5.1	8	6	5	1	0	4	3	1	5.4	.333
	ATLANTA	14-10	3.95	31	31	0	0	0	196.0	193	90	86	16	4	63	179	9	8.2	.266
2015	Rochester	3-0	1.74	3	3	0	0	0	20.2	17	4	4	2	1	4	11	2	4.8	.227
	MINNESOTA	7-5	4.00	17	17	0	0	0	108.0	104	50	48	12	4	36	82	3	6.8	.253
2016	MINNESOTA	7-11	3.38	30	30	2	- 1	0	181.1	168	78	68	19	4	53	149	- 11	7.4	.245
Minor	League Totals	45-17	3.59	97	96	2	1	0	552.0	481	254	220	40	33	197	547	46	8.9	.231
Ameri	can League Totals	119-106	4.11	315	312	16	8	0	1976.0	1906	975	902	260	88	615	1559	75	7.1	.252
Nation	nal League Totals	14-10	3.95	31	31	0	0	0	196.0	193	90	86	16	4	63	179	9	8.2	.266
Major	League Totals	133-116	4.09	346	343	16	8	0	2172.0	2099	1065	988	276	92	678	1738	75	7.2	.253
		13.		W.	0.11	COL N. I	10.0	To be less	D DID	DING	2500					994			
					5AN		_	11133	R FIEL	DING							_		
POSIT		PCT	X 100	G			P0		A				888	TC		DP	300		PB
Pitche	10 TO	.963		340	5		166		171		1	3		350		22			-
					SAN	TAU	'S C	Adda	R BAT	TING	RECOR	0							
BATTI	NG		USUL)	AVG	AB	R	Н	21		HR	RBI	SH	SF	НВ	BB	SO	SB	OBP	OPS
Caree		CSTORY	1-3	.118	93	8	- 11		2 0	0	3	10	0	0	2	46	0	.137	.277
Guito				.110	- 344		8.19			PIS:					10			.107	
					SAI	(TAN	1'S A	LL-S	TAR G	AME I	ECOR								
YEAR	HOST	W-L	ERA	G	GS	CG	SH	SV	IP	Н	R	ER	HR	HB	BB	SO	WP	K/9	BAA
2008	New York-AL	0-0	9.00	1	0	0	0	0	1.0	1	1	011	1	0	0	2	0	18.0	.250
		are wife	2.0		PAI	62.618	9e n	mia	ON PE	HEP I	i e e i i	n D	1973			2000		2.37	Code
VEAD	ODDONENT	W-L	ED#	0	GS	CG	SH	SV	UN SE		(ECO)	ER	HR	НВ	n n	co	WP	K/9	DAA
YEAR	OPPONENT New Years Al		ERA	G		_	_			H	R		_		BB	\$0			BAA
2005	New York-AL	1-0	5.06	1	0	0	0	0	5.1	5	3	3	1	1	2	2	0	3.4	.263
2007	Boston	0-0	0.00	1	0	0	0	0	2.0	0	0	0	0	0	0	2	0	9.0	.200
2008	Boston	0-0	8.44	1	1	0	0	0	5.1	8	5	5	1	0	0	3	0	5.1	.255
Divisio	on Series Totals	1-0	5.68	3	1	0	0	0	12.2	13	8	8	2	1	2	1	0	5.0	.255
	MICCOMICO (1000)	11000000			7.117.1	NA'S	CHA	MPIO	NSHIP	SFRIE	S RE	nrn_							
YEAR	OPPONENT	W-L	ERA	G	GS	CG	SH	SV	IP	H	R	ER	HR	НВ	BB	SO	WP	K/9	BAA
2005	Chicago-AL	0-1	10.38	1	1	0	0	0	4.1	3	6	5	2	1	3	2	0	4.1	.188
2009	New York-AL	1-1	1.59	4	0	0	0	0	5.2	5	3	1	0	1	4	5	0	7.9	.250
-	pionship Series To		5.40	5	1	0	0	0	10.0	8	9	6	2	2	7	7	0	6.3	.222
onaill	hiousiih sei ies In	uio I-Z	0.70	U		U	U	U	10.0	0	J	U			- 1	0.00	U	0.0	.444



HECTOR Santiago

HEIGHT/WEIGHT: 6-0/215 BATS/THROWS: R/L BORN: 12/16/87 in Newark, NJ OPENING DAY AGE: 29 RESIDES: Litchfield Park, AZ

ACQUIRED: Trade with Los Angeles-AL. 8/1/16

M.L. SERVICE: 5 years, 16 days CONTRACT STATUS: Signed thru 2017



LEFT-HANDED PITCHER

53

PERSONAL: Hector Felipe Santiago...named Angels nominee for 2015 Roberto Clemente Award in recognition for his positive contributions to the community both on and off the field...hosted numerous "Santiago's Soldiers" at Angel Stadium in the local community...made multiple appearances to visit children at the Children's Hospital of Orange County (CHOC)...participated in Angels Adopt-A-School program, visiting students at Cambridge Elementary School in Orange, as well as making appearances to sign autographs and take photos with fans at Fiesta Angels and the Angels 5K and Fun Run...participated in Angels Fan Cruise in 2015 and 2016 along with teammates Matt Shoemaker, Efren

		20	16 SINGLE-G	AME HI	GHS										
		5 at SEA			s: 6, 7/	30 vs. E	30S								
		8 at CWS		CG: -											
Wii	-Streak	t: 7, 6/15-	7/30	Low-	Hit:										
	CAREER SINGLE-GAME HIGHS														
		last 5/15/		Walk	s : 6, 3x,	last 7/3	0/16 v	s. BOS							
SO	: 10, 3x,	last 4/18/	16 at CWS	CG: -	-				П						
Wi	n-Strea	k : 7, 6/15	-7/30/16	Low-	Hit:										

Navarro and Tyler Skaggs...in January 2013, visited students at St. Rose Elementary School in Newtown, Conn...was White Sox 2013 nominee for the Roberto Clemente Award and Marvin Miller Man of the Year Award...in 2012, sponsored and supported "Santiago's Soldiers," an inner-city young baseball team in Chicago...also participated in White Sox Celebrity Bowling Classic benefiting pediatric cancer research and visited pediatric patients at Lurie Children's Hospital in Chicago...played in Puerto Rican Winter League during 2008-12 off-seasons...participated in 2017 Twins Winter Caravan.

CAREER HIGHLIGHTS: Twins mark third organization (Chicago-AL 2007-13 & Los Angeles-AL 2014-16)...made major league debut July 6, 2011 for White Sox vs. Kansas City with 1.0 scoreless inning of relief...traded to Angels December 10, 2013 with LHP Tyler Skaggs in three-team deal which sent OF Mark Trumbo and RHP A.J. Schugel to Arizona and OF Adam Eaton to Chicago...began 2012 season as White Sox closer...on October 1, 2012 at Cleveland, became second rookie since 2000 to record 10-plus strikeouts while allowing two-or-fewer baserunners in a start (also, Johnny Cueto)...named to All-Star Game with Angels in 2015.

2016:

- Began season with Los Angeles-AL and was club's number three starter.
- Earned first win of season in third start April 18 at Chicago-AL, pitching 7.0 shutout innings with two hits allowed and a season-high 10 strikeouts; tied career-high, third time in career.
- Went 6-0, 1.78 ERA (35.1 IP, 7 ER) with 21 walks and 34 strikeouts in six July starts; led baseball in wins during the month.
- * Set career-high with seven straight wins June 15-July 30, posting a 2.52 ERA (53.2 IP, 15 ER) in that span.
- * Set single-season career-high with 10th win July 30 vs. Boston, allowing two runs on four hits in 5.0 innings pitched.
- Was acquired via trade with Los Angeles-AL August 1, along with right-handed pitcher Alan Busenitz, in exchange for right-handed pitchers Ricky Nolasco and Alex Meyer.
- # Made Twins debut August 4 at Cleveland, allowing four runs on five hits in 5.0 innings pitched and was issued the loss.
- * Made 11 starts for the Twins, going 3-6, 5.58 ERA (61.1 IP, 38 ER) with 22 walks and 37 strikeouts.
- ₱ Led the AL in walks (79).
- Pitched 6.0-plus innings in 16 starts and 7.0-plus in six starts...finished with 13 quality starts, the second most of his career (15 in 2015).
- Went 7-4, 3.40 ERA (92.2 IP, 35 ER) in 16 road starts and 6-6, 6.04 ERA (89.1 IP, 60 ER) in 17 home starts (Target Field and Angel Stadium).
- * Set career-highs in starts (33), innings pitched (182.0), walks (79) and wins (13).

2015: Pitched in 33 games (32 starts) for Angels and compiled a 9-9 record and 3.59 ERA (180.2 IP, 72 ER) with 162 strikeouts...set career-highs in wins, starts, innings pitched and strikeouts...among AL leaders, ranked fourth with a 2.65 home ERA (98.1 IP, 29 ER), fifth with a 2.94 day game ERA (52 IP, 17 ER), and sixth with a 2.27 (156-for-687) batting average against...named to AL All-Star team, first All-Star selection of career... finished first half with a 6-4 record, and his 2.33 ERA (108.1 IP, 28 ER) ranked third in the league at the break...did not pitch in All-Star Game in Cincinnati...allowed one-or-fewer earned runs in 11 of 32 starts; tied for 10th most in American League...had streak of five consecutive starts (une 22 - July 20) allowing one-or-fewer run tied for second longest streak in Angels history (Dean Chance – 7 consecutive starts in 1964)...held opponents to a .197 (26-for-132) batting average with runners in scoring position...ranked third among AL pitchers and sixth in the majors... made only relief appearance of season June 6 at Yankee Stadium...tossed 3.2 scoreless innings...marked longest relief outing of the season by

any Angels pitcher...pitched a total of 13.1 scoreless frames across seven career relief outings with Halos...in 16 starts against A.L. West division opponents, went 6-1 with a 2.53 ERA (92.2 IP, 26 ER).

2014: Finished first season with Angels with a 6-9 record and 3.75 ERA (127.1 IP, 53 ER) in 30 games (24 starts) in 2014...opened the regular season in starting rotation but was moved to the bullpen following start on May 7 vs. Yankees...optioned to Salt Lake May 21...in three games (all starts) for Salt Lake, want 1-1 with a 6.43 ERA (14.0 IP, 10 ER) and nine strikeouts...recalled from Triple-A Salt Lake and rejoined rotation prior to start June 10...in final 21 games (17 starts) following return from Triple-A, went 6-3 with a 3.30 ERA (90.0 IP, 33 ER)...set new career-high with five consecutive winning decisions from July 10 - September 9...allowed one-or-fewer runs in 10 separate starts and had a no-decision in seven of those contests... is one of three players in AL. history to have seven no-decisions in a season in starts when allowing one-or-fewer runs (also, Pedro Martinez – 8 ND in 2003 & Brad Radke – 7 ND in 2004)...during month of August, pitched to a 1.93 ERA (28.0 IP, 6 ER) but Angels went 1-4 in his five starts...did not allow a run in 9.2 innings pitched as a reliever (six hits allowed)...Angels scored a total of three-or-fewer runs in 16 of 24 games he started...the club scored a combined total of 20 runs across his first nine starts of the year...Halos scored a total of just 54 runs with him in the game as the starting pitcher (117.2 IP)...earned win in relief appearance July 31 at Baltimore...entered game in 11th inning and pitched two shutout innings, allowing two hits and two walks with two strikeouts...went 11 straight starts without recording a win to begin Angels career, which tied longest streak in club history (Bill Travers, 1981-83)...April 20 at Detroit, allowed two runs (both unearned) and became Angels first left-handed starter to lose a game without allowing an earned run since Jarrod Washburn Sept. 19, 2004 vs. Texas...participated in 2014 Jaapan All-Star Series with other major league players, including teammate Matt Shoemaker.

2013: Spent first full season in the major leagues with Chicago-AL...ranked third among Chicago's pitchers in innings pitched (149), strikeouts (137) and starts (23)...finished year with a 4-9 record and 3.56 ERA (149.0 IP, 59 ER) in 34 games (23 starts)...went 4-7 with a 3.51 ERA (130.2 IP, 51 ER) and 122 strikeouts as a starter and 0-2 with a 3.93 ERA (18.1 IP, 8 ER) and 15 strikeouts as a reliever...ranked fifth among American League lefties holding right-handed batters to a .244 (96-for-393) batting average against...posted a 1.85 ERA (24.1 IP, 5 ER) during Interleague Play, which ranked seventh in A.L...started season in bullpen and recorded a career-high 9.2 scoreless IP streak to start season...averaged 102.9 pitches-per-start and eclipsed the 100-pitch mark 18 times...was moved into starting rotation following season-ending injury to Gavin Floyd... allowed three runs or fewer in eight of the nine games in which he was charged with the loss...received three runs of support or fewer in 19 of his 23 starts...acquired by Angels December 10, 2013 along with LHP Tyler Skaggs in trade which sent OF Mark Trumbo and RHP A.J. Schugel to the Arizona Diamondbacks.

2012: Appeared in 42 games (four starts) for White Sox and posted a 4-1 record with four saves and a 3.33 ERA (70.1 IP, 26 ER) with 79 strikeouts...
Was 2-0 with a 1.86 ERA (19.1 IP, 4 ER) in his four starts...made first career Opening Day roster and opened up the year as Chicago's closer...
converted four of six save opportunities...earned first career save April 7 and became first rowine in major league history to earn a save in his
team's first win of a season for a first-year manager (Robin Ventura)...collected first career major league victory on May 8 at Cleveland after
tossing a scoreless inning in relief...made first career start September 3 vs. Minnesota and was the winning pitcher after holding the Twins to one
earned run across five innings pitched...surrendered just one hit with 10 strikeouts over seven scoreless innings in last start of season on Oct. 1
at Cleveland...marked second time since 2000 that a rookie recorded 10-plus strikeouts and two-or-fewer base runners in a start (Johnny Cueto,
April 3, 2008 vs. Arizona)-ELIAS...also marked the most strikeouts by a White Sox rookie since Jason Bere in 1993...became the first pitcher since
1969 (when save rule was adopted) to record a save in season debut and have 10-plus strikeouts in season finale-ELIAS.

2011: Recorded two scoreless relief appearances for the White Sox after being promoted from Double-A Birmingham June 26...made Major League debut for Chicago July 6 vs. Kansas City and tossed a scoreless inning in relief while also notching first career strikeout (Eric Hosmer)...pitched 4.1 scoreless innings the following night vs. Minnesota in only other big league appearance of the season...held Twins to one hit, while walking one and striking out one...was optioned back to Birmingham on July 19 and spent remainder of season with the Barons.

PROFESSIONAL: Selected by Chicago-AL in 30th round of 2006 First-Year Player Draft; signed by Chicago-AL scout Chuck Fox.

					9	ANT	IAGO'	S PI	TCHINO	REO	ORD								
YEAR	CLUB	W-L	ERA	G	GS	CG	SHO	S	IP	Н	R	ER	HR	НВ	BB	SO	WP	K/9	BAA
2007	Bristol	1-1	1.65	17	0	0	0	0	32.2	19	7	6	1	1	16	38	1	10.5	.176
2008	Kannapolis	5-1	4.06	38	0	0	0	1	64.1	57	37	29	1	3	44	83	8	11.6	.241
2009	Winston-Salem	4-4	3.88	38	0	0	0	1	58.0	54	34	25	5	3	25	66	3	10.2	.252
2010	Winston-Salem	4-5	4.15	37	1	0	0	2	60.2	63	29	28	4	3	19	61	1	9.0	.267
2011	Winston-Salem	2-3	3.68	8	8	0	0	0	44.0	38	18	18	7	3	14	43	3	8.8	.236
	CHICAGO-AL	0-0	0.00	2	0	0	0	0	5.1	. 1	0	0	0	0	1	2	1	3.4	.059
	Birmingham	7-5	3.56	15	15	0	0	0	83.1	71	34	33	4	4	39	74	6	8.0	.235
2012	Charlotte	1-0	0.00	3	3	0	0	0	14.2	9	0	0	0	0	6	13	0	8.0	.188
	CHICAGO-AL	4-1	3.33	42	4	0	0	4	70.1	54	26	26	10	7	40	79	5	10.1	.211
2013	CHICAGO-AL	4-9	3.56	34	23	0	0	0	149.0	137	69	59	17	15	72	137	2	8.3	.243
2014	Salt Lake	1-1	6.43	3	3	0	0	0	14.0	23	12	10	0	1	7	9	0	5.8	.371
	LOS ANGELES-AL	6-9	3.75	30	24	0	0	0	127.1	120	63	53	15	3	53	108	5	7.6	.248
2015	LOS ANGELES-AL	9-9	3.59	33	32	0	0	0	180.2	156	80	72	29	10	71	162	1	8.1	.227
2016	LOS ANGELES-AL	10-4	4.25	22	22	0	0	0	120.2	104	61	57	20	4	57	107	2	8.0	.233
	MINNESOTA	3-6	5.58	- 11	- 11	0	0	0	61.1	65	39	38	13	1	22	37	1	5.4	.267
Minor	League Totals	25-20	3.61	159	30	0	0	4	371.2	334	171	149	22	18	170	387	22	9.4	.244
Major	League Totals	36-38	3.84	174	116	0	0	4	714.2	637	338	305	104	40	316	632	17	8.0	.236

			JANII	IADU :	3 LA	11	TIEL		KELU	T.							
POSITION	PCT	G		P	0		Α		E			TC		DP	9059		PB
Pitcher	.964	174	LESS.	2	8	E	78		4		288	110		6			= 1
			SAN	TIAGO	'S C/	REER	BATT	ING	RECOR	0							
BATTING		AVG	AB	R	Н	2B	3B	HR	RBI	SH	SF	НВ	BB	SO	SB	OBP	OPS
Career		.188	16	0	3	0	0	0	3	0	0	0	6	0	0	.188	.375

NTILEOTE CAREER FIELDING RECORD





HEIGHT/WEIGHT: 5-11/195 BATS/THROWS: L/L

BORN: 6/18/87 in Westerville, OH

OPENING DAY AGE: 29 RESIDES: Galion, OH

ACQUIRED: Signed as minor league free agent, 12/17/16

NON-ROSTER INVITE

M.L. SERVICE: 3 years, 80 days CONTRACT STATUS: Signed thru 2017



OUTFIELDER

24

PERSONAL: Jack Burdett Shuck...wife, Christine...2005 graduate of Galion (OH) High School, where he was two-time All-State selection...attended Ohio State University from 2006-08, where he hit .343 (166-for-484) with 15 doubles, seven triples, one

home run and 79 RBI in 138 career games...brother-in-law with San Francisco pitcher Mark Melancon.

2016:

Made Chicago-AL Opening Day roster and played in four games for the White Sox before being optioned to Triple-A Charlotte April 19.

Played 37 games for the Knights, hitting .299 (46-for-154) with 11 walks and was recalled by the White Sox May 30.

2016 SINGLE-GAME HIGHS Hits: 3, 2x, last 7/19 at SEA HR: 1, 4x, last 8/10 at KC RBI: 2, 7/2 at HOU GS-Hit-Streak: 6, 6/10-17 SB: 1, 3x, last 9/10 vs. KC **CAREER SINGLE-GAME HIGHS** Hits: 3, 11x, last 7/19/16 at SFA HR: 1, 8x, last 8/10/16 at KC RBI: 4, 6/25/13 at DET GS- -Hit-Streak: 8, 2x, last 8/24-9/2/13 SB: 2. 3x. last 9/12/15 vs. MIN WALK-OFF HITS **MULTI-HOMER GAMES** None None

- Made first career pitching appearance June 8 vs. Washington, allowing one run on one hit in 1.0 inning pitched; became first White Sox position player to pitch since Leury Garcia (8th inning) and Alexei Ramirez (ninth) on September 15, 2015 vs. Oakland.
- * Homered in consecutive games for the first time in career June 25 and 26 vs. Toronto.
- * Drove in game-winning RBI with a single June 30 vs. Minnesota.
- Optioned to Charlotte August 1 but did not play for the Knights; recalled August 3 to replace Charlie Tilson (season-ending injury) on the roster.
- Played 81 games for the White Sox, the second most of his career (129 in 2013 for Los Angeles-AL).
- Appeared in 60 games (52 starts) in centerfield, three (2 starts) in leftfield and two (both starts) in rightfield...one appearance as a pitcher.
- # Hit .323 (10-for-31) vs. left-handed pitchers and .187 (36-for-193) against right-handed pitchers for White Sox.
- * Outrighted to Charlotte November 3 and declared free agency.
- 2015: Spent nearly entire season with Chicago-AL...recorded game-winning, pinch-hit RBI-single April 11 vs. Minnesota...hit game-winning, RBI-double as pinch-hitter July 5 vs. Baltimore...placed on 15-day disabled list August 1 with a strained left hamstring...appeared in three games on rehab assignment with Triple-A Charlotte; reinstated August 16...made 37 appearances as a pinch hitter, going 8-for-30 (.267) with two doubles, one triple, six RBI and three walks...ranked tied for third in the AL in pinch hits and average and sixth in RBI...hit .275 (33-for-120) vs. right-handers. .325 (13-for-40) with runners in scoring position and .300 (6-for-20) in the leadoff spot.
- 2014: Stated season with Triple-A Salt Lake (Los Angeles-AL)...recalled by Los Angeles-AL April 9...hit second career leadoff home run April 19 at Detroit off Max Scherzer...optioned to Salt Lake May 3 after hitting .173 (14-for-81) in 19 games with the Angels...recalled again by Angels a second time July 26...played in two games before being optioned back to Salt Lake August 2...designated for assignment September 2 and claimed off waivers by Cleveland September 5...made Cleveland debut September 6 vs. Chicago-AL and finished season with Indians...combined to hit .145 (16-for-110) with two home runs and nine RBI in 38 games between Los Angeles-AL and Cleveland...claimed off waivers by Chicago-AL. November 3.
- 2013: Spent first full season in the major leagues with Los Angeles-AL...hit first major league home run July 29 at Texas off Matt Garza...hit first career leadoff home run August 20 vs. Cleveland...led AL rookies in hits (128), runs scored (60) and multi-hit games (37), tied for lead in total bases (160), ranked second in doubles (20) and third in batting average (.293)...was Angels recipient of the "Heart and Hustle" award.
- 2012: Spent season with Triple-A Oklahoma City (Houston), playing in 115 games for the RedHawks, hitting .298 (94-for-358) with 12 stolen bases (20 chances).
- 2011: Began season with Triple-A Oklahoma (Houston)...had contract purchased by Houston August 5...made major league debut as a defensive replacement that night vs. Milwaukee and recorded first career hit, singling off Yovani Gallardo in his first at-bat that night...optioned back to Oklahoma City August 24 and recalled on September 2 for the remainder of season...named Pacific Coast League Midseason All-Star...ranked by Baseball America as possessing the best strike zone discipline in Houston minor league system entering 2012.

2010: Split season between Double-A Corpus Christi and Single-A Round Rock (Houston), combining to hit .292 (154-for-528) in 137 games... ranked second among Houston minor leaguers in hits (154)...named to Texas League All-Star Team...played for the Peoria Javelinas in the Arizona Fall League...ranked by Baseball America as possessing the best strike zone discipline in Houston minor league system entering 2011.

2009: Spent season with Single-A Lancaster (Houston)...led California League in hits (175) and at-bats (556), fourth in runs (98), seventh in batting average (.315), seventh in triples (11) and eighth in on-base percentage (.389).

2008: Spent first professional season with Single-A Tri-City (Houston) and named to New York-Penn All-Star team.

PROFESSIONAL: Selected by Houston in sixth round of 2008 First-Year Player Draft; signed by scout Nick Venuto.

						SHI	ICK'S	PLAY	NG R	ECOR									
YEAR	CLUB	AVG	G	AB	R	Н	2B	3B	HR	RBI	SH	SF	НВ	BB	SO	SB	CS	OBP	OPS
2008	Tri-City	.300	65	263	51	79	12	5	4	24	2	- 1	2	35	34	8	6	.385	.815
2009	Lancaster	.315	133	556	98	175	30	11	1	36	4	0	4	64	55	18	9	.389	.803
2010	Corpus Christi	.298	101	389	52	116	14	2	2	28	0	0	0	46	56	9	9	.372	.732
	Round Rock	.273	36	139	15	38	2	2	0	7	1	0	0	16	15	7	3	.348	.665
2011	Oklahoma City	.297	108	354	60	105	11	7	0	30	4	1	4	56	30	20	11	.398	.765
	HOUSTON	.272	37	81	9	22	2	1	0	3	0	0	0	11	7	2	0	.359	.680
2012	Oklahoma City	.298	115	315	49	94	11	3	0	33	2	2	0	39	20	12	8	.374	.726
2013	LOS ANGELES-AL	.293	129	437	60	128	20	3	2	39	6	7	1	27	54	8	4	.331	.697
2014	Salt Lake	.320	102	406	64	130	18	9	5	57	4	9	3	43	30	9	6	.382	.828
	LOS ANGELES-AL	.167	22	84	10	14	1	0	2	9	1	0	0	3	11	2	0	.195	.445
	CLEVELAND	.077	16	26	2	2	0	0	0	0	0	0	0	0	1	0	0	.077	.154
2015	Charlotte	.100	3	10	2	1	0	0	0	0	0	0	0	1	2	0	0	.182	.282
	CHICAGO-AL	.266	79	143	15	38	8	2	0	15	3	2	1	16	16	7	5	.340	.689
2016	Charlotte	.299	37	154	20	46	9	2	2	17	2	3	0	11	13	4	2	.339	.761
DOM:	CHICAGO-AL	.205	80	224	27	46	5	2	4	14	3	1	- 1	12	21	3	3	.248	.547
Minor	League Totals	.303	700	2586	411	784	107	41	14	232	19	16	13	311	255	87	54	.379	.771
Nation	al League Totals	.272	37	81	9	22	2	1	0	3	0	0	0	11	7	2	0	.359	.680
Ameri	can League Totals	.249	327	914	114	228	34	7	8	77	13	10	3	58	103	20	12	.293	.622
Major	League Totals	.251	363	995	123	250	36	8	8	80	13	10	3	69	110	22	12	.299	.627

		SH	IUCK'S CAREI	R FIELDING F	RECORD									
POSITION PCT G PO A E TC DP PE														
Outfield	.990	303	461	18	5	484	0							

		AMERICAN LE	AGUE CENTRAL HISTORY
YEAR	CHAMPION	RECORD	TWINS FINISH
1994*	Chicago White Sox	67-46	Fourth place with a record of 53-60, 15.0 games back
1995	Cleveland Indians	100-44	Fifth place with a record of 56-88, 44.0 games back
1996	Cleveland Indians	78-84	Fourth place with a record of 78-84, 21.5 games back
1997	Cleveland Indians	86-75	Fourth place with a record of 68-94, 18.5 games back
1998	Cleveland Indians	89-73	Fourth place with a record of 70-92, 19.0 games back
1999	Cleveland Indians	97-65	Fifth place with a record of 63-97, 33.0 games back
2000	Chicago White Sox	95-67	Fifth place with a record of 69-93, 26.0 games back
2001	Cleveland Indians	91-71	Second place with a record of 85-77, 6.0 games back
2002	Minnesota Twins	94-67	Lost 4 games to 1 in the ALCS to the Anaheim Angels
2003	Minnesota Twins	90-72	Lost 3 games to 1 in the ALDS to the New York Yankees
2004	Minnesota Twins	92-70	Lost 3 games to 1 in the ALDS to the New York Yankees
2005	Chicago White Sox	99-63	Third place with a record of 83-79, 16.0 games back
2006	Minnesota Twins	96-66	Swept in three games in the ALDS by the Oakland Athletics
2007	Cleveland Indians	96-66	Third place with a record of 79-83, 17.0 games back
2008	Chicago White Sox	89-74	Second place with a record of 88-75, 1.0 game back
2009	Minnesota Twins	87-76	Swept in three games in the ALDS by the New York Yankees
2010	Minnesota Twins	94-68	Swept in three games in the ALDS by the New York Yankees
2011	Detroit Tigers	95-67	Fifth place with a record of 63-99, 32.0 games back
2012	Detroit Tigers	88-74	Fifth place with a record of 66-96, 22.0 games back
2013	Detroit Tigers	93-69	Fourth place with a record of 66-96, 27.0 games back
2014	Detroit Tigers	90-72	Fifth place with a record of 70-92, 20.0 games back
2015	Kansas City Royals	95-67	Second place with a record of 83-79, 12.0 games back
2016	Cleveland Indians	94-67	Fifth place with a record of 59-103, 35.5 games back



AARON SLEGERS

HEIGHT/WEIGHT: 6-10/245
BATS/THROWS: R/R

BORN: 9/4/92 in Long Beach, CA

OPENING DAY AGE: 24
RESIDES: Scottsdale. AZ

ACQUIRED: 5th round, 2013 First-Year Player Draft

M.L. SERVICE: None

CONTRACT STATUS: Signed thru 2017



RIGHT-HANDED PITCHER

84

@ASLEGERS

NON-ROSTER INVITE

PERSONAL: Aaron Allan Slegers (pronounced SLAY-gers)...2010 graduate of Notre Dame Prep...limited to 10.0 innings from 2010 (senior year of high school) to 2012 (red shirt sophomore year of college) with forearm pain, a broken right wrist and a stress fracture in right tibia...went 6-1 as a junior in high school with 43 strikeouts and a 1.32 ERA in 41.0 innings...helped ND Prep to finish as 4A State Runner-Up as a junior, while the team won the East Sky Region in both 2009 and 10...also played club baseball for the Arizona Diamondbacks Scout Team in 2009 and '10... attended Indiana University from 2011-13, going 9-3, 2.29 ERA (114.0 IP, 29 ER) with 21 walks and 64 strikeouts in 24 games (18 starts)... went 9-2, 2.04 ERA (106.0 IP, 24 ER) in 18 starts as a junior in 2013; named a 2013 Louisville Slugger/CollegeBaseballInsider.com All-America.

2016-

- * Spent entire season with Double-A Chattanooga.
- * Placed on disabled list July 10 with right biceps tendinitis; reinstated July 26.
- Named Twins minor league Player of the Week September 3, going 1-0, 1.29 ERA (14.0 IP, 2 ER) with three walks and 13 strikeouts in two starts for the Lookouts.
- * Led Lookouts in wins (10), starts (25), innings pitched (145.1) and strikeouts (104).
- * Ranked ninth in Southern League in ERA (3.41) among starters and tied for fourth in inning pitched (145.1).

2015: Began season with Single-A Ft. Myers...named Twins minor league Player of the Week after pitching a complete game shutout May 24 vs. Brevard County, allowing three hits and nine strikeouts...pitched back-to-back complete games July 27 (7.0 IP) and August 2 (6.0 IP)...promoted to Double-A Chattanooga August 7...named Twins Minor League Pitcher for the Week for September 3, striking out 13 in 14.0 innings, allowing two earned runs in two starts...finished the season with the second lowest WHIP (1.04) and opponent average (.227) in the Florida State League, as well as the fourth lowest ERA (2.87).

2014: Began season with Single-A Cedar Rapids as one of the team's primary starters...pitched 6.0 innings or more in 11 of his 20 starts, recording a quality start in eight of those outings...promoted to Single-A Ft. Myers August 1 and made three starts for the Miracle to finish the year...ranked third in the Midwest League in walks-per-9.0 innings pitched (1.5).

2013: Spent first professional season with Rookie Elizabethton...allowed just one earned run in nine appearances...walked two and struckout 18 in his 19.0 innings...earned a save in three of his final four appearances, all of which were at least 2.0 inning outings.

PROFESSIONAL: Selected by Twins in fifth round of 2013 First-Year Player Draft; signed by scout Jeff Pohl.

						SLE	GERS	' PIT	CHING	RECO	RD								
YEAR	CLUB	W-L	ERA	G	GS	CG	SH	SV	IP	Н	R	ER	HR	НВ	BB	SO	WP	K/9	BAA
2013	Elizabethton	0-0	0.47	9	0	0	0	3	19.0	16	2	1	0	1	2	18	0	8.5	.246
2014	Cedar Rapids	7-7	4.54	20	20	1	0	0	113.0	118	66	57	7	7	20	90	11	7.2	.209
	Ft. Myers	2-1	3.32	3	3	0	0	0	19.0	14	7	7	2	2	4	12	0	5.7	.268
2015	Ft. Myers	8-6	2.87	19	19	3	1	0	119.1	103	48	38	4	7	21	80	7	6.0	.227
	Chattanooga	1-4	4.91	6	6	0	0	0	36.2	40	22	20	3	2	12	24	2	5.9	.282
2016	Chattanooga	10-7	3.41	25	25	0	0	0	145.1	137	61	55	11	12	46	104	5	6.4	.258
Minor	League Totals	28-25	3.54	82	73	4	3.1	3	452.1	428	206	178	27	31	105	328	25	6.5	.252



DREW STUBBS

HEIGHT/WEIGHT: 6-4/205 BATS/THROWS: R/R

BORN: 10/4/84 IN Texarkana, TX

OPENING DAY AGE: 32
RESIDES: Austin. TX

ACQUIRED: Signed as minor league free agent, 2/8/17

M.L. SERVICE: 7 years, 5 days CONTRACT STATUS: Signed thru 2017

NON-ROSTER INVITE



OUTFIELDER

8

PERSONAL: Robert Andrew Stubbs...2003 graduate of Atlanta (TX) High School, where he was a high school All-America selection... was a three-time All-American in baseball and two-time academic All-American at the University of Texas, where he majored in business...led UT to the 2005 College World Series title...in 2006 shared Longhorns Co-Most Valuable Player honors...following the 2006 season was first team All-America, Big 12 Co-Player of the Year and one of five finalists for the Golden Spikes Award...in 2004, hit a game-winning, 2-run triple in the FISU II World University Baseball Championship game in Taiwan, earning Team USA the gold medal...batted .319 (22-69) as a freshman for that U.S. squad that featured future major leaguers Ryan Zimmerman, Troy Tulowitzki, and Alex Gordon.

CAREER HIGHLIGHTS: Twins mark his seventh organization (Cincinnati 2009-12, Cleveland 2013, Colorado 2014-15, Texas 2015-16, Atlanta 2016 and Baltimore 2016)...had three consecutive 30-steal seasons from 2010-12, including a career-

ZUIG SINGLE	:-GAME HIGHS
Hits: 2, 3x, last 9/7 at TB	HR: 1, 3x, last 8/21 at TB
RBI: 3, 4/10 vs. STL Hit-Streak: 2, 3x, last 5/9-10	GS: SB: 1, 9x, last 9/13 at BOS
CAREER SING	LE-GAME HIGHS
Hits: 4, 2x, last 5/3/13 vs. MIN	
RBI : 5, 7/4/10 at CHC	GS : 4/9/10 vs. CHC
Hit-Streak: 13, 9/24/10-4/6/11	SB: 2, 16x, last 5/16/14 vs. SD
WALK-OFF HITS	MULTI-HOMER GAMES
8/20/09 vs. SF (HR)	7/4/10 at CHC (3)
7/24/11 vs. ATL (HR)	7/17/10 vs. COL
5/3/13 vs. MIN (2B) 8/17/14 vs. CIN (HR)	5/21/12 vs. ATL
9/6/14 vs. SD (1B)	
5/14/16 vs. TOR (HR)	

high 40 stolen bases in 2011...was a finalist for the 2012 Rawlings Gold Glove among NL centerfielders.

2016

- * Split season between three organizations (Atlanta, Texas and Baltimore), began season with Atlanta as spring training non-roster invite.
- Played 20 games for the Braves, hitting .237 (9-for-38) and was designated for release or assignment May 2.
- ₱ Placed on 15-day disabled list May 23 with a left pinky finger sprain; reinstated June 29.
- * Designated for release or assignment again and claimed off waivers by Baltimore where he finished the season.
- * Appeared on the Orioles AL Wild Card Game roster but did not appear.
- © Combined to hit .225 (18-for-80) with three home runs, seven RBI and nine stolen bases in 59 major league games, between Atlanta, Texas and Baltimore...went 9-for-10 in stolen base attempts.
- Made appearances in leftfield (19 games), centerfield (15 games), rightfield (19 games), and designated hitter (2 games).

2015: Had two stints with Colorado before being designated for assignment 8/12 and unconditionally released on 8/22...opened season with an 0-21 span before his 1st hit 5/1 at SD (HR)...signed with Texas on a minor league deal 8/24...joined the Rangers in September and served primarily as a pinch-runner and defensive replacement...combined to hit .195 (24-for-123) with 5 HR and 10 RBI in 78 games with Colorado and Texas...had contract purchased from Round Rock (AAA) on 9/1 and went 2-for-21 with no HR or RBI in 27 games for the Rangers.

2014: Went to Colorado in an offseason trade with Cleveland that sent LHP Josh Outman to the Indians...played at least 130 games for the 5th straight season...set career-highs in average (.289), on-base pct. (.339), slugging (.482), DPS (.821), and doubles (tied-22)...led Rockies with 113 games and 92 starts in center...his 15 HR were T2nd-most in any season (22-2010, 15-2011)...4th career season with 20+ steals...hit .306 (41-134) with team highs in HR (8) and RBI (tied-25) in the 7th-or-later, posting a .952 OPS in those frames...tied for club lead with 8 GW RBI (also Nolan Arenado)...had pair of walk-off hits: 8/17 vs. CIN (3-R HR) and 9/6 vs. SD (1B)...also had go-ahead solo HR 4/29 at ARI and go-ahead 2-R HR in 8th on 7/9 vs. SD...hit .391 (9-23) with two doubles, a HR, and 6 RBI as a pinch-hitter.

2013: In his lone season in Cleveland, spent majority of the year as the club's regular right fielder...was his first MLB playing time at a position other than centerfield...played 105 games in right (86 starts) and 43 games in center (38 starts)...owned a .978 fielding percentage with 6 assists overall...went 17-for-19 in steal attempts...notched 500th career hit on 7/9 vs. TOR.

2012: Was a finalist for the Rawlings Gold Glove Award and was voted by National League managers as the 3rd-best defensive centerfielder in the NL...produced 3rd straight 30-steal season...led the club and ranked 19th in the NL with 30 stolen bases...from 7/23-7/29 won his first NL Player of the Week Award (along with MIL's Carlos Gomez)...was on the 15-day DL from 6/6-25 with a strained left oblique...suffered the injury while swinging at a pitch on 6/5 vs. PIT and missed 8 games before he went on the DL.

2011: Ranked among NL leaders in games (T9th) and stolen bases (T2nd)...was the hardest player in the NL to double up (2 GIDP in 604 AB)... became 1st Reds player with 40 stolen bases in a season since Deion Sanders had 56 in 1997...established career-highs in games (158), runs (92), hits (147), doubles (tied-22), walks (63), and stolen bases (40)...his inside-the-park home run off Jo-Jo Reyes on 6/17 vs. TOR was the first of his career and the 1st by a Reds batter at Great American Ball Park.

2010: Spent first full season with Cincinnati....in the 8th inning of a 5-4 win on 4/9 vs. CHC, erased a 3-1 deficit with his first career grand slam (off Esmailin Caridad)...became only the 9th player in Reds history to produce at least 20 HR and 30 SB in a season...joined CWS' Alex Rios as only ML CF with 20+ HR and 30+ SB...led the team and ranked T7th in NL with 30 stolen bases.

2009: Started season with Triple-A Louisville...tied for the International League lead with 46 stolen bases...named International League midseason All-Star...recalled by Cincinnati August 19 and finished the season as the club's starting centerfielder...after recall, led Reds in HR (8) and SB (10) while ranking 2nd in total bases (79) and runs (27), 3rd in hits (48) and T4th in RBI (17)...among all NL rookies, ranked T5th in both steals and outfield assists (4)...ranked 3rd on the club with 12 infield hits...hit a team-high 3 leadoff home runs and the Reds' only walk-off homer of the season...on 8/19 vs. SF, doubled off Barry Zito for his first career hit in his 3rd plate appearance...in the 10th inning of the 2-1 win 8/20 vs. SF, hit his 1st career home run, a solo walk-off shot off Bobby Howry.

2008: Combined to hit .277 with seven HR, 57 RBI and 33 stolen bases over 131 games for three different minor league affiliates...led Reds system in steals...began the season with High-A Sarasota, where he ranked fifth in the Florida State League in stolen bases (27)...received the Star of Stars Award as MVP of the FSL All-Star Game (1-3, 2-R HR)...promoted to Chattanooga 7/9...promoted to Louisville 8/12...played winter ball for Peoria in the Arizona Fall League...played in the AFL's Rising Star Showcase game.

2007: Spent season at Single-A Dayton, led the Midwest League in runs scored (93)...played in the Midwest League All-Star Game (0-for-3).

2006: Spent first professional season with Rookie-Billings, hitting .252 (53-for-210) in 56 games.

PROFESSIONAL: Selected by Cincinnati in first round (8th overall) of 2006 First-Year Player Draft; signed by scout Brian Wilson.

						ST	JBBS'	PLAY	NG R	ECORI									
YEAR	CLUB	AVG	G	AB	R	H	2B	3B	HR	RBI	SH	SF	HB	BB	SO	SB	CS	OBP	OPS
2006	Billings	.252	56	210	39	53	- 7	3	6	24	2	1	7	32	64	19	4	.368	.768
2007	Dayton	.270	129	497	93	134	29	5	12	43	1	2	6	69	142	23	15	.364	.785
2008	Sarasota	.261	86	303	49	79	21	4	5	38	0	3	2	50	82	27	8	.366	.772
118	Chattanooga	.315	26	92	12	29	8	0	0	9	1	0	2	11	21	3	1	.400	.802
	Louisville	.293	19	75	14	22	4	2	2	10	2	0	1	6	20	3	0	.354	.834
2009	Louisville	.268	107	411	57	110	25	2	3	39	4	2	4	51	104	46	8	.353	.713
	CINCINNATI	.267	42	180	27	48	5	1	8	17	1	0	0	15	49	10	4	.323	.762
2010	CINCINNATI	.255	150	514	91	131	19	6	22	77	3	6	5	55	168	30	6	.329	.773
2011	CINCINNATI	.243	158	604	92	147	22	3	15	44	6	1	7	63	205	40	10	.321	.685
2012	Dayton	.100	3	10	0	1	0	0	0	1	0	0	0	1	2	0	0	.182	.282
	CINCINNATI	.213	136	493	75	105	13	2	14	40	6	1	2	42	166	30	7	.277	.610
2013	CLEVELAND	.233	146	430	59	100	21	2	10	45	2	3	2	44	141	17	2	.305	.665
2014	COLORADO	.289	132	388	67	112	22	4	15	43	2	3	1	30	136	20	3	.339	.821
2015	Albuquerque	.263	38	137	22	36	4	3	2	20	0	2	2	24	39	6	3	.376	.756
	COLORADO	.216	51	102	14	22	3	2	5	10	2	0	1	9	50	2	1	.286	.717
	Round Rock	.222	7	27	6	6	1	0	0	0	0	0	0	3	7	4	0	.300	.559
0.11=0	TEXAS	.095	27	21	6	2	1	0	0	0	0	0	0	5	10	3	0	.269	.412
2016	ATLANTA	.237	20	38	6	9	0	0	1	3	0	0	0	4	20	4	0	.310	.626
	AZL Rangers	.222	3	9	0	2	0	0	0	1	0	0	0	1	3	0	0	.300	.522
	Round Rock	.231	12	39	10	9	4	0	2	10	0	2	0	10	8	2	1	.373	.860
	TEXAS	.300	19	20	6	6	0	0	2	3	0	1_	0	4	7	4	0	.400	1.000
	BALTIMORE	.136	20	22	1	3	0	0	0	1	0	0	1	4	- 11	1	1	.296	.432
Minor	League Totals	.266	486	1810	302	481	103	19	32	195	10	12	24	258	492	133	40	.363	.759
-	ican League Totals	.225	212	493	72	111	22	2	12	49	2	4	3	57	169	25	3	.307	.658
_	nal League Totals	.248	689	2319	372	574	84	18	80	234	20	11	16	218	794	136	31	.315	.718
Major	League Totals	.244	901	2812	444	685	106	20	92	283	22	15	19	275	963	161	34	.314	.707

		5	TUBBS' CARI	EER FIELDING I	RECORD			
POSITION	PCT	G	PO	A	E	TC	DP	PB
Outfield	.985	849	1773	39	27	1773	7	

					ST	UBBS	' DIVI	SION	SERI	S RE	CORD								
YEAR																OPS			
2010	Philadelphia	.111	3	9	0	- 1	0	0	0	0	0	0	0	- 2	4	0	0	.273	.384
2012	San Francisco	.211	- 5	19	4	4	1	1	0	1	0	0	0	0	3	0	0	.211	.579
2015	Toronto	.000	4	1	0	0	0	0	0	0	0	0	0	0	1	0	0	.000	.000
Divisio	on Series Totals	.172	12	29	4	5	1	1	0	1	0	0	0	2	- 8	0	0	.226	.276



<mark>nick</mark> Tepesch

HEIGHT/WEIGHT: 6-4/240 BATS/THROWS: R/R

BORN: 10/12/88 in Kansas City, MO

OPENING DAY AGE: 28
RESIDES: Blue Springs, MO

ACQUIRED: Signed as minor league free agent, 1/10/17

NON-ROSTER INVITE

M.L. SERVICE: 2 years, 140 days CONTRACT STATUS: Signed thru 2017 Rodgett A8

RIGHT-HANDED PITCHER

23

PERSONAL: Nicholas James Tepesch...wife, Brittany (Gholson)...2007 graduate of Blue Springs (MO) High School... was both Gatorade and Louisville Slugger Player of the Year for Missouri as a senior in 2007, when he went 9-0 with a 1.50 ERA and 79 strikeouts in leading his school to the Class 5 State Championship...also hit .410 with seven home runs and 30 RBI his senior year, when he was named the Area Player of the Year by the Kansas City Star and Eastern Jackson County Examiner... selected to the All-State first team and earned All-Conference and all-metro first team recognition as a senior...had baseball number 23 retired by Blue Springs High School at halftime

2016 SINGLE-GAME HIGHS													
SO:	3, 6/24			CG: -									
Win-	-Streak	:		Low-	Hit:								
		CAF	REER SINGLE-	GAME	HIGHS								
IP:	7.1, 2x,	last 6/2	7/14 vs. MIN	Walk	s: 4, 5x,	last 9/2	26/14	vs. OAK					
		13 vs. HO		CG: -									
Win	-Streak	s : 3, 7/5	/13-5/26/14	Low-	Hit:								

ceremony of football game October 26, 2013...attended University of Missouri from 2008-10, going 6-6, 4.20 ERA (98.2 IP, 46 ER) two complete games, and one shutout in 15 starts for Missouri as a junior; led Tigers in strikeouts...was an academic All-Big 12 conference selection in both 2009 and 2010, majoring in agriculture.

2016

- Pitched for four different organizations (Texas, Los Angeles-NL, Oakland and Kansas City)...began season in Texas organization on minor league contract and spring training finite, appearing in five spring training games (2 starts).
- * Made 11 starts for Triple-A Round Rock (Texas), going 4-2, 4.11 ERA (65.2 IP, 30 ER) and was released June 4.
- * Signed by Los Angeles-NL June 6 and reported to Triple-A Oklahoma City.
- * Made three starts for the OKC Dodgers before having contract selected June 24 by Los Angeles-NL.
- Made one appearance for the Dodgers in a start June 24 at Pittsburgh, allowing five runs on seven hits in 4.0 innings pitched and was dealt the loss; marked his first major league appearance since 2014.
- Designated for release or assignment June 25; claimed off waivers by Oakland June 27 and reported to Triple-A Nashville.
- Made three starts for the Sounds and designated again July 15; claimed off waivers by Kansas City July 18; assigned to Triple-A Omaha.
- Pitched five games (2 starts) for Storm Chasers...spent most of time in KC organization on 15-day disabled list August 12-26 with right shoulder tendinitis.
- Combined to go 8-4, 4.34 ERA (116.0 IP, 51 ER) with 28 walks and 62 strikeouts in 22 games (19 starts) between all four minor league stops.

2015: Made five appearances (3 starts) for Texas in spring training before being optioned to Triple-A Round Rock March 30...placed on the Round Rock disabled list April 9 with right elbow inflammation, an injury which would eventually place him on the Rangers 15-day disabled list April 21 (retro to 3/30), when his option was voided...missed entire season due to injury and surgery to correct Thoracic Outlet Syndrome...transferred to 60-day disabled list April 27 and had surgery to correct Thoracic Outlet Syndrome on his right side performed by Dr. Greg Pearl August 19 in Dallas.

2014: Began season with Triple-A Round Rock (Texas)...went 6-1, 1.58 ERA (45.2 IP, 8 ER) in seven starts with Round Rock to begin the season... recalled by Texas twice during the season...finished second on Rangers staff leaders in quality starts (11), tied for third in wins (5) and starts (22), and fourth in innings pitched (126.0)...led baseball in strikeouts-per-9.0 innings pitched mong pitchers with at least 125.0 innings...his run support average (2.79) ranked lowest among AL starters (minimum 20 starts), and second-lowest in baseball, trailing only Nathan Eovaldi (2.70).

2013: Began season with Triple-A Round Rock (Texas)...made one start for the Chasers before having contract purchased by Texas April 9 and made major league debut in a start that night vs. Tampa Bay, allowing one run on four hits in 7.1 innings pitched, earning the win...placed on 15-day disabled list July 6 with right elbow inflammation; reinstated August 31...finished fourth on staff in strikeouts (76), fifth in innings (93.0), and tied for fifth in starts (17)...ranked fourth among AL rookies in ERA (4.84), fourth in innings pitched (93.0), tied for fourth in starts (17), fifth in opponent batting average (.272) and tied for seventh in strikeouts (76).

2012: Split the season between Single-A Myrtle Beach and Double-A Frisco (Texas)...pitched 7.1 hitless innings and combined with Jimmy Reyes for first ever 9.0-inning no-hitter in Myrtle Beach history May 19 at Wilmington...promoted to Frisco June 14 and led the staff in wins (6) from June 20-end of season...named Texas League Pitcher of the Week for August 19, facing just one batter over the minimum of 21 in 7.0 shutout innings pitched August 17 vs. Tulsa...combined to go 11-6, 3.67 ERA (162.0 IP, 66 ER) with 44 walks and 127 strikeouts in 28 games (26 starts) between Myrtle Beach and Frisco...ranked 19th best prospect, best slider and best control in Texas' organization by Baseball America, entering 2013.

2011: Spent first professional season with Single-A Hickory (Texas)...tied for South Atlantic League lead in complete games (2)...named SAL Pitcher of the Week June 12, pitching 7.0 shutout innings with 10 strikeouts June 7 vs. Lakewood...earned Rangers Minor League Pitcher of the Month honors for June.

PROFESSIONAL: Selected by Texas in 14th round of 2010 First-Year Player Draft; signed by scout Dustin Smith...originally selected by Boston in 28th round of 2007 First-Year Player Draft.

	TEPESCH'S PITCHING RECORD																		
YEAR	CLUB	W-L	ERA	G	GS	CG	SH	SV	IP	Н	R	ER	HR	НВ	BB	SO	WP	K/9	BAA
2011	Hickory	7-5	4.03	29	23	2	0	0	138.1	147	70	62	14	13	33	118	1	7.7	.279
2012	Myrtle Beach	5-3	2.89	12	12	1	1	0	71.2	68	27	23	3	7	18	59	3	7.4	.253
3000	Frisco	6-3	4.28	16	14	0	0	0	90.1	97	47	43	10	3	26	68	3	6.8	.280
2013	Frisco	0-0	1.50	2	2	0	0	0	6.0	7	1	1	0	0	2	3	0	4.5	.280
	Round Rock	1-0	0.00	1	1	0	0	0	5.0	5	1	0	0	0	0	5	0	9.0	.250
	TEXAS	4-6	4.84	19	17	0	0	0	93.0	100	53	50	12	7	27	76	0	7.4	.272
2014	Round Rock	6-1	1.58	7	7	1	1	0	45.2	36	8	8	1	2	9	41	2	8.1	.218
	TEXAS	5-11	4.36	23	22	0	0	0	126.0	128	66	61	15	7	44	56	1	4.0	.267
2016	Round Rock	4-2	4.11	11	11	0	0	0	65.2	75	33	30	5	4	- 11	31	0	4.2	.286
	Oklahoma City	3-0	2.00	3	3	0	0	0	18.0	17	5	4	1	1	3	17	0	8.5	.254
	Nashville	1-1	5.51	3	3	0	- 0	0	16.1	18	11	10	1	2	7	6	1	3.3	.277
	Omaha	0-1	3.94	5	2	0	0	0	16.0	11	7	7	0	0	7	8	2	4.5	.204
	LOS ANGELES-NL	0-1	11.25	1	. 1	0	0	0	4.0	7	5	5	1	0	0	3	0	6.8	.368
Minor	League Totals	33-16	3.58	89	78	4	2	0	473.0	481	210	188	35	32	116	356	12	6.8	.267
Major	League Totals	9-18	4.68	43	40	0	0	0	223.0	235	124	116	28	14	71	135	- 1	5.4	.271

		TE	'ESCH'S CARE	ER FIELDING	RECORD			
POSITION	PCT	G	P0	A	en E	TC	DP	PB
Pitcher	1.000	43	16	24	0	40	1	3 = 3

		TEP	ESCH'	'S CA	REER	BATT	ING R	ECORI								
BATTING	AVG	AB	R	Н	2B	3B	HR	RBI	SH	SF	HBP	BB	SO	SB	OBP	OPS
Career	167	6	0	1	0	0	0	0	0	0	0	0	2	0	167	333

DEFICIT/RUNS	DATE	OPPONENT	SCORE	FINAL SCORE
7	5-10-00	Cleveland	1-8	10-9
6	5-9-64	Kansas City	1-7	10-8
6	8-5-77	Cleveland	1-7	14-10
6	6-26-79	Milwaukee	0-6	8-7
6	8-2-82	at California	0-6	9-7
6	9-11-87	at Cleveland	1-7	13-10
6	4-28-95	Baltimore	0-6	12-9
6	5-27-97	Seattle	0-6	11-10
6	9-23-98	Chicago-AL	0-6	7-6
		at Cleveland		
6	8-6-99	at Kansas City	1-7	9-8
		Tampa Bay		
6	5-2-02	Tampa Bay	0-6	7-6
		Anaheim		
6	5-4-08	Detroit	0-6	7-6



MICHAEL Tonkin

HEIGHT/WEIGHT: 6-7/220
RATS/THROWS: R/R

BORN: 11/19/89 in Glendale, CA

OPENING DAY AGE: 27
RESIDES: Palmdale. CA

ACQUIRED: 30th round, 2008 First-Year Player Draft

M.L. SERVICE: 2 years, 5 days CONTRACT STATUS: Signed thru 2017



RIGHT-HANDED PITCHER

59

Walks: 2, 6x, last 9/22 vs. DET

Walks: 3, 5/1/14 vs. LAD

Low-Hit: - -

Low-Hit: - -

CG- -

CAREER SINGLE-GAME HIGHS

PERSONAL: Michael Harvey Tonkin...2008 graduate of Palmdale (CA) High School...brother-in-law of former Twins outfielder lason Kubel.

2016:

- Made Twins Opening Day roster for first time in career and spent entire season with Minnesota.
- Earned first major league win April 17 vs. Los Angeles-AL, pitching 2.0 scoreless innings with four strikeouts.
- Set career-high with 3.0 innings pitched April 22 at Washington; recorded first major league at-bat and struck out against Gio Gonzalez.
- ₱ Posted a 1.50 ERA (12.0 IP, 2 ER) with 15 strikeouts in 10 April games.
- Struck out multiple batters in 21 games, including season-high of four, done three times: April 17 vs. Los Angeles-AL, July 21 at Boston and July 27 vs. Atlanta.

IP: 3.0, 4/22 at WAS

SO: 4, 3x, last 7/27 vs. ATL Win-Streak: 2, 6/12-9/29

IP: 3.0, 4/22/16 at WAS

SO: 4. 3x. last 7/27/16 vs. ATL

Win-Streak: 2, 6/12-9/29/16

- # Held right-handed hitters to a .266 (50-for-188) average and left-handers to a .306 (30-for-98) average.
- Ranked second on Twins staff in games (65) and fifth in strikeouts (80).
- * Allowed just 14 of 41 inherited runners to score (34.1%).
- * Set career-highs in games (65), innings pitched (71.2) and strikeouts (80).

2015: Was optioned from Twins spring training to Triple-A Rochester March 20...was recalled by Minnesota five different times during the season... did not allow a home run at Rochester in 19 appearances from April 19-July 28...set single-game career-high with eight strikeouts (9 batters faced) at Rochester in 3.0 innings pitched July 3 at Lehigh Valley...held opponents scoreless in eight July appearances while at Rochester (15.0 IP) with two walks and 19 strikeouts...combined to post a 0.34 ERA (26.1 IP, 1 ER) in final two months at Rochester before being recalled by Minnesota September 1...converted eight straight save opportunities for the Red Wings June 30-August 18...finished tied for team lead in saves with Rochester (14)...ended season with Twins with 10.2 scoreless inning streak from September 13 through season's end...combined to go 2-1, 1.96 ERA (64.1 IP, 14 ER) with 14 walks and 65 strikeouts in 59 games at Rochester and Minnesota.

2014: Was in Twins spring training, optioned to Triple-A Rochester March 24 but recalled from Rochester and was on Opening Day roster as Brian Duensing was placed on Paternity List...made one appearance and was optioned to Rochester April 3; recalled again April 12...posted a 1.29 ERA (7.0 IP, 1 ER) in first nine appearances overall with Minnesota...optioned to Rochester May 18...struck out at least one batter in 14 straight appearances May 29-July 5 with Rochester...ranked third on the Red Wings staff with 39 appearances and led the club in saves with 10 (12 opportunities)...15 of final 19 appearances for Red Wings were scoreless (since July 11), posting a 2.18 ERA (20.2 IP, 5 ER) in that span...recalled September 2...pitched in 10 games in September, posting a 2.70 ERA (6.2 IP, 2 ER) with no walks and seven strikeouts.

2013: Participated in his first Twins major league spring training; optioned March 11...began season with Double-A New Britain...did not allow an earned run in 15 consecutive appearances (16.2 IP) April 21-May 28, and was promoted to Triple-A Rochester May 30...did not allow an earned run in first 10 appearances (11.2 IP) for the Red Wings May 30-June 23...recalled by Minnesota July 11 when Caleb Thielbar was placed on the Bereavement List...made major league debut July 11 at Tampa Bay, pitching 1.1 scoreless innings with one strikeout...optioned to Triple-A Rochester July 13...recalled August 20; appeared in one game for the Twins and optioned back to Rochester August 23...converted 14 of 15 save opportunities for the Red Wings, leading the club in saves...recalled September 9 and posted a 1.00 ERA (9.0 IP, 1 ER) in seven September games... posted a 3.03 ERA (68.1 IP, 23 ER) with 76 strikeouts and 19 walks in 61 games between all three levels...led Twins minor leaguers in saves (21)... named reliever on MiLB.com Twins organizational All-Star team...ranked 15th best prospect in Twins system by Baseball America entering 2014.

2012: Started season with Single-A Beloit and won in first appearance, tossing 2.0 scoreless innings April 6 vs. Peoria...recorded at least one strikeout in 20 of 22 appearances for the Snappers, totaling 53 in 39.0 innings...struck out multiple batters in 15 appearances...selected to play in the Midwest League All-Star Game...promoted to Single-A Ft. Myers June 20...named Twins minor league Pitcher of the Week June 15, tossing 5.2 scoreless innings with three saves, no hits allowed, no walks and 12 strikeouts in five games...named Twins minor league Pitcher of the Month for June, going 0-1, 0.64 ERA (14.1 IP, 1 ER) with two saves and 27 strikeouts in nine games...recorded at least one strikeout in all 22 appearances for the Miracle, totaling 44 in 30.1 innings...struck out multiple batters in 15 appearances...combined to go 4-1, 2.08 ERA (69.1 IP, 16 ER) with

12 saves, 97 strikeouts and 20 walks in 44 appearances between both levels...named reliever on Mil.B.com Twins organizational All-Star team... played for Peoria Javelinas in the Arizona Fall League, going 1-0, 2.45 ERA (14.2 IP, 4 ER) with three walks and seven strikeouts in 10 games... added to the Twins 40-man roster in November.

2011: Spent entire season with Single-A Beloit...did not allow a run in 13 consecutive appearances (14.2 IP) May 23-June 28...posted a 2.13 ERA (12.2 IP, 3 ER) in 10 June appearances...recorded at least one strikeout in 11 straight appearances (23 total) July 9-August 15...allowed just three home runs on the season and just one in final 40 appearances since May 2...tied for team-lead in appearances (48).

2010: Started season with Single-A Beloit...went 3-6, 4.29 ERA (65.0 IP, 31 ER) in 13 games (12 starts) for the Snappers...transferred to Rookie Elizabethton July 19...eight of 10 appearances for the E-Twins were scoreless — seven of those scoreless appearances were outings of 2.0 innings-or-more.

2009: Spent entire season with Rookie GCL Twins...named Twins minor league Pitcher of the Week July 17, going 1-0, 0.00 ERA (7.0 IP) with two hits allowed and 15 strikeouts in one start...went 2-1, 1.73 ERA (26.0 IP, 5 ER) in five August games (4 starts)...finished second in the GCL in strikeouts (60).

2008: Spent first professional season with GCL Twins, going 0-1, 3.27 ERA (11.0 IP, 4 ER) in six games (1 start)...ranked 30th best prospect in the Twins organization by Baseball America entering the 2009 season.

PROFESSIONAL: Selected by Twins in 30th round of 2008 First-Year Player Draft; signed by Twins scout Dan Cox.

					200	TON	MIDIO.	nie.	BUILDIO	1444	910	11705.20	0.00000		1000			11.50	
						TON		_	CHING	RELUI									
YEAR	CLUB	W-L	ERA	G	GS	CG	SH	SV	IP	H	R	ER	HR	HB	BB	SO	WP	K/9	BAA
2008	GCL Twins	0-1	3.27	6	1	0	0	0	11.0	10	4	4	0	1	3	8	0	6.5	.244
2009	GCL Twins	3-4	3.62	11	9	0	0	0	54.2	55	30	22	2	4	9	60	5	9.9	.258
2010	Elizabethton	1-0	1.08	10	0	0	0	1	25.0	18	6	3	1	4	4	26	1	9.4	.196
	Beloit	3-6	4.29	13	12	0	0	. 0	65.0	76	43	31	7	8	18	40	7	5.5	.287
2011	Beloit	4-3	3.87	48	3	0	0	2	76.2	82	41	33	3	8	24	69	6	8.1	.271
2012	Beloit	3-0	1.38	22	0	0	0	6	39.0	29	8	6	1	1	9	53	5	12.2	.206
	Ft. Myers	1-1	2.97	22	0	0	0	6	30.1	24	12	10	2	2	11	44	1	13.1	.212
2013	Rochester	1-2	4.41	30	0	0	0	14	32.2	33	18	16	3	1	8	36	0	9.9	.256
	New Britain	1-2	2.22	22	0	0	0	7	24.1	21	10	- 6	0	3	8	30	2	11.1	.216
	MINNESOTA	0-0	0.79	9	0	0	0	0	11.1	9	6	1	0	0	3	10	- 1	7.9	.205
2014	Rochester	3-4	2.80	39	0	0	0	10	45.0	41	18	14	2	2	12	46	1	7.6	.246
	MINNESOTA	0-0	4.74	25	0	0	0	0	19.0	23	13	10	2	2	6	16	1	7.6	.307
2015	Rochester	2-1	1.10	33	0	0	0	14	41.0	25	5	5	2	1	5	46	4	10.1	.174
	MINNESOTA	0-0	3.47	26	0	0	0	0	23.1	21	9	9	4	1	9	19	1	7.3	.239
2016	MINNESOTA	3-2	5.02	65	0	0	0	0	71.2	80	46	40	13	3	24	80	5	10.0	.280
Minor	League Totals	22-24	3.04	256	25	0	0	60	444.2	414	195	150	23	35	111	458	32	9.3	.243
Major	League Totals	3-2	4.31	125	0	0	0	0	125.1	133	74	60	19	6	42	125	8	9.0	.270

			TO	NKIN'S CAREE	R FIELDING	RECORD			
POSITION		PCT	G	PO	A	E	TC	DP	PB
Pitcher	16500	1.000	125	3	17	0	20	3	#8 111

		TO	NKIN'S	CAL	EER I	BATTI	NG RI	ECORD								
BATTING	AVG	AB	R	H	2B	3B	HR	RBI	SH	SF	HBP	BB	SO	SB	OBP	OPS
Career	.000	2	0	0	0	0	0	0	0	0	0	- 0	- 1	0	.000	.000

QUALIFYING NUMBERS

To qualify for the batting championship, a player must have a minimum of 502 plate appearances or 3.1 plate appearances-pernumber of his team's games.

To qualify for the ERA title a pitcher must have at least 162.0 innings pitched.

To qualify for the fielding championship, a player must have the highest percentage at his position and

(1) a catcher must have played in at least 81 games.

(2) an infielder or outfielder must have played in at least 108 games.

(3) a pitcher must have at least 162.0 innings pitched.



@KENNYS_VARGAS

KENNYS VARGAS

HEIGHT/WEIGHT: 6-5/275
BATS/THROWS: S/R
BORN: 8/1/90 in Canovanas, PR
OPENING DAY AGE: 26
RESIDES: Morovis, PR
ACQUIRED: Signed as an undrafted free agent, 2/25/09

M.L. SERVICE: 1 year, 65 days CONTRACT STATUS: Signed thru 2017



FIRST BASEMAN / DESIGNATED HITTER

19

PERSONAL: Kennys Vargas (pronounced KEN-ee)...wife, Marta... daughter, Kamila (7/8/14)...attended Luis Hernaiz Verone (PR) High School in Calle Autonomia, Canovanas, Puerto Rico, the sixth player from that school to play professionally.

CAREER HIGHLIGHTS: Has 335 RBI over four levels in last four seasons for average of 84 RBI-per-season...named AL Player of the Week July 10, 2016...homered from both sides of plate August 11, 2016, the fourth player in club history to do so (Chili Davis, Roy Smalley and Ryan Doumit)...named Eastern League Midseason All-Star in 2014...selected to SiriusXM Futures Game at Target Field in 2014...2014 Sherry Robertson Award winner for Twins minor league Player of the Year...led Florida State League in RBI

201	16 SINGLE-GAME HIGHS
Hits: 3, 9/13 at DET	HR: 2, 8/11 vs. HOU
RBI: 3, 8/11 vs. HOU	GS:
Hit-Streak: 7, 7/21-31	SB:
CARI	EER SINGLE-GAME HIGHS
Hits: 4, 6/22/15 vs. CWS	HR: 2, 8/11/16 vs. HOU
RBI: 5, 8/23/14 vs. DET	GS:
Hit-Streak: 8, 8/29-9/5/	14 SB:
WALK-OFF HITS	MULTI-HOMER GAMES
6/18/15 vs. STL (HR)	8/11/16 vs. HOU (both sides)

(93) in 2013...ranked 20th best prospect in Twins system by Baseball America entering 2014.

2016

- * Optioned from Twins spring training March 18 and began season at Triple-A Rochester.
- Named Twins minor league Player of the Week May 21, hitting .440 (11-for-25) with two doubles, four home runs, 10 RBI and six runs scored for the Red Wings.
- * Hit third career minor league grand slam June 3 at Louisville...hit another grand slam June 15 vs. Columbus.
- Recalled from Rochester July 4 (Trevor Plouffe disabled list).
- # Hit first career pinch-hit homer July 7 at Texas.
- Named AL Player of the Week July 10, hitting .471 (8-for-17) with five doubles, three home runs, four RBI and six walks in six games; led the AL in slugging percentage (1.294) and on-base percentage (.609).
- Recorded first career two-homer game, homers coming from both sides of the plate August 11 vs. Houston; first was left-handed off Doug Fister and second was right-handed off Tony Sipp...became fourth player in club history to do so, joining Roy Smalley (1986), Chili Davis (1992) and Ryan Doumit (2012).
- @ Optioned back to Rochester August 20.
- Played in 14 games for the Red Wings and was recalled again September 6.
- * Set single-season career-high with 10th home run September 29 at Kansas City.
- # Hit .378 (17-for-45) as right-handed batter and .168 (18-for-107) as left-handed batter with Twins.
- Combined to hit .232 (112-for-482) with 27 doubles, 25 home runs and 78 RBI in 143 games between Rochester and Minnesota.

2015: Made Twins Opening Day roster for first time in career and was Opening Day designated hitter, batting fifth April 6 at Detroit...hit .248 (26-for-105) with three doubles, three home runs and 10 RBI for the Twins before being optioned to Triple-A Rochester May 19...recorded two-homer game with four RBI for Red Wings May 22 at Norfolk (Game 1)...recalled from Rochester June 8...hit first career walk-off home run June 18 vs. St. Louis, hitting a solo shot in the bottom of the ninth inning, giving the Twins a 2-1 victory...recorded career-high four hits, including a home run and season-high four RBI June 22 vs. Chicago-AL...appeared in 18 games for the Twins and was optioned to Double-A Chattanooga July 1...named Southern League Player of the Week August 10, hitting .435 (10-for-23) with one double, two triples, three home runs, 10 RBI, seven walks and a .548 on-base percentage in seven games...promoted to Rochester August 11...named Twins minor league Player of the Week August 16, hitting .391 (9-for-23) with two doubles, one home run, eight RBI, nine walks and a .563 on-base percentage in eight games...recalled by Minnesota September 1 as part of September additions...named first baseman on Mil.B.com Twins organizational All-Star team...named MVP of Puerto Rican Winter League, playing for Mayaguez.

2014: Was optioned to Double-A New Britain from Twins spring training March 9...named Twins minor league Player of the Week May 4 after hitting .476 (10-for-21) with two doubles, three home runs, seven RBI and five walks in seven games...hit .358 (38-for-106) with seven doubles, five home runs and 24 RBI in 29 May games...hit six home runs with 20 RBI in an 11-game span June 6-19...named Eastern League Midseason All-Star., participated in the SiriusXM Futures Game at Target Field July 13 for the World Team; batted fourth and played first base, going 1-for-4 with a double...hit .281 (100-for-356) with 17 doubles, 17 home runs and 63 RBI in 97 games for the Rock Cats and was recalled July 31 when the Twins traded outfielder Sam Fuld to Oakland...made major league debut August 1 at Chicago-AL, batting sixth and playing first base; recorded first career hit with two-RBI double off Chris Sale...hit first career home run August 5 vs. San Diego, a three-run shot off Jesse Hahn...recorded multiple-RBI five times in first 15 games (through August 17), making him the first player in club history to do so...set season-high with five RBI August 23 vs. Detroit (Game 1)...through games of August 23, had 22 RBI in 21 games, the first rookie to have as many in such few games since Albert Pujols also had 22 in 2001...hit .309 (38-for-123) with seven doubles, four home runs, 24 RBI, 17 runs scored, 11 multi-hit games, hitting safely in 24 of 29 games in August...the 24 RBI were tied with Trevor Plouffe for third most in the AL and tied for fifth most in baseball...38 hits were tied for third most in the AL...among rookies in baseball during August, he ranked first in RBI, tied for second in hits, tied for third in runs, and sixth in batting average...among Twins all-time rookies, the 24 RBI tied him with Gary Gaetti (July 1982) for second most all-time for any month (record held by Jimmie Hall, 27 in August of 1963)...recorded 38 hits in August, paired with Danny Santana's 41, totaling 79, the second most in Twins history for two rookies in one month, trailing only Bernie Allen (44) and Rich Rollins (40), who combined for 84 in August of 1962...set season-high with eight-game hitting streak August 29-September 5, hitting .314 (11-for-35) with eight RBI during the streak...through games of September 3, he had 43 hits and 31 RBI in just 32 major league games; according to Elias, prior to Vargas, the most recent players who registered at least 40 hits and 30-or-more RBI in so few games into their careers were Albert Pujols (40/30 in his 29th game) and Joe DiMaggio (52/32 in 28th game)...recorded 38 RBI from August 1 through end of season, tied for fourth most in the AL since that date through the end of the season and tied for seventh most in baseball...led all rookies in baseball post-All-Star break in RBI (38), tied for sixth in hits (59), and tied for seventh in doubles (10)...had a 5.66 AB-per-RBI ratio, the second highest in Twins history for a rookie (min. 150 at-bats), trailing Brian Buscher (4.64 in 2008)...given the Sherry Robertson Award for Twins minor league Player of the Year.

2013: Spent season with Single-A Ft. Myers...hit .313 (30-for-96) with eight doubles, eight home runs, 30 RBI and 15 walks in 28 May games... hit .361 (30-for-83) with nine doubles and 18 RBI in 23 June games...named Florida State League Mid- and Postseason All-Star...recorded second career two-homer game and career-high six RBI July 27 vs. Clearwater...recorded 93 RBI, the most in the Florida State League and seventh most among all Single-A players...93 RBI marked the most for a Miracle player since Erik Lis had 97 in 2007...tied for second in the FSL in home runs (19)...hit .282 (42-for-149) with nine doubles and five home runs from the right side and .260 (80-for-308) with 24 doubles and 14 home runs from the left side...added to Twins 40-man roster November 20...ranked 20th best prospect in Twins system by Baseball America entering 2014.

2012: Spent season with Single-A Beloit...missed the Snappers first 29 games, serving part of a 50-game MLB drug suspension from August 11, 2011...hit two home runs in first game July 22 vs. Great Lakes...homered six times in first nine games July 22-31, including second professional grand slam July 28 at Peoria...reached base safely in final 22 games August 12-September 3, including a 12-game hitting streak August 12-24...named Twins minor league Player of the Week August 24, hitting :429 (12-for-28) with one double, one home run, five RBI and four runs scored in seven games...hit :296 (8-for-27) with no home runs and five RBI from the left side.

2011: Spent entire season with Rookie Elizabethton...homered in first two games June 21 and 22 vs. Bluefield...hit safely in season-high 10 straight games July 1-14, hitting .432 (16-for-37) with 15 RBI and a .488 on-base percentage in that span...suspended for 50 games August 11 for violating MLB's drug policy...hit .349 (15-for-43) with three extra-base hits from the right side and .313 (41-for-131) with 14 extra-base hits from the left side.

2010: Spent entire season in Gulf Coast League...named GCL Postseason All-Star...hit .383 (36-for-94) from the left side and .208 (10-for-48) from the right side...led team in batting average (.324), RBI (26), doubles (15) and slugging percentage (.507), second in games (39), and third in at-bats (142)...finished second in Gulf Coast League in doubles.

2009: Spent first professional season with GCL Twins...hit first professional grand slam and home run in second career game June 28 at GCL Rays...hit .333 (6-for-18) with two homers from the right side and .242 (22-for-91) with one home run from the left side.

PROFESSIONAL: Signed by Twins as undrafted free agent February 25, 2009; signed by scout Hector Otero.

VARGAS' PLAYING RECORD																			
YEAR	CLUB	AVG	G	AB	R	Н	2B	3B	HR	RBI	SH	SF	НВ	BB	SO	SB	CS	OBP	OPS
2009	GCL Twins	.257	35	109	12	28	7	0	3	18	0	-1	3	17	34	2	0	.369	.773
2010	GCL Twins	.324	39	142	24	46	15	1	3	26	0	2	3	13	40	1	0	.388	.895
2011	Elizabethton	.322	44	174	27	56	11	0	6	33	0	1	1	15	50	0	0	.377	.865
2012	Beloit	.318	41	154	22	49	10	1	11	36	0	3	1	28	41	0	0	.419	1.030
2013	Ft. Myers	.267	125	457	68	122	33	1	19	93	0	6	7	50	105	0	0	.344	.813
2014	New Britain	.281	97	356	50	100	17	0	17	63	0	3	3	43	68	0	2	.360	.832
	MINNESOTA	.274	53	215	26	59	10	1	9	38	0	4	3	12	63	0	0	.316	.772
2015	Chattanooga	.287	35	122	20	35	3	2	7	24	0	- 1	2	26	32	0	0	.417	.934
	Rochester	.279	38	122	20	34	6	0	6	22	0	- 1	2	26	39	0	0	.411	.886
	MINNESOTA	.240	58	175	18	42	4	0	5	17	0	0	0	9	54	0	0	.277	.626
2016	Rochester	.233	96	330	41	77	16	1	15	58	0	4	2	66	89	1	0	.361	.785
	MINNESOTA	.230	47	152	27	35	11	0	10	20	0	1	0	24	57	0	0	.333	.833
Minor	League Totals	.278	550	1966	284	547	118	6	87	373	0	22	24	284	498	4	2	.372	.849
Major	League Totals	.251	158	542	71	136	25	1	24	75	0	5	3	45	174	0	0	.309	.743

		V.	ARGAS' CAREE	R FIELDING	RECORD			
POSITION	PCT	G	P0	A	E	TC	DP	PB
First Base	.992	63	459	33	4	496	44	200 <u>-</u> II





HEIGHT/WEIGHT: 5-11/163

BORN: 6/22/94 in Maracaibo, VZ

OPENING DAY AGE: 22
RESIDES: Maracaibo, VZ

ACQUIRED: Signed as undrafted free agent, 9/8/11

M.L. SERVICE: None

CONTRACT STATUS: Signed thru 2017



INFIELDER



@ENGELB22

PERSONAL: Engelb Stalin Vielma (pronounced EN-jel vee-EL-ma)...signed as 17-year-old from Maracaibo, Venezuela in 2011.

2016:

- Was an invite to Twins spring training for first time in career; reassigned to minor league camp March 14 and began season with Double-A Chattanooga.
- Placed on 7-day disabled list April 13 with a right hamstring strain; reinstated April 21.
- Played in eight games for the Lookouts before being placed back on disabled list May 2 with left oblique strain; reinstated May 28 and reported to Single-A Ft. Myers, where he played eight games.
- * Promoted back to Chattanooga June 7.
- # Hit .338 (26-for-77) as right-handed batter for the Lookouts and .249 (59-for-237) as left-handed batter.
- Combined to hit .265 (90-for-339) with seven doubles, four triples, 52 runs scored and 12 stolen bases in 98 games between Ft. Myers and Chattanooga...played 61 games (all starts) at shortstop, 22 games (all starts) at third base and 14 games (all starts) at second base.
- * Added to Twins 40-man roster November 18.
- Named 25th best prospect, best defensive infielder and possessing best infield arm in Twins system by Baseball America entering 2017.

2015: Spent entire season with Single-A Ft. Myers...hit second professional home run May 3 vs. Charlotte...named Twins minor league Player of the Week June 16, hitting. 467 (7-for-15) with one double, two RBI, two runs scored and a .529 on-base percentage in four games for the Miracle...placed on 7-day disabled list July 9 with a sprained left shoulder; reinstated July 18...played 120 games (118 starts) at shortstop for the Miracle, his only defensive position played...led Miracle in hits (119), at-bats (441) and stolen bases (35), ranked second in games (120), runs (49) and total bases (135)...ranked sixth in Florida State League in stolen bases, and tied for seventh among all High-A players...played for Tigres de Aragua in the Venezuelan Winter League...ranked 18th best prospect, best defensive infielder and best infield arm in Twins system by Baseball America, entering 2016.

2014: Spent entire season with Single-A Cedar Rapids...named Twins minor league Player of the Week May 9, batting .423 (11-for-26) with two doubles, one triple, eight runs scored and three RBI in seven games...hit his first professional home run August 19 vs. Quad Cities, a solo shot... played 105 games (all starts) at shortstop and seven games (all starts) at second base...set career-highs in games (112), at-bats (418), runs (63), hits (111), doubles (13), triples (4), RBI (33) and walks (28)...named 22nd best prospect and best defensive infielder in the Twins system by Baseball America entering 2015.

2013: Started second professional season with GCL Twins...hit .237 (31-for-131) in 42 games for GCL...played 36 games at shortstop and six at third base...promoted to Rookie Elizabethon August 24 and played six games to finish the season.

2012: Spent first professional season with DSL Twins...ranked second on the club in runs (24) and stolen bases (16), and third in hits (42) and total bases (52).

PROFESSIONAL: Signed by Twins as undrafted free agent September 8, 2011; signed by scout Jose Leon.

						VIEL	MA'S	PLAY	ING I	RECOR	D								
YEAR	CLUB	AVG	G	AB	R	H	2B	3B	HR	RBI	SH	SF	НВ	BB	SO	SB	CS	OBP	OPS
2012	DSL Twins	.268	44	157	24	42	- 4	3	0	19	0	2	4	18	27	16	5	.354	.685
2013	GCL Twins	.237	42	131	20	31	3	0	0	- 11	2	2	2	15	23	7	3	.320	.580
	Elizabethton	.217	6	23	7	5	0	0	0	1	0	0	2	1	7	1	0	.308	.525
2014	Cedar Rapids	.266	112	418	63	111	13	4	1	33	5	5	3	28	71	10	6	.313	.636
2015	Ft. Myers	.270	120	441	49	119	9	2	1	29	18	6	1	35	71	35	12	.321	.627
2016	Ft. Myers	.200	8	25	5	5	0	0	0	0	0	0	0	5	8	2	0	.333	.533
	Chattanooga	.271	90	314	47	85	7	4	0	21	13	3	3	34	62	10	8	.345	.663
Minor	League Totals	.264	422	1509	215	398	36	13	2	114	38	18	15	136	269	81	34	.327	.636



<mark>ryan</mark> Vogelsong

HEIGHT/WEIGHT: 6-4/215 BATS/THROWS: R/R

BORN: 7/22/77 in Charlotte, NC

OPENING DAY AGE: 39 RESIDES: Downingtown, PA

ACQUIRED: Signed as minor league free agent, 1/11/16

NON-ROSTER INVITE

IP: 6.0, 3x, last 8/21 vs. MIA

Win-Streak: 1, 3x, last 8/26

SO: 7. 9/22 at MIL

IP: 9.0. 8/1/14 at NYM

SO: 9. 6/4/14 at CIN

M.L. SERVICE: 10 years, 20 days CONTRACT STATUS: Signed thru 2017 P

RIGHT-HANDED PITCHER

32

2011

Walks: 5, 9/27 vs. CHC

Walks: 6, 4/26/04 vs. CIN

CG: 2. last 8/1/14 at NYM

2016 SINGLE-GAME HIGHS

CAREER SINGLE-GAME HIGHS

Win-Streak: 6, 2x, last 5/8-6/15/12 Low-Hit: 2, 8/1/14 at NYM

CG- -

Low-Hit: -

PERSONAL: Ryan Andrew Vogelsong...wife, Nicole...son, Ryder (8/26/09)...1995 graduate of Octorara High School in Atglen, PA (located near Lancaster, PA, outside of Philadelphia), where he played baseball, basketball and soccer...also played baseball at Kutztown (PA) University...inducted into the Kutztown University Athletics Hall of Fame October 21, 2005...has been a part owner of Marucci Bat Company since 2004; company is based in Baton Rouge, LA.

2016-

- Returned to Pittsburgh's organization after signing December 21, 2015...began season in Pirates bullpen.
- Was the winning pitcher in first appearance April 8 at Cincinnati his first win in a Pittsburgh uniform since September 14, 2005.
- Suffered facial fracture May 23 vs. Colorado after being hit in the left eye on batted ball by Jordan Lyles...placed on 15-day disabled list May 24.
- Underwent surgery to repair facial fractures June 2, a surgery performed at Allegheny General Hospital by Dr. Randall Beatty.
- Threw a simulated game and made six rehab starts between Double-A Altoona and Triple-A Indianapolis.

Recalled from rehab assignment and reinstated from 60-day disabled list August 4.

- Recorded 900th career strikeout October 2.
- # Held right-handed batters to a .230 (41-for-178) average compared to .285 (39-for-137) against left-handed batters.
- Went 2-6, 4.79 ERA (67.2 IP, 36 ER) in 14 starts for the Pirates and 1-1, 4.91 ERA (14.2 IP, 8 ER) in 10 relief appearances.
- 2015: Began season in San Francisco's bullpen, but ended up starting in the Giants opening series at Arizona in place of Jake Peavy, whose spot in the rotation was pushed back due to back tightness...ejected for the first time in career July 5 at Washington, for arguing the strike zone with home plate umpire Phil Cuzzi in the fifth inning...moved back to bullpen following the All-Star break as Tim Hudson was activated from the disabled list...hit first career home run September 3 at Colorado, off Chris Rusin; at 38-years-old, became the oldest player in Giants franchise history (New York & San Francisco) at the time of his first career home run (38 years, 43 days)...went 8-10, 4.50 ERA (116.0 IP, 58 ER) in 22 starts and 1-1, 5.68 ERA (19.0 IP, 12 ER) in 11 relief appearances.
- 2014: Spent entire season with San Francisco...threw second career complete game August 1 at New York-NL...allowed one run on two hits in his start in Game Four of the Division Series vs. Washington, becoming the only starting pitcher in baseball history to allow one run-or-fewer in each of his first five career postseason starts (since 1903)...became second pitcher in postseason history to have five consecutive starts of allowing one run-or-fewer (also Curt Schilling, who did so in six straight starts from October 21, 1993-October 31, 2001)...started Game Four of the World Series against Kansas City and did not factor in the decision, allowing four runs in 2.2 innings pitched...posted career-high in starts (32) during regular season.
- 2013: Pitched for Team USA in the World Baseball Classic, going 1-1, 3.72 ERA (9.2 IP, 4 ER) in two starts before the US was eliminated in the second round...earned first career WBC victory in a start March 9 vs. Italy, pitching 4.0 innings, allowing two runs on six hits in a 6-2 win...pitched in elimination game against Puerto Rico in round two March 15 and suffered the loss...hit by a pitch on his right hand while batting against Craig Stammen (X-rays later showed a dislocated joint in the pinky finger of his pitching hand and it was broken above and below the finger)... underwent surgery on fractured right hand May 21 at Stanford Hospital (surgery performed by Dr. Tim McAdams) and was placed on the 60-day disabled list...made four rehab starts between July 23-August 4 before being reinstated August 9.
- 2012: Missed the first four weeks of spring training and began the season on 15-day disabled list with a strained lower back, which he injured while doing squats at home during the first week of February...made two rehab starts with Triple-A Fresno before joining the Giants April 15...was leading the NL in ERA (2.27) as late as August 12...went 3-0, 1.09 ERA (2.4.2 IP, 3 ER) in four postseason starts...became second Giants pitcher in previous 100 years to have three straight starts of allowing one earned run-or-fewer in a single postseason...struck out nine batters and pitched 7.0 innings in a 6-1 victory in Game Six of the NLCS, forcing a decisive Game Seven...started and won Game Three of the World Series at Detroit October 27, pitching 5.2 scoreless innings.

2011: Was a non-roster invite to San Francisco spring training and began season with Triple-A Fresno...had contract purchased April 17...made first major league appearance since 2006 and first as a Giant since 2001 when he relieved Tim Lincecum April 18 at Colorado...made first start for the Giants April 28 at Pittsburg, marking his first major league start since September 2004 at Philadelphia (went 2,412 days between wins as a starter)...threw first career major league complete game May 14 at Chicago-NL...selected to NL All-Star team by manager Bruce Bochy; according to Elias, the only other player to make an All-Star team in his first season after returning from a four-plus season absence was Mickey Harris of the Red Sox in 1946...named the Willie Mac Award winner prior to the game September 9 vs. Los Angeles-NL; annual honor is bestowed upon most inspirational player on team, as voted upon by Giants players, coaches, training staff and fans...finished fourth in the NL in ERA (2.71)...his 2.15 ERA (109.0 IP, 26 ER) at home was the third-lowest in the NL, trailing only Clayton Kershaw (1.69) and Cliff Lee (1.94).

2010: Signed minor league deal with Philadelphia January 6 and began season with Triple-A Lehigh Valley...released by Philadelphia July 15... signed by Los Angeles-AL July 27 and finished regular season with Triple-A Salt Lake...went 3-8, 4.81 ERA (95.1 IP, 51 ER) in 33 games (14 starts) with the two teams...posted a 6-2, 2.25 ERA (60.0 IP, 15 ER) in 11 starts with La Guaria during the Venezuelan Winter League.

2009: Pitched third season in Japan, this time in Japan Pacific League for the Orix Buffaloes, going 1-4, 4.54 ERA (41.2 IP, 21 ER) with 16 walks and 56 strikeouts in 30 games (2 starts).

2008: Spent second season in Japan Central League, pitching again for Hanshin, going 3-4, 3.99 ERA (65.1 IP, 29 ER) with 19 walks and 50 strikeouts in 12 starts.

2007: Spent first season in Japan Central League, pitching for the Hanshin Tigers...ranked third on the club in innings pitched (106.2) and strikeouts (91).

2006: Began season in Pittsburgh's bullpen...pitched a career-high 5.0 innings of relief May 27 vs. Houston...designated for assignment June 27 and assigned to Triple-A Indianapolis July 7 where he finished the season.

2005: Spent first full season pitching exclusively in relief with Pittsburgh and established career-high in appearances (44)...ranked fifth among National League relief pitchers in innings pitched (81.1).

2004: Spent first full season in the major leagues with Pittsburgh...began season in starting rotation...lost career-high seven straight decisions April 14-June 18...became the first Pittsburgh pitcher ever to post an ERA over 6.00 while making at least 20 starts in a season.

2003: Spent majority of season with Triple-A Nashville (Pittsburgh), where he tied for third in the Pacific Coast League in wins (12) and ranked second in strikeouts (146)...recalled by Pittsburgh June 14...allowed one unearned run in 1.0 inning of relief while making season debut with Pirates June 15 at Tampa Bay, his first big league appearance since leaving the game on September 9, 2001...earned first major league win September 15 vs. Cincinnati, pitching 5.0 shutout innings.

2002: Spent majority of season on Pittsburgh's 60-day disabled list recovering from right elbow surgery (9/20/01)...made five rehab starts before being reinstated and optioned to Double-A Altoona August 1.

2001: Began season with Triple-A Fresno (San Francisco)...recalled by San Francisco May 26...recorded first major league hit May 29 vs. Arizona, doubling off Miguel Batista in first career plate appearance...acquired by Pittsburgh July 30 and was assigned to Nashville...recalled by Pittsburgh September 1...left his second start September 9 vs. Cincinnati with pain in right elbow...had reconstructive surgery to repair the ulnar collateral ligament in the elbow September 20, a surgery performed by Dr. James Andrews in Birmingham, AL.

2000: Led Texas League in strikeouts (147) while at Double-A Shreveport (San Francisco)...also ranked third in walks (69), fourth in innings pitched (155.1) and 10th in ERA (4.75)...led entire San Francisco organization in strikeouts...made major league debut with San Francisco September 2 vs. Chicago-NL, pitching 2.0 scoreless innings of relief...pitched with Grand Canyon during the Arizona Fall League.

1999: Split season between Single-A San Jose and Double-A Shreveport (San Francisco), combining to go 4-6, 3.68 ERA in 19 starts...earned honorable mention on California League's postseason All-Star team.

1998: Made professional debut with Salem-Keizer (San Francisco) and ranked fifth in the Northwest League in wins (6).

PROFESSIONAL: Selected by San Francisco in fifth round of 1998 First-Year Player Draft; signed by scout Alan Marr.

POSITION	PCT	G		31	PO		A		E	0.3		TC		DP		(c) =	PB
Pitcher	.967	28	9		72		132	1	7			211	ties i	14			.8. 1
	de-i		VOGE	LSON	6'S C	AREE	l BAT	TING	RECO	RD	1900						
BATTING	- 10.	AVG	AB	R	Н	2B	3B	HR	RBI	SH	SF	HBP	BB	SO	SB	OBP	OPS
Career		.138	311	24	43	9	0	1	12	41	1	5	16	133	0	.192	.369

VOGELSONG'S CAREER FIELDING RECORD

					VOGE	LSON	6'S \	WORL	D BAS	EBALL	. CLAS	SIC	RECOR	D						
YEAR	CLUB		W-L	ERA	G	GS	CG	SH	SV	IP	Н	R	ER	HR	НВ	BB	SO	WP	K/9	BAA
2013	USA	14.68	1-1	3.72	2	2	0	0	0	9.2	10	4	4	0	0	2	5	0	4.7	

					VOGE	LSO	(G'S	ALL-S	TAR G	AME R	ECO	RD O							
YEAR	HOST	W-L	ERA	G	GS	CG	SH	SV	IP	Н	R	ER	HR	НВ	BB	SO	WP	K/9	BAA
2011	Arizona	A CONTRACTOR OF THE PARTY OF TH	- 11 8	1100	a mile		D	ID NOT	PLAY			X865	78 N	100	99.3	1	44.0		

					1	OGEL	.SONI	'S P	ITCHIN	G REC	:ORD								
YEAR	CLUB	W-L	ERA	G	GS	CG	SH	SV	IP	Н	R	ER	HR	HB	BB	SO	WP	K/9	BAA
1998	Salem-Keizer	6-1	1.77	10	10	0	0	0	56.0	37	15	11	5	1	16	66	2	10.6	.186
	San Jose	0-0	7.58	4	4	0	0	0	19.0	23	16	16	3	1	4	26	2	12.3	.307
1999	San Jose	4-4	2.45	13	13	0	0	0	69.2	37	26	19	3	3	27	86	3	11.1	.154
	Shreveport	0-2	7.31	6	6	0	0	0	28.1	40	25	23	7	2	15	23	1	7.3	.336
2000	Shreveport	6-10	4.23	27	27	1	0	0	155.1	153	82	73	15	13	69	147	5	8.5	.260
	SAN FRANCISCO	0-0	0.00	4	0	0	0	0	6.0	4	0	0	0	0	2	6	0	9.0	.182
2001	Fresno	3-3	2.79	10	10	0	0	0	58.0	35	18	18	6	1	18	53	1	8.2	.170
	Nashville	2-3	3.98	6	6	0	0	0	31.2	26	15	14	2	1	15	33	1	9.4	.230
	SAN FRANCISCO	0-3	5.65	13	0	0	0	0	28.2	29	21	18	5	2	14	17	2	5.3	.257
	PITTSBURGH	0-2	12.00	2	2	0	0	0	6.0	10	10	8	1	0	6	7	0	10.5	.357
2002	Lynchburg	1-1	8.04	4	4	0	- 0	0	15.2	19	14	14	0	1	7	20	0	11.5	.297
	Altoona	1-5	5.56	8	8	0	0	0	43.2	47	27	27	5	6	10	35	2	7.2	.278
2003	Nashville	12-8	4.29	26	26	1	1	0	149.0	142	75	71	12	6	54	146	6	8.8	.250
	PITTSBURGH	2-2	6.55	6	5	0	0	0	22.0	30	19	16	1	2	9	15	1	6.1	.323
2004	PITTSBURGH	6-13	6.50	31	26	0	0	0	133.0	148	97	96	22	10	67	92	3	6.2	.285
2005	PITTSBURGH	2-2	4.43	44	0	0	0	0	81.1	82	43	40	5	8	40	52	7	5.8	.259
2006	Indianapolis	4-5	2.66	11	10	1	0	0	67.2	54	23	20	5	4	12	43	1	5.7	.217
	PITTSBURGH	0-0	6.39	20	0	0	0	0	38.0	44	27	27	2	7	16	27	4	6.4	.301
2007	Hanshin (Japan)	7-6	4.13	20	20	0	0	0	106.2	113	52	49	17	6	41	91	1	7.7	7
2008	Hanshin (Japan)	3-4	3.99	12	12	0	0	0	65.1	65	31	29	3	6	19	50	1	6.9	
2009	Orix (Japan)	1-4	4.54	30	2	0	0	0	41.2	39	26	21	4	4	16	56	1	12.1	
2010	Salt Lake	1-3	4.66	8	7	0	0	0	36.2	47	23	19	2	3	22	37	3	9.1	.315
	Lehigh Valley	2-5	4.91	25	7	0	0	1	58.2	60	38	32	6	3	40	73	0	11.2	.264
2011	Fresno	2-0	1.59	2	2	0	0	0	11.1	8	3	2	1	0	5	17	0	13.5	.195
1001	SAN FRANCISCO	13-7	2.71	30	28	1	1	0	179.2	164	62	54	15	5	61	139	1	7.0	.244
2012	Fresno	1-0	1.80	2	2	0	0	0	10.0	9	2	2	0	0	4	12	0	10.8	.243
	SAN FRANCISCO	14-9	3.37	31	31	0	0	0	189.2	171	76	71	17	8	62	158	3	7.5	.242
2013	Giants	0-0	0.00	1	1	0	0	0	2.0	2	0	0	0	0	0	2	0	9.0	.286
	San Jose	0-1	6.75	1	1	0	0	0	2.2	1	2	2	1	1	1	3	0	10.1	.111
	Richmond	2-0	0.82	2	2	0	0	0	11.0	10	- 1	1	1	0	2	8	0	6.5	.256
1000 1	SAN FRANCISCO	4-6	5.73	19	19	0	0	0	103.2	124	73	66	15	6	38	67	3	5.8	.299
2014	SAN FRANCISCO	8-13	4.00	32	32	1	0	0	184.2	178	86	82	18	9	58	151	2	7.4	.254
2015	SAN FRANCISCO	9-11	4.67	33	22	0	0	0	135.0	140	76	70	17	3	58	108	1	7.2	.265
2016	Altoona	1-0	2.45	2	2	0	0	0	11.0	8	3	3	1	0	2	4	0	3.3	.211
Migg.	Indianapolis	0-2	3.27	2	2	0	0	0	11.0	9	4	4	3	0	1	4	0	3.3	.220
	PITTSBURGH	3-7	4.81	24	14	0	0	0	82.1	80	51	44	11	4	40	61	4	6.7	.254
Minor	League Totals	48-53	3.94	170	150	3	1	- 1	848.1	767	412	371	78	46	324	838	27	8.9	.241
Japan	Totals	17-16	3.75	73	45	_ 1	1	0	273.2	256	125	114	29	19	106	250	6	8.2	
Maior	League Totals	61-75	4.48	289	179	2	1	0	1190.0	1205	641	592	129	64	471	900	31	6.8	.263

					VOGE	LSON	IG'S	DIVIS	ION SER	RIES R	ECOL	RD O							
YEAR	OPPONENT	W-L	ERA	G	GS	CG	SH	SV	IP	Н	R	ER	HR	НВ	BB	SO	WP	K/9	BAA
2012	Cincinnati	0-0	1.80	1	1	0	0	0	5.0	3	1	1	0	0	3	5	0	9.0	.176
2014	Washington	0-0	1.59	1	1	0	0	0	5.2	2	1	1	0	0	2	4	0	6.4	.105
Divisi	on Series Totals	0-0	1.69	2	2	0	0	0	10.2	5	2	2	0	0	5	9	0	7.6	.139

				VO	GELS	ONG'!	S CH/	AMPIO	NSHIP	SERIE	S RE	CORD							
YEAR	OPPONENT	W-L	ERA	G	GS	CG	SH	SV	IP	Н	R	ER	HR	НВ	BB	SO	WP	K/9	BAA
2012	St. Louis	2-0	1.29	2	2	0	0	0	14.0	8	2	2	0	1	3	13	0	8.4	.157
2014	St. Louis	0-0	12.00	1	1	0	0	0	3.0	7	4	4	1	0	2	1	0	3.0	.500
Champ	oionship Series Totals	2-0	3.18	3	3	0	0	0	17.0	15	6	6	1	1	5	14	0	7.4	.231

				YOG	ELSO	NG'S	WOR	.D SER	IES R	ECOR								
YEAR OPPONENT	W-L	ERA	G	GS	CG	SH	SV	IP	Н	R	ER	HR	НВ	BB	SO	WP	K/9	BAA
2012 Detroit	1-0	0.00	1	1	0	0	0	5.2	5	0	0	0	- 0	4	3	0	4.8	.250
2014 Kansas City	0-0	9.82	2	1	0	0	0	3.2	7	4	4	0	0	2	3	0	7.4	.412
World Series Totals	1-0	3.86	3	2	0	0	0	9.1	12	4	4	0	0	6	6	0	5.8	.324



ALEX WIMMERS

HEIGHT/WEIGHT: 6-2/218
RATS/THROWS- 1 /R

BORN: 11/1/88 in Cincinnati, OH

OPENING DAY AGE: 28
RESIDES: Cincinnati, OH

ACQUIRED: 1st round (21st overall), 2010 Draft

NON-ROSTER INVITE

IP: 2.0, 2x, last 9/22 vs. DET

IP: 2.0, 2x, last 9/22/16 vs. DET

SO: 3, 9/17/16 at NYM

Win-Streak: 1, 9/7/16

SO: 3, 9/17 at NYM

Win-Streak: 1, 9/7

M.L. SERVICE: 39 days

CONTRACT STATUS: Signed thru 2017

RIGHT-HANDED PITCHER

51

Walks: 3, 2x, last, 9/2 vs. CWS

Walks: 3, 2x, last 9/2/16 vs, CWS

2016 SINGLE-GAME HIGHS

CAREER SINGLE-GAME HIGHS

CG- -

CG- -

Low-Hit: - -

Low-Hit: -

PERSONAL: 2009 All-American and Big Ten co-Pitcher of the Year with Ohio State, going 9-2 with 136 strikeouts during his sophomore season...threw a perfect game at Archbishop Moeller High School in Cincinnati, OH, the first person in school history

to do so.

- Began season with Double-A Chattanooga and pitched in six games for the Lookouts before being promoted to Triple-A Rochester April 26.
- * Went 10-for-11 in save opportunities for the Red Wings.
- Did not allow a home run in final 25 games for Red Wings June 10-August 25.
- * Contract selected by Minnesota August 26.
- Made major league debut August 26 at Toronto, pitching 1.0 scoreless inning with no walks and two strikeouts; recorded first major league strikeout, fanning Justin Smoak.
- * Earned first major league win September 7 vs. Kansas City, pitching 1.0 scoreless inning of relief.
- Posted a 2.08 ERA (13.0 IP, 3 ER) with opponents hitting .182 (8-for-44) in final 12 appearances since September 5.
- © Combined to go 3-5, 4.01 ERA (74.0 IP, 33 ER) with 36 walks and 70 strikeouts in 61 games between Chattanooga, Rochester and Minnesota.

2015: Spent entire season with Double-A Chattanooga...started the season in the Lookouts rotation, making 18 starts before moving to the bullpen August 1...named Twins minor league Player of the Week June 19 after going 2-0, 0.00 ERA (14.2 IP) with five hits and four walks while striking out 20 in two starts...went 6-3, 4-90 ERA (93.2 IP, 51 ER) with 37 walks and 77 strikeouts as a starter and 2-1, 2.91 ERA (21.2 IP, 7 ER) with six walks and 23 strikeouts in 12 relief appearances.

2014: Began the season with Single-A Ft. Myers, making 11 relief appearances and seven starts...transferred to Double-A New Britain on July 22 where he appeared in 13 games to finish the season...combined to set single-season career-highs in appearances (31), innings pitched (84.0) and strikeouts (97).

2013: Pitched in just six games for the GCL Twins recovering from elbow surgery he had in April 2012.

2012: Began season with Double-A New Britain...pitched one game before being placed on the disabled list April 21 with a right elbow injury... made one rehabilitation appearance with GCL Twins.

2011: Split season between GCL Twins and Single-A Ft. Myers...named Florida State League Player of the Week August 29-September 5...ranked 25th best prospect in Twins organization by Baseball America entering 2012.

2010: Began professional career with Single-A Ft. Myers...named Florida State League Pitcher of the Week August 30...ranked seventh best prospect in the Twins organization by Baseball America.

PROFESSIONAL: Selected by Twins in first round (21st overall) in 2010 First-Year Player Draft out of Ohio State University; signed by scout Jay Weitzel.

						WIM	MER!	' Pli	CHING	RECO	RD								
YEAR	CLUB	W-L	ERA	G	GS	CG	SH	SV	IP	Н	R	ER	HR	НВ	BB	SO	WP	K/9	BAA
2010	Ft. Myers	2-0	0.57	4	4	0	0	0	15.2	6	1	1	0	0	5	23	0	13.2	.113
2011	GCL Twins	0-0	0.00	1	0	0	0	0	1.0	0	0	0	0	0	1	1	0	9.0	.000
	Ft. Myers	2-3	4.20	12	4	1	1	1	40.2	28	22	19	5	2	22	39	7	8.6	.189
2012	GCL Twins	0-1	40.50	1	1	0	0	0	0.2	4	3	3	0	0	1	0	-1	0.0	.800
	New Britain	0-0	4.15	1	1	0	0	. 0	4.1	6	2	2	1	0	2	3	0	6.2	.316
2013	GCL Twins	0-1	7.20	6	6	0	0	0	15.0	25	15	12	1	2	5	18	2	10.8	.357
2014	Ft. Myers	3-3	4.04	18	7	0	0	0	62.1	71	44	28	2	3	25	70	3	10.1	.284
	New Britain	1-0	3.74	13	1	0	0	1	21.2	19	9	9	3	0	6	27	1	11.2	.229
2015	Chattanooga	8-4	4.53	30	18	0	0	0	115.1	117	58	58	7	1	43	100	5	7.8	.270
2016	Chattanooga	0-1	6.43	6	0	0	0	0	7.0	10	5	5	0	0	1	. 6	0	7.7	.345
	Rochester	2-1	3.62	39	0	0	0	11	49.2	42	22	20	2	2	24	50	6	9.1	.226
	MINNESOTA	1-3	4.15	16	0	0	0	0	17.1	14	8	8	2	0	11	14	0	7.3	.237
Minor	League Totals	18-14	4.24	131	42	1	1	13	333.1	328	181	157	21	10	135	337	25	9.1	.256
Major	League Totals	1-3	4.15	16	0	0	0	0	17.1	14	8	8	2	0	- 11	14	0	7.3	.237

		WI	MMERS' CARE	ER FIELDING	RECORD			
POSITION	PCT	G	P0	A	E	TC	DP	PB
Pitcher	.800	16	3	1	1	5	0	

	TW
PLAYER	TWITTER HANDLE
Ehire Adrianza	
lose Berrios	@JOIaMaKina
Craig Breslow	CraigBreslow
Byron Buxton	@OfficialBuck103
Jason Castro	J_Castro15
Brian Dozier	@BrianDozier
	@TheDoof13
Eduardo Escobar	@escobarmaracay
Mitch Garver	@MitchGarver
	@kgib44
Chris Gimenez	@ChrisGimenez5
Stephen Gonsalves	@TheSGonsalves
Nick Gordon	@FlashGThe3rd
Zack Granite	@zgranite
Matt Hague	@mdhague
	@justincasehaley
Phil Hughes	@PJHughes45
Trevor May	@Trevmay65
John Ryan Murphy	@JRMurphv513
Ryan O'Rourke	@RyanO_Rourke
Daniel Palka	@Danielbpalka

	PLAYER	TWITTER HANDLE
	Ben Paulsen	@Benjaminpaulsen
373	Glen Perkins	@glenperkins
200	Jorge Polanco	@Jorge Polanco1
	Jake Reed	JakeyReed5
	Leonardo Reginatto	@leoreginatto
	Eddy Rodriguez	@EddyRodriguezU
8.8	Taylor Rogers	
	Dan Rohlfing	
	Randy Rosario	@Randy Rosario47
	Drew Rucinski	
	Miguel Sano	@SanoMiguel
8 -	Danny Santana	@DannySantana39
	Ervin Santana	
	Hector Santiago	@hecsantiago53
-	Aaron Slegers	
	Drew Stubbs	
	Nick Tepesch	@n_tepesch
	Michael Tonkin	
	Kennys Vargas	@kennys_vargas
ax.	Engelb Vielma	
8118	Alex Wimmers	@AlexWimmers21



TWINS FINAL STATISTICS - 2016

PLAYER	AVG	G	AB	R	H	2B	3B	HR	RBI	SH	SF	HB	BB	SO	SB	CS	E	OBI
Arcia, O	.214	32	103	8	22	4	0	4	12	0	0	1	10	46	0	0	2	.28
Beresford, J	.227	10	22	0	5	1	0	0	0	1	0	0	1	6	0	0	1	.26
Buxton, B	.225	92	298	44	67	19	6	10	38	4	3	3	23	118	10	2	4	.28
Centeno, J	.261	55	176	16	46	12	1	3	25	3	0	1	12	38	0	0	6	.31
Dozier, B	.268	155	615	104	165	35	5	42	99	2	5	. 8	61	138	18	2	8	.34
Ouffey, T	.000	26	1	0	0	0	0	0	0	1	0	0	0	1	0	0	1	.00
scobar, E	.236	105	352	32	83	14	2	6	37	2	1	. 1	21	72	1	3	10	.28
Grossman, R	.280	99	332	49	93	19	1	11	37	0	0	2	55	96	2	3	8	.38
(epler, M	.235	113	396	52	93	20	2	17	63	1	5	3	42	93	6	2	7	.30
Mastroianni, D	.000	7	9	1	0	0	0	0	0	0	0	0	2	4	1	0	0	.18
Nauer, J	.261	134	494	68	129	22	4	11	49	0	2	1	79	93	2	0	2	.36
Aurphy, J	.146	26	82	4	12	3	0	1	3	2	1	0	5	19	0	0	1	.19
lunez, E	.296	91	371	49	110	15	1	12	47	2	5	3	15	58	27	6	11	.32
ark, B	.191	62	215	28	41	9	1	12	24	0	3	5	21	80	1	0	1	.27
Plouffe, T	.260	84	319	35	83	13	1	12	47	1	3	2	19	60	1	0	7	.30
Polanco, J	.282	69	245	24	69	15	4	4	27	2	3	3	17	46	4	3	15	.33
Rosario, E	.269	92	335	52	90	17	2	10	32	2	3	2	12	91	5	2	4	.29
Sano, M	.236	116	437	57	103	22	1	25	66	0	3	1	54	178	1	0	18	.31
Santana, D	.240	75	233	29	56	10	2	2	14	1	1	1	12	55	12	9	4	.27
Schafer, L	.238	26	63	8	15	3	1	0	1	1	0	2	8	16	0	0	0	.34
Suzuki, K	.258	106	345	34	89	24	1	8	49	1	4	5	18	48	0	0	5	.30
/argas, K	.230	47	152	27	35	11	0	10	20	0	1	0	24	57	0	0	1	.33
PITCHERS	.125	162	24	1	3	0	0	0	0	2	0	0	2	14	0	0	11	.19
MINNESOTA	.251	162	5618	722	1409	288	35	200	690	27	43	44	513	1426	91	32	126	.311
OPPONENTS	.283	162	5722	889	1617	326	30	221	835	26	46	41	479	1191	78	20	86	.341

PITCHER	W	L	ERA	G	GS	CG	SH S	SV	IP.	H	R	ER	HR	HB	BB	SO	WP	BK	AVG
Abad, F	1	4	2.65	39	0	0	0	1	34.0	27		10	2	0	14	29	0	1	.220
Albers, A	0	0	5.82	6	2	0	0	0	17.0	27	16	11	5	0	6	16	1	0	.342
Berrios, J	3	. 7	8.02	14	14	0	0	0	58.1	74	56	52	12	5	35	49	1	0	.310
Boshers, B	2	0	4.25	37	0	0	0	0	36.0	35	21	17	3	1	. 7	37	1	0	.248
Chargois, J	1	1	4.70	25	0	0	0	0	23.0	25	12	12	0	1	12	17	3	0	.291
Dean, P	1	6	6.28	19	9	0	0	0	67.1	88	47	47	13	0	23	50	1	0	.321
Duffey, T	9	12	6.43	26	26	0	0	0	133.0	167	103	95	25	6	32	114	9	1	.301
Escobar, E	0	0	0.00	1	0	0	0	0	1.0	1	0	0	0	0	0	0	0	0	.250
Fien, C	1	0	7.90	14	0	0	0	0	13.2	21	12	12	5	0	3	12	1	0	.350
Gibson, K	6	11	5.07	25	25	1	0	0	147.1	175	89	83	20	4	55	104	9	0	.298
Graham, J	0	0	10.80	1	0	0	0	0	1.2	3	2	2	0	0	1	2	0	0	.375
Hughes, P	1	7	5.95	12	11	1	0	0	59.0	76	40	39	11	0	13	34	0	0	.313
lepsen, K	2	5	6.16	33	0	0	0	7	30.2	42	22	21	7	0	12	22	2	0	.333
Kintzler, B	0	2	3.15	54	0	0	0 1	17	54.1	59	22	19	5	2	8	35	0	0	.276
Light, P	0	1	9.00	15	0	0	0	0	14.0	15	14	14	2	0	15	14	5	0	.259
May, T	2	2	5.27	44	0	0	0	0	42.2	39	26	25	7	2	17	60	10	0	.232
Mejia, A	0	0	7.71	1	0	0	0	0	2.1	5	2	2	0	0	1	0	0	0	.455
Meyer, A	0	1	12.27	2	1	0	0	0	3.2	8	5	5	1	0	4	5	2	0	.421
Milone, T	3	5	5.71	19	12	0	0	0	69.1	84	53	44	15	1	22	49	3	1	.299
Nolasco, R	4	8	5.13	21	21	0	0	0	124.2	139	77	71	18	3	29	93	4	0	.287
O'Rourke, R	0	1	3.96	26	0	0	0	0	25.0	18	13	11	3	1	10	24	2	1	.207
Perkins, G	0	0	9.00	2	0	0	0	0	2.0	5	2	2	0	0	- 1	3	2	0	.500
Pressly, R	6	7	3.70	72	- 0	0	0	1	75.1	79	34	31	8	2	23	67	7	0	.266
Ramirez, N	0	0	6.14	8	0	0	0	0	14.2	15	10	10	5	0	10	11	2	0	.278
Rogers, T	3	1	3.96	57	0	0	0	0	61.1	63	29	27	7	5	16	64	1	0	.260
Santana, E	7	11	3.38	30	30	2	1	0	181.1	168	78	68	19	4	53	149	11	3	.245
Santiago, H	3	6	5.58	11	11	0	0	0	61.1	65	39	38	13	1	22	37	1	0	.267
Tonkin, M	3	2	5.02	65	0	0	0	0	71.2	80	46	40	13	3	24	80	5	0	.280
Wimmers, A	1	3	4.15	16	0	0	0	0	17.1	14	8	8	2	0	11	14	0	0	.237
MINNESOTA	59	103	5.08	162	162	4	3 2	26	1443.0	1617	889	814	221	41	479	1191	83	7	.283
OPPONENTS	103	59	4.05	162	162	0		58	1466.1	1409	722	660	200	44	513	1426	54	6	.251



...that the Twins longest 9.0-inning game ever played in terms of time was 4 hours and 11 minutes on July 23, 2016 as the Twins beat Boston in Fenway Park 11-9.

TWINS FINAL STATISTICS - 2016

PLAYER	PCT	G	GS	PO	A	E	TC	DP	TP	PB
	PITCHERS			i XIII						
Abad, F	1.000	39	0	0	3	0	3	1	0	
Albers, A Berrios, J	1.000 .929	6 14	2 14	1	3 12	0 1	4 14	1 0	0	
Boshers, B	.857	37	0		4	1	7	0	0	
Chargois, J	1.000	25	Ö	2 0	1	Ô	ĺ	0	0	
Dean, P	1.000	19	9	1	8	0	9	0	0	
Duffey, T	.957	26	26	9	13	1	23	1 0	0	
Escobar, E	.000	1 14	0	0	0	0	0 1		0	
Fien, C	1.000	14	0	0	1	0	1	0	0	
Gibson, K	1.000	25	25	12	27	0	39	1	0	
Graham, J	.000	1 12	0 11	0 3	0 6	0	0 9	0	0	
Hughes, P Jepsen, K	1.000 1.000	33	0	0	1	0	1	0	0	
Kintzler, B	1.000	54	0	5	15	0	20	0	0	
Light, P	1.000	15	0	2	5	0	7	1	0	
May, T	.500	44	0		0	1	2	Ō	0	
Mejia, A	1.000	1 2	0	1 0	2	1 0	2 2	0	0	
Meyer, A	.000	2	1	0 3	0	0	0	0	0	
Milone, T	1.000	19	12	3	12	0	15	0	0	
Nolasco, R	.958	21	21	6	17	1	24	1	0	
O'Rourke,R	1.000	26	0	3	2	0	5	0	0	
Perkins, G	.000 .929	2 72	0	0	0 10	0	0 14	0	0	
Pressly, R Ramirez, N	1.000	, / <u>/</u> 2	0	3	1	1	2	1	0	
Rogers, T	.850	8 57	0	1 4	1 13	0 3	2 20	0 1	0	
Santana, E	.966	30	30	20	8	1	29	3	0	
Santiago, H	1.000	11	11	3	0	1 0	3	3 0	0	
Tonkin, M	1.000	65	0	0 3	7	0	7	2	0	
Wimmers, A	.800	16	0	3	1	1	5	0	0	
	CATCHERS									
Centeno, J	.983	53	47	321	34	6	361	3	0	5
Murphy, J	.995	25	23	187	12	1	200	0	0	3
Suzuki, K	.993	99	92	679	28	5	712	2	0	1
	FIRST BASE									
Beresford, J	.971	6	4	28	5	1	34	6	0	
Kepler, M	1.000	2 95	0	5 811	0	0	5 866	0	0	
Mauer, J	.998		93	811	53	2 1		91	0	
Park, B	.995	24	24	189	17		207	25	0	
Plouffe, T	.991	13	13	106	10	1	117	10	0	
Vargas, K	.996	32	28	240	14	1	255	27	0	
	SECOND BASE									
Beresford, J	1.000	1	0	0	110	0	1	0	0	
Dozier, B Escobar, E	.989 1.000	151	151 2	286	419	8	713	118	0	
Nunez, E	.882	6 5	4	5 7	8 8	0	13 17	3	0 0	
Polanco, J	.958	5	5	9	14	2 1	24	3	0	
Santana, D	.000	3	0	0	0	0	0	2 3 0	0	
Juliana, D	THIRD BASE				······································					
Beresford, J	1.000	3	2	1	5	0	6	2	0	
Escobar, E	.980	23	20	13	35	1	49	4	0	
Nunez, E	.957	33	28	25	42	3	70	7	0	
Plouffe, T	.960	63	60	31	114	6	151	13	0	
Polanco, J	.864	9	9	2 35	17	3	22	2 10	0	
Sano, M	.896	42	42	35	94	15	144	10	0	
Santana, D	.833	1	1	1	4	1	6	0	0	
	SHORTSTOP									
Escobar, E	.970	71	66	87	200	9 6	296	62	0	
Nunez, E	.970	51	49	54	137		197	33	0	
Polanco, J	.942	47	45	50	128	11	189	26	0	
Santana, D	1.000	3	2	6	8	0	14	1	0	
	OUTFIELDERS									
Arcia, O	.963	29	26	50	2	2	54	0	0	
Buxton, B	.984	92	88	243	2	4	249	0	0	
Escobar, E	.000	2	0 72	0 122	0	0	0	0	0	
Grossman, R	.940	75	72	122	4	8	134	1	0	
Kepler, M	.971	112	101	224	9	7	240	4	0	
Mastroianni, D	1.000	6	3 01	176	0	0	100	0	0	
Rosario, E Sano, M	.979 .962	89 38	81 37	176 75	10 0	4 3	190 78	0	0	
Santana, D	.979	50 61	59	136	2	3	141	1	0	
Schafer, L	1.000	22	19	38	2	0	40	0	0	
TOTALS	.979	162	162	4329	1619	126	6065	126	0	9

TWINS FINAL CLUB STATISTICS - 2016

			OME		OAD		OTALS
AMERICAN LEAGUE		W	L	W	- L	W	L
VS. BALTIMORE		1	2	0	3	1	5
VS. BOSTON		1	2	2	2	3	4
VS. NEW YORK		1	3	1	2	2	5
vs. Tampa Bay		1	3	2	1	3	4
VS. TORONTO		1	3	0	3	1	6
TOTALS VS. EAST		5	13	5	11	10	24
VS. CLEVELAND		4	5	5	5	9	10
VS. CHICAGO		4	6	3	6	7	12
VS. DETROIT		0	9	4	6	4	15
VS. KANSAS CITY		3	6	1	9	4	15
TOTALS VS. CENTRAL		. 11	26	13	26	24	52
VS. HOUSTON		1	3	1	2	2	5
VS. LOS ANGELES		3	0	1	2	4	2
VS. OAKLAND		2	1	0	3	2	4
VS. SEATTLE		1	2	3	0	4	2
VS. TEXAS		2	1	3	1	5	2
TOTALS VS. WEST		9	1	8	8	17	15
TOTALS VS. A.L.		25	46	26	45	51	91
vs. atlanta		0	2	2	0	2	2
VS. MIAMI		2	1	0	0	2	1
VS. MILWAUKEE		1	1	1	1	2	2
VS. WASHINGTON		0	0	0	3	0	3
VS. NEW YORK		0	0	0	3	0	3
VS. PHILADELPHIA	Hage Siles	2	1	0	0	2	1
TOTALS VS. N.L.		5	5	3	7	8	12
OVERALL TOTALS		30	51	29	52	59	103
DOUBLEHEADERS (HOME)		WON 0	LOST 2	SPI	IT 0		
DOUBLEHEADERS (ROAD)		WON 0	LOST 0		IT 0		
DOUBLE HEADERS (NOAD)			OME		OAD	T	OTALS
		W	OIML	w	UND	W	L
SHUTOUTS		1	2	2	6	3	8
			0	0	0	1	
SHO - INDIVIDUAL		1				1	0
EXTRA INNINGS		6	4	0	6	6	10
ONE-RUN DECISIONS		11	9	4	20	15	29
TWO-RUN DECISIONS		9	11	3	8	12	19
VS. LH STARTERS		12	11	9	14	21	25
VS. RH STARTERS		18	40	20	38	38	78
GRASS FIELDS		30	51	27	48	57	99
ARTIFICIAL FIELDS		0	0	2	4	2	4
DAY GAMES		10	22	10	16	20	38
NIGHT GAMES		20	29	19	36	39	65
ATTENDANCE		1000	(01 547-0)		040.012		
HOME			(81 DATES)		246 AVG		
ROAD		2,215,948	(81 DATES)	27,	357 AVG		
DOUBLE BLAVO	MIN	OPP			DTEDC	WON	LOST
DOUBLE PLAYS	172	117			RTERS	37	71
TRIPLE PLAYS	0	0			LIEVERS	22	32
LEFT ON BASE	1124	1096		STF	REAKS	4	13
GRAND SLAM HR	2	1					
HOME RUNS - HOME	98	114					
HOME RUNS - ROAD	102	107					

TWINS VS. LEFT-HANDERS - 2016

BATTER	AVG	AB	H	2B	3B	HR	RBI	BB	IBB	SO	OBP	SLG
Arcia	.263	19	5	2	0	0	2	2	0	7	.333	.368
Beresford		0	0	0	0	0	0	1	0	0	1.000	
Buxton	.223	94	21	6	4	2	11	11	0	36	.299	.436
Centeno	.250	44		2	0	0	3	0	0	10	.267	.295
Dozier	.282	142	40	8	3		21	15	2	34	.352	.613
Escobar	.207	111	23	3	1	2	10	6	1	27	.246	.306
Gibson	.000	3	0	0	0	0	0	0	0	3	.000	.000
Grossman	.344	125	43	9	1	6	18	14	0	29	.418	.576
Kepler	.203	118	24	8	0	2	14	10	0	34	.273	.322
Mastroianni	.000	7	0	0	0	0	0	2	0	4	.222	.000
Mauer	.224	116	26	2	0	3	8	11	0	24	.291	.319
Murphy	.192	26	5	1	0	0	0	2	0	8	.250	.231
Nolasco	.000	1	0	0	0	0	0	0	0	<u>l</u>	.000	.000
Nunez	.311	90	28	5	0	5	15	3	0	15	.323	.533
Park	.170	53	9	3		2	5	/	0	18	.279	.377
Plouffe	.240	75	18	5	0	4	13	8	0	21	.314	.467
Polanco	.309	68	21	4	2	2	13	3	0	19	.342	.515
Rosario	.263	76	20	2	0	0	6	3	0	22	.305	.289
Sano	.227	97	22	5		6	15	16	<u>l</u>	39	.333	.485
Santana	.146	48	/	<u>l</u>		0	3	2	0	13	.196	.208
Santana	.000	2	0	0	0	0	0	0	0	2	.000	.000
Schafer	.421	19	8	2	0	0	1	2	0	5	.500	.526
Suzuki	.275	109	30	/	0	4	21	4	0	19	.296	.450
Tonkin	.000	2	0	0	0	0	0	0	0	1	.000	.000
Vargas	.378	45	17	4	0	5	10	7	1	12	.462	.800

PITCHER	AVG	AB	H	2B	3B	HR	RBI	BB	HB	S
Abad	.163	49	8	2	0	1	8	2	0	10
Albers	.176	17	3	0	0	1	2	0	0	2
Berrios	.290	124	36	4	0	5	23	20	1	2
Boshers	.241	58	14	3	0	0	5	2	0	- 17
Chargois	.281	32	9	2	0	0	8	7	1	
Dean	.293	- 58	17	3	1	2	13	5	0	
Ouffey	.266	278	74	19	1	6	31	13	4	6
scobar	.333	3	1	0	0	0	. 0	0	0	
ien	.292	24	7	0	0	3	5	1	0	
Gibson	.326	279	91	14	3	9	40	28	2	4
Graham	.000	3	0	0	0	0	0	1	0	
lughes	.385	78	30	4	0	2	10	9	0	1
epsen	.370	46	17	3	0	4	11	4	0	1
(intzler	.250	92	23	4	0	3	7	4	0	1
ight	.182	22	4	0	0	1	4	5	0	
Лау	.153	59	9	1	- 0	2	7	10	0	1
/lejia	1.000	2	2	1	0	0	0	0	0	
/leyer	.429	7	3	1	0	1	2	0	0	
Ailone	.276	58	16	2	0	4	11	4	1	1
Volasco	.267	225	60	14	3	6	25	14	3	4
)'Rourke	.077	26	2	0	0	1	3	3	0	1
Perkins	.400	5	2	0	1	0	1	0	0	
ressly	.252	119	30	7	0	0	18	18	0	3
Ramirez	.308	26	8	2	0	3	4	8	0	2
Rogers	.202	84	- 17	4	0	1	8	6	1	
Santana	.247	336	83	16	0	7	28	29	2	6
Santiago	.263	38	10	0	0	4	5	4	0	2
onkin	.306	98	30	6	3	8	20	12	1	2
Vimmers	.200	20	4	2	0	0	2	7	0	

		EXTR/	A INNIN	G GAMES (6-10] — 2016		
DATE	OPPONENT	W/L	INN	RECORD AFTER	WINNING PITCHER	LOSING PITCHER	SAVE
April 10	at KC	L.	10	0-6	Davis	May	
April 17	vs. LAA	W	12	3-9	Tonkin	Rasmus	
April 24	at WAS	= 8 L	16	5-14	Perez	Tonkin	
May 19	vs. TOR	L	11	10-30	Osuna	Pressly	Biagini
June 7	vs. MIA	W	11	17-40	Boshers	McGowan	
June 12	vs. BOS	W	10	19-43	Tonkin	Barnes	
July 1	vs. TEX	L	10	25-54	Bush	Abad	Dyson
July 16	vs. CLE	W	11	33-57	May	Colon	ree in
July 29	vs. CWS	W	12	39-63	May	Jennings	
July 30	vs. CWS	L	10	39-64	Ynoa	Abad	Robertson
August 19	at KC	L	10	49-73	Wang	Chargois	
August 29	at CLE	L	10	49-82	McAllister	Kintzler	440
Sept. 4	vs. CWS	= L	12	51-86	Minaya	Dean	Kahnle
Sept. 10	vs. CLE	W	12	53-89	Chargois	Colon	
Sept. 17	at NYM	L	11	55-94	Edgin	O'Rourke	
Sept. 27	at KC	A . I	- 11	56-101	Pounders	Milone	

TWINS VS. RIGHT-HANDERS - 2016

BATTER	AVG	AB	H	2B	3B	HR	RBI	BB	IBB	SO	OBP	SLG
Abad	.000	- 1	0	0	0	0	0	0	0	1	.000	.000
Arcia	.202	84	17	2	0	4	10	8	0	39	.280	.369
Beresford	.227	22	5	1	0	0	0	0	0	6	.227	.273
Berrios	1.000	1	1	0	0	0	0	0	0	0	1.000	1.000
Buxton	.225	204	46	13	2	8	27	12	0	82	.277	.426
Centeno	.265	132	35	10	1	3	22	12	0	28	.326	.424
Dozier	.264	473	125	27	2	31	78	46	4	104	.336	.526
Duffey	.000	1	0	0	0	0	0	0	0	1	.000	.000
Escobar	.249	241	60	11	1	4	27	15	0	45	.296	.353
Gibson	.000	4	0	0	0	0	0	1	0	2	.200	.000
Grossman	.242	207	50	10	0	5	19	41	0	67	.367	.362
Hughes	.000	2	0	0	0	0	0	0	0	2	.000	.000
Kepler	.248	278	69	12	2	15	49	32	3	59	.325	.468
Mastroianni	.000	2	0	0	0	0	0	0	0	0	.000	.000
Mauer	.272	378	103	20	4	8	41	68	10	69	.383	.410
Milone	1.000	2	2	0	0	0	0	0	0	0	1.000	1.000
Murphy	.125	56	7	2	0	1	3	3	0	11	.167	.214
Nolasco	.000	1	0	0	0	0	0	1	0	0	.500	.000
Nunez	.292	281	82	10	1	7	32	12	0	43	.326	.409
O'Rourke	.000	1	0	0	0	0	0	0	0	0	.000	.000
Park	.198	162	32	6	0	10	19	14	0	62	.273	.420
Plouffe	.266	244	65	8	1	8	34	11	0	39	.300	.406
Polanco	.271	177	48	11	2	2	14	14	0	27	.328	.390
Rosario	.270	259	70	15	2	10	26	9	2	69	.293	.459
Sano	.238	340	81	17	0	19	51	38	0	139	.315	.456
Santana	.265	185	49	9	1	2	11	10	0	42	.301	.357
Santana	.000	3	0	0	0	0	0	0	0	1	.000	.000
Schafer	.159	44	7	1	-1	0	0	6	0	11	.275	.227
Suzuki	.250	236	59	17	1	4	28	14	0	29	.304	.381
Vargas	.168	107	18	7	0	5	10	17	0	45	.280	.374

PITCHER	AVG	AB	H	2B	3B	HR	RBI	BB	HB	SO
Abad	.257	74	19	4	0	1	9	12	0	19
Albers	.387	62	24	7	1	4	12	6	0	10
Berrios	.330	115	38	11	0	7	24	15	4	22
Boshers	.253	83	21	4	1	3	15	5	1	20
Chargois	.296	54	16	5	0	0	7	5	0	12
Dean	.329	216	71	15	1	11	31	18	0	43
Duffey	.337	276	93	23	4	19	59	19	2	48
Escobar	.000	1	0	0	0	0	0	0	0	0
Fien	.389	36	14	4	0	2	5	2	0	3
Gibson	.273	308	84	15	0	11	40	27	2	48 0 3 59
Graham	.600	5	3	2	0	0	5	0	0	- 1
Hughes	.279	165	46	8	1	9	24	4	0	22
Jepsen	.313	80	25	7	1	3	14	8	0	13
Kintzler	.295	122	36	5	1	2	10	4	2	22 9
Light	.306	36	- 11	1	0	1	9	10	0	9
May	.275	109	30	12	1	5	23	7	2	38
Mejia	.333	9 12	3 5	1	0	0	23	1	0	38 0 3
Meyer	.417	12	5	2	0	0	2	4	0	3
Milone	.305	223	68	12	0	11	36	18	0	39
Nolasco	.305	259	79	13	1	12	44	15	0	51
O'Rourke	.262	61 5	16	1	0	2	4	7	1	13
Perkins	.600	5	3	0	0	0	1	1	0	- 1
Pressly	.275	178	49	6	2	8	25 8	5	2	37 8 37
Ramirez	.250	28	7	1	0	2		2	0	8
Rogers	.291	158	46	9	0	6	22	10	4	37
Santana	.244	349	85	20	0	12	34	24	2	86
Santiago	.268	205	55	15	3	9	34	18	1	31
Tonkin	.266	188	50	7	1	5	28	12	2	55 9
Wimmers	.256	39	10	2	0	2	7	4	0	9



...that only once in their 55 seasons have the Twins won three games in a row by the same score. They beat Boston on September 3, 1987, 2-1, and followed with 2-1 victories over Milwaukee the next two days, all three of which took place in the Metrodome. The Twins have twice lost three games in a row by the same score. They were 2-1 games, July 21-23, 1967, at California, and 4-3 decisions, May 2-4, 1988, the first two coming at Milwaukee and the third at Baltimore.

TWINS DAY-BY-DAY - 2016

Date Opp.	Score	W/L	Rcd.	Pos.	GA/ GB	Daily Attendance	Total Hm Att.	Date	Winner/Loser/Save
APRIL (7-17)		Bati	ting: .239	(198-f	or-827)	Pitching: 7	-17-2, 3.97 ER/	A (215.1 I	P, 95 ER)
4at BAL	2-3	L	0-1	T4th	-1.5	45,785	The latest		Britton/Jepsen
5OFF DAY									
6at BAL	2-4	L	0-2	5th	-2.0	12,622			Gallardo/Gibson/Britton
7at BAL	2-4	L	0-3	5th	-2.5	11,142			Jimenez/Hughes/O'Day
8at KC	3-4	L	0-4	5th	-3.5	27,166			Soria/Jepsen/Davis
9at KC	0-7	L	0-5	5th	-3.5	31,001			Kennedy/Milone
10at KC	^3-4	L	0-6	5th	-4.5	35,317			Davis/May
11CWS	1-4	L	0-7	5th	-5.0	*40,638	40,638	1	Quintana/Gibson/Robertson
12OFF DAY				5th	-5.0				
13CWS	0-3	L	8-0	5th	-6.0	21,008	61,646	2	Rodon/Hughes/Robertson
14CWS	1-3	L	0-9	5th	-7.0	19,736	81,382	3	Latos/Santana/Robertson
15LAA	5-4	W	1-9	5th	-7.0	22,461	103,843	4	Fien/Salas/Jepsen
16LAA	6-4	W	2-9	5th	-6.0	27,464	131,307	5	Pressly/Smith/Jepsen
17LAA	^3-2	W	3-9	5th	-5.0	25,932	157,239	6	Tonkin/Rasmus
18MIL	#7-4	W	4-9	5th	-4.5	21,078	178,317	7	Hughes/Anderson
19MIL	5-6	L	4-10	5th	-5.5	17,597	195,914	8	Thornburg/Jepsen/Jeffress
20at MIL	5-10	L	4-11	5th	-6.0	21,078			Nelson/Pressly
21at MIL	8-1	W	5-11	5th	-5.5	30,107			Nolasco/Jungmann
22at WAS	4-8	L	5-12	5th	-6.5	27,684			Gonzalez/Gibson
23at WAS	0-2	L	5-13	5th	-7.0	35,974			Roark/Hughes/Papelbon
24at WAS	^5-6	L	5-14	5th	-8.0	35,397			Perez/Tonkin
25CLE	4-3	W	6-14	5th	-8.0	17,503	213,417	9	Jepsen/McAllister
26CLE	6-5	W	7-14	5th	-8.0	17,493	230,910	10	Jepsen/Allen
27CLE	5-6	L	7-15	5th	-9.0	17,746	248,656	11	Tomlin/Berríos/Allen
28OFF DAY				5th	-8.5				
29DET	2-9	L	7-16	5th	-8.5	23,049	271,705	12	Fulmer/Hughes
30DET	1-4	L	7-17	5th	-9.5	31,109	302,814	13	Zimmermann/Duffey/Rodriguez
MAY (8-19)	NES II	Bat	ting: .239	(218-f	or-912)	Pitching: 8	-19-4, 5.96 ER/	A (234.0 I	P, 155 ER)
1DET	5-6	L	7-18	5th	-10.5	24,749	327,563	14	Lowe/Pressly/Rodriguez
2at HOU	6-2	W	8-18	5th	-10.0	18,243			Berríos/Keuchel
3at HOU	4-6	L	8-19	5th	-11.0	21,153			McHugh/Meyer/Gregerson
4at HOU	4-16	L	8-20	5th	-11.0	20,847			Feldman/Hughes
5OFF DAY				5th	-10.5				
6at CWS	4-10	L	8-21	5th	-11.5	23,054			Latos/Nolasco
7at CWS	2-7	1.0	8-22	5th	-12.5	28,049			Sale/E.Santana
8at CWS	1-3	L	8-23	5th	-13.5	23,801			Quintana/Duffey/Robertson
9BAL				5th	-14.0	Post	poned, Incleme	nt Weathe	er Scheduled makeup 7/28
10BAL	3-5	L	8-24	5th	-14.0	21,586	349,149	15	O'Day/Jepsen/Britton
11BAL	2-9	L	8-25	5th	-14.0	25,094	374,243	16	Wilson/Hughes
12OFF DAY				5th	-14.0				
13at CLE	6-7	L	8-26	5th	-15.0	17,803			McAllister/May/Allen
14at CLE	6-3	W	9-26	5th	-14.0	15,428			Santana/Kluber
15at CLE	5-1	W	10-26	5th	-13.0	13,236			Duffey/Bauer
16at DET	8-10	L	10-27	5th	-13.5	25,925			Zimmermann/Dean/Rodriguez
17at DET	2-7	Lo	10-28	5th	-13.5	27,652			Ryan/Tonkin
18at DET	3-6	L	40 00	10.1	-13.5	29,035			Verlander/Nolasco/Rodriguez
40 700	3-0	L	10-29	5th					vertatiuet/ivotasco/kouriguez
1910R	^2-3	L	10-29	5th 5th	-14.5	25,435	399,678	17	Osuna/Pressly/Biagini
19TOR 20TOR					-14.5 -14.5	25,435 29,396	399,678 429,074	17 18	
	^2-3	L	10-30	5th					Osuna/Pressly/Biagini
20TOR	^2-3 3-9	L L	10-30 10-31	5th 5th	-14.5	29,396	429,074	18	Osuna/Pressly/Biagini Sanchez/Duffey
20TOR 21TOR 22TOR	^2-3 3-9 5-3	L L W	10-30 10-31 11-31	5th 5th 5th	-14.5 -13.5	29,396 30,460	429,074 459,534	18 19	Osuna/Pressly/Biagini Sanchez/Duffey Abad/Happ/Jepsen
20TOR 21TOR 22TOR 23KC	^2-3 3-9 5-3 1-3	L L W L	10-30 10-31 11-31 11-32	5th 5th 5th 5th	-14.5 -13.5 -14.5	29,396 30,460 33,421	429,074 459,534 492,955	18 19 20	Osuna/Pressly/Biagini Sanchez/Duffey Abad/Happ/Jepsen Stroman/Hughes/Osuna
20TOR 21TOR 22TOR 23KC 24KC	^2-3 3-9 5-3 1-3 4-10	L W L L	10-30 10-31 11-31 11-32 11-33	5th 5th 5th 5th 5th	-14.5 -13.5 -14.5 -15.0	29,396 30,460 33,421 17,886	429,074 459,534 492,955 510,841	18 19 20 21	Osuna/Pressly/Biagini Sanchez/Duffey Abad/Happ/Jepsen Stroman/Hughes/Osuna Moylan/Nolasco
20TOR 21TOR 22TOR 23KC 24KC 25KC	^2-3 3-9 5-3 1-3 4-10 4-7	L W L L	10-30 10-31 11-31 11-32 11-33 11-34	5th 5th 5th 5th 5th 5th	-14.5 -13.5 -14.5 -15.0 -15.0	29,396 30,460 33,421 17,886 23,541	429,074 459,534 492,955 510,841 534,382	18 19 20 21 22	Osuna/Pressly/Biagini Sanchez/Duffey Abad/Happ/Jepsen Stroman/Hughes/Osuna Moylan/Nolasco Volquez/Santana/Davis
20TOR 21TOR 22TOR 23KC 24KC 25KC 26OFF DAY 27at SEA	^2-3 3-9 5-3 1-3 4-10 4-7	L W L L	10-30 10-31 11-31 11-32 11-33 11-34	5th 5th 5th 5th 5th 5th 5th	-14.5 -13.5 -14.5 -15.0 -15.0 -14.0	29,396 30,460 33,421 17,886 23,541	429,074 459,534 492,955 510,841 534,382	18 19 20 21 22	Osuna/Pressly/Biagini Sanchez/Duffey Abad/Happ/Jepsen Stroman/Hughes/Osuna Moylan/Nolasco Volquez/Santana/Davis
20TOR 21TOR 22TOR 23KC 24KC 25KC 26OFF DAY 27at SEA	^2-3 3-9 5-3 1-3 4-10 4-7 7-5	L W L L	10-30 10-31 11-31 11-32 11-33 11-34 12-34	5th 5th 5th 5th 5th 5th 5th 5th	-14.5 -13.5 -14.5 -15.0 -15.0 -14.0	29,396 30,460 33,421 17,886 23,541 27,233	429,074 459,534 492,955 510,841 534,382	18 19 20 21 22	Osuna/Pressly/Biagini Sanchez/Duffey Abad/Happ/Jepsen Stroman/Hughes/Osuna Moylan/Nolasco Volquez/Santana/Davis Duffey/Gee/Jepsen
20TOR 21TOR 22TOR 23KC 24KC 25KC 26OFF DAY 27at SEA 28at SEA	^2-3 3-9 5-3 1-3 4-10 4-7 7-5	L W L L W	10-30 10-31 11-31 11-32 11-33 11-34 12-34	5th 5th 5th 5th 5th 5th 5th 5th 5th	-14.5 -13.5 -14.5 -15.0 -15.0 -14.0 -14.0 -13.0	29,396 30,460 33,421 17,886 23,541 27,233 40,921	429,074 459,534 492,955 510,841 534,382	18 19 20 21 22	Osuna/Pressly/Biagini Sanchaz/Duffey Abad/Happ/Jepsen Stroman/Hughes/Osuna Moylan/Nolasco Volquez/Santana/Davis Duffey/Gee/Jepsen Dean/Hernandez
20TOR 21TOR 22TOR 23KC 24KC 25KC 26OFF DAY 27at SEA 28at SEA	^2-3 3-9 5-3 1-3 4-10 4-7 7-5 7-2 6-5	L W L L W	10-30 10-31 11-31 11-32 11-33 11-34 12-34 13-34 14-34	5th 5th 5th 5th 5th 5th 5th 5th 5th 5th	-14.5 -13.5 -14.5 -15.0 -15.0 -14.0 -14.0 -13.0 -12.5	29,396 30,460 33,421 17,886 23,541 27,233 40,921 28,309	429,074 459,534 492,955 510,841 534,382	18 19 20 21 22	Osuna/Pressly/Biagini Sanchez/Duffey Abad/Happ/Jepsen Stroman/Hughes/Osuna Moylan/Nolasco Volquez/Santana/Davis Duffey/Gee/Jepsen Dean/Hernandez Pressly/Vincentl/Jepsen
20TOR 21TOR 22TOR 23KC 24KC 25KC 26OFF DAY 27at SEA 28at SEA 29at OAK	^2-3 3-9 5-3 1-3 4-10 4-7 7-5 7-2 6-5 5-4	L W L L W W	10-30 10-31 11-31 11-32 11-33 11-34 12-34 13-34 14-34 15-34	5th 5th 5th 5th 5th 5th 5th 5th 5th 5th	-14.5 -13.5 -14.5 -15.0 -15.0 -14.0 -14.0 -13.0 -12.5 -12.0	29,396 30,460 33,421 17,886 23,541 27,233 40,921 28,309 33,748	429,074 459,534 492,955 510,841 534,382	18 19 20 21 22	Osuna/Pressly/Biagini Sanchez/Duffey Abad/Happ/Jepsen Stroman/Hughes/Osuna Moylan/Nolasco Volquez/Santana/Davis Duffey/Gee/Jepsen Dean/Hernandez Pressly/Vincent/Jepsen Nolasco/Walker/Jepsen
20TOR 21TOR 22TOR 23KC 24KC 25KC 26OFF DAY 27at SEA 28at SEA 29at SEA 30at OAK	^2-3 3-9 5-3 1-3 4-10 4-7 7-5 7-2 6-5 5-4 2-3	L U U L L W W W W L L	10-30 10-31 11-31 11-32 11-33 11-34 12-34 13-34 14-34 15-34	5th	-14.5 -13.5 -14.5 -15.0 -15.0 -14.0 -14.0 -13.0 -12.5 -12.0 -13.0 -14.0	29,396 30,460 33,421 17,886 23,541 27,233 40,921 28,309 33,748 17,248 12,767	429,074 459,534 492,955 510,841 534,382	18 19 20 21 22 23	Osuna/Pressly/Biagini Sanchez/Duffey Abad/Happ/Jepsen Stroman/Hughes/Osuna Moylan/Nolasco Volquez/Santana/Davis Duffey/Gee/Jepsen Dean/Hernandez Pressly/Vincent/Jepsen Nolasco/Walker/Jepsen Graveman/Santana/Madson Dull/Duffey/Axford
20TOR 21TOR 22TOR 23KC 24KC 25KC 26OFF DAY 27at SEA 28at SEA 29at OAK 31at OAK	^2-3 3-9 5-3 1-3 4-10 4-7 7-5 7-2 6-5 5-4 2-3	L U U L L W W W W L L	10-30 10-31 11-31 11-32 11-33 11-34 12-34 13-34 14-34 15-34 15-35 15-36	5th	-14.5 -13.5 -14.5 -15.0 -15.0 -14.0 -14.0 -13.0 -12.5 -12.0 -13.0 -14.0	29,396 30,460 33,421 17,886 23,541 27,233 40,921 28,309 33,748 17,248 12,767	429,074 459,534 492,955 510,841 534,382 561,615	18 19 20 21 22 23	Osuna/Pressly/Biagini Sanchez/Duffey Abad/Happ/Jepsen Stroman/Hughes/Osuna Moylan/Nolasco Volquez/Santana/Davis Duffey/Gee/Jepsen Dean/Hernandez Pressly/Vincent/Jepsen Nolasco/Walker/Jepsen Graveman/Santana/Madson Dull/Duffey/Axford
20TOR 21TOR 22TOR 23KC 24KC 25KC 26OFF DAY 27at SEA 28at SEA 29at SEA 30at OAK 31at OAK JUNE (10-17)	^2-3 3-9 5-3 1-3 4-10 4-7 7-5 7-2 6-5 5-4 2-3 4-7	L W L L W W W W L L	10-30 10-31 11-31 11-32 11-33 11-34 12-34 13-34 14-34 15-35 15-36 ting: .257	5th	-14.5 -13.5 -14.5 -15.0 -15.0 -14.0 -14.0 -13.0 -12.5 -12.0 -13.0 -14.0 or-931)	29,396 30,460 33,421 17,886 23,541 27,233 40,921 28,309 33,748 17,248 12,767 Pitching: 1	429,074 459,534 492,955 510,841 534,382 561,615	18 19 20 21 22 23	Osuna/Pressly/Biagini Sanchez/Duffey Abad/Happ/Jepsen Stroman/Hughes/Osuna Moylan/Nolasco Volquez/Santana/Davis Duffey/Gee/Jepsen Dean/Hernandez Pressly/Vincentt/Jepsen Nolasco/Walker/Jepsen Graveman/Santana/Madson Dull/Duffey/Akford IP, 146 ER)
20TOR 21TOR 22TOR 23KC 24KC 25KC 26OFF DAY 27at SEA 28at SEA 30at OAK JUNE (10-17) 1at OAK	^2-3 3-9 5-3 1-3 4-10 4-7 7-5 7-2 6-5 5-4 2-3 4-7	L W L L W W W L L Batt	10-30 10-31 11-31 11-32 11-33 11-34 12-34 13-34 14-34 15-35 15-36 ting: 257	5th	-14.5 -13.5 -14.5 -15.0 -15.0 -14.0 -14.0 -12.5 -12.0 -13.0 -14.0 or-931) -15.0	29,396 30,460 33,421 17,886 23,541 27,233 40,921 28,309 33,748 17,248 12,767 Pitching: 1	429,074 459,534 492,955 510,841 534,382 561,615	18 19 20 21 22 23	Osuna/Pressly/Biagini Sanchez/Duffey Abad/Happ/Jepsen Stroman/Hughes/Osuna Moylan/Nolasco Volquez/Santana/Davis Duffey/Gee/Jepsen Dean/Hernandez Pressly/Vincent/Jepsen Nolasco/Walker/Jepsen Graveman/Santana/Madson Dull/Duffey/Axford IP, 146 ER) Manaea/Dean
20TOR 21TOR 22TOR 23KC 24KC 25KC 26OFF DAY 27 at SEA 28at SEA 29at SEA 30at OAK 31at OAK 31at OAK 2TB	^2-3 3-9 5-3 1-3 4-10 4-7 7-5 7-2 6-5 5-4 2-3 4-7	L L W L L W W W W L L L	10-30 10-31 11-31 11-32 11-33 11-34 12-34 13-34 14-34 15-35 15-36 ting: 257 15-37 16-37	5th	-14.5 -13.5 -14.5 -15.0 -15.0 -14.0 -14.0 -13.0 -12.5 -12.0 -13.0 -14.0 or-931) -15.0 -14.0	29,396 30,460 33,421 17,886 23,541 27,233 40,921 28,309 33,748 17,248 12,767 Pitching: 1 11,345 20,193	429,074 459,534 492,955 510,841 534,382 561,615	18 19 20 21 22 23 RA (239.0	Osuna/Pressly/Biagini Sanchez/Duffey Abad/Happ/Jepsen Stroman/Hughes/Osuna Moylan/Holasco Volquez/Santana/Davis Duffey/Gee/Jepsen Dean/Hernandez Pressly/Vincent/Jepsen Nolasco/Walker/Jepsen Graveman/Santana/Madson Dull/Duffey/Axford Jep. 146 ER) Manaea/Dean Rogers/Ramirez/Jepsen

TWINS DAY-BY-DAY - 2016

Date	Орр.	Score	W/L	Rcd.	Pos.	GA/ GB	Daily Attendance	Total Hm Att.	Date	Winner/Loser/Save
JUNE (CONTINUED	(10-17)	Bat	ting: .257	7 (239-1	for-931)	Pitching:	10-17-5, 5.50 ER	A (239.0	IP, 146 ER)
6	OFF DAY									
7	MIA	^6-4	W	17-40	5th	-15.0	19,020	674,085	28	Boshers/McGowan
8	MIA	7-5	W	18-40	5th	-14.0	21,527	695,612	29	Rogers/Wittgren/Kintzler
9	MIA	3-10	L	18-41	5th	-15.0	18,792	714,404	30	Koehler/Santana
10	B0S	1-8	L	18-42	5th	-16.0	22,786	737,190	31	Wright/Duffey
11	B0S	4-15	L	18-43	5th	-16.0	28,633	765,823	32	Hembree/Gibson
12	B0S	^7-4	W	19-43	5th	-16.0	26,087	791,910	33	Tonkin/Barnes
13	at LAA	9-4	W	20-43	5th	-15.0	36,424			Nolasco/Weaver
14	at LAA	4-5	L	20-44	5th	-15.0	36,272			Chacin/Santana/Street
15	at LAA	2-10	L	20-45	5th	-15.0	36,717			Santiago/Duffey
16	NYY	1-4	L	20-46	5th	-15.5	23,751	815,661	34	Sabathia/Gibson/Chapman
17	NYY	2-8	L	20-47	5th	-16.5	23,161	838,822	35	Tanaka/Dean
18	NYY	6-7	L	20-48	5th	-16.5	30,760	869,582	36	Miller/Abad/Chapman
19	NYY	7-4	W	21-48	5th	-17.5	29,553	899,135	37	E.Santana/Eovaldi/Kintzler
	OFF DAY				5th	-18.0				
21		14-10	W	22-48	5th	-18.0	25,714	924,849	38	Boshers/Nola/Kintzler
22		6-5	W	23-48	5th	-18.0	25,032	949,881	39	Rogers/D.Hernandez/Abad
 23		3-7	Ľ	23-49	5th	-18.5	30,012	979,893	40	Eickhoff/Nolasco
	at NYY	3-5	L	23-50	5th	-19.5	44,808	1.0,000		Tanaka/Milone/Chapman
	at NYY	1-2	i	23-51	5th	-20.5	40,075			Miller/Pressly/Chapman
	at NYY	7-1	W	24-51	5th	-21.0	38,673			Duffey/Eovaldi
		/-1	VV	24-31	Jul	-21.0	30,073			Duncy/EdValui
	OFF DAY at CWS	4-0	W	25-51	5th	-21.0	22,072			Gibson/Quintana
	at CWS	6-9	L	25-52	5th	-22.0	18,571			Shields/Nolasco/Jones
	at CWS	5-6	L	25-53	5th	-23.0	26,158	15 11 0 0 00 50	1 (007.0	Jones/Abad/Robertson
IULY (1				269 (247				15-11-6, 3.80 ER		
1		^2-3	L	25-54	5th	-24.0	25,530	1,005,423	41	Bush/Abad/Dyson
2		17-5	W	26-54	5th	-23.0	21,466	1,026,889	42	Duffey/Gonzalez
3		5-4	W	27-54	5th	-22.0	26,942	1,053,831	43	Gibson/Hamels/Kintzler
	OAK	1-3	L	27-55	5th	-23.0	23,100	1,076,931	44	Graveman/Nolasco/Madson
	OAK	11-4	W	28-55	5th	-23.0	16,938	1,093,869	45	Milone/Manaea
6	OAK	4-0	W	29-55	5th	-22.0	27,657	1,121,526	46	Santana/Gray
7	at TEX	10-1	W	30-55	5th	-21.0	43,934			Duffey/Gonzalez
8	at TEX	5-6	L	30-56	5th	-21.5	40,330			Barnette/Pressley/Dyson
	at TEX	8-6	W	31-56	5th	-21.0	37,708			Nolasco/Loshe/Kintzler
10	at TEX	15-5	W	32-56	5th	-20.0	31,978			Milone/Griffin
11		HR	Derby	Champion	n: Giano	arlo Stanto	n			
12	-8	A.	L 4, N.L	. 2 -	- Petco I	Park in San	Diego, CA -			Kluber/Cueto/Britton
13	ALL STAR E	BREAK		32-56	5th	-20.0				
14	ALL STAR E	BREAK		32-56	5th	-20.0				
15	CLE	2-5	L	32-57	5th	-21.0	27,074	1,148,600	47	Carrasco/Santana/Allen
16	CLE	^5-4	W	33-57	5th	-20.0	29,447	1,178,047	48	May/Colon
17	CLE	1-6	L	33-58	5th	-21.0	25,692	1,203,739	49	Tomlin/Gibson
18	at DET	0-1	L	33-59	5th	-21.0	29,290			Boyd/Nolasco/Rodriguez
	at DET	6-2	W	34-59	5th	-21.0	32,030			Milone/Sanchez
	at DET	4-1	W	35-59	5th	-21.0	35,020			Pressly/Rodriguez/Kintzler
	-at BOS	2-13	L.	35-60	5th	-21.5	37,566			Wright/Duffey
	at BOS	2-1	W	36-50	5th	20.5	37,001			Gibson/Rodriguez/Kintzler
	at BOS	11-9	W	37-60	5th	-19.5	37,600			Pressly/Layne/Kintzler
	at BOS	7-8	Ľ	37-61	5th	-19.5	36,806			Porcello/Milone/Ziegler
	OFF DAY	,		0. 01	Jul		55,000			
26		0-2	L	37-62	5th	-20.5	26,990	1,230,729	50	Harrell/Santana/Johnson
		7-9	L	37-63	5th	-20.5	29,482		51	Foltynewicz/Duffey/Johnson
27	AIL BAL##	7-9 6-2						1,260,211		
			W	38-63	5th	-20.0	22,569	1,282,480	52	Pressly/Despaigne
	CWS	^2-1	W	39-63	5th	-20.0	23,983	1,306,463	53	May/Jennings
	CWS	^5-6	L	39-64	5th	-21.0	27,914	1,334,377	54	Ynoa/Abad/Robertson
	CWS	6-4	W	40-64	5th	-21.0	29,670	1,364,047	55	Santana/Rodon/Pressly
	ST (9-20)	10.5		ting: .270			CONTRACTOR OF THE	9-20-4, 6.21 ERA	(232.1	
	at CLE	12-5	W	41-64	5th	-20.0	15,018			Berríos/Salazar
	at CLE	10-6	W	42-64	5th	-19.0	15,835			Pressly/Carrasco
	at CLE	13-5	W	43-64	5th	-18.0	17,176			Duffey/Bauer
	at CLE	2-9	L	43-65		-19.0	19.193			Otero/Santiago
	at TB	6-2	W	44-65	5th	-18.0	12,161			Santana/Ramirez
	at TB	3-7	L	44-66	5th	-19.0	15,603			Archer/Berríos/Colome
7	at TB	6-3	W	45-66	5th	-18.0	12,649			Gibson/Andriese/Kintzler

TWINS DAY-BY-DAY - 2016

Date Opp.	Score	W/L	Rcd.	Pos.	GA/ GB	Daily Attendance	Total Hm Att.	Date	Winner/Loser/Save
AUGUST CONTINUE	D (9-20)	Batt	ing: .270	(278-	for-1031)	Pitching:	9-20-4, 6.21 ER	A (252.1 I	P. 174 ER)
88	3-1	W	46-66	5th	-17.5	20,978	1,385,025	56	Duffey/McHugh/Kintzler
9HOU	5-7	L	46-67	5th	-18.5	22,261	1,407,286	57	Fiers/Santiago/Giles
0HOU				5th	-18.0				er DH Scheduled for 8/11
1HOU	7-15	L	46-68	5th	-19.0	25,960	1,433,246	58	Fister/Berríos
HOU###	2-10	L	46-69	5th	-19.5	24,935	1,458,181	59	Devenski/Milone
2KC	3-7	Ĺ	46-70	5th	-20.5	24,617	1,482,798	60	Ventura/Gibson
3KC	5-3	W	47-70	5th	-20.5	30,147	1,512,945	61	Duffey/Gee/Kintzler
4KC	4-11	L	47-71	5th	-21.5	31,730	1,544,675	62	Volquez/Santiago/Young
5 OFF DAY		1000	7/ /1	5th	-21.0	111000000000000000000000000000000000000	1,544,075		Entrange of the Control of the Contr
6at ATL	4-2	W	48-71	5th	-21.0	17,611			Santana/De La Cruz/Kintzler
7at ATL	10-3	W	49-71	5th	-20.0	19,304			Gibson/O'Flaherty
8at KC	1-8	Ľ	49-72	5th	-21.0	30,599			Gee/Duffey
9at KC	^4-5	L	49-73	5th	-20.0				Wang/Chargois
					-22.0	28,403			
0at KC	0-10	L	49-74	5th		29,268			Kennedy/Santiago
1at KC	1-2	L	49-75	5th	-23.0	32,996			Duffy/Santana/Herrera
2OFF DAY	2.0		40.70	5th	-23.5	04.070	1.500.054	00	
3DET	3-8	L	49-76	5th	-23.5	24,379	1,569,054	63	Sanchez/Gibson
4DET	4-9	L	49-77	5th	-23.5	24,309	1,593,363	64	Boyd/Duffey
!5DET	5-8	L	49-78	5th	-23.5	26,437	1,619,800	65	Norris/Berríos/Rodriguez
!6at TOR	8-15	L	49-79	5th	-24.5	42,534			Liriano/Dean
7at TOR	7-8	L	49-80	5th	-24.5	47,485			Grilli/Pressly/Osuna
8at TOR	6-9	L	49-81	5th	-24.5	47,444			Feldman/Light
9at CLE	^0-1	L	49-82	5th	-25.5	11,327			McAllister/Kintzler
0at CLE	4-5	L	49-83	5th	-26.5	11,937			Otero/Wimmers/Miller
1at CLE	4-8	1	49-84	5th	-27.5	11,811			Kluber/Dean/Shaw
EPT/OCT (10-19)	2 3 1	Batt	ing: .229	(229-f	or-999)	Pitching:	10-19-5 (265.1	IP, 144 EF	R)
1CWS	8-5	W	50-84	5th	-27.0	20,329	1,640,129	66	Santana/Quintana/Kintzler
2CWS	4-11	L	50-85	5th	-28.0	20,806	1,660,935	67	Rodon/Gibson
3CWS	11-3	W	51-85	5th	-28.0	22,274	1,683,209	68	Santiago/Shields
4CWS	^11-13	L	51-86	5th	-29.0	22,595	1,705,804	69	Minaya/Dean/Kahale
5KC	5-11	L	51-87	5th	-29.0	20,992	1,726,796	70	Kennedy/Berríos
6KC	3-10	L	51-88	5th	-29.0	22,194	1,748,990	71	Herrera/Kintzler
7KC	6-5	W	52-88	5th	-29.0	17,972	1,766,962	72	Wimmers/Soria/Kintzler
8OFF DAY				5th	-29.5				
9CLE	4-5	L	52-89	5th	-30.5	20,173	1,787,135	73	Colon/Duffey/Allen
0CLE	^2-1	W	53-89	5th	-29.5	23,584	1,810,719	74	Chargois/Colon
1CLE	1-7	L	53-90	5th	-30.5	20,301	1,831,020	75	Kluber/Berríos
2at DET	2-4	100	53-91	5th	-30.5	28,093			Greene/Wimmers/Rodriguez
3at DET	8-1	W	54-91	5th	-29.5	26,393			Gibson/Boyd
4at DET	6-9	L	54-92	5th	-30.5	27,953			Greene/Pressly/Rodriguez
5at DET	5-1	W	55-92	5th	-29.5	26,932			Santiago/Pelfrey
6at NYM	0-3	ï	55-93	5th	-30.5	33,338			Colón/Berríos/Familia
7at NYM	^2-3	L	55-94	5th	-31.5	36,941			Edgin/O'Rourke
8at NYM	2-3	Ĺ	55-95	5th	-31.5	28,926			Goeddel/Gibson/Blevins
9 OFF DAY	2-3		33-33		-31.5	20,320			duedder/dibsoil/blevills
	1.0		FF 0C	5th		02.205	1 054 415	7.0	David (Cartiana
0 DET	1-8	L	55-96	5th	-32.5	23,395	1,854,415	76	Boyd/Santiago
1DET				5th	-33.0				er DH Scheduled for 9/22
2DET####	2-9	L	55-97	5th	-34.0	18,374	1,872,789	77	Wilson/Wimmers
DET	2-4	L	55-98	5th	-34.5	21,599	1,894,388	78	Verlander/Santana/Rodriguez
3SEA	1-10	L	55-99	5th	-35.5	22,683	1,917,071	79	Paxton/Gibson
4SEA	3-2	W	56-99	5th	-34.5	24,749	1,941,820	80	Duffey/Miranda/Kintzler
5SEA	3-4	L	56-100	5th	-34.5	24,245	1,963,912	81	Walker/Santiago/Diaz
6 OFF DAY				5th	-35.0				
7at KC	^3-4	L	56-101	5th	-35.0	28,435			Pounders/Milone
/at No	0.5	L	56-102	5th	-35.0	23,437			Soria/Rogers/Davis
	2-5				CHELLIAN .	00 500			Total Confidence of Manager
8at KC	7-6	W	57-102	5th	-34.5	29,566			Tonkin/Herrera/Kintzler
28at KC 29at KC		W L	57-102 57-103	5th 5th	-34.5 -35.5	29,566 19,007			Rodon/Duffey
18at KC 19at KC 10at CWS 1at CWS	7-6								

All game times are listed as Central

^{# -} Rain shortened game ended after 6.0 innings.

^{## -} Makeup game from May 9 vs. BAL ### - Makeup game from August 10 vs. HOU #### - Makeup game from Sept. 21 vs. DET

TWINS HOME RUNS - 2016

							HOME	RUNS I	BY PO	SITION						
			C 11	1B 26	2B 41	3B 22	SS 15	LF 19	CF 15	RF 28	DH 19	P	H 4	TOTAL 200		
WA	LDO ARC Date	IA (4) Opp.	Runs	Pitcher		6 7	6/30 8/9	at CWS HOU	1 2	Carlos Rodon Mike Fiers		11 12	9/3 9/6	CWS	3	Jacob Turner Dillon Gee
	4/16	LAA	- 1	Joe Smit	th	8	8/13	KC	1	Dillon Gee						Dillon Gee
	4/20 4/25	at MIL CLE	2	Jimmy N Zach Mo		9 10	8/24 9/7	DET KC	1	Matt Boyd Danny Duffy		JORGI No.	E POLANO Date	CO (4) Opp.	Runs	Pitcher
	5/6	at CWS	2	Mat Lat		ii	9/20	DET	i	Matt Boyd		1	5/15	at CLE	1	Trevor Baue
RN	N BUXTOI	N (10)			0.15	MAX	KEPLER (17)				2	9/13 9/24	at DET SEA	2	Matt Boyd Ariel Mirand
	Date	Орр.	Runs	Pitcher		No.	Date	Opp.	Runs	Pitcher		4	10/1	at CWS	2	James Shiel
	6/13 9/1	at LAA CWS	3	Jered W Jose Qu		1 2	6/12 6/19	BOS NYY	3	Matt Barnes N. Eovaldi	933	EDDII	E ROSARI	0 (10)		
	9/3 9/4	CWS	2 4	James S	Shields	3	6/26	at NYY	1	N. Eovaldi	2	No.	Date	Орр.	Runs	Pitcher
	9/7	CWS	1	Kelvin H	Ranaudo Herrera	4 5	7/2 7/2	TEX TEX	3	Cesar Ramos Luke Jackson	100	2	4/19 4/20	MIL at MIL	2	T. Thornburg Jimmy Nelso
	9/9 9/17	CLE at NYM	2	Danny S Hansel		6 7	7/5 7/7	OAK at TEX	1 2	Sean Manaea S. Tolleson		3	4/26 7/9	CLE at TEX	1	Cody Anders Kyle Lohse
	9/22	DET	1	Justin V	erlander	8	7/10	at TEX	4	A.J. Griffin		5	7/20	at DET	2	F. Rodriguez
	10/1 10/2	at CWS at CWS	2	James S Chris Sa		9	7/17 7/20	CLE at DET	1	Josh Tomlin F. Rodriguez		6 7	8/1 8/5	at CLE at TB	1 2	Danny Salaz E. Ramirez
				UIIII3 30	aic	- 11	7/28	BAL	1	O. Despaigne		8	8/13	KC	2	Dillon Gee
N	CENTENO Date	(3) Opp.	Runs	Pitcher		12 13	8/1 8/1	at CLE at CLE	2 2	Danny Salazar Danny Salazar	130	9	9/6 9/17	KC at NYM	1	Dillon Gee Seth Lugo
	5/14	at CLE	2	Corey KI	luber	14	8/1	at CLE	2	Cody Anderson						Jeth Lugo
	6/26 9/22	at NYY DET	1	Kirby Ya	ites erlander	15 16	8/2 8/31	at CLE at CLE	2	C. Carrasco Corey Kluber		MIGU No.	EL SANO Date	(25) Opp.	Runs	Pitcher
			3	Juotin V	in and a	17	9/25	SEA	i	Taijuan Walker		1	4/18	MIL	1	C. Anderson
Al	I DOZIER Date	(42) Opp.	Runs	Pitcher		JOE N	MAUER (1	1)				2 3	4/21 4/22	at MIL at WSH	1	Carlos Torre Felipe River
	4/10	KC	1	Luke Ho	chevar	No.	Date	Opp.	Runs	Pitcher		4	5/11	BAL	1	Tyler Wilson
	4/21 4/24	at MIL at WSH	1 3	Sam Fre S. Stras		1 2	4/7 5/17	at BAL at DET	1	U. Jimenez Mike Pelfrey	0100	5	5/13 5/16	at CLE at DET	1	Josh Tomlin J. Zimmerm
	5/4	at HOU	3	Mike Fie	ers	3	5/23	KC	1	Ian Kennedy	1000	7	5/17	at DET	- 1	Mike Pelfrey
	5/25 6/2	KC TB	1	Dillon G Matt Mo		4 5	5/27 5/28	at SEA at SEA	1 2	Joel Peralta Wade Miley		8	5/25 5/27	KC at SEA	2	Dillon Gee F. Hernande
	6/7	MIA	2	Dustin I	McGowan	6	5/29	at SEA	1	Taijuan Walker		10	5/28	at SEA	1 2	Wade Miley
	6/19 6/25	NYY at NYY	1	Kirby Ya Michael		7	6/8 7/20	MIA at DET	1 1	Wei-Yin Chen J. Verlander		11 12	5/29 7/2	at SEA TEX	1 2	Taijuan Wal Cesar Ramo
	6/26	at NYY	2	Nathan	Eovaldi	9	8/1	at CLE	1	Andrew Miller	868	13	7/5	OAK	3	Liam Hendr
	6/28 6/28	at CWS at CWS	1 3	Jose Qu Jose Qu		10 11	8/16 9/9	at ATL CLE	1	Jose Ramirez Danny Salazar		14 15	7/8 7/23	at TEX at BOS	3	Cole Hamel H. Hembree
	6/30 7/10	at CWS at TFX	1	Carlos F		IOUN	RYAN MU	IDDUV (1)			10.3	16	8/5	at TB	1	E. Ramirez
	7/15	CLE	1	Cesar R Carlos (Carrasco	No.	Date	Opp.	Runs	Pitcher	16	17 18	8/7 8/7	at TB at TB	3	Matt Andrie Ryan Gartor
	7/19 7/22	at DET at BOS	2	Bruce R E. Rodri		1	9/4	CWS	1	A. Ranaudo		19 20	8/9 8/12	HOU KC	$\frac{1}{1}$	Mike Fiers Y. Ventura
	7/31	CWS	1	Carlos F	Rodon		RDO NUN					21	9/3	CWS	2	James Shiel
	7/31 8/2	CWS at CLE	1 2	Carson	Fulmer Carrasco	No.	Date 5/2	Opp. at HOU	Runs 1	Pitcher Josh Fields		22 23	9/4 9/10	CWS CLE	1	Matt Albers Mike Clevin
	8/3	at CLE	3	Dan Ote	ro	2	5/13	at CLE	1	Brian Shaw		24	9/24	SEA	1	Ariel Mirano
	8/4 8/9	at CLE HOU	1	Mike Cle Mike Fie		3	5/21 5/25	TOR KC	3	Gavin Floyd Dillon Gee		25	10/2	at CWS	3	Chris Sale
	8/12	KC	2	Yordano	Ventura	5	5/28	at SEA	1	Wade Miley		DANN	Y SANTAI			
	8/13 8/14	KC KC	1	Dillon G	ee Volquez	6	6/2 6/5	TB TB	1	Matt Moore Xavier Cedeno		No.	Date 5/3	Opp. at HOU	Runs 1	Pitcher Colin McHu
	8/18	at KC	1	Dillon G	iee	8	6/7	MIA	1	Adam Conley	1000	2	6/26	at NYY	î	N. Eovaldi
	8/19 8/23	at KC DET	1	Anibal S	Volquez Sanchez	9 10	6/7 6/26	MIA at NYY	1	Adam Conley Luis Cessa	900	KURT	SUZUKI	(8)		
	8/24	DET	1	Matt Bo	yd	11	6/29	at CWS	1	James Shields	100	No.	Date	Орр.	Runs	Pitcher
	8/30 8/31	at CLE at CLE	1 2	Josh Tor Corey Kl	luber	12	7/9	at TEX	2	Kyle Lohse		1 2	5/16 6/11	at DET BOS	2	J. Zimmerm E. Rodrigue
	9/2 9/3	CWS	3	Carlos F James S		BYUN No.	IG HO PAI Date	RK (12) Opp.	Runs	Pitcher		3	6/18 6/21	NYY PHI	1 2	A. Chapmar B. Oberholtz
	9/4	CWS	1	Anthony	Ranaudo	-1	4/8	at KC	1	Joakim Soria		5	7/7	at TEX	1	C. Gonzalez
	9/5 9/5	KC KC	1 2	lan Ken	nedy nedy	2 3	4/16 4/18	LAA MIL	1	Joe Smith C. Anderson		6	7/27 9/12	ATL at DET	2	M. Foltynew Daniel Norr
	9/5	KC	1	Brooks I	Pounders	4	4/19	MIL	Ī	T. Thornburg		8	9/14	at DET	3	A. Sanchez
	9/6 9/12	KC at DET	1 1	Dillon G Daniel N		5 6	4/27 4/30	CLE DET	1	Josh Tomlin J. Zimmerman		KENN	YS VARGA	S (10)		
	9/14	at DET	1	Anibal S	Sanchez	7	5/3	at HOU	1	Colin McHugh		No.	Date	Opp.	Runs	Pitcher
	9/22	DET	1	Anibal S	sancnez	8	5/13 5/13	at CLE at CLE	1 2	Josh Tomlin Josh Tomlin		1 2	7/5 7/7	OAK at TEX	2	Sean Mana Jared Hoyin
A	RDO ESCI		5,51	Dia 1		10	6/5	TB	ī	Drew Smyly	170	3	7/10	at TEX	1	A.J. Griffin
	Date 6/17	Opp. NYY	Runs 1	Pitcher Nick Go	ody	11 12	6/8 6/18	MIA NYY	1 2	Wei-Yin Chen M. Pineda		5	7/31 8/11	CWS HOU	2	Carlos Rodo Doug Fister
	6/18	NYY	1	Aroldis	Chapman					Satur She		6	8/11	HOU	2	Tony Sipp
	7/10 7/30	at TEX CWS	2 3	Cesar R Matt All		TREV No.	OR PLOUI Date	FFE (12) Opp.	Runs	Pitcher	offic	7	9/13 9/18	at DET at NYM	1	Joe Mantiply F. Salas
	8/2	at CLE	2	Austin A	Adams	1	4/6	at BAL	1	Mychal Givens		9	9/28	at KC	2	K. McCarthy
	9/27	at KC		lan Ken	nedy	2 3 4	4/16 5/10	LAA BAL	1 2	Jered Weaver K. Gausman	201	10	9/29	at KC	1	Danny Duff
В	IE GROSS Date	MAN (11)	Runs	Pitcher		4	6/8	MIA	1	Wei-Yin Chen						
	5/20	Opp. TOR	1	Chad Gi	irodo	5 6	6/13 6/26	at LAA at NYY	3 1	Jered Weaver N.Eovaldi						
	5/29 6/5	at SEA TB	1	Taijuan Drew Sr	Walker	7 8	7/1	TEX at TOR	2	Martin Perez F. Liriano						
	6/7	MIA	1	David P	helps	9	8/26 8/27	at TOR	2	Bo Schultz						
	6/13	at LAA	1	A. Alburo	Illeralle	10	9/1	CWS	2	Jose Quintana						

TWINS HIGHS AND LOWS - 2016

TEAM DATTING	
TEAM BATTING:	
Most At-Bats, Game	57, 4/24 at WAS (16 inn.)
Most Runs, Game	17, 7/2 vs. TEX
Most Runs, Inning	8, 3rd inning, 9/3 vs. CWS
Most Hits, Game	
Most Hits, Inning	
Consecutive Hits	
Consecutive Batters Reached Base	6, 2x, Last 7th inning, 7/23 at BOS
Fewest Hits, Game	
Most Doubles, Game	6, 3x, last 8/2 at CLE
Most Triples, Game	2, 5x, last 8/3 at CLE
Most Home Runs, Game	6, 6/26 at NYY
Grand Slams	
Most Total Bases, Game	41, 8/1 at CLE
Most Extra Base Hits, Game	10, 8/1 at CLE
Most RBI, Game	
Most Walks	
Most Strikeouts	
Most Stolen Bases, Game, Twins	
Most Stolen Bases, Game, Opponent	3. 5x. last 9/27 at KC
Most Caught Stealing, Game	2, 4/7 at BAL
Most Ground Into Doubleplay, Game	3. 5/23 vs. KC
Left On Base, Twins	19. 8/3 at CLF
Left On Base, Twins in Extra Innings	
Consecutive Scoreless Innings	
	30 0000000
INDIVIDUAL DATTING	

INDIVIDUAL BATTING:

INDIVIDUAL DATTING.	
Most At-Bats, Game	, Last Kepler, Rosario 9/4 vs. CWS (12 inn.)
Most Runs, Game	4, 2x, last Mauer, 8/1 at CLE
Most Runs, Inning	2, Plouffe, 9/3 vs. CWS
Most Hits, Game	
Most Hits, Inning	1, multiple times
Most Doubles, Game	
Most Triples, Game	2, Polanco, 8/1 at CLE
Most Home Runs, Game	3, 2x, last Dozier, 9/5 vs. KC
Grand Slams	
Most Total Bases, Game	13, Kepler, 8/1 at CLE
Most Extra Base Hits, Game	
Most RBI, Game	7, Kepler, 7/2 vs. TEX
Most Walks, Game	
Most Strikeouts, Game	5, Kepler, 9/4 vs. CWS
Longest Hitting Streak	24, Dozier, 8/27-9/22 (1)
Consecutive Hits	5, Rosario, 4/21 at MIL - 4/22 at WAS
Consecutive Hitless At-Bats	24, 2x, last Sano, 8/13-24
Most Stolen Bases, Game	2, 7x, last Dozier, 9/27 at KC
Most Caught Stealing, Game	
Most Ground Into Doubleplay, Game	

TEAM PITCHING:

Most Runs Allowed	16, 5/4 at HOU
Most Runs, Inning	
Most Hits Allowed	18, 2x, last 6/9 vs. MIA
Most Hits Allowed, Inning	
Consecutive Hits Allowed	
Most Home Runs Allowed, Game	
Most Strikeouts	16, 9/17 at NYM (12 inn.)
Most Walks	9, 10/1 at CWS
Fewest Hits Allowed	2, 2x, last 7/6 vs. OAK
Pitchers Used	9, 9/27 at KC
Consecutive Batters Retired	17, 1st inning 6/26- 6th inning 6/26
Scoreless Innings Streak	
Wild Pitches	3, 4x, last 9/22 vs. DET
Most Innings, Game, Relievers	11.0, 4/24 at WAS (16 inn.)
Most Hits, Game, Relievers	
Most Runs, Game, Relievers	10, 2x, last 6/11 vs. BOS
	2 2v loct 5/20 up TOD
Most Home Runs, Game, Relievers	
Most Home Runs, Game, Relievers Most Walks, Game, Relievers	
	6, 8/11 vs. HOU

INDIVIDUAL PITCHING:

INDIVIDUAL I ITOIIING.	
Most Innings, Game, Starter	
Most Innings, Game, Reliever	
Most Hits, Starter	11, 2x, Last Santiago, 8/20 at KC
Most Hits, Reliever	
Most Runs, Starter	8, 2x, Last Santiago, 8/20 at KC
Most Runs, Reliever	
Most Home Runs, Starter	
Most Home Runs, Reliever	
Most Walks, Starter	
Most Walks, Reliever	3, 6x, last Wimmers, 9/2 vs. CWS
Most Strikeouts, Starter	10, E.Santana, 8/21 at KC
Most Strikeouts, Reliever	6, Dean 8/12 vs. KC
Win-Streak	4, Pressly, 7/20-8/02
Losing-Streak5, 3x, Gibson (4/6-6/16), H	ughes (4/23-5/22), E. Santana (5/24-6/14)
Low-Hit Complete Game	
Most Consecutive Scoreless Innings	17.0, Rogers, 6/17-7/23
Most Consecutive Batters Retired	17, Duffey, 6/26 at NYY
Wild Pitches	2, 6x, last Gibson, 8/23 vs. DET

TEAM & INDIVIDUAL FIELDING:

Errors, Game, Team	4, 3x, last 9/11 vs. CLE
Errors, Game, Individual	2, 9x, last Polanco, 9/25 vs. SEA
Errors, Consecutive Games, Team	
Errors, Consecutive Games Without, Team	6, 9/12-17
Doubleplays, Game, Team	4, 3x, last 9/27 at KC
Opponents Doubleplays Game Team	3 3x last 9/2 vs CWS

TEAM MISCELLANEOUS:

Longest Winning Streak	4, 3x, last 7/31-8/3
Longest Losing Streak	13, 8/18-31
Longest Game, Innings	16.0, 4/24 at WAS
Longest Game, Time (9 Innings)	4:11, 7/23 at BOS
Longest Game, Time (Extra Innings)	5:56, 4/34 at WAS (16 inn.)
Longest Delay	3:15, 8/19 at KC
Fastest Game, Time	2:06, 9/24 vs. SEA
Largest Margin, Victory	12, 7/2 vs. TEX
Largest Margin, Loss	12, 5/4 at HOU
Largest Home Attendance	40,638, 4/11 vs. CWS
Home Sellouts	4/11 vs. CWS
Times Shut Out	7. last 8/29 at CLF



...that during his career, Kirby Puckett's .318 career batting average was the third-highest among his peers, trailing only Wade Boggs (.333) and Tony Gwynn (.337).

TWINS TRANSACTIONS - 2016

DATE		PLAYER	POS	TRANSACTION
1/22		Logan Darnell		Designated for release or assignment
Different		Mike Strong		Claimed off waivers from Miami
./28		Logan Darnell		Cleared waivers and outrighted to Triple-A
2/2		Carlos Quentin		Signed to a minor league contract
3/14	79	Jake Reed	RHP	Reassigned to minor league camp
	84	Alex Swim	C	Reassigned to minor league camp
	78	Heiker Meneses	INF	Reassigned to minor league camp
	1	Engelb Vielma	INF	Reassigned to minor league camp
	53	Reynaldo Rodriguez	OF/INF	Reassigned to minor league camp
	71	Pat Dean	LHP	Optioned to Triple-A Rochester
	37	Mike Strong	LHP	Optioned to Triple-A Rochester
	73	Adam Brett Walker	OF	Optioned to Triple-A Rochester
	74	Mason Melotakis	LHP	Optioned to Double-A Chattanooga
		J.T. Chargois		Optioned to Double-A Chattanooga
		Randy Rosario		Optioned to Single-A Ft. Myers
		Yorman Landa		Optioned to Single-A Ft. Myers
3/18		Alex Meyer		Optioned to Triple-A Rochester
3/ 10		Kennys Vargas		Optioned to Triple-A Rochester
		Jorge Polanco		Optioned to Triple-A Rochester
		Jose Berríos		Reassigned to minor league camp
		Nick Burdi		Reassigned to minor league camp
		Aaron Thompson		Reassigned to minor league camp
		Stuart Turner		
				Reassigned to minor league camp
		Mitch Garver		Reassigned to minor league camp
3/23		Joe Benson		Reassigned to minor league camp
5/23		J.R. Graham		Optioned to Triple-A Rochester
		Taylor Rogers		Optioned to Triple-A Rochester
		Buddy Boshers		Reassigned to minor league camp
		Carlos Paulino		Reassigned to minor league camp
		Buck Britton		Reassigned to minor league camp
		Wilfredo Tovar		Reassigned to minor league camp
		Mike Strong		Outrighted to Triple-A Rochester
3/25		Max Kepler		Optioned to Triple-A Rochester
		Ryan Sweeney		Released
3/26		John Hicks		Optioned to Triple-A Rochester
		Dan Runzler		Reassigned to minor league camp
		James Beresford		Reassigned to minor league camp
	21	Darin Mastroianni	0F	Reassigned to minor league camp
		Juan Centeno		Reassigned to minor league camp
	17	Carlos Quentin	0F	Reassigned to minor league camp
3/29	61	Ryan O'Rourke	LHP	Optioned to Triple-A Rochester
	56	Tyler Duffey	RHP	Optioned to Triple-A Rochester
	27	Brandon Kintzler	RHP	Reassigned to minor league camp
	38	Logan Darnell	LHP	Reassigned to minor league camp
4/2	58	Fernando Abad	LHP	Contract selected
4/9	39	Danny Santana	OF	Placed on 15-day disabled list
		Max Kepler		Recalled from Triple-A Rochester
4/13		Glen Perkins		Placed on 15-day disabled list
		Taylor Rogers		Recalled from Triple-A Rochester
1/16		Fernando Abad		Placed on Bereavement List
		Ryan O'Rourke		Recalled from Triple-A Rochester
1/19		Fernando Abad		Reinstated from Bereavement List
., 10		Taylor Rogers		Optioned to Triple-A Rochester
		Trevor Plouffe		Placed on 15-day disabled list
	20000000			Recalled from Triple-A Rochester
1/23		Jorge Polanco Jorge Polanco		Optioned to Triple-A Rochester
11 LJ		Tyler Duffey		Recalled from Triple-A Rochester
1/25		Danny Santana		Reinstated from 15-day disabled list
+/ 23				
		Alex Meyer		Recalled from Triple-A Rochester
		Byron Buxton		Optioned to Triple-A Rochester
1.00		Max Kepler		Optioned to Triple-A Rochester
4/26		Kyle Gibson		Placed on 15-day disabled list
		Ervin Santana		Placed on 15-day disabled list
		Jorge Polanco		Recalled from Triple-A Rochester
	17	Jose Berríos	RHP	Contract selected from Triple-A Rochester

TWINS TRANSACTIONS - 2016

DATE	NO.	PLAYER POS	TRANSACTION
5/3	24	Trevor PlouffeINF	Reinstated from 15-day disabled list
	- 11	Jorge PolancoINF	Optioned to Triple-A Rochester
		Alex MeyerRHP	Optioned to Triple-A Rochester
5/4		J.R. GrahamRHP	Recalled from Triple-A Rochester
5/6		Ervin SantanaRHP	Reinstated from 15-day disabled list
5/ 0		John Ryan MurphyC	Optioned to Triple-A Rochester
		J.R. GrahamRHP	Designated for release or assignment
		Ryan O'RourkeLHP	Designated for release or assignment
			Contract selected from Triple-A Rochester
		Darin Mastroianni OF Juan Centeno C	Contract selected from Triple-A Rochester
5/7			
3/1		Casey FienRHP	Claimed off waivers by Los Angeles-NL
		Tommy Milone LHP	Outrighted to Triple-A Rochester
		Eduardo EscobarINF	Placed on 15-day disabled list
		Brandon KintzlerRHP	Contract selected from Triple-A Rochester
		Jorge PolancoINF	Recalled from Triple-A Rochester
F /1 4		Pat DeanLHP	Recalled from Triple-A Rochester
5/14		J.R. GrahamRHP	Traded to New York-AL for PTBNL or cash
5/17		Taylor RogersLHP	Recalled from Triple-A Rochester
		Jose BerríosRHP	Optioned to Triple-A Rochester
5/19		Eddie Rosario OF	Optioned to Triple-A Rochester
		Robbie GrossmanOF	Contract selected from Triple-A Rochester
5/23		Eduardo EscobarINF	Reinstated from 15-day disabled list
		Jorge PolancoINF	Optioned to Triple-A Rochester
5/25		Glen PerkinsLHP	Placed on 60-day disabled list
	21	Darin Mastroianni OF	Placed on 15-day disabled list
	62	Buddy BoshersLHP	Contract selected from Triple-A Rochester
5/31	39	Danny Santana OF	Placed on 15-day disabled list
	25	Byron Buxton OF	Recalled from Triple-A Rochester
6/1	22	Miguel Sano OF	Placed on 15-day disabled list
	26	Max Kepler OF	Recalled from Triple-A Rochester
6/10	45	Phil HughesRHP	Placed on 15-day disabled list
	65	Trevor MayRHP	Placed on 15-day disabled list
	44	Kyle GibsonRHP	Reinstated from 15-day disabled list
	60	J.T. ChargoisRHP	Recalled from Triple-A Rochester
6/12	50	Neil RamirezRHP	Claimed off waivers from Milwaukee
	45	Phil HughesRHP	Transferred to 60-day disabled list
	60	J.T. ChargoisRHP	Optioned to Triple-A Rochester
6/16	31	Oswaldo Arcia OF	Designated for release or assignment
6/17	39	Danny Santana OF	Reinstated from 15-day disabled list
6/18	64	Pat DeanLHP	Optioned to Triple-A Rochester
6/19	33	Tommy Milone LHP	Contract selected from Triple-A Rochester
6/24		Oswaldo Arcia OF	Traded to Tampa Bay for PTBNL or cash
7/1	22	Miguel Sano OF	Reinstated from 15-day disabled list
	52	Byung Ho Park INF	Optioned to Triple-A Rochester
7/3		Eddie Rosario OF	Recalled from Triple-A Rochester
		Kevin JepsenRHP	Designated for release or assignment
7/4		Trevor PlouffeINF	Placed on 15-day disabled list
		Kennys VargasINF	Recalled from Triple-A Rochester
		Darin Mastroianni OF	Outrighted to Triple-A Rochester
7/5		Trevor MayRHP	Reinstated from 15-day disabled list
		Buddy BoshersLHP	Optioned to Triple-A Rochester
7/11		Kevin JepsenRHP	Released
7/20		Neil RamirezRHP	Outrighted to Triple-A Rochester
7/21		Buddy BoshersLHP	Recalled from Triple-A Rochester
7/28	9	Eduardo NunezINF	Traded to San Francisco for LHP Adalberto Mejia
1120		Adalberto MejiaLHP	Acquired via trade with San Francisco and assigned to Triple-A Rochester
7/29		Jorge PolancoINF	Recalled from Triple-A Rochester
8/1		Fernando AbadLHP	Traded to Boston for RHP Pat Light
		Pat LightRHP	Acquired via trade with Boston and assigned to Triple-A Rochester
		Jose BerríosRHP	Recalled from Triple-A Rochester
		Ricky NolascoRHP	Traded to Los Angeles-AL for LHP Hector Santiago and RHP Alan Busenitz
		Alex MeyerRHP	Traded to Los Angeles-AL for LHP Hector Santiago and RHP Alan Busenitz
	66	Hector Santiago LHP	Acquired via trade with Los Angeles-AL for Ricky Nolasco and RHP Alex Meyer
	304	Alan BusenitzRHP	Acquired via trade with Los Angeles-AL and assigned to Double-A Chattanooga
8/8	25	Byron Buxton OF	Optioned to Triple-A Rochester

TWINS TRANSACTIONS - 2016

	NO	DIAVED	POS	TRANSACTION
DATE 8/8		Trevor Plouffe		Reinstated from 15-day disabled list
8/10		J.T. Chargois		Recalled from Triple-A Rochester
	65	Trevor May	RHP	Placed on 15-day disabled list
3/11	62	Buddy Boshers	LHP	Placed on 15-day disabled list
		Andrew Albers		Contract selected from Triple-A Rochester
8/12		Tommy Milone		Placed on 15-day disabled list
0/10		Pat Dean		Recalled fron Triple-A Rochester
8/13		Ryan O'Rourke Andrew Albers		Contract selected from Triple-A Rochester Designated for release or assignment
8/14		Andrew Albers		Optioned to Triple-A Rochester
8/20		Kennys Vargas		Optioned to Triple-A Rochester
		Adalberto Mejia		Recalled from Triple-A Rochester
		Adalberto Mejia		Optioned to Triple-A Rochester
8/21		Pat Light		Recalled from Triple-A Rochester
8/25		Tyler Duffey		Optioned to Triple-A Rochester
0.000		Jose Berríos		Optioned to Triple-A Rochester
8/26		Andrew Albers		Recalled from Triple-A Rochester
8/28		Danny Santana		Contract selected from Triple-A Rochester Placed on 15-day disabled list.
8/29		Logan Schafer		Contract selected from Triple-A Rochester
9/1		Byron Buxton		Recalled from Triple-A Rochester
9/2		Buddy Boshers		Reinstated from 15-day disabled list
9/3		John Ryan Murphy		Recalled from Triple-A Rochester
9/5		Jose Berríos		Recalled from Triple-A Rochester
9/6		Tyler Duffey		Recalled from Triple-A Rochester
		Kennys Vargas		Recalled from Triple-A Rochester
		James Beresford		Contract selected from Triple-A Rochester
		Danny Santana		Transferred to 60-day disabled list
9/10		Chad Allen Trevor Plouffe		Added to coaching staff Placed on 15-day disabled list
9/12		Trevor May		Placed on 15-day disabled list
9/16		Doug Mientkiewicz		Added to coaching staff
9/20		Eddie Rosario		Placed on 15-day disabled list
10/3	24	Trevor Plouffe	INF	Reinstated from 15-day disabled list
		Trevor May		Reinstated from 15-day disabled list
		Eddie Rosario		Reinstated from 15-day disabled list
10/17		Tommy Milone		Outrighted to Triple-A Rochester
		James Beresford		Outrighted to Triple-A Rochester
		Pat Dean Logan Schafer		Outrighted to Triple-A Rochester Outrighted to Triple-A Rochester
		Andrew Albers		Outrighted to Triple-A Rochester
11/1		Danny Santana		Reinstated from 60-day disabled list
		Glen Perkins		Reinstated from 60-day disabled list
		Phil Hughes		Reinstated from 60-day disabled list
11/3		Kurt Suzuki		Elected Free Agency
11/7		Alex Wimmers		Outrighted to Triple-A Rochester
11/18		Juan Centeno		Outrighted to Triple-A Rochester
		Trevor Plouffe		Outrighted to Triple-A Rochester
	13	Adam Brett Walker Fernando Romero		Claimed off Waivers by Milwaukee Added to 40-man roster
		Daniel Palka		Added to 40-man roster
		Zack Granite		Added to 40-man roster
		Engelb Vielma		Added to 40-man roster
		Mitch Garver		Added to 40-man roster
		Felix Jorge	RHP	Added to 40-man roster
11/30		Jason Castro		Signed to three-year contract
12/2		James Rowson		Added to coaching staff
12/8	85	Stuart Turner		Claimed off Waivers by Cincinnati
		Miguel Diaz Justin Haley		Selected in Rule 5 Draft Acquired via trade with San Diego in exchange for Miguel Dia
12/21	21	Jeff Pickler		Added to coaching staff
12/21		Jeff Smith		Added to coaching staff
/11		Ryan Vogelsong		Signed to minor league contract
		Nick Tepesch		Signed to minor league contract
1/12	38	Chris Gimenez	C	Signed to minor league contract
2/3		Matt Belisle		Signed to one-year contract
		Byung Ho Park		Designated for release or assignment
2/6		Ehrie Adrianza		Claimed off waivers from San Francisco
2/0		Pat Light	RHP	Designated for release or assignment
			LUD	Cigned to minor longue contract
2/8	47	Craig Breslow Drew Stubbs		Signed to minor league contract Signed to minor league contract

Note: Includes roster moves thru 2/9/17

FINAL STANDINGS - 2016

AMERICAN LEAGUE

EAST DIVISION	WON	LOST	PCT.	GB	HOME	ROAD
X-BOSTON	93	69	.574		47- 34	46- 35
Y-BALTIMORE	89	73	.549	4.0	50- 31	39- 42
Y-TORONTO	89	73	.549	4.0	46- 35	43- 38
NEW YORK	84	78	.519	9.0	48- 33	36- 45
TAMPA BAY	68	94	.420	25.0	36- 45	32- 49
CENTRAL DIVISION	WON	LOST	PCT.	GB	HOME	ROAD
X-CLEVELAND	94	67	.584		53- 28	41- 39
DETROIT	86	75	.534	8.0	45- 35	41-40
KANSAS CITY	81	81	.500	13.5	47- 34	34- 47
CHICAGO	78	84	.481	16.5	45- 36	33- 48
MINNESOTA	59	103	.364	35.5	30- 51	29- 52
WEST DIVISION	WON	LOST	PCT.	GB	HOME	ROAD
X-TEXAS	95	67	.586		53- 28	42- 39
SEATTLE	86	76	.531	9.0	44- 37	42- 39
HOUSTON	84	78	.519	11.0	43- 38	41-40
LOS ANGELES	74	88	.457	21.0	40- 41	34- 47
OAKLAND	69	93	.426	26.0	34- 47	35- 46

NATIONAL LEAGUE

	OIMIL LLMG				
WON	LOST	PCT.	GB	HOME	ROAD
95	67	.586	-	50- 31	45- 36
87	75	.537	8.0	44- 37	43-38
79	82	.491	15.5	40- 40	39- 42
71	91	.438	24.0	37- 44	34- 47
68	93	.422	26.5	31- 50	37- 43
WON	LOST	PCT.	GB	HOME	ROAD
103	58	.640		57- 24	46- 34
86	76	.531	17.5	38- 43	48- 33
78	83	.484	25.0	38- 43	40- 40
73	89	.451	30.5	41- 40	32-49
68	94	.420	35.5	38- 43	30- 51
WON	LOST	PCT.	GB	HOME	ROAD
91	71	.562		53- 28	38- 43
87	75	.537	4.0	45- 36	42- 39
75	87	.463	16.0	42- 39	33-48
69	93	.426	22.0	33- 48	36- 45
68	94	.420	23.0	39- 42	29-52
	WON 95 87 79 71 68 WON 103 86 78 73 68 WON 91 87 75 69	WON LOST 95 67 87 75 79 82 71 91 68 93 WON LOST 103 58 86 76 78 83 73 89 68 94 WON LOST 91 71 87 75 75 87 69 93	WON LOST PCT. 95 67 .586 87 75 .537 79 82 .491 71 91 .438 68 93 .422 WON LOST PCT. 103 58 .640 86 76 .531 78 83 .484 73 89 .451 68 94 .420 WON LOST PCT. 91 71 .562 87 75 .537 75 87 .463 69 93 .426	WON LOST PCT. GB 95 67 .586 - 87 75 .537 8.0 79 82 .491 15.5 71 91 .438 24.0 68 93 .422 26.5 WON LOST PCT. GB 103 58 .640 - 86 76 .531 17.5 78 83 .484 25.0 73 89 .451 30.5 68 94 .420 35.5 WON LOST PCT. GB 91 71 .562 - 87 75 .537 4.0 75 87 .463 16.0 69 93 .426 22.0	95 67 .586 - 50-31 87 75 .537 8.0 44-37 79 82 .491 15.5 40-40 71 91 .438 24.0 37-44 68 93 .422 26.5 31-50 WON LOST PCT. GB HOME 103 58 .640 - 57-24 86 76 .531 17.5 38-43 78 83 .484 25.0 38-43 73 89 .451 30.5 41-40 68 94 .420 35.5 38-43 WON LOST PCT. GB HOME 91 71 .562 - 53-28 87 75 .537 4.0 45-36 75 87 .463 16.0 42-39 69 93 .426 22.0 33-48

X-Division Champion; Y-Wild Card

2016 POSTSEASON RESULTS

AL WILD CARD GAME (1 GM): Toronto defeated Baltimore 1-0.

NL WILD CARD GAME (1 GM): San Francisco defeated New York 1-0.

AL DIVISION SERIES (5 GM SERIES): Toronto swept Texas, 3 games to 0.

AL DIVISION SERIES (5 GM SERIES): Cleveland swept Boston, 3 games to 0.

NL DIVISION SERIES (5 GM SERIES): Chicago defeated San Francisco, 3 games to 1.

NL DIVISION SERIES (5 GM SERIES): Los Angeles defeated Washington, 3 games to 2.

AL CHAMPIONSHIP SERIES (7 GM SERIES): Chicago defeated Toronto, 4 games to 1.

NL CHAMPIONSHIP SERIES (7 GM SERIES): Chicago defeated Los Angeles, 4 games to 2.

WORLD SERIES (7 GM SERIES): Chicago defeated Cleveland, 4 games to 3.

MISCELLANEOUS BATTING DATA - 2016

	2016	INDIVID	IUAL I	JESIGI	VATED	HITT	ERS				
PLAYER	AVG	AB	H	2B	3B	HR	RBI	BB	SO	OBP	SLG
Eduardo Escobar	1.000	1	1	0	0	0	1	1	0	1.000	1.000
Trevor Plouffe	.481	27	13	1	0	2	7	3	7	.548	.741
Jorge Polanco	.400	5	2	0	0	0	0	0	0	.400	.400
Brian Dozier	.375	8	3	1	0	2	2	0	1	.375	1.250
Joe Mauer	.295	122	36	6	1	- 1	9	18	29	.387	.385
Eduardo Nunez	.263	19	5	2	0	0	2	0	3	.250	.368
Robbie Grossman	.262	65	17	2	1	- 1	5	11	22	.377	.369
Byung Ho Park	.228	127	29	7	1	8	18	14	42	.320	.488
Miguel Sano	.215	135	29	7	- 1	5	15	13	54	.282	.393
Kennys Vargas	.200	45	9	5	0	1	3	7	17	.302	.378
Kurt Suzuki	.071	14	1	0	0	0	- 1	1	2	.125	.071
Oswaldo Arcia	.000	4	0	0	0	0	0	0	2	.000	.000
Juan Centeno	.000	1	0	0	0	0	0	0	1	.000	.000
Danny Santana		0	0	0	0	0	0	0	0		
Logan Schafer		0	0	0	0	0	0	0	0		
TEAM	.253	573	145	31	4	20	63	68	180	.336	.426

	50.	IG INDIV	/IDUA	L PIN	CH-HI	TTER	S				
PLAYER	AVG	AB	H	2B	3B	HR	RBI	BB	SO	OBP	SLG
Eddie Rosario	.500	4	2	0	0	2	4	0	2	.500	2.000
Eduardo Escobar	.300	10	3	1	0	0	1	1	3	.364	.400
Kurt Suzuki	.286	7	2	1	0	1	2	0	2	.286	.857
Kennys Vargas	.250	4	1	0	0	1	1	0	0	.250	1.000
Joe Mauer	.200	5	1	0	0	0	1	2	1	.429	.200
Oswaldo Arcia	.000	4	0	0	0	0	0	0	2	.000	.000
James Beresford	.000	1	0	0	0	0	0	0	0	.000	.000
Juan Centeno	.000	2	0	0	0	0	1	0	1	.000	.000
Robbie Grossman	.000	5	0	0	0	0	0	1	3	.286	.000
Max Kepler	.000	1	0	0	0	0	0	0	0	.000	.000
John Ryan Murphy	.000	1	0	0	- 0	0	0	0	0	.000	.000
Eduardo Nunez	.000	3	0	0	0	0	0	0	1	.000	.000
Trevor Plouffe	.000	1	0	0	0	0	0	0	0	.000	.000
Jorge Polanco	.000	7	0	0	0	0	0	1	1	.125	.000
Miguel Sano	.000	2	0	0	0	0	0	0	0	.000	.000
Danny Santana	.000	2	0	0	0	0	0	1	1	.333	.000
Logan Schafer	.000	3	0	0	0	0	0	0	1	.000	.000
Brian Dozier		0	0	0	0	0	0	2	0	1.000	
Byung Ho Park		0	0	0	0	0	0	1	0	1.000	Mr.
TEAM	.145	62	9	2	0	4	10	9	18	.264	.371

		TWINS ALL-TIME	PINCH-HIT LEADERS		
PLAYER	PINCH-HIT	S YEARS	PLAYER	PINCH-HITS	YEARS
Randy Bush	74	1982-93 (12)	Denny Hocking	25	1993-2003 (11)
Chip Hale	51	1989-96 (5)	Glenn Adams	24	1977-81 (5)
Rich Reese	42	1964-73 (10)	Bob Allison	24	1961-70 (10)
Jose M. Morales	36	1978-80 (3)	Steve Braun	24	1971-76 (6)
Tony Oliva	32	1962-76 (15)	Craig Kusick	24	1973-79 (7)
Frank Kostro	26	1964-65, 67-69 (5)	Rich Rollins	24	1961-68 (8)
Don Mincher	25	1961-66 (6)	Gene Larkin	23	1987-93 (7)

2016 REVIEW

MISCELLANEOUS FIGURES - 2016

TWINS AT	A GLANCE IN 2016
Record: 59-103 Home Record: 30-51 Road Record: 29-52 Record in series: 16-32-5 Series Openers: 18-35 Series Finales: 20-33 Rubber Games: 6-7 Sweeps/Swept: 4/16 April: 7-17 May: 8-19 June: 10-17 July: 15-11 August: 9-20 September/October: 10-19 vs. American League East: 10-24 vs. American League Central: 24-52 vs. American League West: 17-15 vs. National League: 8-12 Games vs. LH Starter: 21-25 Games vs. RH Starter: 38-78 Twins score first: 25-68 Come-from-behind wins: 35 Leading after 7/8 inn.: 48-6/48-3	Trailing after 7/8 inn:

Dozier, 99 Walks: Mauer,
Dozier, 336 Strikeouts: Sano, 1
Dozier, 546 Fewest S0:
Mauer, 363 GDP: Dozier, Dozier, 155 Fewest GDP: Kepler (447 PA) Dozier, 615 Sacrifice Bunts: Buxton Nunez, 27 Sacrifice Flies: 3 tied a
Dozier, 615 Sacrifice Bunts: Buxton Nunez, 27 Sacrifice Flies: 3 tied a
Nunez, 27 Sacrifice Flies:
Dozier 90 0 (18-20) Hit-hy-Pitch Dozier
PITCHING
E. Santana, 1 Earned Runs:
ed: E. Santana, 181.1 Walks: Gibson,
ances: Pressly, 72 Intentional Walks:4 tied a
ed:
Gibson, 175 Hit Batsmen: Duffey
E. Santana, .245 Wild Pitches:E. Santana,
Duffey, 103 Pickoffs:

DID YOU Know?

...the longest home run ever hit by a Twin was estimated at 520 feet. Harmon Killebrew crushed the three-run blast off California righty Lew Burdette, which landed in the sixth row of the upper deck at Metropolitan Stadium on June 3, 1967. The ball cracked the seat, and was later painted orange to commemorate the event. The seat is now located in the Mall of America — the former site of "Met" Stadium — bolted to a wall in the amusement park, marking the height and position where the ball would have landed in the upper deck.

Card Carrying Fans **EARN REWARDS**

with the Minnesota Twins™ Rewards Mastercard®



Super-Fan Starter Bonus 5,000 BONUS POINTS

After you are approved and make your first purchase on the card. 1

Use your card for everyday purchases and you'll see how fast the points add up.

- 3 points for every eligible net \$1 spent on Twins tickets, concessions and merchandise at the Twins Ticket Office, Target Field® and Twins Pro Shops²
- 1 point for every eligible net \$1 spent everywhere else Mastercard cards are accepted²

Redeem Points for Your Choice of Rewards²

- The MN Twins U.S. Bank Rewards Prepaid Card³
- Merchandise
- · Variety of gift cards and certificates
- · Travel on over 150 airlines with no blackout dates
- Cash back⁴



For More Information and to Apply:

- Call 800.808.1059, ext. 38384
- Visit usbank.com/Twins38384

Official Bank and Proud Sponsor of the Twins

1 A one-time 5,000 points first-use bonus will be awarded when you activate and make a purchase with your Mastercard card. This offer is subject to credit approval. To earn first use bonus, purchase must be made within 90 days of account open date. Account must be open and in good standing at the time of posting to receive bonus offer. Bonus will be credited to your account 6-8 weeks after the end of the promotion period. 2 Accounts must be open and current to earn and redeem points. Net purchases are purchases minus credits and returns. 3 The Minnesota Twins U.S. Bank Rewards Prepaid Card cannot be reloaded with additional funds, nor can it be used at an ATM. No cash access. Terms and conditions and fees apply. For complete terms and conditions, see the "U.S. Bank Rewards Card Cardholder Agreement" available at www.myusbankcorporaterewards.com. This Rewards Card is issued by U.S. Bank National Association, pursuant to a license from Mastercard international Incorporated. 4 Cash back is redeemed in the form of a statement credit.

The creditor and issuer of the Minnesota Twins Rewards Mastercard is U.S. Bank National Association, pursuant to a license from Mastercard International Incorporated. Mastercard is a registered trademark of Mastercard International Incorporated. ©2017 U.S. Bank



MAJOR LEAGUE BASEBALL



Rob Manfred succeeded Bud Selig as Commissioner on January 25, 2015.

245 Park Avenue New York, NY 10167 (212) 931-7800 FAX: (212) 949-5654 www.MLB.com



OFFICE OF THE COMMISSIONER

EXECUTIVES

Rob Manfred	Commissioner of Baseball
Allan H. (Bud) Selig	
Bob Bowman	President, Business & Media
Pat Courtney	
Dan Halem	Chief Legal Officer
Jonathan Mariner	
Tony Petitti	
Bob Starkey	Chief Financial Officer & Senior Advisor
Joe Torre	

BASEBALL OPERATIONS

Kim Ng	Senior Vice President, Baseball Operations
	Senior Vice President, Baseball Operations
Joe Garagiola, Jr Ser	ior Vice President, Standards & On-Field Operations
Roy Krasik	. Senior Director, Major League Operations
Chris Haydock [Director, International Baseball Operations
Justin Klemm	Director, Instant Replay
Mark Letendre	Director, Umpire Medical Services
Randy Marsh	Director, Major League Umpires
Matt McKendry	Director, Umpire Administration
Rafael Perez	Director, Dominican Operations
Jeff Pfeifer	Director, Baseball Operations
Rich Rieker	Director, Umpire Development

PUBLIC RELATIONS [212] 931-7878; FAX [212] 949-5654

Matt Bourne	Vice President, Business Communications
Michael Teevan	Vice President, Communications
John Blundell	Vice President, Communications
Jeff Heckelman	Director, Business Public Relations
Dan Queen	Director, Business Communications
Donald Muller	Director, Communications
Steven Arocho	Director, Business Communications
Lydia Devlin	Specialist, Communications
David Hochman	Specialist, Business Communications
Jennifer Zudonyi	Manager, Business Communications
Sarah Leer	Coordinator, Business Communications
Ginger Dillon	Executive Assistant, Communications
John Thorn	Official Historian

CLUB RELATIONS

Paul Koehler	Administrator,	Club	Relations
Angie Cintron Senior	Administrative Assistant,	Club	Relations
Ana Cruz	Administrative Assistant.	Club	Relations

CLUB RELATIONS & SCHEDULING

Bennett Shields . . . Senior Coordinator, Scheduling & Club Relations

BROADCASTING

Chris Tully Senior	Vice President, Broadcasting
Bernadette McDonaldVice Pres	sident, Broadcast Operations
Susanne Hilgefort Senior Director,	Broadcasting Business Affairs
Chuck Torres Director, Broadcastin	g Administration & Operations
Dewey Gong	Manager, Broadcasting
Pamela Brumley Sei	nior Administrative Assistant



BALTIMORE ORIOLES

333 West Camden St., Baltimore, MD 21201 1-888-848-BIRD, P.R. FAX: (410) 547-6272

Oriole Park at Camden Yards (45,971)

4 Yawkey Way, Boston, MA 02215 (617) 226-6000, P.R. FAX: (617) 226-6613

Dimensions (L-C-R)	333-400-318
Chairman of the Board/CEO	Peter Angelos
Executive Vice President, Baseball Operations	Dan Duquette
Field Manager	
Director, Public Relations	
Manager, Media Relations	Jim Misudek

2016 Record	second place AL East (Wild Card)
-------------	----------------------------------

2016 Twins vs. Baltimore	
4/4 at BAL L 2-3	5/10 BAL L 3-5
4/6 at BAL L 2-4	5/11 BAL L 2-9
4/7 at BAL L 2-4	7/28 BAL

Last Minnesota Sweep	at MIN	at BAL
3-Game	July 6-8, 2015	July 22-24, 1996
4-Game	Never	August 20-23, 2015
Last Raltimore Sween	at MIN	at RAI

Last Daitimore Sweep	at min	at DAL
3-Game	September 7-9, 1999	April 4-7, 2016
4-Game	August 22-25, 2011	July 1-3, 1966

SE	RIES RESULT	S, LAST 20 '	YEARS
YEAR	HOME	ROAD	TOTALS
1997	1-5	0-5	1-10
1998	2-3	1-4	3-7
1999	0-3	1-5	1-8
2000	2-4	1-2	3-6
2001	2-1	1-2	3-3
2002	1-2	0-3	1-5
2003	2-1	2-2	4-3
2004	1-2	4-2	5-4
2005	2-1	1-2	3-3
2006	2-1	4-2	6-3
2007	3-0	4-0	7-0
2008	1-2	2-1	3-3
2009	2-1	0-2	2-3
2010	2-2	3-1	5-3
2011	0-4	2-2	2-6
2012	2-2	0-3	2-5
2013	1-2	2-1	3-3
2014	2-1	1-3	3-4
2015	3-0	4-0	7-0
2016	1-2	0-3	1-5
ALL-TIME	152-154	132-175	284-329



BOSTON RED SOX

	Fenway Park (37,731 - Night, 37,281 - Day)
Dimensions (L-C-R)	310-390-302
Principal Owner	John W. Henry
Chairman	Thomas C. Werner
President	Sam Kennedy
President, Baseball Operations	
	John Farrell
	Kevin Gregg
Senior Manager, Media Relations	Abby DeCiccio
Media Relations Coordinator	Jústin Long
2016 Record	

ZUID IWINS VS. BUSTON			
6/10 BOS L	1-8	7/22 at BOS	W2-1
6/11 BOS L	4-15	7/23 at BOS	W 11-9
6/12 BOS		7/24 at BOS	L7-8
Last Minnesota Sweep	at MIN		at BOS
3-Game	May 25-27,	2015	June 13-15, 1994
4-Game	August 1-4	1966	July 18-21, 1991

Last Boston Sweep	at MIN	at BOS
3-Game	May 17-19, 2013	June 16-18, 2014
1 Como	July 2 6 2000	August 14 17 1007

SER	ES RESULT	S, LAST 20 '	YEARS
YEAR	HOME	ROAD	TOTALS
1997	2-3	1-5	3-8
1998	3-2	3-3	6-5
1999	3-3	1-3	4-6
2000	0-4	2-4	2-8
2001	2-1	1-2	3-3
2002	2-1	1-2	3-3
2003	2-1	2-1	4-2
2004	2-1	2-1	4-2
2005	2-1	0-3	2-4
2006	3-0	2-1	5-1
2007	1-2	2-2	3-4
2008	3-1	0-3	3-4
2009	2-2	0-2	2-4
2010	2-1	0-2	2-3
2011	1-2	1-3	2-5
2012	0-3	3-1	3-4
2013	0-3	3-1	3-4
2014	2-1	0-3	2-4
2015	3-0	2-2	5-2
2016	1-2	2-2	3-4
ALL-TIME	176-128	130-176	306-304

Won-Lost Record at Stadium	
Metropolitan Stadium (1961-1981)	87-58
Metrodome (1982-2009)	80-58
Target Field (2010-present)	9-12
Fenway Park (1961-present)	130-176



CHICAGO WHITE SOX

333 West 35th St., Chicago, IL 60616 (312) 674-1000, P.R. FAX: (312) 674-5847

2401 Ontario St., Cleveland, OH 44115 (216) 420-4200, P.R. FAX: (216) 420-4430

at CLE

Never

at CLE

June 14-16, 1991

August 29-31, 2016

April 8-11, 2002

Stadium (Capacity)	
Dilligiasions (E-0-R)	
Chairman	Jerry Reinsdorf
Senior Vice President, General Manager	Rick Hahn
Field Manager	
Senior Director, Media Relations	Bob Beghtol
4 p	Ray Garcia

2016 Record	78-84, fourth place AL Central
2016 Twins vs. Chicago	
4/11 CWS 1-4	7/30 CWS L 5-6
4/13 CWS L 0-3	7/31 CWS 6-4
4/14 CWS L 1-3	9/1 CWS 8-5
5/6 at CWS L 4-10	9/2 CWS L 4-11
5/7 at CWS L 2-7	9/3 CWS
5/8 at CWS L 1-3	9/4 CWS L 11-13
6/28 at CWSW4-0	9/30 at CWS L 3-7
6/29 at CWS L 6-9	10/1 at CWSW 6-0
6/30 at CWS L 5-6	10/2 at CWSW 6-3
7/29 CWS	

7720 0110		
Last Minnesota Sweep	at MIN	at CWS
3-Game	June 18-20, 2013	September 14-16, 2010
4-Game	April 30-May 3, 2015	June 22-24, 1979
Last Chicago Sweep	at MIN	at CWS
3-Game	April 11-14, 2016	May 6-8, 2016
4-Game	Never	June 6-9, 2008

SERIES RESULTS, LAST 20 YEARS				
YEAR	HOME	ROAD	TOTALS	
1997	3-3	3-3	6-6	
1998	3-3	3-3	6-6	
1999	2-4	1-4-1	3-8-1	
2000	2-4	3-3	5-7	
2001	7-2	7-3	14-5	
2002	7-3	4-5	11-8	
2003	7-2	3-7	10-9	
2004	4-6	6-3	10-9	
2005	3-6	4-5	7-11	
2006	5-5	5-4	10-9	
2007	5-4	4-5	9-9	
2008	8-1	2-8	10-9	
2009	7-2	5-4	12-6	
2010	6-3	7-2	13-5	
2011	3-6	6-3	9-9	
2012	2-7	2-7	4-14	
2013	5-5	6-3	11-8	
2014	6-4	4-5	10-9	
2015	8-2	5-4	13-6	
2016	4-6	3-6	7-12	
ALL-TIME	249-192-2	212-226-1	461-418-3	



CLEVELAND INDIANS

Stadium (Capacity) Dimensions (L-C-R)	Progressive Field (35,051)325-405-325		
President, Baseball Operations	Paul J. Dolan Chris Antonetti		
General Manager	Mike Chernoff		
Field Manager	Terry Francona		
Director, Baseball Information	Bart Swain		
Assistant Director, Baseball Information	1 Court Berry-Tripp		
2016 Record			
2016 Twins vs. Cleveland			
4/25 CLE	8/2 at CLEW 10-6		
4/26 CLE	8/3 at CLEW 13-5		
4/27 CLE L 5-6	8/4 at CLE L 2-9		
5/13 at CLE L 6-7	8/29 at CLE L 0-1		
5/14 at CLEW6-3	8/30 at CLE L 4-5		
5/15 at CLEW5-1	8/31 at CLE L 4-8		
7/15 CLE L 2-5	9/9 CLE L 4-5		
7/16 CLE	9/10 CLE		
7/17 CLE L 1-6	9/11 CLE L 1-7		
8/1 at CLEW 12-5			

July 27-29, 2012

June 7-10, 1991

September 16-18, 2011

September 26-29, 2013

at MIN

SERIES RESULTS, LAST 20 YEARS			
YEAR	HOME	ROAD	TOTALS
1997	1-5	3-3	4-8
1998	4-2	2-4	6-6
1999	1-5	2-4	3-9
2000	4-2	4-3	8-5
2001	3-7	2-7	5-14
2002	7-2	4-6	11-8
2003	4-6	6-3	10-9
2004	7-2	5-5	12-7
2005	5-4	4-6	9-10
2006	6-3	5-5	11-8
2007	2-7	2-7	4-14
2008	7-2	3-6	10-8
2009	6-3	4-5	10-8
2010	6-3	6-3	12-6
2011	4-5	3-6	7-11
2012	6-3	6-3	12-6
2013	3-7	3-6	6-13
2014	4-5	4-6	8-11
2015	6-3	6-4	12-7
2016	4-5	5-5	9-10
ALL-TIME	217-190-1	179-228	396-418-1

Won-Lost Record at Stadium	
Metropolitan Stadium (1961-1981)	75-70-1
Metrodome (1982-2009)	109-89
Target Field (2010-present)	33-31
Cleveland Stadium (1961-1993)	96-116
Progressive Field (1994-present)	83-112

Last Minnesota Sweep

Last Cleveland Sweep

3-Game

4-Game

3-Game 4-Game



DETROIT TIGERS

210	0 Woodwa	rd Ave.,	Detroit,	MI 4820	1
(313) 4	71-2000.	P.R. FAX	(: (313)	471-213	8

Stadium (Capacity)		Comerica Park (41,299)		
Dimensions (L-C-R)				
Owner/Director			Michael Ilitch	
Executive VP, Baseball Oper	ations/General M	lanager	Al Avila	
Field Manager			Brad Ausmus	
Vice President, Communica	tions		Ron Colangelo	
Manager, Media Relations			Chad Crunk	
2016 Record		86-75, s	econd place AL Central	
2016 Twins vs. Detroit				
4/29 DET L		8/24 DET		
4/30 DET L	.1-4	8/25 DET		
5/1 DET L	.5-6	9/12 at DET		
5/16 at DET L	8-10	9/13 at DET	W8-1	
5/17 at DET L	.2-7	9/14 at DET	L 6-9	
5/18 at DET L	.3-6	9/15 at DET	V 5-1	
7/18 at DET L	.0-1	9/20 DET	L1-8	
7/19 at DETW	.6-2	9/22 (1). DET	2-9	
7/20 at DETW		9/22 (2). DET	2-4	
8/23 DET L	.3-8			
Last Minnesota Sweep 3-Game	at MIN		at DET	
3-Game	May 3-5, 2010		August 8-10, 2003	
4-Game	Never	5	September 10-13, 2004	
Last Detroit Sweep	at MIN		at DET	
Last Detroit Sweep 3-Game	September 20-	-22, 2016	May 16-18, 2016	
4-Game	Never		May 27-29, 1983	

SERI	ES RESULT	S, LAST 20	YEARS
YEAR	HOME	ROAD	TOTALS
1997	5-1	2-3	7-4
1998	2-4	2-4	4-8
1999	2-4	4-2	6-6
2000	4-3	2-4	6-7
2001	8-1	7-3	15-4
2002	9-1	5-3	14-4
2003	8-1	7-3	15-4
2004	5-5	7-2	12-7
2005	7-2	4-6	11-8
2006	6-4	2-7	8-11
2007	1-8	5-4	6-12
2008	6-3	5-4	11-7
2009	8-2	4-5	12-7
2010	7-2	2-7	9-9
2011	2-7	2-7	4-14
2012	2-7	6-3	8-10
2013	4-5	4-6	8-11
2014	5-4	5-5	10-9
2015	5-5	3-6	8-11
2016	0-9	4-6	4-15
ALL-TIME	220-189	201-206-1	421-395-1

Won-Lost Record at Stadium 81-67 Metropolitan Stadium (1961-1981) 81-67 Metrodome (1982-2009) 114-83 Target Field (2010-present) 25-39 Tiger Stadium (1961-1999) 127-125-1 Comerica Park (2000-present) 74-81



4-Game

P.O. Box 288, Houston, TX 77001-0288 (713) 259-8900, P.R. FAX: (713) 259-8032

..Minute Maid Park (41,168)315-409-326

Never

Owner and Chairman			lim Crane
General Manager			Jeff Luhnow
Field Manager			A.J. Hinch
Vice President, Communic	ations		Gene Dias
Senior Managers, Commur	ications	Steve Grand	de/Dena Propis
2016 Record		84-78, third	place AL West
2016 Twins vs. Houston			
5/2 at HOUW	6-2	8/9 HOU L	5-7
5/3 at HOU L	4-6	8/11 (1). HOUL	7-15
5/4 at HOU L	.4-16	8/11 (2). HOUL	2-10
8/8 HOUW	3-1		
Last Minnesota Sweep			at HOU
3-Game	August 2-4,	2013	Neve
4-Game	Never		Neve
Last Houston Sweep	at MIN		at HOL
3-Game	Never		Neve

Never

HOUSTON ASTROS

ALL-TIME SERIES RESULTS			
YEAR	HOME	ROAD	TOTALS
1997		2-1	2-1
1998		1-1	1-1
1999	1-2		1-2
2000		2-1	2-1
2001	2-1		2-1
2006		2-1	2-1
2009	1-2		1-2
2013	3-0	2-1	5-1
2014	1-2	2-1	3-3
2015	2-1	1-2	3-3
2016	1-3	1-2	2-5
ALL-TIME	11-11	13-10	24-21

Won-Lost Record at Stadium	
Metrodome (1999-2009)	4-5
Target Field (2013-present)	7-6
Astrodome (1997-2000)	5-3
Minute Maid Park (2006-present)	8-7



KANSAS CITY ROYALS

One Royal Way, Kansas City, MO 64129 (816) 921-8000, P.R. FAX: (816) 921-5775

August 18-21, 2016

at LAA

Never

June 24-26, 2014

Stadium (Capacity)			Kauff	.Kauffman Stadium (37,903) 330-410-330	
Owner/Chief Executive Off President	icer			David Glass	
Senior Vice President, Bas Field Manager	seball Operations/Ger	neral M	anager.	Dayton Moore	
Vice President, Communic Assistant Director, Media I	ations & Broadcastin	ıg		Mike Swanson	
2016 Record			81-81	, third place AL Central	
2016 Twins vs. Kansas City					
4/8 at KC L	3-4 8	/19	at KC	L4-5	
4/9 at KC L	0-7 8	/20	. at KC	L0-10	
4/10 at KCL	3-4 8	/21	at KC	L1-2	
5/23 KCL	4-10 9	/5	. KC	L5-11	
5/24 KC L				L3-10	
5/25 KC		/7	. KC	W6-5	
8/12 KCL	3-7 9	/27	at KC	L 3-4	
8/13 KCW				L2-5	
8/14 KC L				W7-6	
8/18 at KC L			4.2		
Last Minnesota Sweep 3-Game	at MIN			at KC	
3-Game	April 11-13, 2014	4		July 26-28, 2010	
4-Game	June 29-July 2, 1	970		June 2-5, 2011	
Last Kansas City Sweep	at MIN			at KC	
3-Game	October 2-4, 201	5		April 8-10, 2016	
4.0	M 7 10 1000			A 110 01 001C	

May 7-10, 1999

SER	IES RESULT	S, LAST 20 Y	YEARS
YEAR	HOME	ROAD	TOTALS
1997	2-4	3-3	5-7
1998	1-5	4-2	5-7
1999	3-4	5-1	8-5
2000	4-2	1-5	5-7
2001	7-3	6-3	13-6
2002	6-3	8-2	14-5
2003	5-5	3-6	8-11
2004	8-1	4-6	12-7
2005	6-3	7-3	13-6
2006	5-4	7-3	12-7
2007	5-4	4-5	9-9
2008	5-4	7-2	12-6
2009	5-4	7-2	12-6
2010	7-2	6-3	13-5
2011	6-3	4-5	10-8
2012	5-4	6-3	11-7
2013	2-8	2-7	4-15
2014	5-5	3-6	8-11
2015	2-7	5-5	7-12
2016	3-6	1-9	4-15
ALL-TIME	202-172	182-196	384-368

 Won-Lost Record at Stadium
 59-47

 Metropolitan Stadium (1969-1981)
 113-90

 Metrodome (1982-2009)
 113-90

 Target Field (2010-present)
 30-35

 Municipal Stadium (1969-1972)
 17-19

 Kauffman Stadium (1973-present)
 165-177



4-Game

LOS ANGELES ANGELS

Stadium (Capacity) Dimensions (L-C-R)	Angel Stad	ium of Anaheim (45,477) 347-396-348
Owners		Arte & Carole Moreno
President		John Carpino
Vice President, Communic	ations	IIM Mead
		Fric Nav
Director, communications		Lito itay
	74	
2016 Record	74	
2016 Record2016 Twins vs. Los Angeles	74	
2016 Record	5-4 6/13at LAA 6-4 6/14at LAA	-88, fourth place AL West
2016 Twins vs. Los Angeles 4/15 LAA	5-4 6/13at LAA 6-4 6/14at LAA	-88, fourth place AL West
2016 Record 2016 Twins vs. Los Angeles 4/15	5-4 6/13 at LAA 6-4 6/14 at LAA 3-2 6/15 at LAA	
2016 Record	5-4 6/13at LAA 6-4 6/14at LAA	

July 31-August 2, 2009

September 4-7, 2014

SER	IES RESULT!	6, LAST 20 Y	YEARS
YEAR	HOME	ROAD	TOTALS
1997	4-2	3-2	7-4
1998	2-4	3-2	5-6
1999	1-3	3-3	4-6
2000	1-5	2-2	3-7
2001	2-1	4-2	6-3
2002	3-3	2-1	5-4
2003	2-1	2-4	4-5
2004	3-3	1-2	4-5
2005	3-4	1-2	4-6
2006	1-2	1-2	2-4
2007	2-1	1-5	3-6
2008	1-3	2-2	3-5
2009	3-3	1-3	4-6
2010	2-1	3-1	5-2
2011	1-2	2-4	3-6
2012	3-3	0-3	3-6
2013	3-0	2-1	5-1
2014	0-4	0-3	0-7
2015	1-3	1-2	2-5
2016	3-0	1-2	4-2
ALL-TIME	171-184	166-184	337-368

Won-Lost Record at Stadium	
Metropolitan Stadium (1961-1981)	83-89
Metrodome (1982-2009)	75-82
Target Field (2010-present)	13-13
Wrigley Field (1961)	4-5
Dodger Stadium (1962-1965)	19-17
Angel Stadium (1966-present)	143-162

3-Game

4-Game

Last Los Angeles Sweep



NEW YORK YANKEES

One East 161st St., Bronx	, NY 10451
(718) 293-4300, P.R.: (718	579-4460

Stadium (Capacity)		
Dimensions (L-C-R)		318-408-314
Managing General Partner/0	Co-Chairperson	Hal Z. Steinbrenner
General Partner/Co-Chairpe	rson	Hank G. Steinbrenner
President		Randy Levine
Senior Vice President/Gener	al Manager	Brian Cashman
Field Manager		Joe Girardi
Executive Director. Commun	ications & Media Rela	tionsJason Zillo
Assistant Director, Baseball In	formation & Public Com	nunications Michael Margolis
2016 Twins vs. New York 6/16 NYY L 6/17 NYY L 6/18 NYY L 6/19 NYY W	1-4 6/24. 2-8 6/25. 6-7 6/26.	84-78, fourth place AL Eastat NYY L
Last Minnesota Sweep	at MIN	at NYY
3-Game	September 6-8, 1993	l August 9-11, 1968
		Never
Last New York Sweep	at MIN	at NYY
		August 17-19, 2015
4-Game	July 1-4 2013	May 15-18, 2009
		may 10 10, 2000

SER	ES RESULT	S, LAST 20	YEARS
YEAR	HOME	ROAD	TOTALS
1997	1-5	2-3	3-8
1998	3-2	1-5	4-7
1999	2-4	2-2	4-6
2000	2-2	3-3	5-5
2001	2-1	2-1	4-2
2002	0-3	0-3	0-6
2003	0-4	0-3	0-7
2004	2-1	0-3	2-4
2005	2-1	1-2	3-3
2006	2-1	1-2	3-3
2007	1-2	1-3	2-5
2008	4-3	0-3	4-6
2009	0-3	0-4	0-7
2010	1-2	1-2	2-4
2011	1-3	1-3	2-6
2012	1-2	2-2	3-4
2013	0-4	2-1	2-5
2014	1-3	2-1	3-4
2015	1-2	0-3	1-5
2016	1-3	1-2	2-5
ALL-TIME	139-173	116-184-1	255-357-1

	OFFICE AND DESCRIPTION OF THE PERSON OF THE
Won-Lost Record at Stadium	
Metropolitan Stadium (1961-1981)	69-77
Metrodome (1982-2009)	64-77
Target Field (2010-present)	
Yankee Stadium I (1961-73;76-08)	103-159-1
Shea Stadium (1974-1975)	4-7
Yankee Stadium II (2009-present)	9-18



OAKLAND ATHLETICS

7000 Coliseum Way, Oakland, CA 94621 (510) 638-4900, P.R. FAX: (510) 562-1633

		(310) 0	30 4300,	1.It. 170t. (5	10) 302 1030
Stadium (Capacity)			0al	land Colise	um (35.067)
Stadium (Capacity) Dimensions (L-C-R)				3	30-400-330
Managing Partner/Board N	Member				. John Fisher
President					. Dave Kaval
Executive Vice President,	Baseball Ope	erations			. Billy Beane
General Manager					
Field Manager					Bob Melvin
Manager, Media Relations.					
Manager, Baseball Informa	ation				Mike Selleck
Manager, Player & Media I	Relations			Adar	n Loberstein
2016 Record			69)-93, fifth pl	ace AL West
2016 Twins vs. Oakland					
5/30 at OAK L	2-3	7/4	OAK	L	. 1-3
5/31 at OAK L	4-7	7/5	OAK	W	11-4
6/1 at OAK L	1-5	7/6	OAK	W	.4-0
Last Minnesota Sweep	at MIN				at OAK
3-Game	May 28-	30, 2012		July	18-20, 1997
4-Game	July 12-	15, 2007		August	13-15, 1993
Last Oakland Sweep	at MIN				at OAK
3-Game	April 7-1	10, 2014		May 30-J	une 1, 2016
4-Game					19-22, 2013
	,,,,,,,,,,,,,,,,,,,,,,,,,,,,,,,,,,,,,,,				- 100

SERIES RESULTS, LAST 20 YEARS				
YEAR	HOME	ROAD	TOTALS	
1997	3-2	4-2	7-4	
1998	1-4	3-3	4-7	
1999	5-1	2-4	7-5	
2000	1-5	4-2	5-7	
2001	3-3	2-1	5-4	
2002	1-2	2-4	3-6	
2003	6-0	2-1	8-1	
2004	1-3	1-2	2-5	
2005	1-3	3-3	4-6	
2006	5-1	1-3	6-4	
2007	4-0	1-2	5-2	
2008	2-1	3-4	5-5	
2009	1-2	3-4	4-6	
	4-2	2-1	6-3	
	1-2		4-4	
2012	3-3	1-2	4-5	
2013	1-2	0-4	1-6	
2014	0-3	1-3	1-6	
2015	3-1	1-2	4-3	
2016	2-1	0-3	2-4	
ALL-TIME	1061 1067 10	128-166	297-297	

*excludes 1961-1967 vs. Kansas City Athletics

Won-Lost Record at Stadium

Metropolitan Stadium (1968-1981)	69-46
Metrodome (1982-2009)	86-71
Target Field (2010-present)	14-14
Oakland Coliseum (1968-present)12	8-166



SEATTLE MARINERS

1250 First Avenue South, Seattle, WA 98134 Mailing Address: P.O. Box 4100, Seattle, WA 98194 (206) 346-4000, P.R. FAX: (206) 346-4400

One Tropicana Drive, St. Petersburg, FL 33705

Stadium (Capacity)			Safeco Field (47.943)
Stadium (Capacity) Dimensions (L-C-R)			331-401-326
Chairman/CEO		NO THOUSA	John Stanton
President/C00			
Executive Vice President/Ge Field Manager			Scott Servais
Senior Director, Baseball I Senior Managers, Basebal	nformation I Information	Kelly	Ilm Hevly Munro & Fernando Alcala
2016 Record		86-	76, second place AL West
2016 Twins vs. Seattle			
5/27 at SEAW			L 1-10
5/28 at SEAW			
5/29 at SEAW	5-4	9/25 SEA	L 3-4
Last Minnesota Sweep	at MIN		at SEA
3-Game	July 30-Aug	ust 1, 2010	May 27-29, 2016
4-Game	April 25-28,	1991	Never
Last Seattle Sweep	at MIN		at SEA
3-Game			August 17-19, 2012
4-Game	May 29-Jun	e 1, 2003	Never

SER	IES RESULTS	, LAST 20	YEARS
YEAR	HOME	ROAD	TOTALS
1997	2-4	3-2	5-6
1998	0-6	2-3	2-9
1999	3-3	1-5	4-8
2000	2-4	1-5	3-9
2001	1-5	0-3	1-8
2002	2-1	3-3	5-4
2003	1-5	2-1	3-6
2004	3-0	2-4	5-4
2005	3-1	3-3	6-4
2006	4-1	1-2	5-3
2007	1-2	5-1	6-3
2008	3-0	2-4	5-4
2009	4-3	1-2	5-5
2010	3-0	3-4	6-4
2011	2-4	1-1	3-5
2012	1-3	1-5	2-8
2013	2-1	2-2	4-3
2014	2-1	3-1	5-2
2015	2-2	2-1	4-3
2016	1-2	3-0	4-2
ALL-TIME	116-102-1	97-119	213-221-1





TAMPA BAY RAYS

		(727) 825-3242, P.	R. FAX: (/2/) 825-3111
Stadium (Capacity) Dimensions (L-C-R)			ropicana Field (31,042) 315-404-322
Principal Owner			
President			
President, Baseball Opera	tions		Matt Silverman
Field Manager			Kevin Cash
Senior Director, Communic	cations		Dave Haller
Manager, Baseball Commu	inications		Craig Vanderkam
2016 Record		68	-94, fifth place AL East
2016 Twins vs. Tampa Bay			
6/2 TB	6-4	8/5 at TB	W 6-2
6/3 TB L	2-4	8/6 at TB	L3-7
6/4 TB L	4-7	8/7 at TB	W6-3
6/5 TB L	5-7		
Last Minnesota Sweep	at MIN		at TB
3-Game .	July 1-3, 2	005	May 6-8, 2005
4-Game	July 17-20	, 2006	Never
Last Tampa Bay Sweep	at MIN		at TB
3-Game	July 18-20	2014	Never
3-Game 4-Game	Never		July 8-11, 2013

ALL-TIME SERIES RESULTS			
YEAR	HOME	ROAD	TOTALS
1998	4-2	3-2	7-4
1999	1-3	4-2	5-5
2000	3-3	1-3	4-6
2001	1-2	0-4	1-6
2002	4-0	1-2	5-2
2003	3-0	3-0	6-0
2004	3-3	1-2	4-5
2005	3-0	3-0	6-0
2006	4-0	2-1	6-1
2007	2-2	1-2	3-4
2008	1-1	2-2	3-3
2009	2-1	1-2	3-3
2010	1-3	2-2	3-5
2011	2-4	1-3	3-7
2012	0-3	1-2	1-5
2013	1-2	0-4	1-6
2014	0-3	2-1	2-4
2015	2-1	2-1	4-2
2016	1-3	2-1	3-4
ALL-TIME	38-36	32-36	70-72

Won-Lost Record at Stadium	
Metrodome (1998-2009)	31-17
Target Field (2010-present)	7-19
Tropicana Field (1998-present)	32-36



TEXAS RANGERS

1000 Ballpark Way, Arlington, TX 76011 (817) 273-5222, P.R. FAX: (817) 273-5110

Globe Life Park in Arlington (AS 114)

Dimensions (L-C-R)	
Co-Chairmen	Ray C. Davis, Bob R. Simpson
President, Baseball Operations/General	ManagerJon Daniels
	Jeff Banister
	onsJohn Blake
	Rich Rice
2016 Record	95-67, first place AL West
	95-67, first place AL West
2016 Twins vs. Texas	
2016 Twins vs. Texas 7/1 2-3	
2016 Twins vs. Texas	7/8 at TEX L 5-6

3-Game	September 3-5, 2010	September 7-9, 1976
4-Game	Never	Never
Last Texas Sweep	at MIN	at TEX
3-Game	April 13-15, 2012	July 8-10, 2003
4-Game	April 22-25, 1999	June 26-28, 1987

SERIES RESULTS, LAST 20 YEARS			
YEAR	HOME	ROAD	TOTALS
1997	1-4	2-4	3-8
1998	3-2	4-2	7-4
1999	0-6	0-6	0-12
2000	5-1	3-3	8-4
2001	1-2	3-3	4-5
2002	4-2	2-1	6-3
2003	3-0	2-4	5-4
2004	3-0	2-2	5-2
2005	2-4	1-2	3-6
2006	1-2	3-3	4-5
2007	5-1	2-1	7-2
2008	4-3	1-2	5-5
2009	2-1	4-3	6-4
2010	6-0	1-3	7-3
2011	3-1	2-2	5-3
2012	0-3	2-5	2-8
2013	2-2	2-1	4-3
2014	1-3	1-2	2-5
2015	2-1	1-2	3-3
2016	2-1	3-1	5-2
ALL-TIME	* 143-118	121-148	264-266

*excludes 1961-1971 vs. Washington Senators

Won-Lost Record at Stadium Metropolitan Stadium (1972-1981)...... 42-37
 Metrodome (1982-2009)
 85-70

 Target Field (2010-present)
 16-11

 Arlington Stadium (1972-1993)
 71-86
 Globe Life Park in Arlington (1994-present) ... 50-62



TORONTO BLUE JAYS

Stadium (Capacity)... Dimensions (L-C-R)..... Vice Chairman, Rogers Communications Inc..... President & Chief Executive Officer.....

1 Blue Jays Way, Suite 3200, Toronto, Ontario M5V 1J1 (416) 341-1000, P.R. FAX: (416) 341-1250

Executive Vice President, Baseball Operations/General Manager......Ross Atkins Manager, Baseball Information

......89-73, tied-second place AL East (Wild Card)

2016 Twins vs. Toronto	
5/19 TOR L 2-3	8/26 at TOR L 8-15
5/20 TOR L 3-9	8/27 at TOR L 7-8
5/21 TOR	8/28 at TOR L 6-9
5/22 TOR L 1-3	

Last Minnesota Sweep	at MIN	at TOR
3-Game	July 26-28, 2002	April 11-13, 2003
4-Game	July 21-23, 1979	Never
Last Towards Courses	A MIN	at TOD

Last Toronto Sweep 3-Game September 6-8, 2013 August 26-28, 2016 4-Game August 3-6, 2015 Never

SERIES RESULTS, LAST 20 YEARS			
YEAR	HOME	ROAD	TOTALS
1997	2-4	1-4	3-8
1998	3-3	1-4	4-7
1999	3-3	1-3	4-6
2000	2-1	3-3	5-4
2001	1-3	1-2	2-5
2002	3-0	3-1	6-1
2003	0-3	3-0	3-3
2004	2-1	2-1	4-2
2005	2-1	2-1	4-2
2006	1-3	1-2	2-5
2007	4-3	0-3	4-6
2008	0-3	0-3	0-6
2009	1-3	2-2	3-5
2010	1-3	2-3	3-6
2011	0-3	1-2	1-5
2012	2-2	0-3	2-5
2013	0-3	1-2	1-5
2014	2-1	2-1	4-2
2015	2-1	0-4	2-5
2016	1-3	0-3	1-6
ALL-TIME	90-100	71-115	161-215

Won-Lost Record at Stadium	
Metropolitan Stadium (1961-1981)	20-5
Metrodome (1982-2009)	62-79
Target Field (2010-present)	8-16
Exhibition Stadium (1977-May 1989)	30-40
Rogers Centre (June 1989-present)	41-75



ARIZONA DIAMONDBACKS

401 East Jefferson St., Phoenix, AZ 85004 (602) 462-6500, P.R. FAX: (602) 462-6600

Stadium (Capacity)	
Dimensions (L-C-R)	
Managing General Partner	Ken Kendrick
President & Chief Executive Officer	Derrick Hall
Executive Vice President & General Manager	Mike Hazen
Field Manager	Torev Lovullo
Senior Vice President, Content & Communications	Josh Rawitch
Senior Director, Player and Media Relations	Casev Wilcox
	Pat O'Connell
2016 Record	69-93, fourth place NL West

ALL-TIME SERIES RESULTS			
YEAR	HOME	ROAD	TOTALS
2003	1-2		1-2
2004		2-1	2-1
2005		2-1	2-1
2008	3-0		3-0
2011		0-3	0-3
2014	2-1		2-1
ALL-TIME	6-3	4-5	10-8

Won-Lost Record at Stadium	
Metrodome (2003-2008)	4-2
Target Field (2014-present)	2-1
Chase Field (2004-present)	4-5

2016 Twins vs. Arizona

Last Minnesota Sweep	at MIN	at ARI
3-Game	June 20-22, 2008	Never
4-Game	Never	NeverNever_
Last Arizona Sweep	at MIN	at ARI
3-Game	Never	May 20-22, 2011
A-Game	Never	Never

755 Battery Avenue, SE, Atlanta, GA 30339-3017

ATLANTA BRAVES

(404) 614-1463, P.R. FAX: (404) 614-1391 Stadium (Capacity).....SunTrust Park (41,149)

Dimensions (L-C-R)	335-400-325
	Terence F. McGuirk
Vice Chairman	John Schuerholz
President, Baseball Operations	John Hart
General Manager	John Coppolella
Field Manager	
	Brad Hainje
Senior Manager, Media Relations	Adrienne Midgley
2016 Record	68-93, fifth place NL East

SCIIIOI	manager,	meula n	CIALIUIIS
2016 F	Record		
2016 T	wins vs. Atl	lanta	
7/26	ATL	L	0-2
7/27	ATL	L	7-9
8/16	at ATL	W	4-2
8/17	at ATI	W	10_3

Last Minnesota Sweep 2-Game	at MIN Never	at ATL August 16-17, 2016
3-Game	June 12-14, 2007	
4-Game	Never	Never Never
Last Atlanta Sweep	at MIN	at ATL
2-Game	July 26-27, 2016	Never
3-Game	Never	May 20-22, 2013
4-Game	Never	Never

ALL-TIME SERIES RESULTS			
YEAR	HOME	ROAD	TOTALS
2002	1-2	auter l'é	1-2
2007	3-0		3-0
2010	1-2		1-2
2013		0-3	0-3
2016	0-2	2-0	2-2
ALL-TIME	5-6	2-3	7-9

Won-Lost Record at Stadium	
Metrodome (2002-07)	4-2
Target Field (2010-present)	1-4
Turner Field (2013-16)	2-3



CHICAGO CUBS

1060 West Addison St., Chicago, IL 60613-4397 (773) 404-2827, P.R. FAX: (773) 404-4129

> 100 Joe Nuxhall Way, Cincinnati, OH 45202 (513) 765-7800, P.R. FAX: (513) 765-7180

Stadium (Capacity) Dimensions (L-C-R)		Wrigley Field (41,268) 355-400-353
Chairman		Tom Ricketts
President, Baseball Opera	tions	
Executive Vice President,	General Manager	Jed Hoyer
Field Manager		Joe Maddon
Director, Media Relations		Peter Chase
Assistant Director, Media I	Relations	Jason Carr
2016 Record		103-58-1, first place NL Central
2016 Twins vs. Chicago None		
Last Minnesota Sweep	at MIN	at CHC
3-Game	June 23-25, 2006	Never
4-Game	Never	Never Never
Last Chicago Sweep	at MIN	at CHC
3-Game	Never	June 15-17, 2001
4-Game		Never

ALL-TIME SERIES RESULTS			
YEAR	HOME	ROAD	TOTALS
1997		1-2	1-2
1998	2-1		2-1
1999		1-2	1-2
2000	1-2		1-2
2001		0-3	0-3
2006	3-0		3-0
2009		2-1	2-1
2012	2-1	E E 100	2-1
2015	1-2		1-2
ALL-TIME	9-6	4-8	13-14

Won-Lost Record at Stadium	
Metrodome (1998-2006)	6-3
Target Field (2012-present)	3-3
Wrigley Field (1997-present)	4-8



CINCINNATI REDS

Stadium (Capacity)		Great American Ball Park (42,271)
Dimensions (L-C-R)		328-404-325
		Bob Castellini
President of Baseball Oper	rations, General Mana	agerDick Williams
Field Manager		Bryan Price
Vice President, Media Rela	ations	Rob Butcher
Director, Media Relations .		Larry Herms
Director, Media Relations,	Digital Content	Larry Herms Jamie Ramsey
2016 Record		68-94, fifth place NL Central
2016 Twins vs. Cincinnati None		
Last Minnesota Sweep	at MIN	at CIN
3-Game		Never
4-Game	Moure	Never
Last Cincinnati Sweep	at MIN	at CIN
3-Game	Never	June 2-4, 2000
4-Game	Never	Never

ALL-TIME SERIES RESULTS			
YEAR	HOME	ROAD	TOTALS
1997	2-1		2-1
1998		1-2	1-2
1999	2-1		2-1
2000		0-3	0-3
2001	3-0		3-0
2012		2-1	2-1
2015		1-2	1-2
ALL-TIME	7-2	4-8	11-10

	and the same
Won-Lost Record at Stadium	
Metrodome (1997-2001)	7-2
Cinergy Field (1998-2000)	1-5
Great American Ball Park (2012-preser	



COLORADO ROCKIES

2001 Blake St., Denver, CO 80205 (303) 292-0200, P.R. FAX: (303) 312-2319

Stadium (Capacity)		Coors Field (50,398)
Dimensions (L-C-R)		347-415-350
Owner, Chairman & Chief	Executive Officer	Richard L. Monfort
Owner, General Partner		Charlie Monfort
Senior Vice President, Ger	neral Manager	Jeff Bridich
Field Manager		Bud Black
Director, Communications		Warren Miller
Coordinators, Communications		Cory Little, Nick Parson
2016 Record		75-87, third place NL West
2016 Twins vs. Colorado None		
Last Minnesota Sweep	at MIN	at COL
	Never	Never
4-Game		Never
Last Colorado Sweep	at MIN	at COL
3-Game	Never	Never
4-Game		Never

ALL-TIME SERIES RESULTS			
YEAR	HOME	ROAD	TOTALS
2003	2-1		2-1
2008		1-2	1-2
2010	2-1		2-1
2014		2-1	2-1
ALL-TIME	4-2	3-3	7-5

Won-Lost Record at Stadium	
Metrodome (2003)	2-1
Target Field (2010-present)	2-1
Coors Field (2008-present)	3-3



LOS ANGELES DODGERS

at LAD

Never

Never

at LAD

Never

Never

	1000 Vin Scully Avenue, Los Angeles, CA 90012 (323) 224-1301, P.R. FAX: (323) 224-1459
Stadium (Capacity)	Dodger Stadium (56,000)
Dimensions (L-G-K)	330-395-330
Chairman and Owner	Mark Walter
President and Chief Executive Officer	Stan Kasten
President of Baseball Operations	Andrew Friedman
General Manager	Farhan Zaidi Dave Roberts
Field Manager	
Senior Director, Public Relations	Joe Jareck
Assistant Director, Public Relations	Yvonne Carrasco
Senior Manager, Public Relations	Jon Chapper
2016 Record	
2016 Twins vs. Los Angeles None	

at MIN

Never

at MIN April 30-May 1, 2014

Never

June 26-28, 2006

ALL-TIME SERIES RESULTS			
YEAR	HOME	ROAD	TOTALS
2005	0.00	1-2	1-2
2006	3-0		3-0
2011	2-1		2-1
2014	0-3	8.4-5	0-3
ALL-TIME	5-4	1-2	6-6

Won-Lost Record at Stadium		
Metrodome (2006)	3-0	
Target Field (2011-present)	2-4	
Dodger Stadium (2005-present)		

Last Minnesota Sweep

Last Los Angeles Sweep

3-Game

4-Game

3-Game

4-Game



Stadium (Canacity).

MIAMI MARLINS

501 Marlins Way, Miami,	FL 33125
(305) 480-1300, P.R. FAX: (305)	480-3012

Marlins Park (37,442)

at MIA

Never

Never

Never

at MIA

Never

Never

June 25-26, 2013

August 24-27, 1995

Dimensions (L-C-R)	
Owner & Chief Executive Officer	Jeffrey H. Loria
President	David Samson
President, Baseball Operations	Michael Hill
Field Manager	
Senior Vice President, Communications & Broadcasting.	
Senior Director. Communications	Matt Roebuck
Director, Publications & Baseball Information	
2016 Record	79-82, third place NL East
2016 Twins vs. Miami	
6/7 MIA	

at MIN

Never

Never

Never

at MIN

ALL-TIME SERIES RESULTS			
YEAR	HOME	ROAD	TOTALS
2002	2-1		2-1
2007		2-1	2-1
2013	1-1	0-2	1-3
2016	2-1		2-1
ALL-TIME	5-3	2-3	7-6

Won-Lost Record at Stadium	
Metrodome (2002)	2-1
Target Field (2013-present)	3-2
Dolphin Stadium (2007)	2-1
Marlins Park (2013-present)	



2-Game 3-Game

4-Game

4-Game

Last Miami Sweep

MILWAUKEE BREWERS

One Brewers Way, Milwaukee, WI 53214 (414) 902-4500, P.R. FAX: (414) 902-4053

		Miller Park (41,900) 344-400-345
Chairman/Principal Owner		Mark Attanasio
General Manager		David Stearns
Field Manager		Craig Counsell
		Tyler Barnes
Senior Director, Media Rel	ations	Mike Vassallo
Senior Manager, Media Re	lations	Ken Spindler
2016 Record		73-89, fourth place NL Central
2016 Twins vs. Milwaukee		
	7-4 4/20	
4/19 MIL L	5-6 4/21	at MIL8-1
Last Minnesota Sweep	at MIN	at MIL
2-Game	May 29-30, 2013	at MIL May 27-28, 2013 September 15-17, 1978
3-Game	May 22-24, 2009	September 15-17, 1978
	Never	
Last Milwaukee Sweep	at MIN	at MIL
2-Game	Never	Never
3-Game	July 8-10, 1988	June 24-26, 2011

May 17-20, 1996

SERI	ES RESULT	S, LAST 20 Y	YEARS
YEAR	HOME	ROAD	TOTALS
1997	4-2	3-3	7-5
1998	0-2	T	0-2
1999	e e	2-0	2-0
2000	1-2		1-2
2001		2-1	2-1
2002	2-1	2-1	4-2
2003	2-1	1-2	3-3
2004	1-2	1-2	2-4
2005	2-1	1-2	3-3
2006	3-0	2-1	5-1
2007	1-2	2-1	3-3
2008	2-1	2-1	4-2
2009	3-0	2-1	5-1
2010	2-1	0-3	2-4
2011	2-1	0-3	2-4
2012	1-2	2-1	3-3
2013	2-0	2-0	4-0
2014	1-1	1-1	2-2
2015	1-2	1-2	2-4
2016	1-1	1-1	2-2
ALL-TIME*	119-101	105-116	224-217

*excludes 1969 vs. Seattle Pilots

Won-Lost Record at Stadium	
Metropolitan Stadium (1970-1981)	41-35
Metrodome (1982-2009)	68-58
Target Field (2010-present)	10-8
County Stadium (1970-2000)	83-93
Miller Park (2001-present)	22-23



NEW YORK METS

123-01 Roosevelt Ave, NY 11368 (718) 565-4330, P.R. FAX: (718) 507-6395

Stadium (Capacity)	Citi Field (41,922)
Dimensions (L-C-R)	
Chairman & Chief Executive Officer	Fred Wilpon
President	
General Manager	
Field Manager	Terry Collins
	Jav Horwitz
	Ethan Wilson
2016 Pecord	87 75 second place NI Fast (Wild Card)

2016 Record	87-75, s	second place NL	East (Wild Card)
-------------	----------	-----------------	------------------

2016 Twins vs. New York	
9/16 at NYM L	.0-3
9/17 at NYM L	.2-3
9/18 at NYM L	.2-3
Last Minnesota Sween	at

Last Minnesota Sweep	at MIN	at NYM
3-Game	June 8-10, 2004	Never
4-Game	Never	Never
Last Nam Vanle Course	24 MIN	at NVM

Last New York Sweep	at MIN	at NYM
3-Game	April 12-13, August 19, 2013	September 16-18, 2016
4-Game	Never	Never

ALL-TIME SERIES RESULTS				
YEAR	HOME	ROAD	TOTALS	
2002	12.112	1-2	1-2	
2004	3-0		3-0	
2007		2-1	2-1	
2010		1-2	1-2	
2013	0-3		0-3	
2016		0-3	0-3	
ALL-TIME	3-3	4-8	7-11	

Won-Lost Record at Stadium	
Metrodome (2004)	3-0
Target Field (2013-present)	0-3
Shea Stadium (2002-2007)	3-3
Citi Field (2010-present)	1-2



PHILADELPHIA PHILLIES

One Citizens Bank Way, Philadelphia, PA 19148 (215) 463-6000, P.R. FAX: (215) 389-3050

Stadium (Capacity)	Citizens Bank Park (43,651)
Dimensions (L-C-R)	329-401-330
Managing Partner	John Middleton
President	Andy MacPhail
Chairman	David Montgomery
Vice President, General Manager	Matt Klentak
Field Manager	Pete Mackanin
Director, Baseball Communications	Greg Casterioto
Manager, Baseball Communications	

2016 Record	. 71	1-91	, fourth	place	NL	.Ea	St
-------------	------	------	----------	-------	----	-----	----

2016 T	wins vs. P	hiladelp	hia
6/21	PHI	W	14-1
6/22	PHI	W	6-
6/23	PHI	L	3-

Last Minnesota Sweep 3-Game	at MIN Never	at PHI Never
4-Game	Never	Never
Last Philadelphia Sweep	at MIN	at PHI
3-Game	Never	Never
4-Game	Never	Never

ALL-TIME SERIES RESULTS			
YEAR	HOME	ROAD	TOTALS
2002	44	2-1	2-1
2004	1-2		1-2
2010		2-1	2-1
2012	1-2		1-2
2013	2-1		2-1
2016	2-1	1	2-1
ALL-TIME	6-6	4-2	10-8

Won-Lost Record at Stadium	
Metrodome (2004)	1-2
Target Field (2012-present)	
Veterans Stadium (2002)	2-1
Citizens Bank Park (2010-present)	2-1



PITTSBURGH PIRATES

115 Federal St., Pittsburgh, PA 15212 (412) 323-5000, P.R. FAX: (412) 325-4413

Stadium (Capacity)	PNC Park (38,362)
Dimensions (L-C-R)	325-399-320
Chairman of the Board	Bob Nutting
President	Frank Coonelly
Executive Vice President, General Manager	Neal Huntington
Field Manager	
Director, Baseball Communications	
Director, Media Relations	

2016 Twins vs. Pittsburgh

Last Minnesota Sweep	at MIN	at PIT
2-Game	Never	May 19-20, 2015
3-Game	Never	June 16-18, 2006
4-Game	Never	Never
Last Pittsburgh Sweep	at MIN	at PIT
2-Game	July 29-28, 2015	Never
3-Game	Never	Never
4-Game	Never	Never

ALL-TIME SERIES RESULTS			
YEAR	HOME	ROAD	TOTALS
1997	2-1		2-1
1998		1-2	1-2
1999	2-1		2-1
2000		1-2	1-2
2001	2-1		2-1
2006		3-0	3-0
2009	2-1		2-1
2012		1-2	1-2
2015	0-2	2-0	2-2
ALL-TIME	8-6	8-6	16-12

War Land David at Otal Com	
Won-Lost Record at Stadium	
Metrodome (1997-2009)	8-4
Farget Field (2015-present)	0-2
Three Rivers Stadium (1998-2000)	2-4
PNC Park (2006-present)	6-2



ST. LOUIS CARDINALS

700 Clark St., St. Louis, MO 63102 (314) 345-9600, P.R. FAX: (314) 345-9530

Stadium (Capacity) Dimensions (L-C-R)	
Chairman & Chief Executive Officer	
Senior Vice President & General Manager	John Mozeliak
Field Manager	
Director. Communications	
Manager, Communications	
2016 Record:	

2016 Twins vs. St. Louis None

Last Minnesota Sweep	at MIN	at STL
2-Game	June 17-18, 2015	Never
3-Game	Never	Never
4-Game	Never	Never
Last St. Louis Sweep	at MIN	at STL
2-Game	Never	June 15-16, 2015
3-Game	Never	July 15-17, 2001
4-Game	Never	Never

ALL-TIME SERIES RESULTS			
YEAR	HOME	ROAD	TOTALS
1997		0-3	0-3
1998	2-1		2-1
1999		2-1	2-1
2000	2-1		2-1
2001		0-3	0-3
2009		2-1	2-1
2015	2-0	0-2	2-2
ALL-TIME	6-2	4-10	10-12

Won-Lost Record at Stadium	
Metrodome (1998-2000)	4-2
Target Field (2015-present)	2-0
Busch Stadium I (1997-2001)	2-7
Busch Stadium II (2009-present)	2-3



SAN DIEGO PADRES

100 Park Boulevard, San Diego, CA 92101 (619) 795-5000, P.R. FAX: (619) 795-5266

Stadium (Capacity) Dimensions (L-C-R)	
Executive Chairman	
Chief Operating Officer	
Executive Vice President/General Manager	
Field Manager	
Director, Communications	
Managers, Communications/Media Relations	Darren Feeney, Danny Sanchez

2016 Record	68-94,	fifth	place NL \	Nest	

2016 Twins vs. San Diego None

Last Minnesota Sweep	at MIN	at SD
2-Game	Never	May 20-21, 2014
3-Game	June 17-19, 2011	June 24-26, 2008
4-Game	Never	Never
Last San Diego Sweep	at MIN	at SD
2-Game	Never	Never
3-Game	Never	Never
4-Game	Never	Never

ALL-TIME SERIES RESULTS			
YEAR	HOME	ROAD	TOTALS
2003		2-1	2-1
2005	1-2		1-2
2008		3-0	3-0
2011	3-0		3-0
2014	1-1	2-0	3-1
TOTALS	5-3	7-1	12-4

Won-Lost Record at Stadium	
Metrodome (2005)	1-2
Target Field (2011-present)	4-1
Qualcomm Stadium (2003)	2-1
PETCO Park (2008-present)	5-0



SAN FRANCISCO GIANTS

President & Chief Executive Officer	Laurence M. Baer
Executive Vice President of Baseball Operations	Brian Sabean
Senior Vice President/General Manager	Bobby Evans
Field Manager	Bruce Bochy
Senior Director, Media Relations	
Media Relations Manager	Liam Connolly

2016 Twins vs. San Francisco None

Last Minnesota Sweep	at MIN	at SF
3-Game	Never	Never
4-Game	Never	Never
Last San Francisco Sweep	at MIN	at SF
3-Game	Never	May 23-25, 2014
4-Game	Never	Never

A	ALL-TIME SERIES RESULTS								
YEAR	HOME	ROAD	TOTALS						
2003	0.00	2-1	2-1						
2005	1-2		1-2						
2011		1-2	1-2						
2014		0-3	0-3						
ALL-TIME	1-2	3-6	4-8						

Won-Lost Record at Stadium	
Metrodome (2005)	1-2
AT&T Park (2003-present)	3-6



WASHINGTON NATIONALS

1500 South Capitol St., S.E., Washington, D.C. 20003 (202) 640-7000, P.R. FAX: (202) 640-7450

Stadium (Capacity) Dimensions (L-C-R)		
President of Baseball Opera Field Manager Executive Director, Commun	itions/General Manager	Theodore N. Lerner Mike Rizzo Dusty Baker Elizabeth Alexander Amanda Comak
2016 Record		95-67, first place NL East
2016 Twins vs. Washington 4/22 at WAS L 4/23 at WAS L L 4/24 at WAS L	.0-2	
Last Minnesota Sweep	at MIN	at WAS
3-Game	June 17-19, 2008	June 15-17, 2004 (Montreal)
4-Game		
Last Washington Sweep	at MIN	at WAS
		April 22-24, 2016
4-Game		

ı	ALL-TIME SERIES RESULTS								
YEAR	HOME	ROAD	TOTALS						
2004		3-0 (MTL)	3-0						
2007	1-2		1-2						
2008	3-0		3-0						
2013		1-2	1-2						
2016		0-3	0-3						
TOTALS	4-2	1-5	5-7						

Won-Lost Record at Stadium	
Metrodome (2007-08)	4-2
Olympic Stadium in Montreal (2004)	
Nationals Park (2013-present)	1-2

TOP ACTIVE OPPOSITION VS. TWINS HITTERS BATTING AVERAGE (MIN. 100 AB) HOME RUNS 1. Victor Martinez215 1. Miguel Cabrera......40 2. Miguel Cabrera......197 3. Curtis Granderson25 3. Alex Gordon174 4. Jose Bautista.......24 4. Ichiro Suzuki......163 5. Jhonny Peralta 155 6. Carlos Santana......22 6. Ian Kinsler......131 7. Carlos Beltran 20 7. Alcides Escobar.....129 8. Carlos Beltran 112 Jhonny Peralta.....19 10. lan Kinsler...... 18 10. Robinson Cano 110 **PITCHERS** ERA (MIN. 75.0 IP) 2. Justin Verlander......17 2. CC Sabathia 204 3. Bartolo Colon11 3. Chris Sale......128 3. Danny Duffy......2.57 4. Corey Kluber 127 4. Anibal Sanchez......3.01 5. John Lackey3.05 Max Scherzer9 6. Felix Hernandez116 6. Justin Verlander.....3.06 7. David Price......110 Rick Porcello8 7. CC Sabathia 3.16 8. Felix Hernandez.....8 8. John Danks......106 8. Corey Kluber 3.51 Corey Kluber.....8 9. Jose Quintana......103 9. Scott Kazmir......3.58 Chris Sale8 Max Scherzer 103 10. Jon Lester 3.66 James Shields 8

2016 TWINS INTERLEAGUE PLAY

DATE	OPPONENT	W/L	SCORE	WINNER	LOSER	RECORD	ALL-TIME
4/18	Milwaukee	W	7-4 (6 inn.)	Hughes	Anderson	1-0	183-160
4/19	Milwaukee	L	5-6	Thornburg	Jepsen	1-1	183-161
4/20	at Milwaukee	L	5-10	Nelson	Pressly	1-2	183-162
4/21	at Milwaukee	W	8-1	Nolasco	Jungmann	2-2	184-162
4/22	at Washington	elia III.	4-8	Gonzalez	Gibson	2-3	184-163
4/23	at Washington	L	0-2	Roark	Hughes	2-4	184-164
4/24	at Washington	L	5-6 (16 inn.)	Perez	Tonkin	2-5	184-165
6/7	Miami	W	6-4 (11 inn.)	Boshers	McGowan	3-5	185-165
6/8	Miami	W	7-5	Rogers	Wittgren	4-5	186-165
6/9	Miami	L	3-10	Koehler	Santana	4-6	186-166
6/21	Philadelphia	W	14-10	Boshers	Nola	5-6	187-166
6/22	Philadelphia	W	6-5	Rogers	Hernandez	6-6	188-166
6/23	Philadelphia	L	3-7	Eickhoff	Nolasco	6-7	188-167
7/26	Atlanta	L	0-2	Harrell	Santana	6-8	188-168
7/27	Atlanta	L	7-9	Foltynewicz	Duffey	6-9	188-169
8/16	at Atlanta	W	4-2	Santana	De La Cruz	7-9	189-169
8/17	at Atlanta	W	10-3	Gibson	O'Flaherty	8-9	190-169
9/16	at New York-NL	L	0-3	Colon	Berrios	8-10	190-170
9/17	at New York-NL	L	2-3 (12 inn.)	Edgin	O'Rourke	8-11	190-171
9/18	at New York-NL	Ļ	2-3	Goeddel	Gibson	8-12	190-172

	T	WINS INTERLEAGUE	PLAY RECORD BY YEAR	
1997	7-8	2007	11-7	
1998	7-9	2008	14-4	
1999	10-7	2009	12-6	
2000	7-11	2010	8-10	
2001	9-9	2011	8-10	NATION
2002	10-8	2012	9-9	
2003	10-8	2013	8-12	The same of the sa
2004	11-7	2014	9-11	
2005	8-10	2015	8-12	
2006	16-2	2016	8-12	

							TW	/INS I	NTER	LEAE	iue pl <i>i</i>	Y I	HISTORY
				PITC	HERS	HIT	TING						TEAM RECORDS
YEAR	AVG	AB	R	Н	2B	3B	HR	RBI	SH	SF		0	Last Minnesota Sweep 2-0, August 16-17, 2016 at AT
1997	.111	18	0	2	0	0	0	1	1	0	0	6	Last Sweep of Minnesota .0-3, September 16-18, 2016 at NY
1998	.313	16	1	5	0	0	0	1	0	0			Last Sweep of milliesota .0-3, September 10-16, 2016 at NY
1999	.056	18	0	1	0	0	0	0	0	0	3	8	Largest Margin, Victory 12 runs, 3x, 5/21/10 vs. MIL (15-
2000	.176	17	1	3	2	0	0	0	2	0	0	9	Largest Margin, Defeat
2001	.353	17	2	6	2	0	0	1	1_	0	0	4	Largest margin, Deleat 15 fulls, 0/2//11 VS. LAD (0-13
2002	.227	22	0	5	0	0	0	1	1	0	11	6	Most Runs Scored
2003	.200	20	1	4	0	0	0	0	5	0	2	7	Most Runs Allowed
2004	.143	21	0	3	0	0	0	2	2	0	0	8	MUST RUIS AIIUWEU10, 5/20/12 at W
2005	.091	22	1	2	0	0	0	0	2	0		5	Twins Home Record
2006	.105	19	1	2	0	0	0	1	3	0	1 1	0	Twins Road Record 85-9
2007	.080	25	2	2	1	1	0	1	5	0	1	5	IWIIIS RUZU RECUIU
2008	.277	18	2	5	1	0	0	3	5	0		5	Winning Streak
2009	.000	21	. 0	0	0	0	0	0	5	0	1 1	0	Losing Streak
2010	.176	17	0	3	0	0	0	0	5	0	0	9	LUSHING SCIECULO, 0/22-2//1
2011	.150	20	0	3	1	0	0	1	0	0	11	7	
2012	.053	19	1	1	0	0	0	1	1	0		1	
2013	.053	19	0	1	0	0	0	0	4	0		1	
2014	.091	22	0	2	1	0	0	1	0	0		4	
2015	.150	20	0	3	0	0	0	0	0	0		0	
2016	.125	24	1	3	0	0	0	0	2	0	2 1	4	
TOTALS	.142	395	13	56	8	1	0	14	44	0	13 16	8	
									INDI	VIDU	AL HIGH	S	
					HING				835		53 1	8	HITTING
	areer												(min. 150 PA), Career
	l												
	, Career												eer248, Maue
	l												
	Career												NS, Career33, Hunte
	DUTS, Ca												per



TWINS ANNUAL TEAM BATTING

YEAR	AVG	G	AB	R	Н	2B	3B	HR	RBI	SH	SF	HP	BB	SO	SB	GDP
1961	.250	161	5417	707	1353	215	40	167	665	67	42	33	597	840	47	141
1962	.260	*163	5561	798	1445	215	39	185	758	71	50	31	649	823	33	129
1963	*.255	161	5531	+767	*1408	223	35	+225	+722	84	30	41	547	912	32	116
1964	.252	163	5610	*737	1413	227	46	+221	*707	74	37	44	553	1019	46	120
1965	*.254	*162	5488	*774	*1396	*257	42	150	*711	77	+59	35	554	969	92	93
1966	.249	162	5390	663	1341	219	33	144	611	49	44	39	513	844	67	*138
1967	.240	+164	5458	671	1309	*216	48	131	619	66	34	46	512	976	55	114
1968	.237	162	5373	562	1274	207	*41	105	522	69	38	49	445	966	98	106
1969	*.268	162	+5677	*790	*1520	+246	32	163	*733	65	40	43	599	906	115	114
1970	*.262	162	5483	744	1438	230	*41	153	694	79	38	42	501	905	57	132
1971	.260	160	*5414	654	1406	197	31	116	618	64	57	25	512	846	66	+159
1972	.244	154	*5234	537	1277	182	31	93	506	73	28	35	478	905	53	129
1973	+.270	+162	*5625	738	+1521	*240	44	120	688	34	40	34	598	954	87	+150
1974	.272	+163	*5632	673	*1530	190	37	111	632	64	40	46	520	791	74	+159
1975	.271	159	5514	724	1497	215	28	121	669	62	46	40	563	746	81	127
1976	*.274	+162	*5574	*743	*1526	222	51	81	691	*93	49	41	550	714	146	121
1977	+.282	161	*5639	+867	+1588	273	60	123	804	81	56	43	563	754	105	115
1978	.267	162	5522	666	1472	259	47	82	621	*109	55	33	604	684	99	139
1979	.278	*162	5544	764	1544	256	46	112	714	+142	53	31	526	693	66	116
1980	.265	161	5530	670	1468	252	46	99	634	92	51	21	436	703	62	151
1981	.240	*110	3676	378	884	147	*36	47	359	36	27	- 11	275	497	34	95
1982	.257	162	5544	657	1427	234	44	148	624	22	51	24	474	887	38	149
1983	.261	162	5601	709	1463	280	41	141	671	29	45	29	467	802	44	150
1984	.265	162	5562	673	1473	259	33	114	636	26	58	24	437	735	39	138
1985	.264	162	5509	705	1453	282	41	141	678	39	47	31	502	779	68	117
1986	.261	162	5531	741	1446	257	39	196	700	44	38	37	501	977	81	123
1987	.261	+162	5441	786	1422	258	35	196	733	47	39	38	523	898	113	128
1988	.274	*162	5510	759	1508	294	31	151	710	37	50	55	528	832	107	130
1989	.276	162	5581	740	1542	278	35	117	691	51	58	39	478	743	111	126
1990	.265	+162	5499	666	1458	281	39	100	625	40	49	+53	445	749	96	148
1991	+.280	162	5556	776	+1557	270	42	140	733	44	49	40	526	747	107	157
1992	+.277	162	5582	747	+1544	275	27	104	701	46	59	+53	527	834	123	130
1993	.264	162	5601	693	1480	261	27	121	642	27	37	51	493	850	83	+150
1994	.276	113	3952	594	1092	239	23	103	556	22	34	*41	359	635	94	93
1995	.279	144	5005	703	1398	270	34	120	662	18	36	58	471	916	105	152
1996	.288	162	5673	877	1633	332	+47	118	812	20	63	65	576	958	143	172
1997	.270	162	5634	772	1522	305	40	132	730	20	56	60	495	1121	151	117
1998	.266	162	5641	734	1499	285	32	115	691	18	52	45	506	915	112	+155
1999	.264	161	5495	686	1450	285	30	105	643	24	56	49	500	978	118	151
2000	.270	162	5615	748	1516	325	*49	116	711	24	51	35	556	1021	90	143
2001	.272	162	5560	771	1514	328	38	164	717	25	38	64	495	1083	146	124
2002	.272	161	5582	768	1518	+348	36	167	731	34	52	56	472	1089	79	121
2003	.277	162	5655	801	1567	318	*45	155	755	42	52	63	512	1027	94	139
2004	.266	162	5623	780	1494	310	24	191	735	46	40	64	513	982	116	130
2005	.259	162	5564	688	1441	269	32	134	644	42	42	59	485	978	102	+155
2006	+.287	162	5602	#801	1608	275	34	143	754	31	55	50	490	872	101	163
2007	.264	162	5522	718	1460	273	36	118	671	34	45	48	512	839	112	149
2008	.279	#163	5641	829	1572	298	49	111	791	52	72	36	529	979	102	142
2009	.274	#163	5608	817	1539	271	40	172	770	51	57	45	585	1021	85	147
2010	.273	162	5568	781	1521	318	*41	142	749	38	53	39	559	967	68	159
2011	.247	162	5487	619	1357	259	25	103	572	31	25	37	440	1048	92	115
2012	.260	162	5562	701	1448	270	30	131	667	33	*56	53	505	1069	*135	149
2013	.242	162	5564	614	1346	285	15	151	590	32	29	52	533	1430	52	103
2014	.254	162	5567	715	1412	316	27	128	675	25	44	53	544	1329	99	97
2015	.247	162	5467	696	1349	277	44	156	661	30	41	40	439	1264	70	133
2016	.251	162	5618	722	1409	288	35	200	690	27	43	44	513	1426	91	96
Totals	.264	Lobio	306,613	31000001	81,048	20167.00	2,094	10	37,798	100100	2,589		28,586	106(0)10	4,881	
David Co.	9.000	8,941		40.214	8577577	14,660	03000	7.593	Way of	2.720		2.393	10000	51.226	100	7.409

(+-- denotes major league leadership; #-- denotes tie for major league leadership; *-- denotes league leadership)

YEAR	PLAYER PINCH-HITS	YEAR	PLAYER	PINCH-HITS	YEAR	PLAYER	PINCH-HITS
1961	Julio Becquer11	1981	Glenn Adams		1999	Corey Koskie	6
1962	Don Mincher9	1982	Jesus Vega	5	2000	Midre Cummings	
1963	Jimmie Hall5	1983		6	2001	Jacque Jones	
1964	Frank Kostro10	1984	Darrell Brown	10	2002	Bobby Kielty	
1965	Sandy Valdespino10	1985	Roy Smalley	7	2003	Justin Morneau	5
1966	Rich Rollins8	1986	Randy Bush	13	2004	Jose Offerman	12
1967	Rich Reese13	1987	Randy Bush	7	2005	Lew Ford	
1968	Rich Rollins8	1988	Randy Bush	6		Michael Ryan	
1969	Rick Renick8	2000	John Moses		2006	3 tied	
1970	Charlie Manuel9	1989	Carmelo Castillo	8	2007	Jason Tyner	
1971	Steve Braun7		John Moses		2008	Jason Kubel	
1972	Charlie Manuel7	1990	Shane Mack	7	2009	Jose Morales	
	Jim Nettles7		John Moses	7	2010	Jim Thome	
1973	Jim Holt5	1991	Randy Bush	13	2011	Ben Revere	
1974	Harmon Killebrew12	1992	Randy Bush	9		Jim Thome	
1975	Danny Walton7	1993	Chip Hale	7	2012	4 tied	
1976	Tony Óliva7	1994	Chip Hale		2013	3 tied	
1977	Craig Kusick10	1995	Chip Hale	14	2014	Chris Parmelee	
1978	Jose Morales14	1996		19	2015	Shane Robinson	
1979	Jose Morales9	1997	Greg Myers		2016	Eduardo Escobar	
1980	Jose Morales13	1998	Alex Ochoa				

TWINS ANNUAL TEAM PITCHING

YEAR	w		ERA	CG	SH	SV	IP	AB	н	BAA	R	ER	HR	НВ	ВВ	SO	WP	BK
1961	70	90	4.28	49	14	23	1432.1	5517	1415	.256	778	681	163	45	570	917	41	1
1962	91	71	3.90	*53	11	27	1462.1	5524	1400	.253	713	633	166	43	493	*949	55	3
1963	91	70	3.28	58	13	30	1446.1	5468	1322	.242	602	527	162	24	459	941	*57	3
1964	79	83	3.58	*47	4	24	1478.1	5600	1361	.243	678	588	181	31	545	1098	+73	3
1965	+102	60	3.14	32	12	45	1457.1	5444	1278	.235	600	508	+166	27	503	934	44	2
1966	89	73	3.13	+52	11	27	1438.2	5374	1246	.232	581	501	139	27	392	1016	52	1
1967	91	71	3.15	58	18	24	1461.0	5509	1336	.243	590	511	115	40	396	1089	49	3
1968	79	83	2.90	45	13	29	1428.1	5325	1221	.229	546	461	92	42	412	992	52	6
1969	97	65	3.24	41	8	*43	+1497.2	5636	1388	.246	618	539	119	38	524	906	48	1
1970	98	64	3.23	26	12	*58	1448.1	5450	1329	.244	605	520	130	37	486	940	38	4
1971	74	86	3.81	43	9	25	1416.2	5385	1384	.257	670	600	139	40	529	895	42	3
1972	77	77	2.86	37	17	34	1399.1	5164	1188	.230	535	444	105	37	444	838	26	*5
1973	81	81	3.77	48	+18	34	1451.2	5561	1443	.259	692	608	115	36	519	879	61	5
1974	82	80	3.64	43	11	+29	1455.1	5529	1436	.260	669	589	115	38	513	934	38	3
1975	76	83	4.05	57	7	22	1423.0	5375	1381	.257	736	640	137	36	617	846	50	6
1976	85	77 77	3.69	29	11	23	1459.0 1442.0	5483	1421	.259	704	599	89	38	610	762	61	12 5
1977	84	89	4.36	35	4	25		5561	1546	.278	776	698	151	37	507	737	48 51	
1978	73 82	89	3.69	48	9	26 33	1459.2 1444.1	5521	1468 1590	.266	678 725	599	102	33	520 452	703 721		*14
1979 1980	77	84	4.16 3.93	31 35	6	30	1451.0	5578 5529	1502	.272	724	667 634	128 120	15 23	468	744	39 32	10
1981	41	68	3.98	13	6	22	979.2	3757	1021	.272	486	433	79	17	376	500	19	*14
1982	60	+102	4.72	26	7	30	1433.0	5516	1484	.269	+819	+751	+208	12	643	812	45	12
1983	70	92	4.67	20	5	39	1437.1	5572	1559	.280	+822	+746	163	35	580	748	41	13
1984	81	81	3.85	32	9	38	1437.1	5504	1429	.260	675	615	+159	35	463	713	38	7
1985	77	85	4.48	+41	7	34	1426.1	5473	1468	.268	782	710	164	30	462	767	51	11
1986	71	91	4.77	+39	6	24	1432.2	5619	1579	.281	839	+759	+200	46	503	937	58	5
1987	85	77	4.59	16	4	39	1427.1	5514	1465	.266	806	728	210	50	564	990	62	10
1988	91	71	3.93	18	9	52	1431.2	5477	1457	.266	672	625	146	42	453	897	43	38
1989	80	82	4.24	19	8	38	1429.1	5548	1495	.269	738	674	139	38	500	851	46	13
1990	74	88	4.12	13	13	43	1435.2	5531	1509	.273	729	658	134	27	489	872	55	5
1991	*95	67	3.69	21	12	53	1449.1	5491	1402	.255	652	595	139	27	488	876	57	5
1992	90	72	3.70	16	13	50	1453.0	5472	1391	.254	653	597	121	36	479	923	52	5
1993	71	91	4.70	5	3	44	1444.1	5618	1591	.283	830	755	148	45	514	901	43	13
1994	53	60	5.68	6	4	29	1005.0	4009	1197	+.299	688	+634	153	31	388	602	43	4
1995	56	+88	5.76	7	2	27	1272.2	5052	1450	.287	+889	+815	+210	36	533	790	52	4
1996	78	84	5.28	13	5	31	1439.2	5645	1561	.277	900	844	233	41	581	959	49	3
1997	68	94	5.00	10	4	30	1434.0	5641	1596	.283	861	796	187	33	495	908	66	6
1998	70	92	4.75	7	8	42	1447.2	5715	1622	.284	818	764	180	44	457	952	55	5
1999	63	*97	5.00	13	8	34	1423.1	5621	1591	.283	845	791	208	*28	487	927	57	6
2000	69	*93	5.14	6	4	35	1432.2	5696	1634	.287	880	819	212	*35	516	1042	68	4
2001	85	77	4.51	12	8	45	1441.1	5576	1494	.268	766	722	192	56	445	965	58	2
2002	94	67	4.12	8	9	47	1444.2	5578	1454	.261	712	662	184	*45	439	1026	62	3
2003	90	72	4.41	7	8	45	1462.0	5699	1526	.268	758	716	187	50	402	997	62	9
2004	92	70	*4.03	4	9	48	+1476.0	5702	1523	.267	*715	*661	167	54	*431	1123	45	1
2005	83	79	3.71	9	8	44	1464.1	5590	1458	.261	662	604	169	43	+348	965	35	4
2006 2007	96 79	66 83	3.95 4.15	1 5	6 8	40 38	1439.1 1436.2	5586 5588	1490 1505	.267	683 725	632 663	182 185	36 51	+356 420	^1164 1094	40 46	3 5
2007	88	75	4.15	5	10	42	1459.0	5715	1568	.274	745	675	183	31	+406	995	45	4
2009	87	76	4.10	4	7	42	1453.0	5663	1542	.272	765	726	185	58	*466	1052	43	3
2010	94	68	3.95	9	13	40	1453.0	5603	1493	.266	671	638	155	47	383	1032	43	4
2010	63	99	4.58	7	8	32	1432.2	5571	1564	.281	804	724	161	54	480	940	41	5
2011	66	96	4.77	3	6	35	1421.2	5610	1536	.274	832	762	198	57	465	943	60	2
2012	66	96	4.77	1	7	40	1450.1	5679	1591	.274	788	733	168	44	458	985	50	4
2013	70	92	4.57	2	7	38	1435.0	5665	1588	.280	777	728	147	45	408	1031	50	6
2015	83	79	4.07	2	ó	45	1443.0	5600	*1506	.269	700	653	163	41	413	1046	54	2
2016	59	+103	*5.08	4	3	26	1443.0	5722	+1617	+.283	*889	*814	*221	41	479	1191	83	7
Totals		4,517	3000	1,292	oxan	2,004	11.5.0	307,162		.266	000	36,774		2,128	., 0	51,373	- 55	344
23 80	4,416		4.15	(0.2	472	20000	79,791.0	A.Commiss	81,614	03016	40,596	V 100	8,874	087	26,731		2,776	mu

(+ — denotes major league leadership; ^ — denotes tie for league leadership; * — denotes league leadership)

	TWINS LONGEST LOSI	ING STREAKS
GAMES	DATES	OPPOSITION
14	May 19-June 2, 1982	Baltimore 2, New York 6, Cleveland 6
13	May 26-June 7, 1961	Washington 3, Cleveland 2, Detroit 4, New York 4
13	August 18-31, 2016	
11	September 9-21, 2011	Detroit 3, Kansas City 2, Cleveland 3, NYY 1, Seattle
	May 21-June 1, 1985	
		New York 3, Toronto 2, Boston 4, Detroit 1
10	September 9-19, 1998	Anaheim 1, Oakland 3, Seattle 2, Cleveland 2, Detro
10	May 14-24, 2013	Chicago-AL 2, Boston 3, Atlanta 3, Detroit 2
9	August 9-15, 1970	Oakland 3, Washington 3, Boston 3
9	April 16-26, 1978	Seattle 2, Oakland 5, California 2
9	July 13-21, 1978	Baltimore 3, Boston 4, New York 2
9	August 1-9, 1980	Baltimore 3, Oakland 3, California 3
9	April 11-20, 1985	California 4, Seattle 3, Oakland 2
9	June 7-16, 1990	Toronto 4, Chicago 3, Kansas City 2
		Cleveland 2, Toronto 3, Kansas City 3, Texas 1
	June 15-23, 1993	
9	May 7-16, 2011	Boston 3, Detroit 2, Toronto 3, Seattle 1

TWINS ANNUAL TEAM FIELDING

YEAR	PCT	G	PO	A	E	TC	DP	TP	PB
1961	.972	161	4297	1635	174	6106	150	0	16
1962	.980	*163	4387	1781	129	6297	*173	0	13
1963	.976	161	4339	1600	144	6083	140	0	13
1964 1965	.977	163	4435	1647	145	6227	131	0	18
1965	.973	*162	4372	1774	172	6318	158	0	16
1966	.977	162	4316	1589	139	6044	118	+1	5
1967	.978	+164	4383	1595	132	6110	123	0	14
1968	.973	162	4300	1712	170	6182	117	1	9
1969	.977	162	+4493	1856	150	+6499	177	0	18
1970	.980	162	4345	1636	123	6104	130	0	11
1971	.980	160	4250	1604	118	5972	134	ő	12
1972	.974	154	4198	1730	159	6087	133	0	7
1973	.978	+162	4355	1761	139	6255	147	ő	19
1974	.976	+163	4366	1771	151	6288	164	0	7
1075		159	4269	1842	170	6200	147	0	9
1975	.973			1823	170	6281 6372	+182		
1976	.973	+162	4377	1932		6401		+1	11
1977	.978	161	4326		143	0401	184		10
1978	.977	162	4379	1943	146	6468	171	0	7
1979	.979	*162	4333	+2007	134	*6474	+203	0	5
1980	.977	161	4353	*1996	148	*6497	192	0	8
1981	.978	*110	2939	1268	96	4303	103	0	3
1982	.982	162	4299	1560	108	5967	162	1	6
1983	.980	162	4312	1700	121	6133	170	+1	10
1984	.980	162	4313	1678	*120	6111	134	+1	4
1985	.980	162	4279	1732	120	6131	139	0	13
1986	.980	162	4298	1626	118	6042 5989	168	0	12
1987	+.984	+162	4282	1609	+98	5989	147	0	21
1988	+.986	*162	4295	1498	+84	5877	155	+2	11
1989	.982	*162	4288	1598	107	5877 5993	141	0	8
1990	.983	+162	4307	1705	101	6113	161	+2	11
1991	.985	162	4348	1779	95	6222	161	0	12
1992	.985	162	4359	1776	95	6230	155	0	14
1993	.984	162	4333	1755	100	6188	160	ŏ	21
1994	.982	113	3015	1186	75	4276	99	0	5
1995	.981	144	3818	1487	100	5405	141	ŏ	11
1996	.984	162	4319	1519	94	5932	142	0	11
1007	.983	162	4302	1694	101	6007	170	Ö	14
1000	.982	162	4343	1585	101	6036	135	0	11
1996 1997 1998 1999	.985	161	4270	1613	92	6097 6036 5975	150	0	12
2000	.983	162	4298	1526	102	5926	155	0	13
2001	.982	162	4324	1542	102	5074	118	0	4
2002	+.987	161	4324	1422	+74	5974 5830	124	0	^5
2002		101		1422		2020			
2003	.985	162	4386	1481	87	5954	114	0	10
2004	.984	162	+4428	1658	101	6187 *6259	158	0	*6
2005	.984	162	4393	1764	102	^6259	171	0	9
2006	.986	162	4318	1647	84	6049	135	1	5
2007	.984	162	4310	1611	95	6016	151	0	6
2008	.982	163	4353	1671	108	6132	167	0	4
2008 2009	.987	163	4359	1565	76	6000	135	0	16
2010	.987	162	4358	1710	78	6146	150	0	8
2011	.980	162	4265	1621	119	6005	153	0	12
2012	.983	162	4316	+1785	107	6208	+188	0	8
2013	.987	162	4351	1723	81	6155	178	0	6
2014	.984	162	4305	1579	97	5981	136	0	8
2015	.986	162	4329	1637	86	6052	150	0	3
2016	.979	162	4329	1610	126	6065	172	0	9
Totals	.981	8,941	239,342	93,148	6,522	339,012	8,128	11	572

TRIPLE PLAYS						
		TWIN	S S S S S S S S S S S S S S S S S S S			
DATE	INN	OPPONENT	PLAYERS	BATTER		
August 18, 1966	2nd	California	Rollins-Tovar-Killebrew	Malzone		
September 10, 1968	5th	Cleveland	Rollins-Carew-Allison	Horton		
July 25, 1976	1st	at Chicago-AL	Borgmann-Gomez	Stein		
May 29, 1982	2nd	New York-AL	Butera-Gaetti-Hrbek-Felton	Smalley		
August 8, 1983	4th	at California	Gaetti-Castino-Hrbek	Ro. Jackson		
July 19, 1984	2nd	at New York-AL	Gaetti-Teufel-Hrbek	Cerone		
April 5, 1988	8th	at New York-AL	Gaetti-Lombardozzi-Hrbek	Santana		
August 8, 1988	4th	Cleveland	Gladden-Lombardozzi-Larkin	Carter		
July 17, 1990*	4th	at Boston	Gaetti-Newman-Hrbek	Brunansky		
	8th		Gaetti-Newman-Hrbek	Reed		
May 27, 2006	8th	Seattle	Castillo-Morneau-Batista	Johjima		
		OPPONI	ENTS			
DATE	INN	OPPONENT	PLAYERS	BATTER		
June 3, 1968	8th	at New York-AL	Womack-Cox-Mantle	Roseboro		
June 27, 1972	4th	California	Spencer-McMullen-Alomar-Cardenas	J.Nettles		
June 7, 1976	5th	at Cleveland	Thomas-Duffy-Howard	Wynegar		
July 23, 1977	6th	California	Mulliniks-Remy-Solaita	Bostock		
September 8, 1996	6th	California	Howell-Hudler-Snow	Coomer		
May 14, 2006	6th	Chicago-AL	Konerko-Iguchi-Uribe	Castillo		
August 27, 2007	7th	at Cleveland	Blake-Cabrera-Martinez	Redmond		
August 21, 2012	5th	at Oakland	Donaldson-Rosales-Carter	Plouffe		

TWINS ANNUAL ATTENDANCE

AVERAGE	HOME OPENINGS	ATTENDANCE	YEAR	ATTENDANCE	ROAD OPENINGS	AVERAGE
16,756	75	1,256,723	1961	798,856	68	11.748
18,857	76	1,433,116	1962	933.850	73	12,792
18,509	76	*1,406,652	1963	704,531	70	10,064
15,285	79	1,207,514	1964	908,892	68	13,366
19.003	110 C 77 00 Elo 2	*1,463,268	1965	1,178,475	69	17.079
16,356	77	1,259,374	1966	1,099,594	67	16,412
19,520	76	1,483,547	1967	1,325,806	71	18,673
15.043	76	1.143.257	1968	1,117,915	72	15.527
17,299	78	1,349,327	1969	1,071,961	76	14.105
16,388	77	1,261,887	1970	1,220,644	78	15,649
12,545	75	940.858	1971	1.079.903	75	14.399
11,564	69	797,901	1972	846,606	71	11,924
11,941	76	907.499	1973	1,168,020	75	15.574
8.603	77	662,401	1974	968.275	75	12.910
10,098	73	737.156	1975	892,629	71	12,572
9,539	75	715,394	1976	1,089,625	77	14,151
15,100	77	1,162,727	1977	1,416,698	75	18,889
	75		1978		73	
10,505	75 75	787,878	1979	1,316,701	73 78	18,037
14,274		1,070,521		1,471,004		18,859
10,537	73	769,206	1980	1,363,019	77	17,702
7,951	59	469,206	1981	844,101	49	17,227
11,373	81	921,186	1982	1,452,080	79	18,381
10,737	80	858,939	1983	1,502,733	77	19,516
19,737	81	1,598,692	1984	1,549,501	76	20,388
20,393	81	1,651,814	1985	1,604,574	75	21,394
15,499	81	1,255,453	1986	1,707,440	79	21,613
25,703	81	2,081,976	1987	1,880,273	78	24,106
37,416	81	*3,030,672	1988	1,980,570	77	25,722
28,117	81	2,277,438	1989	1,988,012	77	25,818
21,895	80	1,751,584	1990	2,003,575	78	25,687
28,319	81	2,293,842	1991	2,306,583	80	28,832
30,647	81	2,482,428	1992	2,274,513	79	28,791
25,292	81	2.048.673	1993	2,300,021	78	29,487
23,704	59	1,398,565	1994	1,695,166	54	31,392
14,690	72	1,057,667	1995	1,634,586	71	23,022
17.967	80	1.437.352	1996	2,013,348	80	25,169
17,421	81	1,411,064	1997	2,095,535	80	26,194
14,395	81	1,165,980	1998	2,161,775	81	26.689
14,850	81	1,202,829	1999	2,245,944	80	28,074
13,093	81	1,059,715	2000	2,332,786	81	28,800
22,287	80	1.782.926	2001	2,274,453	81	28.080
23,759	81	1,924,473	2002	2,144,110	80	26.801
24,025	81	1.946.011	2002	2,027,406	81	25,030
23,598	81	1,911,418	2004	2,144,301	80	26,804
25,114	81	2.304.243	2004	2,217,442	81	27.376
	81				81	
28,210		2,285,018	2006	2,267,564		27,995
28,350	81	2,296,383	2007	2,501,160	81	30,549
28,425	81	2,302,431	2008	2,402,520	81	29,299
29,466	82	2,416,237	2009	2,251,837	81	27,800
39,798	81	3,223,640	2010	2,215,392	81	27,351
39,112	81	3,168,107	2011	2,344,923	81	28,950
34,512	81	2,776,354	2012	2,284,261	81	28,201
30,588	81	2,477,644	2013	2,188,785	81	27,022
27,785	81	2,250,606	2014	2,128,518	79	26,943
27,408	81	2,220,054	2015	2,344,521	80	29,307
24,245	81	1,963,912	2016	2,215,948	81	27,357
20,247	4.372	88,520,748	TOTALS	95,499,261	4.259	22,422

(* — denotes league leadership)

MISC. ATTENDANCE FACTS AND FIGURES

- Through the first seven seasons at Target Field, the Twins have drawn 18,080,317 total fans in 567 home games (3,223,640 in 2010; 3,168,107 in 2011; 2,776,354 in 2012; 2,477,644 in 2013; 2,250,606 in 2014; 2,220,054 in 2015 and 1,963,912 in 2016), averaging 31,888 fans per opening.
- The Twins have sold out 159 regular season games at Target Field in 567 openings since 2010. They sold out 81 in 2010, 57 in 2011, eight in 2012, six in 2013, none in 2014, six in 2015 and one in 2016.

TWINS CONSECUTIVE HOME CROWD STREAKS

AT LEAST	OPENINGS	DATES
10,000	1,141	September 21, 2001-present
20,000	403	September 18, 2009-September 7, 2014
30,000	169	September 18, 2009-August 27, 2012
40,000	22	July 3-August 31, 2010
50.000	4	July 8-22, 1988

TWINS HOME ATTENDANCE HIGHS

EVENT		OPPONENT	DATE	ATTENDANCE
World Serie	s Game	St. Louis	October 25, 1987	
Champions	hip Series Game	Anaheim	October 9, 2002 October 5, 2002	55,990
Division Se	ries Game	0akland	October 5, 2002	55,960
All-Star Ga	me.	National League	July 16, 1985	54.960
Single Wee	kday	Detroit	October 6, 2009	54,088
Single Wee	knight	Kansas City	September 25, 1987	52,704
Doublehead	der	California	July 16, 1967	
Twi-Night D	Ooubleheader	Oakland	July 28, 1990	51,017
Saturday M	lorning	Chicago	September 17, 1988	
Saturday A	fternoon	New York	August 13, 1988	51,963
Saturday N	ight	Milwaukee	July 9, 1988	52,293
Sunday		Kansas City	April 8, 1988 October 6, 2009 September 25, 1987 July 16, 1967 July 28, 1990 September 17, 1988 August 13, 1988 July 9, 1988 September 27, 1987	53,106
Holiday	Morning	New York	May 30, 1962. July 4, 1992. July 4, 1973. July 4, 1961. July 4, 1965.	
District	Afternoon	Baltimore	Julý 4. 1992	48.028
	Night	Kansas City	Julv 4. 1973	
	Doubleheader	Chicagó	Julv 4. 1961	
	Twi-Nighter	Texas	Julý 4, 1975	25,714
Three-Date	Series	New York	August 12-14, 1988	
		Friday Night		52,230
		Saturday Afternoon		51.963
		Sunday Afternoon		51,316
Four-Date S	Series	Oakland	August 16-19, 1991	191.938
		Friday Night	0	50.019
		Saturday Night		52,080
		Monday Night		45,544
Season, Ho	me		2010 2007	3,223.640
Season, Ro	ad		2007	2.501.160
Game, Roa	d	New York	June 20, 1965	71.245
Smallest Pa	aid Crowd	Kansas City	September 20, 1965	537

TWINS REGILIAR SEASON HOME CROWDS OF 50 000 OR MORE

RANK	ATTENDANCE	DATE	OPPONENT	D-N	DAY	SCORE
	54,088	10-6-09		D		
	53,106	9-27-87	Kansas City	D	Sunday	8-1
3	53,067	4-8-88	Toronto	N	Friday	6-3
	53,031	4-10-92	Texas	N	Friday	7-1
5	52,704	9-25-87	Kansas City	N	Friday	4-6
6	52,625	10-1-88	California	N	Saturday	10-5
7	52,394	4-4-89	New York-AL	N	Tuesday	2-4
8	52,293	7-9-88	Milwaukee	N	Saturday	4-5
9	52,284	7-22-88	Baltimore	N	Friday	6-1
10	52,279	4-6-82	Seattle	N	Tuesday	7-11
		8-12-88	New York-AL	N	Friday	4-6
	52,080	8-17-91	Oakland	N	Saturday	12-4
	52,008	6-4-88	Oakland	N	Saturday	4-6
	51,963				Saturday	
	51,863		Toronto	D	Wednesday	7-8
16	51,717	4-25-87	California	N	Saturday	8-7
			Toronto			
	51,617		Chicago-AL			
	51,316		New York-AL			
	51,285		Milwaukee			
21		4-15-85	California	N	Mondáy	0-5
22	51,155	10-4-09	Kansas City	D	Sunday	13-4
23	51,122		Milwaukee			
24	51,085	6-30-91	Chicago-AL	D	Sunday	3-0
25		10-5-91	Toronto	N	Saturdáy	3-1
		8-1-92	Milwaukee	N	Saturday	9-F
27	51,017	7-28-90	Oakland	N	Saturday	1-4 & 9-4
28	51,011	9-7-96 4-11-92	California	N	Saturday	6-3
29	50,818	4-11-92	Texas	N	Saturday	8-10
30	50,525	6-29-91	Chicago-AL	N	Saturday	4-8
31	50,465	8-22-92	Chicago-AL Toronto	N	Saturday	2-4
	50,237	8-8-87	Oakland	N	Saturday	9-2
33	50,020	7-10-88	Milwaukee	D	Sunday	2-3
34	50.019	8-16-91	Oakland	N	Friday	5-4

TARGET FIELD TOP ATTENDANCE FIGURES

EXHIBITION: REGULAR SEASON: POSTSEASON: 2-GAME SERIES: 3-GAME SERIES: 4-GAME SERIES: ANY EVENT:

32,995 on Friday, April 2, 2010 vs. St. Louis 41,378 on Saturday, July 2, 2011 vs. Milwaukee 41,57 o on Saturday, July 2, 2011 vs. Milwaukee 42,035 on Thursday, October 7, 2010 (Game 2) vs. New York-AL 77,887 from May 10-11, 2011 vs. Detroit 123,385 from July 1-3, 2011 vs. Milwaukee 164,950 from August 18-21, 2011 vs. New York-AL 44,152 on July 18, 2015 for Kenny Chesney's "The Big Revival" tour and Jason Aldean's "The Burn It Down" tour

TWINS INDIVIDUAL SINGLE-GAME RECORDS

ATEGORY	DECORD	G AND BASERUNNING —— PLAYER	OPPONENT AND
t-Bats	*7	Gladden	Texas, May 20,
X-Inning	10		Milwaukee, May 12,
		Thompson (22 inn.)	Milwaukee, May 12,
		Mack (22 inn.)	Milwaukee, May 12, Cleveland, August 31,
uns	5	Carow	Chicago, June 26,
u113	J	Teufel	Toronto, September 16,
		Molitor	Detroit April 24
		Rivas	Cleveland, June 4.
		Puckett	Milwaukee, August 30,
X-Inning	6	Puckett	Texas, May 23,
xtra-Base Hits	4	Many, last Cuddyer	Oakland, September 21, 1
otal Bases	14	Puckett	Milwaukee, August 30,
Ingles	5	Many, last Mauer	Los Angeles-NL, July 27, 1
X-Inning	5		Kansas City, September 29,
		Puckett (11 inn.)	Seattle, September 29,Texas, May 23,
nuhles	Α.	Puckett	
inles	*3	Snan	Detroit, June 29, 1
			T 110
ome runs, Inning	2	. Cuddver	Kansas City, August 23. 1
ome runs, Game	3	. Allison	
		Killebrew	Boston, September 21,
		Oliva	Kansas City, July 3,
		Morneau	Chicago-AL (second game), July 6, 3
		Kepler	Cleveland, August 1,
		Dozier	Kansas City, September 5, 2
		Dl.	Chicago, June 26,
ann an Dalla		BUST	Texas, May 20, Baltimore, May 7,
rikooute		Allieon	Detroit, September 2,
Y_Inning	5	Valdesning (20 inn.)	
A-IIIIIIg	J		Milwaukee, May 12,
		Smalley (17 inn)	Cleveland August 28
		Kepler (12 inn.)	Cleveland, August 28, Chicago-AL, September 4, 2
OP	3	Terrell	Seattle, April 11,
acrifices		Blyleven	Baltimore, July 27,
acrifice Flies	2	Many, last Morneau	Boston, May 8, 3
X-Inning	2	J. Hall (10 inn.)	Detroit, June 11, 1
		Valdespino (10 inn.)	Cleveland, June 22,
			Kansas City, April 5,
t by Ditab		Dozier (10 inn.)	Milwaukee, May 19, 1
Y Inning		NUSKIE	Milwaukee, August 27,
			Nalisas Gity, Julie 30,
	CALL AND A CORNEL DESIGNATION OF THE PARTY O	PITCHING -	
ATEGORY	RECORD	PLAYER	OPPONENT AND
nings Pitched		and the second s	
	13	Merritt	New York, July 26.
ls		. Merritt . Pavano	OPPONENT ANDNew York, July 26,Chicago-AL, August 19,
ts	15	Pavano	Chicago-AL, August 19, 2
x-Inning		. Pavano Radke Zahn (10 inn.)	Chicago-AL, August 19, † Anaheim, August 27, † Toronto, August 26,
X-Inning	15	. Pavano Radke . Zahn (10 inn.) . Reed	Chicago-AL, August 19, Anaheim, August 27, Toronto, August 26, New York-AL, April 21,
X-Inning	15	Pavano	Chicago-AL, August 19, Anaheim, August 27, Toronto, August 26, New York-AL, April 21, Kansas City, August 6,
X-Inning	15	. Pavano Radke . Zahn (10 inn.) . Reed . Albury Decker	Chicago-AL, August 19, Anaheim, August 27, Toronto, August 26, New York-AL, April 21, Kansas City, August 6, Kansas City, May 12,
X-Inning	15	Pavano Radke Zahn (10 inn.) Reed Albury Decker Zahn	Chicago-AL, August 19, Anaheim, August 27, Toronto, August 26, New York-AL, April 21, Kansas City, August 6, Kansas City, Mugust 6, Baltimore, July 21,
X-Inning	15	Pavano Radke Zahn (10 inn.) Reed Albury Decker Zahn W. Banks.	Chicago-AL, August 19, Anaheim, August 27, Toronto, August 26, New York-AL, April 21, Kansas City, August 6, Kansas City, August 6, Baltimore, July 21, Chicago, August 4,
X-Inning	15	Pavano Radke Zahn (10 inn.) Reed Albury Decker Zahn W. Banks Mahomes	Chicago-AL, August 19, Anaheim, August 27, Toronto, August 26, New York-AL, April 21, Kansas City, August 6, Kansas City, May 12, Baltimore, July 21, Chicago, August 4, Detroit, April 24,
X-Inning X-Inning Ins rned Runs		Pavano Radke Zahn (10 inn.) Reed Albury Decker Zahn W Banks Mahomes Reed	Chicago-AL, August 19, Anaheim, August 27, Toronto, August 26, New York-AL, April 21, Kansas City, August 6, Kansas City, August 6, Labetimore, July 21, Chicago, August 4, Detroit, April 24, New York-AL, April 21,
X-Inning X-Inning Ins rned Runs		Pavano Radke Zahn (10 inn.) Reed Albury Decker Zahn W Banks Mahomes Reed	Chicago-AL, August 19, Anaheim, August 27, Toronto, August 26, New York-AL, April 21, Kansas City, May 12, Baltimore, July 21, Chicago, August 4, Detroit, April 21, New York-AL, April 21, Baltimore, Jugust 4, New York-AL, April 21, Baltimore, August 22,
x-Inning	15	Pavano Radke Zahn (10 inn) Reed Albury Decker Zahn W. Banks Mahomes Reed Silva Rivieuen	Chicago-AL, August 19, Anaheim, August 27, Toronto, August 26, New York-AL, April 21, Kansas City, August 26, Kansas City, May 12, Baltimore, July 21, Chicago, August 4, Detroit, April 24, New York-AL, April 21, Baltimore, August 22, Teyas Sentember 13
x-Inningrned Runs		Pavano Radke Zahn (10 inn.) Reed Albury Decker Zahn W. Banks Mahomes Reed Silva Blyleven Santana	Chicago-AL, August 19, Anaheim, August 27, Toronto, August 26, New York-AL, April 21, Kansas City, August 6, Kansas City, August 26, Kansas City, May 12, Baltimore, July 21, Chicago, August 4, Detroit, April 24, New York-AL, April 21, Baltimore, August 22, Texas, September 13, Texas, August 19,
X-Inning Ins Insert Runs Ime runs Insert Runs		Pavano Radke Zahn (10 inn.) Reed Albury Decker Zahn W. Banks Mahomes Reed Silva Byleven Santana Liriano	Chicago-AL, August 19, Anaheim, August 27, Toronto, August 26, New York-AL, April 21, Kansas City, August 6, Kansas City, August 6, Kansas City, May 12, Baltimore, July 21, Chicago, August 4, Detroit, April 24, New York-AL, April 21, Baltimore, August 22, Texas, September 13, Texas, August 19, Atlanta, June 11,
X-Inning Ins Insert Runs Ime runs Insert Runs		Pavano Radke Zahn (10 inn.) Reed Albury Decker Zahn W. Banks Mahomes Reed Silva Byleven Santana Liriano	Chicago-AL, August 19, Anaheim, August 27, Toronto, August 26, New York-AL, April 21, Kansas City, August 6, Kansas City, August 6, Kansas City, May 12, Baltimore, July 21, Chicago, August 4, Detroit, April 24, New York-AL, April 21, Baltimore, August 22, Texas, September 13, Texas, August 19, Atlanta, June 11,
ts	15	Pavano Radke Zahn (10 inn.) Reed Albury. Decker Zahn W. Banks. Mahomes Reed Silva Blyleven Santana Liriano Merritt Roland	Chicago-AL, August 19, Anaheim, August 27, Toronto, August 26, New York-AL, April 21, Kansas City, August 6, Kansas City, May 12, Baltimore, July 21, Chicago, August 4, Detroit, April 24, New York-AL, April 21, Baltimore, August 22, Texas, September 13, Texas, August 19, Atlanta, June 11, Washington, July 21, Chicago-AL, April 21,
ts	15	Pavano Radke Zahn (10 inn.) Reed Albury. Decker Zahn W. Banks. Mahomes Reed Silva Blyleven Santana Liriano Merritt Roland	Chicago-AL, August 19, Anaheim, August 27, Toronto, August 26, New York-AL, April 21, Kansas City, August 66, Kansas City, May 12, Baltimore, July 21, Chicago, August 4, Detroit, April 24, New York-AL, April 21, Baltimore, August 22, Texas, September 13, Texas, August 19, Atlanta, June 11, Washington, July 21, Chicago-AL, April 21, Detroit, May 5, Oakland, September 23
ts		Pavano Radke Zahn (10 inn.) Reed Albury. Decker Zahn W. Banks. Mahomes Reed Silva Blyleven Santana Liriano Merritt Roland	Chicago-AL, August 19, Anaheim, August 27, Toronto, August 26, New York-AL, April 21, Kansas City, August 66, Kansas City, May 12, Baltimore, July 21, Chicago, August 4, Detroit, April 24, New York-AL, April 21, Baltimore, August 22, Texas, September 13, Texas, August 19, Atlanta, June 11, Washington, July 21, Chicago-AL, April 21, Detroit, May 5, Oakland, September 23
ts		Pavano Radke Zahn (10 inn.) Reed Albury Decker Zahn W Banks Mahomes Reed Silva Blyleven Santana Liriano Merritt Roland Tiant T. Hall Hughes Berenguer	Chicago-AL, August 19, Anaheim, August 27, Toronto, August 26, New York-AL, April 21, Kansas City, August 66, Kansas City, August 6, Kansas City, August 6, Mansas City, August 6, Baltimore, July 21, Chicago, August 4, Detroit, April 24, New York-AL, April 21, Baltimore, August 42, Texas, September 13, Texas, August 19, Atlanta, June 11, Washington, July 21, Chicago-AL, April 21, Detroit, May 5, Oakland, September 23, New York, July 19, Boston, June 21, Boston, June 2
ts		Pavano Radke Zahn (10 inn.) Reed Albury Decker Zahn W. Banks Mahomes Reed Silva Blyleven Santana Liriano Merritt Roland Tiant T, Hall Hughes Berenguer Many last Cressend	Chicago-AL, August 19, Anaheim, August 27, Toronto, August 26, New York-AL, April 21, Kansas City, August 66, Kansas City, May 12, Baltimore, July 21, Chicago, August 4, Detroit, April 24, New York-AL, April 21, Baltimore, August 22, Texas, September 13, Texas, September 13, Texas, August 19, Atlanta, June 11, Washington, July 21, Chicago-AL, April 21, Detroit, May 5, Oakland, September 23, New York, July 19, Boston, June 2, New York, July 19,
ts		Pavano Radke Zahn (10 inn.) Reed Albury Decker Zahn W. Banks Mahomes Reed Silva Blyleven Santana Liriano Merritt Roland Tiant T, Hall Hughes Berenguer Many last Cressend	Chicago-AL, August 19, Anaheim, August 27, Toronto, August 26, New York-AL, April 21, Kansas City, August 66, Kansas City, May 12, Baltimore, July 21, Chicago, August 4, Detroit, April 24, New York-AL, April 21, Baltimore, August 22, Texas, September 13, Texas, September 13, Texas, August 19, Atlanta, June 11, Washington, July 21, Chicago-AL, April 21, Detroit, May 5, Oakland, September 23, New York, July 19, Boston, June 2, New York, July 19,
ts		Pavano Radke Zahn (10 inn.) Reed Albury Decker Zahn W Banks Mahomes Reed Silva Blyleven Santana Liriano Merritt Roland Tiant T. Hall Hughes Berenguer Many, last Cressend Blyleven Many last Diamond	Chicago-AL, August 19, Anaheim, August 27, Toronto, August 26, New York-AL, April 21, Kansas City, August 66, Kansas City, August 66, Kansas City, May 12, Baltimore, July 21, Chicago, August 4, Detroit, April 24, New York-AL, April 21, Baltimore, August 22, Texas, September 13, Texas, September 13, Texas, August 19, Atlanta, June 11, Washington, July 21, Chicago-AL, April 21, Detroit, May 5, Oakland, September 23, New York, July 19, Boston, June 2, New York-AL, May 17, Cleveland, April 22, Kansas City, June 30.
X-Inning	15	Pavano Radke Zahn (10 inn.) Reed Albury. Decker Zahn W. Banks. Mahomes Reed Silva Blyleven Santana Liriano Merritt Roland Tiant T Hall Hughes Berenguer Many, last Oressend Blyleven Many, last Oressend Blyleven Many, last Diamond Many, last Diamond	Chicago-AL, August 19, Anaheim, August 27, Toronto, August 26, New York-AL, April 21, Kansas City, August 66, Kansas City, May 12, Baltimore, July 21, Chicago, August 4, Detroit, April 24, New York-AL, April 21, Baltimore, August 22, Texas, September 13, Texas, September 13, Texas, August 19, Atlanta, June 11, Washington, July 21, Chicago-AL, April 21, Detroit, May 5, Oakland, September 23, New York, July 19, Boston, June 2, New York, July 19,

TWINS TEAM SINGLE-GAME RECORDS

CATEGORY	BATTING AND BASE-RUNNIN Record	OPPONENT AND DA
t-Bats	50 4 times	OPPONENT AND DAlast, Chicago-AL, August 3, 20
X-Inning.	78(22 inn.)	Cleveland, August 31, 19
Runs. Both Člubs	35 (24-11)	
its	25	Cleveland, June 4, 20
X_Inninσ	24 (11 inn)	Seattle, September 29, 19
ite Roth Clube	12	
utra Paga Lita	10	Toronto, May 8, 19
XITA-DASE MILS, DOLII GIUDS		
		Washington, August 29, 19
ingles		Milwaukee, September 9, 19
X-Inning	(11 inn.)	Seattle, September 29, 19
		last, Seattle, April 17, 20
riples	4 2 times	last, Texas, June 14, 20
ome runs	8	
ome Runs, Both Clubs	9Many	last, Milwaukee, July 12, 20
uns Batted In	22 2 times	last, Cleveland, June 4, 20
		Detroit, April 24, 19
		last, Kansas City, August 5, 20
		Seattle, July 19, 19
		Seattle, July 19, 15
X-Inning	ZZ Z times	last, (10 inn.) Baltimore, May 15, 19
		last, Detroit, May 23, 19
X-Inning	5 (22 inn.)	Milwaukee, May 12, 19
itentional Walks, Both Clubs	5	Boston, August 28, 19
X-Inning.	7 (22 inn.)	Milwaukee, May 12, 19
trikeouts	18	last, at Washington, April 23, 20
		at Washington, April 24, 20
		last, vs. Detroit, September 22, 20
		Tampa Bay, July 10, 20
rounded into Double Plays	55 (15 IIIII.)	last. Chicago, July 23, 20
		Milwaukee, May 12, 19
acrifice Hits	5	Chicago, June 23, 19
		last, (17 inn.) Texas, September 17, 19
		last, at Toronto, August 26, 20
X-Inning	2 times	last, Cleveland, July 3, 19
it-by-Pitch	42 times	last, Kansas City, April 13, 19
		last, Milwaukee, September 4, 19
		last, (22 inn.) Milwaukee, May 12, 19
		Seattle, September 9, 19
TOTAL DASSES		seattle, September 9, 13
pponent Stolen Bases	Z times	last, New York, May 10, 19
		Oakland, August 1, 19
		last, at Cincinnati, June 29, 20
		Oakland, August 1, 19
argest Margin of Victory	21(23-2)	
argest Margin of Loss	18 (20-2)	
		Boston, May 25, 19
		California, April 23, 19
prisecutive Scoring Innings	/ Many	last, Texas, September 5, 20
ts in Inning	10 2 times	last, (5th inn.) Boston, May 20, 19
pponent Hits in Inning	3 times	last, (4th inn.) Oakland, September 11, 20
onsecutive Hits	8 3 times	last, (1st inn.) San Francisco, June 21, 20
pponent Consecutive Hits	10(2nd inn.)	Toronto, September 4, 19
Inst Players 2+ Hits	9 Many	last, Houston, June 6, 19
net Raserunners	3/1 2 times	last, Cleveland, June 4, 20
		Seattle, July 19, 19
		Boston, May 20, 19
Y_Inning	16 (10 mn)	Oakland, June 21, 19

TWINS POSITION PITCHERS WHO HAVE PITCHED																	
PLAYER	DATE	OPP	IP	R	ER	ВВ	SO	P/K	PLAYER	DATE	OPP	IP	R	ER	ВВ	SO	P/K
Julio Becquer	9-10-61	at KC	1.1	3	3	1	0	N/A	Michael Cuddyer	7-25-11	at TEX	1.0	0	0	1	0	16/9
Cesar Tovar*	9-22-68	OAK	1.0	0	0	1	1	N/A	Drew Butera	5-20-12	at MIL	1.0	0	0	1	1	17/9
Dan Gladden	6-27-88	at CAL	1.0	0	0	0	0	9/5	Jamey Carroll	8-5-13	at KC	1.0	0	0	0	0	9/7
Dan Gladden	5-07-89	at CLE	1.0	1	1	1	0	18/11	Shane Robinson	8-8-15	at CLE	1.0	0	0	1	1	14/7
John Moses	6-24-89	at BOS	1.0	0	0	1	0	13/7	Eduardo Escobar	8-11-16	HOU	1.0	0	0	0	0	16/10
John Moses	5-19-90	at BOS	1.0	1	1	0	0	15/9									
John Moses	7-31-90	CAL	1.0	2	2	2	0	30/15	* - started game	е							

TWINS TEAM SINGLE-GAME RECORDS

The second of the second of the		- PITCHING -	
CATEGORY	RECORD		OPPONENT AND DAT
			Texas, July 25, 201
_ X-Inning	26	(17 inn.)	Cleveland, May 7, 199
			Kansas City, April 6, 197
			Texas, September 13, 198
Strikeouts	19		Texas, August 19, 200
			Cleveland, June 2, 200
			last, Boston, May 2, 197
			last, Seattle, August 16, 198
			Cleveland, April 22, 198
			last, Kansas City, April 20, 200
			Chicago, July 25, 196
Balks	3	2 times	last, New York, April 19, 198
Pick-offs	2	Many	last, Seattle, August 28, 200
Pitchers Used	8	Many	last, New York-NL, September 17, 201
			last, (11 inn.), at Kansas City, September 27, 201
Pitchers, Both Clubs	15		
X-Inning	17	4 times	last, (11 inn.), at Kansas City, September 27, 201
Pitchers In Inning	5	(8th)	Toronto, May 28, 198
		- FIELDING -	
CATEGORY	RECORD	FIELDING	OPPONENT AND DAT
	REGURD		Milwaukee, August 7, 199
			Cleveland, August 31, 199
			Boston, July 4, 199
V Inning	24	(22 inn)	
ASSISTS, BOTH CIUDS		(00 :)	
			Cleveland, August 31, 199
			Chicago, May 7, 196
			last, Cleveland, September 28, 198
			Los Angeles, April 16, 196
X-Inning	9	(13 inn.)	Los Angeles, April 16, 196
'assed Balls	2	3 times	last, Texas, August 26, 201
			Baltimore, August 1, 196
Joubleplays	6		Boston, July 18, 199
X-Inning	6	(10 inn.)	Toronto, August 29, 197
Opponent Doubleplays	<u>6</u>		Texas, August 2, 200
			last, (12 inn.) Toronto, August 25, 198
Ooubleplays, Both Clubs	10		Boston, July 18, 199
X-Inning	8	(12 inn.)	Toronto, August 25, 198
ripleplays	2		Boston, July 17, 199
A Second of the Contact		WISCELLANEOUS .	
ATEGORY	DECUDO		OPPONENT AND DAT
Players Used	23		Kansas City, October 4, 198
X-Inning	27	(12 inn)	
Players Roth Clubs	12	(12 11111.)	Chicago, September 21, 198
			Kansas City. September 29, 197
inch_Hittore Used		(12 11111.)	Seattle, September 13, 199
Y Inning		(22 inn)	Milwaukee, May 12, 197
A-IIIIIIg		(ZZ IIIII.)	Milwaukee, May 12, 197
iost illilligs riayeu		Z tillies	Cleveland, August 31, 199
angest Come	4 11	1451	at Boston, July 23, 20
oligest dalile	4:11	/17:\	at Dostoii, July 25, 20.
			Cleveland, May 7, 199
HUITEST GAME	1:33		Toronto, September 28, 190
5-Inning	1:03		Boston, August 6, 190
			last, Detroit, July 8, 197
			Texas, June 27, 198
Coldest Home Start	31		Toronto, April 17, 2014 (Boston, April 9, 199
'oldoct Pood	3/		Rocton April 0 100

LONGEST SCORELESS INNING STREAKS FOR TWINS STARTERS							
PITCHER	STREAK	DATES					
Johan Santana	33.0 IP	August 28-September 24, 2004					
		April 21-May 7, 1991					
Frank Viola	29.0 IP	April 26-May 10, 1988					
Jim Kaat	27.1 IP	August 19-31, 1966					
		June 2-18, 2014					

TWINS INDIVIDUAL SEASON RECORDS

	BATTING AND	BASERUNNING
Average		Consecutive (
Games	+164, Tovar, 1967	
Plate Appearances	744, Puckett, 1985	
At-Bats	691, Puckett, 1985	RBI
Runs	140. Knoblauch, 1996	Walks
Hits	239. Carew. 1977	Hit-by-Pitch
Extra-Base Hits	84. Oliva, 1964	Strikeouts
Total Bases		Fewest Strike
Slugging Percentage		Ground Into D
On-Base Percentage		
Pinch-Hit Average (20+ AB)		Fewest Groun
Pinch Hits		Sacrifice Hits
Bunt Hits		Sacrifice Flies
Infield Hits		
Singles		Consecutive (
Doubles		Consecutive (
Triples	20 Guzman 2000	Consecutive H
Home Runs, Right-Handed	49 Killebrew 1964 '69	
Home Runs, Left-Handed 34, Hrbe		
Home Runs, Rookie	33 Hall 1963	On-Base Stre
Home Runs, Home	29 Killehrew 1961	26 10 10 25 15
Home Runs, Road	28 Killehrew 1962	
Grand-Slams		Multi-Hit Gan
diana diana	Carew. 1976	4-Hit Games.
	Hrhek 1985	

Consecutive Games with a Home	Cordova,	1995
RBI	140 Killehrew	1969
Walks	145 Killehrew	1969
WalksHit-by-Pitch	19 Knohlauch	1996
Strikeouts		2016
Fewest Strikeouts	16 (min. 385 AB's), Harper.	1989
Ground Into Doubleplay	28. Killebrew.	1970
	Plouffe, 2	2015
Fewest Ground Into Doubleplay	2 (min. 613 AB's), Tovar,	1968
Sacrifice Hits	25, Wilfong,	1979
Sacrifice Flies	13, Gaetti,	1982
Consecutive Games Played Consecutive Game Hit-Streak	Brunansky,	1985
Consecutive Games Played	319, Morneau, 200	7-09
Consecutive Game Hit-Streak	31, Landreaux,	1980
Consecutive Hits		
	Hatcher,	1985
On-Base Streak	Walker,	1998
Oil-pase Streak	11, Galew,	1006
Multi-Hit Games	Malker	1000
Multi Hit Cames	74 Duckett	1000
4-Hit Games	8 Carew	1977
4 THE Games	Puckett,	
Consecutive Hitless At-Bats	53 Chance	1967
Stolen Bases	62. Knoblauch	1997
Caught Stealing	22. Carew.	1976
Caught Stealing Stolen Base Percentage	. 95.5 (21-for-22), Casilla,	2012

PITCHING

Hrbek, 1985 Puckett, 1992 Hunter, 2007

	2.45 (202.1 IP), Anderson, 1988
	Santana, 2003 and Liriano, 2006
Wins	25, Kaat, 1966
Relief Wins	
Losses	20, Ramos, 1961
Decisions	38, Kaat, 1966
Games	+90, Marshall, 1979
Games Started	
	25, Blyleven, 1973
Consecutive Complete Games	8, Pascual, 1964
Relief Annearances	*89, Marshall, 1979
Games Finished	
Innings Pitched	
	141. Viola. 1983
	#50, Blyleven, 1986
intentional warks	16, Perranoski, 1969

NU	BOLDS OF THE REAL PROPERTY.
Hit-Batsmen	
Wild Pitches	15. Goltz. 1976
	Smithson, 1986
	Morris, 1991
	Santana, 2002
Balks	5, R. Erickson, 1981
	Straker, 1987
	Berenguer, 1988
	Banks, 1993
Pick-offs	
Shutouts	9, Blyleven, 1973
Shutouts Lost	
	Decker, 1974
그 그 집에 왕이를 하는데 하는 것이 있었다.	Viola, 1983
Consecutive Shutout Innings Pitched	
1-0 Games Won	
1-0 Games Lost	2, many players
Consecutive Wins	
Consecutive Losses	16, Felton, 1980-82
One-Season	13, Felton, 1982

(# — denotes major league record; + — denotes league record; * — denotes tie for league record)

FIELDING BY POSITION

		I ILLEDING I	J I I UUIII I	111			
POSITION	PLAYER	YEAR	G	PO	A	E	FIELDING %
P	Jim Perry	1971	40	17	44	0	1.000
C	Joe Mauer	2007	91	598	35	1	.998
1B	Kent Hrbek	1990	120	1057	81	3	.997
2B	Rob Wilfong	1980	120	238	337	3	.995
3B	Gary Gaetti	1988	115	105	189	7	.977
SS	Leo Cardenas	1971	153	266	445	11	.985
0F	Ben Revere	2012	121	282	8	0	1.000
ÄİI	TEAM	2009	163	4359	1565	76	.987

		TWINS 200-PLUS	HITS IN A SEASON		
PLAYER	YEAR	HITS	PLAYER	YEAR	HITS
Tony Oliva	1964	217	Kirby Puckett	1986	223
Tony Oliva	1970	204	Kirby Puckett	1987	207
	1971		Kirby Puckett	1988	234
Rod Carew	1973	203	Kirby Puckett	1989	215
Rod Carew	1974	218	Kirby Puckett	1992	210
Rod Carew	1976	200	Paul Molitor	1996	225
Rod Carew	1977	239			

HISTORY/RECOR

TWINS TEAM SEASON RECORDS

THE STATE OF THE S	MISCELI	LANEOUS	
Highest Win Percentage (102-60)		Most One-Run Games Won	35 in 196
Lowest Win Percentage (59-103)		Most Extra-Innings	
Best Home Percentage (57-24)		Most Extra-Inning Games Won	15 in 200
Best Road Percentage (51-30)		Most Night Games	117 in 1990, 91 and 9
Most Consecutive Wins		Most Night Games Won	
Most Consecutive Losses		Most Day Games	95 in 196
Most Doubleheaders		Most Day Games Won	
Most Doubleheaders Won		Most Players Used	
Most Games		Fewest Players Used	
Fewest Games		Most Pitchers	
Most Home Games		Fewest Pitchers	
Most Road Games Most One-Run Games		Most Pinch-Hitters Fewest Pinch-Hitters	
	BATTING AND		
Highest Batting Average		Most Consecutive Games with a Hom	o Run 16 in 107
Lowest Batting Average		Most Runs Batted In	
Highest Pinch-Hit Average		Fewest Runs Batted In	
Lowest Pinch-Hit Average		Most Walks	
Most At-Bats		Fewest Walks	
Fewest At-Bats		Most Intentional Walks	
Most Runs		Fewest Intentional Walks	
Fewest Runs		Most Strikeouts	
Wost Hits		Fewest Strikeouts	
Fewest Hits		Most GDP	
Most Bunt Hits	65 in 2008	Fewest GDP	
Most Extra-Base Hits	551 in 2002	Most Sacrifice Hits	
Fewest Extra-Base Hits	306 in 1972	Fewest Sacrifice Hits	18 in 1998 and 9
Most Total Bases		Most Sacrifice Flies	
Fewest Total Bases	1800 in 1972	Fewest Sacrifice Flies	
Highest Slugging Percentage		Most Hit-by-Pitch	
_owest Slugging Percentage		Fewest Hit-by-Pitch	
Most Singles		Most Left-on-Base	
Fewest Singles		Fewest Left-on-Base	
Most Doubles		Most Stolen Bases	
ewest Doubles		Fewest Stolen Bases	
Most Triples		Most Caught Stealing	
Fewest Triples		Fewest Caught Stealing	14 in 196
Most Home Runs		Highest Stolen Base Percentage (112	-tor-142)78.9% in 200
Fewest Home Runs		Lowest Stolen Base Percentage (47-fo	Dr-9U) 52.2% IN 19b
Most Grand Slams Fewest Grand Slams		Consecutive Scoreless Innings	50 III 1904 aliu 7
	PITC	HING -	
Lowest ERA		Most Intentional Walks	
Highest ERA	5.76 in 1995	Fewest Intentional Walks	12 in 200
Most Wins	102 in 1965	Most Hit-Batsmen	58 in 200
Fewest Wins	59 in 2016	Fewest Hit-Batsmen	12 in 198
Most Losses	103 in 2016	Most Wild Pitches	
Fewest Losses		Fewest Wild Pitches	
Most Saves		Most Balks	
Fewest Saves		Fewest Balks	
Most Innings Pitched		Most Pick-offs	
Fewest Innings Pitched		Most Complete Games	58 in 1963 and 6
Most Runs Allowed		Fewest Complete Games	
ewest Runs Allowed		Consecutive Complete Games	/ in 196
Most Earned Runs Allowed	844 in 1996	Most Consecutive Games without a C	
Fewest Earned Runs Allowed	441 in 1972	Most Relievers Used	
Fewest Earned Runs Allowed Most Hits Allowed	441 in 1972 1634 in 2000	Fewest Relievers Used	
Fewest Earned Runs Allowed Most Hits Allowed Fewest Hits Allowed	441 in 1972 1634 in 2000 1188 in 1972	Fewest Relievers Used Most Shutouts Won	18 in 1967 and 7
Fewest Earned Runs Allowed Most Hits Allowed Fewest Hits Allowed Most Home Runs Allowed		Fewest Relievers Used Most Shutouts Won Fewest Shutouts Won	18 in 1967 and 7 3 in 199
Fewest Earned Runs Allowed Most Hits Allowed Fewest Hits Allowed Most Home Runs Allowed Fewest Home Runs Allowed		Fewest Relievers Used Most Shutouts Won Fewest Shutouts Won Most Shutouts Lost	3 in 1967 and 7 3 in 199 14 in 1964, 72, 90 and 200
Fewest Earned Runs Allowed Most Hits Allowed Fewest Hits Allowed Most Home Runs Allowed Fewest Home Runs Allowed Most Strikeouts		Fewest Relievers Used	3 in 1967 and 7 3 in 199 14 in 1964, 72, 90 and 200 3 in 196
Fewest Earned Runs Allowed Most Hits Allowed Fewest Hits Allowed Most Home Runs Allowed Fewest Home Runs Allowed Most Strikeouts Fewest Strikeouts		Fewest Relievers Used	3 in 1967 and 7 3 in 199 14 in 1964, 72, 90 and 200 3 in 196
Fewest Earned Runs Allowed Most Hits Allowed Fewest Hits Allowed Most Home Runs Allowed Fewest Home Runs Allowed Most Strikeouts Fewest Strikeouts Most Walks		Fewest Relievers Used Most Shutouts Won Fewest Shutouts Won Most Shutouts Lost	
Fewest Earned Runs Allowed Most Hits Allowed Fewest Hits Allowed Most Home Runs Allowed Fewest Home Runs Allowed Most Strikeouts Fewest Strikeouts Most Walks	441 in 1972 1634 in 2000 1188 in 1972 233 in 1996 89 in 1976 1191 in 2016 703 in 1978 643 in 1982 348 in 2005	Fewest Relievers Used Most Shutouts Won Fewest Shutouts Won Most Shutouts Lost Fewest Shutouts Lost Consecutive Shutout Innings Pitched Most 1-0 Games Won Most 1-0 Games Lost	
Fewest Earned Runs Allowed Most Hirls Allowed Fewest Hirls Allowed Most Home Runs Allowed Fewest Home Runs Allowed Most Strikeouts Fewest Strikeouts Most Walks Fewest Walks	441 in 1972 1634 in 2000 1188 in 1972 233 in 1996 89 in 1976 1191 in 2016 703 in 1978 643 in 1982 348 in 2005	Fewest Relievers Used. Most Shutouts Won Fewest Shutouts Won. Most Shutouts Lost Fewest Shutouts Lost Consecutive Shutout Innings Pitched Most 1-0 Games Won. Most 1-0 Games Lost	
Fewest Earned Runs Allowed Most Hits Allowed Fewest Hits Allowed Most Home Runs Allowed Fewest Home Runs Allowed Most Strikeouts Fewest Strikeouts Most Walks Fewest Walks Most Errors		Fewest Relievers Used Most Shutouts Won. Fewest Shutouts Won Most Shutouts Lost. Fewest Shutouts Lost. Consecutive Shutout Innings Pitched Most 1-0 Games Won Most 1-0 Games Lost.	
Fewest Earned Runs Allowed Most Hits Allowed Fewest Hits Allowed Most Home Runs Allowed Most Strikeouts Fewest Strikeouts Fewest Walks Fewest Walks Most Walks Fewest Walks Most Errors Fewest Errors		Fewest Relievers Used	
Fewest Earned Runs Allowed Most Hits Allowed Fewest Hits Allowed Most Home Runs Allowed Fewest Home Runs Allowed Most Strikeouts Fewest Strikeouts Fewest Walks Fewest Walks Fewest Errors Most Consecutive Errorless Games	441 in 1972 1634 in 2000 1188 in 1972 233 in 1996 89 in 1976 1191 in 2016 703 in 1978 643 in 1982 348 in 2005 FIEL 174 in 1961 74 in 2002 12 in 2002	Fewest Relievers Used Most Shutouts Won Fewest Shutouts Won. Most Shutouts Lost Fewest Shutouts Lost Consecutive Shutout Innings Pitched Most 1-0 Games Won. Most 1-0 Games Lost DING Highest Fielding Percentage Lowest Fielding Percentage Most Chances	
Fewest Earned Runs Allowed Most Hits Allowed Fewest Hits Allowed Most Home Runs Allowed Fewest Home Runs Allowed Most Strikeouts Fewest Strikeouts Most Walks Fewest Walks Most Errors Fewest Errors Most Consecutive Errorless Games Most Passed Balls	441 in 1972 1634 in 2000 1188 in 1972 233 in 1996 89 in 1976 1191 in 2016 703 in 1978 643 in 1982 348 in 2005 FIEL 174 in 1961 74 in 2002 12 in 1987 and 93	Fewest Relievers Used Most Shutouts Won. Fewest Shutouts Won. Most Shutouts Lost. Fewest Shutouts Lost. Consecutive Shutout Innings Pitched Most 1-0 Games Won. Most 1-0 Games Lost. DING Highest Fielding Percentage. Lowest Fielding Percentage. Most Chances. Fewest Chances.	
Fewest Earned Runs Allowed Most Hits Allowed. Fewest Hits Allowed. Most Home Runs Allowed Most Strikeouts Fewest Strikeouts Most Walks Fewest Walks Most Errors. Fewest Errors Most Consecutive Errorless Games Most Passed Balls. Fewest Passed Balls.		Fewest Relievers Used	
Fewest Earned Runs Allowed Most Hits Allowed Fewest Hits Allowed Most Home Runs Allowed Most Strikeouts Fewest Strikeouts Most Walks Fewest Walks Most Errors Fewest Errors Most Passed Balls Most Doubleplays Fewest Doubleplays Fewest Doubleplays Fewest Doubleplays	441 in 1972 1634 in 2000 1188 in 1972 233 in 1996 89 in 1976 1191 in 2016 703 in 1978 643 in 1982 348 in 2005 FIEL 174 in 1961 74 in 2002 12 in 1987 and 93 4 in 1984, 2001 and 08 203 in 1979	Fewest Relievers Used Most Shutouts Won. Fewest Shutouts Won. Most Shutouts Lost. Fewest Shutouts Lost. Consecutive Shutout Innings Pitched Most 1-0 Games Won. Most 1-0 Games Lost. DING Highest Fielding Percentage. Lowest Fielding Percentage. Most Chances. Fewest Chances.	

TWINS ALL-TIME TOP TEN

BATTING

	SINGLE SEASON	
388+	Rod CarewBATTING AVERAGE	1977
365+	Joe Mauer	
364+	Rod Carew	
359	Rod Carew	
356	Kirby Puckett	
350+	Rod Carew	
347+	Joe Mauer	
341	Chuck Knoblauch	
341		
339+	Paul Molitor	
333+	KIIDY FUCKELL	1303
	GAMES -	
164+	Cesar Tovar	1967
163	Harmon Killebrew	1967
163+	Justin Morneau	2008
162**	Harmon Killebrew	1966
162	Harmon Killebrew	1969
162**	Roy Smalley	
162**+		
161	Tony Oliva	
161	Cesar Tovar	
161	Kirby Puckett	
161	Kirby Puckett	
161	Paul Molitor	
1000	AT-BATS	4 5
691+	Kirby Puckett	
680	Kirby Puckett	
672*	Tony Oliva	
666*	Zoilo Versalles	1965
660	Paul Molitor	
659	Zoilo Versalles	1964
657	Cesar Tovar	1971
657+	Kirby Puckett	1988
650	Cesar Tovar	1970
649*	Cesar Tovar	1967
	RUNS -	18
140	Chuck Knoblauch	
128+	Rod Carew	
126+	Zoilo Versalles	
120	Cesar Tovar	1970
119	Kirby Puckett	1986
117	Chuck Knoblauch	1997
112	Brian Dozier	2014
109*	Tony Oliva	1964
109	Kirby Puckett	1988
107	Tony Oliva	
107	Chuck Knoblauch	
145.5	- STIH	
239+	Rod Carew	
234+	Kirby Puckett	
225*	Paul Molitor	
223	Kirby Puckett	
218+	Rod Carew	
217+	Tony Oliva	1964
215+	Kirby Puckett	1989
210+	Kirby Puckett	1992
207**	Kirby Puckett	1987
204*	Tony Oliva	1970
204*	Cesar Tovar	1971
	TOTAL BASES	
374+	Tony Oliva	
365	Kirby Puckett	
358+	Kirby Puckett	1988
351	Rod Carew	
336	Brian Dozier	
333	Kirby Puckett	
	Justin Morneau	
	Justili Mollicau	
331	Harmon Killebrew	
331 328 324		1961

CAREER

	DATTING AVERAGE	
.334	Rod Carew	1967-78
.318	Kirby Puckett	1984-95
308	Joe Mauer	2004-16
309	Shane Mack	
.306	Brian Harper	
.304	Tony Oliva	
.304	Chuck Knoblauch	
.286	Larry Hisle	
284	Denard Span	
.284	Steve Braun	
.204	Mickey HatcherGAMES	1901-00
1939	Harmon Killebrew	
1783	Kirby Puckett	
1747	Kent Hrbek	
1676	Tony Oliva	
1635	Rod Carew	
1590	Joe Mauer	
1373	Torii Hunter	
1361	Gary Gaetti	
1278 1236	Justin Morneau	
	AT-BATS	galo Denesia
7244	Kirby Puckett	1984-9
6593	Harmon Killebrew	
6301	Tony Oliva	1962-70
6235	Rod Carew	1967-78
5192	Kent Hrbek	1981-94
5919	Joe Mauer	
5013	Torii Hunter	1997-07, 1
4989	Gary Gaetti	1981-90
4749	Justin Morneau	
4148	Zoilo Versalles	1961-67
1071	Kirby PuckettRUNS	1984_9
1047	Harmon Killebrew	
950	Rod Carew	
903	Kent Hrbek	
885	Joe Mauer	
870	Tony Oliva	
739	Torii Hunter	
713	Chuck Knoblauch	1991-9
669	Justin Morneau	2003-13
648	Bob Allison	1961-70
ED11	HITS -	
2304	Kirby Puckett	
2085	Rod Carew	
1917	Tony Oliva	
1826	Joe Mauer	
1749	Kent Hrbek	
1713	Harmon Killebrew	
1343	Torii Hunter	
1318	Justin Morneau	
1276 1197	Gary GaettiChuck Knoblauch	
1197	CHUCK KHODIAUCH	1991-97
	TOTAL BASES	
3453	Kirby Puckett	1984-9
3412	Tony Oliva	
3002 2976	Kent Hrbek	
2792	Rod Carew	
	Joe Mauer	
	JUG INIAUGI	2004-11
2637	Torii Hunter	1997_07 1
2637 2318	Torii Hunter	
2637 2318 2302 2181	Torii Hunter	2003-13

ISTORY/RECORDS

TWINS ALL-TIME TOP TEN

BATTING

	SINGLE SEASON			CAREER	
47	DOUBLES -	0000	414	DOUBLES	1004.0
47	Justin Morneau		414	Kirby Puckett	
46	Marty Cordova		365	Joe Mauer	
46	Delmon Young		329	Tony Oliva	
45**+	Zoilo Versalles		312	Kent Hrbek	
45	Kirby Puckett		305	Rod Carew	
45+	Chuck Knoblauch		289	Justin Morneau	
45	Torii Hunter		281	Torii Hunter	
44	Matt Lawton		252	Gary Gaetti	
43*	Tony Oliva		239	Michael Cuddyer	
43	Joe Mauer	2010	232	Harmon Killebrew	
	TRIPLES —		-	TRIPLES -	
20+	Cristian Guzman		90	Rod Carew	
16*	Rod Carew	A CONTRACTOR OF THE PARTY OF TH	61	Cristian Guzman	
15+	Eddie Rosario		57	Kirby Puckett	
14*	Chuck Knoblauch		56	Zoilo Versalles	
14+	Cristian Guzman		51	Chuck Knoblauch	
14+	Cristian Guzman		48	Tony Oliva	
13*	Zoilo Versalles		45	Cesar Tovar	
13*	Cesar Tovar		41	Bob Allison	
13	Kirby Puckett		36	Denard Span	
12**	Zoilo Versalles		35	Greg Gagne	
12	Rod Carew		35	Michael Cuddyer	2001-1
12	Lyman Bostock				
40	HOME RUNS —			HOME RUNS —	
49+	Harmon Killebrew		475	Harmon Killebrew	
49+	Harmon Killebrew		293	Kent Hrbek	
48*	Harmon Killebrew		221	Justin Morneau	
46	Harmon Killebrew	1961	220	Tony Oliva	1962-7
45+	Harmon Killebrew	1963	214	Torii Hunter	1997-07, 1
44**+	Harmon Killebrew	1967	211	Bob Allison	1961-7
42	Brian Dozier	2016	207	Kirby Puckett	1984-9
41	Harmon Killebrew		201	Gary Gaetti	
39	Harmon Killebrew	1966	163	Tom Brunansky	
35	Bob Allison	1963	141	Michael Cuddyer	
35	Josh Willingham				
3/8/	RUNS BATTED IN		10	RUNS BATTED IN -	
140+	Harmon Killebrew	1969	1325	Harmon Killebrew	1961-7-
130	Justin Morneau	2006	1086	Kent Hrbek	1981-9
129	Justin Morneau		1085	Kirby Puckett	
126*	Harmon Killebrew	1962	947	Tony Oliva	1962-7
122	Harmon Killebrew		860	Justin Morneau	
121	Kirby Puckett		804	Joe Mauer	
119*	Harmon Killebrew		792	Torii Hunter	
119*	Larry Hisle		758	Gary Gaetti	
113	Harmon Killebrew		733	Rod Carew	
113	Harmon Killebrew		642	Bob Allison	
113	Paul Molitor		042	DOD AIRSON	1301-7
	WALKS			WALKS	
145*	Harmon Killebrew		1321	Harmon Killebrew	1961-7-
131+	Harmon Killebrew		838	Kent Hrbek	
128	Harmon Killebrew	1970	822	Joe Mauer	2004-1
114+	Harmon Killebrew	1971	641	Bob Allison	1961-7
107	Harmon Killebrew		613	Rod Carew	
106	Harmon Killebrew		549	Roy Smalley	
103	Bob Allison		513	Chuck Knoblauch	
103+	Harmon Killebrew		501	Justin Morneau	
98	Chuck Knoblauch		450	Kirby Puckett	
95	Chili Davis		448	Tony Oliva	1962-7
36.	STRIKEOUTS -			STRIKEOUTS -	
178	Miguel Sano		1314	Harmon Killebrew	1961-7-
148	Brian Dozier		975	Torii Hunter	
145+	Bob Darwin		965	Kirby Puckett	
142+	Harmon Killebrew		877	Gary Gaetti	
142	Carlos Gomez		865	Joe Mauer	
141	Josh Willingham	2012	842	Bob Allison	1961-7
138	Brian Dozier	2016	839	Justin Morneau	2003-1
	Bob Darwin		805	Michael Cuddyer	
13/		1001	700	Walt Halada	1001 0
	Harmon Killebrew	1964	798	Kent Hrbek	1301-3
137* 135 130	Harmon Killebrew		798	Jacque Jones	

TWINS ALL-TIME TOP TEN

BATTING

		BATT	ING		
	SINGLE SEASON				CAREER
10000	STOLEN BASES -			s	TOLEN BASES ————
62	Chuck Knoblauch	1997	276	Chuck Knoblauch	1991-97
49	Rod Carew		271		1967-78
46	Chuck Knoblauch		186		1965-72
45	Cesar Tovar		134		1984-95
45	Chuck Knoblauch		128		1997-07, 15
41	Rod Carew		116		1987-91
38	Ben Revere		102 96		
37	Otis Nixon		90		
35	3x, last Chuck Knoblauch		90		
		PITC	HING		
	SINGLE SEASON				CAREER
25*	Jim Kaat WINS	1000	189	lim Voot	— WINS —
24*	Jili Kaat Jim Perry		149		
24+	Frank Viola		143	Brad Padko	1970-76, 85-86
21	Camilo Pascual		128		1963-72
21*	Mudcat Grant		112		
20*	10x, last Johan Santana		96		1972-79
20	(Goltz tied for league-lead in 77)	2004	93		
	(S. Erickson tied for league-lead in 91)		88		
	(o. Enougon tica for league lead in 51)	Minuseous Indiana.	75		
			67		1964-70
	LOSSES —			official and and	- LOSSES
20+	Pedro Ramos	1961	152	lim Kaat	1961-73
19+	Scott Erickson		139		1995-06
18	Geoff Zahn		138		1970-76, 85-88
18	Allan Anderson		93		1982-89
17	Jim Kaat		90		1963-72
17	Jim Perry	1971	79	Dave Goltz	1972-79
17	Bert Blyleven		65	Joe Mays	1999-05
17	Bert Blyleven		63		1989-95
17	Bert Blyleven	1974	60	Scott Erickson	1990-95
17	Bert Blyleven	1988	57	3x, last Kyle Lohse	2001-06
17	Rich Robertson	1996			
	EARNED RUN AVERAGE -				ED RUN AVERAGE
2.45*	Allan Anderson	1988	2.67	Dean Chance	1967-69
2.46	Camilo Pascual	1963	3.03	Jim Merritt	1965-68
2.49	Dave Goltz		3.15		1963-72
2.52	Bert Blyleven		3.22		2000-07
2.53	Jim Merritt		3.28		1961-73
2.53	Dean Chance		3.28		
2.54	Jim Perry		3.31		1961-66
2.61*	Johan Santana		3.35		
2.62	Lee StangeRay Corbin		3.35 3.48		
	GAMES		100		- GAMES -
90*	Mike Marshall	1979	648		1993-03, 2008
83**	Eddie Guardado		490		
81	J.C. Romero		468		
79	Eddie Guardado		460		2004-11
79*	Matt Guerrier		420		2004-10, 14
78*	Bill Campbell		401		2005-16
77	Mike Trombley	1998	386	Juan Rincon	2001-08
77	Juan Rincon		378		1995-06
76	Bob Wells		376		
76	Matt Guerrier	2008	376		2004-10
42+	Jim Kaat	1965	422		MES STARTED
41+	Jim Kaat		377		1961-73
41+	Jim Perry		345		
40	Bert Blyleven		259		1982-89
39	Mudcat Grant		249		
39**	Dean Chance		215		1972-79
39	Dean Chance		180		
20	E D	1071	170	OI- DI	1001-00

175

165

Johan Santana.....

39 38

5x, last Bert Blyleven.....

STURY/RECORDS

TWINS ALL-TIME TOP TEN

PITCHING

		ASON

20 19* 19 19 19 19 18* 18* 17 16 	COMPLETE GAMES 19
20 19* 19 19 19 19 18* 18* 17 16 	Bert Blyleven. 19
19	Bert Blyleven
19 18* 18* 18* 117 16	Dave Goltz. 19 Camilo Pascual 19 Camilo Pascual 19 Dean Chance. 19 Bert Blyleven 19 2x, last Bert Blyleven. 19 SHUTOUTS Bert Blyleven. 19 Camilo Pascual 19 Mudcat Grant 19 Dean Chance. 19 Jim Kaat. 19 Camilo Pascual 19 Dean Chance. 19 Bert Blyleven. 19 Geoff Zahn 19 Sx, last Frank Viola 19 SAVES Joe Nathan 20 Eddie Guardado. 20 Joe Nathan 20 Jeff Reardon 19 Jeff Reardon 19
18* 18* 117 16 9+ 8**+ 6* 6 6 6 5 5 5 4 47 47 444 43 442 442 441	Camilo Pascual 19 Camilo Pascual 19 Dean Chance 19 Bert Blyleven 19 2x, last Bert Blyleven 19 SHUTOUTS Bert Blyleven 19 Camilo Pascual 19 Mudcat Grant 19 Dean Chance 19 Jim Kaat 19 Camilo Pascual 19 Dean Chance 19 Bert Blyleven 19 Geoff Zahn 19 5x, last Frank Viola 19 SAVES Joe Nathan 20 Eddie Guardado 20 Joe Nathan 20 Jeff Reardon 19 Rick Aguilera 19
18* 18* 117 116	Camilo Pascual 19 Dean Chance 19 Bert Blyleven 19 2x, last Bert Blyleven 19 SHUTOUTS Bert Blyleven 19 Camilo Pascual 19 Mudcat Crant 19 Dean Chance 19 Jim Kaat 19 Camilo Pascual 19 Bert Blyleven 19 Geoff Zahn 19 Sx, last Frank Viola 19 Saves Joe Nathan 20 Joe Nathan 20 Joe Nathan 20 Jeff Reardon 19 Fick Aguilera 19
18* 17 16 9+ 9+ 6* 6* 6 5**+ 5**+ 5* 5 5 5 5 4 4 44 43 42 42 41 41	Dean Chance. 19 Bert Blyleven. 19 2x, last Bert Blyleven. 19 2x, last Bert Blyleven. 19 SHUTOUTS Bert Blyleven. 19 Camilo Pascual 19 Mudcat Grant 19 Dean Chance. 19 Jim Kaat. 19 Camilo Pascual 19 Dean Chance. 19 Bert Blyleven. 19 Geoff Zahn 19 5x, last Frank Viola 19 SAVES Joe Nathan 20 Jeff Reardon 19 Rick Aguilera 19
17 16 9+ 8**+ 6* 6 5**+ 55 5 5 4 47 47 45* 443 42 42 42 41 41	Sert Blyleven
9+ 8**+ 66 65**+ 5**+ 55 4 47 447 443 42 42 441 41	SHUTOUTS
9+ 8**+ 6* 6 5**+ 5**+ 5 5 5 4 47 45* 44 43 42 42 42 41 41	SHUTOUTS
8**+ 6* 6 6 5**+ 5**+ 5 5 4 47 47 445* 444 43 42 441 41	Bert Blyleven
8**+ 6* 6 55**+ 55**+ 5 5 4 47 45* 444 43 42 441 41	Bert Blyleven
6* 6 5**+ 5**+ 5 5 4 47 45* 444 43 42 41 41	Mudcat Grant 19 Dean Chance 19 Jim Kaat 19 Camilo Pascual 19 Dean Chance 19 Bert Blyleven 19 Geoff Zahn 19 5x, last Frank Viola 19 SAVES Joe Nathan 20 Leddie Guardado 20 Joe Nathan 20 Joe Nathan 20 Joe Nathan 20 Joe Wathan 20 Joe Hathan 20 Joe Hathan 20 Joe Mathan 20 Jeff Reardon 19 Rick Aguilera 19
6 5**+ 5**+ 5 5 5 5 4 47 45* 44 43 42 42 41	Dean Chance. 19 Jim Kaat 19 Camilo Pascual 19 Dean Chance. 19 Bert Blyleven. 19 Geoff Zahn 19 5x, last Frank Viola 19 SAVES Joe Nathan 20 Eddie Guardado. 20 Joe Nathan 20 Joe Nathan 20 Jeff Reardon 19 Rick Aguilera 19
5**+ 5**+ 5 5 5 5 4 47 47 45* 44 43 42 42 41	Jim Kaat 19 Camilo Pascual 19 Dean Chance 19 Bert Blyleven 19 Geoff Zahn 19 Sx, last Frank Viola 19 SaVES Joe Nathan 20 Joe Nathan 20 Joe Nathan 20 Joe Nathan 20 Joe Rathan 20 Joe Rathan 20 Joe Rathan 20 Jeff Reardon 19
5**+ 5 5 5 5 4 47 45* 44 43 42 42 41	Camilo Pascual 19 Dean Chance 19 Bert Blyleven 19 Geoff Zahn 19 5x, last Frank Viola 19 SAVES Joe Nathan 20 Eddie Guardado 20 Joe Nathan 20 Joe Nathan 20 Joe Nathan 20 Joe Nathan 20 Joe Regulera 19 Rick Aguilera 19
5 5 5 4 47 45* 44 43 42 42 41	Dean Chance. 19 Bert Blyleven. 19 Geoff Zahn. 19 5x, last Frank Viola. 19 SAVES Joe Nathan. 20 Joe Rathan. 20 Jeff Reardon. 19 Rick Aguilera. 19
5 5 4 47 45* 44 43 42 42 41 41	19 19 19 19 19 19 19 19
5 4 47 45* 44 43 42 42 41 41	SAVES SAVE
47 45* 444 43 42 42 41 41	5x, last Frank Viola 19 SAVES Joe Nathan 20 Eddie Guardado 20 Joe Nathan 20 Joe Nathan 20 Jeff Reardon 19 Rick Aguilera 19
47 45* 44 43 42 42 41	SAVES
45* 44 43 42 42 41 41	Joe Nathan 20 Eddie Guardado. 20 Joe Nathan 20 Joe Nathan 20 Jeff Reardon 19 Rick Aguilera 19
45* 44 43 42 42 41 41	Joe Nathan 20 Eddie Guardado. 20 Joe Nathan 20 Joe Nathan 20 Jeff Reardon 19 Rick Aguilera 19
45* 44 43 42 42 41 41	Eddie Guardado. 20 Joe Nathan 20 Joe Nathan 20 Jeff Reardon 19 Rick Aguilera 19
44 43 42 42 41 41	Joe Nathan 20 Joe Nathan 20 Jeff Reardon 19 Rick Aguilera 19
43 42 42 41 41	Joe Nathan 20 Jeff Reardon 19 Rick Aguilera 19
42 42 41 41	Jeff Reardon19Rick Aguilera19
42 41 41	Rick Aguilera
41 41	Rick Aguilera 19
41	
	Eddie Guardado20
	Joe Nathan
	Rick Aguilera
= 100	INNINGS PITCHED
	Bert Blyleven
	Jim Kaat
	Dave Goltz
	Dean Chance 19
	Bert Blyleven
	Dean Chance
	Bert Blyleven
278.2	Jim Perry19
	Bert Blyleven19
275.2	Bert Blyleven
600	WALKS -
127	Jim Hughes
	Rich Robertson 19
107	Dave Boswell
	Jim Perry19
	Dick Woodson
	Bert Blyleven
100	Camilo Pascual
	Dave Boswell
	Camilo Pascual
97	2x, last Vic Albury
100	STRIKEOUTS -
	Johan Santana20
	Bert Blyleven
258	
258 249	Bert Blyleven
258 249 245+	Bert Blyleven
258 249 245+ 238+	Bert Blyleven 19 Johan Santana 20 Johan Santana 20
258 249 245+ 238+ 235	Bert Blyleven 19 Johan Santana 20 Johan Santana 20 Johan Santana 20
258 249 245+ 238+ 235 234	Bert Blyleven 19 Johan Santana 20 Johan Santana 20 Johan Santana 20 Johan Santana 20 Dean Chance 19
265* 258 249 245+ 238+ 235 234 233 228	Bert Blyleven 19 Johan Santana 20 Johan Santana 20 Johan Santana 20

CAREER

	CAREER	
	COMPLETE GAMES	
141	Bert Blyleven	1970-76, 85-8
133	Jim Kaat	1961-7
80	Dave Goltz	1972-7
72	Camilo Pascual	1961-6
61	Jim Perry	1963-7
54	Frank Viola	
37	Dave Boswell	
37	Brad Radke	
36	Mudcat Grant	
36	Geoff Zahn	
	SHUTOUTS -	
29 23	Bert Blyleven	
23 18	Jim Kaat	
	Camilo Pascual	
17	Jim Perry	
11	Dean Chance	
11	Dave Goltz	
10	Mudcat Grant	
10	Frank Viola	1982-8
10	Brad Radke	1995-0
7	Geoff Zahn	1977-8
7	Scott Erickson	1990-9
	SAVES	
260	Joe Nathan	
254	Rick Aguilera	
120	Glen Perkins	
116	Eddie Guardado	
108	Ron Davis	1982-8
104	Jeff Reardon	1987-8
88	Al Worthington	1964-6
76	Ron Perranoski	
54	Mike Marshall	
51	Bill Campbell	
0050.1	INNINGS PITCHED —	1001.7
2959.1	Jim Kaat	
2566.2	Bert Blyleven	
2451.0	Brad Radke	
1883.1	Jim Perry	
1772.2	Frank Viola	1982-8
1638.0	Dave Goltz	1972-7
1308.2	Johan Santana	2000-0
1284.2	Camilo Pascual	
1171.1	Kevin Tapani	1000 0
	Dave Desirell	1004 7
1036.1	Dave Boswell	1964-7
004	WALKS -	1001 7
694	Jim Kaat	
674	Bert Blyleven	
541	Jim Perry	
521	Frank Viola	
493	Dave Goltz	
460	Dave Boswell	1964-7
445	Brad Radke	1995-0
431	Camilo Pascual	
367	Scott Erickson	
364	Johan Santana	
	STRIKEOUTS -	1070 70 05
2005		19/0-76, 85-8
	Bert Blyleven	1001 7
1824	Jim Kaat	
1824 1467	Jim Kaat Brad Radke	1995-0
1824 1467 1381	Jim Kaat	1995-0
1824 1467 1381 1214	Jim Kaat	1995-0 2000-0 1982-8
1824 1467 1381 1214	Jim Kaat Brad Radke Johan Santana Frank Yiola Jim Perry	1995-0 2000-0 1982-8 1963-7
1824 1467 1381 1214	Jim Kaat Brad Radke Johan Santana Frank Viola Jim Perry Camilo Pascual	1995-0 2000-0 1982-8 1963-7 1961-6
1824 1467 1381 1214 1025	Jim Kaat Brad Radke Johan Santana Frank Yiola Jim Perry	1995-0 2000-0 1982-8 1963-7 1961-6
	Jim Kaat Brad Radke Johan Santana Frank Viola Jim Perry Camilo Pascual	

TWINS ALL-TIME TOP TEN

PITCHING

10000	HOME RUNS ALLOWED —	
50+	Bert Blyleven	1986
46	Bert Blyleven	1987
40**+	Brad Radke	1996
39+	Pedro Ramos	1961
39+	Jim Perry	1971
38+	Carlos Silva	2006
37	Frank Viola	1986
35+	Mike Smithson	1984
35	Eric Milton	2000
35	Eric Milton	
	WIN PERCENTAGE	
.800+	WIN PERCENTAGE	
.800+ .800+	Johan Santana (12-3)Francisco Liriano (12-3)	2003
.800+ .800+ .774+ .773*	WIN PERCENTAGE Johan Santana (12-3) Francisco Liriano (12-3) Frank Viola (24-7)	2003 2006 1988
.800+ .800+ .774+	WIN PERCENTAGE Johan Santana (12-3) Francisco Liriano (12-3) Frank Viola (24-7) Bill Campbell (17-5) Jim Perry (20-6)	
.800+ .800+ .774+ .773*	WIN PERCENTAGE Johan Santana (12-3) Francisco Liriano (12-3) Frank Viola (24-7) Bill Campbell (17-5)	
.800+ .800+ .774+ .773*	WIN PERCENTAGE Johan Santana (12-3) Francisco Liriano (12-3) Frank Viola (24-7) Bill Campbell (17-5) Jim Perry (20-6) Johan Santana (20-6) Kevin Slowey (10-3)	
.800+ .800+ .774+ .773* .769	WIN PERCENTAGE Johan Santana (12-3). Francisco Liriano (12-3). Frank Viola (24-7). Bill Campbell (17-5). Jim Perry (20-6) Johan Santana (20-6)	
.800+ .800+ .774+ .773* .769 .769	WIN PERCENTAGE Johan Santana (12-3) Francisco Liriano (12-3) Frank Viola (24-7) Bill Campbell (17-5) Jim Perry (20-6) Johan Santana (20-6) Kevin Slowey (10-3)	

SINGLE SEASON

	CAREER	
	HOME RUNS ALLOWE	D
326	Brad Radke	1995-06
270	Jim Kaat	1961-73
243	Bert Blyleven	1970-76, 85-88
213	Frank Viola	
166	Jim Perry	1963-72
149	Eric Milton	1998-03
144	Johan Santana	2000-07
128	Kyle Lohse	2001-06
127	Joe Mays	1999-05
123	Camilo Pascual	1961-66
123	Scott Baker	2005-12
-	WIN PERCENTAGE	
.717	Juan Berenguer (33-13)	
.679	Johan Santana (93-44)	2000-07
.611	Jesse Crain (33-21)	
.607	Camilo Pascual (88-57)	1961-66
.604	Bill Campbell (32-21)	1973-76
.588	Mudcat Grant (50-35)	1964-67
.587	Jim Perry (128-90)	
.583	Glen Perkins (35-25)	2006-16
.574	Kevin Slowey (39-29)	
.568	Scott Baker (63-48)	2005-12

+ led major leagues; * led league; ** tied for league lead **BOLD** indicates player still active with Twins **NOTE:** Career batting based on 2000 at-bats; season batting and pitching records based on qualifying players; career pitching records based on 500 innings pitched; career win percentage determined by at least 30 wins

(minimum 502 plate appearances)								
YEAR	PLAYER	AVERAGE	YEAR	PLAYER	AVERAGE	YEAR	PLAYER	AVERAGI
1961	Earl Battey	302	1980	John Castino		1998	Todd Walker	310
1962	_		1981			1999		
1963	Rich Rollins		1982	Kent Hrbek		2000	Matt Lawton	
1964	Tony Oliva	*.323	1983				Corey Koskie	30
1965	Tony Oliva	*.321	1984	Kent Hrbek	311	2001	Doug Mientkiewicz	30
1966	Tony Oliva			Mickey Hatcher			Cristian Guzman	30
967			1985	-		2002	Jacque Jones	30
1968			1986	Kirby Puckett	328	2003	A.J. Pierzynski	31
1969	Rod Carew	*.332	1987	Kirby Puckett			Jacque Jones	30
	Tony Oliva	309	1988	Kirby Puckett			Doug Mientkiewicz	30
1970	Tony Oliva			Kent Hrbek		2004		
	Cesar Toyar			Gary Gaetti		2005		
971	Tony Oliva	*.337	1989	Kirby Puckett		2006	Joe Mauer	+.34
	Cesar Tovar		1990				Justin Morneau	
	Rod Carew		1991	Kirby Puckett		2007		
1972	Rod Carew	*.318	1992	Kirby Puckett		2008	Joe Mauer	*.32
973	Rod Carew			Shane Mack			Justin Morneau	
974	Rod Carew			Brian Harper		2009	Joe Mauer	
975	Rod Carew		1993	Brian Harper			Denard Span	
	Steve Braun		1994	Kirby Puckett			Jason Kubel	
976	Rod Carew			Chuck Knoblauch		2010	Joe Mauer	
	Lyman Bostock		1995	Chuck Knoblauch		2011		
977	Rod Carew		1000	Kirby Puckett		2012	Joe Mauer	31
	Lyman Bostock		1996	Chuck Knoblauch		2013	Joe Mauer	
	Larry Hisle		2000	Paul Molitor		2014		
978	Rod Carew			Marty Cordova		2015		
1979	Ken Landreaux		1997	Paul Molitor		2016		

ISTORY/RECORDS

TWINS ROOKIE ALL-TIME TOP TEN

BATTING

323*	Tony Oliva	1964	161	Tony Oliva
319	Danny Santana	2014	159	Bernie Allen
301	Kent Hrbek	1982	159	Rich Rollins
298	Rich Rollins	1962	157	Tim Teufel
296	Kirby Puckett	1984	156	Jimmie Hall
294	Denard Span	2008	156	Steve Lombardozzi
292	Rod Carew	1967	153	Bobby Randall
285	John Castino	1979	153	Luis Rivas
282	Lyman Bostock		151	Chuck Knoblauch
281	Chuck Knoblauch		149	Butch Wynegar
SHIP	AT-BATS -		(A)	
672	Tony Oliva	1964	109*	Tony Oliva
624	Rich Rollins		96	Rich Rollins
573	Bernie Allen		88	Jimmie Hall
568	Tim Teufel	1984	82	Kent Hrbek
565	Chuck Knoblauch		81	Marty Cordova
563	Luis Rivas		79	Bernie Allen
557	Kirby Puckett		78	Chuck Knoblauch
534	Butch Wynegar		77	Tom Brunansky
532	Kent Hrbek		76	Tim Teufel
514	Rod Carew		72	Dan Ford
100	HITS —	III CONTRACTOR		DO
217*	Tony Oliva	1964	43*	Tony Oliva
186	Rich Rollins		30	Tom Brunansky
65	Kirby Puckett		30	Tim Teufel
160	Kent Hrbek		27	Bernie Allen
59	Chuck Knoblauch		27	Marty Cordova
54	Bernie Allen		25	Zoilo Versalles
150	Rod Carew		25	Gary Gaetti
150	Luis Rivas		24	Chuck Knoblauch
149	Tim Teufel		24	Jacque Jones
143	Zoilo Versalles		23	2x, last Dustan Mohr
	HOME RUNS	<u> </u>		RUNS
33	Jimmie Hall	1963	96	Rich Rollins
32	Tony Oliva		94	Tony Oliva
25	Gary Gaetti		92	Kent Hrbek
24	Marty Cordova		84	Gary Gaetti
23	Kent Hrbek		84	Marty Cordova
22	Bobby Darwin		80	Jimmie Hall
20	Tom Brunansky		80	Bobby Darwin
18	Miguel Sano		69	Butch Wynegar
17	Max Kepler		64	Bernie Allen
16	Rich Rollins		63	Max Kepler
	WALKS	terminal production		STOLI
79	Butch Wynegar		34	Ben Revere
76	Tim Teufel	1984	31	Luis Rivas
75	Rich Rollins		25	Willie Norwood
71	Tom Brunansky		25	Chuck Knoblauch
63	Jimmie Hall		21	Darin Mastroianni
62	Bernie Allen		20	Marty Cordova
59	Chuck Knoblauch		20	Danny Santana
54	Kent Hrbek		18	Denard Span
54	Bobby Mitchell		16	Cesar Tovar
53	Miguel Sano		16	Zoilo Versalles
	•			

2000	GAMES	
161	Tony Oliva	
159	Bernie Allen	
159	Rich Rollins	
157	Tim Teufel	
156	Jimmie Hall	
156	Steve Lombardozzi	
153	Bobby Randall	
153	Luis Rivas	
151	Chuck Knoblauch	
149	Butch Wynegar	
	RUNS	
109*	Tony Oliva	
96	Rich Rollins	
88	Jimmie Hall	
82	Kent Hrbek	
81	Marty Cordova	
79	Bernie Allen	
78	Chuck Knoblauch	
77	Tom Brunansky	
76	Tim Teufel	
72	Dan Ford	1975
43*	Tony Oliva	196/
30	Tom Brunansky	
30	Tim Teufel	
27	Bernie Allen	
27	Marty Cordova	
25	Zoilo Versalles	
25	Gary Gaetti	
24	Chuck Knoblauch	
24	Jacque Jones	
23	2x, last Dustan Mohr	
	RUNS BATTED IN -	
96	Rich Rollins	1962
94	Tony Oliva	
92	Kent Hrbek	
84	Gary Gaetti	
84	Marty Cordova	
80	Jimmie Hall	
80	Bobby Darwin	
69	Butch Wynegar	
64	Bernie Allen	
63	Max Kepler	
34	Ben Revere	2011
31	Luis Rivas	
25	Willie Norwood	
25	Chuck Knoblauch	
21	Darin Mastroianni	
20		
20	Marty Cordova	
18	Denard Span	
16	Cesar Tovar	
10	Zoile Verselles	1900

NOTE: Batting average based on at-least 400 plate appearances



...that in 1964 outfielder Tony Oliva earned American League Rookie of the Year honors with a .323 batting average. At the time, it was the highest league-leading average by a rookie in A.L. history. Since then, just four players have posted higher averages for an American League rookie, Fred Lynn (.331) in 1975, Kevin Seitzer (.323) in 1987, lehiro Suzuki (.350) in 2001 and Mike Trout (.326) in 2012.

^{* -} Led all American League hitters

TWINS ROOKIE ALL-TIME TOP TEN

PITCHING

		FIII	пич		
000	WINS -		100	GAMES STARTED -	
16	Jim Hughes	1975	37	Paul Thormodsgard	1977
14	Roger Erickson	1978	37	Roger Erickson	1978
12	Kevin Tapani	1990	34	Jim Hughes	1975
12	Mark Redman		33	Nick Blackburn	
12	Jesse Crain	2005	32	Eric Milton	1998
12	Francisco Liriano		28	Kevin Tapani	
12	Glen Perkins		28	Brad Radke	
12	Scott Diamond		27	Scott Diamond	
11	Paul Thormodsgard		26	Glen Perkins	
11	Brad Radke		26	Les Straker	
11	Nick Blackburn	2008	20	Les Stianei	1307
11	LOSSES —	2006	1.000		
1450			10 th 10 th 10 th	SAVES	
15	Paul Thormodsgard		23	Doug Corbett	
14	Jim Hughes		7	Bill Campbell	
14	Brad Radke		4	Garry Roggenburk	
14	Eric Milton		4	Pete Cimino	
13	Roger Erickson	1978	4	Dan Naulty	1996
13	Terry Felton	1982	3	Lee Stange	1962
12	Rick Lysander	1983	3	Ray Corbin	1971
11	Ray Corbin	1971	3	Jim Strickland	1972
11	Joe Mays	1999	3	Tom Johnson	1975
11	Nick Blackburn		3	Terry Felton	
			3	Rick Lysander	
1.00	EARNED RUN AVERAGE*	1000	005.0	INNINGS PITCHED -	1070
1.98	Doug Corbett		265.2	Roger Erickson	
2.16	Garry Roggenburk		249.2	Jim Hughes	
2.16	Francisco Liriano		218.0	Paul Thormodsgard	
2.34	Jose Mijares	2009	193.1	Nick Blackburn	
2.67	Dave Goltz	1972	184.1	Gary Serum	1978
2.71	Jesse Crain	2005	181.0	Brad Radke	1995
2.87	Scott Erickson	1990	173.0	Scott Diamond	2012
2.92	Pete Cimino	1966	172.1	Eric Milton	1998
3.10	Tyler Duffey		171.0	Joe Mays	
3.14	Rill Camphell	1973	164.0	2x, last Vic Albury	
30	GAMES -			WALKS —	7.30%
75	Jesse Crain		127	Jim Hughes	1975
73	Doug Corbett		80	Vic Albury	
71	Jose Mijares		79	Roger Erickson	
61			76		
	Rick Lysander			Terry Felton	
60	Len Whitehouse		70	Ray Corbin	
60	Gary Wayne		70	Eric Milton	
57	Taylor Rogers		67	Joe Mays	
52	Ray Corbin	1971	65	Paul Thormodsgard	1977
49	Dan Naulty	1996	63	Pete Redfern	1976
49	Joe Mays	1999	59	Les Straker	1987
49	Ryan Pressly				
49	Caleb Thielbar				
	COMPLETE GAMES -			STRIKEOUTS -	
14	Roger Erickson		144	Francisco Liriano	
12	Jim Hughes	1975	135	Bert Blyleven	1970
8	Paul Thormodsgard	1977	130	Jim Hughes	1975
6	Gary Serum	1978	121	Roger Erickson	
5	Tom Hall		117	Mark Redman	
5	Bert Blyleven		115	Joe Mays	
4	Vic Albury		107	Eric Milton	
3	Joe Bonikowski		101	Kevin Tapani	
3	Al Williams		96	Gerry Arrigo	
3	Frank Viola		96	Nick Blackburn	
3	FI dlik vivid	1962	90	NICK DIACKDUIII	2008

^{* -} Earned run average based on at-least 50.0 innings pitched



...that the Twins best homestand ever took place during the 1991 season. The team went 10-0 from June 3-13 against Baltimore (3-0), Cleveland (4-0) and New York (3-0). The franchise's best road trip resulted in 7 wins in 8 tries, accomplished twice. The first was a New York, Milwaukee and Boston trip, April 28 to May 7, 1972 and the second coming 30 years later on a Cleveland, Detroit and Chicago trip from July 17-July 24, 2002. The Twins have had two trips over the years on which they've won 10 games, however.

They were 10-7 between July 23 and August 8, 1963 and 10-6 from August 14-27, 1967.

TWINS MONTHLY RECORDS

1961	MARCH	APRIL	MAY	JUNE	JULY	AUGUST	SEPTEMBER	OCTOBER
1901		9-6	10-18	10-21	16-11	12-18	13-15	0-1
1962	_	9-9	18-12	15-15	15-11	19-13	15-11	_
1963		9-10	14-12	20-10	14-17	18-10	16-11	
1964	_	7-6	17-13	15-16	11-18	16-13	12-14	1-3
1965		8-3	19-12	16-13	22-9	19-13	17-9	1-1
1966	_	4-6	16-15	15-17	16-14	21-11	16-9	1-1
1967		5-10	15-12	16-12	17-13	21-11	17-12	0-1
1968	_	11-6	13-15	14-14	10-19	18-17	13-12	_
1969	-	13-7	12-12	16-14	23-7	15-12	17-12	1-1
1970	_	12-6	19-7	14-12	17-11	14-18	21-10	1-0
1971		9-12	16-12	13-15	9-17	13-15	14-15	2-2
1972	_	8-3	15-9	12-17	12-16	14-15	14-15	2-2
1973	(US) - US	9-8	16-11	14-14	14-17	11-19	17-12	
1974	_	9-11	11-12	12-19	18-12	15-14	16-11	1-1
1975		6-10	17-9	10-20	12-21	18-10	13-13	-
1976	_	5-9	16-12	12-18	18-11	13-19	18-8	3-0
1977	5 100 <u>III</u> 0 1 H 0	13-9	16-8	13-15	17-14	16-13	7-18	2-0
1978	_	8-16	11-12	11-13	15-15	13-19	15-13	0-1
1979		13-7	14-12	12-15	16-14	14-16	13-16	
1980	_	10-10	8-19	13-13	16-12	10-21	17-7	3-2
1981		6-12	8-20	3-7		9-13	14-14	1-2
1982	_	9-13	3-26	8-17	14-13	13-15	12-16	1-2
1983	100	11-11	11-17	9-18	12-15	14-15	12-15	1-1
1984		11-13	13-12	13-14	17-10	15-16	12-16	_
1985		11-9	10-16	12-13	13-15	12-16	16-14	3-2
1986		8-13	11-16	14-13	10-16	12-17	13-14	3-2
1987	_	12-9	14-14	17-11	13-14	13-15	16-11	0-3
1988		8-13	17-10	17-10	15-12	17-13	15-13	2-0
1989		10-12	13-15	17-12	11-14	17-12	12-16	0-1
1990		7-12	21-7	7-21	15-14	9-19	13-14	2-1
1991		9-11	14-14	22-6	16-10	17-12	15-10	2-4
1992		9-12	18-8	18-11	16-11	12-17	14-12	3-1
1993		8-14	12-13	12-15	11-16	13-17	14-14	1-2
1994		9-16	16-8	15-12	7-20	6-4		_
1995		2-3	8-20	7-19	13-14	12-16	14-15	0-1
1996	IIII	13-12	10-16	15-13	13-14	16-14	11-15	
1997		11-15	12-16	12-13	13-14	8-20	12-16	10 61 3 <u>44</u>
1998		11-16	13-13	14-14	13-13	9-20	10-16	
1999		9-14	9-18	11-15	15-11	12-16	7-21	0-2
2000		11-15	13-14	12-16	12-15	11-14	10-18	0-1
2001		18-6	16-11	14-14	12-15	11-18	10-11	4-2
2002		16-11	15-13	15-12	19-7	15-14	14-10	4.2
2003	1-0	11-14	19-9	12-15	10-16	18-11	19-7	
2004		15-7	12-16	14-12	17-10	15-13	17-11	2-1
2005	000000000000000000000000000000000000000	15-8	14-13	13-13	12-16	16-13	11-16	2-0
2006		9-15	15-13	19-7	18-8	16-12	18-11	1-0
2007	1000	14-11	13-14	15-12	13-14	13-16	11-16	1-0
	1-0	12-14			15-14	17-12	11-15	have wifeen
2008 2009	1-0	11-11	15-13 14-16	17-11 15-12	12-12	14-14	16-11	5-0
		15-8		12-15	15-11	18-10	17-10	1-2
2010		9-17	16-12	12-15 17-9		7-21	6-20	1-2
2011	10 E - SW		8-19		16-13			0.2
2012		6-16	12-16	14-13	12-14	9-19	13-15	0-3
2013	0.1	11-12	12-17	13-13	9-17	13-17	8-20	
2014	0-1	12-11	13-16	12-16	11-15	11-18	11-15	1.0
2015	-	10-12	20-7	11-17	12-13	14-14	15-13	1-3
2016	2	7-17	8-19	10-17	15-11	9-20	8-19	2-0 53
Won Lost	1	553	761	751	775	773	748	53
		599	761 .500	781 .490	742 .511	.479	743 .502	.515

DID YOU Know?

...that Roy Smalley, Chili Davis, Ryan Doumit and Kennys Vargas are the only three Twins ever to hit home runs from both sides of the plate in the same game. Smalley connected left-handed in the third inning off Boston's Rob Woodward and right-handed in the seventh off Joe Sambito May 30, 1986 in the Metrodome. Davis hit his first right-handed in the sixth inning off Kansas City's Chris Haney and left-handed in the eighth off Steve Shifflett October 2, 1992 at Kauffman Stadium. Doumit hit his first left-handed in the second inning off Kansas City's Jeremy Guthrie and right-handed in the sixth inning off Tim Collins July 22, 2012 at Kauffman Stadium. Vargas hit his first left-handed in the second inning off Houston's Doug Fister and his second in the eighth inning right-handed off Tony Sipp.

TWINS RECORD BY DATE

MARCH (2-1) / APRIL (553-599)

MAY	(761-761)
IVITAL	(101 101)

	31	1	2	3	4	5
	2-1	3-4	3-5	9-4	4-10	13-10
6	7	8	9	10	11*	12
15-16	16-14	16-16	15-27	21-22	21-21	24-19
13	14	15	16	17	18	19
14-30	24-20	18-28	25-19	23-24	24-25	20-24
20	21	22	23	24	25	26
23-23	27-18	24-24	16-25	20-27	27-23	24-21
27 25-22	28 17-30	29* 19-26	30 24-23			

				1 26-22	2 23-20	3 22-26
4	5	6	7	8	9	10
27-23	23-21	23-26	26-23	27-24	27-20	20-27
11	12	13	14	15	16	17
16-28	27-18	26-21	23-29	26-26	22-27	27-24
18	19	20	21	22	23	24
25-21	29-26	21-31	21-30	22-27	18-28	22-25
25	26	27	28	29	30	31
29-24	26-22	28-23	30-20	25-24	29-26	25-29

JUNE (751-781)

JULY (775-742)

1	2	3	4	5	6	7
21-27	22-30	23-26	26-25	18-32	29-20	28-21
8	9	10	11	12	13	14
28-25	19-33	25-27	23-23	26-22	23-27	31-21
15	16	17	18	19	20	21*
23-28	27-25	23-30	25-23	27-22	24-27	18-33
22*	23	24	25	26	27	28
25-28	26-25	33-25	20-30	34-19	25-31	29-23
29 23-30	30 30-21					

JULI (110 174)										
		1 30-23	2 30-26	3 29-26	4 29-33	5 32-22				
6	7	8	9	10	11	12				
25-24	19-35	20-26	19-24	22-16	22-17	16-17				
13	14	15	16	17	18	19				
21-15	17-20	22-21	19-26	25-25	22-32	30-27				
20	21	22	23	24	25*	26				
26-23	33-22	25-25	26-27	26-25	28-21	28-24				
27 31-20	28 31-23	29 23-26	30 26-25	31 23-26						

AUGUST (773-840)

SEPTEMBER (748-743) / OCTOBER (53-50)

1	2	3	4	5	6	7
26-27	23-31	34-18	26-30	23-33	25-29	26-31
8	9	10	11	12	13	14
29-23	21-27	23-26	23-29	27-27	26-27	22-29
15	16	17	18	19	20	21
33-23	25-21	24-27	23-30	26-30	23-31	22-24
22*	23	24	25	26	27	28
23-25	24-32	25-26	24-25	23-28	26-28	23-25
29 26-29	30 19-28	31 30-19				

			1 32-21	2 29-24	3 29-25	4 22-31
5*	6	7	8	9	10	11
22-28	21-30	31-20	21-26	30-21	29-22	28-25
12	13	14	15	16	17	18
15-33	25-25	26-26	27-26	30-19	24-25	25-27
19	20	21	22	23	24	25
24-25	27-21	23-28	30-20	30-15	24-21	26-28
26	27	28	29	30	1	2
19-25	20-29	22-28	18-26	18-24	16-15	17-13
3* 8-12	4 5-7	5 3-2	6 3-1	7 1-0		

* denotes a tie is excluded

TWINS HOME & ROAD RECORDS

	HO	ME				RO	AD	
WON	LOST	TIED	PCT.	YEAR	PCT.	WON	LOST	TIED
36	44	1	.450	1961	.425	34	46	0
45	36	1	.556	1962	.568	46	35	0
48	33	0	.593	1963	.538	43	37	0
40	41	1	.494	1964	.481	39	42	0
51	30	0	.630	1965	.630	51	30	0
49	32	0	.605	1966	.494	40	41	0
52	29 40	0	.642	1967	.481	39	42	2
41 57	24	0	.506 .704	1968 1969	.469 .494	38 40	43 41	0
51	30	0	.630	1970	.580	47	34	0
37	42	0 0 0 0	.468	1971	.457	37	44	0
42	32	0	.568	1972	.438	35	45	0
37	44	0	.457	1973	.543	44	37	ő
48	33	1	.593	1974	.420	34	47	0
39	43	Ō	.476	1975	.481	37	40	0
44	37	0	.543	1976	.506	41	40	0
48	32	0	.600	1977	.444	36	45	0
38	43	0	.469	1978	.432	35	46	0
39	42	0	.481	1979	.531	43	38	0
44	36	0	.550	1980	.407	33	48	0
24	36	1	.400	1981	.347	17	32	0
37	44	0	.457	1982	.284	23	58	0
37	44	0	.457	1983	.407	33	48	0
47	34	0	.580	1984	.420	34	47	0
49	35	- 0	.583	1985	.359	28	50	0
43	38	0	.531	1986	.346	28	53	0
56	25	0	.691	1987	.358	29	52	0
47	34	0	.580	1988	.543	44	37	0
45	36	0	.556	1989	.432	35	46	0
41	40	0	.506	1990	.407	33	48	0
51	30	0	.630	1991	.543	44	37	0
48	33	0	.593	1992	.519	42	39	0
36	45	0	.444	1993	.432	35	46	0
32	27	0	.542	1994	.389	21	33	0
29	43	0	.403	1995	.375	27	45	0
39	43	0	.476	1996	.488	39	41	0
35	46	0	.432	1997	.407	33	48	0
35	46	0	.432	1998	.432	35	46	0
31	50	0	.383	1999	.405	32	47	1
36	45	0	.444	2000	.407	33	48	0
47	34	0	.580	2001	.469	38	43	0
54	27	0	.667	2002	.500	40	40	0
48	33	0	.593	2003	.519	42	39	0
49	32	0	.605	2004	.531	43	38	0
45	36	0	.556	2005	.469	38	43	0
54	27	0	.667	2006	.519	42	39	0
41	40	0	.506	2007	.469	38	43	0
53	28 33	0	.654	2008	.427	35 38	47	0
49 53	33 28	0	.598	2009	.469 .506	38 41	43 40	0
		0	.654	2010			40 51	-
33 31	48 50	0	.407	2011	.370	30 35		0
32	49	0	.383 .395	2012 2013	.432 .420	35 34	46 47	0
35	49	0	.432	2014	.420	35	46	0
46	35	0	.432	2014	.452	37	40	0
30	51	0	.370	2016	.358	29	52	0
2.384	2.094	5	.532	TOTALS	.456	2.032	2.423	3

		TWINS LONGE
PLAYER	AT-BATS	DATES
Dean Chance, p	53	April 9-July 28, 1967
Butch Wynegar, c	39	September 4-24, 1978
Jerry Zimmerman, c	37	May 25-June 11, 1967
Dick Stigman, p	35	August 12, 1962-April 23, 1963
Charlie Manuel, of	35	July 20-September 28, 1969
Bobby Mitchell, of	33	April 25-May 11, 1982
Gene Larkin, 1b	33	September 16-29, 1988
Greg Gagne, ss	32	June 19-July 4, 1991
Bob Miller, p		
	31	August 24-September 25, 1988
Oswaldo Arcia, of	31	June 11-22, 2014
Glenn Adams, of	30	April 11-25, 1978

EST HIT-LESS	STREAKS		
PLAYE	R	AT-BATS	DATES
Randy	Bush, of	30	August 16-September 4, 1984
Greg G	agne, ss	30	August 30-September 12, 1987
Zoilo Ve	ersalles, ss	29	August 24-September 10, 1966
Marty (Cordova, of	29	August 31-September 12, 1998
Larry H	isle, of	28	May 29-June 9, 1973
Roy Sm	alley, ss	28	August 26-September 6, 1977
Danny '	Valencia, 3b	28	
Rich Be	ecker. of	27	April 6-30, 1996
Pedro N	Munoz. of	27	July 28-August 13, 1993
Michae	Rvan. of	27	July 17-August 13, 2005
		27	

TWINS CAREER BATTING (1,500-OR-MORE AT-BATS)

	YEARS	AVG	G 400	AB	R	H 200	2B	3B	HR	RBI	BB	<u>S0</u>
Bernie Allen	1962-66	.246	492	1595	195	392	75	10	32	163	165	212
Bob Allison	1961-70	.254	1236	3926	648	999	167	41	211	642	641	842
Earl Battey	1961-67	.278	853	2762	297	768	115	10	76	350	328	315
Steve Braun	1971-76	.284	751	2429	333	689	103	14	35	273	356	285
Tom Brunansky	1982-88	.250	916 537	3313 1641	450 194	829 428	154 76	13 10	163 22	469 156	394 117	589 227
Steve Brye	1970-76		1219	3045	388	428 763			96	409	348	505
Randy Bush	1982-93	.251					154	26				
Leo Cardenas	1969-71 1967-78	.263	473 1635	1720 6235	193 950	453 2085	83 305	12 90	39 74	210 733	159 613	266 716
Rod Carew	2006-12	.250	515		210		72		11	147	121	225
Alexi Casilla John Castino	1979-84	.278	666	1580 2320	293	395 646	86	14 34	41	249	177	298
Ron Coomer	1995-00	.278	676	2320	283	667	121	7	77	364	132	317
Marty Cordova	1995-99	.277	628	2322	336	643	139	14	79	385	233	498
Mike Cubbage	1976-80	.266	555	1681	195	447	66	18	29	226	181	193
Michael Cuddyer	2001-11	.272	1139	4072	606	1106	239	35	141	580	411	805
Bobby Darwin	1972-75	.257	490	1817	210	467	59	11	70	282	139	453
Brian Dozier	2012-16	.246	699	2715	422	668	151	15	117	346	278	593
Dan Ford	1975-78	.272	570	1999	303	543	106	25	57	287	155	364
Lew Ford	2003-07	.272	494	1514	228	412	80	10	32	172	147	236
Gary Gaetti	1981-90	.256	1361	4989	646	1276	252	25	201	758	358	877
Greg Gagne	1983-92	.249	1140	3386	452	844	183	35	69	335	188	676
Dan Gladden	1987-91	.268	645	2470	358	661	117	26	38	238	169	326
Lenny Green	1961-64	.268	485	1514	233	406	71	11	27	140	204	113
Cristian Guzman	1999-04	.266	841	3277	458	871	142	61	39	289	166	491
Jimmie Hall	1963-66	.269	573	1885	282	507	73	16	98	288	191	358
Brian Harper	1988-93	.306	730	2503	283	767	156	6	48	346	111	128
Mickey Hatcher	1981-86	.284	672	2366	256	671	127	15	26	260	109	158
Larry Hisle	1973-77	.286	662	2437	369	697	109	23	87	409	251	478
Denny Hocking	1993-03	.252	876	2204	273	556	109	17	25	215	188	412
Kent Hrbek	1981-94	.282	1747	6192	903	1749	312	18	293	1086	838	798
Torii Hunter	1997-07, 15	.268	1373	5013	739	1343	281	26	214	792	354	975
Jacque Jones	1999-05	.279	976	3492	492	974	189	15	132	476	231	737
Harmon Killebrew	1961-74	.260	1939	6593	1047	1713	232	21	475	1325	1321	1314
Chuck Knoblauch	1991-97	.304	1013	3939	713	1197	210	51	43	391	513	453
Corey Koskie	1998-04	.280	816	2788	438	781	180	13	101	437	385	647
Jason Kubel	2004-11, 14	.269	798	2715	346	729	148	14	105	442	269	591
Gene Larkin	1987-93	.266	758	2321	275	618	131	12	32	266	268	278
Tim Laudner	1981-89	.225	734	2038	221	458	97	5	77	263	190	553
Matt Lawton	1995-01	.277	771	2672	423	739	163	13	72	384	408	335
Shane Mack	1990-94	.309	633	2161	351	668	119	24	67	315	200	381
Joe Mauer	2004-16	.308	1590	5919	885	1826	365	28	130	804	822	865
Pat Meares	1993-98	.265	742	2464	304	653	120	21	41	303	95	432
Doug Mientkiewicz	1998-04	.275	643	2147	273	590	146	6	43	266	300	308
Don Mincher	1961-66	.244	590	1511	220	369	73	9	90	265	220	278
George Mitterwald	1966-73	.239	514	1578	156	377	53	4	50	176	141	391
Paul Molitor	1996-98	.312	422	1700	237	530	102	17	23	271	146	186
Justin Morneau	2003-13	.278	1278	4749	669	1318	289	16	221	860	501	839
Pedro Munoz	1990-95	.275	483	1587	186	436	70	8	61	234	91	387
Al Newman	1987-91	.231	618	1647	209	380	59	7	0	135	178	162
Tony Oliva	1962-76	.304	1676	6301	870	1917	329	48	220	947	448	645
Trevor Plouffe	2010-16	.247	723	2638	332	651	148	10	96	357	218	582
Kirby Puckett	1984-95	.318	1783	7244	1071	2304	414	57	207	1085	450	965
Nick Punto	2004-10	.248	747	2365	311	587	102	21	12	194	271	440
Rich Reese	1964-73	.260	807	1918	238	498	72	17	50	241	151	253
Luis Rivas	2000-05	.262	565	1884	258	493	86	26	30	177	113	289
Rich Rollins	1961-68	.272	888	3048	395	830	117	20	71	369	253	382
Roy Smalley	1976-82, 85-87	.262	1148	3997	551	1046	184	21	110	485	549	606
Denard Span	2008-12	.284	589	2354	360	669	105	36	23	230	254	321
Danny Thompson	1970-76	.251	630	2022	177	508	67	11	14	181	107	216
Cesar Tovar	1965-72	.281	1090	4142	646	1164	193	45	38	319	299	307
Ted Uhlaender	1965-69	.262	543	1846	226	483	70	16	23	186	112	178
Zoilo Versalles	1961-67	.252	1065	4148	564	1046	188	56	86	401	251	606
Gary Ward	1979-83	.285	417	1543	216	439	80	20	51	219	115	260
Rob Wilfong	1977-82	.262	554	1591	210	417	59	15	22	152	135	224
TOD THITOING			201	0710	000	207			37	205	250	050
Butch Wynegar	1976-82	.254	794	2746	325	697	112	9	3/	325	358	259



...that Harmon Killebrew is the only Twin to lead the American League in home runs. "Killer" led the league in 1962, 63, 64, 67 and 69.

TWINS CAREER PITCHING (400-OR-MORE INNINGS PITCHED)

PLAYER	YEARS	ERA	W	1	IP COALS	H	R	ER	BB	<u>S0</u>
Rick Aguilera	1989-99	3.50	40	47	694.0	641	298	270	179	586
Allan Anderson	1986-91	4.11	49	54	818.2	901	424	374	211	339
Scott Baker	2005-12	4.15	63	48	958.0	987	456	442	224	770
Juan Berenguer	1987-90	3.70	33	13	418.1	355	182	172	213	379
Nick Blackburn	2007-12	4.85	43	55	818.2	1003	490	441	202	388
Bert Blyleven	1970-76, 85-88	3.28	149	138	2566.2	2369	1044	934	674	2035
Dave Boswell	1964-70	3.49	67	54	1036.1	823	443	402	460	865
John Butcher	1984-86	4.48	24	28	502.2	563	273	250	120	204
Bill Campbell	1973-76	3.13	32	21	460.2	417	178	160	183	322
Bobby Castillo	1982-84	3.98	23	24	402.1	378	194	178	169	220
Dean Chance	1967-69	2.67	41	34	664.0	544	244	197	166	504
Ray Corbin	1971-75	3.84	36	38	652.1	638	325	278	261	348
Joe Decker	1973-76	4.09	29	34	503.1	486	254	229	272	310
Brian Duensing	2009-15	4.13	41	37	649.1	691	324	298	208	428
Roger Erickson	1978-82	4.10	31	47	712.0	769	375	324	226	321
Scott Erickson	1990-95	4.22	61	60	979.1	1035	509	459	367	527
Kyle Gibson	2013-16	4.59	32	38	572.1	608	306	292	197	385
Dave Goltz	1972-79	3.48	96	79	1638.0	1654	729	634	493	887
Jim Grant	1964-67	3.35	50	35	780.2	783	340	291	163	377
Eddie Guardado	1993-03, 08	4.53	37	49	704.2	674	368	355	270	610
Matt Guerrier	2004-10, 14	3.40	19	26	500.0	470	204	189	157	322
Mark Guthrie	1989-95	4.19	29	27	489.2	527	252	228	174	388
Tom Hall	1968-71	3.00	25	21	455.1	354	178	152	186	431
LaTroy Hawkins	1995-03	5.05	44	57	818.0	956	497	459	290	532
Jim Hughes	1974-77	4.30	25	30	441.1	443	241	211	205	226
Phil Hughes	2014-16	4.18	28	26	424.0	481	204	197	45	314
Darrell Jackson	1978-82	4.38	20	27	411.0	425	219	200	186	229
Jim Kaat	1961-73	3.28	189	152	2959.1	2927	1295	1080	694	1824
Jerry Koosman	1979-81	3.77	39	35	601.1	618	276	252	186	361
Jack Kralick	1961-63	3.74	26	26	510.1	524	238	212	133	289
Francisco Liriano	2005-12	4.33	50	52	783.1	727	400	377	324	788
Kyle Lohse	2001-06	4.88	51	57	908.1	1025	522	493	289	561
Joe Mays	1999-05	4.85	48	65	946.1	1052	545	510	303	487
Jim Merritt	1965-68	3.03	37	41	686.2	583	260	231	135	527
Eric Milton	1998-03	4.76	57	51	987.1	1000	557	522	269	715
Joe Nathan	2004-11	2.16	24	13	463.1	309	118	111	134	561
Camilo Pascual	1961-66	3.31	88	57	1284.2	1130	541	472	431	994
Carl Pavano	2009-12	4.32	33	33	579.2	654	303	278	101	311
Glen Perkins	2006-16	3.83	35	25	618.2	638	284	263	153	502
Jim Perry	1963-72	3.15	128	90	1883.1	1711	736	659	541	1025
Brad Radke	1995-06	4.22	148	139	2451.0	2643	1233	1150	445	1467
Pete Redfern	1976-82	4.54	42	48	714.0	764	409	360	306	426
Juan Rincon	2001-08	3.69	30	26	441.0	414	208	181	182	412
Frank Rodriguez	1995-98	5.20	25	32	509.1	546	333	294	215	282
J.C. Romero	1999-05	4.35	25	20	407.2	395	215	197	209	336
Johan Santana	2000-07	3.22	93	44	1308.2	1068	500	468	364	1381
Ken Schrom	1983-85	4.34	29	31	494.0	516	262	238	180	203
Carlos Silva	2004-07	4.42	47	45	773.2	942	412	380	112	306
Kevin Slowey	2007-11	4.66	39	29	532.2	606	287	276	84	395
Mike Smithson	1984-87	4.46	47	48	816.0	870	446	404	227	438
Dick Stigman	1962-65	3.69	37	37	643.2	551	278	264	248	538
Anthony Swarzak	2009-14	4.48	16	24	439.2	482	234	219	127	267
Kevin Tapani	1989-95	4.06	75	63	1171.1	1228	565	528	255	724
Mike Trombley	1992-02	4.53	30	34	645.2	668	353	325	244	528
Frank Viola	1982-89	3.86	112	93	1772.2	1775	842	760	521	1214
Al Williams	1980-84	4.24	35	38	642.2	670	330	303	227	262
Dick Woodson	1969-74	3.35	33	30	561.0	488	244	209	241	303
Al Worthington	1964-69	2.62	37	31	473.1	379	162	138	186	399
Geoff Zahn	1977-80	3.90	53	53	852.0	948	429	369	254	348
— bold indicates player		3.30	33	33	032.0	340	423	303	234	

FORMER PLAYERS WHO PLAYED ENTIRE CAREER WITH TWINS

(MINIMUM OF 10 YEARS PLAYED)

Bob Allison	1961-70	Tony Oliva	1962-76
Randy Bush	1982-93	Kirby Puckett	1984-95
Kent Hrbek	1981-94	Brad Radke	1995-2006

BATTING DATA - TWINS YEARLY LEADERS

	AVEDAGE		HOME DUNC		DUNC DATTED IN	
1001	AVERAGE	200	HOME RUNS	-	RUNS BATTED IN	100
1961 — 1962 —	Battey	.302	Killebrew	46 *48	Killebrew	122
	Rollins		Killebrew	10	Killebrew	*126
1963 — 1964 —	Rollins	.307 *.323	Killebrew	+45	Killebrew	96 111
1964 —	Oliva		Killebrew	+49 25	Killebrew	98
	Oliva				Oliva	
1966 —	Oliva	.307	Killebrew	39	Killebrew	110
1967 —	Carew	.292	Killebrew	#44	Killebrew	113
1968 —	Oliva	.289	Allison	22	Oliva	68
1969 —	Carew	*.332	Killebrew	+49	Killebrew	+140
1970 —	Oliva	.325	Killebrew	41	Killebrew	113
1971 —	Oliva	*.337	Killebrew	28	Killebrew	*119
1972 —	Carew	*.318	Killebrew	26	Darwin	80
1973 —		+.350	Darwin	18	Oliva	92
1974 —	Carew	+.364	Darwin	25	Darwin	94
1975 —	Carew	+.359	Ford	15	Carew	80
1976 —	Carew	.331	Ford	20	Hisle	96
1977 —		+.388	Hisle	28	Hisle	*119
1978 —	Carew	*.333	Smalley	19	Ford	82
1979 —	Landreaux	.305	Smalley	24	Smalley	95
1980 —	Castino	.302	Castino	13	Castino	64
1981 —	Castino	.268	Smalley		Hatcher	37
1982 —	Hrbek	.301	Ward	28	Hrbek	92
1983 —		.297	Brunansky		Ward	88
1984 —	Hrbek	.311	Brunansky	32	Hrbek	107
1985 —	Puckett	.288	Brunansky	27	Hrbek	93
1986 —	Puckett	.328	Gaetti	34	Gaetti	108
1987 —	Puckett	.332	Hrbek	34	Gaetti	109
1988 —	Puckett	.356	Gaetti	28	Puckett	121
1989 —	Puckett	*.339	Hrbek	25	Puckett	85
1990 —	Puckett	.298	Hrbek	22	Gaetti	85
1991 —	Puckett	.319	Davis	29	Davis	93
1992 —	Puckett	.329	Puckett	19	Puckett	110
1993 —		.304	Hrbek	25	Puckett	89
1994 —	Puckett	.317	Puckett	20	Puckett	*112
1995 —	Knoblauch	.333	Cordova	24	Puckett	99
1996 —	Knoblauch and Molitor	.341	Cordova	16	Molitor	113
1997 —	Molitor	.305	Cordova	15	Molitor	89
1998 —	Walker	.316	Lawton	21	Lawton	77
1999 —	Walker	.279	Coomer	16	Cordova	70
2000 —	Lawton	.305	Jones	19	Lawton	88
2001 —	Mientkiewicz	.306	Hunter	27	Koskie	103
2002 —	Jones	.300	Hunter	29	Hunter	94
2003 —	Pierzynski	.312	Hunter	26	Hunter	102
2004 —	Ford	.299	Koskie	25	Hunter	81
2005 —	Mauer	.294	Jones	23	Morneau	79
2006 —	Mauer	+.347	Morneau	34	Morneau	130
2007 —	Mauer	.293	Morneau	31	Morneau	111
2008 —	Mauer	*.328	Morneau	23	Morneau	129
2009 —	Mauer	+.365	Cuddyer	32	Kubel	103
2010 —	Mauer	.327	Thome	25	Young	112
2011 —	Cuddyer	.284	Cuddyer	20	Valencia	72
2012 —	Mauer	.319	Willingham	35	Willingham	110
2013 —	Mauer	.324	Dozier	18	Morneau	74
2014 —	Suzuki	.288	Dozier	23	Plouffe	80
2015 —		.265		28	Plouffe	86
2016 —	Mauer	.268	Dozier	42	Dozier	99

2016 — Mauer .268 | Dozier (+ — major league leadership; # — tie for major league leadership; * — league leadership)

	TWINS LONGEST HITTING STREAKS							
PLAYER	GAMES	DATES		AMES DATES				
Ken Landreaux	31	April 23-May 30, 1980	Tony Oliva	. 17 May 13-June 2, 1970				
Brian Harper	25	July 6-August 4, 1990	Kent Hrbek	. 17 May 25-June 13, 1982				
Lenny Green	24	May 1-28 1961	Kirby Puckett	. 17September 15-October 2, 1988				
Brian Dozier	24	August 27-September, 2016		. 17August 21-September 7, 1990				
Kent Hrbek	23	April 17- May 13, 1982		. 17 August 11-30, 1991				
		tember 26, 1993-April 20, 1994		. 17July 29-August 18, 1993				
Marty Cordova	23	June 5-29, 1996		. 17August 31-September 19, 1998				
		August 1-August 25, 2002		. 17 June 8-26, 2001				
		April 11-May 9, 2007	Trevor Plouffe	. 17June 30-July 19, 2012				
Shane Mack	22	July 26-August 18, 1992		. 16April 28-May 17, 1973				
Ben Revere	21	July 16-August 7, 2012	Dave McKay	. 16August 29-September 17, 1975				
Ted Uhlaender	20	August 16-September 7, 1969		. 16July 20-August 27, 1983				
Chuck Knoblauch	20	September 2-25, 1991	Gary Gaetti	. 16 August 5-19, 1984				
Bob Allison	19	June 12-28, 1964		. 16April 16-May 3, 1986				
Roy Smalley	19	April 29-May 20, 1979		. 16July 6-26, 1991				
		July 20-August 12, 1993		. 16July 21-August 7, 1991				
		July 17-August 6, 2002	Matt Lawton	. 16 April 13-30, 2000				
		July 4-28, 2006	A.J. Pierzynski	. 16 May 26-June 14, 2002				
Rod Carew	18	May 30-June 19, 1973	Justin Morneau	. 16June 22-July 9, 2006				
Rod Carew	18	September 7-27, 1974	Joe Mauer	. 16 August 4-24, 2008				
		May 6-27, 1983		. 16September 19-October 6, 2009				
Chuck Knoblauch	18	August 7-26, 1997		. 16 June 19-August 15, 2014				
		July 16-August 1, 1964		. 16July 22-August 7, 2016				

BATTING DATA - GAME HIGHS FOR HITS

		- 4-HI
PLAYER #	PLAYER	#
Puckett47	Rollins	9
Carew42	Hunter	8
Oliva28	Mack	8
Mauer25	Ward, G	8
Knoblauch15	Bostock	7
Span15	Castino	7
Hrbek13	Darwin	7
Morneau13	Gladden	
Versalles13	Harper	7
Gaetti11	Reese	
Guzman11	Smalley	7
Lawton11	Tovar	7
Cuddyer10	Coomer	6
Hisle10	Cordova	6
Killebrew10	Jones, J	6
Koskie10	Kubel	
Hatcher9	Landreaux	6
Molitor9	Pierzynski	6

PLAYER	#
Power	6
Revere	6
Young	6
Brye	5
Cardenas	
Hocking	5
Munoz	
Punto	5
Rivas	5
Stewart	5
Thompson	5
Allison	4
Bartlett	
Becker	4
Braun	
Buchanan	4
Cubbage	4
Davis, C	

	20200
PLAYER Escobar, E	#
Ford, L	
Gagne	
Gomez	
Green	
Larkin	4
Mientkiewicz	4
Nixon	4
Nunez	4
Terrell	4
Uhlaender	4
Walker	4
Washington	4
Wynegar	4
Many	.3-or-less

_	W100000-31	CO. March 1997			5-
#	PLAYER	DATE	OPPONENT	AB	HITS
1	Z. Versalles	5-27-61	at WAS	5	2 2B, 3 1B
2	H. Killebrew	6-12-61	at BOS	6	HR, 4 1B
3	L. Green	7-16-61	at CLE	6	3B, 2B, 3 1B
4	T. Oliva	7-21-65	at BOS	6	2B, 4 1B
5	T. Oliva	7-28-65	at WAS	5	5 1B
6	R. Carew	5-8-67	WAS	5	2B, 4 1B
7	T. Oliva	9-8-67	at BAL	5	5 1B
8	J. Roseboro	4-29-68	at BOS	5	HR, 2B, 3 1B
9	T. Uhlaender	6-23-68	NYY	5	5 1B
10	T. Oliva	6-29-69	at KC	5	2 HR, 2B, 2 1B
11	R. Carew	4-18-70	at OAK	5	5 1B
12	L. Cardenas	9-29-70	KC (12 inn.)	6	5 1B
13	R. Carew	5-12-72	MIL (22 inn.)	7	2 2B, 3 1B
14	R. Carew	8-14-73	DET	6	2B, 4 1B
15	L. Hisle	9-3-73	at KC	5	2B, 4 1B
16	R. Carew	5-25-77	at BOS	6	2B, 4 1B
17	T. Teufel	9-16-83	TOR	5	2 HR, 3B, 2 1B
18	M. Hatcher	4-27-85	OAK	5	2B, 4 1B
19	B. Beane	4-29-86	at NYY	5	HR, 4 1B
20	K. Hrbek	6-7-86	at KC	5	HR, 2B, 3 1B
21	G. Larkin	7-18-89	CLE	5	5 1B
22	D. Gladden	9-29-89	at SEA	5	5 1B
23	K. Puckett	5-14-90	OAK	5	2 2B, 3 1B
24	K. Puckett	6-6-90	at TOR	5	2B, 4 1B
25	K. Puckett	8-15-93	at OAK	5	2 HR, 3 1B

	#	PLAYER	DATE	OPPONENT	AB	HITS
	26	K. Puckett	4-8-94	OAK (10 inn.)	6	2B, 4 1B
	27	G. Myers	4-24-96	at DET	6	2 2B, 3 1B
	28	C. Knoblauch	6-1-96	at TEX	5	5 1B
	29	P. Molitor	8-27-96	at TOR	5	5 1B
	30	P. Molitor	5-23-97	OAK	5	2B, 4 1B
	31	P. Molitor	8-8-98	BAL	5	2B, 4 1B
	32	D. Hocking	6-27-99	at DET	6	3 2B, 2 1B
	33	D. Hocking	5-18-00	at OAK	6	HR, 22B, 21B
	34	J. Jones	7-22-02	at CWS	6	HR, 22B, 21B
3	35	J. Jones	5-6-03	at TB	5	2 HR, 2B, 2 1B
	36	C. Guzman	5-7-04	at OAK	6	2 2B, 3 1B
	37	T. Hunter	6-1-05	CLE	5	HR, 22B, 21B
	38	J. Mauer	6-27-06	LAD	5	5 1B
	39	J. Bartlett	8-6-06	at KC	5	3 1B, 2 2B
	40	J. Morneau	9-19-06	at BOS	5	3 1B, 2 2B
	41	J. Morneau	7-10-08	at DET	5	2 1B, 2 22B, 1 HF
3	42	J. Mauer	8-29-08	at OAK	5	4 1B, 1 2B
	43	D. Span	7-3-09	DET (16 inn.)	8	3B, 4 1B
	44	D. Span	8-8-09	at DET	5	2B, 4 1B
	45	J. Mauer	4-24-10	at KC	5	3B, 2B, 3 1B
	46	J. Mauer	7-26-10	at KC	5	HR, 2B, 3 1B
	47	J. Mauer	8-14-13	CLE	7	HR, 4 1B
	48	D. Santana	8-3-14	at CWS	6	3 1B, 2B, 3B
	49	E. Escobar	8-22-14	DET	6	3 1B, 3B, HR

#	PLAYER	
1	K. Puckett	
0	I/ D L. H	

DATE	
8-30-87	
5-23-91	

- 6-HIT OPPON	GAMES
at M TEX (12	

AB
6
7

HITS
2 home runs, 2 doubles, 2 singles
1 triple, 5 singles

	20.00	TWIN	S 4-PLUS HIT	GAMES BY SEA	SON
YEAR	#	YEAR	#	YEAR	
1961	12	1976	11	1991	
1962	7	1977	19	1992	
1963	12	1978	13	1993	
1964	17	1979	11	1994	
1965	7	1980	18	1995	
1966	5	1981	2	1996	
1967	7	1982	11	1997	
1968	7	1983	12	1998	
1969	17	1984	17	1999	
1970	14	1985	9	2000	
1971	7	1986	18	2001	
1972	13	1987	10	2002	
1973	18	1988	20	2003	
1974	21	1989	13	2004	
1975	11	1990	9	2005	

ILMN	TT .	
1991		
1992	15	
1993	15	
1994		
1995	11	
1996		
1997	19	
1998	13	
1999		
2000	15	
2001		
2002	13	
2003		
2004		
2005	15	

YEAR	#
2006	20
2007	10
2008	12
2009	20
2010	14
2011	6
2012	17
2013	9
2014	10
2015	6
2016	12
TOTAL	707

				IATT	ING	DATA -	HOME RI	UNS -				
	INSIDE Park		TWINS					OPPONENTS			INSIDE Park	
	HOME	ROAD	TOTAL	HOME	ROAD	YEAR	TOTAL	HOME	ROAD	HOME	ROAD	
	1	0	167	92	75	1961	163	89	74	. 1	1	
	0	1	185	97	88	1962	166	96	70	0	2	
	0	2	225	112	113	1963	162	99	63	0	1	
	2	1	221	115	106	1964	181	88	93	0	0	
	1	2	150	67	83	1965	166	89	77	1	0	
	1	0	144	94	50	1966	139	83	56	0	0	
	1	0	131	70	61	1967	115	63	52	0	- 1	
	0	0	105	50	55	1968	92	51	41	0	0	
	1	0	163	79	84	1969	119	61	58	0	2	
	0	0	153	66	87	1970	130	53	77	0	0	
	0	1.	116	57	59	1971	139	71	68	0	0	
	1	0	93	52	41	1972	105	54	51	2	0	
	0	0	120	56	64	1973	115	60	55	10000	0	
	0	1	111	60	51	1974	115	55	60	0	0	
	1	1	121	75	46	1975	137	88	49	0	2	
	0	0	81	34	47	1976	89	52	37	0	1	
	ő	Ö	123	61	62	1977	151	79	72	0	0	
	0	0	82	44	38	1978	102	39	63	0	0	
	2	0	112	67	45	1979	128	61	67	ő	0	
	1	1	99	51	48	1980	120	64	56	1	0	
	0	0	47	25	22	1981	79	47	32	0	0	
	2	2	148	81	67	1982	208	110	98	0	1	
	0	1	140	56	85	1983	163	91	72	0	1	
	3	0	114	63	51	1984	159	77	82	2	0	
											0	
	1	0	141	71	70 80	1985	164	83	81	0		
	3	0	196	116		1986	200	107	93	1	0	
	1	1	196	106	90	1987	210	92	118	0	1	
	2	0	151	76	75	1988	146	79	67	0	1	
	0	0	117	59	58	1989	139	69	70	1	0	
	1	0	100	46	54	1990	134	69	65	3	0	
	0	1	140	62	78	1991	139	75	64	0	0	
	0	0	104	56	48	1992	121	56	65	0	1	
	0	0	121	56	65	1993	148	70	78	0	0	
	1	0	103	48	55	1994	153	88	65	0	0	
	0	0	120	59	61	1995	210	120	90	0	0	
	0	0	118	61	57	1996	233	121	112	1	0	
	3	0	132	59	73	1997	187	92	95	0	0	
	0	0	115	51	64	1998	180	93	87	0	0	
	0	1	105	47	58	1999	208	109	99	0	0	
	1	0	116	54	62	2000	212	106	106	0	0	
	0	1	164	76	- 88	2001	192	89	103	0	0	
	0	0	167	68	99	2002	184	82	102	1	0	
	0	0	155	76	79	2003	187	95	92	0	0	
	0	0	191	89	102	2004	167	83	84	0	0	
	0	0	134	67	67	2005	169	81	88	0	0	
	0	0	143	69	74	2006	182	79	103	0	0	
	1	0	118	48	70	2007	185	82	103	5 1	0	
	0	0	111	56	55	2008	183	82	101	0	1	
	. 0	Ö	172	96	76	2009	185	93	92	ů o	0	
	0	0	142	52	90	2010	155	64	91	0	2	
	0	0	103	46	57	2011	161	80	81	0	2	
	0	0	131	69	62	2012	198	98	100	1	0	
	0	0	151	68	83	2012	168	74	94	0	0	
	0	1	128	67	61	2014	147	72	75	0	0	
	0	0	156	85	71	2015	163	72	84	1	0	
	1	1	200	98	102	2016	221	114	107	0	0	
-	32	19	7,593	3,781	3,812	TOTALS	8,874	4,496	4,378	18	20	

TWINS CAREER LEADOFF HOMERS								
PLAYER	YEARS	HOMERS	PLAYER	YEARS	HOMERS			
Jacque Jones	1999-05	20	Rod Carew	1967-78	2			
Brian Dozier	2012-16	19	Carlos Gomez	2008-09	2			
Chuck Knoblauch	1991-97	14	Aaron Hicks	2013-15	2			
Dan Gladden	1987-91	12	Rusty Kuntz	1983	2			
Shannon Stewart	2003-06	7	Luis Rivas	2000-05	2			
Zoilo Versalles	1961-67	6	Tim Teufel	1983-85	2			
Cesar Tovar	1965-72	5	Todd Walker	1996-99	2			
Shane Mack	1990-94	5	27 players tied		1			
Denard Span	2008-12	5	TOTALS		154			
Kirby Puckett	1984-95	4	LAST FIVE	DATE	PITCHER			
Eduardo Nunez	2014-16	4		10/2/16 at Chicago-AL				
Lenny Green	1961-64	3		9/22/16 (1) vs. Detroit				
Roy Smalley	1976-87	3		9/6/16 vs. Kansas City				
Denny Hocking	1993-03	3		9/5/16 vs. Kansas City				
Danny Santana				9/3/16 vs. Chicago-AL				

Union International

BATTING DATA - HOME RUNS

-		INSIDE-THE-P				
			WINS			
#	PLAYER	DATE	PITCHER	INN	ON	OPP
1	Killebrew	7-4-61	McLish	8	2	CWS
2 3 4 5 6 7	Versalles	4-27-62	Donovan	9	0 1 0	at CLE
3	Hall, J	9-22-63 9-28-63	Heffner	1	1	at BOS
4	Power	9-28-63	Ford		0	at NYY
5	Oliva	7-4-64	Bouton	5	0	at NYY
6	Rollins	8-4-64	Monbouquette	5 2 8	1 1 0 0	BOS
7	Oliva	9-4-64 4-22-65	Gray	8	1	BOS
8	Versalles	4-22-65	Ramos	9	0	at NYY
9	Hall, J Rollins	6-4-65	Koplitz		0	WAS
10	Rollins	6-18-65	Stafford	4	0	at NYY
11	Oliva	6-4-66	Kelley	1 2 8 7	0 1 0 1	CLE
12 13 14 15 16 17 18 19	Uhlaender	5-8-67	Ortega	2	1	WAS
13	Carew	5-13-69 7-22-71	Cuellar	8	0	BAL
14	Nettles, J Soderholm*	7-22-71	Peterson	7	1	at NYY
15	Soderholm*	10-4-72	Frailing	6	0	CWS
16	Thompson	6-24-74	Clyde	4	1	at TEX
17	Ford	6-24-74 6-17-75 9-7-75 5-8-79 5-15-79 7-11-80	Blue	4	0	OAK
18	Brye*	9-7-75	Osteen	7	0	at CWS
19	Landreaux	5-8-79	Moore	7	0	TOR
20	Castino	5-15-79	Lyle Abbott	7	0	TEX
21	Sofield	7-11-80	Abbott	7	0	at SEA
22	Cubbage	X-7()-X()	Todd	6	1	TOR
20 21 22 23 24	Brunansky	5-28-82 7-19-82	Guidry	4	0	NYY
24	Brunansky	7-19-82	Augustine	3	3	MIL
25	Ward	9-10-82	Gura		2	at KC
26 27 28 29 30 31 32 33 34 35 36 37	Hrbek	9-30-82	Leal	1	3 2 1	at TOR
27	Brunansky	9-25-83	Creel	6		at KC
28	Bush	6-23-84	Seaver	6	0 2 1	CWS
29	Teufel	6-24-84	Dotson	9	2	CWS
30	Hrbek	9-11-84	Leibrandt	7	1	KC
31	Engle	7-3-85	Heaton	6	0	CLE
32	Washington	7-3-86	Boddicker	6	0 2	BAL
33	Gagne	10-4-86	Bannister	2	0	CWS
34	Gagne	10-4-86	Bannister	2	2	CWS
35	Gaetti	5-31-87	Robinson	2	0 2 0	at DET
36	Gagne	9-24-87	Hough	6	1	TEX
37	Lombardozzi	7-8-88	Wegman	6	1	MIL
38	Lombardozzi	9-28-88	Burns	8	0	OAK
39	Larkin	5-26-90	Boddicker	8	0	BOS
40	Pagliarulo	5-19-91 5-17-94	Petry	3	0	at DET
41	Mack	5-17-94	Key	4	0	NYY
42	Becker	4-26-97	Witt	6	0	TFX
43	Meares	5-25-97	Prieto	3	0	OAK
43	Kelly	5-25-97 8-8-97	Gooden	1	ĺ	NYY
45	Walker	9-5-99	Rupe	4	1 0 2 0	at TB
46	Moeller	7-29-00	Mendoza		2	NYY
47	Hunter	7-26-01	Guthrie	8	0	at OAK
48	Mauer	7-21-07	Shields			LAA
49	Suzuki	5-20-14	Vincent	8	0	at SD
50	Nunez	6-2-16	Moore	1	0	TR
51	Buxton	10-2-16	Sale		2 0 0	at CWS
MI.	Dunton	10-2-10	Jaic	t		di Ollo

HOME RUNS -	OPP	ONENTS			
# PLAYER	DATE	PITCHER	INN	ON	OP
1 Geiger	8-8-61	Pascual	3	3	at BC
2 Fox 3 Howser	9-6-61	Ramos	2 4	0	CV
3 Howser	4-12-62	Lee		2	at k
4 Howser	6-16-62	Stange	5	0 0	at I
5 Landis 6 Repoz 7 Scott	4-21-63	Lasher	5 6	0	at CV
6 Repoz	7-9-65	Boswell	5 2	0	N'
7 Scott	7-29-67	Perry	2	1	at BO
8 Alomar	6-23-69	Woodson	1	0	at C
8 Alomar 9 Blair	8-8-69	Miller	1	0	at B
10 Allen	7-31-72	Blyleven	1		CV
11 Allen	7-31-72	Blyleven	5	2 1 1	CV
12 May	6-11-73	Kaat	3	1	N
13 LeFlore	5-27-75	Blyleven	5	0	at D
14 Patek	8-7-75	Albury	1		at I
15 Brett	8-7-75 10-3-76	Hughes	Q		at I
16 Cerone	5-4-80	Verhoeven	5 1 9 5	0 0 2	N.
17 Stapleton	5-3-82	Felton	·····i		at B
18 Wathan	9-23-83	Pettibone	······ '		at
19 Wilson	6-1-84	Smithson		0 2 1	at
20 Whitaker	7-13-84	Lysander	3 11		D
21 Pasqua	7 12 96	Anderson		0	N
22 Tartabull	7-12-86 10-3-87	Blyleven	7 2 6		at I
23 Tartabull	5-25-88	Blyleven	2	0	at
24 Carter	7-18-89	Viola		0	C
25 Espinoza	7 21 00	Guthrie		0	V
26 Jose	7-21-90 7-29-90	West			0.
	8-30-90	West	6 8 2 4	0 3	C/
	6-1-92	West	10	3	T(
	9-6-96	Radke	9	0	C
	8-4-02	Lohse	1	0	
31 Fielder	6-17-07	Nathan	9		N
32 Teahen 33 DeJesus	5-27-08 4-23-10	Nathan	9	0	at I
33 DeJesus	4-23-10	Pavano	6	. 0	at I
34 Bautista	7-7-10	Slowey	9 1 9 9 6 5 5		at TO
35 Betancourt	6-25-11	Swarzak	5	0	at N
36 Granderson	8-21-11 4-11-12	Mijares		0	N
37 Bourjos		Pavano	5 6	2	L
38 McCann (* — denotes pino	4-29-15	Thompson	6	1	D

TWINS ALL-TIME 2-HOMER GAMES

	AND DESCRIPTION
PLAYER Killebrew	#
Morneau	
Oliva	
Hrbek	
Allison	
Gaetti	
Puckett	
Brunansky	
Hunter	
Mincher	9
Hall, J	8
Jones, J	8
Koskie	
Coomer	
Cuddyer Darwin	
Kubel	
Munoz	
Reese	
Smalley	5
Bush	
Cordova	
Davis, C	
Ford	
Lawton	
Laudner	
LeCroy	4
THE RESERVE AND ADDRESS OF THE PERSON OF THE	

_	TWINS ALL	-TIN
PLAYER		
Mauer		4
Thome		4
Carew		3
Dozier		5
Gagne		3
Plouffe		3
Allen		2
Battey		2
Castillo, C		2
Hisle		2
Knoblauch.		2
	Z	
Prince		2
Salas		2

Larkin1
Lemon1
Lombardozzi1
Molitor1
Monroe1
Morales, J.M1
Myers1
Néttles, G1
Norwood1
Nunez1
Pagliarulo1
Park1
Parmelee1
Pierzynski1
Renick1
Roof1
Span1
Vargas1
Ward, G1
White, R1
Wolfe1
Wynegar1
TOTAL375

PLAYER

BATTING DATA - GRAND SLAMS

# 1 2 3 4 5 6 7 8 9 10 11 12	PLAYER Allison Dobbek Allison Killebrew	DATE 4-16-61 5-19-61	INNING 1st	OPP. at BAL	PITCHER	# 65	PLAYER	DATE 6-25-78	INNING	OPP.	PITCHER
2 3 4 5 6 7 8 9 10 11 12	Allison Dobbek Allison	4-16-61	1st	at RAI					ALL	1 01110	
2 3 4 5 6 7 8 9 10 11 12	Dobbek Allison				Estrada	0.0	Smalley*	0-/3-/0	4th	at CWS	Willoughby
3 4 5 6 7 8 9 10 11 12	Allison		3rd	KC	Rakow	66	Cubbage	8-8-78	6th	SEA	Parrott
4 5 6 7 8 9 10 11 12		6-27-61	6th	BOS	Connelly		oussago			OL.	, anott
5 6 7 8 9 10 11 12		7-1-61	9th	at KC	Kunkel	67	Edwards	7-15-79	3rd	at TOR	Clancy
6 7 8 9 10 11 12	Allison	7-3-61	7th	CWS	Lown						
7 8 9 10 11 12	Becquer*^	7-4-61	9th	CWS	Hacker	68	Morales	6-19-80	3rd	DET	Schatzeder
9 10 11 12	Lepcio	7-13-61	1st	at CLE	Grant	69	Wilfong	9-17-80	7th	at MIL	Mitchell
9 10 11 12	Tuttle	8-13-61	4th	DET	Regan	70	Smalley	4-18-81	3rd	at CAL	Travers
10 11 12	Tattion .	0 10 01	- FY 19		guii	70	Siliality	4-10-01	Jiu	at UAL	Haveis
11 12	Mincher	4-28-62	7th	at CLE	Funk	71	Ward	5-10-82	4th	BOS	Torrez
12	Mincher	5-3-62	1st	BAL	Pappas	72	Hrbek	6-10-82	5th	KC	Armstrong
	Power	5-13-62	7th	KC	Pfister	73	Brunansky+	7-19-82	3rd	MIL	Augustine
10	Allison	7-18-62	1st	CLE	Latman	74	Gaetti	7-26-82	1st	at SEA	Bannister
13	Killebrew	7-18-62	1st	CLE	Perry	75	Gaetti	9-19-82	5th	KC	Armstrong
14	Power	9-19-62	6th	DET	Humphreys						
330			11 11 11		10 May 8 8 8 8 8 8 8 8 8 8 8 8 8 8 8 8 8 8 8	76	Brunansky	9-1-83	7th	at BOS	Aponte
15	Killebrew	5-24-63	5th	CWS	Herbert	77		1 10 04	011	041	0
16	Power	5-29-63	5th	WAS	Coates	77	Hrbek	4-16-84	6th	CAL	Curtis
17	Mincher	7-14-63	1st	CLE	Latman	78	Bush	7-28-84	5th	CAL	Slaton
18	Killebrew	9-11-63	8th	CLE	Bell	79	Gaetti	5-8-85	1st	NYY	Cowley
10	Datten	E 1 C4	CAL	at VC	Dechamalar	80	Bush	5-12-85	1st	at BAL	Dixon
19	Battey	5-1-64	6th	at KC	Drabowsky	81	Hrbek	7-18-85	7th	NYY	Fisher
20	Oliva	5-7-64	6th	LA	Spring						
21	Killebrew	5-17-64	4th	at BOS	Wilson	82	Hrbek	7-22-85	2nd	BAL	Davis
22	Rollins	7-19-64	7th	LA	D. Lee	83	Hrbek	8-15-85	5th	SEA	Long
23	Mincher	8-23-64	8th	at DET	Gladding	84	Gaetti	7-5-86	1st	BAL	Flanagan
24	Pascual	4-27-65	1st	at CLE	Williams	85	Lombardozzi	10-3-86	4th	CWS	Dotson
25	Versalles	9-30-65	5th	at BAL	Williams	00	LUIIDaruuzzi	10-3-00	401	0113	Dotaon
23	versaries	3-30-03	Jui	at DAL	Pappas	86	Brunansky	5-20-87	6th	at CLE	Candiotti
26	Hall, J^	8-2-66	9th	BOS	McMahon	87	Laudner	6-14-87	2nd	at CWS	DeLeon
27	Rollins	8-23-66	3rd	at WAS	Richert						
28	Killebrew	9-3-66	7th	NYY	Womack	88	Gaetti	5-22-88	9th	at TEX	Williams
29	Mincher	9-23-66	1st	DET	McLain	89	Gagne	6-3-88	2nd	OAK	Stewart
23	WIIIIGIIGI	3-23-00	131	DLI	WICLAIII	90	Dwyer*	9-15-88	6th	CWS	Pall
30	Rollins	6-12-67	3rd	DET	Marshall	01		4 11 00	011	LDET	ACC BUILD
						91	Castillo	4-11-89	8th	at DET	Hernandez
31	Killebrew	4-29-69	3rd	KC	Nelson	92	Gladden	5-31-89	6th	at KC	Gordon
32	Reese*	8-3-69	7th	BAL	McNally	93	Dwyer	6-10-89	8th	CWS	Thigpen
33	Tovar	9-4-69	10th	at OAK	Krausse	94	Hrbek	9-12-89	7th	TOR	Ward
34	Killebrew	9-7-69	2nd	at OAK	Blue	95	Harner	F F 00	OAL	at MII	Disease
0.5		1 15 70	011				Harper	5-5-90	8th	at MIL	Plesac
35	Alyea	4-15-70	6th	at CAL	Messersmith	96	Gaetti	9-23-90	1st	TEX	Hough
36	Renick	4-18-70	4th	at OAK	Downing	97	Munoz	6-12-91	1st	NYY	Johnson
37	Reese*	6-7-70	6th	at WAS	Bosman	98	Mack	6-14-91	5th	at CLE	Nichols
38	Renick*	6-30-70	6th	KC	Johnson	99	Hrbek	7-31-91	2nd	at NYY	Sanderson
39	Alyea	9-7-70	1st	MIL	Krausse	100	Mack	9-2-91	8th	CLE	Olin
40	Cardenas	9-15-70	2nd	CAL	Bradley	100	moon.		ou.	022	0
41	Nettles, J	7-20-71	6th	at NYY	Bahnsen	101	Mack	5-24-92	4th	at DET	Tanana
42	Killebrew	9-3-71	6th	OAK	Grant	102	Puckett	5-29-92	4th	DET	Lancaster
42	Killepiew	3-3-71	OLII	UAN	Grant	103	Puckett	6-3-92	3rd	TOR	Guzman
43	Killebrew	5-28-72	3rd	TEX	Gogolewski	104	Harper	8-1-92	8th	MIL	Henry
44	Soderholm	6-26-72	7th	CAL	Fisher	105	Puckett	8-14-92	3rd	at SEA	Fisher
45	Reese*	7-9-72	7th	NYY	McDaniel						
46	Darwin	7-10-72	1st	MIL	Stephenson	106	Hrbek	4-21-93	5th	MIL	Lloyd
			100		Otophionion	107	Winfield	4-23-93	3rd	DET	Moore
47	Walton*	4-17-73	7th	CAL	Barber	108	Puckett	6-12-93	3rd	OAK	B. Witt
48	Darwin	6-29-73	8th	at CAL	Ryan	109	Puckett	9-11-93	5th	at TEX	Pavlik
49	Oliva	8-17-73	2nd	at CLE	Bosman	110		5 4 04	011		
6000			Office 1	of the last	2.00% 只 第2	110	Walbeck	5-4-94	6th	at MIL	Orosco
50	Darwin	4-14-74	7th	KC	Bird	111	Mack	7-8-94	1st	CLE	Grimsley
51	Soderholm	6-14-74	3rd	at CLE	Sanders	112	Puckett	8-10-94	2nd	BOS	Bankhead
52	Hisle	8-24-74	2nd	at BAL	Garland	113	Puckett	6-16-95	6th	at SEA	Johnson
53	Roof	9-8-74	6th	at KC	Mingori	114	Merullo	8-5-95	7th	KC	Brewer
E A	01:*	C 20 75	CHL	at TEV	Umbassas	114	METHIO	0-3-33	7 111	NO	Diewei
54	Oliva*	6-29-75	6th	at TEX	Umbarger	115	Knoblauch	6-5-96	4th	CAL	Eichhorn
55	Carew	6-26-76	2nd	at OAK	Mitchell	116	Lawton	6-30-96	3rd	at KC	Gubicza
56	Carew	7-4-76	8th	CAL	Monge						
57	Cubbage	7-4-76	8th	at MIL	Castro	117	Molitor	4-3-97	2nd	DET	Blair
						118	Jackson	5-16-97	4th	BOS	Borland
58	Wynegar Corow*	7-30-76	5th	OAK ot TEV	Bosman	119	Colbrunn*	8-4-97	5th	TOR	Daal
59	Carew*	9-9-76	7th	at TEX	Hargan	120	Miller	9-22-97	2nd	MIL	D'Amico
60	Hisle	4-24-77	4th	at TEX	Briles						
61	Hisle	5-25-77	7th	at BOS	Murphy	121	Coomer^	4-25-98	9th	at SEA	Slocumb
62	Adams, G	6-26-77	2nd	CWS	Stone	122	Lawton	5-9-98	6th	NYY	Pettitte
63	Cubbage	8-5-77	4th	CLE	Dobson	123	Gates	6-21-98	4th	at CWS	Bere
00	Carew	8-12-77	3rd	at DET	Crawford						

^ — denotes walk-off)

²¹²

BATTING DATA - GRAND SLAMS

#	PLAYER	DATE	INNING	OPP.	PITCHER	#	PLAYER	DATE	INNING	OPP.	PITCHER
124	Lawton*	4-17-99	8th	at CLE	Spradlin	156	Kubel	4-9-08	6th	at CWS	Masset
125	Hunter	4-26-99	4th	BOS	Wakefield	157	Morneau	4-25-08	3rd	at TEX	Millwood
126	Hocking	6-4-99	2nd	HOU	Hampton	158	Kubel	5-25-08	8th	at DET	Cruceta
127	Koskie	7-24-99	5th	SEA	Rodriguez	159	Morneau	9-5-08	5th	DET	Galarraga
128	Canizaro	8-25-00	4th	DET	Blair	160	Kubel	4-19-09	8th	LAA	Bulger
129	Ortiz	9-7-00	1st	at BOS	R. Martinez	161	Crede^	5-13-09	13th	DET	Lyon
120	Houses	C 0 01	CAL	PIT	Oliveras	162	Mauer	5-21-09	6th	at CWS	Gobble
130	Hunter	6-8-01	5th			163	Morneau	5-24-09	7th	MIL	Stetter
131	Guzman	6-24-01	7th	at DET	Bartowski	164	Morneau	7-20-09	2nd	at OAK	Gonzalez
132	Jones	7-12-01	2nd	at MIL	Haynes	165	Young	10- 2-09	1st	KC	DiNardo
133	Koskie	9-8-01	4th	at ANA	Rapp						
134	Jones	5-28-02	2nd	at TEX	Park	166	Kubel	5-16-10	8th	at NYY	Rivera
135	Hunter	7-5-02	7th	at SEA	Nelson	167	Kubel	7-25-10	3rd	at BAL	Arrieta
136			3rd	CWS		168	Valencia	7-26-10	1st	at KC	Greinke
	Cuddyer	8-1-02			Wright	169	Valencia	9-25-10	1st	at DET	Bonderman
137	Pierzynski	5-7-03	5th	at TB	Kennedy	170	Cuddyer	8-3-11	5th	at LAA	Takahashi
138	Pierzynski	6-12-03	1st	COL	Oliver	171	Tosoni	9-27-11	6th	KC	Mazzaro
139	LeCroy*	5-19-04	9th	at TOR	Adams	172	Mauer	9-1-12	2nd	at KC	Hochevar
140	Punto	7-22-04	7th	TB	Colome	173	Doumit	9-29-12	8th	DET	Benoit
141	Hunter	6-1-05	3rd	CLE	Lee	174	Herrmann	7-23-13	10th	at LAA	Frieri
142	Morneau	9-30-05	8th	DET	Walker	175	Morneau	8-9-13	4th	at CWS	Jones
143	Hunter	4-5-06	8th	at TOR	Frasor	176	Colabello	9-2-13	9th	at HOU	Lo
144	Batista	5-19-06	8th	at MIL	Capellan	177	Ausia	C E 14	2-4	MII	Peralta
145	Cuddver	6-7-06	8th	at SEA	Soriano	1//	Arcia	6-5-14	3rd	MIL	Peraita
146	Cuddver	6-10-06	7th	BAL	Halama	178	Plouffe	5-3-15	3rd	CWS	Danks
147	Kubel^	6-13-06	12th	BOS	Tavarez	179	Plouffe	7-17-15	6th	at OAK	Grav
148	Morneau	6-14-06	6th	BOS	Delcarmen	180	Rosario	9-3-15	3rd	CWS	Samardzija
149	Hunter	6-28-06	1st	LAD	Perez	200			0.720		
1.0	Trumbor	0.20 00		411	/	181	Kepler	7-10-16	5th	at TEX	Griffin
150	Hunter	4-17-07	5th	at SEA	Weaver	182	Buxton	9-4-16	2nd	CWS	Ranaudo
151	Hunter	5-18-07	3rd	at MIL	Capuano						
152	Mauer	6-29-07	5th	at DET	Verlander	(*-	- denotes pinch-	-hitter; + — der	notes inside	-the-park;	
153	Kubel	7-6-07	4th	at CWS	Garland	^_	denotes walk-o	ff)			
154	Hunter	8-15-07	9th	at SEA	Green						
155	Cuddyer	8-22-07	1st	SEA	Batista						

TWINS CAREER GRAND SLAM LEADERS

PLAYER	GRAND SLAMS	YEARS	PLAYER	GRAND SLAMS	YEARS
Harmon Killebrew	10	1961-74	Don Mincher	4	1961-66
Torii Hunter	9	1997-2007, 15	Tom Brunansky	3	1982-88
Kent Hrbek	8	1981-94	Mike Cubbage	3	1976-80
Jason Kubel	7	2004-11, 14	Bob Darwin	3	1972-75
Justin Morneau	7	2003-13	Larry Hisle	3	1973-77
Kirby Puckett	7	1984-95	Matt Lawton	3	1995-01
Gary Gaetti	6	1981-90	Joe Mauer	3	2004-16
Michael Cuddyer	5	2001-11	Tony Oliva	3	1962-76
Bob Allison	4	1961-70	Vic Power	3	1962-64
Rod Carew	4	1967-78	Rich Reese	3	1964-73
Shane Mack	4	1990-94	Rich Rollins	3	1961-68

GRAND SLAM INDIVIDUAL RECORDS

Grand Slams, Game	1, many
Pinch-Hit GS, Season	
	3, Reese, 1964-73
	Brunansky, July 19, 1982 vs. MIL

GRAND SLAM TEAM RECORDS

Grand Slams, Game	2, Allison and Killebrew, July 18, 1962 vs. CLE
Most Grand Slams, Season	
Fewest Grand Slams, Season	
Pinch-Hit GS, Season	

BATTING DATA - 3+ HR'S IN AN INNING

DATE	INN	PLAYERS	PITCHERS	OPPONENT
5-10-61	2	Gardner Versalles Killebrew	Hall Hall Stock	Baltimore
6-19-62	4	Kaat Power Allison	Zanni Zanni Zanni	at Chicago-AL
7-18-62	1	Allison * Battey * Killebrew	Latman Latman Perry	Cleveland
5-2-64	11	Oliva + Allison + J. Hall + Killebrew +	Pfister Pfister Pfister Handrahan	at Kansas City
6-14-64	6	Killebrew J. Hall Kaat	Duckworth Duckworth Duckworth	at Washington
6-28-64	7	Versalles Killebrew * Allison *	Fisher Fisher Fisher	Chicago-AL
8-8-64	5	Oliva J. Hall * Allison *	Donovan Donovan Bell	at Cleveland
6-9-66	7	Rollins * Versalles * Oliva + Mincher + Killebrew +	Hunter Hunter Lindblad Lindblad Wyatt	Kansas City
5-14-68	-1	Carew Oliva Rollins	Hunter Hunter Hunter	Oakland
4-15-70	6	Tovar Alyea Cardenas	Messersmith Messersmith Queen	at California
7-12-72	5	Renick Darwin * Soderholm *	Brett Brett Brett	Milwaukee
7-15-73	8	Mitterwald + Lis + Holt +	G. Perry G. Perry G. Perry	Cleveland
5-8-79	7	Smalley * Kusick * Landreaux	Moore Moore Moore	Toronto
9-17-80	7	Wilfong G. Adams * R. Jackson *	Mitchell Mitchell LaPoint	at Milwaukee
5-16-82	1	R. Johnson * Brunansky * Castino	Pashnick Pashnick Pashnick	at Detroit
6-7-82	8	Washington + Brunansky + Hrbek +	Creel Creel Quisenberry	Kansas City
8-19-82	1	Brunansky Ward * Gaetti *	McGregor McGregor Boddicker	Baltimore
5-16-83	9	Engle * Mitchell * Gaetti Hatcher	Beard Beard Beard Burgmeier	Oakland

DATE	INN	PLAYERS	PITCHERS	OPPPONENT
5-23-83	5	Brunansky * Engle * Ward	G. Davis G. Davis Welchel	at Baltimore
7-25-83	3	Ward Hrbek Washington	Caldwell Caldwell Gibson	Milwaukee
6-4-86	7	Brunansky Smalley Reed	Stieb Stieb Acker	at Toronto
6-20-86	5	Washington Hrbek * Brunansky *	Oelkers Oelkers Oelkers	Cleveland
6-1-87	7	Gladden Gaetti Brunansky	Clemens Clemens Gardner	at Boston
9-27-87	1	Puckett * Gaetti * Hrbek	Leibrandt Leibrandt Leibrandt	Kansas City
7-31-91	2	Davis Mack Hrbek	Sanderson Sanderson Sanderson	at New York-AL
5-2-92	5	Mack Puckett * Hrbek * Bush	Sanderson Sanderson Sanderson Sanderson	at New York-AL
4-9-00	6	Coomer + Jones + LeCroy +	Rigby Rigby Rigby	at Kansas City
7-12-01	3	Mientkiewicz+ Koskie+ Hunter+	Haynes Haynes Haynes	at Milwaukee
8-19-02	1	Jones* Guzman* Ortiz	Glover Glover Glover	at Chicago-AL
5-8-09	5	Mauer* Morneau* Buscher	Jakubauskas Jakubauskas Batista	Seattle
8-10-10	2	Thome Hardy Mauer	Garcia Garcia Garcia	at Chicago-AL
8-6-12	2	Willingham* Morneau* Doumit	McAllister McAllister Tomlin	at Cleveland
5-30-13	4	Dozier* Mauer* Doumit	Lohse Lohse Lohse	Milwaukee
8-3-14	9	Parmelee+ Arcia+ Fryer+	Rienzo Rienzo Rienzo	at Chicago-Al
6-26-16	6	Dozier+ Plouffe+ Kepler+	Eovaldi Eovaldi Eovaldi	at New York-AL

TWO-HOMER INNING

Michael Cuddyer.......7th inning, August 23, 2009 at Kansas City

PITCHING DATA - YEARLY LEADERS

	WINS		ERA		STRIKEOUTS	
1961 —	Pascual	15-16	Pascual	3.46	Pascual	*221
1962 —	Pascual	20-11	Kaat	3.14	Pascual	*206
1963 —	Pascual	21-9	Pascual	2.47	Pascual	*202
1964 —	Kaat	17-11	Kaat	3.22	Pascual	213
1965 —	Grant	*21-7	Perry	2.63	Kaat	154
1966 —	Kaat	*25-13	Perry	2.54	Kaat	205
1967 —	Chance	20-14	Merritt	2.53	Chance	220
1968 —	Chance	16-16	Chance	2.53	Chance	234
1969 —	Boswell and Perry	20-12 and 20-6	Perry	2.82	Boswell	190
1970 —	Perry	^24-12	Perry	3.03	Hall	184
1971 —	Perry	17-17	Blyleven	2.82	Blyleven	224
1972 —	Blyleven	17-17	Corbin	2.61	Blyleven	228
1973 —	Blyleven	20-17	Blyleven	2.52	Blyleven	258
1974 —	Blyleven	17-17	Blyleven	2.66	Blyleven	249
1975 —	Hughes	16-14	Blyleven	3.00	Blyleven	233
1976 —	Campbell	17-5	Campbell	3.00	Goltz	133
1977 —	Goltz	*20-11	Goltz	3.36	Goltz	186
1978 —	Goltz	15-10	Goltz	2.50	Erickson	121
1979 —	Koosman	20-13	Koosman	3.38	Koosman	157
1980 —	Koosman	16-13	Erickson	3.25	Koosman	149
1981 —	Redfern	9-8	Arroyo	3.94	Redfern	77
1982 —	Castillo	13-11	Castillo	3.66	Havens	129
1983 —	Schrom	15-8	Schrom	3.71	Viola	127
1984 —	Viola	18-12	Viola	3.21	Viola	149
1985 —	Viola	18-14	Viola	4.09	Viola	135
1986 —	Blyleven	17-14	Blyleven	4.01	Blyleven	215
1987 —	Viola	17-10	Viola	2.90	Viola	197
1988 —	Viola	#24-7	Anderson	*2.45	Viola	193
1989 —	Anderson	17-10	Viola	3.79	Viola	138
1990 —	Tapani	12-8	Anderson	4.53	Guthrie and Tapani	101
1991 —	Erickson	20-8	Tapani	2.99	Morris	163
1992 —	Smiley and Tapani	16-9 and 16-11	Smiley	3.21	Smiley	163
1993 —	Tapani	12-15	Banks	4.04	Tapani	150
1994 —	Tapani	11-7	Tapani	4.62	Erickson	104
1995 —	Radke	11-14	Tapani	4.92	Tapani	88
1996 —	Rodriguez	13-14	Radke	4.46	Radke	148
1997 —	Radke	20-10	Swindell	3.58	Radke	174
1998 —	Radke	12-14	Trombley	3.63	Radke	146
1999 —	Radke	12-14	Radke	3.75	Milton	163
2000 —	Milton	13-10	Hawkins	3.39	Milton	160
2001 —	Mays	17-13	Mays	3.16	Milton	157
2002 —	Reed	15-7	Reed	3.78	Santana	137
2003 —		14-11 and 14-10	Santana	3.07	Santana	169
2004 —	Santana	20-6	Santana	*2.61	Santana	*265
2005 —	Santana	16-7	Santana	2.87	Santana	#238
2006 —	Santana	^19-6	Santana	#2.77	Santana	#245
2007 —	Santana	15-13	Santana	3.33	Santana	235
2008 —	Perkins and Slowey	12-4 and 12-11	Baker	3.45	Baker	141
2009 —	Baker		Blackburn	4.03	Baker	162
2010 —	Pavano	17-11	Liriano	3.62	Liriano	201
2011 —	Liriano/Pavano/Duensing		Baker	3.14	Baker	123
2012 —	Diamond	12-9	Diamond	3.54	Liriano	109
2013 —	Correia		Correia	4.18	Correia and Pelfrey	101
2014 —	Hughes	16-10	Hughes	3.52	Hughes	186
2015 —	Gibson and Hughes		Gibson	3.84	Gibson	
2016 —	Duffey	9-12	Santana	3.38	Santana	149

^{* —} league leadership — + — tie for league leadership — # — major league leadership ^ — tie for major league leadership

TWINS ALL-TIME 20-GAME WINNERS							
PITCHER	YEAR	RECORD	PITCHER	YEAR	RECORD		
Camilo Pascual	1962	20-11	Bert Blyleven	1973	20-17		
Camilo Pascual	1963	21-9	Dave Goltz	1977	20-11		
Jim Grant	1965	21-7	Jerry Koosman	1979	20-13		
Jim Kaat	1966	25-13	Frank Viola*				
Dean Chance	1967	20-14	Scott Erickson	1991	20-8		
Jim Perry	1969	20-6	Brad Radke	1997	20-10		
Dave Boswell	1969	20-12	Johan Santana*	2004	20-6		
Jim Perry*	1970	24-12	(* - also won Cy Young A	Award)			

PITCHING DATA - LOW-HIT GAMES

- TWINS -

		NU-	HILLENS		
#	PITCHER	DATE	OPPONENT	ON BASE	SCORE
1	Jack Kralick	8-26-62	Kansas City	1	1-0
2	Dean Chance	8-25-67	at Cleveland	6	2-1
3	Scott Erickson	4-27-94	Milwaukee	5	6-0
4	Eric Milton	9-11-99	Anaheim	2	7-0
5	Francisco Liriano	5-3-11	at Chicago-AL	6	1-0

*Dean Chance pitched a 5 inning shortened no-hit game on August 6, 1967 vs. Boston that is not considered an official no-hitter.

(E-I		

#	PITCHER	DATE	OPPONENT	HITTER	HIT	FIELD	INN	OUT	SCORE
1	Gerry Arrigo	6-26-64	Chicago-AL	Hershberger	single	CF	9	0	2-0
2	Jim Grant	9-25-65	at Washington	Blasingame	double	RF	3	2	5-0
3	Dave Boswell	7-30-66	Baltimore	Snyder	single	RF	7	0	7-0
4	Dean Chance	5-11-67	Kansas City	Cater	single	RF	4	2	8-0
5	Bert Blyleven	5-24-73	Kansas City	Kirkpatrick	bunt single	3B	5	0	2-0
6	Jim Kaat	7-1-73	at California	Robinson	home run	LF	2	0	2-1
7	Bert Blyleven	9-26-73	at Oakland	Mangual	single	2B	5	2	4-1
8	Bert Blyleven	7-4-74	Texas	Harrah	hone run	RF	3	1	3-1
9	Dave Goltz	8-23-77	Boston	Rice	single	LF	4	0	7-0
10	Geoff Zahn	6-6-80	Toronto	Mayberry	single	LF	7	2	5-0
_11	Ken Schrom	6-26-85	Kansas City	Wilson	single	CF	3	1	2-1
12	Scott Erickson/Mark Guthrie	9-24-91	Chicago-AL	Pasqua	home run	LF	7	1	9-2
13	Scott Erickson	7-24-92	at Boston	Brunansky	single	RF	2	0	5-0
14	Johan Santana/Joe Nathan	7-17-04	at Kansas City	Berroa	double	CF	2	0	4-1
15	Scott Baker	8-31-07	Kansas City	Sweeney	single	CF	9	1	5-0
16	A. Swarzak/M. Capps/A. Burnett	5-28-11	Los Angeles-AL	Bourjos	double	LF	8	1	1-0

OPPONENTS NO-HITTERS

		110-	IIIIILINO		
#	PITCHER	DATE	OPPONENT	ON BASE	SCORE
1	Jim Hunter	5-8-68	at Oakland	0	0-4
2	Vida Blue	9-21-70	at Oakland	1	0-6
3	Nolan Ryan	9-28-74	at California	8	0-4
4	David Wells	5-17-98	at New York-AL	0	0-4
5	Jered Weaver	5-2-12	at Los Angeles-AL	1 1	0-9

#	PITCHER(S)	DATE	ONE-HITTERS OPPONENT	HITTER	HIT	FIFID	INN	OUT	SCORE
1	Dick Donovan	9-24-61	Washington	Altobelli	home run	RF	7	1	1-4
2	Dean Chance	9-10-62	Los Angeles-NL	Versalles	single	SS	8	1	0-5
3	Milt Pappas	9-2-64	Baltimore	Versalles	single	LF	8	2	0-2
4	Bill Monbouquette	9-6-64	Boston	Versalles	home run	LF	6	2	2-1
5	Barry Moore	4-30-67	at Washington	Tovar	single	RF	6	2	0-3
6	Dave McNally	5-15-69	Baltimore	Tovar	single	CF	9	1	0-5
7	Mike Cuellar	8-10-69	at Baltimore	Tovar	single	LF	9	0	0-2
8	Dick Bosman	8-13-70	at Washington	Tovar	bunt single	3B	- 1	0	0-1
9	Rick Wise	6-14-76	Boston	Terrell	single	2B	3	1	0-5
10	Jim Palmer	8-10-76	at Baltimore	Cubbage	single	RF	2	2	0-2
11	Bruce Kison	4-23-80	California	Landreaux	double	LF	9	1	0-17
12	Jack Morris	8-21-80	Detroit	Wilfong	single	LF	1	1	2-4
13	Paul Splittorff/Rich Gale	10-5-80	at Kansas City	Castino	single	CF	1	0	0-4
14	Jim Palmer	9-4-82	at Baltimore	Gaetti	single	CF	5	2	0-3
15	Jim Clancy	9-28-82	at Toronto	Bush	single	RF	9	0	0-3
16	Walt Terrell/Willie Hernandez	7-14-85	at Detroit	Brunansky	double	CF	7	2	0-8
17	Danny Darwin	8-19-85	at Milwaukee	Smalley	home run	RF	5	0	1-4
18	Bobby Witt/Dale Mohorcic	6-26-87	at Texas	Smalley	single	CF	2	2	0-1
19	Paul Kilgus	5-21-88	at Texas	Gaetti	double	CF	8	0	0-3
20	Randy Johnson	7-16-98	at Seattle	Gates	single	CF	8	1	0-3
21	Mike Mussina	8-1-00	at Baltimore	Coomer	single	RF	7	2	0-7
22	Freddy Garcia	8-23-05	Chicago-AL	Jones	home run	CF	8	0	1-0
23	Gavin Floyd	5-6-08	at Chicago-AL	Mauer	double	CF	9	1	1-7
24	R. Harden/M. Harrison/D. O'Day/N. Feliz	8-23-10	at Texas	Mauer	single	CF	9	1	0-4
25	Kyle Drabek/Shawn Camp/Mark Rzepczynski	4-2-11	at Toronto	Span	single	LF	6	1	1-5
26	Zach Stewart	9-5-11 (2)	Chicago-AL	Valencia	double	RF	8	0	0-4
27	Felix Hernandez/Steve Delabar	5-5-12	at Seattle	Span	single	RF	4	0	0-7
28	Anibal Sanchez	5-24-13	at Detroit	Mauer	single	CF	9	1	0-6
29	C. Young/F. Morales/K. Herrera/W. Davis/G. Holland	6-9-15	Kansas City	Plouffe	triple	RF	7	1	0-2
30	Taijuan Walker	7-31-15	Seattle	Sano	home run	LF	4	0	1-6
31	Corey Kluber	8-14-15	Cleveland	Mauer	home run	RF	4	0	1-6

PITCHING DATA - BACK-TO-BACK SHUTOUTS

PITCHER	DATE	OPPONENT	SCORE	HIT	LOSING PITCHEI
Camilo Pascual	5-15-61	at Chicago-AL	5-0	4	Cal McLish
	5-20-61	Kansas City	2-0	5	Joe Nuxhall
Camilo Pascual	8-23-61	at Chicago-AL	4-0	2	Cal McLish
	8-29-61	New York-AL	3-0	4	Ralph Terry
Camilo Pascual	9-17-61	at Cleveland	5-0	8	Jim Perry
	9-23-61	Washington	10-0	2	Pete Burnside
Camilo Pascual	6-26-62	at New York-AL	5-0	9	Rollie Sheldon
	7-1-62	at Washington	9-0	5	Ray Rippelmeyer
Jim Grant	8-6-66	at Kansas City	5-0	4	Lew Krausse
	8-10-66	at California	2-0	8	Clyde Wright
Jim Grant	8-23-66	at Washington	7-0	5	Pete Richert
	8-27-66	at Chicago-AL	1-0	3	Gary Peters
Dean Chance	5-11-67	Kansas City	8-0	1	Jim Hunter
	5-16-67	at Chicago-AL	1-0	5	John Buzhardt
Jim Merritt	5-26-67	at Kansas City	5-0	5	Jim Nash
	5-30-67	at New York-AL	3-0	2	Fritz Peterson
Jim Perry	8-10-67	Washington	5-0	5	Barry Moore
	8-15-67	at California	4-0	6	Curt Simmons
Dean Chance	6-19-68	Washington	4-0	3	Joe Coleman
	6-24-68	at Chicago-AL	1-0	3	Bob Priddy
Bert Blyleven	4-7-71	Milwaukee	4-0	4	Lew Krausse
marking about the	4-12-71	at Kansas City	2-0	3	Dick Drago
Dick Woodson	8-1-72	at Texas	3-0	3	Pete Broberg
	8-5-72	Oakland	4-0	5	Vida Blue
Bert Blyleven	5-24-73	Kansas City	2-0	1	Dick Drago
ALL CONTRACTOR	5-29-73	at Milwaukee	1-0	6	Jim Slaton
Bert Blyleven	6-16-73	at Detroit	5-0	4	Joe Coleman
	6-21-73	California	1-0	8	Clyde Wright
Jim Hughes	5-14-75	Cleveland	3-0	4	Gaylord Perry
	5-18-75	Milwaukee	6-0	4	Ed Sprague
Dave Goltz	8-31-76	Milwaukee	4-0	2	Bill Travers
	9-9-76	at Texas	6-0	3	Jim Umbarger
Frank Viola	5-1-88	at Boston	2-0	5	Jeff Sellers
	5-6-88	Boston	5-0	7	Jeff Sellers
Scott Erickson	4-26-91	Seattle	6-0	5	Randy Johnson
	5-1-91	Boston	1-0	2	Jeff Gray

YEAR	PITCHER	IP IP	YEAR	PITCHER	IP	YEAR	PITCHER	IP
1961	Ramos	264.1	-31	Hughes	249.2	1993	Tapani	225.2
1000	Pascual			Goltz		1000	S. Erickson	
	Kralick		1976	Goltz		1994		
	Kaat		1977	Goltz		1995		
1962	Kaat			Thormodsgard		1996	Radke	232.0
3,77	Pascual		1978	R. Erickson			Rodriguez	
	Kralick			Zahn		1997	Radke	
1963	Pascual			Goltz		1998	Radke	
	Stigman		1979	Koosman		1999	Radke	
1964	Pascual			Goltz			Milton	
	Kaat		1980	Koosman		2000	Radke	
1965	Grant	270.1		Zahn	232.2		Milton	200.0
	Kaat		1981			2001	Mays	233.2
1966	Kaat		1982	B. Castillo	218.2		Radke	
KC4	Grant			Havens			Milton	220.2
967	Chance		1983	Viola		2002	279	
	Kaat		1984	Viola		2003	Radke	212.1
	Merritt			Smithson			Lohse	
	Boswell	222.2		Butcher	225.0	2004	Santana	
1968	Chance	292.0	1985	Smithson	257.0		Radke	
	Merritt	238.1		Viola	250.2		Silva	203.0
	Kaat	208.0		Butcher		2005	Santana	
1969	Perry		1986	Blyleven			Radke	200.2
	Boswell			Viola		2006	Santana	233.2
	Kaat		1987	Blyleven		2007	Santana	
1970	Perry	278.2		Viola			Silva	202.0
	Kaat		1988	Viola	255.1	2008		
971	Blyleven	278.1		Blyleven	207.1	2009	Blackburn	205.2
	Perry			Anderson			Baker	200.0
	Kaat		1989		181011	2010	Pavano	221.0
1972	Blyleven		1990			2011	Pavano	
3000	Woodson		1991	Morris	246.2	2012	_	
	Perry			Tapani		2013	V.10	
1973	Blyleven			S. Erickson		2014	Hughes	209 2
974	Blyleven		1992	Smiley		2015		203.2
H HJ	Decker		10000	Tapani		2016		
1975	Blyleven			S. Erickson		2010		

PITCHING DATA - CONSECUTIVE SHUTOUTS

DATE	OPPONENT	SCORE	DATE	OPPONENT	SCORE	DATE	OPPONENT	SCOR
8-23-61	at Chicago		9-13-71	at California	1-0	9-15-84	at Texas	
8-24-61	at Chicago	3-0	9-15-71	at Milwaukee	1-0	9-16-84	at Texas	2-0
		. Colorest at						
8-26-62	Kansas City		9-6-72		2-0	6-26-88	at Oakland	
8-28-62	at Chicago	2-0	9-7-72	at Texas	4-0	6-26-88	at Oakland	5-0
			F 00 70	1 1 1		0.04.00		
6-4-63	at Kansas City		5-29-73		1-0	6-21-92	Seattle	
6-5-63	at Kansas City	4-0	5-30-73	at Milwaukee	4-0	6-22-92	California	2-0
7.04.00	4.011	0.0	C 00 70		Indiana Co. Trans.	5 0 00		
7-24-63	at Cleveland		6-28-73		4-0	5-8-03	at Tampa Bay	
7-24-63	at Cleveland	3-0	6-29-73	at Gainornia	4-0	5-9-03	Boston	3-0
5-30-65	at Washington	6.0	8-9-75	at Datroit	1-0	7-5-04	Kansas City	0.0
5-31-65	at Baltimore		8-10-75		4-0	7-5-04		
3-31-03	at Daitiiiiiie	0-0	0-10-73	at Detroit	4-0	7-0-04	Kansas City Kansas City	
7-5-65	Boston	2.0	9-23-76	at Chicago	3-0	7-7-04	nalisas Gity	12-0
7-6-65	Boston		9-25-76		6-0	9-2-04	Texas	2-0
7-0-03	D03t0II		3-23-70	Gaintinia		9-3-04	Kansas City	
6-24-68	at Chicago	1-0	9-7-81	Toronto	4-0	3-3-04	naiisas Gity	2=0
6-27-68	at Baltimore		9-8-81	Toronto	1-0	7-31-10	Seattle	1-0
0-27-00	at Daitimore		3-0-01	10101110	1-0	8-1-10	Seattle	
4-11-71	at Chicago	6-0	9-28-83	Toyas	3-0	0-1-10	Juliu	
4-12-71	at Kansas City		9-29-83	Tovas	2-0	OUT SHOW		
4-12-71	at Nansas Oity	2-0 1	3-23-03	10Ad3				
			A STORY	OF TWIN	2			- 01
DATE	OPPONENT	SCORE	DATE	OPPONENT	SCORE	DATE	OPPONENT	SCOR
5-21-61	Cleveland		7-8-73		0-7	1 4-29-93	at Detroit	
5-21-61	Cleveland		7-9-73		0-2	4-23-33	at Baltimore	
J-Z1-01	OICVEIBIIU	0-2	1-3-13	DUSCUIT	U-Z	4-30-33	at DaitiiilUIE	0-
8-10-62	at Los Angeles	0-1	9-28-74	at California	0-4	8-1-94	Baltimore	0-
8-11-62	at Los Angeles		9-29-74		0-4	8-2-94	Baltimore	
0-11-02	at Los Aliguics		J-2J-14	at Gamornia		0-2-34	Daitimore	
9-10-62	Los Angeles	0-5	7-19-78	New York	0-2	6-21-96	at Detroit	0-
9-11-62	Los Angeles		7-20-78		0-4	6-22-96	at Detroit	
3-11-02	LUS MIIGEIGS		7-20-70	New Tork	0-4	0-22-30	at Detroit	
4-21-63	at Chicago	0-8	9-6-78	Chicago	0-1	5-10-98	New York	0-
4-23-63	at Chicago	0-1	9-8-78		0-3	5-11-98	Baltimore	
4-20-00	at omcago		9-9-78		0-3	3-11-30	Daitimore	0
9-25-64	at Los Angeles	0-1	3=3=10	WIIIWaukee	0-3	9-7-99	Baltimore	0-
9-26-64	at Los Angeles		9-18-79	at Chicago	0-1	9-8-99	Baltimore	
3-20-04	at Los Aliguics		9-19-79		0-6	3-0-33	Daitimore	
5-3-68	at Cleveland	0-4	3 13 73	at omougo		9-7-02	Oakland	0-
5-4-68	at Cleveland		5-23-80	at Milwaukee	0-5	9-8-02	Oakland	
0 4 00	at oleveland		5-24-80		0-4	3 0 02	Oditiana	
8-26-68	at Washington	0-1	0 24 00	at minaukoo		9-5-11	Chicago	0-
8-27-68	at Washington		4-11-81	Oakland	0-3	9-6-11	Chicago	
0 27 00	at masnington		4-12-81		0-1	3 0 11	Omougo	
9-11-68	Cleveland	0-1	7 12-01	Juniana		5-1-12	at Los Angeles	η_
9-13-68	at Boston		8-18-81	at Detroit	0-3	5-2-12	at Los Angeles	
20 00	at Doston		8-19-81		0-4	0 2 12	at 200 / 111 golo 3	
5-15-69	Baltimore	0-5	0 13-01	at Dottoit		9-13-13	Tampa Bay	η_
5-17-69	Detroit	0-6	9-2-83	Baltimore.	0-1	9-14-13	Tampa Bay	0-
			9-3-83		0-13			
-4-72	at Boston	0-2				4-6-15	at Detroit	0-
-5-72	at Boston		9-7-86	at Boston	0-9	4-8-15	at Detroit	
			9-8-86		0-5	8 3		#2II
3-27-72	Detroit	0-1		in in its and only.		200		
8-28-72	Baltimore		8-5-90	at Seattle	0-4	1.0 80		
			8-6-90		0-6			
						0.00		
			ALL TIME	COMPLETE C	AME SHUTOUTS			10
PITCHER	#	PITCHER	ALL-THYE	#	PITCHER	#	PITCHER	590
	29				Corbin		Krueger	
	23				Koosman		Morris	
	18				Lohse		Reed	
	18				Pavano		Silva	
	11				Ramos		Slowey	
	11				Robertson		Smiley	
	10				Singer		Stange	
	10				Baker		Tewksbury	
	10				Duensing		25 pitchers	
	S7				Hall		TOTAL	
	7				Havens			
/ann								

PLAYER	SEASONS
1 BAD, Fernando, p	2016
BBOTT, Paul, p	1990-92
BERNATHY, Brent, 2b	2005
CHTER, A.J., p	2014-15
DAMS, Glenn, ofDAMS, Mike, of	1972-73
GOSTO, Juan, p	
GUILERA, Rick, p	1989-95, 96-99
LBERS, Andrew, p	2013, 16
LBURY, Vic, p	1973-76
LDRED, Scott, pLEN, Bernie, 2b	1962-66
LLEN, Chad, of	1999-01
ALLISON, Bob, of	1961-70
LTOBELLI, Joe, 1b	
LYEA, Brant, of	
NDERSON, Allan, p	2013-16
RDOIN, Danny, c	2000
RRIGO, Gerry, p	1961-64
RROYO, Fernando, p	1980-82
THERTON, Keith, pYALA, Luis, p	2009
ACKMAN, Wally, 2b	
ACSIK, Mike, p	1979-80
AKER, Chuck, ss	1981
AKER, Doug, ssAKER, Scott, p	1988-90
ALDWIN, James, p	
ALFOUR, Grant, p	2001, 03-05
ANE, Eddie, p	1973, 75-76
BANKS, George, 3b	
ANKS, Willie, p	1991-93
APTIST, Travis, pARNES, John, of	2000-01
ARBER, Steve, p	1970-71
ARTLETT, Jason, ss	2004-07, 14
ASS, Brian, p	2008
ASS, Randy, 1b	1977
ATISTA, Tony, 3bBATTEY, Earl, c	1961_67
AYLOR, Don, of	1987
EANE, Billy, of	1986-87
ECKER, Rich, of	1993-97
SECQUER, Julio, 1b	
EDROSIAN, Steve, p EIMEL, Joe, p	2004
ENNETT, Erik, p	1996
BENSON, Joe, of	2011
ERENGUER, Juan, p	
ERESFORD, James, if	
ERGMAN, Sean, pERNIER, Doug, if	2012_15
ERRIOS. Jose, p	2015-15
ERRIOS, Jose, p BERTOIA, Reno, 3b	1961
EST, Karl, p	1988
ETHEA, Bill, 2b	
ITTIGER, Jeff, pLACKBURN, Nick, p	2007-12
LAKE, Casey, 3b	
LANCO, Henry, c	2004
BLOOMFIELD, Bud, 2b	1964
LYLEVEN, Bert, p	1970-76, 85-88
BOND, Walter, ofONIKOWSKI, Joe, p	1967
ONSER, Boof, p	2006-09
OOKER, Greg, p	1989
OONE, Bret, 2b	
OSHERS, Buddy, p	2016—
OYER, Blaine, rhp	
ORDERS, Pat, cORGMANN, Glenn, c	1972-70
ORIS, Paul, p	
BOSTOCK, Lyman, of	
BOSWELL, Dave, p	1964-70
OURQUE, Pat, 1b	1974
OWEN, Rob, c	
	1997
OWVERS, Shalle, p	
OWYER, Travis, p	1969
RANDON, Darrell, p	1969
OWERS, Shane, p. OWYER, Travis, p. RANDON, Darrell, p. RAUN, Steve, of. REDE, Brent, of. RESLOW, Craig, p.	1969 1971-76 1996-97

PLAYER PRINCIPLE OF	SEASON
BRIGGS, John, of	1992-93, 9
BROWN, Darrell, of	1983-8
BROWN, Jarvis, of	1991-9
*BRUCKBAUER, Fred, p	
BRUETT, J.T., of	1992-9
BRUMMETT, Greg, p	
BRUNANSKY, Tom, of	1982-8 1970-1
BUCHANAN, Brian, of	2000-0
*BULLING, Terry, c	
BULLOCK, Eric, of	198
BURNETT, Alex, p	2010-1
BURROUGHS, Sean, if	20
BURTON, Jared, p	2012-
BUSCHER, Brian, 3b	2007-
BUSH, Randy, of	1982-
BUTCHER, John, p	
BUTERA, Drew, c	1980_82
BUTLER, Bill, p	1974-75,
BUXTON, Byron, of	
CABRERA, Orlando, ss	201
CALI, Carmen, p	
CAMPBELL, Bill, p	1973-
CAMPBELL, Kevin, p	1994-
CANDELARIA, John, p	19
CANIZARO, Jay, 2b	2000-
CAPPS, Matt, p	2010-
CARDENAS, Leo, ss	
CAREW, Rod, 1bCARLTON, Steve, p	
CARRASCO, Hector, p	1998-2000, (
CARRITHERS, Don, p	19
CARROLL, Jamey, ifCARSON, Matt, of	2012-
CASIAN, Larry, p	1990-
CASILLA, Alexi, if	2006-
*CASTILLO, Bobby, p	1982-
*CASTILLO, Carmelo, of CASTILLO, Luis, 2b	
CASTINO, John, 2b	1979-
CASTRO, Juan, ss	2005-
CENTENO, Juan, c	20
*CHANCE, Dean, p Chargois, J.T., p	1967- 2016.
CHILES, Rich, of	1977-
CHRISTENSEN John of	19
CIMINO, Pete, p	1965-
CLARK, Howie, if	20
CLARK, Jerald, of	19
CLARK, Ron, 3b	1966-
COLABELLO, Chris, 1b	2013-
COLE, Alex, of	1994-
*COLLUM, Jackie, p	19
COMSTOCK, Keith, p	
CONDREY, Clay, p*CONSOLO, Billy, ss	20
COOK Mike n	19
COOMER, Ron, 1b-3b	1995-20
COOPER, Don, p	1981-
CORBETT, Doug, p CORBIN, Ray, p	1980
CORCORAN, Tim, 1b	
CORDOVA, Marty, of	1995-
CORREIA, Kevin, p	2013-
COTTS, Neal, pCRAIN, Jesse, p	20
CREDE, Joe, 3b	2004-
CRESSEND, Jack, p	2000-
*CRIDER, Jerry, p	19
CUBBAGE, Mike, 3b	1976-
CUDDYER, Michael, if-ofCUMMINGS, Midre, of	2001- 1999-20

PLAYER	SEASONS	PLAYER GIBSON, Kyle, p	SEASONS 2013—
	1000 04	*GIEL, Paul, p	
DAILEY, Bill, p		GLADDEN, Dan, of	
DARNELL, Logan, p		GOLTZ, Dave, p	
DAVID, Andre, of		GOMEZ, Carlos, of	
DAVIDSON, Cleatus, 2b		GOMEZ, Chris, if	
DAVIDSON, Mark, of		GOMEZ, Luis, ss	
DAVIS, Chili, dh		*GOMEZ, Ruben, p GONZALEZ, German, p	
DAVIS, Ron, p	1982-86	GOODWIN, Danny, 1b	
DE VRIES, Cole, p		GORINSKI, Bob, of	
DEAN, Pat, p		GORYL, John, 2b	
*DECKER, Joe, p		GOZZO, Mauro, p	
DEDUNO, Samuel, p		GRAHAM, Dan, 3b	
DELANEY, Rob, p		GRAHAM, JR, p	
DEMPSEY, Rick, c DePAULA, Julio, p		GRANGER, Wayne, p	
DESHAIES, Jim, p		GRANT, Jim, p	
DIAMOND, Scott, p		GRAY, Jeff, p	
DICKEY, R.A., p		GREEN, Lenny, of	
DINKELMAN, Brian, if-of		GREISINGER, Seth, p	
DOBBEK, Dan, of		GROSSMAN, Robbie, of	
DOUMIT, Ryan, c		GRZENDA, Joe, p	
DONOHUE, Jim, p		GUERRIER, Matt, p	
DOTTER, Gary, p	1961, 63-64	GUTH, Bucky, ss	
DOZIER, Brian, if		GUTHRIE, Mark, p	
DRUMMOND, Tim, p		GUZMAN, Cristian, ss	
DUENSING, Brian, p			
DUFFEY, Tyler, p			
DUMATRAIT, Phil, p		HACKER, Eric, p	2011
DUNN, Steve, 1b DURBIN, J.D., p		HALE, Chip, 2b	
DURANT, Mike, c		HALL, Jimmie, of	
DUVALL, Mike, p		HALL, Tom, p	
DWYER, Jim, of		HAMM, Pete, p	
DYER, Mike, p		HANSELL, Greg, p	
		HANDS, Bill, p	1973-74
		HARDY, Carroll, of	
EDENS, Tom, p	1001 02	HARDY, J.J., ss	
EDWARDS, Dave, of		HARPER, Brian, c	
EISENREICH, Jim, of		HARRIS, Brendan, if	
ENGLE, Dave, c		HARRIS, Greg, p	
ERICKSON, Roger, p		HARRISON, Roric, p	
ERICKSON, Scott, p		HART, Mike, of	
ESCOBAR, Eduardo, if		HARTLEY, Mike, p HARTZELL, Paul, p	1993
ESPINOZA, Alvaro, ss	1984-86	HATCHER, Mickey, of	
EUFEMIA, Frank, p		HAVENS, Brad, p	
EVERETT, Adam, ss		HAWKINS, LaTroy, p	
EYRE, Willie, p	2006	HAYDEL, Hal, p	
		HEATON, Neal, p	
		HEINTZ, Chris, c	
FAEDO, Lenny, ss		HENDRIKS, Liam, p	
FELTON, Terry, p		HENN, Sean, p	2009
FERRER, Sergio, ss		*HENRY, Ron, c	
FETTERS, Mike, p		HERNANDEZ, Jackie, ss	
FIEN, Casey, p		HERNANDEZ, Livan, p	2008
FIFE, Dan, p		HERNANDEZ, Pedro, p	
FILSON, Pete, p		HERR, Tom, 2b	
FIORE, Tony, pFISCHER, BIII, p		HERRMANN, Chris, c	
FLORES, Randy, p		HICKS, Aaron, of	
LORIMON, Pedro, if		HILL, Donnie, inf* *HILL, Herman, of	1000.70
ONTENOT, Ray, p		HISLE, Larry, of	1072 77
FORD, Dan, of		HOBBS, Jack, p	1021
FORD, Lew, of		HOCKING, Denny, ss	1993_03
*FORNIELES, Mike, p		HODGE, Ed, p	1984
FOSNOW, Jerry, p		HOEY, Jim, p	2011
FOX, Matt, p	2010	HOLLINS, Dave, 3b	1996
FRAZIER, George, p	1986-87	HOLLY, Jeff, p	1977-79
REDERICK, Kevin		HOLM, Steve, c	2011
FRYER, Eric, c		HOLT, Jim, of	1968-74
UENTES, Brian, p ULD, Sam, of	2010	HORSMAN, Vince, p	1995
		*HOWE, Steve, p	
ULTZ, Aaron, p		HRBEK, Kent, 1b	
FUNDERBURK, Mark, of	1981, 85	HUBER, Justin, 1b	
		HUDSON, Orlando, 2b	2010
		HUGHES, Dusty, p	
GABINO, Armando, p		HUGHES, Jim, p	1974-77
GAETTI, Gary, 3b		HUGHES, Luke, if	
GAGNE, Greg, ss		HUGHES, Philip p	
GARAGOZZO, Keith, p		HUMBER, Philip, p	Z008-09
GARCES, Rich, p		HUNDLEY, Randy, c	
GARDNER, Billy, 2b		HUNTER, Torii, of HUSKEY, Butch, of	
GARZA, Matt, p		HUSKET, Dutch, Of	2000
GASSNER, Dave, p GATES, Brent, 2b-3b			
GEBHARD, Bob, p			
JEDHAND, DUD, P			

PLAYER	SEASONS
INGRAM, Riccardo, of	
IZQUIERDO, Hank, c	1967
ACKSON, Darrell, p	1978-82
ACKSON, Darrin, of	1997
ACKSON, Mike, p	2002
ACKSON, Ron, 1b	
ACKSON, Roy Lee, p	
JACOBS, Lamar, of	
AMES, Chuck, p	
ARVIS, Kevin, p	
ENSEN, Marcus, c	
MINEZ, Houston, ss	
DHNSON, Adam, p	
DHNSON, Dave, p	1977-78
DHNSON, Kris, p	2014
DHNSON, Randy, of	1982
DHNSON, Tom, p	1974-78
DHNSTON, Greg, of	1980-81
DNES, Garrett, 1b-of	2007
ONES, Jacque, of	1999-05
DNES, Todd, p DRGENSEN, Ryan, c	2001
DRGENSEN, Ryan, C	1989 92.02
그 그 그 그리는 그 종등에 오는 내용에 되는 것 같아.	1303, 32-30
AAT, Jim, p	1961-73
ELLER, Ron, p	
KELLY, Pat, of	1967-68
ELLY, Roberto, of	1996-97
ELLY, Tom, 1b	1975
EPLER, Max, of	2015—
EPPEL, Bobby, p	
ELTY, Bobby, of	
KILLEBREW, Harmon, 1b	
INDALL, Jerry, 2bINNEY, Matt, p	
INNUNEN, Mike, p	
INTZLER, Brandon, p	2016-
IPPER, Bob, p	
LAWITTER, Tom, p	
KLINE, Ron, p	
LINGENBECK, Scott, p	
LINK, Joe, p	
KLIPPSTEIN, Johnny, p	
NOBLAUCH, Chuck, 2b	
OMATSU, Erik, of OOSMAN, Jerry, p	
ORECKY, Bobby, p	
OSCO, Andy, of	1965-67
OSKIE, Corey, 3b	1998-04
OSTRO, Frank, of	1964-65, 67-69
KRALICK, Jack, p	1961-63
RUEGER, Bill, p	
UBEL, Jason, of	2004-11, 14
UNTZ, Rusty, of	1983
AMB, David, if	
AMB, Mike, 3b	
ANDREAUX, Ken, of	
ARKIN, Gene, 1b	
aROCHE, Dave, p	
ASHER, Fred, pATHAM. Bill. p	
ATHAM, BIII, p	
AUDNER, Tim, c	
AWTON, Matt, of	
LEA, Charlie, p	1988
EACH, Terry, p	1990-91
eCROY, Matthew, c-1b EE, Derek, of	2000-05, 07
EE, Don, p	1961-62
EIUS, Scott, 3b	
LEMON, Jim, of EPCIO, Ted, 3b	
LI UIV, IEU, JU	
FWIS lim n	1303
	2016
IGHT, Pat, p	
IGHT, Pat, pINCOLN, Mike, p	1999-2000
EWIS, Jim, p. (IGHT, Pat, p. INCOLN, Mike, p. IRIANO, Francisco, p. IRIANO, Nelson, 2b.	1999-2000

PLAYER	SEASON
LITTLE, Jeff, p LOHSE, Kyle, p	198
LOMBARDOZZI, Steve, 2b	1985-8
LOOK, Bruce, c	196
*LOWRY, Dwight, c LUEBBER, Steve, p	
LUNDSTEDT, Tom, c	1971-72, 1971-72, 197
LYSANDER, Rick, p	1983-8
M	
MAAS, Kevin, 1b MACHADO, Alejandro, if	
MACK, Shane, of	
MACKANIN, Pete, 2b	
MACRI, Matt, if MAHAY, Ron, p	200
MAHOMES, Pat, p	
MAKSUDIAN, Mike, c-1b	
MALONEY, Matt, pMANNING, Jim, p	20
MANRIQUE, Fred, 2b	19
MANSHIP, Jeff, p	2009-
MANUEL, Charlie, of*MARANDA, Georges, p*	
MARQUIS, Jason, p	20
MARSHALL, Mike, p	1978-
*MARTIN, Billy, 2b *MARTINEZ, Orlando, ss	
MARTINEZ, Tippy, p	
MARTIS, Shairon, p	20
MASON, Mike, p MASTELLER, Dan, 1b-of	19
MASTROIANNI, Darin, of	2012-14.
MAUER, Joe, c-1b	
MAXWELL, Jason, 2b MAY, Trevor, p	
MAYS, Joe, p	1999-20
McCABE, Joe, c	19
McCARTY, Dave, 1b-of	
*McDEVITT, Danny, p	
McDONALD, Darnell, of	20
WCKAY, Dave, 3b WEARES, Pat, ss	19/5-
MEIER, Dave, of	1984-
MEJIA, Adalberto, p	
MENDOZA, Minnie, 3b MERCADO, Orlando, c	19
MERCED, Orlando, 1b-of	19
MERRIMAN, Brett, p	
MERRITT, Jim, p MERULLO, Matt, c	
MEYER, Alex, p	2015-
MIENTKIEWICZ, Doug, 1b	1998-
MIJARES, Jose, p MILBOURNE, Larry, 2b	
MILCHIN, Mike, p	19
MILLER, Bob, p	
WILLER, Corky, cWILLER, Damian, c	20
MILLER, Jason, p	20
MILLER, Travis, p	
MILONE, Tommy, pMILTON, Eric, p	2014- 1998
MINCHER, Don, 1b	1961-
MITCHELL, Bobby, of	1982-
MITTERWALD, George, c	
MOHR, Dustan, of	2001-
MOLITOR, Paul, dh-1b	1996-
MONROE, Craig, of MONZON, Dan, 2b	20
MOORE, Ray, p	
MORALES, Jose, c	1978-
MORALES, Jose, c	
WORALES, Kendrys, dh-1b WORGAN, Mike, p	19
MORILLO, Juan, p	20
MORNEAU, Justin, 1b MORRIS, Danny, p	2003-
MORRIS, Jack, p	19
MORRIS, Warren, if	20
MOSES, John, of MOTA, Danny, p	1988-
MULHOLLAND, Terry, p	2004-
MULVEY, Kevin, p	20
MUNOZ, Oscar, p	19

PLAYER	SEASONS	PLAYER	SEASONS
MUNOZ, Pedro, of	1990-95	PRIETO, Alex, if	2003-04
MURPHY, John Ryan, c		PRINCE, Tom, c	
MYERS, Greg, c	1996-97	*PUCKETT, Kirby, of	
		PULIDO, Carlos, p PUNTO, Nick, if	
N MANAGED A Mishael	2002	PUTNAM, Pat, 1b	
NAKAMURA, Micheal, p NARAGON, Hal, c			
NASH, Cotton, 1b			
NATHAN, Joe, p		QUILICI, Frank, 2b	1965, 67-70
NAULTY, Dan, p	1996-98	QUINLAN, Tom, 3b	1996
NEAGLE, Denny, p		QUINONES, Luis, if	1992
NELSON, Mel, p			
NESHEK, Pat, p NETTLES, Graig, of		R	
NETTLES, Jim, of	1970-72	RAABE, Brian, 2b	1995-96
NEVIN, Phil, dh	2006	RABE, Josh, ofRADKE, Brad, p	
NEWMAN, AI, if		RADLOSKY, Rob, p	1999
*NIEKRO, Joe, p		RAMIREZ, Neil, p	
NIEMANN, Randy, p		RAMIREZ, Wilkin, of	
NIESON, Chuck, p		RAMOS, Pedro, p	
NIETO, Tom, c NISHIOKA, Tsuyoshi, if		RAMOS, Wilson, c	
NIXON, Otis, of		RANDALL, Bob, 2b	
*NIXON, Russ, c		RATH, Gary, p	
NOLASCO, Ricky, p		RATLIFF, Paul, cRAUCH, Jon, p	
NORTON, Tom, p	1972	RAWLEY, Shane, p	
NORWOOD, Willie, of	1977-80	REARDON, Jeff, p	
NOSSEK, Joe, of		REBOULET, Jeff, if	1992-96
NUNEZ, Eduardo, if		REDFERN, Pete, p	1976-82
The second secon		REDMAN, Mark, p	
OCHOA, Alex, of	1000	REDMOND, Mike, c	
		REED, Darren, of	
O'CONNOR, Jack, p O'ROURKE, Ryan, p		REED, Jeff, c REED, Rick, p	
OELKERS, Bryan, p		REESE, Rich, 1b	
OFFERMAN, Jose, if		RENICK, Rick, 3b	
OJEDA, Augie, if		REPKO, Jason, of	
OLIVA, Tony, of	1962-76	RESTOVICH, Michael, of	2002-04
OLIVERAS, Francisco, p		REVERE, Ben, of	
OLIVEROS, Lester, p		REYES, Dennys, p	
OLLOM, Jim, p		RINCON, Juan, p	
OLSON, Greg, c	1909	RITCHIE, Todd, p	
OROSCO, Jesse, p		RIVERA, Bombo, of	1978-80
ORTIZ, David, 1b		RIVERA, Rene, c	
ORTIZ, Junior, c		ROA, Joe, p	2004
ORTIZ, Ramon, p	2007	ROBERTSON, Rich, p	
		ROBERTSON, Tyler, p	
		ROBINSON, Shane, of	
PACELLA, John, p		RODRIGUEZ, Frank, p RODRIGUEZ, Jose, p	
PAGLIARULO, Mike, 3b		RODRIGUEZ, Juse, p	
*PALMQUIST, Ed, p		RODRIGUEZ, Vic, 3b	
PARK, Byung Ho, 1b-dh PARKS, Derek, c		ROENICKE, Josh, p	
PARMELEE, Chris, 1b-of		ROGERS, Kenny, p	2003
PARRA, Jose, p		ROGERS, Taylor, p	
PASCUAL, Camilo, p		ROGGENBURK, Garry, p	
PASHNICK, Larry, p	1984	*ROLAND, Jim, p	
*PASTORE, Frank, p		ROLLINS, Rich, 3b ROMERO, J.C., p	
PAVANO, Carl, p		ROOF, Phil, c	
PAZIK, Mike, p PELFREY. Mike, p		ROSARIO, Eddie, of	
PERDOMO, Luis		*ROSEBORO, John, c	
PERKINS, Dan, p		RUIZ, Randy, 1b	2008
PERKINS, Glen, p		RYAN, Jason, p	1999-2000
PERLOZZO, Sam, 2b		RYAN, Michael, of	2002-05
PERRANOSKI, Ron, p	1968-71		
PERRY, Jim, p		5	
PERZANOWSKI, Stan, p		*SADOWSKI, Ted, p	
PETTIBONE, Jay, p PIERZYNSKI, A.J., c		SALAS, Mark, c	
PINO. Yohan, p		SAMPSON, Benj, p SANCHEZ, Alex, of	
PINTO, Josmil, c		SANDERS, Ken, p	
PITTARO, Chris, 2b		SANFORD, Mo, p	
PLEIS, Bill, p		SANTANA, Danny, if-of	
PLOUFFE, Trevor, if	2010-16	SANTANA, Ervin, p	2015—
POEPPING, Mike, of		SANTANA, Johan, p	
POLANCO, Jorge, if		SANTIAGO, Hector, p	
PONSON, Sidney, p		SANO, Miguel, if-of SAVAGE, Jack, p.	
PORTUGAL, Mark, p*POST. Wally, of		SCARCE, Mac, p	
POWELL, Hosken, of		SCHAFER, Jordan, of	
POWELL, Paul, of		SCHAFER, Logan, of	
*POWER, Vic, 1b		SCHATZEDER, Dan, p	
PRESLEY, Alex, of		*SCHROLL, AI, p	1961
PRESSLY, Ryan, p		SCHROM, Ken, p	
PRIDIE, Jason, of	2008	SCHUELER, Ron, p	

HSTORY/RECORDS

CHULLSTROM, Erik, p	SEASON
OHULESTRUM, EHR, P	1994-9
SEARS, Todd, 1b SERAFINI, Dan, p	2002-0
SERAFINI, Dan, p	1996-9
SERUM, Gary, p	1977-7
SEVCIK, John, c	196
SHAVE Ion 3h	190
HELLENBACK, Jim, p. SHIELDS, Steve, p	197
PUICING Chara a	100
HILLDS, Sieve, P	100
SIEBLER, Dwight, p	1002 (
SIERRA, Ruben, of	200
SILVA, Carlos, p	2004-0
INGER, Bill, p	197
SINGÉR, Bill, p	2010-1
SLOWEY, Kevin, p	2007-1
SMALLEY, Roy, ss	1976-82, 85-8
MITH Mike n	200
MITH, Ray, c MITH, Roy, p MITHSON, Mike, p	1981-8
MITH Roy n	1986-9
MITHSON Mike n	1084-9
SMILEY, John, p	100
NVDED lim 2h	1001 02 0
NYDER, Jim, 2b	1961-62, t
ODERHOLM, Eric, 3b	19/1-/
OFIELD, Rick, of ORRENTO, Paul, 1b	1979-8
UKKENIU, Paul, 1b	1989-9
SPAN, Denard, of	2008-1
SPEIER, Chris, ss	198
TAHOWAY CH 1L	1002 05 0
TANFIELD, Kevin, p	197
TAHOVIAN, SCUIT, 10 TIANNELD, Kevin, p TANGE, Lee, p TANGE, Im, p TCLAIRE, Randy, p	1961-6
TALIFFER Tim n	201
T CLAIRE Randy n	109
TEINDACH Torns o	1007 (
STEINBACH, Terry, c	1997-3
TENHOUSE, Mike, of	198
STEPHEN, Buzz, p	196
STEPHEN, Buzz, p STEVENS, Dave, p STEWART, Shannon, of	1994-9
TEWART, Shannon, of	2003-0
STIGMAN, Dick, p	1962-6
STOBBS, Chuck, p	196
TRAKER, Les. n.	1987-8
STOBOS, GIGUK, P. STRAKER, Les, p. STRICKLAND, Jim, p. SULLIVAN, Frank, p.	1971-7
SIII I IVAN Frank n	1962-6
SUTTON, John, p	107
SUZUKI, Kurt, c	2017-1
SWARZAK, Anthony, p	2000 11 1
SWINDELL, Greg, p	1007 (
APANI, Kevin, p	1989-9
ERRELL, Jerry, ss	1973-7
EUFEL, IIM, ZD	1983-8
	1997-9
FWKSBURY Bob. n.	
EWKSBURY, Bob, p	197
EWKSBURY, Bob, p	197
EWKSBURY, Bob, p	197
EWKSBURY, Bob, p. HHELBAR, Caleb, p. HOMAS, Brad, p. HOMAS (Plete of	2013-1 2001, (2012-1
EWKSBURY, Bob, p. HHELBAR, Caleb, p. HOMAS, Brad, p. HOMAS (Plete of	2013-1 2001, (2012-1
EWKSBURY, Bob, p. HAYER, Greg, p. HIELBAR, Caleb, p. HOMAS, Brad, p. HOMAS, Clete, of HOMAS, George, of	
EWKSBURY, Bob, p. HAYER, Greg, p. HIELBAR, Caleb, p. HOMAS, Brad, p. HOMAS, Clete, of. HOMAS, George, of. HOME, Jim, if.	
EWKSBURY, Bob, p. HAYER, Greg, p. HIELBAR, Caleb, p. HOMAS, Brad, p. HOMAS, Clete, of. HOMAS, George, of. HOME, Maron, D.	
EWKSBURY, Bob, p. HAYER, Greg, p. HIELBAR, Caleb, p. HOMAS, Brad, p. HOMAS, Ciete, of. HOMAS, George, of. HOME, Maron, p.	
EWKSBURY, Bob, p. HAYER, Greg, p. HIELBAR, Caleb, p. HOMAS, Brad, p. HOMAS, Clete, of. HOMAS, George, of. HOME, Im, if. HOME, Im, if. HOMPSON, Aaron, p. THOMPSON, Danny, SS.	
EWKSBURY, Bob, p. HAYER, Greg, p. HIELBAR, Caleb, p. HOMAS, Brad, p. HOMAS, Clete, of. HOMAS, George, of. HOMAS, George, of. HOME, Jim, if. HOMPSON, Aaron, p. THOMPSON, Jamy, S. HORMODSGARD, Paul, p.	
EWKSBURY, Bob, p. HAYER, Greg, p. HIELBAR, Caleb, p. HOMAS, Brad, p. HOMAS, George, of HOMAS, George, of HOME, Jim, if HOME, Jim, if HOMPSON, Aaron, p. THOMPSON, Danny, ss. HORMODSCARD, Paul, p. IJANT, Liuis, p.	197 2013- 2001, (2012- 19 2010- 2014- 1970- 1977- 19 2004-
EWKSBURY, Bob, p. HAYER, Greg, p. HIELBAR, Caleb, p. HOMAS, Brad, p. HOMAS, George, of. HOMAS, George, of. HOMES DIM, Aron, p. THOMPSON, Aron, p. THOMPSON, Danny, ss. HORMODSGARD, Paul, p. HANT, Luis, p. HFEE, Erry, 3b.	19 2013- 2001, (2012- 19 2010- 2014- 1970- 1977- 19 2004- 1969-
EWKSBURY, Bob, p. HAYER, Greg, p. HIELBAR, Caleb, p. HOMAS, Brad, p. HOMAS, George, of. HOMAS, George, of. HOMES DIM, Aron, p. THOMPSON, Aron, p. THOMPSON, Danny, ss. HORMODSGARD, Paul, p. HANT, Luis, p. HFEE, Erry, 3b.	19 2013- 2001, (2012- 19 2010- 2014- 1970- 1977- 19 2004- 1969-
EWKSBURY, Bob, p. HAYER, Greg, p. HIELBAR, Caleb, p. HOMAS, Brad, p. HOMAS, Clete, of. HOMAS, George, of. HOME, Im, if. HOMPSON, Aaron, p. HHOMPSON, Aaron, p. HOMPSON, Danny, SS. HORMODSGARD, Paul, p. IANT, Luis, p. IFFEE, Terry, 3b ISCHINSNI, Tom, c. OLBERT, Matt, if	19; 2013-1 2001, (2012-1 19; 2010-1 2014-1 1970-7 1977-1 1969-1 2004-1 1988-8
EWKSBURY, Bob, p. HAYER, Greg, p. HIELBAR, Caleb, p. HOMAS, Brad, p. HOMAS, Clete, of. HOMAS, George, of. HOME, Im, if. HOMPSON, Aaron, p. HHOMPSON, Aaron, p. HOMPSON, Danny, SS. HORMODSGARD, Paul, p. IANT, Luis, p. IFFEE, Terry, 3b ISCHINSNI, Tom, c. OLBERT, Matt, if	19; 2013-1 2001, (2012-1 19; 2010-1 2014-1 1970-7 1977-1 1969-1 2004-1 1988-8
EWKSBURY, Bob, p. HAYER, Greg, p. HIELBAR, Caleb, p. HOMAS, Brad, p. HOMAS, Clete, of. HOMAS, George, of HOME, Jim, if HOME, Jim, if HOMPSON, Aaron, p. THOMPSON, Janon, p. THOMPSON, Janon, p. HOMPSON, Janon, p. HOMPSON, Janon, p. HORMODSGARD, Paul, p. IANT, Luis, p. IFFEE, Ierry, 3b. ISCHINSNI, Tom, c. OUBERT, Matt, if OUIVER, Fred, p. OUIVER, Fred, p. OUIVER, Fred, p.	19; 2013-1 2001, (2012-1 197) 2014-1 1970-7 1977-7 1969-7 2004-1 1969-7 2008-1 1988-8 2013-1
EWKSBURY, Bob, p. HAYER, Greg, p. HIELBAR, Caleb, p. HOMAS, Brad, p. HOMAS, Clete, of. HOMAS, George, of HOME, Im, if, HOME, Im, if, HOMPSON, Aaron, p. THOMPSON, Aaron, p. JIANT, Luis, p. HEFEE, Ierry, 3b. ISCHINSKI, Tom, c. OLIBERT, Matt, if. OLIVER, Fred, p. ONKIN, Michael, p. ONKIN, Michael, p. ONKIN, Michael, p. ONKIN, Michael, p.	19; 2013-1 2001, (2012-1 19; 2010-1 2014-1 1970-7 1977-7 2004-(2008-1 1988-8 2013-1 19
EWKSBURY, Bob, p. HAYER, Greg, p. HIELBAR, Caleb, p. HOMAS, Brad, p. HOMAS, Clete, of. HOMAS, George, of HOME, Im, if, HOME, Im, if, HOMPSON, Aaron, p. THOMPSON, Aaron, p. JIANT, Luis, p. HEFEE, Ierry, 3b. ISCHINSKI, Tom, c. OLIBERT, Matt, if. OLIVER, Fred, p. ONKIN, Michael, p. ONKIN, Michael, p. ONKIN, Michael, p. ONKIN, Michael, p.	19; 2013-1 2001, (2012-1 19; 2010-1 2014-1 1970-7 1977-7 2004-(2008-1 1988-8 2013-1 19
EWKSBURY, Bob, p. HAYER, Greg, p. HIELBAR, Caleb, p. HOMAS, Brad, p. HOMAS, Cete, of. HOMAS, George, of. HOME, Jim, if. HOME, Jim, if. HOMPSON, Aaron, p. "HOMPSON, Danny, ss. HORMODSGARD, Paul, p. JIANT, Luis, p. IFFEE, Ierry, 3b. ISCHINSKI, Tom, c. OLIBERT, Mart, if. OLIVER, Fred, p. OMKIN, Michael, p. OWKY, Kelvin, Ib. SOONI, Rene, of.	193 2013-1 2001, (2012-1 2010-1 2010-1 2014-1 1970- 1977- 1973 2004-(1988-6 2013- 1988-6 2013- 1988-6 2019-6 201
EWKSBURY, Bob, p. HAYER, Greg, p. HIELBAR, Caleb, p. HOMAS, Brad, p. HOMAS, Cete, of. HOMAS, George, of. HOME, Jim, if. HOME, Jim, if. HOMPSON, Aaron, p. "HOMPSON, Danny, ss. HORMODSGARD, Paul, p. JIANT, Luis, p. IFFEE, Ierry, 3b. ISCHINSKI, Tom, c. OLIBERT, Mart, if. OLIVER, Fred, p. OMKIN, Michael, p. OWKY, Kelvin, Ib. SOONI, Rene, of.	193 2013-1 2001, (2012-1 2010-1 2010-1 2014-1 1970- 1977- 1973 2004-(1988-6 2013- 1988-6 2013- 1988-6 2019-6 201
EWKSBURY, Bob, p. HAYER, Greg, p. HIELBAR, Caleb, p. HOMAS, Brad, p. HOMAS, Clete, of. HOMAS, George, of. HOME, Jim, if. HOMPSON, Aaron, p. THOMPSON, Danny, SS. HORMODSGARD, Paul, p. IANT, Luis, p. HFFEE, Terry, 3b. ISCHINSKI, Tom, c. OLJERT, Matt, if. OLJVER, Fred, p. OWKIN, Michael, p. ORVE, Kelvin, 1b. OSONI, Rene, of. TOVAR, Cesar, of. ROMBLEY, Mike, p. SSMIS, George, p.	193 2013-1 2001, (2012-1 2010-1 2014-1 1970-1 1977-1 1977-2 2004-(1969-2 2008-1 1988-6 2013 1988-6 2013 1999-99.20
EWKSBURY, Bob, p. HAYER, Greg, p. HIELBAR, Caleb, p. HOMAS, Brad, p. HOMAS, Brad, p. HOMAS, George, of HOME, Jim, if, HOME, Jim, if, HOMPSON, Aaron, p. THOMPSON, Aaron, p. JIANT, Luis, p. HEFEE, Terry, 3b. ISCHINSKI, Tom, c. OLIBERT, Matt, if. OLIVER, Fred, p. ONKIN, Michael, p. ONKIN, Michael, p. OSONI, Rene, of. TOVAR, Cosar, of. ROMBLEY, Mike, p. SAMIS, George, p. UNINELL, Lee, p.	199 2013-1 2001, (2012-1 199 2010-1 2010-1 2014-1 1970 1977 199 2004-(2008-1 1988-8 2013 1988-8 201 1998-9 201 1999-99, 200
EWKSBURY, Bob, p. HAYER, Greg, p. HIELBAR, Caleb, p. HOMAS, Brad, p. HOMAS, Brad, p. HOMAS, George, of HOME, Jim, if, HOME, Jim, if, HOMPSON, Aaron, p. THOMPSON, Aaron, p. JIANT, Luis, p. HEFEE, Terry, 3b. ISCHINSKI, Tom, c. OLIBERT, Matt, if. OLIVER, Fred, p. ONKIN, Michael, p. ONKIN, Michael, p. OSONI, Rene, of. TOVAR, Cosar, of. ROMBLEY, Mike, p. SAMIS, George, p. UNINELL, Lee, p.	199 2013-1 2001, (2012-1 199 2010-1 2010-1 2014-1 1970 1977 199 2004-(2008-1 1988-8 2013 1988-8 201 1998-9 201 1999-99, 200
EWKSBURY, Bob, p. HAYER, Greg, p. HIELBAR, Caleb, p. HOMAS, Brad, p. HOMAS, Selete, of. HOMAS, George, of. HOME, Im, if. HOMPSON, Aaron, p. HHOMPSON, Aaron, p. HHOMPSON, Danny, SS. HORMODSGARD, Paul, p. IANT, Luis, p. IFFEE, Terry, 3b. ISCHINSNI, Tom, c. OLBERT, Matt, if. OULFER, Fred, p. ONKIN, Michael, p. ONVER, Kelvin, 1b. OSONI, Rene, of. TOVAR, Cesar, of. ROMBLEY, Mike, p. SAMIS, George, p. UNNELL, Lee, p. TUTTLE, Bill, of.	193 2013-1 2001, (2012-1 2010-1 2010-1 2014-1 1970 1970 1970 2004-(1968 2008-1 1988 2013- 198 2010- 1965 1992-99, 2006- 1992-99, 2006- 1992-99, 2006- 1992-99, 2006- 1993-99, 2006- 1993-99, 2006- 1994-99, 2006- 1995-99
EWKSBURY, Bob, p. HAYER, Greg, p. HIELBAR, Caleb, p. HOMAS, Brad, p. HOMAS, Brad, p. HOMAS, George, of HOME, Jim, if, HOME, Jim, if, HOMPSON, Aaron, p. THOMPSON, Aaron, p. JIANT, Luis, p. HEFEE, Terry, 3b. ISCHINSKI, Tom, c. OLIBERT, Matt, if. OLIVER, Fred, p. ONKIN, Michael, p. ONKIN, Michael, p. OSONI, Rene, of. TOVAR, Cosar, of. ROMBLEY, Mike, p. SAMIS, George, p. UNINELL, Lee, p.	193 2013-1 2001, (2012-1 2010-1 2010-1 2014-1 1970 1970 1970 2004-(1968 2008-1 1988 2013- 198 2010- 1965 1992-99, 2006- 1992-99, 2006- 1992-99, 2006- 1992-99, 2006- 1993-99, 2006- 1993-99, 2006- 1994-99, 2006- 1995-99
EWKSBURY, Bob, p. HAYER, Greg, p. HIELBAR, Caleb, p. HOMAS, Brad, p. HOMAS, George, of HOMAS, George, of HOME, Imi, if HOME, Imi, if HOMPSON, Aaron, p. HOMPSON, Aaron, p. HOMPSON, Aaron, p. HOMPSON, Aaron, p. HOMPSON, Danny, SS. HOMMOSCARD, Paul, p. ISCHINSKI, Tom, c. OLBERT, Matt, if OULYER, Fred, p. ONKIN, Michael, p. OOKIN, Michael, p. OOKIN, Michael, p. OOKIN, Rene, of TOVAR, Cesar, of. ROMBELY, Mike, p. SAMIS, George, p. UNINELL, Lee, p. TUNTEL, Bill, of TYKER, Jason, of	193 2013-1 2001, (2012-1 2010-1 2010-1 2014-1 1970 1970 1970 2004-(1968 2008-1 1988 2013- 198 2010- 1965 1992-99, 2006- 1992-99, 2006- 1992-99, 2006- 1992-99, 2006- 1993-99, 2006- 1993-99, 2006- 1994-99, 2006- 1995-99
EWKSBURY, Bob, p. HAYER, Greg, p. HIELBAR, Caleb, p. HOMAS, Brad, p. HOMAS, Selete, of. HOMAS, George, of. HOME, Im, if. HOMPSON, Aaron, p. HHOMPSON, Aaron, p. HHOMPSON, Danny, SS. HORMODSGARD, Paul, p. IANT, Luis, p. IFFEE, Terry, 3b. ISCHINSNI, Tom, c. OLBERT, Matt, if. OULFER, Fred, p. ONKIN, Michael, p. ONVER, Kelvin, 1b. OSONI, Rene, of. TOVAR, Cesar, of. ROMBLEY, Mike, p. SAMIS, George, p. UNNELL, Lee, p. TUTTLE, Bill, of.	193 2013-1 2001, (2012-1 2010-1 2010-1 2014-1 1970-7 1977-7 2004-(1965-7 2018-1 1988-6 2013-1 198-6 2013-1 198-6 2005-6

PLAYER	SEASON
VALDESPINO, Sandy, of	1965-6
VALDIVIELSO, Jose, ss	196
VALENCIA, Danny, ifVALENTIN, Javier, c	
*VALO, Elmer, of	
VARGAS, Kennys, dh-1b	
VASQUEZ, Esmerling, p	201
VEGA, Jesus, 1b	1979-80. 8
VERHOEVEN, John, p	1980-8
*VERSALLES, Zoilo, ss	
*VESELIC, Bob, p	
VIOLA, Frank, p	1982-8
WALBECK, Matt, c	
WALDROP, Kyle, p	2011-1
WALKER, Todd, 3b	
WALTERS, Charley, pWALTERS, Mike, p	
WALTERS, P.J. p.	
WALTON, Danny, of	
WARD, Gary, of	1979-8
*WARD, Jay, 3b	1963-6
WARDLE, Curt, p	1984-8
WASHINGTON, Ron, ss	
WATKINS, Scott, p	
WATKINS, Tommy, if	
WAYNE, Gary, p	
WEBSTER, Lenny, c	
WELLS, Boomer, 1b	109
*WERTZ, Vic, 1b	196
WEST, David, p	
*WHISENANT, Pete, of	
*WHITBY, Bill, p	
WHITE, Rondell, of	
WHITEHOUSE, Len, p	
WILEY, Mark, p	
WILFONG, Rob, 2b	
WILLIAMS, AI, p*WILLIAMS, Don. p	
WILLIAMS, Glenn, 3b.	
WILLIAMS, Stan, p	
WILLINGHAM, Josh, of	
WILLIS, Carl, p	
WILSON, Tack, of	
WIMMERS, Alex, p	
WINFIELD, Dave, of	
WINN, Jim, p	
WOLFE, Larry, 3b	
WOODS, AI, of	1000 70 72 7
WORLEY, Vance, p	
WORTHINGTON, AI, p	
WYNEGAR, Butch, c	1976-8
γ	
YETT, Richard, p	1985. 9
YOUNG, Delmon, of	2008-1
Z	
ZAHN, Geoff, p	1977-8
ZEPP, Bill, p	
*ZIMMERMAN, Jerry, c	
(* — deceased.)	785 Player

0

Junior Ortiz, 1990-91

1

Reno Bertoia, 1961 Billy Martin, 1961 Bernie Allen, 1963-64 Billy Martin, 1965-68 (Coach) Billy Martin, 1969 (Manager) Eric Soderholm, 1971-73 Rich Reese, 1973 Sergio Ferrer, 1974-75 Jerry Terrell, 1975-77 Larry Wolfe, 1978 Jesus Vega, 1980 Tim Corcoran, 1981 Ray Smith, 1982 Houston Jimenez, 1983 Alvaro Espinoza, 1984-86 John Moses, 1988-90 Jarvis Brown, 1991-92 Alex Cole, 1994-95 Otis Nixon, 1998 Jay Canizaro, 2000, 02 Jason Kubel, 2004 Luis Castillo, 2006-07 Orlando Hudson, 2010 Tsuyoshi Nishioka, 2011-12 Alex Presley, 2013 Sam Fuld, 2014 Jordan Schafer, 2014-15

2

Zoilo Versalles, 1961-67 Frank Kostro, 1968-69 Graig Nettles, 1969 Frank Crosetti, 1970-71 (Coach) Bobby Darwin, 1972-75 John Briggs, 1975 Craig Kusick, 1975 Steve Braun, 1976 Randy Bass, 1977 John Castino, 1979-84 Chris Pittaro, 1986-87 Wally Backman, 1989 Nelson Liriano, 1990 Donnie Hill, 1992 Pat Meares, 1993-98 Luis Rivas, 2000-05 Denard Span, 2008-12 Brian Dozier, 2013-16

3

Harmon Killebrew, 1961-74 *Number retired in honor of Killebrew in 1975*

4

Bob Allison, 1961-70 Steve Braun, 1971-75 Gene Mauch, 1976-80 (Manager) Mark Funderburk, 1981 Jim Eisenreich, 1982-84 Chris Speier, 1984 Steve Lombardozzi, 1985-88 Orlando Mercado, 1989 Chip Hale, 1990-95 Paul Molitor, 1996-98 Paul Molitor, 2000-01, 03 (Coach) Augie Ojeda, 2004 Paul Molitor, 2014-16 (Coach/Manager)

5

Jose Valdivielso, 1961 Don Mincher, 1962-66 Russ Nixon, 1967 Bob Oldis, 1968 (Coach) Leo Cardenas, 1969-70 Danny Thompson, 1970-76 Roy Smalley, 1976-82, 85-87 Ray Smith, 1983 Houston Jimenez, 1984 Jim Dwyer, 1988-90 Pedro Munoz, 1990-95 Pat Mahomes, 1996 Roberto Kelly, 1996-97 Brent Gates, 1998-99 Michael Cuddyer, 2001-11 Eduardo Esodoar, 2012-16 Eduardo Esodoar, 2012-16

6

Billy Consolo, 1961
Ted Lepcio, 1961
Jim Snyder, 1962
Vic Wertz, 1963
Tony Oliva, 1964-75
Tony Oliva, 1976 (Player-Coach)
Tony Oliva, 1977-78, 85-91 (Coach)
*Number retired in honor of
Oliva in 1991*

7

Lenny Green, 1961-64 Jimmie Hall, 1964-66 Frank Quilici, 1967-70 Paul Ray Powell, 1971 Jim Nettles, 1971-72 Jerry Terrell, 1973-74 Danny Walton, 1975 Dave McKay, 1975-76 Rob Wilfong, 1977-82 Larry Milbourne, 1982 Boomer Wells, 1982 Scott Ullger, 1983 Dave Meier, 1984-85 Greg Gagne, 1987-92 Denny Hocking, 1993-2003 Joe Mauer, 2004-16

R

Hal Naragon, 1961 Johnny Goryl, 1963-64 Bernie Allen, 1965 Andy Kosco, 1965-66 Ron Clark, 1967-69 Paul Ratliff, 1970-71 Phil Roof, 1971-76 Glenn Adams, 1977-81 Gary Gaetti, 1982-90 David McCarty, 1993-95 Ron Coomer, 1996-2000 Quinton McCracken, 2001 Javier Valentin, 2002 Chris Gomez, 2003 Nick Punto, 2004-10 Jamey Carroll, 2012-13 Kurt Suzuki, 2014-16

9

Billy Gardner, 1961 Rich Rollins, 1961-68 Charlie Manuel, 1969-72 Larry Hisle, 1973-77 Bombo Rivera, 1978-80 Mickey Hatcher, 1981-86 Gene Larkin, 1987-93 Matt Walbeck, 1995-96 Orlando Merced, 1998 A. J. Pierzynski, 1998-99 Jason Maxwell, 2000-01 Steve Liddle, 2002-12 (Coach) Ryan Doumit, 2013 Eduardo Nunez, 2014-16

10

Earl Battey, 1961-67 John Roseboro, 1968 Rick Renick, 1968-72 Joe Lis, 1973-74 Pat Bourque, 1974 Lyman Bostock, 1975-77 Hosken Powell, 1978-81 Bobby Mitchell, 1982-83 Jeff Reed, 1984-86 Tom Kelly, 1987-01 (Manager) *Number retired in honor of Kelly in 2012*

11

Ron Henry, 1961 George Banks, 1962-64 Frank Kostro, 1964-65 Frank Quilici, 1965 Bernie Allen, 1966 Ted Uhlaander, 1967-69 Brant Alyea, 1970-71 Steve Brye, 1972-76 Terry "Bud" Bulling, 1977-Sal Butera, 1980-82 Rusty Kuntz, 1983-Tim Teufel, 1983-85 Al Woods, 1983-65 Tom Nieto, 1987-88 Greg Olson, 1989 Chuck Knoblauch, 1991-97 Jacque Jones, 1999-05 Josh Rabe, 2006-07 Jason Pridie, 2008-09 Ben Revere, 2011-12 Clete Thomas, 2013 Jason Barlett, 2014

12

Bernie Allen, 1962-63 Ron Henry, 1964 Joe McCabe, 1964 Cesar Toyar, 1965-72 Danny Walton, 1973 Eric Soderholm, 1974-75 Rich Chiles, 1977-78 Rick Sofield, 1979-81 Lenny Faedo, 1982-84 Tack Wilson, 1983 Mark Salas, 1985-87 Brian Harper, 1988-93 Matt Merullo, 1995 Chip Hale, 1996 Todd Walker, 1997-2000 Danny Ardoin, 2000 Tom Prince, 2001-03 Michael Ryan, 2004-05 Jason Tyner, 2006-07 Adam Everett, 2008 Alexi Casilla, 2010-12 Chris Herrmann, 2013-15 John Ryan Murphy, 2016

13

Bill Tuttle, 1961-62 Rich Reese, 1964-65 John Roseboro, 1968-69 Dick Woodson, 1972-74 Tom Lundstedt, 1975 Mike Pagliarulo, 1991-93 Todd Walker, 1996 Jerry White, 1999-2012 (Coach) Jason Kubel, 2014 Gene Glynn, 2015-16 (Coach)

14

Pedro Ramos, 1961 Sam Mele, 1961-67 (Manager) Danny Monzon, 1972-73 Glenn Borgmann, 1974-79 Pete Mackanin, 1980-81 Kent Hrbek, 1982-94 *Number retired in honor of Hrbek in 1995*

15

Jack Kralick, 1961-63
Bill Dailey, 1963-64
Al Worthington, 1964-68
George Mitterwald, 1969-73
Randy Hundley, 1974
Dan Ford, 1975-78
Ron Jackson, 1979-81
Tim Laudner, 1981-89
Lenny Webster, 1991-93
Ron Coomer, 1995
Dave Hollins, 1996
Darrin Jackson, 1997
Jon Shave, 1998
Cristian Guzman, 1999-2004
Brent Abernathy, 2005
Phill Nevin, 2006
Glen Perkins, 2008-16

16

Bert Cueto, 1961 Johnny Goryl, 1962 Ine Nossek 1964 Jerry Kindall, 1964-65 Ted Uhlaender, 1966 Frank Kostro, 1967 Ron Perranoski, 1968-71 Bob Gebhard, 1971-72 Dan Fife, 1973-74 Tom Kelly, 1975 Eddie Bane, 1975 Butch Wynegar, 1976-82 Frank Viola, 1982-89 Bob Kipper, 1992 Derek Parks, 1992-94 Dan Masteller, 1995 Dan Serafini, 1996-98 Midre Cummings, 1999-2000 Doug Mientkiewicz, 2001-04 Glenn Williams, 2005 Jason Kubel, 2006-11 Josh Willingham, 2012-14 Doug Mientkiewicz, 2016 (Coach)

17

Camilo Pascual, 1961-66 Jim Merritt, 1967 Joe Grzenda, 1969 Leo Cardenas, 1970-71 Dave LaRoche, 1972 Bill Hands, 1973 Bill Butler, 1974-75 Pete Redfern, 1976-82 Bryan Oelkers, 1983 Eddie Hodge, 1984 Dennis Burtt, 1985-86 Les Straker, 1987-88 Rick Aguilera, 1989 Fred Manrique, 1990 Larry Casian, 1991 Jeff Reboulet, 1992-96 Greg Swindell, 1997-98 Dustan Mohr, 2001-03 Alex Prieto, 2004 Juan Castro, 2005-06 Pat Neshek, 2006-10 Lester Oliveros, 2011-12 Kendrys Morales, 2014 Doug Bernier, 2013-15 Jose Berrios, 2016

18

Paul Giel, 1961 Danny McDevitt, 1961 Dick Stigman, 1962-65 Rich Reese, 1966 Jim Ollom, 1967 Tom Hall, 1968 Dick Woodson, 1969 Bill Rigney, 1970-72 (Manager) Eddie Bane, 1973, 76 Mike Pazik, 1975 Mark Wiley, 1975 Don Carrithers, 1977 Greg Thayer, 1978 Paul Hartzell, 1979 Greg Johnston, 1980 Ray Smith, 1981 Terry Felton, 1982 Ken Schrom, 1983-85 Alejandro Sanchez, 1986 Don Baylor, 1987 Tom Herr, 1988 Kelvin Torve, 1988 Shane Rawley, 1989 Paul Sorrento, 1991 Darren Reed, 1992 Eddie Guardado, 1993-2003, 08 Jason Bartlett, 2004-07 Matt Macri, 2008 Luis Ayala, 2009 Orlando Cabrera, 2009 Jason Repko, 2010-11 Ryan Doumit, 2012 Bobby Cuellar, 2013-14 (Coach) Eddie Guardado, 2015-16 (Coach)

19

Jim Donohue, 1962 Bill "Shorty" Pleis, 1962-66 Jim Roland, 1967-68 Al Worthington, 1969 Herman Hill, 1970 Sal Campisi, 1971 Jim Strickland, 1971-73 Tom Burgmeier, 1974-77 Roger Erickson, 1978-82 John Pacella, 1982 Rick Lysander, 1983-85 Larry Pashnick, 1984 Roy Smith, 1986 Randy Niemann, 1987 Mark Portugal, 1988 Larry Casian, 1990 Scott Erickson, 1991-95 Greg Hansell, 1996 Bob Tewksbury, 1997 Mike Lincoln, 1999-00 Grant Balfour, 2001, 03-04 Mike Trombley, 2002 Mike Smith, 2006 Sidney Ponson, 2007 Howie Clark, 2008 Justin Huber, 2009 Danny Valencia, 2010-11 Darin Mastroianni, 2012-14 Kennys Vargas, 2014-16

20

Don Lee, 1961-62 Frank Sullivan, 1962-63 Lee Stange, 1963-64 Bill Bethea, 1964 John Sevcik, 1965 Russ Nixon, 1966-67 Rich Reese, 1967-72 Ken Sanders, 1973 Vic Albury, 1973-76 Gary Serum, 1977-79 Bob Veselic, 1980 Dave Engle, 1981-85 Billy Beane, 1986-87 Mike Mason, 1988 John Christensen, 1988 Vic Rodriguez, 1989 Jack Savage, 1990 Pat Mahomes, 1992-96 Travis Miller, 1997-2002 Jose Rodriguez, 2002 Lew Ford, 2003-07 Matt Tolbert, 2008-11

Brian Dozier, 2012 Josh Roenicke, 2013 Chris Colabello, 2014 Eddie Rosario, 2015-16

21

Ray Moore, 1961-63 Garland "Duck" Shifflett, 1964 Bill Fischer, 1964 Gary Dotter, 1964 Bernie Allen, 1966 Walter Bond, 1967 Hank Izquierdo, 1967 Bob Miller, 1968 Tom Hall, 1969-71 Wayne Granger, 1972 Joe Decker, 1973-76 Tom Johnson, 1976-78 Jeff Holly, 1979 Terry Felton, 1979 Len Faedo, 1980-81 Greg Johnston, 1981 Jesus Vega, 1982 Jim Lewis, 1983 Keith Comstock, 1984 Andre David, 1984, 86 George Frazier, 1987 Doug Baker, 1988-90 Mike Trombley, 1992-99 Eric Milton, 2000-03 Henry Blanco, 2004 Bret Boone, 2005 Jason Tyner, 2005 Ruben Sierra, 2006 Matt Garza, 2006-07 Delmon Young, 2008-11 Jason Marquis, 2012 Samuel Deduno, 2012-14 Shane Robinson, 2015 Darin Mastroianni, 2016

55

Dan Dobbek, 1961 Jerry Zimmerman, 1962-68 Jerry Zimmerman, 1967 (Player-Coach) Tom Tischinski, 1969-71 Tom Norton, 1972 Craig Kusick, 1974-79 John Briggs, 1975 John Verhoeven, 1980-81 Randy Johnson, 1982 Len Whitehouse, 1983-85 Keith Atherton, 1986-88 Carmelo Castillo, 1989-91 Bill Krueger, 1992 George Tsamis, 1993 Carlos Pulido, 1994 Brad Radke, 1996-2006 Carlos Gomez, 2008-09 Danny Valencia, 2012 Matt Carson, 2012 Wilkin Ramirez, 2013 Tim Stauffer, 2015 Miguel Sano, 2015-16

23

Jim Lemon, 1961-63
Dave Boswell, 1965-70
Ray Corbin, 1971-75
Steve Luebber, 1976
Paul Thormodsgard, 1977-79
Doug Corbett, 1980-82
Pete Filson, 1982-86
Roy Lee Jackson, 1986
Roy Smith, 1987-90
Willie Banks, 1991-93
Matt Walbeck, 1994
Greg Harris, 1995
Tom Quinlan, 1996
Todd Ritchie, 1997
Benj Sampson, 1999

Bobby Kielty, 2001-03 Shannon Stewart, 2003-06 Matthew LeCroy, 2007 Brendan Harris, 2008-10 Rene Tosoni, 2011 Chris Herrmann, 2012 Tom Brunansky, 2013-16 (Coach)

24

Pete Whisenant, 1961 Ed Palmquist, 1961 Paul Ratliff, 1963 Joe Nossek, 1965-66 Ron Clark, 1966 Andy Kosco, 1967 Jackie Hernandez, 1967-68 Darrell Brandon, 1969 Steve Barber, 1970-71 Pete Hamm, 1971 George Thomas, 1971 Glenn Borgmann, 1972 Bill Campbell, 1973-76 Willie Norwood, 1977-80 Chuck Baker, 1981 Tom Brunansky, 1982-88 Shane Mack, 1990-94 Kevin Maas, 1995 Riccardo Ingram, 1995 Greg Myers, 1996-97 Travis Baptist, 1998 Matthew LeCroy, 2000-05 Rondell White, 2006-07 Mike Lamb, 2008 Joe Crede, 2009 Trevor Plouffe, 2010-16

25

Lamar Jacobs, 1961 Jim Roland, 1964 John Sevcik, 1965 Dwight Siebler, 1965-67 Pat Kelly, 1967-68 Bruce Look, 1968 Bill Zepp, 1969-70 Rick Dempsey, 1971-72 Mike Adams, 1972-73 Luis Gomez, 1974-77 Danny Goodwin, 1979-81 Randy Bush, 1982-93 Rich Becker, 1993-97 Alex Ochoa, 1998 Doug Mientkiewicz, 1999-2000 Joe Mays, 2001-03, 05 Alexi Casilla, 2006-09 Jim Thome, 2010-11 Erik Komatsu, 2012 Pedro Florimon, 2012-14 Byron Buxton, 2015-16

26

Jay Ward, 1963 Bud Bloomfield, 1964 Jerry Fosnow, 1964-65 Jim Merritt, 1965-68 Mel Nelson, 1967 Jim Holt, 1970-74 Mike Poepping, 1975 Mike Pazik, 1976 Mike Cubbage, 1976-80 Kent Hrbek, 1981 Darrell Brown, 1983-84 Frank Eufemia, 1985 Al Newman, 1987-91 J. T. Bruett, 1992-93 Brian Raabe, 1995-96 Kevin Jarvis, 1997 Javier Valentin, 1997-99 A. J. Pierzynski, 2000-03 Pat Borders, 2004 Boof Bonser, 2006-09 Jose Morales, 2010

Brian Dinkelman, 2011 Eric Fryer, 2014-15 Max Kepler, 2016

27

Chuck Stobbs, 1961 Gary Dotter, 1963 Ruben Gomez, 1962 Mike Fornieles, 1963 Johnny Klippstein, 1965-66 Ron Kline, 1967 Danny Morris, 1968-69 Charley Walters, 1969 Jerry Crider, 1969 Minnie Mendoza, 1970 Bucky Guth, 1972 Glenn Borgmann, 1973 Dave Johnson, 1977-78 Mike Bacsik, 1979-80 Al Williams, 1980 Brad Havens, 1981-83 Mark Brown, 1985 Mark Davidson, 1986-88 Lee Tunnell, 1989 Terry Jorgensen, 1992-93 Mike Durant, 1996 David Ortiz, 1997-2002 Justin Morneau, 2003-05 Willie Eyre, 2006 Jeff Cirillo, 2007 Matt Macri, 2008 J.J. Hardy, 2010 Steve Holm, 2011 Chris Parmelee, 2012-14 Brandon Kintzler, 2016

28

Don Mincher, 1961
Pedro Ramos, 1961
Vic Power, 1962-64
Sandy Valdespino, 1965-67
Graig Nettles, 1968
Bert Blyleven, 1970-76, 85-88
Jim Shellenback, 1977
Mac Scarce, 1978
Mike Marshall, 1978-80
Al Williams, 1980-84
Chris Latham, 1998-99
Marcus Jensen, 2000
Jack Gressend, 2001-02
Jesse Crain, 2004-10
*Number retired in honor of
Blyleven in 2011*

29

Julio Becquer, 1961 Fred Lasher, 1963 Wally Post, 1963 Chuck Nieson, 1964 Mel Nelson, 1965 George Mitterwald, 1966 Rod Carew, 1967-78 *Number retired in honor of Carew in 1987*

30 mmie Hall,

Jimmie Hall, 1963-64 Jay Ward, 1964 Garry Roggenburk, 1965-66 Jim Ollom, 1966 Carroll Hardy, 1967 Hal Haydel, 1970-71 Dave Goltz, 1972-79 Pernando Arroyo, 1980-82 Paul Boris, 1982 Mike Walters, 1983-84 Steve Howe, 1985 Juan Agosto, 1986 Jeff Bittiger, 1987 Francisco Oliveras, 1989 Terry Leach, 1990-91 Gregg Olson, 1997 Mike Morgan, 1998 Brian Buchanan, 2000-02 James Baldwin, 2003 Jose Offerman, 2004 Scott Baker, 2005-12 Kevin Correia, 2013-14 James Beresford, 2016

3

Bill Dailey, 1963 Jim Perry, 1963-72 Jim Hughes, 1974-77 Darrell Jackson, 1978-82 Ken Brett, 1979 Mike Hart, 1984 Greg Gagne, 1984-86 Dan Schatzeder, 1987 Fred Toliver, 1988-89 Scott Leius, 1990-95 Dan Naulty, 1996-98 Chad Allen, 1999-01 Rick Reed, 2001-03 J. D. Durbin, 2004 Darnell McDonald, 2007 Juan Morillo, 2009 Alex Burnett, 2010-12 Oswaldo Arcia, 2013-16

35

Elmer Valo, 1961 Garry Roggenburk, 1963 Jim Roland, 1966 Dean Chance, 1967-69 Dick Woodson, 1970 Steve Luebber, 1971-72 Tom Johnson, 1975 Bobby Randall, 1976-80 Gary Ward, 1980-83 John Butcher, 1984-86 Neal Heaton, 1986 Dan Gladden, 1987-91 Dave Winfield, 1993-94 LaTroy Hawkins, 1995-2003 Terry Tiffee, 2004-06 Brian Buscher, 2007-09 Ron Mahay, 2010 Rene Rivera, 2011 Aaron Hicks 2013-15 Logan Schafer, 2016

33

Joe Bonikowski, 1962 Jackie Collum, 1962 Ruben Gomez, 1962 Fred Lasher, 1963 Jim "Mudcat" Grant, 1964-67 Luis Tiant, 1970 Pete Hamm, 1971 Mike Pazik, 1977 Mike Marshall, 1978 Dave Edwards, 1978-80 Jack O'Connor, 1981-84 Mike Stenhouse, 1985 Frank Pastore, 1986 Sal Butera, 1987 Tom Herr, 1988 Mike Cook, 1989 Bernardo Brito, 1992-93, 95 Frank Rodriguez, 1995-98 J. C. Romero, 1999-2005 Justin Morneau, 2006-13 Tommy Milone, 2015-16

34

Jim Roland, 1963 Dwight Siebler, 1964 Ron Clark, 1966 Ted Uhlaender, 1966

Pete Hamm, 1970 Jim Nettles, 1970 Ron Schueler, 1977 Jose M. Morales, 1978-80 Don Cooper, 1981-82 Kirby Puckett, 1984-95 *Number retired in honor of Puckett in 1997*

35

Ted Sadowski, 1961 Joe Altobelli, 1961 Gerry Arrigo, 1963-64 Pete Cimino, 1966 Ron Keller, 1966 Graig Nettles, 1967 Stan Williams, 1970-71 Bob Gorinski, 1977 Gary Ward, 1979 Mike Kinnunen, 1980 Bob Veselic, 1981 Jay Pettibone, 1983 Pat Putnam, 1984 Tom Klawitter, 1985 Bill Latham 1986 John Candelaria, 1990 Ron Gardenhire, 1991-2014 (Coach/Mgr.)

36

Jim Kaat, 1961-73 Jeff Holly, 1977-78 Jerry Koosman, 1979-81 Jeff Little, 1982 Curt Wardle, 1984-85 Mark Portugal, 1985-87 Joe Niekro, 1987-88 Steve Shields, 1989 Kevin Tapani, 1989-95 Terry Steinbach, 1997-99 Rick Reed, 2001 Warren Morris, 2002 Joe Nathan, 2004-11 Clete Thomas, 2012 Terry Steinbach, 2013-14 (Coach) Blaine Boyer, 2015 Robbie Grossman, 2016

37

Tony Oliva, 1962-63 Steve Brye, 1970-71 Bill Butler, 1977 Roric Harrison, 1978 Dan Graham, 1979 Jesus Vega, 1979 Terry Felton, 1980-81 Bobby Castillo, 1982-84 Rich Yett, 1985 Ray Fontenot, 1986 Dan Schatzeder, 1988 Paul Abbott, 1990-92 Scott Stahoviak, 1993, 95-98 Adam Johnson, 2001 Kenny Rogers, 2003 Dennys Reyes, 2006-08 Ron Mahay, 2009 Ben Revere, 2010 Jim Hoey, 2011 Sean Burroughs, 2012 Mike Pelfrey, 2013-15 Juan Centeno, 2016

38

Fred Bruckbauer, 1961 Marty Martinez, 1962 Tony Oliva, 1964 Ron Keller, 1969 Rick Dempsey, 1970 Geoff Zahn, 1977-80 Ron Washington, 1981-86 Steve Carlton, 1987-88 Karl Best, 1988 Randy St. Claire, 1989 Rick Aguilera, 1990-99 Sean Bergman, 2000 Casey Blake, 2000-02 Adam Johnson, 2003 Aaron Fultz, 2004 Luis Rodriguez, 2005-07 Philip Humber, 2008-09 Luke Hughes, 2010-12 Cole De Vries, 2012-13 Logan Darnell, 2014-15

39

Lee Stange, 1961-63 Jim Nettles, 1970 Stan Perzanowski, 1978 Brad Havens, 1981 Gary Gaetti, 1981 Ron Davis, 1982-86 George Frazier, 1986 Dwight Lowry, 1988 Mike Dyer, 1989 David West, 1991-92 Steve Dunn, 1994-95 Damian Miller, 1997 Bob Tewksbury, 1998 Chad Moeller, 2000 Juan Rincon, 2001-08 R.A. Dickey, 2009 Anthony Slama, 2010-11 P.J. Walters, 2012-13 Danny Santana, 2014-16

40

Ed Palmquist, 1961 Bill "Shorty" Pleis, 1961 Cotton Nash, 1970 Joe Nossek, 1976 (Coach) Sam Perlozzo, 1977 John Sutton, 1978 Kevin Stanfield, 1979 Jack Hobbs, 1981 Juan Berenguer, 1987-90 Steve Bedrosian, 1991 Marty Cordova, 1995-99 John Barnes, 2000-01 Rick Anderson, 2002-14 (Coach) Butch Davis, 2015-16 (Coach)

41

Gary Dotter, 1961 John Sevcik, 1965 Mike Pazik, 1975 Eddie Lyons, 1976 (Coach) Karl Kuehl, 1977-82 (Coach) Tom Kelly, 1983-86 (Coach) Tom Kelly, 1986 (Manager) Jeff Reardon, 1987-89 Richard Garces, 1990, 93 Rich Yett 1990 Dave Stevens, 1994-97 Eric Milton, 1998-99 Michael Restovich, 2002-04 Chris Heintz, 2005-07 Bobby Korecky, 2008 Drew Butera, 2010-13 Scott Ullger, 2014 (Coach) Neil Allen, 2015-16 (Coach)

42

Gerry Arrigo, 1961 Jim Manning, 1962 Buzz Stephen, 1968 Ralph Rowe, 1972-75 (Coach) Don McMahon, 1976-77 (Coach) Camilo Pascual, 1978-80 (Coach) Billy Gardner, 1981 (Coach) Billy Gardner, 1981-85 (Manager) Dick Such, 1985-97 (Coach) Butch Huskey, 2000 Mike Jackson, 2002 *Number retired throughout baseball in honor of Jackie Robinson in 1997*

43

Al Schroll, 1961 Don Williams, 1963 Cal Ermer, 1967-68 (Manager) Art Fowler, 1969 (Coach) Frank Quilici, 1972-75 (Manager) Jerry Zimmerman, 1976-80 (Coach) Rick Stelmaszek, 1981-2012 (Coach) Josmil Pinto, 2013-14

44

Jim Roland, 1962, 64 Vern Morgan, 1969-75 (Coach) Ken Landreaux, 1979-80 Mickey Hatcher, 1981 Jim Lemon, 1981-84 (Coach) Ray Miller, 1985-86 (Manager) Rick Renick, 1987-90 (Coach) Chili Davis, 1991-92 Jim Deshaies, 1993-94 Jerald Clark, 1995 Dick Such, 1997-2001 (Coach) David Lamb, 2002 Rob Bowen, 2003-04 Ramon Ortiz, 2007 Ryan Jorgenson, 2008 Bobby Keppel, 2009 Randy Flores, 2010 Chuck James, 2011 Matt Maloney, 2012 Kyle Gibson, 2013-16

45

Ted Sadowski, 1962 Jim Holt, 1968 Johnny Goryl, 1969, 79-80 (Coach) Bob Rodgers, 1970-74 (Coach) Lee Stange, 1975 (Coach) Johnny Goryl, 1979-80 (Coach) Johnny Goryl, 1980-81 (Manager) Jim Shellenback, 1983 (Coach) Wayne Terwilliger, 1986-94 Terry Mulholland, 2004-05 Scott Ullger, 1995-2004, 06-13 (Coach) Phil Hughes, 2014-16

46

Gerry Arrigo, 1962
George Case, 1968 (Coach)
Charlie Silvera, 1969 (Coach)
Marv Grissom, 1970-71 (Coach)
Al Worthington, 1972-73 (Coach)
Johnny Podres, 1981-85 (Coach)
Joe Klink, 1987
German Gonzalez, 1988-89
Scott Erickson, 1990
Terry Crowley, 1991-98 (Coach)
Bob Wells, 1999-2002
Alex Prietto, 2003
Terry Mulholland, 2004
Scott Ullger, 2004-05 (Coach)
Joe Vavra, 2006-16 (Coach)

47

Georges Maranda, 1962 Sandy Valdespino, 1965 Early Wynn, 1967-69 (Coach) Sherry Robertson, 1970 (Coach) Gary Wayne, 1989-90, 92 Jack Morris, 1991 Bret Merriman, 1993-94 Rich Robertson, 1995-97 Corey Koskie, 1998-2004 Francisco Liriano, 2005-12 Ricky Nolasco, 2014-16

48

Joe McCabe, 1964 Johnny Goryl, 1968 (Coach) Eric Soderholm, 1971 Bill Singer, 1976 Mike Smithson, 1984-87 Jim Winn, 1988 Jerry White, 1989, 95 (Coach) Gary Wayne, 1991 Larry Casian, 1992-94 Carl Pavano, 2009-12 Lester Oliveros, 2014 Torii Hunter, 1997-07, 15

49

Bud Bloomfield, 1964 Bob Miller, 1968-6-9 Bill Hands, 1974 Allan Anderson, 1986-91 Luis Quinones, 1992 Mike Hartley, 1993 Dan Perkins, 1999 Kyle Lohse, 2001-06 Jason Miller, 2007 Craig Breslow, 2008-09 Jeff Manship, 2009-12 Vance Worley, 2013 Tommy Milone, 2014 Kevin Jepsen, 2015-16 Adalberto Mejia, 2016

50

David West, 1989-90 Matt Lawton, 1995-2001 Kevin Frederick, 2002 Jesse Orosco, 2003 Joe Beimel, 2004 Garrett Jones, 2007 Jose Mijares, 2008-11 Casey Fien, 2012-16 Neil Ramirez, 2016

51

Cookie Lavagetto, 1961 (Manager) George Strickland, 1962 (Cnach) Hal Naragon, 1963-66 (Coach) Dave Engle, 1981 Greg Booker, 1989 Carl Willis, 1991-95 Scott Watkins, 1995 Mike Milchin, 1996 Brent Brede, 1996-97 Doug Mientkiewicz, 1998 Rob Radlosky, 1999 Matt Kinney, 2000, 02 Carlos Pulido, 2003-04 Corky Miller, 2005 Julio DePaula, 2007 Brian Fuentes, 2010 Anthony Swarzak, 2009, 11-14 Alex Meyer, 2015-16 Alex Wimmers, 2016

52

Ed Lopat, 1961 (Coach)
Ed FitzGerald, 1962-64 (Coach)
Jim Lemon, 1965-67 (Coach)
Lenny Webster, 1989-90
Mauro Gozzo, 1992
Derek Lee, 1993
Kevin Campbell, 1994-95
Scott Klingenbeck, 1995-96
Shane Bowers, 1997
Danny Mota, 2000
Tony Fiore, 2001-03
Carlos Silva, 2004-07
Brian Duensing, 2009-15
Byung Ho Park, 2016

53

Floyd Baker, 1961-64 (Coach) Johnny Sain, 1965-66 (Coach) Charlie Lea, 1989 Mark Guthrie, 1989-95 Benj Sampson, 1998 Joe Mays, 1999-2000 Mike Duvall, 2001-02 Nick Blackburn, 2007-12 Gene Glynn, 2013 (Coach) Kris Johnson, 2014 Pat Light, 2016

54

Sam Mele, 1961 (Coach) Gordon Maltzberger, 1962-64 (Coach) Tim Drummond, 1989-90 Keith Garagozzo, 1994 Mo Sanford, 1995 Jason Ryan, 1999-2000 Mike Ryan, 2002-03 Phil Dumatrati, 2011 Eric Fryer, 2013 Matt Guerrier, 2004-10, 14 Ervin Santana, 2015-16

55

Clyde McCullough, 1961 (Coach) Danny Thompson, 1970 Paul Sorrento, 1989-90 Oscar Munoz, 1995 Mark Redman, 1999-2001 Mike Fetters, 2003 Mike Redmond, 2005-09 Clay Condrey, 2010 Matt Capps, 2010-12 Chris Colabello, 2013 Neac Cotts, 2015 Taylor Rogers, 2016

56

Terry Jorgensen, 1989 Jose Parra, 1995-96 Cleatus Davidson, 1999 Brad Thomas, 2001, 03-04 Travis Bowyer, 2005 Carmen Cali, 2007 Randy Ruiz, 2008 Rob Delaney, 2010 Dusty Hughes, 2011 Caleb Thielbar, 2013-15 Tyler Duffey, 2015-16

57

Tippy Martinez, 1988 John Smiley, 1992 Greg Brummett, 1993 Vince Horsman, 1995 Scott Aldred, 1996-97 Gary Rath, 1999 Johan Santana, 2000-07 Kyle Waldrop, 2011-12 Ryan Pressly, 2013-16

58

Bill Whitby, 1964 Chip Hale, 1989 Denny Neagle, 1991 Erik Schullstrom, 1994-95 Hector Carrasco, 1998-2001 Todd Sears, 2002-03 Seth Greisinger, 2004 Jose Morales, 2007, 09 Clay Condrey, 2010 Scott Diamond, 2011-13 AJ. Achter, 2014-15 Fernando Abad, 2016 Andrew Albers, 2016

59

Tom Edens, 1991-92 Mike Maksudian, 1993 Brad Radke, 1995 Erik Bennett, 1996 Travis Miller, 1996 Chris Latham, 1997 Jack Cressend, 2000-01 Todd Jones, 2001 Micheal Nakamura, 2003 Dave Gassner, 2005 Kevin Slowey, 2007-11 Esmerling Vasquez, 2012 Michael Tonkin, 2013-16

60

Glen Perkins, 2006-07 Brian Bass, 2008 Sean Henn, 2009 Jon Rauch, 2009-10 Jeff Gray, 2012 Pedro Hernandez, 2013 J.T. Chargois, 2016

61

Tommy Watkins, 2007 Livan Hernandez, 2008 Kevin Mulvey, 2009 Matt Fox, 2010 Eric Hacker, 2011 Jared Burton, 2012-14 Ryan O'Rourke, 2015-16

62

Al Newman, 2002-05 (Coach) Joel Lepel, 2006 (Coach) Liam Hendriks, 2011-13 J.R. Graham, 2015-16 Buddy Boshers, 2016

63

Armando Gabino, 2009 Joe Benson, 2011 Andrew Albers, 2013 Yohan Pino, 2014 Rudy Hernandez, 2015-16 (Coach)

64

Bill Springman, 2000 (Coach) Eric Rasmussen, 2009 (Coach) Chris Parmelee, 2011 Tyler Robertson, 2013 Shairon Martis, 2013 Aaron Thompson, 2014-15 Pat Dean, 2016

65

Nelson Prada, 2011 (Coach) Trevor May, 2014-16

66

Steve Liddle, 1999 (Coach) Jake Mauer, 2015 (Coach) Hector Santiago, 2016

67

Rick Knapp, 1999, 2006 (Coach) Luis Perdomo, 2012 Gene Glynn, 2014 (Coach) Max Kepler, 2015 68

Phil Roof, 2000, 11 (Coach) Tom Nieto, 2009 (Coach) Tim Doherty, 2014 (Coach)

69

Stan Cliburn, 2007 (Coach)

Stu Cliburn, 2005 (Coach)

71

Joe Roa, 2004

72

Pat Neshek, 2006

77 Tony Batista, 2006

78

Bobby Cuellar, 2003-04 (Coach)

81

Riccardo Ingram, 2008 (Coach)

89

Gene Glynn, 2012 (Coach)

NO.	DATE	CLUB	RECEIVED	POS.	TRADED	POS
1	6-1-61	Kansas City	Bill Tuttle	of	Reno Bertoia	31
					Paul Giel	J
2	6-1-61	Milwaukee	Billy Martin	2b	Billy Consolo	SS
3	6-14-61	New York-AL	Danny McDevitt	p	Billy Gardner	2l
4	1-30-62	Cincinnati	Jerry Zimmerman	C	Dan Dobbek	0
5	4-2-62	Cleveland	Vic Power	1b	Pedro Ramos	
			Dick Stigman	p		
6	5-29-62	Los Angeles-AL	Jim Donohue	p	Don Lee	р
7	8-20-62	Cleveland	Ruben Gomez	D	Jackie Collum	p
					Georges Maranda	р
8	5-2-63	Cleveland	Jim Perry	р	Jack Kralick	р
9	6-11-64	Los Angeles-AL	Frank Kostro	of	Lenny Green	of
					Vic Power	1b
10	6-15-64	Cleveland	Jim Grant	p	George Banks	3b
					Lee Stange	р
11	10-15-64	Washington	Ken Retzer	С	Joe McCabe	C
12	12-4-64	Cincinnati	Cesar Tovar	of	Gerry Arrigo	р
13	4-6-66	Boston	Russ Nixon	C	Jose Calero	16
10	4 0 00	Doston	Chuck Schilling	2b	Dick Stigman	p
14	12-2-66	California	Dean Chance	p	Pete Cimino	p
17	12 2 00	Gamorina	Jackie Hernandez	SS	Jimmie Hall	01
			Jackie Heilialiuez	33	Don Mincher	1b
15	12-3-66	Washington	Ron Kline	n	Bernie Allen	2b
10	12-3-00	wasiiiigluii	Null Killle	p		
16	11 20 67	Loo Angeles MI	Pob Millor		Camilo Pascual	p
16	11-28-67	Los Angeles-NL	Bob Miller	р	Jim Grant	p
			Ron Perranoski	p	Zoilo Versalles	SS
			John Roseboro	C		
17	12-2-67	Pittsburgh	Bob Oliver	1b	Ron Kline	р
18	11-21-68	Cincinnati	Leo Cardenas	SS	Jim Merritt	p.
19	7-4-69	Chicago-AL	Cotton Nash	1b	Jerry Crider	p
20	7-8-69	Seattle	Darrell Brandon	p	Ron Clark	3b
21	12-12-69	Cleveland	Luis Tiant	р	Dean Chance	p
			Stan Williams	p	Bob Miller	p
					Graig Nettles	3b
					Ted Uhlaender	of
22	3-21-70	Washington	Brant Alyea	of	Joe Grzenda	p
					Charley Walters	p
23	10-20-70	St. Louis	Sal Campisi	р	Herman Hill	01
			Jim Kennedy	SS	Bob Wissler	of
24	3-29-71	Detroit	Mike Adams	of	Bill Zepp	р
			Art Clifford	р		
25	7-8-71	Milwaukee	Phil Roof	C	Paul Ratliff	C
26	9-1-71	St. Louis	Dan Ford	p	Stan Williams	p
			Fred Rico	of		
27	10-22-71	Los Angeles-NL	Bob Darwin	of	Paul Powell	of
28	11-30-71	California	Dave LaRoche	p	Leo Cardenas	SS
29	12-3-71	Cincinnati	Wayne Granger	P	Tom Hall	p
30	4-7-72	Cincinnati	Greg Garrett	n	Pete Hamm	
31	10-31-72	New York-AL	Dan Walton	P	Rick Dempsey	р
32	11-29-72	St. Louis	John Cumberland	p	Wayne Granger	C
32	11 23 72	Ot. Louis	Larry Hisle	of	Wayne dranger	1000000
33	11-30-72	Philadelphia	Joe Lis	1b	Cesar Tovar	01
33	11-30-72	riiiaueipiiia	Ken Reynolds		Gesai iuvai	U
			Ken Sanders	p		
34	11-30-72	Chicago NI	Joe Decker	p	Dave LaRoche	
34	11-30-72	Chicago-NL	Bill Hands	p	Dave Lakocile	
				p		
			Bob Maneely	Р		
35	3-27-73	Detroit	Danny Fife	р	Jim Perry	р
36	3-28-73	Milwaukee	Mike Ferraro	3b	Ken Reynolds	p
37	10-27-73	Kansas City	Tom Burgmeier	p	Ken Gill	р
38	10-27-73	Los Angeles-NL	Jim Fairey	of	Charlie Manuel	01
39	12-6-73	Chicago-NL	Randy Hundley	С	George Mitterwald	C
40 41	5-4-74	New York-AL	Mike Pazik	p	Dick Woodson	р
41	8-19-74	Oakland	Pat Bourgue	1b	Jim Holt Pat Bourque	1b
42	10-23-74	Oakland	Dan Ford	of	Pat Bourque	1 b
			Dennis Myers	p		
43	6-14-75	Milwaukee	John Briggs	of	Bob Darwin	of
44	10-24-75	Philadelphia	Larry Cox	C	Sergio Ferrer	SS
45	12-23-75	Los Angeles-NL	Bob Randall	2b	Danny Walton	of
46	6-1-76	Texas	Mike Cubbage	3b	Bert Blyleven	р
			Jim Gideon	р	Danny Thompson	SS
			Bill Singer	p		
			Roy Smalley	SS		
47	12-4-78	California	Danny Goodwin	C	Dan Ford	01
47						UI.

NO.	DATE	CLUB	RECEIVED	POS.	TRADED	POS.
48	12-8-78	New York-NL	Jerry Koosman	P	Greg Field Jesse Orosco	p
49	2-3-79	California	Dave Engle	C	Rod Carew	p 1b
			Paul Hartzell	p		
			Brad Havens	p		
50	2-12-79	Boston	Ken Landreaux Dave Coleman	of of	Larry Wolfe	3b
51	4-2-79	Chicago-AL	John Verhoeven	p	John Sutton	p.
52	12-6-79	Philadelphia	Pete Mackanin	2b	Paul Thormodsgard	, p 3b
53	12-6-79	Baltimore	Tom Chism	1b	Dan Graham	3b
54 55	12-8-80 12-12-80	San Diego Seattle	Chuck Baker Byron McLaughlin	SS D	Dave Edwards Willie Norwood	of of
56	3-30-81	Los Angeles-NL	Mickey Hatcher	p	Ken Landreaux	of
			Matt Reeves	р		
	0.00.01	6.1.3	Kelly Snider	1b		1b
57 58	8-22-81 8-30-81	Detroit Chicago-AL	Tim Corcoran Randy Johnson	1b of	Ron Jackson Jerry Koosman	1D_
36	0-30-01	Ollicago-AL	Ivan Mesa	SS	Jerry Nousinan	100_000
			Kevin Flannery	p		0.0
59	12-28-81	Toronto	Boomer Wells	1b	Hosken Powell	of
60	1-7-82	Los Angeles-NL	Bobby Castillo	p of	Scotti Madison	C
61	4-10-82	New York-AL	Bobby Mitchell Paul Boris	01 P	Paul Voigt Gary Serum	<u>р</u> р
	110 02	NOW TOTAL TIE	Ron Davis	p	Roy Smalley	SS
	0.5		Greg Gagne	SS		
62	5-11-82	California	Tom Brunansky	of	Doug Corbett	p
63	5-12-82	New York-AL	Mike Walters Pete Filson	p	Rob Wilfong Roger Erickson	2b
0.5	J-1Z-0Z	New TOTK-AL	Larry Milbourne	p 2b	Butch Wynegar	p C
			John Pacella			
64	7-2-82	Cleveland	Larry Littleton	of	Larry Milbourne	2b
65	11-1-82	Texas	Len Whitehouse		John Pacella	
66 67	12-10-82 1-7-83	Toronto Houston	Dave Baker Rick Lysander	3D	Don Cooper Bob Veselic	
68	3-25-83	Detroit	Stine Poole		Sal Butera	D C
69	3-28-83	Los Angeles-NL	Tack Wilson	of	Ivan Mesa	SS
70	6-21-83	Chicago-AL	Rusty Kuntz	of	Mike Sodders	3b
71 72	12-5-83 12-7-83	Detroit Texas	Larry Pashnick John Butcher	P	Rusty Kuntz	of of
12	12-7-83	lexas	Mike Smithson	p p	Gary Ward	01
			Sam Sorce			
73	8-19-84	St. Louis	Chris Speier	SS	Jay Pettibone	D.
74	8-29-84	Seattle	Pat Putnam	1b	Carson Carroll	2b
75 76	12-7-84 1-9-85	San Diego Montreal	Floyd Chiffer Mike Stenhouse	p of	Ray Smith Jack O'Connor	C
77	2-19-85	Chicago-AL	Roy Smalley	SS	Randy Johnson	р 1b
					Ron Scheer	of
78	3-27-85	Baltimore	Mark Brown	p	Brad Havens	
79	8-1-85	Cleveland	Bert Blyleven	р	Jay Bell Curt Wardle	SS
					lim Weaver	p of
					Richard Yett	p.
80	12-12-85	Boston	Charlie Mitchell	p	Mike Stenhouse	of
81	1-7-86	Cleveland	Ramon Romero Roy Smith	p	Bryan Oelkers	p
82	1-16-86	Detroit	Chris Pittaro	p 2b	Ken Schrom Dave Engle	D C
			Alex Sanchez	of		
83	1-16-86	New York-NL	Billy Beane	of	Pat Crosby	of
			Joe Klink	p	Tim Teufel	2b
84	4-30-86	Chicago-AL	Bill Latham Juan Agosto	p	Pete Filson	n
04	4-30-00	UIIICagu-AL	Kurt Walker	p D	rete i iisuil	p
85	5-20-86	Oakland	Keith Atherton	p	Eric Broersma	p
86	6-20-86	Cleveland	Neal Heaton	p	John Butcher	p
07	0.10.00	Objects All	Kevin Trudeau	р	D	
87	8-13-86	Chicago-NL	Ray Fontenot George Frazier	p p	Dewayne Coleman Ron Davis	p D
			Julius McDougal	SS	Non Davis	38.8
88	2-3-87	Montreal	Tom Nieto	C	Al Cardwood	p
			Jeff Reardon	p	Neal Heaton	p
					Yorkis Perez	p
89	2-20-87	Montreal	Al Newman	2b	Jeff Reed Mike Shade	<u>C</u>
90	3-31-87	San Francisco	David Blakley	p	Jose Dominguez	
			Dan Gladden	of	Bryan Hickerson	p
					Ray Velasquez	р

NO.	DATE	CLUB	RECEIVED	POS.	TRADED	POS.
91	6-6-87	New York-AL	Joe Niekro	р	Mark Salas	C
92	6-23-87	Philadelphia	Dan Schatzeder	р	Danny Clay	p
93	7-31-87	Cleveland	Steve Carlton	n	Tom Schwarz Jeff Perry	3b p
94	8-31-87	Boston	Don Baylor	nf	Enrique Rios	<u>y</u>
95	2-5-88	Philadelphia	Fred Toliver		Chris Calvert	C
96	2-24-88	Detroit	Doug Baker	SS	Julius McDougal	SS
97	3-24-88	Detroit		P	Billy Beane	
98	4-22-88	St. Louis	Tom Herr	2b	Tom Brunansky	of
99	8-28-88	Baltimore	Jim Dwyer	of	Doug Kline	р
100	10-24-88	Philadelphia	Shane Rawley	p	Eric Bullock	of
					Tom Herr	2b
					Tom Nieto	C
101	11-3-88	California	Mike Cook	p	Bert Blyleven	р
			Paul Sorrento Rob Wassenaar	1b	Kevin Trudeau	p
102	12-4-88	Houston	Todd McClure	P	Mark Portugal	n
103	12-7-88	New York-NL	Wally Backman	p 2b	Jeff Bumgarner	<u>p</u>
100	12 7 00	HOW TORK HE	Mike Santiago	D D	Steve Gasser	p
			mine cuntingo	loon tilk so oil	Toby Nivens	p p
104	3-20-89	New York-AL	Steve Shields	D	Balvino Galvez	p
105	3-21-89	Houston	Ramon Cedeno	of	Steve Lombardozzi	2b
			Mica Lewis	2b		
106	3-26-89	Cleveland	Carmelo Castillo	of	Keith Atherton	p
107	6-29-89	San Diego	Greg Booker	р	Fred Toliver	p
108	7-31-89	New York-NL	Rick Aguilera	p	Loy McBride	of
			Tim Drummond	p	Frank Viola	р
			Jack Savage	р		
			Kevin Tapani	р		
109	8-28-89	Montreal	David West Alonzo Powell	p	Jim Dwyer	of
110	1-12-90	Montreal	Jim Dwyer	of of	Jim Davins	01
111	4-4-90	Pittsburgh	Orlando Lind	p	Mike Pomeranz	<u>р</u> р
111	4-4-30	i ittabuigii	Junior Ortiz	C	WIRE I UIIEI aliz	
112	4-12-90	Texas	Fred Manrique		Jeff Satzinger	р
113	5-30-90	San Francisco	Ed Gustafson		Francisco Oliveras	p
114	7-27-90	Toronto	Nelson Liriano	p 2b	John Candelaria	p
			Pedro Munoz	of		
115	12-5-90	San Francisco	Steve Bedrosian	p	Johnny Ard	p
					Jimmy Williams	р
116	3-17-92	Pittsburgh	John Smiley	p	Midre Cummings	of
444					Denny Neagle	p
117	3-28-92	Cleveland	Curt Leskanic	р	Paul Sorrento	1b
118	8-31-92	Montreal	Oscar Munoz Darren Reed	p	Bill Krueger	
119	11-18-92	New York-NL	Pat Howell	of of	Darren Reed	of
120	12-5-92	Philadelphia	Mike Hartley		David West	p
121	3-26-93	Colorado	Brett Merriman	P	Rob Wassenaar	n
200	0 20 00	Colorado			Gary Wayne	p
122	8-15-93	Baltimore	Erik Schullstrom	D	Mike Pagliarulo	3b
123	8-28-93	San Francisco	Greg Brummett	p	Jim Deshaies	р
			Andres Duncan	if		
			Aaron Fultz	р		
124	11-24-93	Chicago-NL	Dave Stevens	р	Willie Banks	p
484			Matt Walbeck	C		
125	3-14-94	Montreal	Cash		Lenny Webster	C
126	8-31-94	Cleveland	Cash		Dave Winfield	dh
127	6-8-95	Cincinnati	John Courtright	p	Dave McCarty	1b
128	7-6-95	Boston	J.J. Johnson Frank Rodriguez	of	Rick Aguilera	р
129	7-7-95	Baltimore	Kimera Bartee	p of	Scott Erickson	p
123	1-1-33	Daitilliole	Scott Klingenbeck	UI D	SCULL ETICKSUIT	р
130	7-31-95	Los Angeles-NL	Ron Coomer	3b	Mark Guthrie	n
130	7 31 33	LUS AIIGCIUS INL	Greg Hansell	p	Kevin Tapani	p p
			Chris Latham	of	Novin rapani	
			Jose Parra	p		
131	8-26-96	Boston	Brian Looney	D	Pat Mahomes	p
132	8-29-96	Seattle	David Ortiz	1b	Dave Hollins	3b
133	4-8-97	Cincinnati	Cash		Scott Klingenbeck	D
134	8-14-97	Atlanta	Mark Lewis	of .	Greg Colbrunn	l b
135	8-21-97	Seattle	Joe Mays	р	Roberto Kelly	of
			Jeromy Palki	p		
136	8-30-97	Milwaukee	Michael Fieldbinder	р	Darrin Jackson	of
137	9-5-97	Atlanta	Steve Hacker	1b	Greg Myers	Ç
138	12-12-97	New York-NL	Alex Ochoa	of	Rich Becker	of

NO.	DATE	CLUB	RECEIVED	POS.	TRADED	POS
139	2-6-98	New York-AL	Brian Buchanan	of	Chuck Knoblauch	21
			Cristian Guzman Eric Milton	SS		
			Daniel Mota	p p		
140	7-31-98	Boston	John Barnes	p 0f	Greg Swindell	
			Matt Kinney	p	Orlando Merced	0
			Joe Thomas	p		
141	8-25-98	Chicago-NL	Scott Downs	p	Mike Morgan	J
142	11-16-98	New York-AL	Allen Butler	3b	Dan Naulty	I
143 144	12-14-98 3-31-99	Milwaukee Chicago-NL	Darrell Nicholas		Alex Ochoa Dan Serafini	0
145	5-21-99	Chicago-NL	Cash Kyle Lohse	n	Rick Aguilera	
143	3 21 33	Officago NL	Jason Ryan	D	Scott Downs	
146	8-3-99	Houston	Josh Dimmick		George Williams	
147	12-7-99	Colorado	Scott Randall		Chris Latham	0
148	12-13-99	Florida	Johan Santana	p	Jared Camp	F
140	7.10.00	0.1	Cash		6	01
149	7-16-00	Colorado	Todd Sears Cash	1b	Butch Huskey Todd Walker	01
150	8-31-00	Boston	Hector De Los Santos		lodd Walker Midre Cummings	
151	9-10-00	Boston	Lew Ford	of	Hector Carrasco	
152	3-28-01	Arizona	Hanley Frias		Chad Moeller	(
153	7-28-01	Detroit	Todd Jones		Mark Redman	p.
154	7-30-01	New York-NL	Rick Reed	p	Matt Lawton	0
155	7-12-02	San Diego	Jason Bartlett	SS	Brian Buchanan	
156	11-15-02	Milwaukee	Matt Yeatman Gerard Oakes	p	Matt Kinney Javier Valentin	ŗ
157	7-16-03	Toronto	Shannon Stewart	p of	Bobby Kielty	01
10,	7 10 00	10101110	Dave Gassner		booby facility	
158	8-31-03	New York-AL	Jesse Orosco	lhp	Juan Padilla	rhp
159	9-9-03	San Diego	Alex Garcia	if	Todd Sears	11
160	11-14-03	San Francisco	Joe Nathan	rhp	A.J. Pierzynski	(
			Boof Bonser	rhp	Cash	
161	12-3-03	Philadelphia	Francisco Liriano Carlos Silva	lhp rhp	Eric Milton	lhp
101	12-5-05	riiliaueipilia	Nick Punto	if	ETIC WITLOU	IIII,
			Bobby Korecky	rhp		
162	12-15-03	San Francisco	J.T. Thomas		Dustan Mohr	0
163	4-21-04	Boston	Cash		Brad Thomas	
164	7-31-04	Chicago-NL	Justin Jones	lhp	Brad Thomas Doug Mientkiewicz	1t
165	7-11-05	Seattle	Bret Boone	2b	PTBNL	
166	12-2-05	Florida	Cash Luis	2b	Travis Bowyer	rhp
100	12-2-03	Tiuliua	Luis	20	Scott Tyler	rhp
167	12-9-05	Los Angeles-AL	Alexi Casilla	if	J.C. Romero	lhc
168	6-15-06	Cincinnati	Brandon Roberts	of	Juan Castro	SS
169	7-31-06	Cincinnati	Zach Ward		Kyle Lohse	rhp
170	8-31-06	Chicago-NL	Phil Nevin	1b/dh	Adam Harben	rhg
171	7-30-07	New York-NL	Drew Butera	C	Luis Castillo	2t
172	8-15-07	Colorado	Dustin Martin Matt Macri	of 3b	Ramon Ortiz	rhg
173	11-21-07	Chicago-NL	Craig Monroe	of	Doug Deeds	01
174	11-28-07	Tampa Bay	Delmon Young	of	Matt Garza	rhp
		eta in the later of the later	Brendan Harris	if	Jason Bartlett	a ei
			Jason Pridie	of	Eduado Morlan	rhg
175	2-2-08	New York-NL	Carlos Gomez	of	Johan Santana	lhp
			Philip Humber	rhp		
			Kevin Mulvey Deolis Guerra	rhp rhp		
176	8-25-08	Texas	Eddie Guardado	lhp	Mark Hamburger	rhp
177	7-31-09	Oakland	Orlando Cabrera	SS	Tyler Ladendorf	i
178	8-7-09	Cleveland	Carl Pavano	rhp	PTBNL (Yohan Pino)	rhp
179	8-28-09	Arizona	Jon Rauch	rhp	Kevin Mulvey	rhp
100					Cash	
180	11-9-09	Milwaukee	J.J. Hardy	SS		01
181 182	12-10-09 7-29-10	Boston	PTBNL (Chris Province)	rhp	Boof Bonser Wilson Ramos	rhg
183	8-27-10	Washington Los Angeles-AL	Matt Capps Brian Fuentes	rhp Ihp	Wilson Ramos PTBNL (Loek Van Mil)	rhg
184	12-9-10	Baltimore	Jim Hoey	rhp	J.J. Hardy	SS
	12 0 10	Saltimore	Brett Jacobson	rhp	Brendan Harris	i
					Cash	
185	12-16-10	Colorado	Paul Bargas	lhp	Jose Morales	
186	3-28-11 8-15-11	Atlanta Detroit	Scott Diamond Cole Nelson	lhp Ihp	Billy Bullock Delmon Young	rhg
187						0

NO.	DATE	CLUB	RECEIVED	POS.	TRADED	POS.
188	8-25-11	Cleveland	Cash		Jim Thome	dh
189	12-6-11	Colorado	PTBNL (Daniel Turpen)	rhp	Kevin Slowey	rhp
190	7-28-12	Chicago-AL	Eduardo Escobar	if	Francisco Liriano	lhp
			Pedro Hernandez	lhp		
191	8-5-12	Boston	Jeremias Pineda	of	Danny Valencia	if
192	11-29-12	Washington	Alex Meyer	rhp	Denard Span	if of of
193	12-6-12	Philadelphia	Vance Worley	rhp	Ben Revere	of
			Trevor May	rhp		
194	7-31-13	Los Angeles-NL	PTBNL (Miguel Sulbaran)	lhp	Drew Butera	C
195	8-11-13	Kansas City	Cash or PTBNL		Jamey Carroll	if
196	8-31-13	Pittsburgh	Alex Presley	of	Justin Morneau	if if
			PTBNL (Duke Welker)	rhp		
197	11-19-13	Pittsburgh	Kris Johnson	lhp	Duke Welker	rhp
198	12-18-13	Atlanta	Sean Gilmartin	lhp	Ryan Doumit	C
199	3-25-14	Pittsburgh	Cash		Vance Worley	rhp
200	4-7-14	New York-AL	Eduardo Nunez	if	Miguel Sulbaran	lhp
201	7-24-14	Seattle	Stephen Pryor	rhp	Kendrys Morales	1b/dh
202	7-31-14	Oakland	Tommy Milone	lhp	Sam Fuld	of
203	8-9-14	Los Angeles-NL	PTBNL or Cash		Kevin Correia	rhp
204	8-11-14	Kansas City	Jason Adam	rhp	Josh Willingham	of
205	7-31-15	Tampa Bay	Kevin Jepsen	rhp	Alexis Tapia	
					Chih Wei-Huh	rhp rhp
206	8-22-15	Milwaukee	Neal Cotts	lhp	PTBNL or Cash	
207	11-10-15	Arizona	Daniel Palka	of/1b	Chris Herrmann	c/of
208	11-11-15	New York-AL	John Ryan Murphy	С	Aaron Hicks	of
209	5-14-16	New York-AL	Cash		J.R. Graham	rhp
210	6-24-16	Tampa Bay	Cash		Oswaldo Arcia	of
211	7-28-16	San Francisco	Adalberto Mejia	lhp	Eduardo Nunez	of if
212	8-1-16	Boston	Pat Light	rhp	Fernando Abad	lhp
213	8-1-16	Los Angeles-AL	Hector Santiago	lhp	Ricky Nolasco	rhp
9-		30	Alan Busenitz	rhp	Alex Meyer	rhp rhp
214	12-8-16	San Diego	Justin Haley (& PTBNL or cash)	rhp	Miguel Diaz	rhp
215	2-9-17	Pittsburgh	Cash	=0.22=0.	Pat Light	rhp

LAST		

	AMERICAN LEAGUE					
TRADES	TEAM	LAST TRADE	OBTAINED	TRADED		
6	Baltimore	12/9/10	Jim Hoey, Brett Jacobson	J.J. Hardy, Brendan Harris, cash		
13	Boston	8/1/16	Pat Light	Fernando Abad		
7	Chicago	7/28/12	Eduardo Escobar, Pedro Hernandez	Francisco Liriano		
15	Cleveland	8/25/11	Cash	Jim Thome		
10	Detroit	8/15/11	Cole Nelson, Lester Oliveros	Delmon Young		
4	Houston	8/3/99	Josh Dimmick	George Williams		
4	Kansas City	8/11/14	Jason Adam	Josh Willingham		
11	Los Angeles	8/1/16	Hector Santiago, Alan Busenitz	Ricky Nolasco, Alex Meyer		
13	New York	5/14/16	Cash	J.R. Graham		
6	Oakland	7/31/14	Tommy Milone	Sam Fuld		
7	Seattle	7/24/14	Stephen Pryor	Kendrys Morales		
3	Tampa Bay	6/24/16	Cash	Oswaldo Arcia		
5	Texas	8/25/08	Eddie Guardado	Mark Hamburger		
4	Toronto	7/16/03	Shannon Stewart	Bobby Kielty		
3	Washington	3/21/70	Brant Alyea	Joe Grzenda, Charley Walters		
			NATIONAL LEAGUE			
TRADES	TEAM	LAST TRADE	OBTAINED	TRADED		
3	Arizona	11/10/15	Daniel Palka	Chris Herrmann		
3	Atlanta	12/18/13	Sean Gilmartin	Ryan Doumit		
10	Chicago	11/21/07	Craig Monroe	PTBNL (Doug Deeds)		
9	Cincinnati	7/31/06	Zach Ward	Kyle Lohse		
6	Colorado	12/6/11	PTBNL (Daniel Turpen)	Kevin Slowey		
2	Florida/Miami	12/2/05	Luis Castillo	Travis Bowyer, Scott Tyler		
10	Los Angeles	8/9/14	PTBNL	Kevin Correia		
9	Milwaukee	8/21/15	Neal Cotts	PTBNL		
9	New York	2/2/08	Carlos Gomez, Phil Humber,	Johan Santana		
			Kevin Mulvey, Deolis Guerra			
9	Philadelphia	12/6/12	Vance Worley, Trevor May	Ben Revere		
7	Pittsburgh	2/9/17	Cash	Pat Light		
5	St. Louis	4/22/88	Tom Herr	Tom Brunansky		
6	San Diego	12/8/16	Justin Haley	Miguel Diaz		
7	San Francisco	7/28/16	Adalberto Mejia	Eduardo Nunez		
9	Wash./ Montreal	11/29/12	Alex Meyer	Denard Span		

TWINS ANNUAL AWARDS

CALVIN R. GRIFFITH AWARD — MOST VALUABLE TWIN

(Twins First Owner)

1961		1980	John Castino	1999	Brad Radke
1962	Vic Power	1981	Doug Corbett	2000	
1963	Earl Battey	1982	Gary Ward		Doug Mientkiewicz
	Tony Oliva	1983	Gary Ward	2002	Torii Hunter
1965	*Zoilo Versalles	1984	Kent Hrbek	2003	Shannon Stewart
1966	Harmon Killebrew	1985	Kirby Puckett	2004	Johan Santana
1967	Harmon Killebrew	1986	Kirby Puckett	2005	Johan Santana
1968	Cesar Tovar	1987	Jeff Reardon	2006	*Justin Morneau
1969	*Harmon Killebrew	1988	Kirby Puckett	2007	Torii Hunter
1970	Harmon Killebrew		Kirby Puckett		Justin Morneau
	Leo Cardenas		Brian Harper	2009	*Joe Mauer
1972	Rod Carew	1991	Jack Morris	2010	Joe Mauer
1973	Rod Carew	1992	Kirby Puckett	2011	Michael Cuddyer
1974	Rod Carew	1993	Brian Harper	2012	Josh Willingham
	Rod Carew	1994	Kirby Puckett	2013	Joe Mauer
	Rod Carew	1995	Chuck Knoblauch		Phil Hughes
1977	*Rod Carew	1996	Chuck Knoblauch		Miguel Sano
1978	Roy Smalley	1997	Brad Radke	2016	Brian Dozier
1979	Roy Smalley	1998	Matt Lawton	(* — also Ameri	can League MVP)
Award voted on by t	he Twin Cities Chapter of the BBW	NA .			

JOSEPH W. HAYNES AWARD — TWINS PITCHER OF THE YEAR (Former Twins Executive Vice-Precident)

962	Camilo Pascual
963	Bill Dailey
	Al Worthington
965	Jim Grant
966	Jim Kaat
	Dean Chance
968	Dean Chance
969	Jim Perry
970	*Jim Perry
971	Bert Blyleven
972	Jim Kaat
973	Bert Blyleven
974	Bill Campbell
975	Jim Hughes
	Bill Campbell
977	Dave Goltz
978	Mike Marshall
979	Jerry Koosman
	Doug Corbett

(FORMER IWINS EXE	cutive vice-President)
	Doug Corbett
	Bobby Castillo
	Ken Schrom
1984	Frank Viola
1985	Ron Davis
1986	Bert Blyleven
1987	Frank Viola
1988	*Frank Viola
1989	Allan Anderson
1990	Rick Aguilera
1991	Jack Morris
1992	John Smiley
1993	Rick Aguilera
	Kevin Tapani
1995	Brad Radke
1996	Frank Rodriguez
	Brad Radke
1998	Mike Trombley

1999	Brad Radk
	Eric Milto
	Joe May
	Eddie Guardad
	*Johan Santan
	Johan Santan
	*Johan Santan
	Johan Santan
	Joe Natha
	Joe Natha
	Carl Pavan
	Glen Perkin
	Scott Diamon
	Glen Perkin
	Phil Hughe
	Kyle Gibso
	Ervin Santan

^{(* -} also American League Cy Young)

Award voted on by the Twin Cities Chapter of the BBWAA

BILL BONI AWARD — TWINS OUTSTANDING ROOKIE

(Former St. Paul Dispatch-Pioneer Press Executive Sports Editor)

1962Bernie Allen	1981	1999	Cristian Guzmar
1963Jimmie Hall	1982Kent Hrbek		Mark Redmar
1964*Tony Oliva	1983 Darrell Brown	2001	Luis Rivas
1965Sandy Valdespino	1984Kirby Puckett	2002	Bobby Kielty
1966Cesar Tovar	1985 Mark Salas	2003	Lew Ford
1967*Rod Carew	1986Steve Lombardozzi		Joe Maue
1968	1987Les Straker	2005	Jesse Crair
1969George Mitterwald	1988None Awarded	2006	Francisco Liriano
1970 Bert Blyleven	1989Gary Wayne	2007	Matt Garza
1971Steve Braun	1990Kevin Tapani		Denard Spar
1972Bob Darwin	1991*Chuck Knoblauch		Jose Mijares
1973Jerry Terrell	1992Mike Trombley		Danny Valencia
1974Craig Kusick	1993Pat Meares		Ben Revere
1975	1994Matt Walbeck	2012	Scott Diamond
1976Butch Wynegar	1995*Marty Cordova		Caleb Thielba
1977Paul Thormodsgard	1996Ron Coomer	2014	Danny Santana
1978Roger Erickson	1997None Awarded	2015	Miguel Sand
1979*John Castino	1998Eric Milton		Max Keple
1980	AA	(* — also American Lea	gue Rookie of the Year)

JIM KAAT AWARD — DEFENSIVE PLAYER OF THE YEAR

(FOTHER TWINS PILCHER)				
2012	Ben Revere	2015	Eddie Rosario	
2013	Pedro Florimon	2016	Byron Buxton	
2014	Brian Dozier	Award voted on by the	Twin Cities Chapter of the BBWAA	

TWINS ANNUAL AWARDS

CHARLES O. JOHNSON AWARD — MOST IMPROVED TWIN

(Former Minneapolis Star and Tribune Sports Editor)

1963	Lee Stange	1981	Sal Butera	1999	Eric Milton
1964	Jim Kaat	1982	Gary Ward	2000	Cristian Guzman
1965	Don Mincher	1983	Mickey Hatcher	2001	Joe Mays
1966	Jim Kaat	1984	Frank Viola	2002	LaTroy Hawkins
1967	Ted Uhlaender	1985	Ron Davis	2003	Johan Santana
1968	Ted Uhlaender	1986	Gary Gaetti	2004	Juan Rincon
	Rod Carew	1987	Greg Gagne		Carlos Silva
1970	Cesar Tovar		Allan Anderson		Michael Cuddyer
1971	Cesar Tovar		Brian Harper		
1972	Danny Thompson		Mark Guthrie		Alexi Casilla
1973	Jim Holt	1991	Shane Mack	2009	Michael Cuddyer
1974	Glenn Borgmann	1992	Mark Guthrie		Delmon Young
1975	Phil Roof	1993	Larry Casian	2011	Glen Perkins
1976	Lyman Bostock	1994	Chuck Knoblauch	2012	Ben Revere
1977	Rod Carew	1995	Pedro Munoz	2013	Brian Dozier
1978	Roy Smalley	1996	Rich Becker	2014	Eduardo Escobar
	Rob Wilfong	1997	Brad Radke	2015	Aaron Hicks
1980	John Castino	1998	Todd Walker	2016	Brian Dozier

Award voted on by the Twin Cities Chapter of the BBWAA

SHERRY ROBERTSON AWARD — TWINS OUTSTANDING FARM SYSTEM POSITION PLAYER*

(Former Twins Farm Director)

1970	Mark Wiley	1986	Gene Larkin	2002	Lew Ford
1971	Steve Brye	1987	Mike Dyer	2003	Joe Mauer
1972	Tom Smithson		Pete Delkus		Jason Kubel
1973	Craig Kusick	1989	Paul Sorrento		David Winfree
1974	Butch Wynegar	1990	Denny Neagle	2006	Alexi Casilla
1975	Steve Luebber	1991	Pat Mahomes	2007	Brian Buscher
1976	Dan Graham		Marty Cordova		Ben Revere
1977	Greg Field	1993	LaTroy Hawkins		Ben Revere
1978	Steve Douglas	1994	LaTroy Hawkins	2010	Joe Benson
1979	Steve Green	1995	Javier Valentin	2011	Brian Dozier
1980	Bob Konopa	1996	Todd Walker		Oswaldo Arcia
	Kent Hrbek		David Ortiz		Byron Buxton
1982	Jeff Reed	1998	Doug Mientkiewicz	2014	Kennys Vargas
	Tim Teufel		Michael Restovich		Max Kepler
	Curt Wardle		John Barnes	2016	Zack Granite
1985	Mark Davidson	2001	Michael Cuddyer	0000	

^{*} beginning in 2002, the Twins presented two awards, distinguishing between position players (Sherry Robertson Award) and pitchers.

JIM RANTZ AWARD — TWINS OUTSTANDING FARM SYSTEM PITCHER*

(Former Twins Director of Minor Leagues)

2002	J.D. Durbin	2007Kevin Slowey	2012 B.J. Hermsen
2003	Jesse Crain	2008Anthony Slama	2013 Andrew Albers
2004	Scott Baker	2009 David Bromberg	2014Jose Berrios
2005	Francisco Liriano	2010Kyle Gibson	2015Jose Berrios
2006	Matt Garza	2011Liam Hendriks	2016Stephen Gonsalves

DICK SIEBERT AWARD — UPPER MIDWEST PLAYER OF THE YEAR

(Former University of Minnesota Baseball Coach)

		ormor omroroity or miniocota bao	obdii oddoii,		
1962	Dick Stigman, MIN	1981Jack	Morris, DET	1999	Rick Helling, TEX
1963	John Blanchard, NYY	1982Paul I	Molitor, MIL	2000	Darin Erstad, ANA
1964	Bob Johnson, BAL	1983 Mike Bod	dicker, BAL	2001	Aaron Sele, SEA
1965	Jerry Kindall, MIN	1984Kent	Hrbek, MIN	2002	Jarrod Washburn, ANA
1966	Rick Reichardt, CAL	1985 Dave Wi	infield, NYY	2003	Jim Brower, SF
1967	Lee Stange, BOS	1986Jack	Morris, DET	2004	Keith Foulke, BOS
1968	Jerry Koosman, NYM	1987Paul I		2005	Travis Hafner, CLE
1969	Jerry Koosman, NYM	1988 Dave Wi	infield, NYY		Joe Mauer, MIN
1970	Jerry Koosman, NYM	1989 Terry Stein	nbach, OAK	2007	Pat Neshek, MIN
1971	Dick Green, OAK	1990Mike Bod	dicker, BOS	2008	Joe Mauer, MIN
1972	Denis Menke, CIN	1991Jack	Morris, MIN	2009	Joe Mauer, MIN
1973	John Hiller, DET	1992 Dave W	infield, MIN	2010	Joe Mauer, MIN
1974	Dave Winfield, SD	1993Paul M	Molitor, TOR	2011	Jeremy Hellickson, TB
1975	Dave Goltz, MIN	1994Paul M	Molitor, TOR	2012	Joe Mauer, MIN
1976	Tom Poquette, KC	1995Dan \	Wilson, SEA	2013	Jordan Zimmermann, WAS
1977	Tom Johnson, MIN	1996Paul M	Nolitor, MIN	2014	Pat Neshek, STL
1978	Paul Molitor, MIL	1997 Denny I	Neagle, ATL	2015	Tony Watson, PIT
1979	Dave Winfield, SD	1998Rick F		2016	Brad Hand, SD
1980	Paul Molitor, MIL & Jack Morris, DET				

Award voted on by the Twin Cities Chapter of the BBWAA

TWINS ANNUAL AWARDS

CARL R. POHLAD AWARD — OUTSTANDING COMMUNITY SERVICE

(Late Twins Owner)

Established in 1993, the Carl R. Pohlad Award is named after the late Twins owner, who always felt the need to return something to his community. Voted on by the Twins Community Fund Board of Directors, the award recognizes a Twins player whose work and dedication on behalf of the ball club benefit communities throughout the Upper Midwest.

1993	Brian Harper
	Kent Hrbek
1995	Kirby Puckett
1996	Paul Molitor
	Rick Aguilera
1998	Terry Steinbach
1999	Ron Coomer
2000	Denny Hocking

2001	Corey Koskie
	Brad Radke
2003	Doug Mientkiewicz
2004	Torii Hunter
	Ron Gardenhire
2006	Michael Cuddyer
2007	Johan Santana
2008	Joe Mauer

2009	Justin Morneau
2010	Jesse Crain
2011	Carl Pavano
2012	Denard Span
	Glen Perkins
2014	Brian Duensing
2015	Brian Dozier
2016	

MIKE AUGUSTIN AWARD "MEDIA GOOD GUY" AWARD

(Former Pioneer Press Sports Writer)

2006	Torii Hunter
2007	Torii Hunter
2008	Joe Nathan
	Denard Span
2010	Michael Cuddyer
2011	Michael Cuddyer
2012	Glen Perkins
2013	Brian Dozier
2014	Ron Gardenhire
2015	Torii Hunter
2016	Terry Ryan

Award voted on by the Twin Cities Chapter of the BBWAA

HERB CARNEAL AWARD LIFETIME ACHIEVEMENT AWARD

(Former Twins Broadcaster)

(
2006	Herb Carneal
2007	Tom Mee
2008	Carl Pohlad
2009	Jerry Bell
2010	Bert Blyleven
2011	John Gordon
	Jim Rantz
2013	Tony Oliva
2014	none awarded
2015	Tom Kelly
2016	Rod Carew

TERRY RYAN AWARD

Award voted on by the Diamond Awards Committee

PLAY BALL! MINNESOTA (Twins Executive VP/General Manager)

2006	John Wilkes
2007	Bill Peterson
2008	Tink Larson
2009	Jim Peck
2010	Ed Lippert
2011	
2012	Jim Berbee
2013	Steve Winfield
2014	Larry Gallagher
2015	Craig Anderson
2016	Kim Niederluecke

Award voted on by the Diamond Awards Committee

BOB ALLISON AWARD LEADERSHIP AWARD

(Former Twins Outfielder)

2005	Mike Redmond
2006	Brad Radke
2007	Mike Redmond
2008	Justin Morneau
2009	Michael Cuddyer
2010	Michael Cuddyer
	Michael Cuddyer
2012	Justin Morneau
	Justin Morneau
2014	Kurt Suzuki
2015	Torii Hunter
2016	Brian Dozier

Award voted on by the Twin Cities Chapter of the BBWAA

KIRBY PUCKETT AWARD ALUMNI COMMUNITY SERVICE

(Former Twins Outfielder)

2006	Harmon Killebrew
2007	Tony Oliva
2008	Kent Hrbek
2009	Rod Carew
2010	Bert Blyleven
2011	Terry Steinbach
2012	Roy Smalley
2013	Frank Quilici
2014	Jim Kaat
2015	Julio Becquer
	Jim "Mudcat" Grant

Award voted on by the Twins Community Fund Board of Directors

MOST YEARS PLAYED AT A POSITION		
1B 2B SS 3B OF OF	Kent Hrbek	
		1964-71 (8)

HISTORY/RECORL

TWINS AWARDS AND HONORS

MVP/PLAYER OF THE YEAR

1965 AL MVP	Zoilo Versalles
1969 AL MVP	Harmon Killebrew
1969 TSN AL Player of the Year	
1970 TSN AL Player of the Year	
1975 Joe Cronin Award/AL Player of the Year	Rod Carew
1977 AL MVP	Rod Carew
2006 AL MVP	
2006 Baseball America MLB Player of the Year	
2009 AL MVP	Joe Mauer

CY YOUNG AWARD/PITCHER OF THE YEAR

1965 TSN AL Pitcher of the Year	Jim Grant
1966 TSN AL Pitcher of the Year	Jim Kaat
1970 AL Cy Young Award	Jim Perry
1988 AL Cy Young Award	Frank Viola
1988 TSN AL Pitcher of the Year	Frank Viola
2004 AL Cy Young Award	Johan Santana
2004 TSN AL Pitcher of the Year	
2006 AL Cy Young Award	Johan Santana

ROOKIE OF THE YEAR

1	964 AL Rookie of the Year	Tony Oliva
1	964 TSN AL Rookie Player of the Year	Tony Oliva
1	967 AL Rookie of the Year	Rod Carew
1	967 TSN AL Rookie Player of the Year	Rod Carew
1	970 TSN AL Rookie Pitcher of the Year.	Bert Blyleven
1	976 TSN AL Rookie Player of the Year	Butch Wynegar
1	979 AL Co-Rookie of the Year	John Castino with Alfredo Griffin
1	991 AL Rookie of the Year	Chuck Knoblauch
1	991 TSN AL Rookie Player of the Year	Chuck Knoblauch
1	995 AL Rookie of the Year	Marty Cordova

ROBERTO CLEMENTE AWARD

1977 Rod Carew 1994 Dave Winfield 1996 Kirby Puckett

BRANCH RICKEY AWARD

1993 Kirby Puckett 1998 Paul Molitor

ROBERT O. FISHEL PUBLIC RELATIONS AWARD

1988 Tom Mee

DONALD DAVIDSON TRAVELING SECRETARY OF THE YEAR AWARD

2000 Remzi Kiratli

ORGANIZATION OF THE YEAR AWARD

2000 Topps' 2002 Baseball America 2002 USA Today 2004 Baseball America

TOPPS' LONG & MERITORIOUS SERVICE AWARD

1984 George Brophy 1997 Jim Rantz

CHIEF BENDER AWARD SCOUT OF THE YEAR AWARD

2008 Jim Rantz 2011 Mike Radcliff

MANAGER OF THE YEAR

1965 TSN Major League Manager of the Year	Sam Mele
1005 40 41 44	Sam Mele
1965 UPI AL Manager of the Year	Sam Mele
1987 UPI AL Manager of the Year	Tom Kelly
1991 TSN AL Manager of the Year	Tom Kelly
1991 UPI AL Manager of the Year	Tom Kelly
1991 AL Manager of the Year	Tom Kelly
2004 TSN AL Manager of the Year Ron Garden	hire with Buck Showalter
2008 Baseball America AL Manager of the Year	Ron Gardenhire
2010 TSN AL Manager of the Year	Ron Gardenhire
2010 AL Manager of the Year	Ron Gardenhire
2015 TSN AL Manager of the Year	Paul Molitor

EXECUTIVE OF THE YEAR

1965 TSN Executive of the Year	Calvin Griffith
1991 TSN Executive of the Year	Andy MacPhail
2002 TSN Executive of the Year	Terry Ryan
2004 Baseball America's MLB Executive of the Year	Terry Ryan
2006 TSN Executive of the Year	Terry Ryan

ROLAIDS RELIEF MAN AWARD/ FIREMAN OF THE YEAR

1969	TSN AL Fireman of the Year	Ron Perranoski
1970	TSN AL Fireman of the Year	Ron Perranoski
1976	TSN AL Fireman of the Year	Bill Campbell
1976	Rolaids Relief Man Award	Bill Campbell
1979	TSN co-AL Fireman of the Year	Mike Marshall with Jim Kern
1987	TSN co-AL Fireman of the Year	Jeff Reardon with Dave Righetti
2009	Rolaids Relief Man Award Jo	pe Nathan (tied with Mariano Rivera)

COMEBACK PLAYER OF THE YEAR

1967 AP American League	Dean Chance
1979 UPI American League	Jerry Koosman
1991 TSN American League	Jack Morris
2010 AL Comehack Player of the Year	Francisco Liriano

BASEBALL AMERICA MINOR LEAGUE PLAYER OF THE YEAR

2003 Joe Mauer 2013 Byron Buxton

USA TODAY MINOR LEAGUE PLAYER OF THE YEAR

2005 Francisco Liriano 2006 Matt Garza

OUTSTANDING DESIGNATED HITTER

1991 Chili Davis 1996 Paul Molitor

LELAND S. MACPHAIL, JR. AWARD - MVP OF ALCS

1987 Gary Gaetti 1991 Kirby Puckett

WORLD SERIES MVP

1987 Frank Viola 1991 Jack Morris

JOE CRONIN AWARD

1975 Rod Carew 1993 Dave Winfield

TWINS AWARDS AND HONORS

AMERICAN LEAGUE PLAYER OF THE MONTH

1974	May
1975	MayJim Hughes (6-0, 0.69 ERA, 5 CG, 7 inn SHO relief)
1977	June
1977	SeptemberRod Carew (.439)
1984	July Kent Hrbek (31 RBI, 76 TB, .717 SLG)
1986	April Kirby Puckett (.396, 68 TB, 36 H, 8 HR, 22 R)
1986	JuneKent Hrbek (.400, .726 SLG, 8 HR, 27 RBI)
1987	JulyFrank Viola (5-0, 2 CG, 1.88 ERA, 1 SHO, 48 IP)
1988	May Frank Viola (6-0, 1.53 ERA, 2 CG, 2 SHO, 47 IP, 39 K)
1989	August Kent Hrbek (.370, 7 HR, 23 RBI, 69 TB, 6 GW-RBI, 21 R)
1992	MayKirby Puckett (.374, 23 R, 40 H, 7 HR, 25 RBI)
1992	JuneKirby Puckett (.336, 24 R, 40 H, 5 HR, 24 RBI)
2002	April Torii Hunter (.371, 39 H, 9 HR, 20 RBI)
2006	JuneJoe Mauer (.452, 42 H, 14 RBI, 187 R, .528 OBP)
2007	MayJustin Morneau (.314, 33 H, 10 HR, 29 RBI, .667 SLG)
2009	May Joe Mauer (.414, 41 H, 11 SLG, 32 RBI, .500 OBP, .838 SLG)
2010	JulyDelmon Young (.434, 6 SLG, 12 2B, 30 RBI, .736 SLG)

AMERICAN LEAGUE PITCHER OF THE MONTH

1991	MayScott Erickson (5-0, 1.36 ERA, 46.1 IP, 1 SHO)
1991	JuneJack Morris (6-0, 2 CG, 1 SHO)
1991	August Kevin Tapani (5-0, 48 IP, 1 CG, 8-game win-streak)
1992	April Bill Krueger (4-0, 0.84 ERA, 32 IP, 18 H, 3 ER, 16 K, 1 SHO)
1992	June John Smiley (4-0, 1.34 ERA, 47 IP, 34 H, 8 BB, 35 K)
1993	JuneRick Aguilera (10 saves, 0.00 ERA, 13 IP, 39/42 batters retired)
1997	July (co-with Finley) Brad Radke (6-0, 1.57 ERA, 46 IP, 10 BB, 30 K)
2001	AprilBrad Radke (5-0, 2.23 ERA, 48.1 IP, 4 BB, 25 K)
2003	AugustJohan Santana (5-0, 1.07 ERA, 42.0 IP, 10 BB, 44 K)
2004	JulyJohan Santana (3-2, 1.17 ERA, 46.0 IP, 14 H, 61 K)
2004	AugustJohan Santana (6-0, 2.08 ERA, 43.1 IP, 7 BB, 52 K)
2004	SeptemberJohan Santana (5-0, 0.45 ERA, 40.0 IP, 7 BB, 52 K)
2006	JuneJohan Santana (5-0, 1.05 ERA, 43.0 IP, 24 H, 44 K)
2006	September Johan Santana (3-1, 1.78 ERA, 35.1 IP, 38 K)
2010	AprilFrancisco Liriano (3-0, 0.93 ERA, 29.0 IP, 27 K)

THE SPORTING NEWS/LOUISVILLE SILVER SLUGGER AWARD

Kirby Puckett	1986, 87, 88, 89 and 92
Paul Molitor	1996
Chuck Knoblauch	1995 and 97
Joe Mauer	
Justin Morneau	
Josh Willingham	2012

AMERICAN LEAGUE ROOKIE OF THE MONTH

2006	June	Francisco Liriano (4-1, 2.31, 35.0 IP, 35 K)	
2006	July	Francisco Liriano (4-1, 1.51, 41.2 IP, 55 K)	
2006	September	Boof Bonser (4-1, 2.63, 37.2 IP, 30 K)	
2011	June(co-with OAK's	Jemile Weeks) Ben Revere (.294, 30 H, 14 R, 7 SB)	
2015	August	Miguel Sano (.278, 7 2B, 9 HR, 26 RBI, 1.006 OPS)	

RAWLINGS GOLD GLOVE AWARD WINNERS

1961	Earl Battey, c	1966	Jim Kaat, p	1987	Gary Gaetti, 3b	2002	Torii Hunter, cf
1962	Earl Battey, c		Tony Oliva, rf		Kirby Puckett, cf	2003	Torii Hunter, cf
	Jim Kaat, p	1967	Jim Kaat, p	1988	Gary Gaetti, 3b	2004	Torii Hunter, cf
	Vic Power, 1b	1968	Jim Kaat, p		Kirby Puckett, cf	2005	Torii Hunter, cf
1963	Jim Kaat, p	1969	Jim Kaat, p	1989	Gary Gaetti, 3b	2006	Torii Hunter, cf
	Vic Power, 1b	1970	Jim Kaat, p	Union Holo	Kirby Puckett, cf	2007	Torii Hunter, cf
	Zoilo Versalles, ss	1971	Jim Kaat, p	1991	Kirby Puckett, cf		Johan Santana, p
1964	Jim Kaat, p	1972	Jim Kaat, p	1992	Kirby Puckett, cf	2008	Joe Mauer, c
1965	Jim Kaat, p	1986	Gary Gaetti, 3b	1997	Chuck Knoblauch, 2b	2009	Joe Mauer, c
	Zoilo Versalles, ss		Kirby Puckett, cf	2001	Torii Hunter, cf	2010	Joe Mauer, c
					Doug Mientkiewicz, 1b		

AMERICAN LEAGUE PLAYER OF THE WEEK

1974	April 30Bill Campbell (20.1 innings of scoreless relief)
	July 2
1975	June 8
1976	Sept. 5Rod Carew (.467, 9 R, 5 RBI, stole home)
	June 27
1979	May 6 Mike Marshall (5 G, 3-0, 2 saves)
	June 1 Roy Smalley (.462, 3 HR, 11 RBI)
1981	May 3
1982	July 4
	Sept. 12 Gary Ward (3 HR. 9 RBI)
1984	Sept. 12
	August 18 Bert Blyleven (1.50 ERA, 2 CG, 1 SHO, 16 K)
	April 27Kirby Puckett (.462, 4 HR, .962 SLG)
	June 22 (co-winner with Sutton) Kent Hrbek (.480, 4 HR, 12 RBI)
	August 3 Kirby Puckett (.519, 14 H, 2 HR, 8 RBI, .963 SLG)
	August 31(co-winner with Lansford) Kirby Puckett (.577, 8 R)
1988	May 1Kent Hrbek (.478, 4 2B, 1.174 SLG)
	May 29(co-winner with Filer) Jeff Reardon (5 saves in 5 games)
	June 5 Greg Gagne (.529, 1.176 SLG, 7 RBI)
	August 14 Dan Gladden (.566, 4 SB, 7 R)
1989	June 18Gary Gaetti (.360, 8 R, 4 HR, 10 RBI, .840 SLG)
	June 25 Dan Gladden (14 H, 10 R, 2 HR, 6 RBI)
	July 2Frank Viola (2-0, 2 CG, 0.50 ERA, 11 K, 1 SH0)
	July 30 Kent Hrbek (6 R, 3 HR, 13 RBI, 1.000 SLG)
	July 15Kent Hrbek (.563, 3 HR, 4 RBI, 1.188 SLG, .682 OBP)
1992	June 7Kirby Puckett (.414, 3 HR, 10 RBI)
	June 28Brian Harper (.632, 6 R, 2 HR, 7 RBI, 1.053 SLG)
1993	May 16 Dave Winfield (.522, 12 H, 7 R, 3 HR, 6 RBI)
	June 13 Shane Mack (.400, 3 HR, 10 RBI)
	Sept. 12 Kevin Tapani (2-0, 0.57 ERA, 15.2 IP, 1 ER, 14 K, 1 SHO)
	May 1Scott Erickson (no-hitter April 27 vs. MIL, 9.0 IP, 4 BB, 5 K)
1995	May 21 Marty Cordova (Homered in 5 cons. games, May 16-20)
1000	Sept. 3 Chuck Knoblauch (.545, 6 R, 3 2B, 2 HR, 5 RBI)
1996	April 7 Dave Hollins (.615, 6 R, 2 HR, 5 RBI)
1200	

AYER	UF THE WEEK
	July 7 Chuck Knoblauch (.536, 4 2B, 2 3B, 3 HR, 9 RBI, 3 SB) Sept. 21Brad Radke (2-0, 1.02 ERA, 17.2 IP, 2 ER, 2 BB, 13 K)
	July 26Todd Walker (.750, 15 H, 8 R, 1.050 SLG, .783 OBP) Sept. 12 Eric Milton (no-hitter, Sept. 11 vs. ANA, 9.0 IP, 2 BB, 13 K)
2001	July 8
	June 9Jacque Jones (.538, 14 hits, 10 RBI, 24 TB, .923 SLG, .571 OBP)
	May 11 Jacque Jones (.560, 14 hits, 10 R, 24 TB, .960 SLG, .560 0BP) June 22 (co-with Wells) Corey Koskie (.429, 10 R, 11 RBI, 25 TB, .893 SLG)
2004	May 16 (co-with Martinez) Joe Nathan (0.00 ERA, 4 saves, 4.0 IP, 5 K) June 20Johan Santana (2-0, 2.25 ERA, 16.0 IP, 19 K)
0005	Sept. 19Johan Santana (2-0, 0.00 ERA, 15.0 IP, 21 K)
2005	June 13 Torii Hunter (.381, 9 R, 3 HR, 5 RBI, 21 TB, 1.000 SLG, .458 0BP) July 5Joe Nathan (0.00 ERA, 5 saves, 5.0 IP, 5 K)
	August 22 Lew Ford (.364, 7 R, 3 HR, 10 RBI, 21 TB, .636 SLG)
2006	June 5Joe Mauer (.625, 5 2B, 4 RBI, 6 BB in 6 G)
	June 11Torii Hunter (.625, 15-24, 5 2B, 4 RBI, 2 SB)
2007	July 8 Justin Morneau (.438, 4 HR, 13 RBI)
2008	August 19Johan Santana (1-0, 1.80 ERA, 15.0 IP, 21 K) Sept. 14Carlos Gomez (.333, 2 2B, 1 3B, 10 RBI)
2009	May 26 Joe Mauer (.458, 4 HR, 25 TB, 13 RBI, 12 R)
2000	July 6
	Sept. 21Michael Cuddyer (.292, 2 2B, 3 HR, 11 RBI)
55	October 5Jason Kubel (.423, 3 HR, 12 RBI) & Delmon Young (.448, 3 HR, 12 RBI)
	July 6 Jim Thome (.400, 4 HR, 1 2B, 1 3B, 7 R, 1.150 SLG)
2011	May 9Francisco Liriano (no-hitter May 3 at CWS) August 22Jim Thome (600th career HR & 2-HR game, Aug. 15 at DET)
2012	April 9
	April 6 (co-with J. Hamilton) Chris Colabello (.391, 42B, HR, 11 RBI, 4 R)
	August 24Trevor Plouffe (.367, 5 2B, 2 HR, 10 RBI, 6 R in 7 G)
	August 24 Danny Santana (.378, 2 2B, 2 3B, HR, 6 RBI, 7 R in 8 G)
2016	May 31 Joe Mauer (.440, 7 R, 4 HR, 7 RBI)
	July 10Kennys Vargas (.471, 5 2b, 3 HR, 4 RBI, 6 BB in 6 G)
	August 8 (co-with Mauer) Max Kepler (.370, 9 R, 4 HR, 11 RBI, 6 BB in 7 G) August 8 (co-with Kepler) Joe Mauer (.560, 8 R, 6 2B, 3B, HR, 9 RBI in 6 G)
	August 0 (60-with hepici) 30c mauci (.300, 0 K, 0 ZD, 3D, IIK, 3 KDI III 0 d)

TWINS AMERICAN LEAGUE LEADERS

BATTI			1964	ASES Tony Oliva	
	CHAMPION	-12 F14 L C 24 H 2 C	1965	Zoilo Versalles	
1964	Tony Oliva		1988	Kirby Puckett	
1965	Tony Oliva		1992		
1969	Rod Carew		1992	Kirby Puckett	
1971	Tony Oliva		PITC	HING	
1972	Rod Carew		WINS		
1973	Rod Carew	#.350	1965	Jim Grant	21
1974	Rod Carew	#.364	,0055550		
1975	Rod Carew		1966	Jim Kaat	
1977	Rod Carew		1970	Jim Perry	
1978	Rod Carew		1977	Dave Goltz	*20
			1988	Frank Viola	#24
1989	Kirby Puckett		1991	Scott Erickson	#*20
2006	Joe Mauer		2006	Johan Santana	#*19
2008	Joe Mauer				
2009	Joe Mauer	#.365	EARNED	RUN AVERAGE	A STATE OF S
HOME RU	201		1988	Allan Anderson	
1962	Harmon Killebrew	10	2004	Johan Santana	
			2006	Johan Santana	#2.77
1963	Harmon Killebrew		STRIKE	ште	
1964	Harmon Killebrew				201
1967	Harmon Killebrew		1961	Camilo Pascual	
1969	Harmon Killebrew	#49	1962	Camilo Pascual	
RBI —			1963	Camilo Pascual	
	Harmon Killebrew	100	1985	Bert Blyleven %	206
1962			2004	Johan Santana	265
1969	Harmon Killebrew		2005	Johan Santana	#238
1971	Harmon Killebrew		2006	Johan Santana	#245
1977	Larry Hisle	119			
1994	Kirby Puckett	112	SHUTOU		
HITS -	Literature and the second second		1961	Camilo Pascual	
	Tenu Olive	#217	1962	Camilo Pascual	
1964	Tony Oliva			Jim Kaat	#*5
1965	Tony Oliva		1965	Jim Grant	
1966	Tony Oliva		1973	Bert Blyleven	
1969	Tony Oliva	197	1985	Bert Blyleven %	
1970	Tony Oliva	204	1996	Rich Robertson	
1971	Cesar Tovar	204	2008	Kevin Slowey	
1973	Rod Carew				
1974	Rod Carew		2010	Carl Pavano	^2
1977	Rod Carew		COMPLE	TE GAMES -	
1987	Kirby Puckett		1962	Camilo Pascual	18
1988			1963	Camilo Pascual	
	Kirby Puckett		1966	Jim Kaat	
1989	Kirby Puckett		1967	Dean Chance	
1992	Kirby Puckett				
1996	Paul Molitor	225	1985	Bert Blyleven %	
RUNS -			2010	Carl Pavano	^/
1963	Bob Allison	QQ	INNINGS	S PITCHED -	
1964	Tony Oliva		1966	Jim Kaat	304.2
			1967	Dean Chance	
1965	Zoilo Versalles		1985	Bert Blyleven %	
1977	Rod Carew	#128			
DOUBLES			1986	Bert Blyleven	
1964	Tony Oliva	12	2006	Johan Santana	233.2
1965	Zoilo Versalles		SAVES		
			1968	Al Worthington	10
1967	Tony Oliva		1969	Ron Perranoski	
1969	Tony Oliva				
1970	Tony Oliva		1970	Ron Perranoski	
	Cesar Tovar	*36	1979	Mike Marshall	
1994	Chuck Knoblauch	#45	2002	Eddie Guardado	45
TDIDI 50			GAMES		
TRIPLES			1976	Bill Campbell	70
1963	Zoilo Versalles				
1964	Zoilo Versalles		1979	Mike Marshall	
	Rich Rollins	*10	1981	Doug Corbett	
1965	Zoilo Versalles	*12	1996	Eddie Guardado	
1970	Cesar Tovar	13	1999	Bob Wells	#*76
1973	Rod Carew		2008	Matt Guerrier	*76
1977	Rod Carew		2009	Matt Guerrier	
			2015	Kevin Jepsen %	
1981	John Castino				
1996	Chuck Knoblauch			RCENTAGE -	
2000	Cristian Guzman		1962	Dick Stigman (12-5)	
2001	Cristian Guzman		1965	Jim Grant (21-7)	
	Cristian Guzman		1966	Dave Boswell (12-5)	
2003	THE RESERVE OF THE PARTY OF THE	*10		Bill Campbell (17-5)	
	Denard Span	10			
2003	Denard Span		1976 1988	Frank Viola (24-7)	



FRANCHISE RECORDS

1901-2016



The history of the Minnesota Twins franchise dates back to the year 1901 when, as the Washington Senators, they were born as one of the eight original franchises in the American League. For sixty years, the Senators played baseball in our nation's capital, winning one World Championship and three American League pennants, while adding Hall of Fame players like Walter Johnson, Sam Rice and Goose Goslin to the rich history of America's game.

In 1961, owner Calvin Griffith moved the Senators from Washington, DC to Minnesota where a new chapter has been written, one more impressive than the first. In the 56 years

since, the Minnesota Twins have won two World Championships, three American League pennants and made 11 playoff appearances. It is here that players like Killebrew, Kaat, Carew, Blyleven, Hrbek, Puckett and Mauer have been able to weave their own names into history, not only for the franchise, but for the game.

The records and All-Time Top Ten Lists below recognize this history by including the statistics of the Washington Senators of 1901-60, as their history is our history, and any franchise history without them would be incomplete.

INDIVIDUAL SEASON RECORDS

[1901-2016]

	BATTING AND	BASERUNNING -	
		Grand Slams	
Games	+164, Tovar, 1967		Carew, 1976
Plate Appearances			Hrbek, 1985
At-Bats			Puckett, 1992
Runs	140, Knoblauch, 1996		Hunter, 2007
Hits	239, Carew, 1977	RBI	140, Killebrew, 1969
		Walks	
Total Bases		Hit-by-Pitch	24, Elberfeld, 1911
Slugging Percentage		Strikeouts	
Singles		Fewest Strikeouts	
	51, Vernon, 1946	Ground Into Doubleplay	
			28. Plouffe, 2015
	Guzman, 2000	Fewest Ground Into Doubleplays	
Home Runs, Right-Handed	49, Killebrew, 1964, 69	Sacrifice Hits	
		Sacrifice Flies	
	Morneau, 2006	Consecutive Game Hit-Streak	
Home Runs, Rookie		Stolen Bases	
		Caught Stealing	
		Stolen Base Percentage	
	PITO	HING -	2010 110 20
ERA	+1.14 (371.2 ip), Johnson, 1913	Runs	198, Carrick, 1901
Win Percentage		Earned Runs	
	36, Johnson, 1913	Home Runs	#50, Blyleven, 1986
Relief Wins		Strikeouts	313. Johnson, 1910
	+26, Townsend, 1904	Walks	
	Groom, 1909	Hit-Batsmen	
Decisions	46, Johnson, 1914	Wild Pitches	
		Shutouts	
	+90, Marshall, 1979	Shutouts Lost	
		Consecutive Shutout Innings Pitched	
	Johnson, 1910	1-0 Games Won	
Complete Games		1-0 Games Lost	
	*89, Marshall, 1979	Consecutive Wins	
	#84, Marshall, 1979	Consecutive Losses	
Innings Pitched	373, Johnson, 1910	One-Season	
	007 0 11 1000		

(# — denotes major league record; # — denotes league record; # — denotes tie for league record)

TEAM SEASON RECORDS

[1901-2016]

	MISCELI	LANEOUS -
Highest Win Percentage (99-53)		Most Home
Lowest Win Percentage (38-113)	252 in 1904	Most Road
Most Consecutive Wins	17 in 1912	Most Night
Most Consecutive Losses		Most Night
Most Games	+164 in 1967	Most Player
Fewest Games	110 in 1981	Fewest Play

ILLUUJ	
Most Home Games	*84 in 1985
Most Road Games	
Most Night Games	
Most Night Games Won	
Most Players Used	
Fewest Players Used	25 in 1908 and 17

TEAM SEASON RECORDS

	BATTING AND	BASERUNNING -	
Highest Batting Average		Fewest Triples	
Lowest Batting Average		Most Home Runs	
Most At-Bats	5677 in 1969	Fewest Home Runs	
Fewest At-Bats		Most Grand Slams	
Most Runs		Fewest Grand Slams	
Fewest Runs	+380 in 1909	Most Walks	
Most Hits	1633 in 1996	Fewest Walks	257 in 1903
Fewest Hits		Most Strikeouts	
Most Extra-Base Hits		Fewest Strikeouts	
Fewest Extra-Base Hits	199 in 1909	Most Ground Into Doubleplays	
Most Total Bases		Fewest Ground Into Doubleplays	
Highest Slugging Percentage		Most Sacrifice Hits	
Lowest Slugging Percentage		Most Sacrifice Flies	
Most Singles		Most Left-on-Base	1305 in 1935
Fewest Singles	914 in 1967	Fewest Left-on-Base	998 in 1959
Most Doubles	348 in 2002	Most Stolen Bases	287 in 1913
Fewest Doubles	132 in 1908	Fewest Stolen Bases	32 in 1963
Most Triples		Consecutive Scoreless Inns.	
	PITO	CHING	
Lowest ERA		Most Home Runs Allowed	
Highest ERA		Fewest Home Runs Allowed	
Most Wins		Most Strikeouts	
Fewest Wins	38 in 1904	Fewest Strikeouts	300 in 1902
Most Losses	113 in 1904	Most Walks	779 in 1949
Fewest Losses	60 in 1965	Fewest Walks	284 in 1901
Most Saves	58 in 1970	Most Complete Games	137 in 1904
Most Innings Pitched	1497.2 in 1969	Fewest Complete Games	
Fewest Innings Pitched	1183.0 in 1901	Most Shutouts Won	25 in 1914
Most Runs Allowed	924 in 1956	Most Shutouts Lost	29 in 1909
Most Hits Allowed		Most 1-0 Games Won	#11 in 1914
Fewest Hits Allowed		Most 1-0 Games Lost	7 in 1915
	FIEL	DING -	
Most Errors	323 in 1901	Lowest Fielding Percentage	
Fewest Errors		Most Chances	
Most Consecutive Errorless Games		Fewest Chances	
Most Passed Balls	40 in 1945	Most Putouts	4503 in 1969
Fewest Passed Balls		Fewest Putouts	
Most Doubleplays	203 in 1979	Most Assists	
Fewest Doubleplays		Fewest Assists	1422 in 2002
Highest Fielding Percentage			
(# major league record; * tie for major leagu	e record; + — tie for league record		

ALL-TIME TOP TEN

(1901-2016)

BATTING

SINGLE SEASON

.379*	Goose Goslin	1928
.376	Ed Delehanty	1902
.365+	Joe Mauer	2009
.364*	Rod Carew	1974
.359	Cecil Travis	1941
.359	Rod Carew	1975
.356	Kirby Puckett	1988
.354	Goose Goslin	1926
.353*	Mickey Vernon	1946
	GAMES -	
164*	Cesar Tovar	1967
163	Cesar Tovar	
	Cesar Tovar	
163	Cesar Tovar	
163 163+	Cesar Tovar	
163 163+ 162	Cesar Tovar	
163 163+ 162 162 162**	Cesar Tovar. Harmon Killebrew. Justin Morneau Harmon Killebrew. Harmon Killebrew. Roy Smalley. Gary Gaetti.	
163 163+ 162 162 162**	Cesar Tovar. Harmon Killebrew. Justin Morneau Harmon Killebrew. Harmon Killebrew. Roy Smalley. Gary Gaetti.	
163 163+ 162 162 162** 162**	Cesar Tovar. Harmon Killebrew. Justin Morneau Harmon Killebrew. Harmon Killebrew. Roy Smalley Gary Gaetti. Tony Oliva Cesar Tovar.	1967 1967 2008 1966 1969 1979 1984 1964
163 163+ 162 162 162** 162** 162**	Cesar Tovar. Harmon Killebrew. Justin Morneau Harmon Killebrew. Harmon Killebrew. Roy Smalley. Gary Gaetti. Tony Oliva	1967 1967 2008 1966 1969 1979 1984 1964
163 163+ 162 162 162** 162** 161 161	Cesar Tovar. Harmon Killebrew. Justin Morneau Harmon Killebrew. Harmon Killebrew. Roy Smalley Gary Gaetti. Tony Oliva Cesar Tovar.	1967 1967 2008 1966 1969 1979 1984 1964 1970 1985

CAREER

334	Rod CarewBATTING AVERAGE —	1967-78
328	Heinie Manush	1930-35
323	Sam Rice	1915-33
323	Goose Goslin	1921-30, 33, 38
318	Kirby Puckett	1984-95
317	John Stone	1934-38
314	Cecil Travis	1933-47
309	Shane Mack	1990-94
308	Joe Mauer	2004-16
306	Brian Harper	1988-93
	GAMES -	The state of the s
2329	Harmon Killebrew	
2307	Harmon Killebrew Sam Rice	1915-33
2307 2084	Harmon KillebrewSam RiceJoe Judge	1915-33
2307 2084 1982	Harmon Killebrew Sam Rice Joe Judge Clyde Milan	1915-33 1915-32 1907-22
2307 2084 1982	Harmon Killebrew Sam Rice Joe Judge Clyde Milan	1915-33 1915-32 1907-22
2307 2084 1982 1867	Harmon Killebrew	
2307 2084 1982 1867 1805	Harmon Killebrew	
2307 2084	Harmon Killebrew Sam Rice Joe Judge Clyde Milan Ossie Bluege	
2307 2084 1982 1867 1805	Harmon Killebrew. Sam Rice Joe Judge Clyde Milan. Ossie Bluege Mickey Vernon. Kirby Puckett.	

SINGLE SEASON CAREER

691*	Kirby PuckettAT-BATS	1985
680	Kirby Puckett	
672*	Tony Oliva	
668	Buddy Lewis	
666*	Zoilo Versalles	
660	Doc Cramer	
660	Paul Molitor	1006
659	Zoilo Versalles	
658	Heinie Manush	1933
657*	Kirby Puckett* and Cesar Tovar 1988 and	19/1
140	Chuck Knoblauch	1996
128*	Rod Carew	
127	Joe Cronin	
126*	Zoilo Versalles	
122	Buddy Lewis	
121	Sam Rice	
121	Heinie Manush	
120	Buddy Myer	
120	Cesar Tovar	1070
119	Kirby Puckett and Sam Rice	1929
ŽI.	HITS —	
239*	Rod Carew	
234*	Kirby Puckett	
227	Sam Rice	
225*	Paul Molitor	
223	Kirby Puckett	1986
221*	Heinie Manush	1933
218*	Cecil Travis	1941
218*	Rod Carew	
217*	Tony Oliva	1964
216*	Sam Rice 1924 and	
374*	Tony Oliva	1964
365	Kirby Puckett	1986
358*	Kirby Puckett	1988
351	Rod Carew	1977
336	Brian Dozier	2016
333	Kirby Puckett	
331	Roy Sievers	
331	Justin Morneau	
329	Goose Goslin	
328	Harmon Killebrew	
	DOUBLES-	
51*	Mickey Vernon	1946
50	Stan Spence	
47	Justin Morneau	
46	Marty Cordova	
	Joe Cronin	
45**	Zoilo Versalles	1965
45**	Zoilo Versalles Kirby Puckett	
45** 45*		1989
45** 45* 45*	Kirby Puckett	1989 1994
45** 45* 45* 45	Kirby Puckett	1989 1994 2007
45 45** 45* 45* 45 44 44	Kirby Puckett	1989 1994 2007 1931
45** 45* 45* 45 44 44	Kirby Puckett. Chuck Knoblauch. Torii Hunter. Joe Cronin. Matt Lawton. TRIPLES	1989 1994 2007 1931 2000
45** 45* 45* 45 44 44 20*	Kirby Puckett. Chuck Knoblauch. Torii Hunter	1989 1994 2007 1931 2000
45** 45* 45* 45 44 44 20* 20*	Kirby Puckett. Chuck Knoblauch. Torii Hunter. Joe Cronin. Matt Lawton. - TRIPLES Goose Goslin. Cristian Guzman.	1989 1994 2007 1931 2000
45** 45* 45* 45 44 44 44 20* 20* 19	Kirby Puckett. Chuck Knoblauch. Torii Hunter	1989 1994 2007 1931 2000
45** 45* 45* 45 44 44 20*	Kirby Puckett. Chuck Knoblauch. Torii Hunter	1989 1994 2007 1931 2000 1925 2000 1904 1941
45** 45* 45* 45 44 44 44 20* 20* 19	Kirby Puckett. Chuck Knoblauch. Torii Hunter	1989 1994 2007 1931 2000 1925 2000 1904 1941
45** 45* 45* 45 44 44 44 20* 20* 19	Kirby Puckett Chuck Knoblauch Torii Hunter Joe Cronin Matt Lawton TRIPLES Goose Goslin Cristian Guzman Joe Cassidy Cecil Travis Howie Shanks	1989 1994 2007 1931 2000 1925 2000 1904 1941 1921
45** 45** 45* 45 44 44 44 20* 20* 19 19 18 18**	Kirby Puckett Chuck Knoblauch Torii Hunter Joe Cronin Matt Lawton TRIPLES Goose Goslin Cristian Guzman Joe Cassidy Cecil Travis Howie Shanks Goose Goslin	1989 1994 2007 1931 2000 1925 2000 1904 1941 1921 1923
45** 45** 45* 45 44 44 44 20* 20* 19 19 18 18** 18**	Kirby Puckett Chuck Knoblauch Torii Hunter Joe Cronin Matt Lawton TRIPLES Goose Goslin Cristian Guzman Joe Cassidy Cecil Travis Howie Shanks Goose Goslin Sam Rice	1989 1994 2007 1931 2000 1925 2000 1904 1941 1921 1923 1923
45** 45** 45* 45 44 44 	Kirby Puckett Chuck Knoblauch Torii Hunter Joe Cronin Matt Lawton TRIPLES Goose Goslin Cristian Guzman Joe Cassidy Cecil Travis Howie Shanks Goose Goslin Sam Rice Joe Cronin	1989 1994 2007 1931 2000 1925 2000 1904 1941 1923 1923 1923
45** 45** 45* 45* 44 44 20* 19 19 18 18** 18** 18* 18*	Kirby Puckett Chuck Knoblauch Torii Hunter Joe Cronin Matt Lawton TRIPLES Goose Goslin Cristian Guzman Joe Cassidy Cecil Travis Howie Shanks Goose Goslin Sam Rice Joe Cronin John Stone	1989 1994 2007 1931 2000 1925 2000 1904 1941 1923 1923 1923 1935
15** 15** 15* 15* 15 14 14 14 19 19 19 18 18** 18**	Kirby Puckett Chuck Knoblauch Torii Hunter Joe Cronin Matt Lawton TRIPLES Goose Goslin Cristian Guzman Joe Cassidy Cecil Travis Howie Shanks Goose Goslin Sam Rice Joe Cronin	198 199 200 193 200 190 190 194 192 192 193 193 193 192

-	AT-BATS	
8934	Sam Rice	1915-33
7835	Harmon Killebrew	
7663	Joe Judge	
7359	Clyde Milan	
7244	Kirby Puckett	
6930	Mickey Vernon	
6440	Ossie Bluege	
6301	Tony Oliva	
6235	Rod Carew	1967-78
6192	Kent Hrbek	1981-94
1467	Sam Rice	1015 22
1258	Harmon Killebrew	
1154	Joe Judge	
1071	Kirby Puckett	
1037	Buddy Myer	
1004	Clyde Milan	
971	Eddie Yost	
956	Mickey Vernon	1939_48 50_55
950	Rod Carew	1967_78
903	Kent Hrbek	
in a	HITS —	
2889	Sam Rice	
2304	Kirby Puckett	
2291	Joe Judge	
2100	Clyde Milan	
2085	Rod Carew	
2024	Harmon Killebrew	
1993	Mickey Vernon	1939-48, 50-55
1917	Tony Oliva	
1828	Buddy Myer	
1826	Joe Mauer	2004-16
	TOTAL BASES	
4026	Harmon Killebrew	
3833	Sam Rice	
3453	Kirby Puckett	
3239	Joe Judge	
3002 2976	Tony Oliva	
2976 2963	Kent Hrbek	
2792	Mickey Vernon	
	Rod Carew	
2637	Joe Mauer	
2601	Clyde Milan	1907-22
478	Sam Rice	1915-33
421	Joe Judge	
414	Kirby Puckett	
391	Mickey Vernon	
365	Joe Mauer	
329	Tony Oliva	
312	Kent Hrbek	
305	Buddy Myer	
305	Rod Carew	1967-78
289	Goose Goslin	1921-30, 33, 38
289	Justin Morneau	
III WOOD	TRIPLES	
183	Sam Rice	
157 125	Joe Judge	
	Goose Goslin	1005 07 00 41
113	Buddy Myer	1020 40 50 55
108	Mickey Vernon	
105 93	Clyde Milan	
41	Buddy Lewis	
	Pod Corous	
90	Rod Carew	
	Rod Carew Howie Shanks Cecil Travis	1912-22

ALL-TIME TOP TEN

	SINGLE SEASON	
49*	Harmon Killebrew	1964
49*	Harmon Killebrew	
48*	Harmon Killebrew	1962
46	Harmon Killebrew	1961
45*	Harmon Killebrew	1963
44**	Harmon Killebrew	1967
42*	Roy Sievers	1957
42**	Harmon Killebrew	1959
42	Brian Dozier	2016
41	Harmon Killebrew	1970
140*	RUNS BATTED IN Harmon Killebrew	1969
130	Justin Morneau	
129*	Goose Goslin	
129	Justin Morneau	
126*	Harmon Killebrew	
126	Joe Cronin	
126	Joe Cronin	
122	Harmon Killebrew	
121	Kirby Puckett	
120	Goose Goslin	
151	Eddie Yost WALKS	1054
145*	Harmon Killebrew	
141*	Eddie Yost	
131	Eddie Yost	
131*	Harmon Killebrew	
129*	Eddie Yost	
128	Harmon Killebrew	
126	Eddie Yost	
123	Eddie Yost	
114*	Harmon Killebrew	
178	Mirrol Sono	2010
148	Miguel Sano	
145*	Brian Dozier	
142*	Harmon Killebrew	
142	Carlos Gomez	
141		
138	Josh Willingham	
138	Brian Dozier	
137*	Jim Lemon	
135	Bob Darwin	
133		1904
88*	Clyde MilanSTOLEN BASES	
75*	Clyde Milan	
33*	Sam Rice	
62	Danny Moeller	
62	Chuck Knoblauch	
61*	George Case	1943
58	Clyde Milan	1911
51*	George Case	1939
19	George Case	1944
49	Rod Carew	

	CARE	
559	Harmon Killebrew	INS1954-74
293		1981-94
256	Bob Allison	1958-70
221	Justin Morneau	2003-13
220	Tony Oliva	1962-76
214		1997-07, 15
207		1984-95
201		1981-90
180 163		1954-59
100		ED IN-
1540	Harmon Killebrew	EU IN1954-74
1086	Kent Hrbek	1981-94
1085	Kirby Puckett	1984-95
1045		1915-33
1026		1939-48, 50-55
1001		1915-32
947		1962-76
931		1921-30, 33, 38
860		2003-13
848	A SHALL HOUNDS (SA)	1922-3
1505	Harmon Killehrew	1954-74
1274		1944-58
943		1915-32
864		1925-27, 29-41
838		1981-94
822		2004-16
795		1958-70
735		1939-48, 50-55
723		1922-39
685	Clyde Milan	1907-22
1629	Harman Killahraw	JTS1954-74
1023		1954-74
975		1936-70
965		1984-95
877		1981-90
865		2004-16
839		2003-13
805		2001-11
798		1981-94
737		1999-2005
	STOLEN BA	ASES
495	Clyde Milan	1907-22
346		1915-33
321		1937-45, 47
276		1991-97
271		1967-78
210		1915-32
186		1965-72
177		1912-22
166		1912-19
166	Bucky Harris	1919-28

PITCHING

SINGLE SEASON

36*	Walter Johnson	1913
33	Walter Johnson	1912
28*	Walter Johnson	1914
27*	Walter Johnson	1915
26*	Alvin Crowder	1932
25	Walter Johnson	1910
25	Walter Johnson	1911
25*	Walter Johnson	1916
25*	Jim Kaat	1966
24	4x. last Frank Viola	1988

	WINS -	
417	Walter Johnson	1907-27
190	Jim Kaat	1959-73
149	Bert Blyleven	1970-76, 85-88
148	Brad Radke	1995-06
145	Camilo Pascual	1954-66
128	Jim Perry	1963-72
118	Dutch Leonard	1938-46
117	Firpo Marberry	1923-32, 36
112	Frank Viola	1982-89
105	Case Patten	1901-08

CAREER

SINGLE SEASON

CAREER - LOSSES -

DE SOL	LOSSES —	
26*	Happy Townsend	
26*	Bob Groom	
25	Walter Johnson	
23	Case Patten	
23	Beany Jacobson	
22	Bill Carrick	
22	Case Patten	
22	Al Orth	
22	Case Patten	
21	Harry Harper	1919
1.14*	Walter Johnson	1913
1.27*	Walter Johnson	
1.36	Walter Johnson	1910
1.39*	Walter Johnson.	
1.49*	Walter Johnson	
1.55	Walter Johnson	
1.65	Walter Johnson	
1.69	Bill Burns	
1.72	Walter Johnson	
1.90	Walter Johnson	
90*	Mike Marshall GAMES	1979
83**	Eddie Guardado	
81	J.C. Romero	
79	Eddie Guardado	
79*	Matt Guerrier	
78*	Bill Campbell	
77	Mike Trombley	
		2004
77	Juan Rincon	
77 76		2000
77 76 76	Juan Rincon	2000
77 76 76 42*	Juan Rincon Bob Wells 1999 and Matt Guerrier GAMES STARTED Walter Johnson	2000 2008
77 76 76 42* 42*	Juan Rincon Bob Wells 1999 and Matt Guerrier GAMES STARTED Walter Johnson Jim Kaat.	2000 2008 . 1910 . 1965
77 76 76 42* 42* 42* 41*	Juan Rincon Bob Wells Matt Guerrier GAMES STARTED Walter Johnson Jim Kaat. Jim Kaat.	2000 2008 . 1910 . 1965 . 1966
77 76 76 42* 42* 41* 40	Juan Rincon Bob Wells Matt Guerrier GAMES STARTED Walter Johnson Jim Kaat. Jim Kaat. Buddy Groom	. 1910 . 1965 . 1966 . 1912
77 76 76 42* 42* 41* 40 40*	Juan Rincon Bob Wells Matt Guerrier GAMES STARTED Walter Johnson Jim Kaat. Buddy Groom Walter Johnson	. 1910 . 1965 . 1966 . 1912 . 1914
77 76 76 42* 42* 41* 40 40* 40*	Juan Rincon Bob Wells 1999 and Matt Guerrier GAMES STARTED Walter Johnson Jim Kaat. Jim Kaat. Buddy Groom Walter Johnson Jim Perry.	. 1910 . 1965 . 1966 . 1912 . 1914 . 1970
77 76 76 42* 42* 41* 40 40* 40* 40*	Juan Rincon Bob Wells Matt Guerrier GAMES STARTED Walter Johnson Jim Kaat. Jim Kaat. Buddy Groom Walter Johnson Jim Perry Bert Blyleven.	. 1910 . 1965 . 1966 . 1912 . 1914 . 1970 . 1973
77 76 76 42* 42* 41* 40 40* 40* 40* 39**	Juan Rincon Bob Wells Matt Guerrier GAMES STARTED Walter Johnson Jim Kaat. Jim Kaat. Buddy Groom Walter Johnson Jim Perry Bert Blyleven. Dean Chance	. 1910 . 1965 . 1966 . 1912 . 1914 . 1970 . 1973 . 1967
77 76 76 42* 42* 41* 40 40* 40* 39** 39	Juan Rincon Bob Wells Matt Guerrier GAMES STARTED Walter Johnson Jim Kaat. Jim Kaat. Buddy Groom Jim Perry Bert Blyleven. Dean Chance Dean Chance	. 1910 . 1965 . 1966 . 1912 . 1914 . 1970 . 1967 . 1968
77 76 76 42* 42* 41* 40 40* 40* 40 39**	Juan Rincon Bob Wells Matt Guerrier GAMES STARTED Walter Johnson Jim Kaat. Jim Kaat. Buddy Groom. Walter Johnson Jim Perry. Bert Blyleven. Dean Chance Dian Perry.	. 1910 . 1965 . 1966 . 1912 . 1914 . 1970 . 1967 . 1968
77 76 76 42* 42* 41* 40 40* 40* 39** 39 39	Juan Rincon Bob Wells Matt Guerrier GAMES STARTED Walter Johnson Jim Kaat. Jim Kaat. Jim Kat. Buddy Groom Walter Johnson Jim Perry Beert Blyleven Dean Chance Dean Chance Jim Perry COMPLETE GAMES Walter Johnson	2000 2008 1910 1965 1966 1912 1914 1970 1967 1968 1971
77 76 42* 42* 41* 40 40* 40* 39** 39 39 39	Juan Rincon Bob Wells Matt Guerrier	2000 2008 1910 1965 1966 1912 1914 1970 1967 1968 1971
77 76 42* 42* 41* 40 40* 40* 339** 339 339 339	Juan Rincon Bob Wells 1999 and Matt Guerrier	2000 2008 1910 1965 1966 1912 1914 1970 1968 1971 1910 1904 1902
777 76 42* 42* 44* 40* 40* 40* 39** 39 38* 37 36 36*	Juan Rincon Bob Wells 1999 and Matt Guerrier	2000 2008 1910 1965 1966 1912 1914 1970 1968 1971 1904 1902 1911
776	Juan Rincon Bob Wells Bob Wells Jegames STARTED Walter Johnson Jim Kaat. Jim Kaat. Jim Kaat. Buddy Groom Walter Johnson Jim Perry Bert Blyleven. Dean Chance Dean Chance Jim Perry	2000 2008 1910 1965 1966 1912 1914 1970 1973 1967 1968 1971 1910 1904 1902 1911 1916
777 776 42* 42* 44* 41* 40 40* 40* 33** 339 38* 37 36 36* 36* 35*	Juan Rincon Bob Wells Matt Guerrier GAMES STARTED Walter Johnson Jim Kaat. Buddy Groom Walter Johnson Jim Perry Bert Byleven. Dean Chance Dean Chance Jim Perry COMPLETE GAMES Walter Johnson Al Orth Walter Johnson	2000 2008 1910 1965 1966 1912 1914 1970 1968 1971 1968 1971 1904 1902 1911 1916 1915
777 776 42* 42* 41* 40* 40* 40* 339* 339* 339* 337 336 336* 336* 335* 331	Juan Rincon Bob Wells Matt Guerrier GAMES STARTED Walter Johnson Jim Kaat. Jim Kaat. Jim Kaat. Jim Perry Beer Blyleven Dean Chance Jim Perry COMPLETE GAMES Walter Johnson John Perry Walter Johnson Bill Carrick.	2000 2008 1910 1965 1966 1912 1914 1970 1967 1968 1971 1904 1902 1911 1916 1915 1915
777 776 42* 42* 440* 440* 440* 339** 339 339 338* 337 336 336* 335* 334	Juan Rincon Bob Wells Matt Guerrier GAMES STARTED Walter Johnson Jim Kaat. Jim Kaat. Buddy Groom Walter Johnson Jim Perry Bert Blyleven. Dean Chance Dean Chance Jim Perry COMPLETE GAMES Walter Johnson Case Patten Al Orth Walter Johnson	2000 2008 1910 1965 1912 1973 1967 1973 1967 1968 1971 1910 1904 1911 1916 1915 1911 1916
777 776 42* 42* 441* 440* 440* 40* 339* 339 339 38* 337 366* 336* 336* 34 334	Juan Rincon Bob Wells Matt Guerrier	2000 2008 1910 1965 1966 1912 1973 1967 1968 1971 1910 1904 1904 1911 1916 1915 1901 1912 1902
777 776 42* 42* 441* 440* 440* 40* 339* 339 339 38* 337 366* 336* 336* 34 334	Juan Rincon Bob Wells Bob Wells Jegames STARTED Walter Johnson Jim Kaat. Jim Kaat. Jim Kaat. Buddy Groom Walter Johnson Jim Perry Bert Blyleven. Dean Chance Dean Chance Jim Perry COMPLETE GAMES Walter Johnson	2000 2008 1910 1965 1966 1912 1973 1967 1968 1971 1910 1904 1904 1911 1916 1915 1901 1912 1902
77 76 42* 42* 41* 40 40* 40* 39** 39 38* 37 36 36* 36* 36* 335* 31 31 31 31 31 31 31 31	Juan Rincon Bob Wells Matt Guerrier GAMES STARTED Walter Johnson Jim Kaat. Jim Kaat. Jim Kaat. Buddy Groom Walter Johnson Jim Perry Beer Blyleven. Dean Chance Dean Chance Jim Perry	2000 2008 1910 1965 1966 1912 1914 1970 1968 1971 1910 1902 1911 1915 1901 1912 1913 1914
77 76 76 42* 42* 41* 40 40* 40* 39** 39 38* 37 36 36* 36* 35* 34 33 33** 9*	Juan Rincon Bob Wells Matt Guerrier GAMES STARTED Walter Johnson Jim Kaat. Jim Kaat. Buddy Groom Walter Johnson Jim Perry Bert Blyleven. Dean Chance Dean Chance Jim Perry COMPLETE GAMES Walter Johnson SHUTOUTS Walter Johnson	2000 2008 1910 1965 1966 1912 1914 1970 1968 1971 1902 1911 1915 1902 1911 1915 1902 1914
77 76 77 76 42* 42* 441* 40 40* 40* 40* 39** 39 38* 37 36* 36* 36* 34 34 33 33**	Juan Rincon Bob Wells Bob Wells Jegs and Matt Guerrier GAMES STARTED Walter Johnson Jim Kaat. Jim Kaat. Jim Kaat. Jim Kaat. Jim Perry Beert Blyleven Dean Chance Dean Chance Jim Perry COMPLETE GAMES Walter Johnson Walter Johnson Bill Carrick. Walter Johnson Bill Carrick. Walter Johnson Walter Johnson Bill Carrick. Walter Johnson Walter Johnson Walter Johnson Bill Carrick. Walter Johnson Walter Johnson Walter Johnson Walter Johnson Bill Carrick. Walter Johnson Walter Johnson Walter Johnson Bill Carrick. Walter Johnson Bob Porterfield	2000 2008 1910 1965 1966 1912 1973 1967 1968 1971 1910 1911 1915 1901 1912 1914 1914 1915 1914 1915
776 776 42* 42* 41* 40 40* 40* 40* 39** 39 38* 37 36 36* 36* 35* 31 31 31 31 31 31 31 31 31 31 31 31 31	Juan Rincon Bob Wells Matt Guerrier GAMES STARTED Walter Johnson Jim Kaat. Jim Kaat. Buddy Groom Walter Johnson Jim Perry Bert Blyleven. Dean Chance Dean Chance Jim Perry COMPLETE GAMES Walter Johnson SHUTOUTS Walter Johnson	2000 2008 1910 1965 1966 1912 1973 1967 1968 1971 1910 1911 1915 1901 1912 1914 1914 1915 1914 1915
77 76 77 76 42* 42* 441* 40 40* 40* 40* 39** 39 38* 37 36* 36* 36* 34 34 33 33**	Juan Rincon Bob Wells Bob Wells Jegs and Matt Guerrier GAMES STARTED Walter Johnson Jim Kaat. Jim Kaat. Jim Kaat. Jim Kaat. Jim Perry Beert Blyleven Dean Chance Dean Chance Jim Perry COMPLETE GAMES Walter Johnson Walter Johnson Bill Carrick. Walter Johnson Bill Carrick. Walter Johnson Walter Johnson Bill Carrick. Walter Johnson Walter Johnson Walter Johnson Bill Carrick. Walter Johnson Walter Johnson Walter Johnson Walter Johnson Bill Carrick. Walter Johnson Walter Johnson Walter Johnson Bill Carrick. Walter Johnson Bob Porterfield	2000 2008 1910 1965 1966 1961 1912 1914 1970 1973 1967 1971 1910 1902 1911 1915 1902 1914 1913 1914 1913 1913 1913 1913
776 776 42* 42* 41* 40 40* 40* 40* 39** 39 38* 37 36 36* 36* 35* 31 31 31 31 31 31 31 31 31 31 31 31 31	Juan Rincon Bob Wells Matt Guerrier GAMES STARTED Walter Johnson Jim Kaat. Jim Kaat. Jim Kaat. Buddy Groom Walter Johnson Jim Perry Beer Blyleven Dean Chance Dean Chance Jim Perry	2000 2008 1910 1965 1966 1912 1914 1970 1973 1967 1902 1911 1916 1915 1902 1914 1914 1915 1919 1914
776 776 42* 42* 41* 40 40* 40* 39** 39 38* 37 36 36* 36* 335* 31 31 31 32* 32* 33* 34 34 34 38 38 38 38 38 38 38 38 38 38 38 38 38	Juan Rincon Bob Wells Bob Wells Bob Wells Bob Wells Jessen Just Guerrier GAMES STARTED Walter Johnson Jim Kaat. Jim Kaat. Jim Kaat. Buddy Groom Walter Johnson Jim Perry Bert Blyleven. Dean Chance Dean Chance Jim Perry COMPLETE GAMES Walter Johnson Case Patten Al Orth Walter Johnson Walter Johnson Walter Johnson Walter Johnson Walter Johnson Walter Johnson Sill Carrick. Walter Johnson Walte	2000 2008 1910 1965 1966 1912 1914 1970 1968 1971 1910 1904 1902 1911 1916 1915 1901 1912 1914 1953 1973
77 76 77 76 42* 42* 41* 40* 40* 40* 40* 39** 39 38* 37 36* 36* 36* 34 34 33 33** 111* 9* 9* 8** 8**	Juan Rincon Bob Wells Bob Wells Jego and Matt Guerrier GAMES STARTED Walter Johnson Jim Kaat. Jim Kaat. Jim Kaat. Jim Kaat. Jim Perry Beert Blyleven Dean Chance Dean Chance Dean Chance Jim Perry COMPLETE GAMES Walter Johnson Walter Johnson Bill Carrick. Walter Johnson Bill Carrick. Walter Johnson Bill Carrick. Walter Johnson Walter Johnson Case Patten Walter Johnson Walter Johnson Bob Porterfield Bert Blyleven Camilo Pascual. Walter Johnson	2000 2008 1910 1965 1966 1912 1914 1970 1973 1967 1910 1904 1902 1911 1916 1915 1919 1914 1913 1914 1953 1973 1973 1967 1919 1919

279	Walter Johnson 1907-27
159	Jim Kaat1959-73
141	Camilo Pascual1954-66
139	Brad Radke1995-06
138	Bert Blyleven
130	Sid Hudson
127 125	Case Patten
112	Pedro Ramos 1904-13
103	Tom Zachary
100	10111 Zacitaty 1313-23, 27-20
	EARNED RUN AVERAGE
2.17	Walter Johnson1907-27
2.64	Doc Ayers1913-19
2.67	Dean Chance
2.69	Cy Falkenberg
2.75	Harry Harper
2.76	Charlie Smith
2.83	Joe Boehling
3.02	Tom Hughes
3.04	Jim Merritt
	GAMES -
802	Walter Johnson1907-27
648	Eddie Guardado1993-2003, 08
490	Rick Aguilera1989-99
484	Jim Kaat1959-73
470	Firpo Marberry1923-32, 36
460	Joe Nathan
432 420	Camilo Pascual
401	Glen Perkins
386	Juan Rincon
666	GAMES STARTED — 1907-27
433	Jim Kaat
377	Brad Radke 1995-06
345	Bert Blyleven
331	Camilo Pascual
259	Frank Viola
251	Dutch Leonard
249	Jim Perry
239 237	Sid Hudson
237	Case Patten
531	COMPLETE GAMES Walter Johnson
206	Case Patten 1901-08
141	Bert Blyleven
139	Tom Hughes1904-13
133	Jim Kaat1959-73
130	Dutch Leonard
119	Camilo Pascual1954-66
112	Sid Hudson1940-52
104	Bob Groom
96	Jim Shaw1913-21
110	Walter Jahreen SHUTOUTS - 1007-27
110 31	Walter Johnson 1907-27
29	Camilo Pascual
23	Dutch Leonard
23	Jim Kaat 1959-73
19	Bob Porterfield
17	Case Patten 1901-08
17	Tom Hughes
17	Jim Shaw1913-21
17	Jim Perry1963-72

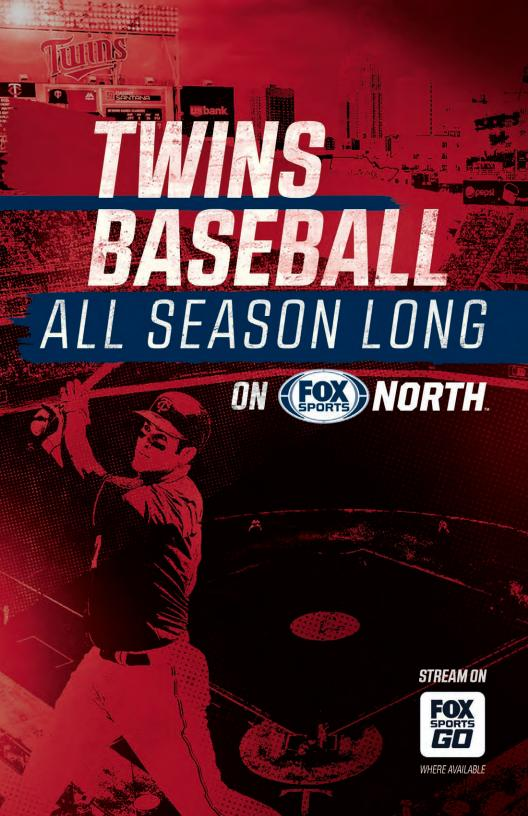
ALL-TIME TOP TEN

SINGLE SEASON

	SAVES -	1000
47	Joe Nathan	2009
45*	Eddie Guardado	
44	Joe Nathan	
43	Joe Nathan	
42	Jeff Reardon	
42	Rick Aguilera	
41	Rick Aguilera	
41	Eddie Guardado	
39	Joe Nathan	
38	Rick Aguilera	1998
371.2*	Walter Johnson	1914
370.0*	Walter Johnson	
369.2*	Walter Johnson	
369.0	Walter Johnson	
357.2	Case Patten	
346.0*	Walter Johnson	
336.2*	Walter Johnson	
327.0*	Alvin Crowder	
326.0	Walter Johnson	
326.0	Walter Johnson	
	WALKS —	
146	Bobo Newsom	
143	Ken Chase	
137	Jim Shaw	1914
128	Eric Erickson	1920
127	Jim Hughes	1975
124	Jimmie Deshong	1937
123	Jim Shaw	1917
122	Walt Masterson	1948
119	Joe Boehling	
116*	Rich Robertson	
313*	Walter Johnson	1910
303*	Walter Johnson	
265*	Johan Santana	
258	Bert Blyleven	
249	Bert Blyleven	1974
243*	Walter Johnson	
238*	Johan Santana	
235	Johan Santana	
234	Dean Chance	
233	Bert Blyleven	
228	Bert Blyleven and Walter Johnson*	id 1916
	HOME RUNS ALLOWED	
50*	Bert Blyleven	1986
46	Bert Blyleven	
43	Pedro Ramos	
40**	Brad Radke	
39*	Pedro Ramos	
39*	Jim Perry	1971
38	Pedro Ramos	1958
38*	Carlos Silva	
37	Frank Viola	1986
35	Mike Smithson* and Eric Milton 1984 an	d 2000
	WIN PERCENTAGE	
837*	Walter Johnson (36-7)	
*008	Stanley Coveleski (20-5)	1925
.800	Firpo Marberry (16-4)	
*008	Johan Santana (12-3)	
*008	Francisco Liriano (12-3)	
.774*	Frank Viola (24-7)	
.773*	Bill Campbell (17-5)	
769	Jim Perry (20-6)	1969
769	Johan Santana (20-6)	
767*	Walter Johnson (23-7)	
760	Johan Santana (19-6)	
* led leag	ue; ** tied for league lead; + led major leagues	50
old indic	ates still active with Twins. Career hatting based on 2000 at he	te.

	CAREER SAVES	
260	Joe Nathan	2004-11
254	Rick Aguilera	1989-98
120 116	Glen Perkins Eddie Guardado	
108	Ron Davis	
104	Jeff Reardon	
96	Firpo Marberry	
88	Al Worthington	1964-69
76	Ron Perranoski	1968-71
54	Mike Marshall	1978-80
5914.2	Walter Johnson	1907-27
3014.2	Jim Kaat	
2566.2	Bert Blyleven	
2465.0	Camilo Pascual	1954-66
2451.0	Brad Radke	
2059.1	Case Patten	
1899.1	Dutch Leonard	
1883.0	Jim Perry	
1819.1	Sid Hudson	
1775.2	Tom Hughes	1904-13
1363	Walter Johnson	1907-27
909	Camilo Pascual	1954-66
729	Jim Kaat	
720	Sid Hudson	1940-52
694	Walt Masterson	
688	Jim Shaw	1913-21
674	Bert Blyleven	1970-76, 85-88
572	Bump Hadley	1926-31, 35
568	Firpo Marberry	1923-32, 36
567	Tom Hughes	1904-13
3509	Walter Johnson	1907-27
2035	Bert Blyleven	
1885	Camilo Pascual	
1851	Jim Kaat	
1467	Brad Radke	
1381	Johan Santana	2000-07
1214	Frank Viola	1982-89
1025	Jim Perry	1963-72
887	Dave Goltz	
884	Tom Hughes	1904-13
	HOME RUNS ALLOWED	
326	Brad Radke	
279	Jim Kaat	
243	Bert Blyleven	
214	Camilo Pascual	
213	Frank Viola	
209	Pedro Ramos	
166	Jim Perry	
149	Eric Milton	
144	Johan Santana	2000-07
128	Chuck Stobbs and Kyle Lohse 195	3-61 and 2001-06
.717	Juan Berenguer (33-13)	1987-90
.698	Dutch Reuther (30-13)	1925-26
.679	Stan Coveleski (36-17)	
.679	Johan Santana (93-44)	2000-07
.622	Firpo Marberry (117-71)	1923-36
.611	Jesse Crain (33-21)	2004-10
.604	Bill Campbell (32-21)	
.602	Sam Jones (50-33)	1928-31
FAA	Walter Jones (417-279)	1907-27
.599		
.599 .598 .588	Earl Whitehill (64-43)	1933-36

* led league; ** tied for league lead; + led major leagues bold indicates still active with Twins; Career batting based on 2000 at-bats; Season pitching records based on 120 innings pitched; Career pitching records based on 500 innings pitched; Career win percentage determined by at least 25 wins





TWINS YEARLY STANDINGS

YEAR 1961	WON 25	LOST 41	TIED 0	PCT. .379	POS . 9	GA/GB -17.5	MANAGER Lavagetto	ATTENDANCE
1001	45	49	1	.479		17.0	Mele	
	70	90	1	.438	7	-38.0	Combined	1,256,723
1962	91	71	1	.562	2	-5.0	Mele	1,433,116
1963		70	0	.565	3	-13.0	Mele	1,406,652
1964	79	83	1	.488	T-6	-20.0	Mele	1,207,514
1965		60	0	.630	1	+7.0	Mele	1,463,268
1966		73	0	.549	2	-9.0	Mele	1,259,374
1967		25	0	.500	6	-6.0	Mele	
	66	46	2	.589		100000001	Ermer	
	91	71	2	.562	T-2	-1.0	Combined	1,483,547
1968		83	0	.488	7	-24.0	Ermer	1,143,257
1969		65	0	.599	1	+9.0	Martin	1,349,327
1970		64	0	.605	1	+9.0	Rigney	1,261,887
1971		86	0	.463	5	-26.5	Rigney	940,858
1972		34	0	.514	3	-9.5	Rigney	
	41	43	0	.488		15.5	Quilici	707 001
1072	77	77	0	.500	3	-15.5	Combined	797,901
1973		81	0	.500	3	-13.0	Quilici	907,499
1974		80	1	.506	3	-8.0	Quilici	662,401
1975		83	0	.478	4 3	-20.5	Quilici	737,156
1976 1977		77 77	0	.525	4	-5.0 -17.5	Mauch	715,394
1978		89	0	.522 .451	4	-17.5	Mauch	1,162,727 787,878
1979		80	0	.506	4	-6.0	Mauch Mauch	
		71	0	.432	4	-26.5	Mauch	1,070,521
1980	23	13	0	.639	4	-20.3	Goryl	
	77	84	0	.478	3	-19.5	Combined	769,206
1981 (1)	11	25	1	.306	6	-11.5	Goryl	703,200
1001 (1)	6	14	0	.300	plett on	11.5	Gardner	
	17	39	1	.304	7	-18.0	Combined	
1981 (2)		29	0	.453	4	-6.0	Gardner	469,206
1982		102	0	.370	7	-33.0	Gardner	921.186
1983		92	0	.432	T-5	-29.0	Gardner	858,939
1984		81	0	.500	T-2	-3.0	Gardner	1,598,692
1985		35	Ô	.436	6	-7.5	Gardner	1,000,002
2000	50	50	0	.500			Miller	
	77	85	0	.475	T-4	-14.0	Combined	1,651,814
1986	59	80	0	.425	7	-21.5	Miller	40 1 1 1 1 1 1
	12	11	0	.522			Kelly	
	71	91	0	.438	6	-21.0	Combined	1,255,453
1987	85	77	0	.525	1	+2.0	Kelly	2,081,976
1988	91	71	0	.562	2	-13.0	Kelly	3,030,672
1989	80	82	0	.494	5	-19.0	Kelly	2,277,438
1990	74	88	0	.457	7	-29.0	Kelly	1,751,584
1991	95	67	0	.586	1	+8.0	Kelly	2,293,842
1992	90	72	0	.555	2	-6.0	Kelly	2,482,428
1993		91	0	.438	T-5	-23.0	Kelly	2,048,673
1994	53	60	0	.469	4	-14.0	Kelly	1,398,565
1995		88	0	.389	5	-44.0	Kelly	1,057,667
1996		84	0	.481	4	-21.5	Kelly	1,437,352
1997		94	0	.420	4	-18.5	Kelly	1,411,064
1998		92	0	.432	4	-19.0	Kelly	1,165,980
1999		97	1	.394	5	-33.0	Kelly	1,202,829
2000		93	0	.426	5	-26.0	Kelly	1,059,715
2001		77	0	.525	2	-6.0	Kelly	1,782,926
2002		67	0	.584	1	+13.5	Gardenhire	1,924,473
2003		72	0	.556	1	+4.0	Gardenhire	1,946,011
2004		70	0	.568	1	+9.0	Gardenhire	1,911,418
2005		79	0	.512	3	-16.0	Gardenhire	2,304,243
2006		66	0	.593	1	+1.0	Gardenhire	2,285,018
2007		83	0	.488	3	-17.0	Gardenhire	2,296,383
2008		75	0	.540	2	-1.0	Gardenhire	2,302,431
2009		76	0	.534	1	+1.0	Gardenhire	2,416,237
2010		68	0	.580	1	+6.0	Gardenhire	3,223,640
2011		99	0	.389	5	-32.0	Gardenhire	3,168,107
2012		96	0	.407	5	-22.0	Gardenhire	2,776,354
2013		96	0	.407	4	-27.0	Gardenhire	2,477,644
		92	0	.432	5	-20.0	Gardenhire	2,250,606
2014								
	83	79 103	0	.512	2 5	-12.0 -35.5	Molitor Molitor	2,220,054 1,963,912

TWINS SEASON OPENER INFORMATION

SEASON OPENER RECORD: 24-32

DATE	OPPONENT	W/L	SCORE	WINNING PITCHER	LOSING PITCHER	ATTENDANO
4-11-61 4-10-62	at New York	W	6-0 2-4	Ramos	Ford	14,60
	at Kansas City Cleveland		Z-4	Rakow Grant	Kralick Pascual	21,0
-9-63 -14-64	at Cleveland		4-5 7-6 5-4	Parny	Walker	22,0 25,6 15,3
-12-65	New York		5-4	Perry Fosnow	Ramos	15 3
-12-66	Kansas City	W	2-1	Grant	Hunter	21,6
-11-67	at Baltimore		3-6 2-0 3-4	Drabowsky	Kaat	39.8
-10-68	at Washington	W	2-0	Chance	Pascual	32,00 17,68
8-69	at Kansas City	L	3-4	Drabowsky	Grzenda	17,68
7-70	at Chicago Milwaukee	W	12-0	Perry	John	11,4
6-71	Milwaukee	L	2-7 3-4	Pattin	Perry	18,8
15-72	at Oakland	L	3-4	Locker	LaRoche	9,9
6-73	at Oakland	W	8-3	Blyleven	Hunter	38,20
5-74 8-75 9-76	at Kansas City	W	6-4 11-4	Campbell	McDaniel	31,78
0-75	at Texas at Texas	vv	11-4	Blyleven Perry	Jenkins Campbell	28,78 28,9
9_77	at Oakland		1-2 4-7	Torrez	Schueler	12,50
5-77	at Seattle		2_3	Abbott	Goltz	45.2
5-78 6-79 10-80	at Oakland	w	2-3 5-3	Goltz	Langford	10,3
10-80	at Oakland	w	9-7	Corbett	McCatty	24.4
9-81	Oakland	i i	1-5	Norris	Koosman	42,6 52,2
6-82	Seattle	<u>[</u>	7-11	Bannister	Redfern	52,2
5-83	Detroit	a L	3-11	Morris	Havens	30.90
3-84	Detroit	L	1-8	Morris	Williams	34,3
9-85	at California	W	6-2 3-2 5-4	Viola	Witt	35,2
8-86	at Oakland	W	3-2	Viola	Codiroli	44,7 43,5
7-87	Oakland	W	5-4	Frazier	Krueger	43,5
5-88	at New York		0-8	Rhoden	Viola	55,80
4-89 9-90	New York		2-4 3-8	John Stewart	Viola	55.81 52.31 48.2
9-90 9-91	at Oakland at Oakland		2-7	Stewart	Anderson Morris	46,2
5-31	at Milwaukee	L	4-2	Willis	Nunez	52 A
6-92 6-93	Chicago		5-10	McDowell	Tapani	52,4 51,6
5-94	California	·····-	2-8	Langston	Tapani	41.0
26-95	at Boston		0-9	Sele	Erickson	32 9
1-96	Detroit	W	8-6	Radke	Lira	32,9 30,1
1-97	Detroit	W	7-5 2-3	Naulty	Micelí	43,2 41,3
1-98	at Toronto	L	2-3	Clemens	Tewksbury	41,3
6-99	Toronto	W	6-1	Radke	Hentgen	45,60
3-00	Tampa Bay	L	0-7 3-2	Trachsel	Radke	45,6 43,8 40,1
3-01	at Detroit	W	3-2	Radke	Weaver	40,1
1-02	at Kansas City	W	8-6	Romero	Bailey	40,6
31-03 5-04	at Detroit	W	3-1 7-4	Radke	Maroth	40,4
5-04 4-05	Cleveland at Seattle	vv	7-4 1-5	Rincon Moyer	Durbin Radke	40,6 40,4 49,5 46,2
4-05 4-06	at Seattle at Toronto		3-6	Halladay	Santana	46,2 50,4
2-07	Baltimore	L	3-0 7-4	Santana	Bedard	48.7
31-08	Los Angeles - AL	W	3-2	Hernandez	Weaver	49.5
6-09	Seattle		1-6	Hernandez	Liriano	48.5
5-10	at Los Angeles - AL	·········	3-6	Weaver	Baker	43.5
1-11	at Toronto	i i i i i i i i i i i i i i i i i i i	3-13	Romero	Pavano	47.9
6-12	at Baltimore		2-4 2-4 3-5	Arrieta	Pavano	47,9 46,7
1-13	Detroit	L	2-4	Verlander	Worley	38,2 37,4
31-14	at Chicago-AL	L	3-5	Sale	Nolasco	37,4
6-15	at Detroit	L	0-4	Price	Hughes	45,0
4-16	at Baltimore		2-3	Britton	Jepsen	45,7

	SINGLE-DATE ATTENDANCE I	RECORDS IN MINNESOTA BY	' EACH CLUB
CLUB	TOP ATTENDANCE	DAY/NIGHT	DATE
Arizona	31,497	Night	Sunday, June 22, 2008
Atlanta	40,001	Night	Friday, June 11, 2010
Baltimore	52,284	Night	Friday, July 22, 1988
Boston	44,091	Night	Tuesday, July 5, 1988
Chicago-AL	51,617	Night	Tuesday, April 6, 1993
Chicago-NL	42,304	Night	Saturday, June 24, 2006
Cincinnati	35,034	Night	Friday, July 6, 2001
Cleveland	49,653	Night	Saturday, April 29, 1989
Colorado	40,814	Night	Wednesday, June 16, 2010
Detroit	54,088	Day	Tuesday, October 6, 2009
Miami	29,448	Daý	Sunday, June 9, 2002
Houston	39,659	Day	Sunday, June 21, 2009
Kansas City	53,106	Day	Sunday, Sept. 27, 1987
Los Angeles-AL	52,625	Night	Saturday, Oct. 1, 1988
Los Angeles-NL	39,775	Night	Tuesday, June 28, 2011
Milwaukee	52,293	Night	Saturday, July 9, 1988
New York-AL	52,394	Night	Tuesday, April 4, 1989
New York-NL	30,913	Day	Monday, August 19, 2013
Oakland	52,008	Night	Saturday, June 4, 1988
Philadelphia	32,622	Night	Tuesday, June 12, 2012
Pittsburgh	37,273	Day	Wednesday, July 29, 2015
St. Louis	35,002	Night	Saturday, June 27, 1998
Seattle	52,279	Night Night	Tuesday, April 6, 1982
Tampa Bay	43,830		Monday, April 3, 2000
Texas	53,031	Night	Friday, April 10, 1992
Toronto	53,067	Night	Friday, April 8, 1988
Washington	24,793	Day	Thursday, June 19, 2008

OPENING DAY LINEUPS 1961-1984

1961 at New York	Pos.	1962 at Kansas City	Pos.	1963 vs. Cleveland	Pos.	1964 at Cleveland	Pos
ersalles	SS POS.	Green	CF	Vs. Cleveland Green	CF	Rollins	90S
Green	CF	Power	1B	Power	1B	Oliva	R
(illebrew	1B	Killebrew	LF	Killebrew	LF	Allison	11
.emon	LF	Allison	RF	Allison	RF	Hall	CI
Allison	RF	Battey	C	Allen	2B	Killebrew	LI
Battey	C	Allen	2B	Battey	C	Battey	(
Bertoia	3B	Versalles	SS	Banks	3B	Versalles	SS
Gardner	2B	Rollins	3B	Versalles	SS	Allen	2E
Ramos	P	Kralick	P	Pascual	P	Pascual	F
Lavagetto	Mgr.	Mele	Mgr.	Mele	Mgr.	Mele	Mgr
1965		1966		1967		1968	
vs. New York	Pos.	vs. Kansas City	Pos.	at Baltimore	Pos.	at Washington	Pos.
Versalles	SS	Versalles	SS	Tovar	CF CF	Tovar	3E
Kindall	2B	Valdespino	LF	Rollins	3B	Carew	2E
Rollins	3B	Oliva	RF	Oliva	RF	Oliva	RI
Oliva	RF	Killebrew	3B	Killebrew	1B	Killebrew	16
Killebrew	1B	Mincher	1B	Allison	LF	Allison	LI
Hall	CF	Hall	CF	Carew	2B	Roseboro	(
	LF		C		C		SS
Allison		Battey	2B	Battey	SS	Hernandez	
Zimmerman	C	Allen		Versalles		Uhlaender	CI
Kaat	P	Grant	P	Kaat	P	Chance	Mar
Mele	Mgr.	Mele	Mgr.	Mele	Mgr.	Ermer	Mgr
1969		1970		1971		1972	
at Kansas City	Pos.	at Chicago	Pos.	vs. Milwaukee	Pos.	at Oakland	Pos.
Tovar	CF	Tovar	CF	Tovar	CF CF	Tovar	RI
Carew	2B	Carew	2B	Carew	2B	Thompson	SS
Oliva	RF	Killebrew	3B	Oliva	RF	Carew	2E
Killebrew Nettles	3B	Oliva	RF	Killebrew	3B	Killebrew	16
	LF 1D	Alyea	LF 1D	Reese	1B	Darwin	CI
Reese	1B	Reese	1B	Alyea	LF	Brye	LI
Cardenas	SS	Mitterwald	C	Cardenas	SS	Soderholm	3E
Roseboro	C	Cardenas	SS	Mitterwald	C	Roof	(
Hall	. Р	Perry	Р	Perry	. P	Blyleven	F
Martin	Mgr.	Rigney	Mgr.	Rigney	Mgr.	Rigney	Mgr
1973		1974		1975		1976	
	na o		Dee		Dee	at Texas	Doo
at Oakland	Pos.	at Kansas City	Pos.	at Texas	Pos.		Pos.
Hisle	CF 2B	Ferrer	SS	Carew	2B	Carew	16
Carew		Carew	2B	Bostock	CF	Ford	RI
Darwin	RF	Hisle	CF	Hisle	LF	Braun	DI
Oliva	DH	Lis	1B	Darwin	RF	Hisle	LI
Braun	3B	Darwin	RF	Oliva	DH	Bostock	CI
Lis	1B	Killebrew	DH	Soderholm	3B	Wynegar	(
Thompson	SS	Braun	LF	Braun	1B	McKay	3E
Mitterwald	C	Hundley	С	Thompson	SS	Terrell	2E
Holt	LF	Terrell	3B	Borgmann	C	Thompson	SS
Blyleven	P	Blyleven	P	Blyleven	P	Blyleven	F
Quilici	Mgr.	Quilici	Mgr.	Quilici	Mgr.	Mauch	Mgr
		1070		4070		4000	
1977		1978		1979		1980	
at Oakland	Pos.	at Seattle	Pos.	at Oakland	Pos.	at Oakland	Pos.
Nynegar	C	Powell	RF	Cubbage	3B	Cubbage	18
Smalley	SS	Smalley	SS	Smalley	SS	Wilfong	2E
Carew	1B	Carew	1B	Landreaux	LF	Smalley	SS
Bostock	CF	Adams	DH	Jackson	1B	Landreaux	LI
Hisle	LF	Wynegar	С	Adams	DH	Goodwin	DH
Ford	RF	Ford	CF	Wynegar	C	Sofield	CI
Kusick	DH	Cubbage	3B	Sofield	RF	Wynegar	(
Cubbage	3B	Norwood	LF .	Norwood	CF	Powell	RI
Randall	2B	Wilfong	2B	Wilfong	2B	Castino	3E
Goltz	P	Goltz	P	Goltz	P	Koosman	F
Mauch	Mgr.	Mauch	Mgr.	Mauch	Mgr.	Mauch	Mgr
		4000		4000			
1981		1982		1983		1984	TO BE
vs. Oakland	Pos.	vs. Seattle	Pos.	vs. Detroit	Pos.	vs. Detroit	Pos.
Powell	RF	Eisenreich	CF	Eisenreich	CF	Eisenreich	CI
Wilfong	2B	Ward	DH	Castino	2B	Teufel	2E
Castino	3B	Engle	RF	Ward	LF	Hrbek	16
Smalley	SS	Smalley	SS	Hrbek	1B	Brunansky	RI
Adams	DH	Hrbek	1B	Brunansky	RF	Bush	DH
Ward	LF	Gaetti	3B	Gaetti	3B	Gaetti	3E
latcher	1B	Wynegar	С	Bush	DH	Hatcher	LI
ohnston	CF	Wilfong	2B	Laudner	C	Laudner	(
Smith	C	Hatcher	ĹF	Faedo	SS	Faedo	SS
	P	Redfern	P	Havens	P	Williams	F
Koosman							
Koosman Goryl	Mgr.	Gardner	Mgr.	Gardner	Mgr.	Gardner	Mgr

OPENING DAY LINEUPS 1985-2008

			n nvi r	INFOLD 1909 PO			
1985	Pos	1986	Doo	1987	Pos	1988	Pos
at California Puckett	Pos. CF	at Oakland Puckett	Pos. CF	vs. Oakland Gladden	Pos.	at New York Gladden	PUS
Hatcher	LF	Hatcher	LF	Lombardozzi	2B		S
	1B		1B	Puckett	CF CF	Gagne	C
Irbek		Hrbek				Puckett	
malley	SS	Brunansky	RF	Gaetti	3B	Hrbek	11
runansky	RF	Salas	C	Hrbek	1B	Gaetti	31
tenhouse	DH	Gaetti	3B	Brunansky	RF	Bush	DI
iaetti	3B	Smalley	DH	Davidson	LF	Brunansky	R
eufel	2B	Gagne	SS	Gagne	SS	Nieto	(
audner	C	Lombardozzi	2B	Nieto	С	Lombardozzi	21
ïola	P	Viola	P	Blyleven	P	Viola	
lardner	Mgr.	Miller	Mgr.	Kelly	Mgr.	Kelly	Mgi
989		1990		1991		1992	
s. New York	Pos.	at Oakland	Pos.	at Oakland	Pos.	at Milwaukee	Pos
ladden	LF	Gladden	LF	Gladden	LF	Mack	L
ackman	2B	Bush	RF	Knoblauch	2B	Knoblauch	21
uckett	CF	Puckett	CF	Puckett	RF	Puckett	C
aetti	3B	Hrbek	1B	Hrbek	1B	Davis	DI
rbek	1B	Gaetti	3B	Davis	DH	Harper	(
audner	C	Harper	C	Harper	C	Larkin	- 11
astillo	RF	Larkin	DH	Pagliarulo	3B	Munoz	R
arkin	DH	Gagne	SS	Mack	CF	Leius	31
lagne	SS	Newman	2B	Gagne	SS	Gagne	S
iola	P	Anderson	P	Morris	P	Erickson	
elly	Mgr.	Kelly	Mgr.	Kelly	Mgr.	Kelly	Mgi
							8
993		1994	STATE OF	1995	200 Sept 1	1996	150
s. Chicago	Pos.	vs. California	Pos.	at Boston	Pos.	vs. Detroit	Pos
noblauch	2B	Becker	CF	Knoblauch	2B	Knoblauch	21
ack	LF	Knoblauch	2B	Cole	CF	Becker	C
uckett	CF	Puckett	RF	Puckett	RF	Molitor	DI
Irbek	1B	Winfield	DH	Munoz	DH	Cordova	L
/infield	DH	Munoz	LF	Maas	1B	Myers	(
lunoz	RF	Hrbek	1B	Cordova	LF	Hollins	31
arper	C	Walbeck	C	Leius	3B	Stahoviak	11
agliarulo	3B	Leius	3B	Meares	SS	Meares	S
eius	SS	Meares	SS	Walbeck	C	Lawton	R
	P		33 P		P	Radke	, n
apani		Tapani		Erickson			
elly	Mgr.	Kelly	Mgr.	Kelly	Mgr.	Kelly	Mgı
997		1998		1999		2000	
s. Detroit	Pos.	at Toronto	Pos.	vs. Toronto	Pos.	vs. Tampa Bay	Pos
noblauch	2B	Nixon	CF	Hunter	CF	Walker	21
lecker	CF	Gates	2B	Allen	LF	Guzman	S
lolitor	DH	Molitor	DH	Walker	2B	Lawton	R
ordova	LF	Merced	1B	Coomer	3B	Huskey	DI
awton	RF	Cordova	LF	Lawton	RF	Koskie	31
	C	Lawton	RF	Cordova	DH	Coomer	11
teinbach							
tahoviak	1B	Coomer	3B	Mientkiewicz	1B	Jones	L
leares	SS	Steinbach	C	Steinbach	C	LeCroy	(
/alker	3B	Meares	SS	Guzman	SS	Hunter	C
adke	P	Tewksbury	P	Radke	P	Radke	
elly	Mgr.	Kelly	Mgr.	Kelly	Mgr.	Kelly	Mgi
001	STEEL STREET	2002		2003		2004	0000
	Poo		Doo		Doo		Dac
t Detroit	Pos.	at Kansas City	Pos.	at Detroit	Pos.	vs. Cleveland	Pos
uzman	SS	Jones	LF	Jones	LF	Stewart	L
ivas	2B	Guzman	SS	Guzman	SS	Rivas	21
awton	RF	Mientkiewicz	1B	Hunter	CF	Mientkiewicz	11
oskie	3B	Ortiz	DH	LeCroy	DH	Koskie	31
rtiz	DH	Hunter	CF	Cuddyer	3B	Hunter	C
unter	CF	Koskie	3B	Mientkiewicz	1B	Jones	R
nes	LF	Buchanan	RF	Mohr	RF	LeCroy	D
ientkiewicz	1B	Pierzynski	C	Pierzynski	C	Mauer	136
erzynski	C	Rivas	2B	Rivas	2B	Guzman	S
adke	P	Radke	P	Radke	P	Radke	3.
		Gardenhire					
elly	Mgr.		Mgr.	Gardenhire	Mgr.	Gardenhire	Mg
005		2006		2007		2008	
t Seattle	Pos.	at Toronto	Pos.	vs. Baltimore	Pos.	vs. Los Angeles-A	L Pos
tewart	LF	Stewart	LF	Castillo	2B	Gomez	С
artlett	SS	Castillo	2B	Punto	3B	Mauer	
auer	C	Mauer	C	Mauer	C	Cuddyer	R
				Cuddver			
orneau	1B	White	DH		RF	Morneau	1
	CF	Hunter	CF	Morneau	1B	Young	L
		Morneau	1B	Hunter	CF	Monroe	D
nes	RF			White	LF	Lamb	31
ones ord	DH	Batista	3B				
ones ord	DH 3B		RF	Cirillo	DH	Harris	21
ones ord Guddyer	DH	Batista					
ones ord uddyer livas	DH 3B 2B	Batista Kubel Castro	RF SS	Cirillo Bartlett	DH SS	Harris Everett	21 S
lunter ones ord Cuddyer Rivas Radke Gardenhire	DH 3B	Batista Kubel	RF	Cirillo	DH	Harris	21

OPENING DAY LINEUPS 2009-2016

2009		2010		2011		2012	
Seattle	Pos.	at Los Angeles-AL	Pos.	at Toronto	Pos.	at Baltimore	Pos.
Span	LF.	Span	CF	Span	CF	Span	CF
Casilla	2B	Hudson	2B	Nishioka	2B	Carroll	SS
Cuddyer	RF	Mauer	C	Mauer	C	Mauer	C
Morneau	1B	Morneau	1B	Morneau	1B	Morneau	DH
Kubel	DH	Cuddyer	RF	Young	LF	Willingham	LF
Crede	3B	Kubel	DH	Cuddyer	RF	Doumit	RF
Gomez	CF	Young	LF	Kubel	DH	Valencia	3B
Redmond	C	Hardy	SS	Valencia	3B	Parmelee	1B
Punto	SS	Punto	3B	Casilla	SS	Casilla	2B
Liriano	P	Baker	P	Pavano	P	Pavano	P
Gardenhire	Mgr.	Gardenhire	Mgr.	Gardenhire	Mgr.	Gardenhire	Mgr.
2013		2014		2015		2016	
Detroit	Dan	at Chicago-AL	Pos.	-4 D -4 14	Dee		
DELIVIL	Pos.	at Ullicagu=AL	1 03.	at Detroit	Pos.	at Baltimore	Pos.
Hicks	CF	Dozier	2B	D. Santana	SS SS	at Baltimore Dozier	Pos. 2B
Hicks Mauer							
Hicks	CF	Dozier	2B C 1B	D. Santana	SS 2B 1B	Dozier	2B
Hicks Mauer	CF C	Dozier Suzuki	2B C	D. Santana Dozier	SS 2B	Dozier Mauer	2B 1B
Hicks Mauer Willingham	CF C LF 1B DH	Dozier Suzuki Mauer	2B C 1B	D. Santana Dozier Mauer	SS 2B 1B RF DH	Dozier Mauer Sano	2B 1B RF
Hicks Mauer Willingham Morneau	CF C LF 1B	Dozier Suzuki Mauer Willingham	2B C 1B LF	D. Santana Dozier Mauer Hunter	SS 2B 1B RF	Dozier Mauer Sano Plouffe	2B 1B RF 3B
Hicks Mauer Willingham Morneau Doumit	CF C LF 1B DH	Dozier Suzuki Mauer Willingham Colabello	2B C 1B LF DH	D. Santana Dozier Mauer Hunter Vargas	SS 2B 1B RF DH	Dozier Mauer Sano Plouffe Rosario	2B 1B RF 3B LF
Hicks Mauer Willingham Morneau Doumit Plouffe	CF C LF 1B DH 3B	Dozier Suzuki Mauer Willingham Colabello Plouffe	2B C 1B LF DH 3B	D. Santana Dozier Mauer Hunter Vargas Plouffe	SS 2B 1B RF DH 3B	Dozier Mauer Sano Plouffe Rosario Park	2B 1B RF 3B LF DH
Hicks Mauer Willingham Morneau Doumit Plouffe Parmelee	CF C LF 1B DH 3B RF	Dozier Suzuki Mauer Willingham Colabello Plouffe Arcia	2B C 1B LF DH 3B RF	D. Santana Dozier Mauer Hunter Vargas Plouffe Arcia	SS 2B 1B RF DH 3B LF	Dozier Mauer Sano Plouffe Rosario Park Escobar	2B 1B RF 3B LF DH SS
Hicks Mauer Willingham Morneau Doumit Plouffe Parmelee Dozier	CF C LF 1B DH 3B RF 2B	Dozier Suzuki Mauer Willingham Colabello Plouffe Arcia Hicks	2B C 1B LF DH 3B RF CF	D. Santana Dozier Mauer Hunter Vargas Plouffe Arcia Suzuki	SS 2B 1B RF DH 3B LF C	Dozier Mauer Sano Plouffe Rosario Park Escobar Suzuki	2B 1B RF 3B LF DH SS C

OPENING DAY INFORMATION

Earliest: March 31, 2003 at DET; March 31, 2008 vs. LAA; and March 31, 2014 at CWS

Latest: April 26, 1995 at BOS

Largest crowd: 55,802, April 5, 1988 at NYY Smallest crowd: 9,912, April 15, 1972 at OAK

Coldest Temperature: 33 degrees, April 14, 1962 vs. LAA

Twins Opening Day Opponents Through the Years:

Oakland-12, Detroit-8, Toronto-5, New York-AL-4, Los Angeles-AL-4. Baltimore-4. Chicago-AL-3. Cleveland-3. Kansas Citv-4. Seattle-3, Milwaukee-2, Texas-2, Boston-1, Tampa Bay-1, Washington-1

TWINS ALL-TIME OPENING DAY STARTING PITCHERS

	Year 1961 1962 1963 1964 1965 1966 1967 1968 1969 1970 1971 1972 1973 1974 1975 1976 1977 1978 1979 1979	at KC CLE at CLE NYY KC at BAL at WAS at KC at CWS MIL at OAK at OAK at TEX at TEX at TEX at OAK at SEA at OAK	Pitcher (Line) Pedro Ramos (W, 9.0 IP, 3 H, 0 R, 0 ER, 1 BB, 5 K) Jack Kralick (L, 6.0 IP, 5 H, 4 R, 4 ER, 0 BB, 3 K) Camillo Pascual (N, 7.0 IP, 6 H, 5 R, 5 ER, 2 BB, 3 K) Camillo Pascual (ND, 3.0 IP, 7 H, 5 R, 5 ER, 2 BB, 1K) Jim Kaat (ND, 9.0 IP, 5 H, 4 R, 4 ER, 1 BB, 2 K) Mudcat Grant (W, 9.0 IP, 6 H, 1 R, 1 ER, 2 BB, 1 K) Jim Kaat (N, 4.0 IP, 4 H, 4 R, 4 ER, 1 BB, 3 K) Dean Chance (W, 9.0 IP, 6 H, 1 R, 1 ER, 0 BB, 2 K) Jim Perry (W, 9.0 IP, 6 H, 0 R, 0 ER, 0 BB, 8 K) Tom Hall (ND, 5.2 IP, 9 H, 3 R, 1 ER, 0 BB, 2 K) Jim Perry (W, 9.0 IP, 6 H, 0 R, 0 ER, 4 BB, 6 K) Jim Perry (W, 9.0 IP, 6 H, 0 R, 0 ER, 2 BB, 1 K) Bert Blyleven (ND, 6.0 IP, 5 H, 2 R, 2 ER, 1 BB, 1 K) Bert Blyleven (ND, 9.0 IP, 9 H, 3 R, 2 ER, 2 BB, 6 K) Bert Blyleven (W, 9.0 IP, 6 H, 4 R, 4 ER, 4 BB, 8 K) Bert Blyleven (ND, 9.0 IP, 6 H, 1 R, 1 ER, 0 BB, 8 K) Dave Goltz (M, 4.1 IP, 5 H, 4 R, 3 ER, 4 BB, 8 K) Dave Goltz (W, 8.1 IP, 8 H, 3 R, 3 ER, 2 BB, 6 K) Dave Goltz (W, 8.1 IP, 8 H, 3 R, 3 ER, 1 BB, 3 K) Dave Goltz (W, 8.1 IP, 8 H, 3 R, 3 ER, 1 BB, 3 K)	Year 1998 1999 2000 2001 2002 2003 2004 2005 2006 2007 2008 2009 2010 2011 2012 2013 2014 2015 2016	TOR TB at DET at KC at DET CLE at SEA at TOR BAL LAA SEA at LAA at TOR at BAL DET at CWS at DET	Pitcher (Line) Bob Tewksbury (L, 6.0 IP, 5 H, 3 R, 3 ER, 2 BB, 2 K) Brad Radke (W, 7.0 IP, 8 H, 1 R, 1 ER, 1 BB, 5 K) Brad Radke (W, 5.0 IP, 9 H, 6 R, 6 ER, 0 BB, 4 K) Brad Radke (W, 8.0 IP, 6 H, 1 R, 1 ER, 1 BB, 2 K) Brad Radke (W, 8.0 IP, 6 H, 1 R, 1 ER, 1 BB, 2 K) Brad Radke (W, 6.2 IP, 3 H, 1 R, 1 ER, 1 BB, 3 K) Brad Radke (W, 6.2 IP, 3 H, 1 R, 1 ER, 1 BB, 3 K) Brad Radke (W, 6.0 IP, 7 H, 4 R, 4 ER, 0 BB, 3 K) Brad Radke (L, 7.0 IP, 5 H, 5 R, 4 ER, 0 BB, 5 K) Johan Santana (W, 6.0 IP, 7 H, 4 R, 4 ER, 2 BB, 6 K) Livan Hernandez (W, 7.0 IP, 7 H, 2 R, 2 ER, 0 BB, 3 K) Scott Baker (L, 4.2 IP, 5 H, 4 R, 4 ER, 3 BB, 3 K) Carl Pavano (L, 4.0 IP, 6 H, 8 R, 7 ER, 2 BB, 3 K) Carl Pavano (L, 7.0 IP, 5 H, 4 R, 4 ER, 2 BB, 1 K) Vance Worley (L, 6.0 IP, 8 H, 3 R, 3 ER, 1 BB, 3 K) Phil Hughes (L, 6.0 IP, 8 H, 3 R, 3 ER, 1 BB, 6 K) Ervin Santana (ND, 2.0 IP, 2 H, 4 R, 4 ER, 2 BB, 6 K)
	1981 1982	OAK SEA	Jerry Koosman (L, 7.1 IP, 8 H, 4 R, 4 ER, 4 BB, 3 K) Pete Redfern (L, 5.0 IP, 6 H, 5 R, 5 ER, 1 BB, 2 K)	Play		MOST OPENING DAY STARTS Starts
	1983 1984	DET DET	Brad Havens (L, 1.1 IP, 7 H, 8 R, 8 ER, 3 BB, 2 K) Al Williams (ND. 6.1 IP, 8 H, 6 R, 6 ER, 2 BB, 2 K)	Killeh	rew	13
8	1985		Frank Viola (W, 7.2 IP, 4 H, 2 R, 2 ER, 3 BB, 2 K)			12
	1986		Frank Viola (W, 7.0 IP, 7 H, 2 R, 2 ER, 3 BB, 2 K)			12
9	1987	OAK	Bert Blyleven (ND, 8.0 IP, 4 H, 4 R, 4 ER, 3 BB, 6 K)			12
	1988		Frank Viola (L, 5.0 IP, 8 H, 6 R ,6 ER, 1 BB, 6 K)			
	1989	NYY	Frank Viola (L, 6.0 IP, 8 H, 3 R, 3 ER, 4 BB, 1 K)			10
	1990		Allan Anderson (L, 4.0 IP, 7 H, 5 R, 4 ER, 3 BB, 1 K)			
	1991 1992	at UAK	Jack Morris (L, 4.2 IP, 8 H, 7 R, 3 ER, 5 BB, 4 K) Scott Erickson (ND, 6.0 IP, 5 H, 2 R, 2 ER, 2 BB, 1 K)			Starts
U	1992	CWS	Kevin Tapani (L, 3.1 IP, 8 H, 9 R, 8 ER, 1 BB, 2 K)			8
	1994	CAL	Kevin Tapani (L, 3.2 IP, 10 H, 7 R, 7 ER, 3 BB, 1 K)	,		6
	1995		Scott Erickson (L, 4.2 IP, 7 H, 2 R, 1 ER, 2 BB, 3 K)			4
	1996	DET	Brad Radke (W, 6.0 IP, 5 H, 1 R, 1 ER, 2 BB, 8 K)	Goltz		3
8	1997	DET	Brad Radke (ND, 5.0 IP, 7 H, 5 R, 5 ER, 2 BB, 4 K)	8 pito	chers tied	12

YEAR-BY-YEAR TEAM STATISTICS

			196	TWI	NS ST	ATISTI	CS							newners
atting: (9th in A.L.) LAYER	AVE	G	AB	R	н	ТВ	2B	3B	HR	RBI	BB	SO	SB	GD
llison	.245	159	556	83	136	250	21	3	29	105	103	100	2	1
Itobelli rrigo	.221 .500	41	95 2	10 0	21	34	2		3	14	13	14 0	0	
attey	.302	133	460	70	139	216	24	1	17	55	53	65	3	1
ecquer	.238	57	84	13 17	20	40	1	2	5	18	20	12 12	0	
ertoia onsolo	.212 .000	2 35) 11	104 6	1/	22	27	4	0	1	8	20 0	12	0	
ueto	.000) 4	5 125	0 1	0	0 0	0	Ö	Ö	Ö	1	î	0	
obbek	.168	72		12 0	21 0	38 0	3	1	4	14 0	13	18 0	1	
otter ardner	.235	1 45	153	13	36	48	0	ö.	1	11	0 11	14	0	
iel	.500) 5	2	0	1	1	0	0	0	0	0	1	0	
reen enry	.285	156 20	600 28	92	171 4	240 4	28	7.	9	50	81	50	17	
icobs	.250) 4	8	0	2	2	0	0		0	0	2	0	
aat	.238	33	63	10	15	20	3		0	1	4	13	0	
illebrew ralick	.288	33	541 86	94	156 13	328 16	20 0		46	122	107	109 14	1	
e	.069	15	29 423	8 2 57 11	109	2 179	0	0	Ô	2	0	12	0	
emon	.258	129 47	423 112	57	109 19	179 45	26 3	1	14	52 19	44	98 31	1	1
epcio artin	.246	108	374	44	92	135	15		6	36		42	3	
cDevitt	.000) 4	4	1	0	0	0	Ö	Ö	0	0	4	Ö	
incher	.188	35	101	18	19 0	41	5	1	5	11	22	12	0	
oore aragon	.302	57	4 139	0 10	42	0 52	2	1	2	11	4	8	0	
almquist	.000	2	3	1	0	0	0	0	0	0	0	0	0	
ascual eis	.165	33	85 9	4	14	17	3	0	0	4	5	15	0	
amos	.172	37	93	8	16	26	1	0	3	11	2	42	0	
ollins	.294	13	17	3	5	6	1	Ŏ	0	3	2	2	0	
adowski chroll	.000 .278	6	6 18	0	5	0	0			0		2	0	
nyder	.000	3	5	0	0	0	0	0	0	0	0	ī	0	
ange	.000		1	0	0	0	0	0	0	0	0	1	0	
tobbs ittle	.375 .246	6 137	8 370	38	91	124	12	0	0	38	1	2	0	
aldivielso	.195	76	149	15	29	37	5	Ö	ĭ	9	8	18	i	1
alo	.156	33	32	0	5	7	2	0	0	4	3	3	0	
ersalles hisenant	.280	129 10	510 6	65 1	143	199 0	25	5 0		53	25	61	16	
DTALS	.250		5417	707	1353	2149	215	40	167	665	597	840	47	14
itching: (7th in A.L.)														
LAYER	W	ERA	G	GS	CG	SHO	SV	IP	н	R	ER	HR	ВВ	s
rrigo	0 1	10.24	7	2	0	0		9.2	9	12	11	0	10	
ecquer	0 (1	0	0	0		1.0	4	3	3	0	1	
ruckbauer ueto	0	INF 8.18		0	0	0		0.0 21.1	3 27	3 24	3	0	10	
otter		9.00	2	0	0	0		6.0	6	- 6	6	ó	4	ı
iel	1 (12	0	0	0		19.1	24 187	27	21	6	17	1
aat ralick	13 1	3.90 3.61	36	29	8			200.2 242.0	257	105 101	87 97	12	82 64	12 13
98	3 6	3.52	37	10	4	Õ		115.0	93	49	45	12	35	6
cDevitt		2.36 3.67	16	1	0	0		26.2	20	11 23	7 23	1	19	1
oore almquist	-	9.70	46 9	0	0			56.1 21.1	49 33	23	22		38 13	1
ascual	15 16	3.46	35 37	33	15	8		252.1	205	114	97 31	26	100	22
eis	4 2	4.95	37 42	0	0	0 3		56.1 264.1	59	35 134	31 116	39	34 79	3 17
amos adowski	11 20 0 2		42 15	34 1	9	0		33.0	265 49	29	25	6	11	1/
chroll	4 4	5.22	11	8	2	0		50.0	53	36	25 29	5	11 27 10	1
tange tobbs	1 (0	0	0		12.1 44.2	15 56	37	4	1	10 15	1
DTALS	70 90		161	3	49	14	112	1432.1	1415	778	681	163	570	91
		E -			180%	ur si		100 P	The S	12 30		سقفس	193	
			196	! TWI	NS ST	ATISTI	CS .							
atting: (3rd in A.L.)		A STATE OF							100	2 11				2000
LAYER	AVE	G	AB	R	н	ТВ	2B	3B	HR	RBI	ВВ	SO	SB	GD
len	.269	159	573	79 102	154	231	27 24	7	12		62	82	0	
llison	.266	149	519	102	138	265		8	29	64 102	84	82 115	8	1 1
rrigo	.252		0 103	0	26	0 42	0	0	0	15	21	0 27	0	
anks	.252	63	522	22 58	26 146	205	20	2	11	15 57	21 57	48		······1
attey	.148	3 29	27	3	4	4	0	Ő	0	0	1	15	0	
onikowski	.000	8	4 2 5	0	0	0	0	0	0	1	0	1	0	
onikowski ollum		6	5	0 0	0	0 0	0	0	0	0		·····-	0	
onikowski ollum onohue	000.					13 249	33	1	2 14	2	2	6 36	0	
onikowski ollum onohue omez oryl	.000	37	26	0							0.0	20	0	
attey ollum onohue omez oryl reen	.000 .192 .271	37 158	26 619	6 97	168	249	33	3	14	63	88	30		
onikowski ollum onohue omez oryl reen aat	.000 .192 .271 .180	2 37 158 0 48	100	9	18	26	3	1	1	10	8	40	0	io ato
onikawski ollum onohue omez oryl een	.000 .192 .271 .180 .243 .202	37 158 1 48 1 155 2 39	100 552 89	97 9 85 7	18 134 18	26 301 25	33 3 21 1	1 1 0	1 1 48 2	10 126 4		40 142 27	0 1 0	1
onikowski olium onohue omez oryi reen aat Ulebrew alick be	.000 192 271 180 244 202	2 37 158 1 158 1 48 3 155 2 39	100 552 89 19	9	18 134 18 4	26 301 25 4	21 1 0	1 1 0 0	1 48	10	8	40 142	0 1 0 0	1
onkovski ultum onohue omez omy: ereen aat lielbrøw, aalck ee	.000 192 271 180 244 202	2 37 158 1 158 1 48 3 155 2 39	100 552 89 19 17	9 85 7 2	18 134 18 4 3	26 301 25 4 6	3 21 1 0 0	3 1 0 0	1 48 2 0 1	10	8	40 142	0 1 0 0	1
onkowski onlum onohue omez orri orri oreen aat illebrew alick ee emon	.000 192 227 188 244 200 211 177 000	2 37 158 1 158 1 48 3 155 2 39	100 552 89 19 17	9 85 7 2 1	18 134 18 4 3 0	26 301 25 4 6 0	3 21 1 0 0	3 1 1 0 0 0 0	1 48 2 0 1 0	10	8	40 142	0 1 0 0 0	1
onkovski ultum onohue omez omy: ereen aat lielbrøw, aalck ee	.000 192 271 180 244 202	37 158 0 48 8 155 2 39 9 9 1 12 1 5 0 32	100 552 89 19	9 85 7 2	18 134 18 4 3	26 301 25 4 6	3 21 1 0 0	3 1 0 0 0 0 0	1 48 2 0 1	10	8	40 142	0 1 0 0 0 0	1

atting: (3rd in A.L.)			1966	: TW	NS ST	ATISTI	CS _							
				000	(1. A)	300		4.7			Ollar			00
LAYER	AV		AB	R	H	TB	2B	3B	HR	RBI	BB	SO	SB	G
aragon	.22		35	1	8	9	1	0	0	3	3	1	0	
iva	.44		9 97	3	4	5	1.	0	0	3	3	2	0	
ascual	.26	8 34	97	9	26	36	4	0	2	19	6	8	0	
eis	.28 .29	6 21	14	1	177	4	0	0	0 16	1	1	5	0	
ower bland			611	80	1//	257	28	2	16	63	22	35	/	
ollins		8 159	624	96	186	267	23	5	16	96	75	62		
adowski	.50		4	1	2	2	45	0	0	0	/5	1		
nyder		0 12	10	1	······		0	0		······i	0	1		
tange	.05	9 44	17	1	1	1	0	0	0	0	1	9	0	
tigman	.04		45	2	2	2	0	0	0	2	2	22	0	
ullivan	.00	0 21	4	1	0	0	0	0	0	0	1	0	0	
ıttle	.21	1 110	123	21	26	35	4	1	1	13	19	14	1	
ersalles	.24	1 160	568	69	137	212	18	3	17	67	37	71	5	
immerman	.27		62	8	17	21	4		0	7	3	5	0	225
DTALS	.26	0 163	5561	798	1445	2293	215	39	185	758	649	825	33	88
AYER rigo		L ERA 0 18.00	G	GS 0	CG 0	SHO 0	SV	1.0	H 3	R	ER 2	HR 0	BB 1	Ó
rigo inikowski	5	7 3.88	30	13	3	0		99.2	95	47		6	38	
illum		2 11.15	30 8	3		0		15.1	29	22	43 19		11	• • • •
onohue	0	1 6.97	6	1	0	0	1	10.1	12	8	8	2	6	
mez	1	1 4.66	6	2	1	0	0	19.1	17 243		10 94	3		
aat	18 1		39 39	35	16	5	0	269.0	243	11 106	94	3 23	11 75	
alick	12 1		39	37	7	1	0	242.2	239	121	104	30	61	
98	3	3 4.50	9 5	9	1	0	0	52.0 7.0	51	27	26	8	24	
anning	0	0 5.14	5	1	0	0	0	7.0	14 69	10 43	36	0	1	
aranda		3 4.46	32	4	0	0	0		55			11	35	
oore ascual	8 20 1	3 4.73 1 3.32	49 34	33	0 18	5	6	257.2	236	35 100	34 95	<u>8</u>	30 59	
eis	20	5 4.40	21	4	0	0	0	45.0	46	27	22	7	14	
oland		0.00		0	0	0	0	2.0		0	0	0	0	••••
	·····i	1 5.03	1 19	0	0	0	0	33.0	1	19	19	6	11	
adowski	4	3 4.45	44	6	1	0	3	95.0	98	57	47	14	39	
adowski tange			40	15	6	0	3	142.2	122	60	58	19		
adowski tange tigman	12	5 3.66	40		0								64	
ange	12 4 91 7	1 3.21	40 21 163	0	53	0 11	2 15	33.1 1462.1	33 1400	17 713	58 12 633	166	64 13 493	

			1963	IW	NS 5	IAI 1511	<u> </u>							
Batting: (1st in A.L.)													1080	
PLAYER	AVG	G	421	R	Н	TB	2B	3B	HR	RBI	38	<u>S0</u>	SB	GE
llen	.240	139		52	101	150	20		9	43		52	0	
llison	.271	148	527	99	143	281	25 0	4	35	91	90	109	6	
rrigo	.000	5 25	4	0 5	0	0	0	0	0	0	0	1	0	
anks	.155		71		11	24 242	. 4	0	3	8	9	21	0	
attey	.285	147	508 0	64	145		17	1	26	84	61	75	0	
ecquer		1	0	1	0	0	0	0	0	0	0	0	0	
)ailey	.238	66	21 0	2	5	8	0	0	1	4	2	10	0	
Ootter	.000	2	0	0	0	0	0	0	0	0	0	0	0	
ornieles	.167	11	6	1	1	3	0	1	0	1	0	3	0	
Soryl	.287	64	150	29	43	81	5	3	9	24	15	29	0	
Green	.239	145	280	29 41 88	67	91	10 21	1	4	24 27	15 31 63	3 29 21 101	0 11	
fall	.260	156	497	88	129	259	21	5	33	80	63	101	3	
aat	.131	36	61	2		12	1				2	19		
üllebrew	.258	142	61 515	88	133	12 286	18	0	45	96	72	19 105	0	
ralick	.167	6	6	1	1		0	······································	0	0		103	0	• • • • • • • • • • • • • • • • • • • •
asher	.000	11		0		0			0	0	······		0	• • • • • • • • • • • • • • • • • • • •
emon	118		17	0				0			·······	5	0	
Mincher	.258	82	225	41	58	117	8	0	0 17	42	30	51	0	
Moore	.333	31	3		1					0		0		
Diva	.429	31		0	3	3		0	0			2	0	
Pascual	.250	33	92	9		30	5		0	12		4		
errv	.208	40	51	5	23 11					14		15 12	0	
		36			11	13	2	0	0	4	<u>0</u>	12	0	
Yeis Post	.125 .191	21	16 47	2		17	0	0	0		3	11	0	
		138	541	6	9	208	0		10	ь	22		0	
ower	.270			65	146		28	2	10	52	22	24		
Ratliff	.190	10	21	2	4	8	1	0		3	2	7	0	
Roggenburk	.143	36		0	1	1	. 0	. 0	0	0	1	2	0	
oland	.000	10	15	1	0	0	. 0	. 0	0	0	0	6	. 0	
ollins	.307	136	531	. 75	163	236	23	1	16	61	36	59 5	2	
iebler	.133	7	15	1	2	2	0	0	0	2	1	5	0	
tange	.096	32	52	3	5	6	1	0	0	1	5	14	0	
tigman ullivan	.107	33	84	4	9	10	1	0	0	4	7	48 0	0	
ullivan	=10=10=11	10	0	0	0	0	0	0 0	0	0	0	0	0	
uttle	.000	16	3	0	0	0	0	0	0	0	1	0	0	
ersalles	.261	159	621	7.4	162	249	31	13	10	54	33	66	7	
Vard	.067	9	15	0	1	2	1	0	0	2	1	5	0	
Vertz	.136	35	44	3	6	15	0	0	3	7	6	5	0	
lilliams			0	0	0	0	0	0	0	0	0	0	0	
immerman	.232	3 39	56	3	13	14	1	0	0	3	2	8	0	
OTALS	.255	161	5531	767	1408	2376	223	35	225	722	547	912	32	11



				1963	TWI	VS ST	ATIST	ICS							
Pitching: (3rd in A.L.)) en e										
PLAYER	W	- 1	ERA	G	GS	CG	SHO	SV	IP.	H	R	ER	HR	BB	S
Arrigo	1	2	2.81	5	1	0	0	0	15.2	12	5	5	2	4	. 1
ailey	6	3	1.98	66	0	0	0	13	108.2	80	26	24	9	19	. 7
otter	0	0	0.00	2	0	0	0	0	2.0	0	0	0	0	0	
ornieles	1	1	4.76	11	0	0	0	0	22.2	24	14	12	0	13	
aat	10	10	4.20	31	27	7	1	0	178.1	195	96	83	24	38	10
ralick	1	4	3.81	5	5	1	1	0	25.2	28	16	11	2	8	1
asher	0	0	4.91	11	0	0	0	0	11.1	12	10	6	1	- 11	
loore	1	3	6.92	31	1	0	0	0	38.2	50	34	30	8	17	20
ascual	21	9	2.46	31	31	18	3	0	248.1	205	76	68	21	81	
erry	9	9	3.74	35	25	5	1	0	168.1	167	77	70	17	57	6
leis	6	2	4.37	36	4	1	0	0	68.0	67	37	33	10	16	3
oggenburk	2	4	2.16	36	2	0	0	4	50.0	47	26	12	3	22	2
oland	4	1	2.57	10	7	2	1	0	49.0	32	17	14	4	27	3
iebler	2	1	2.77	. 7	5	2	0	0	38.2	25	13	12	6	12	2
tange	12	5	2.62	32	20	7	2	0	164.2	145	53	48	21	43	10
tigman	15	15	3.25	33	33	15	3	0	241.0	210	90	87	32	81	19
ullivan	0	1	5.73	10	0	0	0	1	11.0	15	7	. 7	1	4	
lilliams	0	0	11.25	3	0	0	0	0	4.1	8	5	5	1	6	coe
OTALS	91	70	3.28	161	1000	- 58	13	18	1446.1	1322	602	527	162	459	94

		1 3	100	II TH	/IND-6	171710	CLO.O.	SHOT.			15-84	95 X	1000	Ma
			196	Y TW	VINS S	STATIS	ICS							
itting: (4th in A.L.)	milities and	DE S						latte	011.110					
AYER	AVG	G	AB	R				3B		RB		SO	SB	- (
en	.214	74 149	243 492		52	80			32	20 86	33	30 99	10	
ison		41	29	90	141	272	21	9		81		99	10	
igo nks	.000	41	23	0				0			0			
ttey	.272	131	405		110				12	52		49		
thea	.167	10	30	4					0 0			45		
oomfield	.143										0 0			
swell	.222	Δ	9	1			0							
iley		1/1				·····	0		0		1 0	<u>4</u>		
iter						······			0					
cher							0) 0			0		
now)			ŏ		
ryl	.140	58	114		16	20			0		1 10	25		
y! int	.140	20	60		10				0 0		3 2	18		
en	.000	39 26	15		10) 12) 0			10		
	.282	149	510	61		245			25	75	5 44	6 112		
ıv	.122	22	A1	01	144	1/1	1					17	n	
ııyt	.169	22 46	41 83	4 11	14	14 1 24	·····-		2		5 2 1 11	17 31		
ebrew	.270	158	577	95	156	316	11		49	111	1 93	135		
dall	.148	62	128	9	19				1			44		
ppstein	.000	62 33	140.	8) () 24			i i		j	77	, , , , , , , , , , , , , , , , , , ,	
stro	.272	59	103	10	28	12			3		,	21		
Cabe	.158	14	103	1		3	0					8		
ncher	.237	120	19 287	45	68	3 3 157	12		23	56	27	51		
eson		2	0	0) 0	0		0 0			0		
ssek	.000			1								0	0	
va	.323	161	672	109	217	374	43			92		68	12	•••••
scual	.181	36	94	3		24	7	9	0			9		
Ty	.154	A1	13			2 2	0		0		1 0	4		
is	.250	41 47		0 2 6				Č	0					
wer	.222	19	45 7 27	6	10	1 12	0 2		0		·······	·····		
ese	.000	10	7) () 0						1		
land	.148	30	27	0 2		1 4	0) 0		0 0	·······iî		
llins	.270	148	596	87	161		25	10	12	68	53	80		
ifflett	.000	10	4								0	2	0	
bler		9	0	0) ()			0		0	20		
yder	.155	26	71	3		16			1			11		
ange	.040	14	25			ii	0				5	14	0	
gman	.101	32	69			, , , , ,	2					34		
rsalles	.259	160	659	94	171	284	33	10				88	14	
ard	.226	12	31	Δ		7 9						13		
nitby	.000	14					0				· · · · · · · · · · · · · · · · · · ·	13		
rthington	.063	4 41	16				0				ň		0	
nmerman	.200	63	120	6	24	27	3			12		15	0	
TALS	.252	163	5610					46		707		1019	46	-
tching: (5th in A.L.) AYER	.232 W L	ER					SV	IP				HR	BB	
igo	7 4	3.8					31	105.1				11	45	
swell		4.3		4			1	23.1		11		Δ	12	
iley	1 2	8.4		0			0	15.1	21	16		4	18	
ney tter		2.2		0) 0	0	4.1			14	3	10	
cher	0 1	7.7		0) (0	7.1	16				3	
	0 1	10.6		0			0	10.2			13		4	
snow ant		2.8	2 26		10			166.0	162	13 73	3 52	21	36	
iiit	11 9 17 11	3.2		23	13		0	243.0		100	87	21 23	60	
	0 4	1.9		34										
pstein	0 0	4.5		0			2	46.1	44	12	2 10	4	20	
son	15 12	3.3	0 36	36				267.1	245	12	1 98	30	98	
cual			6 42	36	14			65.1	245	12	98	30	98	
ry	6 3	3.4	0 42	0			1	65.1	61	26	5 25 3 22		23 31	
is	41	3.8	8 47 2 30			0		50.2		23		6	31	
and	26	4.1	2 30	13		0	2	94.1	76	48		12	55	
ifflett	0 2	4.5		0		0	1	17.2			9 9			
bler		4.9	9			0		11.0	10		b b			
ange	3 6	4.7		11 29	2	0	0	79.2 190.0	78 160	45 94	5 42 4 85	13	19 70	
												31		
gman	6 15	4.0	3 32	43		<u>.</u>								
gman itby rthington	0 0 5 6	9.0 1.3	0 4	0) (0	6.1	8	18	6	3	1 28	

		196	S TWINS	STATISTIC	:5					
atting: (1st in A.L.)									37	
AYER en	AVG .231	G AB 19 39		H TB 9 11	2B 3B 2 0	HR 0	RBI 6	BB 6	8	0 G
ison ttey	.233 .297	135 438 131 394	2 71 10 36 11	2 195 7 161	14 5 22 2	23			114 1 23	0
ttey swell	.316	36 38	7 1		0 1		1	1	6	0
nino	.000	1 0	0	0 0	0 0	0	0	0	0	0
snow ant	.155	29 5 50 97	0 13 1	5 22	0 0 3 2	0	0	0 7	27	0
	.285	148 522	81 14	9 242	25 4	20	86 9	51	79 1 29	4
at lebrew	.247	56 93 113 401	6 2 78 10	3 30 8 201	4 0 16 1	25	75	3 72	69	0
idall	.196	125 342	41 6	7 99	12 1	6	36	36	97	2
ppstein sco	.000 .236	56 8 23 55		0 0 3 20	0 0 4 0	0	6		3 15	0
stro	.105	20 31 16 22		5 7	2 0	Ô	i	4	5	0
rritt ncher	.136 .251	16 22 128 346	43 8	33 7 176	0 0	0 22	3 65	2	73	0
Ison	.111	28 9 87 170	0		0 0	0		0	5 22	0
ssek	.218		19 3		9 0	2	0 16	7	22	2
va scual	.321	149 576 27 60	107 18 7 1	5 283 2 19	40 5 1 0	16 2	98	55 2	64 1 8	0
rry	.170	36 53	3	9 12	î î	0	8 3	1	8 16	0
ils ilici	.000 .208	41 7 56 149	0 16 3	0 0 1 38	0 0 5 1	0	7	0 15	3	0
ese	.286	14 7	0	2 3	1 0	0	Ó	2	2	Ō
ggenburk Ilins	.000 .249	12 3 140 469	1 59 11	0 0 7 156	0 0	0 5	0 32	37	1 54	0
vcik	.063	12 16	1	1 2	1 0	0	0	1	5	0
bler	.000	7 1	0	0 2 3	0 0	0	0	0		0
gman var	.133 .208	33 15 18 25	3	2 3 5 6	1 0	Ô	2	2	3	2
laender	.182	13 22	1	4 4	0 0	0	1	0	2	1
ldespino rsalles		108 245 160 666	38 6 126 18	4	8 2 45 12	19	22 77	20 41	28 122 2	ý 7
rthington	.111	62 10	1	1 1	0 0	0	0	12	4	0
nmerman TALS	.214 .254	83 154 162 5488	8 3 774 139	3 39 6 2187	257 42	1 150	711		23 9 69 9	0
tching: (3rd in A.L.) AYER	w	ERA G	GS C	G SHO	SV IP	н	R	ER	HR E	B
swell	6 5	3.40 27	12	1 0	0 106.0	77	43	40	20 4	16
nino snow	0 0 3 3	0.00 1 4.40 29		0 0 0	0 1.0 1 46.2	33	0 29	0 23	7 2	0 25
ant	21 7	3.30 41	39 1	4 6	0 270.1	33 252	107	99	34 6	61 1
at	18 11 9 3	2.83 45	42	7 2	2 264.1	267	121	83		3 1
ppstein rritt	5 4	2.25 56 3.16 16	0 9	i 0	3	59 68	22 29	19 27	11 2	31 20
Ison	0 4	4.09 28 3.35 27 2.63 36	3	0 0	3 54.2	57	29	25		23
scual rry	9 3 12 7	3.35 27 2.63 36	27 19	1 2	0 156.0 0 167.2	126 142	67 57	58 49		i3 17
is	4 4	3.00 41	2	0 0	2 51.1	49	20	17	3 2	27
ggenburk Bler	1 0 0 0	3.43 12 4.20 7	01	0 1 0	0 21.0 0 15.0	21 11	10 7	8 7		12 1
gman	4 2	4.37 33	8	0 0	4 70.0					33
						59	34	34	14 3	
rthington TALS	10 7	2.14 62	0	0 0	14 80.1	57	25	19	4 4	11
rthington TALS		2.14 62 3.14 162	0 - 3	0 2 12	14 80.1 31 1457.1	59 57 1278		19		11
atting: (3rd in A.L.)	10 7 102 60	2.14 62 3.14 162	6 TWINS	0 0 2 12 STATISTIC	14 80.1 31 1457.1	57 1278	25 600	19 508	4 4 166 50	11
atting: (3rd in A.L.) AYER en	10 7 102 60 AVG 238	2.14 62 3.14 162	0 3 6 TWINS R 34 7	O O O TO TENTION TO THE OTHER TENTION TO THE OTHER TENTION TEN	14 80.1 31 1457.1	57	25 600 RBI 30	19 508 BB 26	4 4 166 50 SO 5	11
TALS otting: (3rd in A.L.) AYER en sson	10 7 102 60 AVG 238 220	2.14 62 3.14 162 196 6 AB 101 319 70 168	0 36 TWINS R 34 7 34 3	0 0 12 12 STATISTIC # TB 5 111 7 69	14 80.1 31 1457.1 S 2B 3B 18 1 6 1	57 1278 HR 5	25 600 RBI 30 19	19 508 BB 26 30	\$0 \$ 40	11
atting: (3rd in A.L.) AYER en	10 7 102 60 AVG 238 220 255	2.14 62 3.14 162 196 6 AB 101 319 70 168 115 364	0 36 TWINS R 34 7 34 3 30 9	0 0 2 12 STATISTIC 4 TB 6 111 7 69 3 119	14 80.1 31 1457.1 25 28 38 18 1	57 1278 HR	25 600 RBI 30	19 508 BB 26	\$0 \$ 403430	11
TALS ATER en son ttey swell mino	10 7 102 60 AVE 238 220 255 143 000	2.14 62 3.14 162 196 6 AB 101 319 70 168 115 364 32 63 35 6	0 3 6 TWINS R 34 7 34 3 30 9 4 0	0 0 2 12 STATISTIC 4 TB 6 111 7 69 3 119	28 38 18 1. 1. 1. 1. 1. 1. 1. 1. 1. 1. 1. 1. 1.	57 1278 HR 5 8 4 0	25 600 RBI 30 19 34	19 508 BB 26 30 43 0	\$0 \$ \$4 40 34 34 4 4	11
TALS atting: (3rd in A.L.) AYER en en ison ttey swel mino rik	10 7 102 60 AVG 238 220 255 143 000 1.000	2.14 62 3.14 162 196 6 AB 101 319 70 168 115 364 32 63 35 6	0 3 8 F WINS R 34 7 34 3 9 4 9 4 0 0 1	0 0 12 12 12 15 15 16 16 17 16 16 17 16 16 17 16 17 16 17 16 17 16 17 17 16 17 17 17 17 17 17 17 17 17 17 17 17 17	28 38 18 1 1 1 1 1 1 1 1 1 1 1 1 1 1 1 1	57 1278 HR 5 8 4 0 0	25 600 RBI 30 19 34 3 0	19 508 8B 26 30 43 0 1	\$0 \$ \$0 \$ \$40 \$34 \$30 \$18 \$4 \$0 \$0 \$18 \$18 \$18 \$18 \$18 \$18 \$18 \$18 \$18 \$18	11
TALS AVER en son ttey swell into into into into into into into into	10 7 102 60 AVG 238 220 255 255 1000 1 1000 192 239	2.14 62 3.14 162 196 6 AB 101 319 70 168 32 63 32 63 35 6 5 1 35 78 35 78 120 356	0 3 8 F	0 0 12 12 12 15 14 TB 6 111 7 69 8 119 9 10 0 0 1 1 1 1 1 1 1 1 1 1 1 1 1	28 38 18 1. 1. 1. 1. 1. 1. 1. 1. 1. 1. 1. 1. 1.	57 1278 HR 5 5 8 4 0 0 0 0 20	25 600 RBI 30 19 34 3 0 1 10 47	19 508 BB 26 30 43 0 1 1 0 3 3 3 3 3 3 3	4 4 4 1666 50 50 50 50 50 50 50 50 50 50 50 50 50	11
titing: (3rd in A.L.) AVER en en sison tter swell mino ark en it	10 7 102 60 AVE 238 220 255 143 000 1000 192 239 195	2.14 62 3.14 162 196 6 AB 101 319 70 168 115 364 32 63 35 6 5 1 5 1 35 78 120 356 47 118	0 3 8 6 TWINS R 34 7 34 3 30 9 4 0 1 1 5 1 5 2 8 12 2 2	D 0 12 12 12 15 16 16 16 16 16 16 16 16 16 16 16 16 16	28 38 18 1 6 1 1 0 0 0 0 0 0 0 5 0 0 7 4 2 2 1 1 1 1 1 1 1 1 1 1 1 1 1 1 1 1 1	57 1278 HR 5 8 4 0 0 0 0 20	25 600 RBI 30 19 34 3 0 1 10 47	19 508 8B 26 30 43 0 0 1 0 3 3 3 3 5	4 4 4 666 50 S S S S S S S S S S S S S S S S S S	11
TALS AVER en son ttey swell into into into into into into into into	10 7 102 60 AVE 238 220 255 143 000 100 197 239 195 000 195 289	2.14 62 3.14 162 196 6 AB 101 319 70 168 115 364 32 63 35 6 5 1 35 78 120 356 120 356 147 118 3 1 162 569	0 3 8 6 TWINS R 34 7 34 3 30 9 4 0 1 1 5 1 5 2 8 12 2 2	5TATISTI[4 TB 6 111 7 69 3 119 9 10 0 0 1 1 1 1 5 20 6 160 6 160 0 0 0 0 0 0 0 0 0 0 0 0 0 0 0 0 0 0 0	28 38 18 1 1 1 1 1 1 1 1 1 1 1 1 1 1 1 1	57 1278 HR 5 5 8 4 0 0 0 0 20	25 600 RBI 30 19 34 3 0 1 10 47	19 508 BB 26 30 43 0 1 1 0 3 3 3 3 3 3 3	\$0 \$ \$0 \$ \$0 \$ \$0 \$ \$0 \$ \$0 \$ \$0 \$ \$0	11
TALS ATTER EN Son Itting: (3rd in A.L.) AVER en son Ittey swell minio ort it it at tler	10 7 102 60 AVG 238 220 255 143 1000 1000 192 229 195 000	2.14 62 3.14 162 196 6 AB 101 319 70 168 32 63 32 63 35 6 5 1 120 356 47 118 3 318	0 3 66 TWINS R 34 7 34 3 30 9 4 0 1 1 52 8 112 2 0 0 89 16	5TATISTI[4 TB 6 111 7 69 3 119 9 10 0 0 1 1 1 1 1 6 5 20 6 160 3 33 0 0	28 38 18 1 1 1 0 0 0 0 0 0 0 0 0 0 0 0 0 0 0	57 1278 HR 5 8 4 0 0 0 0 20 20	25 600 RBI 30 19 34 3 3 10 10 47 13 0	19 508 8B 26 30 43 0 1 1 0 3 3 3 3 5	\$\frac{4}{166}\$ \$\frac{4}{50}\$\$\$\$\frac{50}{50}\$ \$\frac{\$50}{34}\$ \$\frac{5}{34}\$ \$\frac{3}{30}\$ \$\frac{4}{10}\$ \$\frac{7}{30}\$ \$\frac{4}{10}\$ \$\frac{7}{30}\$ \$\frac{4}{11}\$ \$\frac{7}{30}\$ \$\frac{4}{11}\$ \$\frac{7}{30}\$ \$\frac{4}{11}\$ \$\frac{7}{30}\$ \$	11
TALS Atting: (3rd in A.L.) AVER en sison ttey well nino tti, tti, tti, tti, tti, tti, tti, tti	10 7 102 60 AVG 238 220 255 143 0000 199 239 195 0000 221 0000 222 103	2.14 62 3.14 162 196 6 AB 101 319 70 168 115 364 32 63 35 6 5 1, 35 78 120 356 147 118 3 1 162 569 26 35 57 158	0 3 66 TWINS R 34 7 34 3 30 9 4 0 1 1 55 1 52 2 0 89 16 0 0 11 3	0 0 2 12 STATISTIC H 18 5 111 7 69 3 119 9 10 0 0 1 1 1 1 1 5 20 0 1 0	28 38 18 1. 6 1. 1 0 0 0 0 0 0 5 0 0 7 7 4 2 1 0 0 0 0 27 1 1	57 1278 HR 5 8 4 4 0 0 0 0 20 2 2 2 0 3 9 0 2 0	25 600 RBI 30 19 34 3 10 10 47 13 0 0 110	19 508 8B 26 30 43 0 1 1 1 0 3 3 3 3 5 0 0	\$0 \$ \$ 40 \$ 30 \$ 118 \$ 40 \$ 0 \$ 23 \$ 666 \$ 41 \$ 0 \$ 98 \$ 3 \$ 31 \$ 31 \$ 31 \$ 50 \$ 50 \$ 50 \$ 50 \$ 50 \$ 50 \$ 50 \$ 5	11
TALS Atting: (3rd in A.L.) AVER en sison tite/ wwell nino tit/ tit/ tit/ tit/ tit/ tit/ tit/ tit	10 7 102 60 AVG 238 220 255 143 0000 199 239 195 0000 221 0000 222 103	2.14 62 3.14 162 BG AB 101 319 70 168 115 364 32 63 35 6 5 1 120 356 47 118 3 110 162 569 26 3 31 39 331 39	0 3 3 4 7 3 4 3 3 3 0 9 4 0 1 1 5 2 8 9 16 0 11 3 2 5 5 1 0 5 5 1 1 3 5 5 5 1 0 1 1 3 5 5 5 1 0 1 1 3 5 5 5 1 0 1 1 3 5 5 5 1 0 1 1 3 5 5 5 1 0 1 1 3 5 5 5 1 0 1 1 1 3 5 5 5 1 0 1 1 1 3 5 5 5 1 0 1 1 1 3 5 5 5 1 0 1 1 1 3 5 5 5 1 1 1 1 1 3 1 1 1 1 1 1 1	0 0 12 12 12 15 14 15 16 16 16 16 16 16 16 16 16 16 16 16 16	14 80.1 31 1457.1 25 28 38 18 1 1 6 1 1 1 0 0 0 0 0 0 5 0 0 5 0 0 7 4 4 2 1 0 0 0 5 0 0 1 0 0 0 5 0	57 1278 HR 55.88 4 4 0 0 0 0 0 20.22 2 2 2 2 0 399 0 0 0 144	25 600 RBI 30 19 34 3 0 1 10 0 13 13 1 62	19 508 88 26 30 43 0 0 1 1 0 0 1 0 0 7 7 4 4 5 8	\$0 \$\frac{\$\sc{\$0}}{40}\$\$ \$\frac{\$0}{34}\$\$ \$\frac{34}{30}\$\$ \$\frac{18}{18}\$\$ \$\frac{4}{41}\$\$ \$\frac{0}{0}\$\$ \$\frac{98}{33}\$\$ \$\frac{31}{31}\$\$ \$\frac{16}{68}\$\$ \$\frac{68}{68}\$\$	6B 6 6 4 0 0 0 0 1 0 0 0 0 0 0 0
IALS AVER En Soon Itting: (3rd in A.L.) AVER En Soon Ittity swell mino rik ant II at Iler ler ler ler ler soo rift coo rift coc coc rift chept	10 7 102 60 NVC 238 220 255 143 0000 1,000 2,339 1,195 0,000 2,21 0,000 2,22 1,000 2,22 1,000 2,22 1,000 2,22 1,000 2,22 1,000 2,22 1,000 2,22 1,000 2,22 1,000 2,22 2,000 2	2.14 62 3.14 162 BG AB 101 319 70 168 115 364 32 63 35 6 5 1 120 356 47 118 3 110 162 569 26 3 31 39 331 39	0 3 6 TWINS R 34 7 34 3 30 9 1 5 1 5 2 8 12 2 0 89 16 0 11 3 5 5 1 11 3	0 0 1 1 1 1 1 1 1 1 1 1 1 1 1 1 1 1 1 1	14 80.1	57 1278 HR 5 8 4 4 0 0 0 0 20 20 20 20 20 0 0 1 1 1 1 1 1	25 600 RBI 30 19 34 3 3 0 10 47 13 0 110 0 110	19 508 BB 26 30 43 0 1 0 3 3 3 3 5 0 0 1 1 0 0 1 1 0 0 1 0 0 0 0 0 0 0 0 0 0 0 0 0	\$0 \$ \$ \$ \$ \$ \$ \$ \$ \$ \$ \$ \$ \$ \$ \$ \$ \$ \$	6B 6 6 4 0 0 0 0 1 0 0 0 0 0 0 0
IALS Itting: (3rd in A.L.) IVER en en en en en inin inin irk ant ii at tler belrew ppstein sco orn con on sssek	10 7 102 60 AVG 238 220 255 143 0000 199 229 195 200 221 103 221 103 221 200 220 200 260	2.14 62 3.14 162 196 6 AB 101 319 70 168 115 364 32 63 35 6 120 356 47 118 3 11 162 369 37 17 18 18 18 19 19 19 19 19 19 19 19 19 19 19 19 19	0 3 6 TWINS R 34 7 34 3 30 9 1 5 1 52 8 12 2 0 88 16 0 11 3 2 55 10	0 0 1 1 1 1 1 1 1 1	14 80.1	##R	25 600 RBI 30 19 34 3 3 0 1 10 47 13 0 110 0 13 1 16 2 0 0 0 0 0 0 0 0 0 0 0 0 0	BB 26 330 43 10 1 1 2 3 3 3 3 5 5 0 103 0 7 7 7 4 4 5 8 0 7 7 7 0 0	\$0 \$ \$0 \$ \$ \$ \$ \$ \$ \$ \$ \$ \$ \$ \$ \$ \$ \$ \$	11 13
Itting: (3rd in A.L.) AVER en son ttey swell mino ark ant ii eberev poster poster irritt coco rrittt coco rrittt coco ssek va	10 7 102 60 AVG 238 220 255 343 000 1,000 1,192 239 1,195 000 2,192 239 1,195 000 2,192 239 1,195 000 2,192 2,195 000 2,192 2,195 000 2,192 2,195 000 2,192 2,195 000 2,192 2,195 000 2,192 2,195 000 2,195 0	2.14 62 3.14 162 196 6 AB 101 319 70 168 115 364 32 63 35 6 120 356 47 118 3 11 162 369 37 17 18 18 18 19 19 19 19 19 19 19 19 19 19 19 19 19	0 3 6 TWINS R 34 7 34 3 30 9 1 5 1 52 8 12 2 0 88 16 0 11 3 2 55 10	0 0 1 2 12 15 16 16 16 16 16 16 16 16 16 16 16 16 16	14 80.1	57 1278 HR 5 8 8 4 0 0 0 20 20 20 20 20 4 14 0 0 0 0 0 0 0 0 0 0 0 0 0 0 0 0 0	25 600 RBI 30 19 34 3 0 1 10 47 13 0 110 0 13 10 0 110 0 110 0 110 0 110 0 110 0 0 0 0 0 0 0 0 0 0 0 0 0	19 508 88 26 30 43 0 0 1 1 0 3 3 3 3 3 3 3 0 7 7 7 4 4 5 8 9 9 9 9 9 9 9 9 9 9 9 9 9 9 9 9 9 9	\$0 \$ \$0 \$ \$ \$0 \$ \$ \$0 \$ \$ \$0 \$ \$ \$ \$0 \$	11
INTERNATION OF THE PROPERTY OF	10 7 102 60 NG 28 238 220 255 255 307 000 216 307	2.14 62 3.14 162 196 6 AB 101 319 70 168 115 364 115 364 135 63 35 63 35 78 120 356 47 118 35 78 3 119 26 33 57 158 31 39 31 37 57 158 31 39 31 37 57 158 31 39 31 37 57 158 31 39 31 37 57 158 31 39 31 37 57 158 31 39 31 37 57 158 31 39 31 37 57 158 31 39 31 37 57 158 31 39 31 37 57 158 31 39 31 37 57 158 31 39 31 37 57 158 31 39 31 37 57 158 31 39 31 37 57 158 31 38 3	0 3 6 TWINS R 34 7 34 3 30 9 1 5 1 52 8 12 2 0 88 16 0 11 3 2 55 10	0 0 1 1 1 1 1 1 1 1 1 1 1 1 1 1 1 1 1 1	28 38 38 1457.1 25 28 38 38 18 17 19 18 11 1	57 1278 HR 5 5 8 4 4 0 0 0 2 0 2 2 2 2 2 0 0 0 0 0 0 0 0	25 600 RBI 30 19 34 3 3 0 1 10 47 13 0 110 0 13 1 16 2 0 0 0 0 0 0 0 0 0 0 0 0 0	BB 26 330 43 10 1 1 2 3 3 3 3 5 5 0 103 0 7 7 7 4 4 5 8 0 7 7 7 0 0	\$0 \$ \$0 \$ \$ \$ \$ \$ \$ \$ \$ \$ \$ \$ \$ \$ \$ \$ \$	11 13
IALS Atting: (3rd in A.L.) AVER en en sison Ittey wwell mino rik ant ii ii it at teler lebrew postein scoo rift terwidd on on scoo scool y y y y y y y y y y y y y y y y y y	10 7 102 60 AVG 238 220 255 343 000 1,000 1,192 239 1,195 000 2,192 239 1,195 000 2,192 239 1,195 000 2,192 2,195 000 2,192 2,195 000 2,192 2,195 000 2,192 2,195 000 2,192 2,195 000 2,192 2,195 000 2,195 0	2.14 62 3.14 162 BG AB 101 319 70 168 115 364 32 63 35 6 5 1 35 7 168 120 356 47 118 3 1 162 569 57 158 3 3 5 57 158 3 39 139 431 3 39 139 431 3 39 139 431 3 3 5 51 96 4 0 159 62 2 21 3 3 7 33 57	0 3 6 TWINS R 34 7 34 3 30 9 4 0 1 5 1 5 2 8 12 2 89 16 0 0 11 3 2 53 10 1 5 2 0 99 19 0 0 3 5 1	0 0 1 1 1 1 1 1 1 1	28 38 38 38 38 39 39 39 39 39 39 39 39 39 39 39 39 39	#R #R # # # # # # # # # # # # # # # # #	25 600 RBI 30 19 34 3 3 0 10 47 13 0 0 110 0 0 13 14 15 0 0 17 18 19 19 19 19 19 19 19 19 19 19	19 508 8B 26 30 43 0 1 0 3 3 3 5 0 0 7 7 4 4 5 6 7 7 0 0 0 0 0 0 0 0 0 0 0 0 0	\$\frac{4}{166} \frac{5}{50}\$\$ \$\frac{\$50}{40}\$\$ \$\frac{\$50}{34}\$\$ \$\frac{30}{34}\$\$ \$\frac{4}{30}\$\$ \$\frac{6}{30}\$\$ \$\frac{6}{30}\$\$ \$\frac{1}{30}\$\$ \$\frac{1}{3	11
Itting: (3rd in A.L.) WER en son ttey well inin at, at, at, at, dt. dt. dt. dt. dr. dr. dr. dr.		2.14 62 3.14 162 196 6 AB 101 319 70 168 115 364 115 365 6 33 35 6 6 3 78 120 356 47 118 36 77 120 356 47 120 356 47 138 3 1 39 49 139 59 139 59 139 59	0 3 6 TWINS R 34 3 34 3 30 9 1 5 1 5 1 5 2 8 12 2 0 11 3 2 53 10 1 3 2 5 3 10 5 2 0 99 19 0 99 19	D 0 1 2 12 STATISTIC TILL TILL TILL TILL TILL TILL TILL T	28 38 38 38 38 38 39 39 39 39 39 39 39 39 39 39 39 39 39	57 1278 HR 55 8 4 0 0 0 20 22 2 0 39 9 0 14 14 0 0 0 25 0 0 0 1 1 1 0	25 600 RBI 30 19 34 33 3 0 10 47 13 0 10 10 10 10 10 10 10 10 10	19 508 8B 26 30 43 0 1 0 3 3 3 5 0 0 7 7 4 4 5 6 7 7 0 0 0 0 0 0 0 0 0 0 0 0 0	\$0 \$ \$ \$ \$ \$ \$ \$ \$ \$ \$ \$ \$ \$ \$ \$ \$ \$ \$	11
Itting: (3rd in A.L.) WER en son ttey swell inin at, at, at, at, at, at, at, at	10 7 102 60 NG 28 238 220 255 255 307 000 216 307	2.14 62 3.14 162 196 6 AB 101 319 70 168 115 364 115 365 6 33 35 6 6 3 78 120 356 47 118 36 77 120 356 47 120 356 47 138 3 1 39 49 139 59 139 59 139 59	0 3 3 4 7 3 4 3 3 0 9 4 4 0 1 1 5 2 8 1 1 2 2 9 8 9 16 0 0 1 1 3 5 2 8 9 16 0 0 1 1 3 5 2 0 0 9 9 19 0 0 0 0 0 0 0 0 0 0 0 0 0 0	0 0 1 2 12 12 12 13 14 15 14 15 14 15 14 15 15 16 16 16 16 16 16 16 16 16 16 16 16 16	14 80.1	57 1278 HR 55 8 4 0 0 0 20 22 2 0 39 9 0 14 14 0 0 0 15 16 0 0 0 0 0 0 0 0 0 0 0 0 0 0 0 0 0 0	25 600 R81 30 19 30 19 33 47 47 47 47 13 13 13 10 0 0 0 0 0 0 0 0 0 0 0 0 0 0	19 508 88 26 30 43 0 0 1 1 1 1 3 3 3 3 3 3 3 3 3 3 3 3 3	4	11 133
Attings: (3rd in A.L.) AVER en en sison tite/ swell mino tit/ tite/ swell iii ii it	10 7 102 60 NV6 238 220 255 143 000 1,000 255 000 222 103 251 260 260 272 200 260 272 200 260 272 200 272 270 200 272 270 200 272 270 270	2.14 62 3.14 162 BG AB 101 319 70 168 115 364 32 63 35 6 5 1 35 76 120 356 47 118 3 3 16 3 3 16 3 3 16 3 3 17 3 3 3 17 3 3 3 17 3 3 3 3 17 3 3 3 3 3 3 3 3 3 3 3 3 3 3 3 3 3 3 3	0 3 R 34 3 34 3 30 9 4 0 1 1 5 1 5 2 89 16 0 1 1 3 2 2 0 99 19 0 99 19 0 90 10	0 0 1 2 12 12 12 13 14 15 16 16 16 16 16 16 16 16 16 16 16 16 16	28 38 38 18 17 1 1 1 1 1 1 1 1 1 1 1 1 1 1 1 1	57 1278 HR 5 8 4 0 0 0 20 20 20 0 39 0 0 11 0 0 0 0 0 0 0 0 0 0 0 0 0 0 0 0	25 600 881 881 10 10 10 10 10 10 10 10 10 10 10 10 10	19 508 BB 26 30 43 40 0 1 0 3 3 3 5 5 0 7 7 4 4 2 6 9 9 9 9 9 9 9 9 9 9 9 9 9	4	11 133
titing: (3rd in A.L.) AVER en en sson titer swell mino rik ant il at eler eler eler eler eler eler eler ele	10 7 102 60 AVG 238 220 255 143 0000 192 229 195 0000 221 103 251 200 260 222 103 251 200 200 222 200 222 200 222 200 200 222 200 200 222 200 200 222 200 200 222 200 200 222 200	2.14 62 3.14 162 BG AB 101 319 70 168 115 364 32 63 35 6 5 1 35 76 120 356 47 118 3 3 16 3 3 16 3 3 16 3 3 17 3 3 3 17 3 3 3 17 3 3 3 3 17 3 3 3 3 3 3 3 3 3 3 3 3 3 3 3 3 3 3 3	0 3 R 34 3 34 3 30 9 4 0 1 1 5 1 5 2 89 16 0 1 1 3 2 2 0 89 16 0 0 1 5 1 5 2 0 0 99 19 0 0 0 0 0 0 0 0 0 0 0 0 0 0 0 0	0 0 0 1 1 1 1 1 1 1	14 80.1	57 1278 HR 55 8 4 0 0 0 20 22 2 0 39 9 0 14 14 0 0 0 15 16 0 0 0 0 0 0 0 0 0 0 0 0 0 0 0 0 0 0	25 600 R81 30 19 30 19 33 47 47 47 47 13 13 13 10 0 0 0 0 0 0 0 0 0 0 0 0 0 0	19 508 88 26 30 43 0 0 1 1 1 1 3 3 3 3 3 3 3 3 3 3 3 3 3	4	11 133
titing: (3rd in A.L.) AVER en en sisn ttey swell mino rik ant ii at at eller elberew postein sss sss trift rift richer trewald on sssek va u u u u u u u u u u u u u u u u u u	10 7 102 60 AVG 238 220 255 143 600 1000 192 239 195 000 222 103 251 200 260 222 200 000 222 222 220 000 246 251 260 000	2.14 62 3.14 162 B	0 3 R R 34 7 34 3 30 9 4 0 0 1 1 5 1 52 8 12 2 89 16 0 0 11 3 2 11 3 2 55 2 89 16 0 0 1 0 0 0 0 0 0 0 0 0 0 0 0 0 57 12	0 0 0 1 1 1 1 1 1 1	14 80.1	#R 55 8 4 0 0 0 0 0 0 0 0 0 0 0 0 0 0 0 0 0 0	25 600 881 30 30 19 34 34 37 10 10 10 10 10 10 10 10 10 10 10 10 10	19 508 88 26 30 43 43 5 1 1 1 2 3 3 3 3 5 0 7 7 4 4 5 6 7 7 7 9 9 9 9 9 9 9 9 9 9 9 9 9	4 4 4 4 4 4 4 4 4 4 4 4 4 4 4 4 4 4 4	11
Atting: (3rd in A.L.) AVER en en sison tite y swell mino art at tit ter ter ter ter ter ter ter ter ter te	10 7 102 60 AVG 288 229 220 255 143 000 1000 197 299 195 000 261 200 265 200 200 200 200 200 200 200 200 200 20	2.14 62 3.14 162 BG AB 101 319 70 168 115 3944 115 3954 115 3955 115 3954 117 395 63 35 6 5 11 35 78 35 78 37 18 30 396 47 118 30 396 47 118 31 39 431 3 55 18 3 57 3 57	0 3 6 TWINS R 34 3 30 9 4 0 1 1 5 1 5 2 89 16 0 11 3 5 33 10 1 5 2 0 99 19 0 19 0 0 0 0 0 0 0 0 0 0 5 1	D 0 1 2 12 15 16 16 16 16 16 16 16 16 16 16 16 16 16	14 80.1	#R 55 8 4 0 0 0 0 0 0 0 0 0 0 0 0 0 0 0 0 0 0	25 600 881 30 30 19 34 34 37 10 10 10 10 10 10 10 10 10 10 10 10 10	19 508 88 26 30 43 0 0 1 1 0 3 3 3 5 0 0 1 1 0 0 4 3 0 0 0 1 0 0 4 4 0 0 0 0 0 0 0 0 0 0 0 0 0	4 4 4 4 4 4 4 4 4 4 4 4 4 4 4 4 4 4 4	11
titing: (3rd in A.L.) AVER en en sisn ttey swell mino rik ant ii at at eller elberew postein sss sss trift rift richer trewald on sssek va u u u u u u u u u u u u u u u u u u	10 7 102 60 NG	2.14 62 3.14 162 B	0 3 R R 34 7 34 3 30 9 4 0 1 5 1 5 2 8 12 2 89 16 0 0 11 3 2 55 2 0 99 19 0 0 0 0 0 0 0 0 0 0 0 0 0 0 0 0 0 0 0	0 0 0 1 1 1 1 1 1 1	14 80.1	#R 55 8 4 0 0 0 0 0 0 0 0 0 0 0 0 0 0 0 0 0 0	25 600 881 881 10 10 10 10 10 10 10 10 10 10 10 10 10	19 508 88 26 30 43 40 0 1 0 3 3 3 5 0 0 0 7 4 4 5 8 0 0 0 0 7 7 7 0 0 0 0 0 0 0 0 0 0 0 0 0	4 4 4 4 4 4 4 4 4 4 4 4 4 4 4 4 4 4 4	11 13 1 1 1 1 1 1 1 1 1 1 1 1 1 1 1 1 1
itting: (3rd in A.L.) AVER en en sisn ttey swell mino rik tity swell mino rik tity swell si tit tit tit tit tit tit tit tit tit	10 7 102 60 AVG 238 220 255 143 000 1,000 219 229 195 000 221 103 251 200 260 252 200 000 216 220 220 220 220 220 220 220 220 220 22	2.14 62 3.14 162 B	0 3 R R 34 7 34 3 30 9 4 0 1 1 5 1 5 2 0 89 16 0 11 5 2 0 99 19 0 0 1 0 0 0 0 0 0 0 0 0 0 0 0 0 0 0 0 0	0 0 1 1 1 1 1 1 1 1	14 80.1	#R 55 8 4 0 0 0 0 0 0 0 0 0 0 0 0 0 0 0 0 0 0	25 600 881 30 30 19 19 34 34 34 31 10 10 10 10 10 11 10 0 0 1 1 10 0 0 0 0 0 0 0 0 0 0 0 0 0 0 0 0 0 0 0	19 508 8B 26 30 43 0 0 10 3 3 3 5 6 0 7 7 4 4 5 8 0 7 7 0 0 7 7 4 4 6 6 7 7 8 8 9 9 9 9 9 9 9 9 9 9 9 9 9	4 4 4 4 4 4 4 4 4 4 4 4 4 4 4 4 4 4 4	11

				1966	TWI	VS ST	ATIST	ICS							
tching: (2nd in A.L.)															
PLAYER	W	- 1	ERA	G	GS	CG	SHO	SV	IP.	H	R	ER	HR	BB	SC
Boswell	12	- 5	3.14	28	21	8	1	0	169.1	120	66	59	19	65	173
Cimino	2	5	2.91	35	0	0	0	3	64.2	53	27	21	4	30	57
Grant	13	13	3.25	35	35	10	3	0	249.0	248	104	90	23	49	110
Kaat	25	13	2.74	41	41	19	3	0	304.2	271	114	93	29	55	205
Keller	0	0	5.40	2	0	0	0	0	5.1	7	4	3	1	1	1
Klippstein	1	1	3.38	26	0	0	0	3	40.0	35	15	15	2	20	26
Merritt	7	14	3.38	31	18	5	1	3	144.0	112	57	54	17	33	124
Ollum	0	0	3.60	3	1	0	0	0	10.0	6	4	4	1	1	11
Pascual	8	6	4.89	21	19	2	0	0	103.0	113	63	56	9	30	56
Perry	11	7	2.54	33	25	8	1	0	184.0	149	61	52	17	53	122
Pleis	1	2	2.00	8	0	0	0	0	9.1	5	6	2	1	4	Ç
Roggenburk	1	2	6.00	12	0	. 0	0	1	12.1	- 14	8	8	4	10	3
Roland	0	0	0.00	1	0	0	0	0	2.0	0	0	0	0	0	1
Siebler	2	2	3.42	23	2	0	0	1	49.2	47	26	19	6	14	24
Worthington	6	3	2.47	65	0	0	0	- 11	91.1	66	26	25	6	27	93
TOTALS	89	73	3.13	162	U.S.(18)	52	- 11	22	1438.2	1246	581	501	139	392	1015

			1967	' TWI	NS ST	ATISTI	CS							
Batting: (4th in A.L.)	HESSELL R	-0 JJ		o eta				3-11						
LAYER	AVG	G	AB	R	H	TB	2B	3B	HR	RBI	BB	SO	SB	GE
llison	.258	153	496	73	128	233	21	6	24	75	74	114	6	1.6
attey	.165	48 10 44	109	6	18	23	3	1	0	8	13	24	0	
lond	.313	10	16	4	5	9	00001	0	1	5	3	1	0	
oswell	.219	44	73	12	16 150	23 210	2	1	1	3	1	26	0	
arew	.292	137	514	66	150	210	22	7	8	51	37	91	5	
hance	.033	41 20	92 60	2	3	3 21	0	0	0	0	7	58 9	0	
lark	.167	20	60	7	10	21	3	1	2	11	4	9	0	
rant	.179	27	28	6	5	5	0	- 0	0	2	- 1	2	0	
ardy	.375	11	8	1	3	6	0	0	1	2	1	1	0	
ernandez	.143	29 16 45	28	1	4	4	0	0	0	3	0	6	0	
quierdo	.269	16	26	4	7	9	2	0	0	2	1	2	0	
aat	.172	45	26 99	7	17	9 25	<u>2</u>	1	1	4	7	2 26	0	
ellv	.000	8	1	1	0	0	0	0	0	0	0	1	0	
illebrew	.269	163	547	105	0 147	305	24	1	- 44	113	131	111	1	
ine	.000	54	5	0	0	0	0	0	44 0	0	0	3	0	
DSCO	.143	9 32 37	28 31 74	4	4	5	1	0		4	2	4	0	
ostro	.323	32	31	4	10 10	10	0	0	0 0	2	3	2	0	
lerritt	.135	37	74	4	10	10 13 0	3	0	0	2	7	33	0	
lelson		1	0	0	0	0	0	0	0	0	0	0	0	
ettles	.333	3	3	0	1	2	1	0	0	0	0	0	0	
ixon	.235	74	170	16	40	51	6	1		22	18	29	0	
liva	.289	146	557	76	161	51 258	34	6	17	22 83	44	29 61	11	
llum	.200		5	0	1	1	0	0	0	0	0	1	0	
erry	.190	39	42		8	12	·······	0	·····j···	7		6	0	
luilici	.105	21 39 23	19	2	2	12		0	0	0	3	4	0	
eese	.248	95	101	13	25	42	5	0	4	20	8	17	- 0	
oland	.000	95 25	3	0	0	0	0	0		0			0	
ollins	.245	109	339	31	83	116	11	2	0	39	27	58	· · · · · ·	
iebler		2	0	0	0	0	0 32	0	0	0	0	0	0	
ovar	.267	164	649	98	173	237	32	7	6	47	46	0 51	19	
hlaender	.258	133	415	41	107	158	19	7	6	49	46 13	45	4	
aldespino	.165	99	97	41 9 63	16		19 2 16	0	1	3	5	45 22	3	
ersalles	.200	99 160	581	63	116	21 164	16	7	6	50	33	113	5	
Vorthington	.000	59	8	0	0	0	0	0	0	0		5	0	
immerman	.167	104	234	13	39	45	3	0	1	12	22	49	0	
OTALS	.240	164	5458	671	1309	2014	216	48	131	619	512	976	55	- 1

PLAYER	W	1	ERA	G	GS	CG	SHO	SV	IP	H	R	ER	HR	BB	SC
Boswell	14	12	3.27	37	32	11	3	0	222.2	162	84	81	14	107	204
Chance	20	14	2.73	41	39	18	5	1	283.2	244	109	86	17	68	220
Grant	5	6	4.74	27	14	2	0	0	95.1	121	56	50	10	17	50
Kaat	16	13	3.05	42	38	13	2	0	263.1	269	110	89	21	42	211
Kline	7	1	3.75	54	0	0	0	5	71.2	71	33	30	10	15	36
Merritt	13	7	2.53	37	28	11	4	0	227.2	196	72	64	21	30	16
Nelson	0	0	54.00	1	0	0	0	0	0.1	3	2	2	1	0	355
Ollom	0	1	5.40	21	2	0	0	0	35.0	33	24	21	4	11	1
Perry	8	7	3.02	37	11	3	2	0	130.2	123	51	44	8	50	94
Roland	0	1	3.00	25	0	0	0	2	35.2	33	12	12	3	17	1
Siebler	0	0	3.00	2	0	0	0	0	3.0	4	1	1	0	1	
Worthington	8	9	2.84	59	0	0	0	16	92.0	77	36	29	6	38	8
TOTALS	91	71	3.14	164	16,00	58	18	24	1461.0	1336	590	509	115	396	1089

Batting: (2nd in A.L.) PLAYER	AVG	G	AB	R	н	TB	2B	3B	HR	RBI	BB	SO	SB	GDI
Allison	.247	145	469	63	116	214	16	8	22	52	52	98	9	1
Boswell	.233	37	60	9	14	22	3	1	1	4	2	24	0	
Carew	.273	127	461	46	126	160	27	2	1	42	26	71	12	1
hance	.054	43	93	0	5	5	0	0	0	3	3	63	0	
lark	.185	104	227	14	42	52	5	1	1	13	16	44	3	
all	.000	11	9	2	0	0	0	0	0	0	0	0	0	
lernandez	.176	83	199	13	35	44	3	0	2	17	9	52	5	
lolt	.208	70	106	9	22	26	2	1	0	8	4	20	0	Seatt 5
aat	.156	36	77	7	12	15	3	0	0	5	2	18	0	
eller	.000	8	. 1	0	0	0	0	0	0	0	0	- 1	0	A THE
elly	.114	12	35	2	4	9	2	0	1	2	3	10	0	
lillebrew	.210	100	295	40	62	124	7	2	17	40	70	70	0	- 1
lostro	.241	63	108	9	26	32	4	1	0	9	6	20	0	STO.
ook	.246	59	118	7	29	33	4	0	0	9	20	24	0	
Merritt	.141	38	71	1	10	12	2	0	0	1	5	22	0	
Miller	.143	45	7	0	1	1	0	0	0	1	0	3	0	
Mitterwald	.206	11	34	1	7	8		0	- 0		3	8	0	30.00

			1968	TWINS	STATE	STICS_						
atting: (2nd in A.L.)					100			18.67.6		All V	357	1000
AYER	AVG	G	AB	R	H			HR	RBI	BB	SO	SB
orris	.000	3	3	1			0	0	0	0	1	0
tties iva	224	128	470			24 24		5		45	20 61	0 10
rranoski	.000	66	7		0	0 0	0	0	0	0	3	0
rry	.143	32	42	4	6	13 1	0	2	5	2	12 45	0
IIICI PSP		126	332	40	86 1	78 II 17 15	4	1 4		18	36	3
nick	.216	42	97		21		2	3	13	9	42	Ö
land		29	8	0	0	0 0	0	0	1	1	4	0
		135		14		12 5	0	b		10 46	34 57	3
ephen	.000	2	3	0	0	0 0	0			0	1	ō
var	.272	157	613	89	167 2	228 31	6	6	47	34	41	35
			488	52				7		28 0	46 5	16 0
	.111	24	45	3	5	6 1	0	0	2	3	10	0
TALS	.237	162	5373	562 13	274 18	378 207	41	105	522	445	966	98
tching. (6th in A.I.)												
	w	EDA	e	22	cc cu	n cv	ID		D	ER	HR	ВВ
swell		3.32	34	28			190.0	148	79	70	19	87
ance	16 16	2.53	43	39	15	6 0	292.0	224	96	82	15	63
II	2 1	2.40	8	4	0		29.2	27	15	8 68	16	<u>12</u> 40
THE COLOR OF THE C	5	2	4									
erritt	12 16		38	34	11	1 1	238.1	207	102	86 22	21	52 24
iller	0 3	2.75	45	0			72.1			22	1	24
orris erranoski			66	0				86	36	30	5	38
rry	8 6	2.27	32	18	3	2 1	139.0	113	37	35	8	26
pland	4 1			4				55	33	24	3	24
ephen var	0 0	0.00	2	<u>2</u>					/	6 0	0	
orthington		2.72		0	0	0 17	76.1	67	26	23	0	32
TALS	79 83	2.89	162		46 1	4 26	1433.1	1224	546	461	92	414
											305	
			1969	IWINS	SIAII	511C5						
atting: (1st in A.L.)												
AYER	AVG									BB	SO	SB
lison	.228	81			43	79 8	2	8	27	29	39 29	2
OSWell Oswandon	.170		94		16	26 2			9		29	
ardenas		160	578	67		224 24				66		5
arew	.332	123	458		152 2	214 30	4	8	56	37	96 72 19	19
		20	24	1			0		1	2	19	0
ider		21	9	3	4	6 2	0			0	2	ö
empsey	.500	5		1	3	4 1	0	0	0	1	0	0
rzenda				1	0	0 0	0	0	0	2	3	0
all III		16		<u>3</u>		0 0				4	14	······
ilt	.357	12	14	3	5	8 0	0	i	2	0	4	Ô
iat	.207	43	87	8	18	32 8	0	2		4	20	0
llebrew	.276	162	555			324 20	2			145	84	8
anuel		83	164	14			0	2		28	33	
iller	.000	48	31	0	0	0 0	0	Õ	0	1	17	Ô
itterwald	.257	69	187	18	48	71 8	0	5	13	17	47	0
orris ash			0	0		0 0	0	0		0	0	0
asn ettles		96	225	27		84 9	2	7		32	47	j
iva	.309	153	637	97	197 3	316 39				45	66	10
rranoski		75			2	2 0	. 0			2	14	0
rry ilici				19		36 3	·····		12	3 12	24 22	2
ese	.322	132	419	52	135 2	215 24	4		69	23	57	ì
enick	.245	71	139	21	34	52 3	0		17	12	32	0
seboro	.263	115	361	33	95	16 12	0	3	32	39	44	5 0
scninski Var									52	8 37	8 37	45
nlaender										44	52	15
alters		6	0	0	0	0 0	0	0	0	0	0	0
oodson					. 2					2 0	16	0
irtnington pp	.000	40	1	0			0	0		0	4 0	
TALS			5677							599	906	115
tching: (3rd in A.L.)												
AYER	w ı	ERA	G	GS	CG SH	O SV	IP	н	R	ER	HR	BB
swell	20 12	3.23	39	38	10	0 0	256.1	215	105	92	18	99 3
andon	<u>0</u> 0	3.00	3	0	0	0 0	3.1	5	3	-1		3
nance	5 4		20	15						29	6	35
ider	1 0 4 1	4.66 3.86	21 38	1	0 0	0 1 0 3	28.2 48.2	31 52	15 23	15 21	3	15 17
zenda	8 7	3.32	31	18	0 5	0 3 2 0	140.2	129	63	52	12	50
zenda all						0 1	242.1	252				76
ıll at	14 13	3.50	40	32	10		242.1	232	114	94	23	/5
ıll at Iler	14 13 5 5	3.03	40	11	1	0 3	119.1	118	42	40	9	75 32
ıll at İler orris	5 5 0 1	3.03 5.40	48	11	0	0 3 0 0	119.1 5.1	118 5	42	40 3	9 1	4
ill at Iler rranoski	5 5 0 1 9 10	3.03 5.40 2.10	48 3 75	11 1 0	1 0 0	0 3 0 0 0 31	119.1 5.1 119.2	118 5 85	42 4 32	40 3 28	9 1 4	4 52
zenda al lat Iller orris rranoski rrry	5 5 0 1 9 10 20 6 0 0	3.03 5.40 2.10 2.82 5.14	48 3 75 46 6	11 1 0 36 0	1 0 0 12 0	0 3 0 0 0 31 3 0 0 0	119.1 5.1 119.2 261.2 6.2	118 5 85 244 6	42 4 32 87 4	40 3 28 82 4	9 1 4 18	4 52 66 3
all rat iller orris rranoski rrry	5 5 0 1 9 10 20 6	3.03 5.40 2.10	48 3 75 46	11 1 0 36	1 0 0 12 0	0 3 0 0 0 31 3 0	119.1 5.1 119.2 261.2	118 5 85 244	42 4 32 87	40 3 28 82	9 1 4	4 52 66

			1970	I TWI	NS ST	ATISTI	CS							
atting: (1st in A.L.)			200	No.				Billia				Section		
LAYER	AVG	G	AB	R	н	TB	2B	3B	HR	RBI	BB	SO	SB	GI
llison	.208	47	72	15	15	23	5	0	1	7	14	20	1	550
yea	.291	94	258	34	75	137		1	16	61	28	51	3	
arber	.000	19	2	0	75 0	0	12 0 0	0	16 0 0	0	0	0	Ò	
lyleven	.140	27	2 50	2	7	7	0	0	0	1	1	25	0	1550
oswell	.160	20	25	0	4	5	1	0	0	0	0	11	0	
rye	.182	9	11	1	2	3	1	0		2	2	4	0	
ardenas	.247	160	588	67	145	220	34	4	0 11	65	42	101	2	
arew	.366	51	191	27	70	100	12	3	4	28	11	28	4	
empsey	.000		7				0		0	0				
all	.182	5 53	44	4	0	0 8	0	0	0	1		9	0	
amm	.000	10			0				0		0			
aydel	.667		3	2	2	6	······································	0	1			1	Ö	
ill	.091	4 27	22	2	2		0			0	0	6		
olt	.266	142	319	37	85	109	9	3	3	40	17	32	3	
aat	.197	56	76	17	85 15	19		Ö	······i	8	6	20		
llebrew	.271	157	527	17 96	143	19 288	20		41	113	128	20 84	0	
anuel	.188	59	64	4	12	15	0		7	7	6	17		
endoza	.188	16	16		14	3							0	
itterwald	.222	117	369	36	3 82	143	0 12	2	0 15	46	34	84	3	
	.250	4	4	30	02	143	0	2	0	40	34	04		
ash	.250	13				5								
ettles liva	.325	157	20 628	96	204	323	0 36	0	0 23	107	38	67		
	.042		020	50	204	343	30		43	107	30			
erranoski	.247	67	24	9	1							15		
erry uilici		41 111	24 97 141	19	32	31 41	4	0	1	6	15	14 16	0	
			141	19	32		5		4					
atliff	.268	69 153	149 501	19 63	40 131	66 186			5	22	15 48	51	<u>y</u>	
eese enick		153		20	41	70	15 8	5	10		48	70 29	5	
		81	179			/0	8	0		25	22	29	0	
nompson	.219	96	302	25	66	75 17 12	9	0	0	22		39	0	
ant	.406	18 24	32 46		13	1/	4	0	0	4		6		
schinski	.196	24	46	6		12	0	0	1	2	9	6	0	
war	.300	161	650	120	195	287	36	13	10	54	52	47	30	
illiams	.000	68	19 2	0	0	0	0	0	0	0	0	13 0	0	
oodson	.000	21				0				0	0			
epp DTALS	.136	43	44	3	6	6	0	0	0	0	1	31	0	-
DTALS	.262	162	5483	744	1438	2209	230	41	153	694	501	905	57	1
itching: (2nd in A.L.)														
AYER	W L	ERA	G	GS	CG	SHO	SV	IP	H	R	ER	HR	BB	

Pitching: (2nd in A.L.)															
PLAYER	W	1	ERA	G	GS	CG	SHO	SV	IP.	Н	R	ER	HR	BB	SO
Barber	0	0	4.67	18	0	0	0	2	27.1	26	14	14	1	18	14
Blyleven	10	9	3.18	27	25	5	1	0	164.0	143	66	58	17	47	135
Boswell	3	7	6.39	18	15	0	0	0	68.2	80	55	49	12	44	45
Hall	11	6	2.55	52	11	1	0	4	155.1	94	46	44	11	66	184
Hamm	0	2	5.63	10	0	0	0	0	16.1	17	10	10	3	7	3
Haydel	2	0	3.00	4	0	0	0	0	9.0	7	- 3	3	2	4	4
Kaat	14	10	3.56	45	34	4	1	0	230.1	244	110	91	26	58	120
Perranoski	7	8	2.43	67	0	0	0	34	111.0	108	38	30	7	42	55
Perry	24	12	3.03	40	40	13	4	0	278.2	258	112	94	20	57	168
Tiant	7	3	3.39	18	17	2	1	0	92.2	84	36	35	12	41	50
Williams	10	1	1.99	68	0	0	0	15	113.1	85	34	25	8	32	76
Woodson	1	2	3.77	21	0	0	0	1	30.2	29	18	13	2	19	. 22
Zepp	9	4	3.22	43	20	- 1	1	2	151.0	154	63	54	9	51	64
TOTALS	98	64	3.23	162	1861	26	12	58	1448.1	1329	605	520	130	486	940

			197	I TW	INS 51	ATISTI	CS							
Batting: (2nd in A.L.)														
PLAYER	AVG		G AB	R	H	TB	2B	3B	HR	RBI	BB	SO	SB	GE
Alyea	.177	79		13	28	38	4	. 0	2	15	24	38	1	
Barber	.000		6 5	0	0 12	0	0	. 0	0	0	0	2	0	
Blyleven	.132		8 91	3	87	13 118		0 2 0	0 5	35	48	37 50 15	0	
Braun	.254	128	8 343	51 10	87	118	12	2		35	48	50	8	
Brye	.224				24	34	1		3	11	/		3	
Campisi	.264		6 0	0	0	0	0	0	0	0	0	0	0	
Cardenas	.264	15	3 554	59	146 177	233	25	4	18	75	51	69	3	
Carew	.307	14 5	7 577	88	1//	219	16	10 0 0	2 0 0	48 2 0	45 2	81 17	6	
Corbin	.206	52	2 34	3			0	0	0	2	2	1/	0	
Dempsey	.308		6 13	2	4	5	1			0			0	
Gebhard		1	7 0	0	0	0	0	0	0	0	0	0	0	
Hall	.265	49	9 34	5	9	10	1	0	0	1		5	0	
Hamm	.273	1.	3 11	1	3	4	1	0	0	0	0	5	0	
laydel	.333	3.	1 3	0	1	1	0	0	0	0	0	1	0	
lolt	.259	120	6 340	35	88	108	- 11	3	1	29	16	28	5	
(aat	.161	54 14	4 93 7 500	61	15 127	18 232	3 19	0	0 28	5 119	2	28 16 96	2	
Gillebrew	.254	147	7 500		127	232		1	28		114	96	3	
uebber	.053	19 18	9 19 8 16	0	1		0	0	0	0	0	7	0	
Manuel	.125	18	8 16	1	2	3	1	. 0	0	1	1	8	0	
Mitterwald	.250	12: 70	5 388	38 17	97	151	13	1	13	44	39	104	3	
Vettles	.250	70	0 168	17	42	67	5	1	6	44 24 81	39 19 25	24 44	3	
Oliva	.337	120		73	164	266	30	3	22	81	25	44	- 4	
Perranoski	.000	36	6 3 0 92	0 10	0 17	0	0	0	0	0	0	1	0	
Perry	.185	4(0 92	10	17	17	0	0	0	5	7	18	0	
Powell	.161	20	0 31	7	5	8	0	0	1	2	3	12 17	0	
Ratliff	.159	2	1 44	3	7	14	1	0	2	6	4	17	0	SOUL
Reese	.219	120	0 329	40	72	116	8	3	10	39	20	35	7	
Renick	.222	30 40 20 2 120 2	7 45 1 87	4	72 10 21	15 25	2	0	3 1	8	5	14 18	0	
Roof	.241	3	1 87	6	21	25	4	0	0	6	8	18	0	
Soderholm	.156	2	1 64	9	10 0	17	4	0	1	4	10	17	0	
Strickland	.000	2	4 1	0		0	0	0	0	0	1	0	0	
'homas	.267	2. 48	3 30 8 57	4	8 15	9	1	0	0	2	4	3	0	
hompson	.263	48	8 57	10	15	17	2	0	0	7	7	12	0	
fischinski	.130		1 23	0	3	5	2	0	0	2	1	4	0	
ovar	.311	157	7 657	94	204	242	29	3	1	45	45	39	18	
Villiams	.000	46	6 10	1	0	0	0	0	0	0	1	39 8	0	
TOTALS	.260	160	0 5414	654	1406	2013	197	31	116	618	512	846	66	- 1

March				1971 T	WINS S	TATISTI	CS					4.8	
Section Sect		W L											
	yleven	16 15	2.82	38	38 17	5 0		78.1 267			21	59 4	
Section Sect	orbin ebhard	8 11 1 2			11 2 0 0	0					19 0		
1	all	4	3.32		11 0 8 1	0	9 1	29.2 104	54	48	13 7	58	
Part	aydel	4 2 13 14	4.28	31	0 0	0 4	1	40.0 33	19	19	3 16	20	
Section	iebber		5.03	18	12 0		1	68.0 73	42	38	7 2	37	
Illians	rry	17 17	4.23	40	39 8		1 2	70.0 263	135 14			102	
1972 TWINS STATISTICS	lliams	4 5	4.15	46	1 0	0	4	78.0 63	44	36	7	44	
## 18 ## 18			St. Salar		38.5				318				
anses 333 3 5 6 2 2 7 0 0 0 0 0 1 0 0 0 0 0 0 0 0 0 0 0 0 0		AVC	e					2D UD	DDI	DD	cu.	CD.	
Internation	ams	.333	3	6		2		0 0	0		. 1	0	
Section Sect	gmann	.234	56	175	11 41	54		0 3	14	25	25	, , ,	
inin	е	.241	100	253	18 61	76			12	17	38	3	
pages	bin	.082	34	49	1 4	5	21	0 0	2	2	19	12 0	
1	npsey		25	40	0 8		20 1	0 0	0	38	8	2 0	
1	Z	.103	15	29	0 3	0 3	0 0	0 0	0 1	1 2	0 17	0	
	h	.200 .000	63	3	1 0	3	1 0		Ō	0	5 0	0	
Debter Color Debter De		.444	10 24	27	6 12		1	0 1		0	16	0	
Deber	brew	.231	139	433	53 100		13 0	2 26		94	91	0	
Interest 184 64 163 12 30 39 4 1 1 8 9 37 0	ober		2	0	0 0		0	0 0		0	0	0	
les	erwald	.184	64	163	12 30	39	4	i		9	37	0	
1,	les	.204	102	235	28 48	69	5	2 4	15	32	52	4	
ick	γ	.155	35	71		12	<u>1</u>	0 0	1	3	14	0	
endorin 188 93 287, 28 54 103 10 0 13 39 19 48 3 38 25 3 0 1 1 0 0 0 2 1 2 0 0 19 20 1 2 2 0 18 2 1 2 0 19 20 1 2 2 0 18 2 1 2 0 19 20 2 1 2 2 0 19 2 1 2 2 0 19 2 1 2 2 0 19 2 1 2 2 0 19 2 2 1 2 2 0 19 2 2 1 2 2 0 19 2 2 1 2 2 0 19 2 2 1 2 2 0 19 2 2 1 2 2 0 19 2 2 1 2 2 0 19 2 2 1 2 2 0 19 2 2 1 2 2 0 19 2 2 1 2 2 0 19 2 2 1 2 2 0 19 2 2 1 2 2 0 19 2 2 1 2 2 0 19 2 2 1 2 2 0 19 2 2 1 2 2 0 19 2 2 1 2 2 0 19 2 2 1 2 2 0 19 2 2 1 2 2 0 19 2 2 1 2 2 0 19 2 2 1 2 2 1 2 1 2 1 2 1 2 1 2 1 2 1	ick	.172	55	93	10 16	30	3 2	0 4	8		25	0	
Image: Comparison 17		.205 .188	61 93	146 287	16 30 28 54		11 10	1 3 0 13				0 3	
ar		.333	25 144	3		1				34	2	0 3	
Ching: (3rd in A.L.) VER W L ERA G GS CS SHO SV IP H R ER HR BB Reven 17 17, 2,73 39, 38, 11 3 0, 287, 247, 93, 87, 22, 69 bin 8 9, 2,61 31, 19, 5, 3, 0, 161, 2, 135, 56, 47, 12, 33 bind 0 1, 8,57 13 0 0 0 1, 21, 0, 36, 29, 20, 3, 13 tz 3 3, 2,67 15, 11 2 0 1, 19, 0, 75, 30, 27, 5, 26 nger A 6 6, 300 63 0 0 0 0 1, 9, 10, 75, 30, 27, 5, 26 nger A 6 6, 300 63 0 0 0 0 1, 9, 10, 75, 30, 27, 5, 26 nger A 6 6, 300 63 0 0 0 0 1, 19, 0, 75, 30, 27, 5, 26 nger A 6 6, 300 63 0 0 0 0 1, 19, 0, 75, 30, 27, 5, 26 nger A 6 6, 300 63 0 0 0 0 1, 19, 0, 75, 30, 27, 5, 26 nger A 6 6, 300 63 0 0 0 0 1, 19, 0, 75, 30, 27, 5, 26 nger A 6 6, 300 63 0 0 0 0 1, 19, 0, 75, 30, 27, 5, 26 nger A 6 6, 300 63 0 0 0 0 1, 19, 0, 75, 30, 27, 5, 26 nger A 7 2, 244 10 0 2, 207 15, 15, 5 0 0 0 1, 31, 1, 94, 36, 26, 6, 20 coche 5 7, 2, 244 62 0 0 0 0 10, 95, 1, 22, 33, 30, 0, 33, 39 biber 0 0 0, 2, 0 0 0 0, 2, 3, 11, 4, 10, 1, 14 y y 13, 16, 3, 34, 33, 35, 5, 2, 0, 21, 72, 191 yy 3, 3, 16, 3, 34, 33, 35, 5, 2, 0, 21, 72, 191 yy 3, 3, 16, 3, 34, 33, 35, 5, 2, 0, 21, 72, 191 yy 3, 3, 16, 3, 34, 33, 35, 5, 2, 0, 21, 72, 191 yy 3, 3, 14, 22, 50 0 0 0, 3, 3, 6, 0, 28, 16, 10, 7, 194 sideon 11 September 19-October 3, 1980 TWINS WINNING STREAKS OPPOSITION Kansas City, 2, Baltimore 3, Cleveland 7, New York 3 Chicago 3, Texas 5, Kansas City 4 Cleveland 1, Boston 3, Chicago 3, Washington 3 Oakland 5, Seattle 3, Detroit 3 Houston 1, Chicago 3, Baltimore 1, Soltroit 3 Baltimore 1, Detroit 4, Washington 3 Baltimore 1, Detroit 4, Washington 3 Baltimore 1, Detroit 4, Washington 3 Baltimore 1, Detroit 4, Washington 3 Baltimore 1, Detroit 4, Washington 3 Baltimore 1, Detroit 4, Washington 3 Baltimore 1, Detroit 4, Washington 3 Baltimore 1, Detroit 4, Washington 3 Baltimore 1, Detroit 4, Washington 3 Baltimore 1, Detroit 4, Washington 3 Baltimore 1, Detroit 4, Washington 3 Baltimore 1, Detroit 4, Washington 3 Baltimore 1, Detroit 4, Washington 3 Baltimore 1, Detroit 4, Wa	ar	.265	141	548	86 145		20	6 2	31	39	39	21	
VER	ALS				537 1277	1800		31 93	506	478	905	53	H
bin	YER												
2. 3 3 2.67 15 11 2 0 1 91.0 75 30 27 5 26 neger 4 6 3.00 63 0 0 0 19 89.2 83 42 30 7 28 1 1 0 0 2 207 15 15 5 0 0 133 194 36 26 6 20 20 20 1 1 1 1 1 1 1 1 1 1 1 1 1 1 1	bin	8 9	2.61	31	19 5	3	0 1	61.2 135	56	47	12	53	
Total Content Total Conten	Z		2.67	15	11 2	0	1	91.0 75	30	27	5 7	26	
Deber 0	t	10 2	2.07	15	15 5		0 1	13.1 94	36	26	6	20	
Name	bber	0 0	0.00	2	0 0	0	0	2.1 3	0	0	0	2	
ALS 14 14 271 36 36 9 3 0 2512 193 93 76 19 101	ry	13 16	3.34	35	35 5	0 2	0 2	17.2 191	93	81	1 14	60	
### TWINS WINNING STREAKS GAMES	dson	14 14	2.71	36	36 9	<u>0</u>	0 2	51.2 193	93	76		101	
Composition Composition	ALS	11 11	2.84			1000.50	0.5	99.1 1188	535	441	105	444	0
12	GAMES			I WIND	OPPOSITION			17 Nau Vaal					ă
11		September 19-October	3, 1980		Chicago 3, Te	exas 5, Kans	sas City 4	17, New Tork					
10 May 19-30, 1963 Cleveland 1, Boston 3, Chicago 3, Washington 3 10 April 21-May 1, 1955 Oakland 5, Seattle 2, Detroit 2 10 June 17-27, 2008 Washington 3, Arizona 3, San Diego 3, Milwaukee 1 10 June 17-27, 2008 Washington 3, Arizona 3, San Diego 3, Milwaukee 1 10 June 19-20, 1965 Kansas City 3, Boston 4, New York 2 10 July 10-17, 1969 Kansas City 1, Seattle 4, Chicago 4 10 September 7-16, 2004 Baltimore 2, Detroit 4, Chicago 3 10 June 28-July 5, 1963 Baltimore 1, Detroit 4, Washington 3 10 June 28-July 5, 1967 Boston 1, Washington 3, New York 4 10 July 28-August 2, 1976 Chicago 4, Kansas City 2, Seattle 2 10 July 28-August 2, 1976 Texas 3, Oakland 5 10 July 29-1978 Chicago 1, Milwaukee 3, Oakland 4 10 July 14-21, 2006 Baltimore 1, Boston 3, Pittsburgh 3, Houston 1 10 July 14-21, 2006 Cleveland 3, Tampa Bay 4, Cleveland 1		June 22-July 3, 2006	3		Houston 1, Ch	nicago-NL 3,	Los Angeles-	NL 3, Milwauk	ee 3, Kansa	as City 1			
10					Cleveland 1,	Boston 3, C	hicago 3, Wa	shington 3					
9 July 10-17, 1969 Kansas City 1, Seattle 4, Chicago 4 99 September 7-16, 2004 Baltimore 2, Detroit 4, Chicago 3 8 June 24-July 2, 1963 Baltimore 1, Detroit 4, Washington 3 8 June 28-July 5, 1967 Boston 1, Washington 3, New York 4 8 April 26-May 4, 1969 Chicago 4, Kansas City 2, Seattle 2 8 July 28-August 2, 1976 Texas 3, Oakland 5 8 July 29, 1978 Chicago 1, Milwaukee 3, Oakland 4 8 May 22-29, 1988 Texas 2, Kansas City 3, Detroit 3 8 June 11-20, 2006 Baltimore 1, Boston 3, Pittsburgh 3, Houston 1 8 July 14-21, 2006 Cleveland 3, Tampa Bay 4, Cleveland 1	10	June 17-27, 2008			Washington Kansas City	3, Arizona 3 3. Boston 4.	, San Diego 3 New York 2	, Milwaukee	l				
8 June 24-July 2, 1963 Baltimore 1, Detroit 4, Washington 3 8 June 28-July 5, 1967 Boston 1, Washington 3, New York 4 8 April 26-May 4, 1969 Chicago 4, Kansas City 2, Seattle 2 8 July 28-August 2, 1976 Texas 3, Oakland 5 8 July 29-, 1978 Chicago 1, Milwaukee 3, Oakland 4 8 May 22-29, 1988 Texas 2, Kansas City 3, Detroit 3 8 June 11-20, 2006 Baltimore 1, Boston 3, Pittsburgh 3, Houston 1 8 July 14-21, 2006 Cleveland 3, Tampa Bay 4, Cleveland 1	9	July 10-17, 1969			Kansas City	1, Seattle 4,	Chicago 4						
8 July 28-August 2, 1976 Texas 3, Oakland 5 8 July 2-9, 1978 Chicago 1, Milwaukee 3, Oakland 4 8 May 22-29, 1988 Texas 2, Kansas City 3, Detroit 3 8 June 11-20, 2006 Baltimore 1, Boston 3, Pittsburgh 3, Houston 1 8 July 14-21, 2006 Cleveland 3, Tampa Bay 4, Cleveland 1	8	June 24-July 2, 1963			Baltimore 1,	Detroit 4, W	lashington 3						
8 July 28-August 2, 1976 Texas 3, Oakland 5 8 July 2-9, 1978 Chicago 1, Milwaukee 3, Oakland 4 8 May 22-29, 1988 Texas 2, Kansas City 3, Detroit 3 8 June 11-20, 20006 Baltimore 1, Boston 3, Pittsburgh 3, Houston 1 8 July 14-21, 2006 Cleveland 3, Tampa Bay 4, Cleveland 1	8	June 28-July 5, 1967 April 26-May 4, 1969			Boston 1, Wa Chicago 4, K	shington 3, ansas City 2	New York 4 2, Seattle 2						
8 May 22-29, 1988 Texas 2, Kansas City 3, Detroit 3 8 June 11-20, 2006 Baltimore 1, Boston 3, Pittsburgh 3, Houston 1 8 July 14-21, 2006 Cleveland 3, Tampa Bay 4, Cleveland 1	8	July 28-August 2, 1976 July 2-9, 1978			lexas 3. Uak	and 5							
8 July 14-21, 2006 Cleveland 3, Tampa Bay 4, Cleveland 1	8	May 22-29, 1988			Texas 2. Kan:	sas City 3. [Detroit 3	Joueton 1					
	8	July 14-21, 2006			Cleveland 3,	Tampa Bay	4, Cleveland	1					
8 July 24-August 1, 2010 Baltimore 2, Kansas City 3, Seattle 3 8 June 11-21, 2011 Texas 2, Chicago 2, San Diego 3, San Francisco 1 7 8x, last June 9-15, 1994 Chicago 4, Boston 3	8	June 11-21, 2011			Texas 2, Chic	ago 2, San	Diego 3, San	Francisco 1					

		1973	3 TWINS S	TATISTIC	S				
Batting: (1st in Majors) PLAYER	AVG	G AB	R H	TB	2B 3B	HR	RBI	BB SO	SB GDP
dams	.212	55 66	21 14	25	2B 3B 2 0	3 3		17 18	2 2
orgmann	.265	12 34 115 361	7 9 46 102	11 158		0	9		
orgmann raun					2 0 28 5	6	9 42	74 48	0 0 4 9
rye	.263	92 278	39 73	110	9 5	6	33	35 43	3 4
arew arwin	.350 .252	149 580 145 560	98 203 69 141	273 219	30 11 20 2	6	62 90	62 55 46 137	41 16 5 22
isle	.272	143 545	88 148	230	25 6	15		64 128	11 13
olt	.297	132 441	52 131	195	25 3	11		29 43	0 12
aat illebrew		2 0	1 0	0	0 0	0	0	0 0	0 0
illebrew	.242	69 248	29 60	86	9 1	5		41 59	0 10
usick is	.250 .245	15 48 103 253	4 12 37 62	14 102		0	<u>4</u> 25	7 9 28 66	0 0 0 13
litterwald	.259	125 432	50 112	175	15 0	16	64	39 111	3 10
onzon	.224	39 76 146 571	10 17	20 234	1 1	0	4 92	11 9	10 2 13
liva	.291	146 571	63 166		20 0	16		45 44	2 13
eese	.174	22 23	7 4	10			3.	6 6	0 0
oof oderholm	.197 .297	47 117 35 111	10 23 22 33	32 47	4		15	13 27 21 16	0 4
errell	.265	124 438	43 116	138	15 2	i		21 56	13 4
hompson Valton	.225	99 347	29 78	98	13 2	11	36	16 41	1 11
/alton	.177		13 17	32	1 1	4	8	17 28	0 3
OTALS	.270	162 5625	738 1521	2209	240 44	120	688 5	954	87 150
itching: (6th in A.L.)									
LAYER	1 0	ERA G 2.74 14	GS CG 0 0	SHO 0	SV IP 0 23.1	H 13	R 7	ER HR 7 1	BB SO 19 13
lbury ane	0 5	4.95 23	6 0	0	2 60.1	62	40	33 5	30 42
lyleven	20 17	2.52 40	40 25	9	0 325.0	296	109	91 16	67 258
ampbell	3 3	3.11 28	2 0	0	7 51.2	44	20	18 5	20 42
orbin ecker	8 5 10 10	3.04 51 4.19 29	7 1	0	14 148.1	124	58	50 7	60 83 88 109
ecker	10 10 3 2	4.19 29 4.33 10	24 6	3	0 170.1	167 54	87 26	79 12 25 2	
fe oltz	6 4	4.33 10 5.27 32	7 1 10 1	0	0 51.2 1 106.1	138		25 2 62 11	
onz ands	7 10	3.49 39	15 3	1	2 142.0	138	69	55 14	32 65 41 78
aat	11 12	4.40 29	28 7	2	0 181.2	206	101	89 26	39 93
anders trickland	2 4	6.13 27	0 0	0	8 44.1 0 5.1	53	31	30 4	21 19
trickland loodoon	0 1 10 8	12.60 7 3.96 23	23 4	0	0 5.1 0 141.1	137	8 68	7 0 62 12	5 6 68 53
Voodson OTALS	81 81	3.77 162	23 4	18	34 1451.2	1443		i08 115	519 879
							ANT		
		197	TWINS S	TATISTIC	S				
Batting: (2nd in A.L.)					en Aire				
LAYER	AVG	G AB	R H	TB	2B 3B	HR		BB SO	SB GDP
orgmann	.252 .219	128 345	33 87 5 14	106	8 1	3	45	39 44	2 9
Bourque	.219	23 64 129 453	5 14 53 127	19 165	2 0 12 1	1	8	7 11 56 51	2 9 0 2 4 6 1 12 0 0 38 17
raun	.283	129 453 135 488	53 127	178	32 1	8		22 59	1 12
rye urgmeier		1 0	0 0	0	0 0		0	0 0	0 0
arew	.364	153 599	86 218	267	30 5	3	55	74 49	38 17
arwin	.264	152 575 24 57	67 152	254	13 7	25	94	37 127	1 12 3 0 2 2
errer	.281	24 57 82 168	12 16	20	0 2	0	0	8 6 12 16	3 0
omez isle	.208 .286	82 168 143 510	18 35 68 146	36 237	20 7	0 19	79	12 16 48 112	12 14
olt	.254	79 197	24 50	61	11 0	19	16	14 16	0 6
undley	.193	32 88	2 17	19	2 0	ŏ	3	4 12	0 4 0 12
llehrew	.222	122 333	28 74	120	7 0	13	54	45 61	0 12
usick	.239	76 201	36 48	81	7	8	26	35 36	0 5
S	.195 .285	24 41 127 459	5 8		0 0	0	57	5 12	0 2 0 14
liva oof	.196	44 97	43 131 10 19	26	16 2 1 0	13	57 13	27 31 6 24	0 14
oderholm	.276	141 464	63 128	182	18 3	10		48 68	7 14
errell	.245	116 229 97 264	43 56	72	4 6	0	19	11 27	3 6 1 15
nompson	.250			86	6 1	4			
DTALS	.272	163 5632	673 1530	2127	190 37	111	632 5	20 791	74 159
							18.3	2 = 10	
		TO SHE THE							
LAYER	W L	ERA G 4.12 32	GS CG 22 4	SHO 1	SV IP 0 164.0	H 159		ER HR 75 19	80 85
LAYER Ibury Iyleven		4.12 32 2.66 37		SHO 1 3		159 244	83 99		80 85 77 249
LAYER Ibury Iyleven	8 9	4.12 32 2.66 37 4.50 50	22 4 37 19 0 0	1 3 0	0 164.0 0 281.0 4 91.2	159 244 92	83 99 46	75 19 83 14 46 7	80 85 77 249 26 34
LAYER Ibury lyleven urgmeier utler	8 9	4.12 32 2.66 37 4.50 50 4.09 26	22 4 37 19 0 0 12 2	1 3 0 0	0 164.0 0 281.0 4 91.2 1 98.2	159 244 92 91	83 99 46 47	75 19 83 14 46 7 45 9	80 85 77 249 26 34 56 79
LAYER Ibury Iyleven urgmeier utler ampbell	8 9 17 17 5 3 4 6 8 7	4.12 32 2.66 37 4.50 50 4.09 26 2.63 63	22 4 37 19 0 0 12 2 0 0	1 3 0 0 0	0 164.0 0 281.0 4 91.2 1 98.2 19 120.1	159 244 92 91 109	83 99 46 47 37	75 19 83 14 46 7 45 9 35 4	80 85 77 249 26 34 56 79 55 89
LAYER bury lyleven urgmeier utler ampbell orbin	8 9 17 17 5 3 4 6 8 7 7 6	4.12 32 2.66 37 4.50 50 4.09 26 2.63 63	22 4 37 19 0 0 12 2 0 0 15 1	1 3 0 0	0 164.0 0 281.0 4 91.2 1 98.2 19 120.1 0 112.1	159 244 92 91 109 133	83 99 46 47 37	75 19 83 14 46 7 45 9 35 4 66 8	80 85 77 249 26 34 56 79 55 89
Pitching: (6th in A.L.) LAYER Jubury Jubyeen Jugmeier Juttler Jumpbell orbin ecker Tite	8 9 17 17 5 3 4 6 8 7	4.12 32 2.66 37 4.50 50 4.09 26 2.63 63	22 4 37 19 0 0 12 2 0 0	1 3 0 0 0	0 164.0 0 281.0 4 91.2 1 98.2 19 120.1	159 244 92 91 109	83 99 46 47 37	75 19 83 14 46 7 45 9 35 4	80 85 77 249 26 34 56 79 55 89



24 10 2

3.26 4.46 5.40

0.00

3.64

163

Burgmeier Butler Campbell Corbin Decker Fife Goltz Hands Hughes Johnson Woodson

TOTALS

91.2 98.2 120.1 112.1 248.2 4.2 174.1 115.1

7.0

1455.1

1436

669

...that Kirby Puckett became the ninth player in major league history to go 4-for-4 in his first big league nine-inning game on May 8, 1984 at California.

			1975 TW	NS ST	ATISTI	CS							
atting: (2nd in A.L.) AYER	AVG	G	AB R		ТВ	2B	3B	HR	RBI	BB	SO	SB	
oury	.000	1	1 0	0	0	0	0	0	0	0	1	0	
rgmann	.207 .282	125	352 34	73 104	98 135	15	2	2	33	47 28	59 42	0	
stock		98	369 52		135	21	5	0	29	28	42	2	
aun	.302	136	453 70	137	194	18	3	11	45	66	55	0	
ggs	.231	87	264 44	61	95	9	2	7	39	60	41	6	
/e,	.252	86	246 41	62	104	13		9	34	21	37	2	
rgmeier	.000		0 0	0	0	0			0	0	0		
mpbell rew		143	1 0 535 89	0 192	0 266			0	0 80	0 64	40		
rwin	.219	48	169 26	37	58	44		5	18	18	44	2	• • • •
rrer	.247	32	81 14	20	25	3	1	0		3	ii	3	••••
rd	.280	130	440 72	20 123	191	21	î	15	2 59	30	79	6	
mez	.139	89	440 72 72 7	10	10	0	0	0	5	4	12	0	
sle	.314	80	255 37	80	126	9	2	11	51		39 22	17	
ly	.181	49	127 11	23 37	31	5	0	1	11	27 15	22	0	
sick	.237	57	156 14	37	63	8	0	6	27	21	23 5	0	
ndstedt	.107	18	28 2 125 8	3	3	0	0	0	1	4	5	. 0	
Kay	.256	33	125 8	32	44	4	1	2	16	6	14	1	
va	.270	131	455 46	123	172	10	0	13	58	41	45 7	0	
epping	.135	. 14	37 0 126 18	5	6	1	0	0	1	5	7	0	
of	.302	63	126 18		61	2	0	/	21	9	28	0	
derholm	.286	117	419 62	120	174	1/	2	I	58	53	66	3	
rell ompson	.286 .270	108 112	385 48 355 25	110	133 126	16			36 37	19 18	27 30	4	
ompson Iton		42	355 25 63 4	96 11	16	11	2		3/	10	18	0	
TALS	.271	159	5514 724	1497	2131	215	28	121	669	563	746	81	H
Inte	.211	100	124	1401	2131	210	20	121	000	303	740	01	
ching: (10th in A.L.)													
	,,,,,,,,,,,,,,,,,,,,,,,,,,,,,,,,,,,,,,,	ro.	. 3	-	CHO	CV				ro.	lin.	pp	
AYER	W L	ERA	G GS	CG	SHO	SV	IP 105.0	H 115	R	ER	HR	BB	
ury	67	4.53	32 15	2	0	1	135.0	115	82	68	16	97	
ne Iouan		2.89	4 4	0		0	28.1	28	11	92		15	
leven	15 10 5 8	3.00	35 35	20 0	3	0	275.2	219		92	24	84	
gmeier ler	5 8	3.08 5.93	46 0 23 8		0	11	75.2 81.2	76 100	32 61	26 54	7 12	23 35	
npbell	J4	3.79	47 7		1	0	121.0	119	58	51	13	46	
npoen bin	4 0 5 7	5.10	18 11	2	1	0	89.2	105	59	51	13	38	
cker		8.65	10 7				26.1	25	25	51 25 99	3	36	
tz	14 14	3.67	32 32	15	1	0	243.0	235	112	99	18	36 72	
ghes	16 14	3.82	37 34	12	2	0	249.2	241	119	106	17	127	
INSON	1 2	4.15	18 0		ō	3	38.2	40	23	18	4	21	••••
zik	0 4	8.10	5 3	0	0	0	19.2	28	23 20	18	5	10	
ey	1 3	6.00	15 3	1	0	2	38.2	50	30	26	4	13	
TALS	76 83	4.05	159	57	1	22	1423.0	1381	736	640	137	617	33
			1070 TW	MP P	d hallohar	-0							
			1976 TW	N5 5	ATT5 I II	.5							
etting: (1st in A.L.)		1 1 100	TOTAL STATE	2.333		- 40	mr X		45 22	2007	31,110	- 9.0	38
AYER	AVG	G	AR D	н	тр	2B	3B	HR	RBI	ВВ	SO	SB	
			AB R		TB								÷
ne	.246	1	0 0 65 10	0 16	0 22	0	0	0	0	0 19	0	0	
gmann	.246	128	474		204	3	0		6		/	12	
stock aun	.323	128	474 75 417 73	153 120	147	21 12	9	4	60 61	67	37 43	12	
1011 10		87	258 33	68	85	11			23	67	31	12	
rew	.331	156	605 97	200	280	29	12	4	90	67	52	49	
bbage	.260	104	342 40	89	127	19	5	3	49	42	37	1	
obage	.267	145	514 87	137	235	24	7	20	86	36	118	17	
tz		i	0 0	0	0	0	0	0	0	0	0	0	••••
mez	.193	38	57 5	11	0 12	ĭ	0	0	3	3	3	ĭ	••••
le	.272	155	581 81	158	229	19	5	14	96	56	93	31	
ick	.259	109	266 33		115	13	0	- 11	36	35	44 27	5	
Kay	.203	45	138 8	69 28	30 32	2	0	0	8 16	9	27	1	
<i>l</i> a	.211	67	123 3	26	32		0	1	16	2	13	0	
ndall	.267	153	475 55	127	156	18	4	1	34	28	38	3	
of		18		10	13	3	0	0	4	2	6 79	0	
alley	.271	103	384 46	104	132	16	3	2	36	47	79	0	
rell	.246	89	171 29 124 9 534 58	42	47 33	3	1	0	8	9	15	11	
******************************	.234	34	124 9	29		4	0	0	6	3	8	1	
mpson	.260	149	534 58	139	194	21	2	10	69	79	63	0	0.
mpson negar	AC 1	162	5574 743	1526	2093	222	51	81	691	550	714	146	
ompson negar	.274												
mpson negar ALS	.274				The second		8 18		100 50	181	787		
impson negar FALS ching: (10th in A.L.)	.274			9.9	SHO	SV	IP .	H	R	ER	HR	BB	
mpson legar ALS ching: (10th in A.L.) IYER	.274 W L	ERA	G GS	- ou	0	0	50.1	51	22	20	0	24	
mpson legar 'ALS ching: (10th in A.L.) LYER ury	.274 W L 3 1	3.60		0									
mpson negar iALS cching: (10th in A.L.) AYER ury ne	274 W L 3 1. 4 7	3.60		0 1	0	0	79.1	92	52	45	6	39	
mpson egar ALS ching: (10th in A.L.) yyer ury	.274 W L 3 1 4 7 4 5	3.60 5.13 3.13	23 0 14 15 12 12	1 4	0 0		79.1 95.1	92	52 39	45 33	6 3	35	
vinpson legar iALS ICChing: (10th in A.L.) LYER VIY. Ie leven gmeier	W L 3 1. 4 7. 4 5. 8 1	3.60 5.13 3.13 2.50	23 0 14 15 12 12 57 0	1 4 0	0 0 0	0 0 1	79.1 95.1 115.1	92 101 95	52 39 36	32	3 11	35 29	
unpson negar ALS cching: (10th in A.L.) AYER ury ne leven gmeier mpbeli	W L 3 1 4 7 4 5 8 1 17 5	3.60 5.13 3.13 2.50	23 0 14 15 12 12 57 0	1 4 0 0	0 0 0 0	0 0 1 20	79.1 95.1 115.1 167.2	92 101 95 145	52 39 36 63	32 56	6 3 11 9	35 29 62	
mpson jegar ALS ching: (10th in A.L.) ver ury le le even gmeler npbeli ker	W L 3 1 4 7 4 5 8 1 17 5	3.60 5.13 3.13 2.50 3.00 5.28	23 0 14 15 12 12 57 0	1 4 0 0	0 0 0 0 0	0 0 1 20 0	79.1 95.1 115.1 167.2 58.0	92 101 95 145 60	52 39 36 63 37	32 56 34	3 11 9 3	35 29 62 51	
impson negar ALS ching: (10th in A.L.) VYER ury ne leven gmeler mpbel ker tz	W L 3 1 4 7 4 5 8 1 17 5 2 7 14 14	3.60 5.13 3.13 2.50 3.00 5.28 3.36	23 0 14 15 12 12 57 0 78 0 13 12 36 35	1 4 0 0 0	0 0 0 0 0 0 4	0 0 1 20 0	79.1 95.1 115.1 167.2 58.0 249.1	92 101 95 145 60 239	52 39 36 63 37 113	32 56 34 93	3 11 9 3	35 29 62 51 91	
mipson negar (ALS cching: (10th in A.L.) VER ury 19 19 19 19 19 19 19 19 19 19 19 19 19	W L 3 1 1 4 7 4 5 8 1 17 5 2 7 14 14 9 14	3.60 5.13 3.13 2.50 3.00 5.28 3.36 4.98	23 0 14 15 12 12 57 0 78 0 13 12 36 35	1 4 0 0 0	0 0 0 0 0 4	0 0 1 20 0 0	79.1 95.1 115.1 167.2 58.0 249.1 177.0	92 101 95 145 60 239 190	52 39 36 63 37 113	32 56 34 93	3 11 9 3 14 17	35 29 62 51 91 73	
impson negar iching: (10th in A.L.) YYER UTY 10e leven gmeler mpbell Her Ltz phes mson	W L 3 1 1 4 7 4 5 8 1 17 5 2 7 14 14 9 14	3.60 5.13 3.13 2.50 3.00 5.28 3.36 4.98 2.63	23 0 14 15 12 12 57 0 78 0 13 12 36 35	1 4 0 0 0	0 0 0 0 0 0 4	0 0 1 20 0 0 0	79.1 95.1 115.1 167.2 58.0 249.1 177.0 48.1	92 101 95 145 60 239 190 44	52 39 36 63 37 113	32 56 34 93 98 14	3 11 9 3 14 17 2	35 29 62 51 91 73	
mipson negar (ALS ching: (10th in A.L.) VER ury ne ne newen gmeier mpbell ker tz tz ches nson	W L 3 1 1 4 7 4 5 8 1 17 5 2 7 14 1 14 9 14 3 1 4 5	3.60 5.13 3.13 2.50 3.00 5.28 3.36 4.98 2.63 4.01	23 0 14 15 12 12 57 0 78 0 13 12 36 35 37 26 18 1 38 12	1 4 0 0 0 13 3 0	0 0 0 0 0 4 0 0	0 0 1 20 0 0 0 0	79.1 95.1 115.1 167.2 58.0 249.1 177.0 48.1 119.1	92 101 95 145 60 239 190 44	52 39 36 63 37 113 113 14 57	32 56 34 93 98 14 53	3 11 9 3 14 17 2	35 29 62 51 91 73	
impson regar ching: (10th in A.L.) YER ury te te te te te te te te te t	W L 3 1 7 4 7 4 5 8 17 17 5 2 14 14 9 14 9 14 4 5 0 0 0	3,60 5,13 3,13 2,50 3,00 5,28 3,36 4,98 2,63 4,01 7,00	23 0 14 15 12 12 57 0 78 0 13 12 36 35 37 26 18 1 38 12	1 4 0 0 0	0 0 0 0 0 4	0 0 1 20 0 0 0 0 2	79.1 95.1 115.1 167.2 58.0 249.1 177.0 48.1 119.1 9.0	92 101 95 145 60 239 190 44 109	52 39 36 63 37 113 113 14 57	32 56 34 93 98 14 53	3 11 9 3 14 17 2 9	35 29 62 51 91 73 8 62 4	
mipson negar (ALS ching: (10th in A.L.) VER ury ne ne newen gmeier mpbell ker tz tz ches nson	W L 3 1 1 4 7 4 5 8 1 17 5 2 7 14 1 14 9 14 3 1 4 5	3.60 5.13 3.13 2.50 3.00 5.28 3.36 4.98 2.63 4.01	23 0 14 15 12 12 57 0 78 0 13 12 36 35	1 4 0 0 0 13 3 0	0 0 0 0 0 4 0 0	0 0 1 20 0 0 0 0	79.1 95.1 115.1 167.2 58.0 249.1 177.0 48.1 119.1	92 101 95 145 60 239 190 44	52 39 36 63 37 113 113 14 57	32 56 34 93 98 14 53	3 11 9 3 14 17 2	35 29 62 51 91 73 8	

		13//	TWINS S	IMIGILIE			00000000	10000000	10000000	
atting: (1st in Majors)	and the same			0.000	00	and the same	DDI	nn.		
AYER	AVG	G AB	R H	TB	2B 3B	HR	RBI	BB	SO	SB
ams	.338 .105	95 269	32 91 0 2	126	17 0 0 0	6	49	18	30	0
ss rgmann	.256	9 19 17 43	12 11	2	j	0	0		5 9	
stock	.336	153 593	104 199	301	36 12	14	90	51	59	16
lling	.156			6	1 0	0				0
rew	.156 .388	15 32 155 616	2 5 128 239	351	38 16	14	5 100	5 69	5 55	23
iles	264	108 261	31 69	96	16 1	3	36	23	17	0
bbage rd	.264 .267	129 417	60 110	163	16 5	9	55 60	37	49 79	1
rd	.267	144 453	66 121	193	25 7	11	60	41	79	6
ltz		2 0	0 0	0	0 0	0	0	0	0	0
mez	.246	32 65 54 118	6 16 14 23	24 38	. 4 2	0	11 22 119	4	9 29	0
rinski	.195	54 118	14 23	38	41.		22	5	29	1
sle	.302	141 546	95 165		36 3	28	119	56	106	21
sick rwood	.254 .229	115 268 39 83	34 68 15 19	116 31	120	12	45	49	60 17	5
lozzo	.292	39 83 10 24	6 7		0 2		0		3	
ndall	230	103 306	36 73		13 2	0		15	25	
ndall alley	.239 .231	103 306 150 584	36 73 93 135 32 48	90 184	21 5	6	22 56	15 74	25 89	
roll	.224	93 214	32 48	57	6 0	1	20	11	21	10
lfnnσ	246	73 171	22 42	48	1 1	······i	13	17	26	10
lfong Ife	.246 .240	8 25	3 6	7	1 0	Ô	6	1	0	0
negar	.261	8 25 144 532	76 139	197	22 3	10	79	68	61	2
TALS	.282	161 5639	867 1588	2350	273 60	123	804	563	754	105
tching: (12th in A.L.)										
AYER	w L	ERA G	GS CG	SHO	SV IP	н	R	ER	HR	BB
romeier	6 4	5.10 61	0 0		7 971	113	56	55	15	33
gmeier ler	0 1	6.86 6	4 0		0 21.0	19	56 17	55 16	5	15
rithers	0 1	7.07 7	0 0	0	0 14.1	16	13	11	2	6
tz	20 11	3.36 39	39 19	2	0 303.0	284	129	113	23	
y	2 3	6.94 18	5 0	Ö	0 48.1	57	129 37	37	8	91 12
hes	0 0	2.25 2	0 0	0	0 41	4	1	1	0	1
nson, D	2 5	4.56 30	6 0	0	0 72.2 15 146.2	86	42	37	7	23
nson, T	16 7	4.56 30 3.12 71	0 0	0	15 146.2	86 152	57	51	- 11	47
ik	1 0	2.50 3	3 0	0	0 18.0	18	- 5	5	1	6
fern	6 9	5.19 30 4.40 52	28 1	0	0 137.1	164	89 74	79	13	66
ueler	8 7	4.40 52	7 0	0	3 134.2	131	74	66	13 16	61
ım	0 0	4.30 8	0 0	0	0 22.2	22	11		4	10
llenback	0 0	7.94 5	0 0	0	0 52	10	7	5	77.1	5
rmodsgard										
n iliousgaiu	11 15	7.94 5 4.62 37	0 0 37 8	i	0 218.0	236	122	5 112	25	65
hn	12 14	4.68 34	32 7		0 198.0	236 234	116	103	20	65 66
hn	11 15 12 14 84 77	4.62 37 4.68 34 4.36 161	37 8 32 7 35		0 218.0 0 198.0 25 1442.0	236			25 20 151	65
hn TALS	12 14	4.68 34	32 7		0 198.0	236 234	116	103	20	65 66
hn	12 14	4.68 34 4.36 161	32 7 35	1 4	0 198.0 25 1442.0	236 234	116	103	20	65 66
hn TALS	12 14	4.68 34	32 7 35		0 198.0 25 1442.0	236 234	116	103	20	65 66
nn TALS	12 14	4.68 34 4.36 161	32 7 35	1 4	0 198.0 25 1442.0	236 234	116	103	20	65 66
na IALS tting: (6th in A.L.)	12 14 84 77	4.68 34 4.36 161	32 7 35 35 37 TWINS S	TATISTICS	0 198.0 25 1442.0	236 234 1546	116 776	103 698	20 151	65 66
nals tting: (6th in A.L.)	12 14 84 77	4.68 34 4.36 161	32 7 35 35 37 TWINS S	TATISTICS	0 198.0 25 1442.0	236 234	116 776	103 698	20 151 S0	65 66 507 SB
tting: (6th in A.L.)	12 14 84 77	4.68 34 4.36 161 1978	32 7 35 35 37 TWINS S	TATISTICS	0 198.0 25 1442.0	236 234 1546	116 776	103 698	20 151 S0	65 66 507
tting: (6th in A.L.) YER IMBS	12 14 84 77 AVG .258 .211	4.68 34 4.36 161 197{ G AB 116 310 49 123	32 7 35 35 35 35 37 80 16 26	TATISTICS TB 121 41	0 198.0 25 1442.0 28 3B 18 1 4 1	236 234 1546	116 776 RBI 35 15	103 698 88 17 18	20 151 50 32 17	65 66 507 SB
tting: (6th in A.L.) YER SIMS SIMS SIMS SIMS SIMS SIMS SIMS SI	12 14 84 77 AVG 258 211 333	4.68 34 4.36 161 1978 6 AB 116 310 49 123 152 564	32 7 35 35 37 38 37 80 16 26 85 188	TATISTICS TB 121 41 249 68	0 198.0 25 1442.0 28 38 18 1 4 1 26 10 12 0	236 234 1546	116 776 RBI 35 15 70	103 698 BB 17 18 78 20	20 151 50 32 17 62	65 66 507 SB 0
tting: (6th in A.L.) VYER IMM IMM IMM IMM IMM IMM IMM I	12 14 84 17 AVE 	4.68 34 4.36 161 1978 6 AB 116 310 49 123 152 564	32 7 35 35 37 38 37 80 16 26 85 188	TATISTICS TB 121 41	0 198.0 25 1442.0 28 3B 18 1 4 1	236 234 1546	116 776 RBI 35 15 70	103 698 BB 17 18 78 20	20 151 50 32 17 62	65 66 507 SB 0
tting: (6th in A.L.) VER IMPS IMP	12 14 84 77 AVE 258 211 333 268 282 250	4.68 34 4.36 161 1971 6 AB 116 310, 49 123 152 564 87 198 125 394 151 44	32 7 35 35 3 TWINS S R H 27 80 16 26 85 188 22 53 40 111 7 111	TATISTICS TB 121 41 249 68 158 158	0 198.0 25 1442.0 28 38 18 1 4 1 26 10 12 0	236 234 1546	116 776 RBI 35 15 70 22 57 3	103 698 8B 17 18 78	20 151 \$0 32 17 62 25 44	65 66 507 SB 0
tting: (6th in A.L.) VER wis gmann ew les bage varids d	12 14 84 77 AVE 258 211 333 268 282 250	4.68 34 4.36 161 1971 6 AB 116 310, 49 123 152 564 87 198 125 394 151 44	32 7 35 35 3 TWINS S R H 27 80 16 26 85 188 22 53 40 111 7 111	TATISTICS TB 121 41 249 68 158 158	0 198.0 25 1442.0 28 38 18 1 4 1 26 10 12 0 12 7 3 0 36 10	236 234 1546	116 776 RBI 35 15 70 22 57 3	103 698 BB 17 18 78 20 40 7 48	20 151 \$0 32 17 62 25 44 13 88	65 66 507 SB 0
tting: (6th in A.L.) VER sims gmann ew les bage vards d	12 14 84 77 AVE .258 .211 .333 .268 .282 .254 .274 .173	4.68 34 4.36 161 1971 6 AB 116 310 49 123 152 564 187 198 125 394 151 44 151 592 77 191	32 7 35 35 3 TWINS S R H 27 80 16 26 85 188 22 53 40 111 7 11 78 162 23 33 162	TATISTICS TB 121 44 44 44 44 44 47 68 158 17 251 52	0 198.0 25 1442.0 28 38 18 1 4 1 26 10 12 0 12 7	236 234 1546	116 776 8BI 35 15 70 22 57 3 82 20	103 698 BB 17 18 78 20 40 7 48 37	20 151 S0 32 17 62 25 44 13 88 38	65 66 507 SB 0
itting: (6th in A.L.) XYER ams gmann gmann ew wew lies bbage wards d d sick rales	12 14 84 77 AVG 258 211 333 268 262 250 274 173 334	4.68 34 4.36 161 1978 6 AB 116 310, 49 123 152 564 87 198 125 394 15 49 151 592 77 191 151 592 77 191 151 592	32 7 35 35 37 38 37 38 37 38 38 38 38 38 38 38 40 40 41 41 41 41 41 41 41 41 41 41	TATISTICS TB 121 41 249 68 158 17 251 52 97	0 198.0 25 1442.0 28 38 18 1 4 1 26 10 12 0 12 7 3 0 36 10 3 2 13 1	236 234 1546	116 776 881 35 15 70 22 57 3 82 20 38	103 698 8B 17 18 78 20 40 7 48 37 20	20 151 S0 32 17 62 25 44 13 88 88 38 35	65 66 507 SB 0
tting: (6th in A.L.) VER wms gmann ew ew lss bage dd di ick ales wood	12 14 84 77 AVG 258 211 333 268 262 250 274 173 334	4.68 34 4.36 161 1978 6 AB 116 310, 49 123 152 564 87 198 125 394 15 49 151 592 77 191 151 592 77 191 151 592	32 7 35 35 37 38 37 38 37 38 38 38 38 38 38 38 40 40 41 41 41 41 41 41 41 41 41 41	TATISTICS TB 121 41 249 68 158 17 251 52 97	0 198.0 25 1442.0 28 38 18 1 4 1 26 10 12 0 12 7 3 0 36 10 3 2 13 1	236 234 1546	116 776 8BI 35 15 70 22 57 3 82 20 38 46	103 698 BB 17 18 78 20 7 40 7 48 37 20 28	20 151 \$0 32 17 62 25 44 13 88 38 38 35 64	65 66 507 SB 0
tting: (6th in A.L.) YER IMS IMS IMS IMS IMS IMS IMS IM	12 14 84 77 AVG 258 211 333 268 269 255 274 173 314 255 244	4.68 34 4.36 161 1978 6 AB 116 310 152 564 87 198 125 394 151 592 77 191 101 242 125 428 121 381	32 7 35 R H 27 80 16 26 85 188 22 53 340 111 7 111 78 162 23 33 20 27 55 94	TATISTICS TB 121 41 249 68 158 17 251 52 97 1661 127	0 198.0 25 1442.0 28 38 18 1.4 4 1.26 10 12 0.12 7.3 3 0.36 10 3.3 2.2 2.13 1.22 3.20 2.2	236 234 1546 HR 7 3 5 5 1 1 1 4 4 2 2 8 3	116 776 RBI 35 15 70 22 57 3 82 20 38 46 31	103 698 BB 17 18 78 20 40 7 48 37 20 22 28 45	20 151 80 32 17 62 25 44 13 88 38 35 64 31	65 66 507 SB 0
tting: (6th in A.L.) YER WIS RMAIN SEN WIS SEN WIS SEN WIS SEN WIS SEN WIS WIS WIS WIS WIS WIS WIS WI	12 14 84 77 AVG 258 211 333 268 222 250 274 173 314 255 244 270	4.68 34 4.36 161 1978 6 AB 116 310, 49 123 152 564 87 198 151 542 151 542 151 592 177 191 101 242 125 428 125 228 121 381	32 7 35 R H 27 80 16 26 85 188 22 53 40 111 7 11 78 112 23 33 22 76 56 109 55 94	TATISTICS TB 121 41 249 68 158 158 158 251 261 161 127 106	0 198.0 25 1442.0 28 38 18 1 26 10 12 0 12 0 12 0 12 0 12 0 12 0 1	236 234 1546 HR 7 3 5 5 5 1 1 1 1 1 1 2 2 8 8 3 0	116 776 8BI 35 15 70 22 57 3 82 20 38 46 31 21	103 698 BB 17 18 78 20 40 7 7 48 37 20 28 45 25 26 27 27 28 49 27 28 49 28 49 29 20 20 20 20 20 20 20 20 20 20 20 20 20	20 151 80 32 17 62 25 44 38 88 38 35 64 31 22	65 66 507 SB 0
tting: (6th in A.L.) YER WIS gman ew les bage wards d d icik rales wood wood well dail	12 14 84 77 AVG 258 211 333 268 222 250 274 173 314 255 244 270	4.68 34 4.36 161 1978 6 AB 116 310 49 123 152 564 87 198 125 394 151 592 177 191 101 242 125 428 121 33 121 34 121 34	32 7 35 R H 27 80 16 26 85 188 22 53 40 111 7 11 78 112 23 33 22 76 56 109 55 94	TR 121 121 141 249 158 158 177 161 127 166 189 89	0 198.0 25 1442.0 28 38 18 1 26 10 12 0 12 0 12 0 12 0 12 0 12 0 1	236 234 1546 HR 7 3 5 5 5 1 1 1 1 1 1 2 2 8 8 3 0	116 776 8BI 35 15 70 22 57 3 82 20 38 46 31 21	103 698 BB 17 18 78 20 40 7 7 48 37 20 28 45 25 26 27 27 28 49 27 28 49 28 49 29 20 20 20 20 20 20 20 20 20 20 20 20 20	20 151 S0 32 17 62 25 44 13 88 38 35 64 31 22 47	65 66 507 SB 0
tting: (6th in A.L.) YER WIS gmann gmann les bage tards d d d d d d d d d d d d	12 14 84 77 AVC 258 211 333 268 262 250 274 113 314 225 247 270 271 273	4.88 34 4.36 161 1978 6 AB 116 310, 49 123 152 564 15 564 15 394 15 59 125 394 15 59 101 242 125 42 125	32 7 35 R H 27 80 16 26 85 188 22 53 34 17 7 11 78 162 23 33 22 76 56 109 55 94 36 89 35 68 80 168	TATISTICS TB 121 41 249 68 1158 117 251 52 97 161 127 106 89 254	0 198.0 25 1442.0 25 1442.0 25 1442.0 25 1442.0 26 18 18 1 1. 26 10 12 2 0 7 3 0 3 2 2 13 1 3 1 1 2 2 3 8 2 2 3 8 8 2 3 1 3 3 3 1 3 3 3 1 3 3 3 1 3 3 3 1 3 3 3 1 3 3 3 1 3 3 3 1 3 3 3 3 1 3	236 234 1546 HR 7 3 5 5 1 1 1 4 4 2 2 8 3	116 776 35 15 70 22 57 3 82 20 38 46 31 21 23 77	103 698 8B 17 18 20 40 7 7 20 48 37 20 22 48 35 24 35 24	20 151 S0 32 17 62 25 44 13 88 38 35 64 31 22 47	65 66 507 SB 0
tting: (6th in A.L.) VER UNIS gmann ew les bage di cick rales vood delidali era alley fong	12 14 84 77 AVE 258 211 333 268 282 250 274 173 314 255 247 270 271 273 266	4.68 34 4.36 161 1978 6 AB 116 310 49 123 152 554 155 564 151 592 77 191 101 242 125 428 127 381 119 330 121 381 119 330 101 251 158 586 158 586 159 97 1996	32 7 35 R H 27 80 8 16 26 85 188 22 53 40 111 78 162 23 33 22 76 56 109 36 89 36 89 35 68 80 150 23 53	TR 121 41 249 68 158 177 161 127 106 89 254 64 64	0 198.0 25 1442.0 25 1442.0 25 1442.0 28 38 8 8 0 0 15 1442.0 25 1	236 234 1546 HR 7 3 5 5 5 1 1 1 1 1 1 2 2 8 8 3 0	116 776 RBI 35 15 70 22 57 3 82 20 38 46 46 21 23 77 11	103 698 8B 17 18 78 20 40 7 24 48 37 20 28 45 24 35 85 85	20 151 \$0 32 17 62 25 44 13 88 38 35 64 47 70 27	65 66 507 SB 0
nn India (6th in A.L.) VEER INTER	12 14 84 77 AVE 258 211 333 268 282 250 274 173 314 255 247 270 271 273 266	4.68 34 4.36 161 1978 6 AB 116 310 49 123 152 554 155 564 151 592 77 191 101 242 125 428 127 381 119 330 121 381 119 330 101 251 158 586 158 586 159 97 1996	32 7 35 R H 27 80 8 16 26 85 188 22 53 40 111 78 162 23 33 22 76 56 109 36 89 36 89 35 68 80 150 23 53	TR 121 41 249 68 158 177 161 127 106 89 254 64 64	0 198.0 25 1442.0 25 1442.0 25 1442.0 28 38 8 8 0 0 15 1442.0 25 1	236 234 1546 HR 7 3 5 5 5 1 1 1 1 1 1 2 2 8 8 3 0	116 776 RBI 35 15 70 22 57 3 82 20 38 46 46 21 23 77 11	103 698 8B 17 18 78 20 40 7 24 48 37 20 28 45 24 35 85 85	20 151 \$0 32 17 62 25 44 13 88 38 35 64 47 70 27	65 66 507 SB 0
tting: (6th in A.L.) VER wins gmann ew siss bage dick click cales wood dick ales wood diddl rera elley forg fere egar	12 14 84 77 84 77 AVG 258 211 333 268 262 274 1.73 314 2255 247 270 271 273 276 274 278 278 278 278 278 278 278 279 271 278 278 278 278 278 278 278 278 278 278	4.88 34 4.36 161 1978 6 AB 116 310 49 122 152 564 15 44 151 592 177 191 101 242 125 434 151 381 119 330	32 7 35 R H 27 86 188 27 86 188 28 128 36 108 37 111 38 162 36 36 89 36 88 80 160 23 53 25 55 25 55 36 108	TR 121 41 249 68 158 158 177 161 161 127 106 89 254 64 76 140	0 198.0 25 1442.0 25 1442.0 25 1442.0 26 142.0 1	234 234 1546 HR 7 3 3 5 5 1 1 1 1 1 4 4 2 2 8 8 3 3 1 9 9 1 1 3 3 4 4	776 RBI 35 15 70 22 57 3 82 20 38 46 31 21 23 77 11 25 45	103 698 BB 17 18 78 20 40 7 24 37 20 28 45 24 35 19 36 47	20 151 \$0 32 17 62 25 44 38 38 35 64 31 22 47 70 27 27	\$\$ \$\frac{\section{6}}{66}\$ \$507\$ \$\$ \$\$ \$\$ \$\$ 0 \$\$ 0 \$\$ 27.
n ALS tting: (6th in A.L.) YER ms smann w es bage ards ick ales wood ell dall rra iley ong e e eggar	12 14 84 77 AVE 258 211 333 268 282 250 274 173 314 255 247 270 271 273 266	4.68 34 4.36 161 1978 6 AB 116 310 49 123 152 554 155 564 151 592 77 191 101 242 125 428 127 381 119 330 121 381 119 330 101 251 158 586 158 586 159 97 1996	32 7 35 R H 27 80 8 16 26 85 188 22 53 40 111 78 162 23 33 22 76 56 109 36 89 36 89 35 68 80 150 23 53	TR 121 41 249 68 158 158 177 161 161 127 106 89 254 64 76 140	0 198.0 25 1442.0 25 1442.0 25 1442.0 28 38 8 8 0 0 15 1442.0 25 1	236 234 1546 HR 7 3 5 5 5 1 1 1 1 1 1 2 2 8 8 3 0	116 776 RBI 35 15 70 22 57 3 82 20 38 46 46 21 23 77 11	103 698 8B 17 18 78 20 40 7 24 48 37 20 28 45 24 35 85 85	20 151 \$0 32 17 62 25 44 13 88 38 35 64 47 70 27	65 66 507 SB 0
n ALS titing: (6th in A.L.) YER MS MS MS MS MS MS MS MS MS M	12 14 84 77 84 77 AVG 258 211 333 268 262 274 1.73 314 2255 247 270 271 273 276 274 278 278 278 278 278 278 278 279 271 278 278 278 278 278 278 278 278 278 278	4.88 34 4.36 161 1978 6 AB 116 310 49 122 152 564 15 44 151 592 177 191 101 242 125 434 151 381 119 330	32 7 35 R H 27 86 188 27 86 188 28 128 36 108 37 111 38 162 36 36 89 36 88 80 160 23 53 25 55 25 55 36 108	TR 121 41 249 68 158 158 177 161 161 127 106 89 254 64 76 140	0 198.0 25 1442.0 25 1442.0 25 1442.0 26 142.0 1	234 234 1546 HR 7 3 3 5 5 1 1 1 1 1 4 4 2 2 8 8 3 3 1 9 9 1 1 3 3 4 4	776 RBI 35 15 70 22 57 3 82 20 38 46 31 21 23 77 11 25 45	103 698 BB 17 18 78 20 40 7 24 37 20 28 45 24 35 19 36 47	20 151 \$0 32 17 62 25 44 38 38 35 64 31 22 47 70 27 27	\$\$ \$\frac{\section{6}}{66}\$ \$507\$ \$\$ \$\$ \$\$ \$\$ 0 \$\$ 0 \$\$ 27.
n ALS tting: (6th in A.L.) YER ms ms man ww es bage arads j. i.	12 14 84 77 84 77 AVG 258 211 333 268 262 274 1.73 314 2.255 2.47 2.70 2.71 2.73 2.24 2.24 2.24 2.25 2.24 2.24 2.25 2.26 2.27 2.27 2.27 2.27 2.27 2.28 2.26 2.24 2.29 2.26	4.88 34 4.36 161 1978 6 AB 116 310 49 122 152 564 175 198 125 394 15 44 151 592 177 191 101 242 125 428 127 381 119 330 101 251 158 586 92 199 88 235 92 199 88 235 135 454 162 5522	32 7 35 R H 27 80 16 26 85 188 22 53 40 111 78 162 23 33 22 76 55 99 55 99 55 99 55 99 55 99 55 99 55 99 56 16 66 1472	TR 121 41 249 68 158 158 157 161 127 106 89 254 76 44 76 140 2071	0 198.0 25 1442.0 25 1442.0 25 1442.0 25 1442.0 26 16 16 16 16 16 16 16 16 16 16 16 16 16	234 234 1546 HR 7 3 5 5 1 1 1 1 1 1 1 2 2 8 3 3 0 0 3 1 9 1 9 1 9 1 9 1 9 1 9 1 9 1 9 1 9 1	RBI 35 15 70 22 25 45 45 621	103 698 BB 17 18 20 40 7 40 7 20 40 40 7 48 35 20 24 45 24 35 26 47 604	20 151 50 50 32 17 62 25 44 43 38 38 38 36 47 70 27 47 42 48 48 48 48 48 48 48 48 48 48 48 48 48	507 507 507 507 507 507 508 509 509 509 509 509 509 509 509
n ALLS tting: (6th in A.L.) YER ms gmann sw es bage ands ck ck ales wood ell dali ra illey oog e e e eggr ALS behing: (10th in A.L.)	12 14 84 77 AVG 258 211 333 268 282 250 271 314 225 247 270 271 273 266 224 229 267	4.88 34 4.36 161 1978 6 AB 116 310, 49 123, 152 564, 87 198 87 199 155 44 151 592 125 398 121 381 101 242 125 428 121 381 101 251 158 586 92 199 188 235 135 454 162 5522	32 7 35 R H 27 80 16 26 85 18 22 53 40 111 7 111 7 12 23 33 22 76 55 94 35 68 80 156 23 35 36 104 666 1472	TATISTICS TB 121 44 249 68 158 17, 251 52, 97 161 106 89 92 254 64 64 140 2071	0 198.0 25 1442.0 36 38 38 38 12 22 3 3 20 22 11 3 3 8 20 22 3 3 8 2 20 3 8 8 2 3 3 8 8 0 0 10 12 22 4 7 259 47	234 234 1546 HR -7 -7 -5 -5 -7 -7 -1 11 -4 -2 -2 -8 -8 -9 -9 -9 -9 -9 -9 -9 -9 -9 -9 -9 -9 -9	116 776 35 15 10 70 22 22 22 20 33 82 20 20 31 21 21 22 23 46 31 21 21 22 23 24 24 25 26 27 27 27 27 27 27 27 27 27 27 27 27 27	103 698 BB 17 18 78 20 40 7 7 48 37 22 85 45 24 45 24 45 26 47 47 604	20 151 32 17 62 25 64 44 44 44 44 47 70 70 70 70 70 70 70 70 70 70 70 70 70	507 507 SB 0 0 27 27 3 1 7 3 0 0 27 1 1 7 3 0 0 27 27 27 29 11 5 5 5 6 6 6 6 6 7 8 8 8 8 8 8 8 8 8 8 8 8 8
tting: (6th in A.L.) YER WIS Kman WIS WIS WIS WIS WIS WIS WIS WI	12 14 84 77 84 77 AVG 258 211 333 268 262 274 173 314 225 247 271 275 266 234 229 267	4.88 34 4.36 161 1978 6 AB 116 310 49 123 152 564 17 198 17 198 17 198 18 41 151 592 177 191 101 242 125 438 171 381 119 330 101 251 188 586 20 198 88 235 21 195 88 235 185 88 235 185 88 235 185 88 235 185 88 235 185 88 235 185 88 235 185 88 335	32 7 35 R H 27 80 16 26 85 188 85 188 85 188 86 188 22 53 40 111 78 162 23 33 22 76 55 94 36 80 80 150 23 53 25 55 36 110 666 1472	TATISTICS TB 121 44 249 68 158 17, 251 52, 97 161 106 89 92 254 64 64 140 2071	0 198.0 25 1442.0 25 1442.0 25 1442.0 26 142.0 1	234 234 1546 HR 7 3 3 5 5 5 7 1 1 1 1 1 1 1 4 4 2 2 8 8 3 3 0 0 3 3 1 9 1 3 4 4 82	RBI 35 15 770 22 25 57 17 11 12 23 777 11 11 12 25 45 621	88 88 117 188 200 400 400 401 402 203 403 404 404 405 405 407 407 407 408 408 409 409 409 409 409 409 409 409	20 151 32 17 62 25 25 44 43 38 88 88 88 35 64 70 27 27 42 684	65 66 507 SB 0 0 0 27 27 1 3 3 0 0 1 7 7 25 1 1 5 25 1 1 9 9 9 9 9 9 9 9 9 9 9 9 9 9 9 9 9
n ALS tting: (6th in A.L.) YER ms smann w es bage ards ick ales ales ddll ra illey ong e e e e e e c c ching: (10th in A.L.) YER kson	12 14 84 77 AVG 258 211 333 268 282 250 271 314 225 247 270 271 273 266 224 229 267	4.88 34 4.36 161 1978 6 AB 116 310, 49 123, 152 564, 15 44 151 592, 125 394, 15 44 151 592, 125 394, 15 5 45 151 592, 161 242 125 422 121 381, 161 255 125 394, 175 395, 185 586, 186 2552	32 7 35 R H 27 80 16 26 85 18 22 53 40 111 7 111 7 12 23 33 22 76 55 94 35 68 80 156 23 35 36 104 666 1472	TATISTICS TB 121 44 249 68 158 17, 251 52, 97 161 106 89 92 254 64 64 140 2071	0 198.0 25 1442.0 3 1442.0 3 1442.0 3 1442.0 3 1442.0 3 1442.0 14	234 234 1546 HR -7 -7 -5 -5 -7 -7 -1 11 -4 -2 -2 -8 -8 -9 -9 -9 -9 -9 -9 -9 -9 -9 -9 -9 -9 -9	116 776 35 15 10 70 22 22 22 20 33 82 20 20 31 21 21 22 23 46 31 21 21 22 23 24 25 26 27 27 27 27 27 27 27 27 27 27 27 27 27	103 698 BB 17 18 78 20 40 7 7 48 37 22 85 45 24 45 24 45 26 47 47 604	20 151 32 17 62 25 64 44 44 44 44 47 70 70 70 70 70 70 70 70 70 70 70 70 70	507 507 SB 0 0 27 27 3 1 7 3 0 0 27 1 1 7 3 0 0 27 27 27 29 11 5 5 5 6 6 6 6 6 7 8 8 8 8 8 8 8 8 8 8 8 8 8
n ALS tting: (6th in A.L.) YER MS SMANN WS SS bage ick ales wood ell dadl rar filey licy rar filey song fee fee fee fee fee fee fee f	12 14 84 77 84 77 AVG 258 211 333 268 262 274 173 314 225 247 271 275 266 234 229 267	4.88 34 4.36 161 1978 6 AB 116 310, 49 123, 152 564, 15 44 151 592, 125 394, 15 44 151 592, 125 394, 15 5 45 151 592, 161 242 125 422 121 381, 161 255 125 394, 175 395, 185 586, 186 2552	32 7 35 R H 27 80 16 26 85 188 85 188 85 188 86 188 22 53 40 111 78 162 23 33 22 76 55 94 36 80 80 150 23 53 25 55 36 110 666 1472	TATISTICS TB 121 44 249 68 158 17, 251 52, 97 161 106 89 92 254 64 64 140 2071	0 198.0 25 1442.0 3 1442.0 3 1442.0 3 1442.0 3 1442.0 3 1442.0 14	234 234 1546 HR 7 7 7 3 5 5 1 1 1 1 1 2 2 8 3 3 3 3 1 9 1 1 1 1 1 1 2 1 1 1 1 1 1 1 1 1 1 1	RBI 35 15 770 22 23 38 82 20 20 38 31 21 225 45 45 45 45 129 72 10	88 17 18 18 18 18 18 18 18 18 20 40 40 40 20 22 24 35 24 45 47 60 40 47 60 60 60 60 60 60 60 60 60 60 60 60 60	20 151 32 17 62 25 25 44 43 38 88 88 88 35 64 70 27 27 42 684	\$\frac{\sqrt{8}}{66}\$ \$\frac{\sqrt{8}}{507}\$ \$\$ \$\frac{\sqrt{8}}{2}\$ \$\f
tting: (6th in A.L.) YER WER WIS IMBS IMBN	12 14 84 77 AVC 258 211 333 268 262 250 274 173 314 265 227 271 271 271 273 266 224 229 267	4.88 34 4.36 161 1971 6 AB 116 310, 49 123, 152 564, 87 198, 15 44, 15 592 77 191, 101 242 125 428 121 381, 121 381, 121 380, 1	32 7 35 R H 27 80 16 26 85 18 22 53 24 7 111 7 111 7 8 162 23 33 24 27 156 56 109 55 94 35 68 80 166 23 53 36 104 666 1472	TATISTICS TB 121 44 44 44 44 44 44 45 158 17 249 68 17 251 52 97 161 127 106 89 254 64 64 64 2071	0 198.0 25 1442.0 25 1442.0 25 1442.0 26 142.0 2	234 234 1546 HR 7 7 3 5 5 1 1 1 1 1 2 2 8 3 3 1 9 1 9 1 8 1 8 1 8 1 8 1 8 1 8 1 8 1 8	RBI 355 70 70 70 70 70 70 70 70 70 70 70 70 70	103 698 88 117 18 18 18 18 18 18 18 20 40 40 70 20 20 20 20 20 20 20 37 20 20 20 40 40 40 40 40 40 40 40 40 4	20 151 32 17 17 62 25 44 43 38 88 88 39 47 70 27 27 42 68 68 64 47 19 19 19 19 19 19 19 19 19 19 19 19 19	\$\begin{array}{c} \$SB\$ & \$0\$ &
tting: (6th in A.L.) YER WIS gmann ew ew ess bage dd di cick rales vards dd dd dd dd dd ess bong er alley bong fe fe fe fe fe fe fe fe fe f	12 14 84 77 AVC 258 211 333 268 262 250 274 173 314 265 227 271 271 271 273 266 224 229 267	4.88 34 4.36 161 1978 6 AB 116 310 49 123 152 564 87 198 125 344 151 592 177 191 101 242 125 428 127 381 19 330 101 251 158 586 92 199 88 235 185 454 162 5522 ERA 6 3.96 37 2.49 29 3.60 17 5.50 9 3.60 15	32 7 35 R H 27 80 16 26 85 18 22 53 24 7 111 7 111 7 8 162 23 33 24 27 156 56 109 55 94 35 68 80 166 23 53 36 104 666 1472 6S C6 37 14	TATISTICS TB 121 44 44 44 44 44 44 45 158 17 249 68 17 251 52 97 161 127 106 89 254 64 64 64 2071	0 198.0 25 1442.0 3	234 234 1546 HR 7 7 7 3 5 5 1 1 1 1 1 2 2 8 3 3 3 1 9 1 1 1 1 3 4 4 8 2 8 2 8 2 8 8 8 8 8 8 8 8 8 8 8 8	RBI 355 15 15 15 15 15 15 15 15 15 15 15 15 1	88 17 17 18 18 18 18 18 18 18 20 40 40 40 40 20 22 24 43 35 45 47 60 40 47 60 60 60 60 60 60 60 60 60 60 60 60 60	20 151 32 17 17 62 25 44 43 38 88 88 39 47 70 27 27 42 68 68 64 47 19 19 19 19 19 19 19 19 19 19 19 19 19	\$\frac{\sqrt{\sq}}}}}}}\sqrt{\sqrt{\sqrt{\sqrt{\sqrt{\sqrt{\sqrt{\sqrt{\sqrt{\sqrt{\sqrt{\sqrt{\sqrt{\sqrt{\sqrt{\sqrt{\sqrt{\sqrt{\sqrt{\sq}}}}}}}}\sqrt{\sintitita}}}}}}}}}}}}}}}}}}}}}}}}}}}}}}}}
tting: (6th in A.L.) VYER wins gmann gmann eve les bebage wards d d d sick roles wood evel d dail era alley tong fe epar KAIS cching: (10th in A.L.) VYER kson tz. rrison V kson	12 14 84 77 AVC 258 211 333 268 262 250 274 173 314 265 227 271 271 271 273 266 224 229 267	4.88 34 4.36 161 1971 6 AB 116 310, 49 123 152 564 153 94 15 44 151 592 77 191 101 251 151 380 119 330 101 251 119 330 101 251 119 330 101 251 119 350 110 251 119 350 110 251 119 350 110 251 119 350 110 251 119 350 110 251 119 350 110 251 119 350 110 251 110 350 110 3	32 7 35 R H 27 80 16 26 85 18 22 53 24 7 111 7 111 7 8 162 23 33 24 27 156 56 109 55 94 35 68 80 166 23 53 36 104 666 1472 6S C6 37 14	TATISTICS TB 121 44 44 44 44 44 44 45 158 17 249 68 17 251 52 97 161 127 106 89 254 64 64 64 2071	0 198.0 25 1442.0 25 1442.0 25 1442.0 28 38 18 18 1 1 26 10 0 12 0 0 35 1 2 2 1 1 2 2 7 1 1 2 2 7 1 2 2 7 2 1 2 2 7 2 2 1 2 2 7 2 2 1 2 2 7 2 2 1 2 2 7 2 2 1 2 2 7 2 2 1 2 2 7 2 2 1 2 2 7 2 2 1 2 2 7 2 2 1 2 2 7 2 2 1 2 2 7 2 2 1 2 2 7 2 2 1 2 2 7 2 2 7 2 2 1 2 2 7 2 7	234 234 1546 HR 7 7 7 3 5 5 1 1 1 1 1 2 2 8 3 3 3 1 9 1 1 1 1 3 4 4 8 2 8 2 8 2 8 8 8 8 8 8 8 8 8 8 8 8	RBI 355 15 15 15 15 15 15 15 15 15 15 15 15 1	88 17 17 18 18 18 18 18 18 18 20 40 40 40 40 20 22 24 43 35 45 47 60 40 47 60 60 60 60 60 60 60 60 60 60 60 60 60	20 151 32 17 17 62 25 44 43 38 88 88 39 47 70 27 27 42 68 68 64 47 19 19 19 19 19 19 19 19 19 19 19 19 19	\$\begin{array}{c} \$SB\$ & \$0\$ &
tting: (6th in A.L.) YER wiss gmann wey ess sobage arards dick rales wood well dadal era alley forg era rate forg total	12	4.88 34 4.36 161 1978 6 AB 116 310, 49 123 152 564 16 341 151 592 177 191 101 242 125 424 125 424 125 381 198 235 126 431 19 330 101 251 158 586 159 29 199 88 235 135 454 162 5522 ERA 6 3.96 37 2.49 29 3.60 15 4.50 15	32 7 35 R H 27 80 16 26 85 18 22 53 24 7 111 7 111 7 8 162 23 33 24 27 156 56 109 55 94 35 68 80 166 23 53 36 104 666 1472 6S C6 37 14	TATISTICS TB 121 41 249 68 158 158 17 251 52 97 161 127 106 89 254 64 140 2071 SH0 0 0 1	0 198.0 25 1442.0 25 1442.0 25 1442.0 25 1442.0 26 142.0	236 234 1546 1546 HR 7 7 3 3 5 5 1 1 1 1 1 1 1 1 1 1 1 1 1 1 1 1	116 776 RBI 35 35 11 22 25 33 38 36 21 37 27 27 27 27 27 27 27	103 698 88 17, 18, 20 40, 40, 40, 40, 40, 40, 40, 40, 40, 40,	20 151 32 17 17 62 25 44 43 38 88 88 39 47 70 27 27 42 684 HR	\$\frac{\section{6}{5}}{507}\$ \$\frac{\section{8}{5}}{507}\$ \$\frac{\section{8}{5}}{5} \text{.}
tting: (6th in A.L.) VER WER WIS INIS	12	4.88 34 4.36 161 1971 6 AB 116 310, 49 123 152 564 153 94 15 44 151 592 177 191 101 251 151 380 119 330 101 251 119 330 101 251 119 330 101 251 119 350 110 251 119 350 110 251 119 350 110 251 119 350 110 251 119 350 110 251 110 350 110	32 7 35 R H 27 80 16 26 85 18 22 53 24 7 111 7 111 7 8 162 23 33 24 27 156 56 109 55 94 35 68 80 166 23 53 36 104 666 1472 6S C6 37 14	TATISTICS TB 121 41 249 68 158 158 17 251 52 97 161 127 106 89 254 64 140 2071 SH0 0 0 1	0 198.0 25 1442.0 25 1442.0 25 1442.0 28 38 18 18 1 1 26 10 0 12 0 0 12 0 0 35 1 2 2 1 2 7 7 2 1 2 2 7 1 2 2 5 9 47 2 5	234 234 1546 HR 7 7 3 3 5 5 1 1 1 1 1 4 4 2 2 8 8 8 9 1 9 1 9 1 9 1 9 1 9 1 9 1 9 1 9	RBI 355 15 15 15 15 15 15 15 15 15 15 15 15 1	103 698 88 117 118 118 118 118 118 118 118 118	20 151 32 17 17 62 25 44 43 38 88 88 39 47 70 27 27 42 684 HR	\$\frac{\cup 8}{\cup 66}\$ \$\frac{\cup 8}{\cup 66}\$ \$\frac{\cup 8}{\cup 67}\$ \$\frac{\cup 8}{\cup 7}\$ \$\frac{\cup 7}{\cup 7}\$ \$\f
tting: (6th in A.L.) YER wiss gmann gmann ew wes es bobge arards d d d d d d d d d d d d d d d d d d	12	4.88 34 4.36 161 1971 6 AB 116 310, 49 123 152 564 153 94 15 44 151 592 177 191 101 251 151 380 119 330 101 251 119 330 101 251 119 330 101 251 119 350 110 251 119 350 110 251 119 350 110 251 119 350 110 251 119 350 110 251 110 350 110	32 7 35 R H 27 80 16 26 85 18 22 53 24 7 111 7 111 7 8 162 23 33 24 27 156 56 109 55 94 35 68 80 166 23 53 36 104 666 1472 6S C6 37 14	TATISTICS TB 121 41 249 68 158 158 17 251 52 97 161 127 106 89 254 64 140 2071 SH0 0 0 1	0 198.0 25 1442.0 25 1442.0 25 1442.0 28 38 18 18 1 1 26 10 0 12 0 0 12 0 0 35 1 2 2 1 2 7 7 2 1 2 2 7 1 2 2 5 9 47 2 5	234 234 1546 HR 7 7 3 3 5 5 1 1 1 1 1 4 4 2 2 8 8 8 9 1 9 1 9 1 9 1 9 1 9 1 9 1 9 1 9	116 1776 RBI	103 698 88 117 118 118 118 118 118 118 118 118	20 151 32 17 17 62 25 44 43 38 88 88 39 47 70 27 27 42 684 HR	\$\frac{\section{6}{5}}{507}\$ \$\frac{\section{8}{5}}{507}\$ \$\frac{\section{8}{5}}{5} \text{.}
tting: (6th in A.L.) VER WER WIS WIS WIS WIS WIS WIS WIS WI	12	4.88 34 4.36 161 1971 6 AB 116 310 49 123 152 564 87 198 153 44 151 592 77 191 101 242 125 428 119 330 119 330 119 330 119 350 121 138 586 92 199 149 151 582 155 458 155 454 162 5522 ERA 6 3.96 37 7.50 9 3.96 37 7.50 9 3.60 15 4.50 19	32 7 35 R H 27 80 16 26 85 18 22 53 24 7 111 7 111 7 8 162 23 33 24 27 156 56 109 55 94 35 68 80 166 23 53 36 104 666 1472 6S C6 37 14	TATISTICS TB 121 41 249 68 158 158 17 251 52 97 161 127 106 89 254 64 140 2071 SH0 0 0 1	0 198.0 25 1442.0 25 1442.0 25 1442.0 28 38 18 18 1 1 26 10.0 12 0 0 25 13 3 1 3 3 8 0 0 10 11 3 1 22 1 259 47 259 47 259 47 259 47 0 265.0 250 1 0 12.0 0 220 1 0 12.0 0 220 1 0 12.0 0 35 1 0 0 1 1 0 0 1 1 0 0 1 2.0 0 0 35 1 0 0 0 35 1 0 0 0 35 1 0 0 0 35 1 0 0 0 35 1 0 0 0 0 0 0 0 0 0 0 0 0 0 0 0 0 0 0	234 234 1546 HR 7 7 3 5 5 11 11 2 8 8 3 19 19 19 14 4 82 HR 268 209 18 82 84 268 209 18 80 59 10	116 776 RBI	103 698 88 17 18 18 20 20 20 20 20 20 20 44 45 45 47 60 61 61 61 61 61 61 61 61 62 73 73 73 74 64 74 75 75 76 76 76 76 76 76 76 76 76 76	20 151 32 17 17 62 25 44 43 38 88 88 39 47 70 27 27 42 684 HR	\$\frac{\cup 8}{\cup 6}\$ \$\frac{\cup 8}{\cup 6}\$ \$\frac{\cup 8}{\cup 7}\$ \$\frac{\cup 8}{\cup 7}\$ \$\frac{\cup 7}{\cup 7}\$ \$\frac
ntting: (6th in A.L.) VER ams sgmann lies bbage vavids d d sick rales vwod vwol d dail	12	4.88 34 4.36 161 1978 6 AB 116 310, 49 123, 152 564, 153 44, 151 592, 125 394, 151 42, 151 592, 175 394, 151 592, 175 394, 161 242, 175 384, 181 381, 193 381, 193 381, 193 381, 193 381, 193 381, 193 381, 193 384, 182 5522	32 7 35 R H 27 80 16 26 85 18 22 53 24 7 111 7 111 7 8 162 23 33 24 27 156 56 109 55 94 35 68 80 166 23 53 36 104 666 1472 6S C6 37 14	TATISTICS TB 121 41 249 68 158 158 17 251 52 97 161 127 106 89 254 64 140 2071 SH0 0 0 1	0 198.0 25 1442.0 3	234 234 1546 HR 7 7 7 3 3 5 5 1 1 1 1 1 4 2 2 8 8 9 2 2 2 8 8 9 1 1 5 4 2 2 8 8 9 1 1 5 5 9 1 1 5 9 1 1	RBI 355 35 35 35 35 35 35 35 35 35 35 35 35	103 698 88 117 188 200 400 400 400 400 400 400 400 400 400	20 151 32 17 17 62 25 44 43 38 88 88 39 47 70 27 27 42 684 HR	\$\frac{\sections}{\sections}\$ \frac{\sections}{\sections}\$ \sections
tting: (6th in A.L.) VER WER WIS gmann ew ew less bage di cick rales di cick rales wood well dell dell ter clay lell ter clay lell ter ching: (10th in A.L.) VER ALS Ching: (10th in A.L.) VER SSON JE Trison JE Tr	12	4.88 34 4.36 161 1971 6 AB 116 310 49 123 152 564 87 198 87 198 151 592 77 191 101 242 125 428 119 330 101 251 158 586 199 2 199 99 2 199 101 251 158 586 151 158 586 151 158 586 151 158 586 159 592 199 190 101 251 158 586 159 592 199 101 251 158 586 159 592 199 101 251 158 586 159 586 159 586 159 586 159 586 159 586 159 586 159 586 159 586 159 586 159 586 159 586 159 586 159 587 159 588 159 58	32 7 35 R H 27 80 16 26 85 18 22 53 24 7 111 7 111 7 8 162 23 33 24 27 156 56 109 55 94 35 68 80 166 23 53 36 104 666 1472 6S C6 37 14	TATISTICS TB 121 44 249 68 158 158 17 251 52 97 161 127 106 89 254 64 140 2071 SH0 0 0 1	28 38 38 18 1 1 2 2 2 1 2 2 2 2 1 2 2 2 1 2 2 2 2	236 234 1546 HR 7 7 3 3 5 5 1 1 1 1 1 1 1 1 1 1 1 1 1 1 1 1	116 776 RBI	103 698 88 17, 18, 20 40, 40, 40, 40, 40, 40, 40, 40, 40, 40,	20 151 32 17 17 62 25 44 43 38 88 88 39 47 70 27 27 42 684 HR	\$\begin{array}{cccccccccccccccccccccccccccccccccccc
tting: (6th in A.L.) VER WER WIS WIS WIS WIS WIS WIS WIS WI	12	4.88 34 4.36 161 1978 6 AB 116 310, 49 123, 152 564, 153 44, 151 592, 125 394, 151 42, 151 592, 175 394, 151 592, 175 394, 161 242, 175 384, 181 381, 193 381, 193 381, 193 381, 193 381, 193 381, 193 381, 193 384, 182 5522	32 7 35 R H 27 80 16 26 85 18 23 23 33 22 76 23 33 22 76 36 80 37 11 38 162 39 35 68 30 160 23 35 36 104 666 1472 68 C6 37 14 29 13 10 0 0 0 0 7 1 2 0 0 0	TATISTICS TB 121 44 249 68 158 158 17 251 52 97 161 127 106 89 254 64 140 2071 SH0 0 0 1	0 198.0 25 1442.0 3	234 234 1546 HR 7 7 7 3 3 5 5 1 1 1 1 1 4 2 2 8 8 9 2 2 2 8 8 9 1 1 5 4 2 2 8 8 9 1 1 5 5 9 1 1 5 9 1 1	RBI 355 35 35 35 35 35 35 35 35 35 35 35 35	103 698 88 17 18 18 20 20 20 20 20 20 20 44 45 45 47 60 61 61 61 61 61 61 61 61 62 73 73 73 74 64 74 75 75 76 76 76 76 76 76 76 76 76 76	20 151 S0 32 17 52 25 25 24 43 38 88 88 38 36 44 47 70 27 27 27 42 42 48 48 49 40 40 40 40 40 40 40 40 40 40	\$\frac{\sections}{\sections}\$ \frac{\sections}{\sections}\$ \sections

5.05 3.04

3.69

14

66.0

1459.2

40 101

678

Marshall Perzanowski
Redfern Searce
Searce Serum Sutton
Thayer Thormodsgard
Zahn
TOTALS

102

			1979	TWI	IS ST	ATISTI	CS _							
atting: (5th in A.L.) LAYER	AV	G G	AB	R	Н	ТВ	2B	3B	HR	RBI	ВВ	SO	SB	GI
dams	.30	1 119	326	34	98	137	13	1	8	50	25	27	2	
orgmann astino	.20	0 31 5 148	70 393	4 49	14 112	17 156	3	0	0	8 52	12	11 72	1	
ubbage	.27	6 94	243	26	67	85	10	1	2	23	39	26	ĭ	
dwards	.24	9 96 9 58	229	42 22	57		8	0	8	35 27	24 11	45 23	6	
oodwin raham	.00	0 2	159 4	22	46 0	/9			5 0	0	0	0		
ackson, D			0	0	0	0 250	0	0	0	0 68	0 51	0	0	
ackson, R usick	.27 .24	1 159 1 24	583 54	85 8	158 13	250 26	40	5	14	68	51 3	59 11	3	
andreaux	.30	5 151	564	81	172	254	27	5	15	83	37	57	10	
lorales	.30 .26	5 151 7 92	191	81 21	51	64	5	1	2		14	57 27	0	
orwood owell	.24 .29		270 338	32 49	67 99	104 128	13	3	6	30	20	51 25	9	
andall	.24	6 80	199	25	49	56	7	Ö	2 0	36 14	33 15	17	2	
edfern	.28	. 1 1 112	0	0	0	0	0 13	0	0 2	0	0	0	0	
ivera malley	20	1 162	263 621	37 94	74 168	103 274	28	3	24	31 95	17 80	40 80	2	
ofield	.30	1 35	93	8	28	33	5	0	0	12	12	27	2	
ega ard	.00 .28	0 4 6 10	7	0	0	0	0	0	0	0	0	2	0	
lilfong	.31	3 140	419	71	131	192	22	6	9	59	3 29	54	11	
lynegar	.27	0 149	504	74	136	177	20	0	7	57	74	36	2	
TALS	.27	8 162	5544	764	1544	2228	256	46	112	714	526	693	66	1
itching: (7th in A.L.)														
AYER	w	L ERA	G	GS	CG	SHO	SV	IP	H .	R	ER	HR	ВВ	
icsik		2 4.36	31	0	0	0	0	65.2	61	39	32	6	29	
ett			9	0	0	0	0	12.2	16	7	7	1	6	
ickson Iton	31	0 5.63 0 0.00	24	21	0	0	0	123.0 2.0	154	86 0	77	17	48	
ltz	14 1	3 4.16	36	35	12	1	0	250.2	282	124	116	22	69	
rtzell	61	0 5.36 0 7.50	28 6	26 0	4 0	0	0	163.0 6.1	193 10	102	97 5	18	44	
lly ckson, D	4	4 4.30	24	8		0	0	69.1	89	7 36	33	0 5	26	
osman	20 1	3.38	37	36	10	2 0	0	263.2	268	108	99	19	83	1
arshall	10 1	5 2.64	90	1	0	0	32	142.2	132	47	42	8	48	
edfern erum		3 3.50 3 6.61	40 20	b	0	0	0	108.1 64.0	106 93	45 47	42 47	8 10	35 20	
anfield		6.00	3	0	0	0	0	3.0	2	2	2	0	0	
ormodsgard	0	9.00	1	0	0		0	1.0	3	1	1	1	0	
						0								
ihn Itals	13 82 8	7 3.57	26 162	Z4	31	ATISTI	33	169.0 1444.1	181 1590	74 725	67 663	13 128	41 452	7
atting: (9th in A.L.)	13 82 8	7 3.57 0 4.13	162 1980 AB	TWIN	4 31 NS ST.	O 6 ATISTI TB	33	169.0	181	725 RBI		128 S0		G
atting: (9th in A.L.) LAYER Jams	13 82 8 AV 28	7 3.57 0 4.13	162 1980 AB 262	R 32	4 31 IS ST H 75	0 6 ATISTI TB 108	0 33 CS	169.0 1444.1	181 1590 HR 6	725 RBI 38	BB 15	\$0 26	452 SB 2	G
hn TALS atting: (9th in A.L.) AVER ams	13 82 8 82 8 8 82 82 27	7 3.57 0 4.13 G G 6 99 1 34	162 1980 AB 262 85	R 32	4 31 IS ST H 75	0 6 ATISTI TB 108 24	0 33 CS	169.0 1444.1	181 1590 HR 60	725 RBI 38 2	BB 15 3	\$0 26 6	452 SB	G
in TALS atting: (9th in A.L.) AYER ams tera stino bibage	13 82 8 82 8 27 30 24	7 3.57 0 4.13 6 6 99 1 34 2 150 6 103	162 1980 AB 262 85 546 285	R 32 4 67 29	4 31 NS ST/ H 75 23 165 70	0 6 ATISTI TB 108 24 235 103	0 33 CS	169.0 1444.1	181 1590 HR 60	725 RBI 38 2 64 42	BB 15 3 29 23	\$0 26 6 67 37	452 SB 2	
hn TALS atting: (9th in A.L.) AYER ams tera sisting bbage wards	13 82 8 82 8 27 30	G G G G G G G G G G G G G G G G G G G	162 1980 AB 262 85 546 285 200	R 32 4 67 29 26	4 31 IS ST H 75 23 165 70 50	0 6 ATISTI TB 108 24 235 103 67	0 33 CS 2B 11 1 17	169.0 1444.1	HR 6 0 13 8 2	725 RBI 38 2 64 42 20	BB 15 3 29 23	\$0 26 6 67 37 51	\$B 2 0 7 0	G
atting: (9th in A.L.) AVER ams tera sisting bibage wards cickson	13 82 8 82 8 24 25	G G G G G G G G G G G G G G G G G G G	162 1980 AB 262 85 546 285 200 0	R 32 4 67 29	4 31 NS ST/ H 75 23 165 70	0 6 ATISTI TB 108 24 235 103 67 0	0 33 CS 2B 11 1 17	169.0 1444.1	181 1590 HR 60	725 RBI 38 2 64 42 20	BB 15 3 29 23	\$0 26 6 67 37 51 0	\$B 2 0 7	
atting: (9th in A.L.) AVER ams stera string bbage wards ckson edo odwin	13 82 8 82 8 24 27 30 22 24 25	G G G G G G G G G G G G G G G G G G G	162 1980 AB 262 85 546 285 200 8 8 115	R 32 4 67 29 26 0 1	4 31 IS ST H 75 23 165 70 50 0 2 23	0 6 ATISTI TB 108 24 235 103 67 0 3	0 33 CS 2B 11 1 17	169.0 1444.1	HR 6 0 13 8 2	RBI 38 2 64 42 20 0 0 11	BB 15 3 29 23 12 0 0 17	\$0 26 6 67 37 51 0 0	\$B 2 0 7 0	
hn TALS atting: (9th in A.L.) AYER ams tere stino bbage, wards okson edo odwin skon, D	13 82 8 82 8 92 28 93 93 94 24 24 25 25 25 25 22	3.57 3.57 4.13 6. 99 1. 34 2. 150 6. 103 0. 81 1. 1 0. 5 0. 5 0. 5 1. 3	162 1980 AB 262 85 546 285 200 0 8 115 0	R 32 4 67 29 26 0 1 12	4 31 IS ST H 75 23 165 70 50 0 2 2 3	0 6 ATISTI TB 108 24 235 103 67 0 3	0 33 2B 11 1, 17, 9 0, 0, 1,5	169.0 1444.1	HR 6 0 13 8 2	RBI 38 2 64 42 20 0 0	8B 15 3 29 23 12 0 0 17	\$0 26 6 67 37 51 0 0 32 0	\$B 2 0 0 0 2 0 0 0 0 0 0 0 0 0 0 0 0 0 0	
atting: (9th in A.L.) AVER ams itera string bboge wards eckson edo odwin kson, D kson, D	13 82 8 82 8 28 22 27 27 30 30 24 25 25 26 20	7 3.57 0 4.13 8 6 6 99 1 34 2 150 8 100 8 1 1 0 5 0 5 1 1 1 1 1 1 1 1 1 1 1 1 1 1 1 1 1 1 1	162 AB 262 85 546 285 200 8 115 0 396	R 32 4 67 29 26 0 1 12 0 48	4 31 IS ST H 75 23 165 70 50 0 2 23 0 105	0 6 ATISTI TB 108 24 235 103 67 0 3 31 155	0 33 2B 11 1 17 9 9 0 1. 5 0	169.0 1444.1	HR 6 0 13 8 2	RBI 38 2 64 42 20 0 0 11	8BB 15 3 29 23 12 0 0 0 17 0 28	\$0 26 6 67 37 51 0 0 32 0 41	\$B 2 0 0 0 0 0 0 0 0 0 0 0 0 0 0 0 0 0 0	
hn TALS atting: (9th in A.L.) AVER ams tlera string bbage wards ckson edo odwin kson, D kson, D kson, C niston	13 82 8 82 8 28 27 29 20 25 26 26 18	\$ 6 5 99 1 34 2 5 103 0 81 0 81 0 5 0 5 0 5 1 5 1 103 0 5 1 103 0 5 1 103 0 5 1 103 0 5 1 103 0 103 0 104 0	162 AB 262 85 546 285 200 0 8 115 0 396 27 484	R 32 4 67 29 26 0 1 12 0 48 3	4 31 H 75 23 165 70 50 0 2 23 0 105 136	0 6 ATISTI TB 108 24 235 103 67 0 3 31 0 155 8 202	0 33 2B 11 17 9 9 0 1 1 5 0 29	169.0 1444.1	HR 6 0 13 8 2	725 RBI 38 2 64 42 20 0 11 0 42	BB 15 3 3 12 0 17 0 0 28 2 39 39	\$0 26 6 67 37 51 0 32 0 41 4 42	\$8 2 0 7 0 0 0 0 0 0 0 0 8	
hn TALS atting: (9th in A.L.) AYER ams tera string bbage wards. ckson edo odwin kson, D kson, R miston ndreaux ckeanin	13 82 8 82 8 82 8 27 30 24 25 25 26 26 26 18 8 28	8 6 6 99 1 34 2 150 6 103 6 103 7 81 0 55 0 55 1 1 1 1 1 1 1 1 1 1 1 1 1 1 1 1 1 1	162 1980 AB 262 85 546 285 200 0 8 115 27 484 319	R 32 4 67 29 26 0 1 1 1 2 0 48 3 5 5 6 7	4 31 H 75 23 165 70 0 2 2 23 0 105 5 5 105 105	0 6 ATISTI TB 108 244 235 103 67 0 3 31 0 155 8 202 115	0 33 2B 11 17, 9 0 15 5 5 0 29 3 23 18	169.0 1444.1	181 1590 HR 6 0 0 133 8 2 0 0 0 1 1 0 0 0 0 0 0 0 0 0 0 0 0 0 0	RBI 38 2 64 42 20 0 0 0 42 1 1 6 42 1 6 42 3 5	8BB 15 3 29 23 12 0 17 0 28 2 3 39 14	\$0 26 6 67 37 51 0 0 32 0 41 4 4 4 4 33	\$8 2 0 7 0 0 0 0 0 0 1 1 8 6	
hn TALS Atting: (9th in A.L.) AVER ams tera strino bhage vaerds cokson edo dowin kson, D kson, D inston miston miston cokanin ratiles	13 82 8 82 8 28 27 29 20 25 26 26 18	8 6 6 99 1 34 2 150 6 103 6 103 7 81 0 55 0 55 1 1 1 1 1 1 1 1 1 1 1 1 1 1 1 1 1 1	162 1980 AB 262 85 546 285 200 8 8 115 0 0 396 27 484 319 241 73	R 32 4 67 29 26 0 1 12 0 48 3 3 1 36 6 6 6	4 31 H 75 23 165 70 0 0 2 23 0 105 5 136 85 73 12	0 6 TB 108 24 235 103 67 0 3 3 1 0 155 8 202 115	0 33 2B 11 17, 9 0 0 15, 0 29 3 23 23 18 17	169.0 1444.1	HR 6 0 13 8 2	725 RBI 38 2 64 42 20 0 11 0 42 1 62 35 36	8B 15 3 29 23 12 0 0 0 17 0 28 2 3 9	\$0 26 6 67 37 51 0 32 0 41 4 42	\$\frac{\$\sqrt{8}}{2}\$ \$\frac{0}{7}\$ \$0	
hn TALS Atting: (9th in A.L.) AVER ms tera strine bhage wards ckson ckson bodwin kson, D kson, D kson, D kson, C raides raides raides	13 82 8 82 8 28 22 27 27 30 30 42 24 25 25 25 26 8 8 8 26 30 30 16	7 3.57 9 4.13 6 6 9 1 34 2 150 6 103 0 81 0 5 0 55 0 55 1 1 0 5 0 5 0 5 0 5 0 7 1 1 0 1 0 1 0 2 0 3 0 3 0 3 0 3 0 3 0 3 0 3 0 3	162 1980 AB 262 85 546 285 200 8 115 27 484 319 241 73 485	R 32 4 67 29 26 0 1 12 0 48 3 3 56 6 67 29 26 0 1 1 2 3 4 3 5 5 7 7 8 8 8 8 8 8 8 8 8 8 8 8 8 8 8 8	4 31 H 75 75 23 165 70 50 2 23 0 0 105 85 73 127	0 6 8 108 24 235 103 67 0 3 31 0 155 8 202 115 118 172	0 33 2B 11 17, 9 0 15 5 5 0 29 3 23 18	169.0 1444.1	181 1590 HR 6 0 13 8 2 2 0 0 0 5 0 7 7 4 8 8	RBI 38 2 20 0 0 11 1 1 6 2 3 5 3 6 8 8 3 5	BB 15 3 29 23 12 0 0 0 17 0 28 28 2 29 14 22 3 3 32	\$0 26 6 6 7 37 51 0 0 32 41 4 4 4 4 4 4 4 4 4 4 4 4 4 4 4 4 4 4	\$\frac{\sqrt{8B}}{2} \\ \frac{0}{7} \\ \frac{0}{0} \\ \frac{0}{0} \\ \frac{1}{0} \\ \frac{1}{0} \\ \frac{0}{0} \\ \frac{1}{0}	
hn TALS atting: (9th in A.L.) AVER ams tera string bbage wards ckson edo odwin kson, D kson, D kson, D kson, B inston indreaux ckchamin ralles wwood well indial	13 82 8 82 8 24 25 25 25 26 26 30 30 36 46 26	S 6 6 99 1 99 1 99 1 99 1 99 1 99 1 99 1	162 1980 AB 262 262 285 546 285 200 0 396 8 115 27 484 319 241 73 485 15	R 32 4 67 29 26 0 1 1 1 2 0 4 8 3 56 31 36 6 58	4 31 H 75 75 23 165 70 50 2 23 0 0 105 85 73 127	0 6 ATISTI TB 108 24 235 103 67 0 0 3 3 1 155 115 115 115 115 117 177 17	0 33 2B 11 17, 9 0 0 15, 0 29 3 23 23 18 17	169.0 1444.1	181 1590 HR 6 0 13 8 2 0 0 1 0 0 7 4 4 8	RBI 38 2 64 42 20 0 11 0 42 1 62 35 36 8 35 0	BB 15 3 29 23 12 0 0 17 0 28 2 2 3 14 22 3 3 3 3 2 1	\$0 26 6, 67 37, 51 0 0 32 0 41 4 4 4 23 33 19 13 4 6 6 6 7 37 1 1 1 1 1 1 1 1 1 1 1 1 1 1 1 1 1	\$\frac{\$\sqrt{8}}{2}\$ \$\frac{0}{7}\$ \$0	
hn TALS atting: (9th in A.L.) AVER ams tera strine strine bbage wards Ackan ede down Asson, D kson, D kson, D kson, B miston didreaux cckanin rarales rvwood well indall	13 82 8 82 8 228 227 230 30 424 245 25 26 20 20 30 418 28 26 30 30 418 418 418 418 418 418 418 418 418 418	7 3.57 9 4.13 8 6 9 1 94 2 150 6 103 0 81 0 5 0 5 1 10 0 5 1 10 0 5 1 10 0 5 1 10 0 5 1 10 0 5 1 10 0 10	162 1980 AB 262 85 546 285 200 8 115 27 484 319 241 73 485	R 32 4 67 29 26 0 1 12 0 48 3 56 58 2 13	4 31 H 75 75 23 165 70 50 2 23 0 0 105 85 73 127	0 6 ATISTI TB 108 24 235 103 67 0 0 3 3 1 155 115 115 115 115 117 177 17	0 33 2B 11 17, 9 0 0 15, 0 29 3 23 23 18 17	169.0 1444.1	181 1590 HR 6 0 13 8 2 2 0 0 0 5 0 7 7 4 8 8	RBI 38 2 64 42 20 0 0 11 0 62 35 36 8 8 35 0 10	BB 15 3 29 23 12 0 0 0 17 7 0 0 28 2 39 14 22 3 3 32 1 4	\$0 26 6 67 37, 51 0 0 0 41 42, 33 19 13 46 0 0 20	\$\frac{\sqrt{8B}}{2} \\ \frac{0}{7} \\ \frac{0}{0} \\ \frac{0}{0} \\ \frac{1}{0} \\ \frac{1}{0} \\ \frac{0}{0} \\ \frac{1}{0}	
hn TALS atting: (9th in A.L.) AVER ams teta strine bbage wards ckson edo odwin kson, R kson,	13 82 8 28 28 27 30 24 25 26 30 30 41 26 36 30 30 31 31 31 31 31 31 31 31 31 31 31 31 31	\$ 6 6 99 1 34 2 159 6 103 0 0 5 6 103 0 0 5 6 103 0 5 6 103 0 5 6 103 0 5 7 8 129 1 5 9 129 1 5 9 129 1 5 9 129 1 5 9 129 1 5 9 129 1 5 9 129 1 5 9 129 1 5 9 129 1 5 9 129 1 6 1 7 1 7 1 8 1 8 1 8 1 9 1 9 1 9 1 9 1 9 1 9 1 9 1 9 1 9 1 9	162 AB 262 85 546 285 200 0 0 396 27 484 319 241 319 241 315 113 486 417	R 32 4 67 29 26 0 1 12 0 48 3 3 56 31 36 5 5 8 2 1 3 6 7	4 31 4 75 23 165 70 50 0 2 2 3 105 136 85 73 12 127 127 3 3 155 103	0 6 8 108 24 235 103 67 67 67 67 155 8 202 115 115 117 172 41 197	0 33 2B 11 1, 17, 9 0 0 0 1, 1, 1, 1, 2, 3, 3, 3, 1, 1, 1, 1, 1, 1, 1, 1, 1, 1, 1, 1, 1,	169.0 1444.1	181 1590 HR 6 0 13 8 2 2 0 0 0 5 0 7 7 4 8 8	725 RBI 38, 2 64 42, 0 0 0 11 11 62 35 36 8 8 35 0 10 63 49	BB 15 3 29 23 12 0 0 0 17 17 28 22 39 14 22 22 3 3 3 32 1 4 4 5 5 2 4	\$0 26 6, 67 37, 51 0 0 32 0 41 4 4 4 23 33 19 13 4 6 6 6 7 37 1 1 1 1 1 1 1 1 1 1 1 1 1 1 1 1 1	\$\frac{\sqrt{8B}}{2} \\ \frac{0}{7} \\ \frac{0}{0} \\ \frac{0}{0} \\ \frac{1}{0} \\ \frac{1}{0} \\ \frac{0}{0} \\ \frac{1}{0}	
hn TALS atting: (9th in A.L.) AVER ams tera string bboge wards ckson edo odwin kson, D kson, D kson, D kson, D kson, B moteaux ckanin varales vevool well motall erera alailey field ga	13 82 8 82 8 28 22 23 23 24 25 25 26 26 18 28 26 26 26 26 26 26 26 27 27 27 24 24 16 6 27 27 24 16 6 27 27 27 24 16 6 16 27 27 27 24 16 6 16 27 27 27 24 16 6 16 27 27 27 24 16 6 16 27 27 27 24 24 16 6 16 27 27 27 24 24 16 6 16 27 27 27 24 24 16 6 16 27 27 27 24 24 16 6 16 27 27 27 24 24 16 6 16 27 27 27 24 24 16 6 16 27 27 27 24 24 16 6 16 27 27 27 24 24 16 6 16 27 27 27 24 24 16 27 27 27 27 27 24 24 16 27 27 27 27 27 24 26 27 27 27 27 27 27 27 27 27 27 27 27 27	\$ 6 6 99 1 34 2 159 6 103 0 0 5 6 103 0 0 5 6 103 0 5 6 103 0 5 6 103 0 5 7 8 129 1 5 9 129 1 5 9 129 1 5 9 129 1 5 9 129 1 5 9 129 1 5 9 129 1 5 9 129 1 5 9 129 1 5 9 129 1 6 1 7 1 7 1 8 1 8 1 8 1 9 1 9 1 9 1 9 1 9 1 9 1 9 1 9 1 9 1 9	162 AB 262 85 546 285 200 0 0 396 27 484 319 241 319 241 315 113 486 417	R 32 4 67 29 26 0 1 1 1 2 0 4 8 3 3 5 6 3 3 6 3 6 7 9 9 6 7 9 9 8 8 8 8 8 8 8 8 8 8 8 8 8 8 8 8 8	4 31 4 75 23 165 70 50 0 2 2 3 105 136 85 73 12 127 127 3 3 155 103	0 6 8 108 108 24 235 103 0 0 3 3 3 1 155 18 202 115 115 117 172 4 41 197 197	0 33 28 11, 1 17, 9 9 0 0 1, 5 5 5 0 29 3 3 3 18, 17, 17 17, 17 7 7 7	169.0 1444.1	181 1590 HR 6 0 133 2 0 0 1 0 0 7 7 4 8 8 1 1 1 1 1 1 1 1 1 1 1 1 1 1 1 1 1	725 RBI 38 2 64 42 20 0 0 11 0 42 1 62 35 36 35 0 10 63 49 4	888 15 3 29 23 12 0 0 17 0 28 2 2 3 14 2 2 3 3 14 2 2 3 14 2 2 3 3 4 4 1 4 1 4 1 4 1 4 1 4 1 4 1 4 1 4	\$0 26 6 67 37 51 0 0 4 4 4 4 4 4 4 4 2 3 3 19 3 19 2 0 0 0 0 0 0 0 0 0 0 0 0 0 0 0 0 0 0	\$\frac{\sqrt{8B}}{2} \\ \frac{0}{7} \\ \frac{0}{0} \\ \frac{0}{0} \\ \frac{1}{0} \\ \frac{1}{0} \\ \frac{0}{0} \\ \frac{1}{0}	
hn TALS Atting: (9th in A.L.) AVER ams tera strine bbage wards ckson do do down kson, D kson, D kson, D kson, B wood midreaux ckanin railes rwood well dall rera alley pield ga ga ga ga ga ga ga ga ga ga ga ga ga	13 82 8 AV 28 29 20 20 20 20 20 20 20 20 20 20 20 20 20	\$ 6 99 1 24 24 25 25 25 25 25 25 25 25 25 25 25 25 25	1980 AB 262 85 546 546 285 200 0 8 8 115 115 127 484 485 15 113 486 486 416 416	R 32 4 57 29 26 0 1 1 12 12 12 12 12 12 12 12 12 12 12 12	4 31 IS ST. H 75 75 76 76 70 90 90 90 90 90 90 90 90 90 90 90 90 90	0 6 ATISTI TB 108 24 235 103 67 0 0 0 155 8 202 115 118 172 172 172 172 172 172 172 173 173 174 175 175 175 175 175 175 175 175	0 33 28 11, 1 1, 17, 9 9 9 0 0 29 3 3 18, 17, 17, 17, 17, 17, 17, 17, 17, 17, 17	169.0 1444.1	181 1590 HR 6 0 133 2 0 0 1 0 0 7 7 4 8 8 1 1 1 1 1 1 1 1 1 1 1 1 1 1 1 1 1	RBI 38 2 2 64 42 20 0 111 11 12 12 13 13 13 13 13 13 13 13 13 13 13 13 13	BB 15 3 29 12 0 0 17 7 0 28 2 3 3 3 2 4 4 4 4 3 3 3 3 3 4 4 4 3 3 3 3	\$0 25 6 6 6 6 7 37 5 1 0 0 0 32 4 4 4 2 33 1 13 14 4 6 6 6 6 7 7 7 7 8 7 8 8 8 8 8 8 8 8 8 8	\$\frac{\sqrt{8B}}{2} \\ \frac{0}{7} \\ \frac{0}{0} \\ \frac{0}{0} \\ \frac{1}{0} \\ \frac{1}{0} \\ \frac{0}{0} \\ \frac{1}{0}	
titting: (9th in A.L.) AVER amms tera strino bage wards ckson edo odowin ckson, D kson, R miston miston midreaux ckchain rales well mid all well mid all sere sere sere sere sere sere sere se	13 82 8 AV 28 28 27 27 30 24 25 20 26 36 30 66 26 27 27 24 16 46 46 24 24	\$ 6 5 99 1 344 2 159 6 103 0 5 5 103 0 5 5 103 0 5 5 103 0 5 5 103 0 5 7 129 3 97 4 34 1 129 8 131 1 129 8 131 1 144 8 133 7 121 8 133 7 121 8 131 8 1	162 AB 262 85 546 285 200 0 8 115 0 396 277 484 319 241 73 485 15 113 486 417 30 411 416 486	R 32 4 67 29 26 26 26 31 36 58 2 13 64 52 31 55 61	4 31 US ST. 165 70 50 0 2 2 2 3 3 0 5 105 5 7 3 105 105 105 105 105 105 105 105 105 105	0 6 8 108 108 24 235 103 67 0 0 3 3 1 15 2 2 2 2 2 2 2 2 2 3 1 3 1 3 1 1 1 1 1 1	0 33 28 11 1 1 17 9 0 0 1 1 5 5 5 2 8 17 2 2 18 17 2 17 2 18 18 19 19 19 19 19 19 19 19 19 19 19 19 19	38 2 3 3 3 3 3 3 3 3 3 3 3 3 3 3 3 3 3 3	HR 6. 0 0 13 8 2 0 0 1 1 0 0 0 1 0 0 0 0 0 0 0 0 0 0 0	725 R81 38 2 20 0 0 0 11 12 62 35 36 36 36 36 36 49 40 10 45 57	BB 15 15 23 29 22 23 20 0 0 0 7 17 17 22 28 32 24 4 4 4 4 3 3 3 22 24 3 3 3 3 3 3 3	\$0 26 6 6 6 6 7 5 5 1 0 0 0 0 4 4 4 4 4 2 2 6 6 6 7 7 1 1 1 1 1 1 1 1 1 1 1 1 1 1 1	\$\frac{\sqrt{8B}}{2}\$ \$\frac{2}{0}\$ \$\frac{0}{7}\$ \$\frac{7}{10}\$ \$\frac{2}{0}\$ \$\frac{0}{0}\$ \$\frac{1}{10}\$ \$\frac{1}{10}\$ \$\frac{3}{3}\$ \$\frac{3}{4}\$ \$\frac{4}{1}\$ \$\frac{1}{10}\$ \$\frac{1}{3}\$ \$\frac{3}{3}\$ \$\frac{3}{3}\$ \$\frac{4}{1}\$ \$\frac{1}{10}\$ \$\frac{3}{3}\$ \$\f	
hn TALS atting: (9th in A.L.) AVER ams tera strinc bbage wards ckson edo odwin ckson, D kson, R mistion mistion ndreaux ckchain rales wedl did ga era talege field ga ga ga ga ga ga ga ga ga ga ga ga ga	13 82 8 AV 28 29 20 20 20 20 20 20 20 20 20 20 20 20 20	\$ 6 5 99 1 344 2 159 6 103 0 5 5 103 0 5 5 103 0 5 5 103 0 5 5 103 0 5 7 129 3 97 4 34 1 129 8 131 1 129 8 131 1 144 8 133 7 121 8 133 7 121 8 131 8 1	1980 AB 262 85 546 546 285 200 0 8 8 115 115 127 484 485 15 113 486 486 416 416	R 32 4 57 29 26 0 1 1 12 12 12 12 12 12 12 12 12 12 12 12	4 31 IS ST. H 75 75 76 76 70 90 90 90 90 90 90 90 90 90 90 90 90 90	0 6 ATISTI TB 108 24 235 103 67 0 0 0 155 8 202 115 118 172 172 172 172 172 172 172 173 173 174 175 175 175 175 175 175 175 175	0 33 28 11, 1 1, 17, 9 9 9 0 0 29 3 3 18, 17, 17, 17, 17, 17, 17, 17, 17, 17, 17	169.0 1444.1	HR 6 0 0 13 3 2 2 0 0 0 7 7 4 4 8 8 1 6 6 0 0 3 3 12 2 9 0 0 1 12 12 12 12 12 12 12 12 12 12 12 12 1	RBI 38 2 2 64 42 20 0 111 11 12 12 13 13 13 13 13 13 13 13 13 13 13 13 13	BB 15 3 29 12 0 0 17 7 0 28 2 3 3 3 2 4 4 4 4 3 3 3 3 3 4 4 4 3 3 3 3	\$0 25 6 6 6 6 7 37 5 1 0 0 0 32 4 4 4 2 33 1 13 14 4 6 6 6 6 7 7 7 7 8 7 8 8 8 8 8 8 8 8 8 8	\$\frac{\sqrt{8}}{2}\$ \$\frac{2}{0}\$ \$\frac{2}	
thing: (9th in A.L.) AVER ams itera sisting tiera sisting bibage wards chean edd che	13 82 8 AV 28 28 27 29 20 20 26 8 8 8 8 8 6 9 6 9 16 9 6 9 20 9 27 27 27 24 16 9 16 9 26 9 26 9 26 9 26 9 26 9 26 9	S 6 65 99 1 344 2 155 6 103 6 12 7 12 8 13 8 13 7 12 8 13 8 13 7 12 8 13 8 13 8 13 7 12 8 13 8 13 8 13 8 13 8 14 8 15 8 14 8 15 8 15 8 15 8 15 8 15 8 15 8 15 8 15	162 1980	R 32 4 4 57 29 26 0 0 1 1 29 26 26 26 26 26 26 27 22 26 26 27 27 27 28 28 28 28 28 28 28 28 28 28 28 28 28	4 31 HS ST. H 75 23 165 50 0 0 0 0 0 0 0 0 0 0 0 0 0 0 0 0 0	0 6 10 108 24 24 25 103 67 67 67 67 103 105 105 202 202 115 118 17 202 215 3 202 215 203 203 203 203 203 203 203 203 203 203	0 33 28 11, 17, 9 17, 9 0 0, 1, 15, 16, 17, 17, 17, 17, 17, 17, 17, 17, 17, 17	38 2 2 3 3 3 46	HR 6 0 0 13 8 8 2 0 0 0 0 1 1 1 1 1 1 1 1 1 1 1 1 1 1 1	RBI 38 2 2 20 0 0 11 11 0 42 11 1 1	BBB 15 3 29 223 12 0 0 0 17 0 0 28 28 22 3 3 2 1 4 4 65 5 24 24 3 3 3 4 3 4 4 3 6 6 3 4 3 6 6 3	\$\frac{\$\scrt{\crt{\$\scrt{\$\scrt{\$\scrt{\$\scrt{\$\scrt{\$\scrt{\$\scrt{\$\scrt{\$\sin}}}}}}}}}} \scrt{\scrt{\$\scrt{\$\scrt{\$\scrt{\$\scrt{\$\scrt{\$\scrt{\$\scrt{\$\scrt{\$\scrt{\csin}}}}}}}}}} \scrt{\scrt{\$\scrt{\crt{\$\scrt{\$\scrt{\$\scrt{\$\scrt{\$\scrt{\$\scrt{\$\scrt{\$\scrt{\$\sin}}}}}}}}} \scrt{\$\scrt{\$\scrt{\$\scrt{\$\scrt{\$\scrt{\$\scrt{\$\scrt{\$\scrt{\$\scrt{\$\scrt{\$\scrt{\$\scrt{\$\scrt{\$\scrt{\$\scrt{	\$\frac{\sqrt{88}}{2}\$ \$\frac{2}{0}\$ \$\frac{0}{7}\$ \$\frac{7}{0}\$ \$\frac{0}{0}\$ \$\frac{0}{0}\$ \$\frac{1}{0}\$ \$1	
atting: (9th in A.L.) AVER Jams Jera Jera Jera Jera Jera Jera Jera Jera	13 82 8 28 22 23 25 25 25 26 26 30 30 30 30 30 30 30 30 30 30 30 30 30	S 6 6 99 1 24 2 150 5 103 5 103 6 103 6 103 6 103 6 103 6 103 6 103 6 103 6 103 6 103 6 103 6 103 7 14 8 14 8 13 8 13 8 13 8 13 8 13 8 13 8 13 8 13	162 1980	R 32 4 4 4 6 6 6 6 6 6 6 6 6 6 6 6 6 6 6 6	4 31 H 75 ST. H 75 ST. ST. ST. ST. ST. ST. ST. ST. ST. ST.	0 6 8 ATISTI 18 108 24 25 25 26 27 3 3 3 0 0 2 15 8 2 2 2 3 3 1 2 3 1 2 3 1 2 3 1 2 3 1 2 3 1 3 1	0 33 2B 11 1 1 1 1 1 7 9 9 9 9 1 1 5 5 0 0 2 9 1 1 1 7 7 7 7 7 7 8 8 1 1 7 7 7 8 8 8 8	38 38 2 0 0 0 0 0 0 0 0 0 0 0 0 0	HR 6 0 0 113 8 2 0 0 0 0 7 4 4 8 1 6 6 0 0 3 3 12 9 9 9 9 H	RBI 38 2 2 20 0 0 0 0 42 20 0 0 0 42 20 0 0 0	BB 15 3 15 29 29 20 0 0 17 7 7 0 0 28 29 39 14 4 22 1 1 4 4 63 3 3 2 1 3 3 3 3 3 3 3 3 3 3 3 3 3 3 3	\$0 26 6 6 6 6 7 5 5 1 0 0 0 0 4 4 4 4 4 2 2 6 6 6 7 7 1 1 1 1 1 1 1 1 1 1 1 1 1 1 1	\$\frac{\sqrt{8}}{2}\$ \$\frac{\sqrt{8}}{0}\$ \$\frac{2}{7}\$ \$\frac{0}{0}\$ \$\frac{0}{2}\$ \$\frac{2}{2}\$ \$\frac{0}{0}\$ \$\frac{0}{0}\$ \$\frac{0}{0}\$ \$\frac{0}{1}\$ \$\frac{1}{4}\$ \$\frac{1}{4}\$ \$\frac{1}{1}\$ \$\frac{1}{2}\$ \$\	
hn TALS atting: (9th in A.L.) AVER ams teta sisting bbage wards ckson,	13 82 8 8 8 8 8 8 9 9 9 9 9 9 9 9 9 9 9 9	S 6 6 99 1 24 2 150 5 103 5 103 6 103 6 103 6 103 6 103 6 103 6 103 6 103 6 103 6 103 6 103 6 103 7 14 8 14 8 13 8 13 8 13 8 13 8 13 8 13 8 13 8 13	162 1930	R 32 4 4 57 29 26 0 0 1 1 29 26 26 26 26 26 26 27 22 26 26 27 27 27 28 28 28 28 28 28 28 28 28 28 28 28 28	4 31 HS ST. H 75 23 165 50 0 0 0 0 0 0 0 0 0 0 0 0 0 0 0 0 0	0 6 10 108 24 24 25 103 67 67 67 67 103 105 105 202 202 115 118 17 202 215 3 202 215 203 203 203 203 203 203 203 203 203 203	0 33 2B 11 1 1 1 1 1 7 9 9 9 0 0 0 1 1 1 1 1 7 7 7 2 2 9 1 1 1 1 7 1 7 1 7 1 7 1 7 1 7 1 7 1 7	38 2 2 3 3 3 46	HR 6. 0 133 2 2 2 0 0 1 1 0 0 1 1 2 1 2 1 2 1 2 1 2	RBI 38 2 2 20 0 0 11 11 0 42 11 1 1	BBB 15 3 29 223 12 0 0 0 17 0 0 28 22 3 3 3 24 24 22 24 3 3 3 3 3 3 3 3 3	\$\frac{\$\scrt{\crt{\$\scrt{\$\scrt{\$\scrt{\$\scrt{\$\scrt{\$\scrt{\$\scrt{\$\scrt{\$\sin}}}}}}}}}} \scrt{\scrt{\$\scrt{\$\scrt{\$\scrt{\$\scrt{\$\scrt{\$\scrt{\$\scrt{\$\scrt{\$\scrt{\csin}}}}}}}}}} \scrt{\scrt{\$\scrt{\crt{\$\scrt{\$\scrt{\$\scrt{\$\scrt{\$\scrt{\$\scrt{\$\scrt{\$\scrt{\$\sin}}}}}}}}} \scrt{\$\scrt{\$\scrt{\$\scrt{\$\scrt{\$\scrt{\$\scrt{\$\scrt{\$\scrt{\$\scrt{\$\scrt{\$\scrt{\$\scrt{\$\scrt{\$\scrt{\$\scrt{	\$\frac{\sqrt{8B}}{2}\$ \$\frac{2}{\circ}\$ \$2	
hn TALS atting: (9th in A.L.) AYER ams lera string lera string bbage wards ckson edo odowin ckson, D kson, D kson, D kson, D kson, B inston dideaux ckchamin rales werd andial era alialley field gg art fifting fifting regar TALS tching: (7th in A.L.) AYER O'GO essik chett	13 82 8 AV 28 28 27 29 20 20 26 36 38 28 26 30 31 44 32 32 32 32 32 32 32 32 32 32 32 32 32	S 6 6 99 1 34 2 150 6 103 0 0 1 0 5 1 0 5 6 103 0 0 1 0 5 1 103 0 0 5 1 103 0 0 5 1 103 0 0 5 1 103 0 0 5 0 0 0 5 0 0 0 5 0 0 0 5 0 0 0 5 0 0 0 5 0 0 5	162 1980 AB 262 262 285 385 546 0 0 0 0 115 0 0 27 27 319 244 484 410 30 41 416 5530	TWI R 32 4 4 57 7 6 6 6 6 6 6 6 6	4 31 IS ST. H 175 23 1655 23 1655 23 1655 23 1655 23 165 165 165 165 165 165 165 165 165 165	0 6 10 108 24 108 2235 103 103 103 103 103 103 103 103 103 103	0 33 33 28 11 11 17 9 9 9 0 0 1 1 1 5 5 0 0 2 9 1 1 1 1 7 7 7 1 1 1 1 7 7 1 1 1 1 1 1	169.0 1444.1 38 2 0 0 7 7 0 0 0 0 0 0 0 0 0 0 0 0 0 0 0	HR 6 6 0 3 13 8 2 2 0 0 0 1 1 0 0 5 5 0 0 0 1 1 0 0 1 1 1 1	R8I 38 2 2 20 50 0 0 0 0 42 42 42 42 42 42 42 42 42 42 42 42 42	BB 15 3 3 29 12 10 10 17 17 17 17 18 18 18 18 18 18 18 18 18 18 18 18 18	\$\frac{\$\scrt{s0}}{26}\$ \$\frac{26}{6}\$ \$\frac{6}{6}\$ \$\frac{6}{37}\$ \$\frac{37}{37}\$ \$\frac{31}{37}\$ \$\frac{3}{37}\$ \$\frac{3}{37}\$ \$\frac{3}{37}\$ \$\frac{3}{37}\$ \$\frac{3}{4}\$ \$\frac{4}{42}\$ \$\frac{42}{42}\$ \$\frac{42}{33}\$ \$\frac{33}{33}\$ \$\frac{33}{32}\$ \$\frac{33}{33}\$ \$\frac{33}{32}\$ \$\frac{33}{33}\$ \$\frac{33}{32}\$ \$	\$\frac{\sqrt{8B}}{2}\$ \$\frac{2}{0}\$ \$\frac{0}{7}\$ \$\frac{7}{0}\$ \$\frac{0}{0}\$ \$\frac{0}{1}\$ \$\frac{1}{1}\$ \$\frac{1}{1}\$ \$\frac{1}{1}\$ \$\frac{1}{1}\$ \$\frac{1}{1}\$ \$\frac{1}{1}\$ \$\frac{1}{3}\$ \$\frac{3}{62}\$ \$\frac{3}{42}\$ \$\frac{1}{42}\$ \$\frac{4}{42}\$	
hn TALS atting: (9th in A.L.) AVER ams leta string strin	13 82 8 AV 28 28 27 29 20 20 26 26 30 31 16 26 20 20 27 27 24 4 16 44 25 26 4 4 4 25 26 4 4 4 6 6 6 0 0 0 8	S 6 6 99 1 34 2 150 6 103 0 0 1 0 5 1 0 5 6 103 0 0 1 0 5 1 103 0 0 5 1 103 0 0 5 1 103 0 0 5 1 103 0 0 5 0 0 0 5 0 0 0 5 0 0 0 5 0 0 0 5 0 0 0 5 0 0 5	162 1980 AB 262 262 285 385 546 0 0 0 0 115 0 0 27 27 319 244 484 410 30 41 416 5530	R 32 4 4 4 6 7 67 67 67 67 67 67 67 67 67 67 67 67	4 31 IS ST. H. T.	0 6 10 108 24 108 2235 103 103 103 103 103 103 103 103 103 103	0 33 33 28 111 1, 1, 7, 9 9 9 9 0 0 0 1, 1, 1, 7, 9 9 9 2, 9 1, 1, 1, 7, 1, 1, 1, 1, 1, 1, 1, 1, 1, 1, 1, 1, 1,	38 2 2 0 7 7 0 0 0 0 0 0 0 0 0 0 0 0 0 0 0	HR 6. 0. 3.3 2.2 2.0 0. 0. 1. 0. 5. 0. 0. 1. 1. 0. 5. 0. 0. 1. 1. 0. 5. 0. 0. 1. 1. 0. 5. 0. 0. 1. 1. 0. 5. 0. 0. 1. 1. 0. 5. 0. 0. 1. 1. 0. 5. 0. 0. 0. 1. 1. 0. 0. 0. 0. 0. 0. 0. 0. 0. 0. 0. 0. 0.	R8I 38 38 2 2 2 42 42 20 0 0 0 111 0 12 42 62 63 5 35 35 35 35 35 49 4 4 100 45 57 53 4 10 10 10 10 10 10 10 10 10 10 10 10 10	BB 155 253 252 252 252 253 253 253 254 254 254 254 254 254 254 254 254 254	\$0 26 6 6 6 6 70 7 7 1 1 7 1 1 3 1 3	\$\frac{\sqrt{8B}}{2}\$ \$\frac{2}{0}\$ \$\frac{0}{0}\$ \$\frac{0}{0}\$ \$\frac{0}{0}\$ \$\frac{0}{0}\$ \$\frac{1}{0}\$ \$1	
hn TALS atting: (9th in A.L.) AVER ams letra string bbage wards ckson edo odwin kson, D kson, D kson, D kson, D kson, B andreaux ckonin rales well indial erra alialip heid ga ard flong negar TALS Ching: (7th in A.L.) AVER ogo ossik cheett ckson ton	13 82 8 AV 28 28 27 29 30 30 42 42 25 25 26 8 18 28 28 26 30 16 66 26 26 27 27 24 16 46 47 48 25 26 8 W 6 6 0 0 8 7 7 1 0 9	\$ 6 99 4.13 \$ 6 99 1 34 9 9 9 1 8 9 9 9 9 9 4 8 9 9 9 9 8 8 8 7 9 9 9 9 8 8 7 9 9 9 9	182 183 184 185	TWI	4 31 IS ST. H. T.	0 6 10 108 24 108 235 103 103 103 103 103 103 103 103 103 103	0 33 33 28 11 11 17 9 9 9 0 0 1 1 1 5 5 0 0 2 9 1 1 1 1 7 7 7 1 1 1 1 7 7 1 1 1 1 1 1	38 2 2 2 0 7 7 7 1 1 1 1 1 1 1 1 1 1 1 1 1 1 1 1	HR 6. 0. 0. 13. 2. 2. 0. 0. 0. 1. 1. 0. 5. 0. 0. 1. 1. 0. 5. 0. 0. 1. 1. 0. 5. 5. 0. 0. 1. 1. 0. 5. 5. 0. 0. 1. 1. 0. 5. 5. 0. 0. 1. 1. 0. 1. 1. 1. 1. 1. 1. 1. 1. 1. 1. 1. 1. 1.	R8I 38 38 2 2 2 42 42 20 0 0 0 111 0 1 11 0 1 11 1 1 1 1 1 1	BB 15 3 3 29 12 20 10 17 17 17 17 18 18 18 18 18 18 18 18 18 18 18 18 18	\$\frac{\$\scrt{s0}}{26}\$ \$\frac{26}{6}\$ \$\frac{6}{6}\$ \$\frac{6}{37}\$ \$\frac{37}{37}\$ \$\frac{31}{37}\$ \$\frac{3}{37}\$ \$\frac{3}{37}\$ \$\frac{3}{37}\$ \$\frac{3}{37}\$ \$\frac{3}{4}\$ \$\frac{4}{42}\$ \$\frac{42}{42}\$ \$\frac{42}{33}\$ \$\frac{33}{33}\$ \$\frac{33}{32}\$ \$\frac{33}{33}\$ \$\frac{33}{32}\$ \$\frac{33}{33}\$ \$\frac{33}{32}\$ \$	\$\frac{\sqrt{8B}}{2}\$ \$\frac{2}{0}\$ \$\frac{7}{7}\$ \$\frac{7}{0}\$ \$\frac{1}{0}\$ \$1	
hn TALS atting: (9th in A.L.) AVER ams letera string bbage wards ckson edo odwin ckson, D ckson, D ckson, D ckson, D modreaux cockani rates and did did did finel ga ard finel finel ga ard finel finel ga ard tot finel ga ard tot finel g	13 82 8 8 8 8 8 8 8 8 8 8 8 8 8 8 8 8 8 8	\$ 6 99 1 2 34 2 5 103 5 103 5 104 1 2 3 4 1 2 3 1 2 3 1 2 3 1 2 3 1 2 3 1 2 3 1 3 1	182 183 184 185	TWIN R 322 4 4 4 5 7 7 7 7 7 7 7 7 7	4 31 IS ST. H 15 25 25 26 20 0 0 0 2 23 0 0 0 2 23 0 0 1 1 1 1 1 1 1 1 1 1 1 1 1 1 1 1 1	0 6 10 108 24 235 6 103 3 3 3 3 3 3 3 105 105 105 105 105 105 105 105 105 105	0 33 33 28 11 11 17 9 9 9 9 9 1 1 1 17 2 2 3 3 2 3 3 18 11 17 17 17 17 17 17 17 17 17 17 17 17	38 2 2 2 9 9 9 1 1 1 1 1 1 1 1 1 1 1 1 1 1	HR 6. 0. 0. 13. 2. 2. 0. 0. 0. 1. 1. 0. 5. 0. 0. 1. 1. 0. 5. 0. 0. 1. 1. 0. 5. 5. 0. 0. 1. 1. 0. 5. 5. 0. 0. 1. 1. 0. 5. 5. 0. 0. 1. 1. 0. 1. 1. 1. 1. 1. 1. 1. 1. 1. 1. 1. 1. 1.	R881 388 2 4 644 200 0 0 11 11 11 12 622 625 636 88 81 10 63 637 637 637 637 638 839 839 839 839 838 839 838 839 839 8	BB 15 3 3 29 12 20 0 0 17 17 17 17 17 17 17 17 17 17 17 17 17	\$\frac{\$\scrt{s0}}{26}\$ \$\frac{26}{6}\$ \$\frac{6}{6}\$ \$\frac{6}{37}\$ \$\frac{37}{37}\$ \$\frac{31}{51}\$ \$\frac{3}{9}\$ \$\frac{3}{9}\$ \$\frac{3}{9}\$ \$\frac{3}{13}\$ \$\frac{46}{6}\$ \$\frac{6}{36}\$ \$\frac{5}{36}\$ \$\frac{36}{702}\$ HR HR 7 7 7 13 2 2 15 15	\$\frac{\sqrt{88}}{2}\$ \$\frac{2}{0}\$ \$\frac{7}{7}\$ \$\frac{7}{0}\$ \$\frac{3}{3}\$ \$\frac{3}{4}\$ \$\frac{4}{4}\$ \$\frac{1}{1}\$ \$\frac{1}{1}\$ \$\frac{7}{0}\$ \$\frac{3}{0}\$ \$3	
hn TALS atting: (9th in A.L.) AVER ams hera sisting her	13 82 8 AV 28 28 27 29 29 26 26 8 8 28 26 20 26 26 8 18 28 28 26 26 30 16 66 26 26 20 20 20 26 26 8 8 7 1 0 1 0 16 16 16 16 16 16 16 16 16 16 16 16 16	\$ 6 99 4.13 \$ 6 99 1 34 2 150	182 183 184 185	TWI R 32 4 4 67 7 29 26 60 1 1 1 1 1 1 1 1 1	4 31 IS ST, H 175 23 23 195 20 2 2 23 23 105 2 2 23 105 2 2 2 23 105 2 2 2 2 2 2 2 2 2 2 2 2 2 2 2 2 2 2 2	0 6 10 108 24 109 25 20 20 3 3 3 115 8 20 20 115 115 117 12 4 4 119 12 12 13 13 16 17 18 18 18 18 18 18 18 18 18 18 18 18 18	0 33 33 28 11, 1 17, 17, 17, 17, 17, 17, 17, 17, 17, 17,	169.0 1444.1 38 2 2 0 0 7 0 0 0 0 0 0 0 0 0 0 0 0 0 0 0	HR 6. 0. 133 2. 2. 2. 2. 2. 2. 2. 2. 2. 2. 2. 2. 2.	RBI 38 38 2 2 64 42 42 20 0 0 0 11 11 0 0 0 0 0 0 0 0 0 0 0 0	BB 155 222 22 22 22 22 22 22 22 22 22 22 22	\$\begin{array}{c} \$\sc{\$0}\$ & \$26\$ & \$6\$ &	\$\frac{\sqrt{8B}}{2}\$ \$\frac{2}{0}\$ \$2	
hn TALS atting: (9th in A.L.) AVER ams tera ams tera string bbbage wards ckson edo odwin ckson, D ckson, D ckson, D ckson, D ckson, D ckson, D ckson, T challed add add add add add add add add add a	13 82 8 AV 28 28 27 29 29 26 26 8 8 28 26 20 26 26 8 18 28 28 26 26 30 16 66 26 26 20 20 20 26 26 8 8 7 1 0 1 0 16 16 16 16 16 16 16 16 16 16 16 16 16	\$ 6 99 1 24 34 4 34 4 34 4 34 4 34 4 34 4 34 4	162 1930	R 322 4 4 5 5 6 6 6 6 6 6 6 6 6 6 6 6 6 6 6 6	4 31 IS ST. H 15 23 265 50 0 0 22 23 0 0 23 0 0 15 55 55 55 19 19 127 127 127 127 128 1468 C6 1 1 0 0 0 8 8 0 0 0 0 0 8 0 0 0 0 0 8 8 0	0 6 8 ATISTI TB 108 108 108 108 108 108 108 108 108 108	0 33 33 28 11 11 17 9 9 9 9 1 1 1 17 2 2 3 3 3 2 3 18 11 17 17 17 17 17 17 17 17 17 17 17 17	38 2 2 2 2 2 2 2 2 2 2 2 2 2 2 2 2 2 2 2	HR 1590 HR 6 6 6 6 6 6 6 6 6	R881 388 2 264 20 0 0 0 1 1 1 1 2 2 2 2 2 2 2 2 2 2 2 3 3 4 2 4 2 4 2 4 2 6 6 6 6 6 6 6 6 6 6 6 6 6	BB 15 3 3 29 12 20 0 0 17 17 17 17 17 17 17 17 17 17 17 17 17	\$\frac{\$\scrt{s0}}{26}\$ \$\frac{26}{6}\$ \$\frac{6}{6}\$ \$\frac{6}{37}\$ \$\frac{6}{31}\$ \$\frac{37}{31}\$ \$\frac{3}{19}\$ \$\frac{3}{22}\$ \$\frac{2}{33}\$ \$\frac{13}{44}\$ \$\frac{4}{42}\$ \$\frac{2}{33}\$ \$\frac{13}{19}\$ \$\frac{6}{36}\$ \$\frac{6}{36}\$ \$\frac{6}{36}\$ \$\frac{1}{36}\$ \$\frac{7}{7}\$ \$\frac{1}{3}\$ \$\	\$\frac{\sqrt{88}}{2}\$ \$\frac{2}{0}\$ \$\frac{7}{7}\$ \$\frac{7}{0}\$ \$\frac{2}{0}\$ \$\frac{7}{0}\$ \$7	
atting: (9th in A.L.) AVER ams ans atter ams ans atter ans ans ans ans ans ans ans ans ans ans	13 82 8 8 8 8 8 8 8 8 8 8 8 8 8 8 8 8 8 8	\$ 6 99 1 24 25 25 25 25 25 25 25 25 25 25 25 25 25	162 1980	R 322 4 4 4 5 5 6 5 6 6 6 6 6 6 6 6 6 6 6 6 6	4 31 IS ST. H 125 ST. 23 165 ST. 25 S	0 6 8 ATISTI 18 108 24 23 109 109 109 109 109 119 119 129 129 129 129 129 129 129 12	0 33 33 28 11 11 17 9 9 0 0 0 1 1 5 0 0 2 9 1 1 1 1 7 7 7 7 7 7 7 7 7 7 7 7 7 7 7	38 2 2 0 0 1444.1 3 14	HR 1590 HR 6 6 6 6 6 6 6 6 6	R881 388 2 644 220 0 0 0 11 11 11 622 35 363 83 35 63 44 10 63 65 57 634 R 8 8 8 8 8 8 8 8 8 8 8 8 8 8 8 8 8 8	BB 15 3 3 29 12 20 0 0 17 17 17 17 17 17 17 17 17 17 17 17 17	\$\begin{array}{c} \$\sc{\$0}\$ & \$26\$ & \$6\$ &	\$\frac{\sqrt{8B}}{2}\$ \$\frac{2}{0}\$ \$2	
hn TALS SETTING: (9th in A.L.) AVER ams hera sisting hera sisting hobage wards Ackson ded down hose skon, R histon didireaux cockanin rariales revood well diding flong	13 82 8 AV 28 28 27 30 30 44 25 26 26 8 8 8 8 8 8 8 8 8 8 8 8 8 8 8 8 8	S G G 4.13 S G 99 1 34 2 150 5 103 5 103 5 103 6 103 6 103 6 103 7 15 8 131 8 131 7 12 8 134 8 131 7 12 8 138 8 131 6 146	162 1980	TWI	4 31 IS ST. H 175 23 23 195 195 20 2 2 23 195 195 195 195 195 195 195 195 195 195	0 6 10 108 24 235 103 235 103 3 3 3 1 15 8 8 202 202 115 118 117 4 4 4 119 127 15 5 5 5 5 5 7 10 8 8 8 8 10 8 10 8 10 8 10 8 10 10 10 10 10 10 10 10 10 10 10 10 10	0 33 33 33 28 111 1,17 17,19 9 9 0 0 1,1 2,2 3 3 3 18,8 19,7 11,7 17,1 17,1 17,1 17,1 17,1 17,1	38 2 2 0 7 7 0 1 1 1 1 1 1 1 1 1 1 1 1 1 1 1 1	HR 6. 0 133 2 2 2 2 2 2 2 2 2 2 2 2 2 2 2 2 2 2	RBI 38 2 2 64 220 0 0 0 11 1 1 1 2 5 8 5 5 3 2 2 2 2 1 2 1 1 1 2 2 2 2 2 2 2 2 2 2	BBB 15 3 3 29 12 10 0 0 28 8 15 15 15 16 16 16 16 16 16 16 16 16 16 16 16 16	\$\begin{array}{c} \$\sc{\$0}\$ & \$26\$ & \$6\$ & \$6\$ & \$6\$ & \$6\$ & \$6\$ & \$7\$ &	\$\frac{\sqrt{8B}}{2}\$ \$\frac{2}{0}\$ \$\frac{7}{0}\$ \$7	6
hn TALS atting: (9th in A.L.) AVER ams hera sisting hera sisting hera sisting hobage words okokon dedo downin kson, D kson, D kson, D kson, D kson, B histon didreaux ckanin rarales rwwood well dall defen flong negar TALS tching: (7th in A.L.) AVER TOPO SISSIA TOPO S	13 82 8 8 8 8 8 8 8 8 8 8 8 8 8 8 8 8 8 8	S G G 4.13 S G 99 1 34 2 150 5 103 5 103 5 103 6 103 6 103 6 103 7 15 8 131 8 131 7 12 8 134 8 131 7 12 8 138 8 131 6 146	162 1980	R 322 4 4 4 5 5 6 5 6 6 6 6 6 6 6 6 6 6 6 6 6	4 31 IS ST. H 125 ST. 23 165 ST. 25 S	0 6 8 ATISTI 18 108 24 23 109 109 109 109 109 119 119 129 129 129 129 129 129 129 12	0 33 33 28 11 11 17 9 9 0 0 0 1 1 5 0 0 2 9 1 1 1 1 7 7 7 7 7 7 7 7 7 7 7 7 7 7 7	38 2 2 0 0 1444.1 3 14	HR 1590 HR 6 6 6 6 6 6 6 6 6	R881 388 2 644 220 0 0 0 11 11 11 622 35 363 83 35 63 44 10 63 65 57 634 R 8 8 8 8 8 8 8 8 8 8 8 8 8 8 8 8 8 8	BB 15 3 3 29 12 20 0 0 17 17 17 17 17 17 17 17 17 17 17 17 17	\$\begin{array}{c} \$\sc{\$0}\$ & \$26\$ & \$6\$ & \$6\$ & \$6\$ & \$6\$ & \$6\$ & \$7\$ &	\$\frac{\sqrt{8B}}{2}\$ \$\frac{2}{0}\$ \$\frac{7}{0}\$ \$7	6

Batting: (13th in A.L.)			1981 1	TWINS !	STATISTI	CS							
						2000 H		200	(1-00)	1855)			
PLAYER	AVG	G	AB	R	н тв	2B	3B	HR	RBI	ВВ	SO	SB	
Adams	.209	72	220	13 4		10	0	2	24	20	26	0	
Baker	.182	40	66		2 18	0	3	0	6	1	8	0	• • • • •
Butera	.240	40 62	167	61 13 4	2 18 0 49	7	·····j····		18	22	8 14	ŏ	
Castino	.268	101	381	41 10	2 151	13	ģ	6	36	18	52	A	
Corcoran	.176	22	51			3		0	4	6	92		• • • •
ngle	.258	22 82	248	29 6		1/1	<u>/</u>	5	32	6 13	37	······	••••
aedo	.195	12	41		8 10	0			6	1	57 5		
underburk	.200	8	15		3 4								
Gaetti	.192	9	26		5 11					4		······	
Goodwin	.225	59	151	18 3	4 48	6		5	17	16	32		
latcher	.255	99	377	36 9		23			37	15	29		
tatoner Arbek	.239	24	67	5 1	6 24	43			31	15			
	.263	54	175	17 4		g			28	10	9 15	······	
ackson, R	.125							4		10		4	
ohnston	.125	7	16		2 2				0		5		
audner	.163	14	225	21 5	2 2 7 15 2 73	4		4	5 18	j	17 40		
Mackanin						/	1	4		/			
owell	.239	80	264	30 6	3 86	!	3		25	1/	31	!	
Smalley	.263	56	167	24 4		/	1	/	22	31	24	0	
Smith	.200	15	40	4	8 12		0	1		0	3	0	
Sofield	.176	41	102	9 1 42 7	8 20	2	0	0	5	8	22	3	
Vard	.264	85	295	42 7	8 106	7	6	3	29	28	48	5	
Vashington	.226	28	84	8 1	9 24	3	1	0	5	4	14	4	
Vilfong	.246	93	305	32	5 101	11	3	3	19	29 17	43	2	
Vynegar	.247	47	150	11 3	7 42	5	0	0	10	17	9	0	
OTALS	.240	110	3676	378 88	4 1244	147	36	47	359	275	497	34	
LAYER rroyo	W L 7 10	3.94	G 23	19 C	G SHO 2 0	SV	128.1	H 144	R	ER 56	HR 11	8B 34	
Cooper	1 5	4.27	27		0 0	0	58.2	61	33	28	9	32	
Corbett		2.56	54	0	ň	17	87.2	80	29	28 25		34	
		3.86			· · · · · · · · · · · · · · · · · · ·	0	91.1						
			1/	1/					48	39	7	31	
rickson	3 8		14	14	1 0			93	33 29 48	39	7	31	
rickson elton	3 8 0 0	54.00			0 0 1 1	0	1.1		6	39 6	7 1	31 2	
rickson elton lavens		54.00 3.58	1 14	0 12	0 0 1 1	0	1.1 78.0	4 76		39 6 31	7 1 6	2 24	
rickson elton lavens lobbs		54.00 3.58 3.00	1 14 4	0 12 0	0 0 1 1 0 0	0 0 0	1.1 78.0 5.2	76 5	6. 33 2	39 6 31 2	7 1 6 0	2 24 6	
rickson elton lavens lobbs ackson, D		54.00 3.58 3.00 4.36	1 14 4	0 12 0	0 0 1 1	0	1.1 78.0 5.2 32.2	76 5 35	6 33 2	39 6 31 2	7 1 6 0	2 24 6 19	
rickson elton lavens lobbs ackson, D Gosman		54.00 3.58 3.00 4.36 4.21	1 14 4 14 19	0 12 0 5 13	0 0 1 1 0 0 0 0 2 1	0 0 0 0 0 5	1.1 78.0 5.2 32.2 94.1	76 5 35 98	6 33 2	39 6 31 2 16 44	7 1 6 0 1	2 24 6 19 34	
rickson elfon lavens lobbs ackson, D Gosman 'Connor	0 0 3 6 0 0 3 3 3 9 3 9	54.00 3.58 3.00 4.36 4.21 5.91	1 14 4 14 19 28	0 12 0 5 13	0 0 1 1 0 0 0 0 2 1 0 0	0 0 0 0 5	1.1 78.0 5.2 32.2 94.1 35.1	4 76 5 35 98 46	6 33 2 16 49 27	39 6 31 2 16 44 23	7 1 6 0 1 8 3	2 24 6 19 34 30	
rickson elton lavens lobbs ackson, D Gosman 'T Connor edfern		54.00 3.58 3.00 4.36 4.21 5.91 4.06	1 14 4 14 19 28	0 12 0 5 13 0 23	0 0 1 1 0 0 0 0 2 1 0 0 3 0	0 0 0 0 0 5	1.1 78.0 5.2 32.2 94.1 35.1 141.2	4 76 5 35 98 46 140	6 33 2 16 49 27 70	39 6 31 2 16 44 23 64	7 1 6 0 1 8 3 12	2 24 6 19 34 30 52	
rickson elton avens davens lobbs ackson, D oosman 'Connor eeffern	0 0 3 6 0 0 3 3 3 9 3 9	54.00 3.58 3.00 4.36 4.21 5.91 4.06 3.98	1 14 4 14 19 28	0 12 0 5 13 0 23 0	0 0 1 1 0 0 0 0 2 1 0 0 3 0	0 0 0 0 5	1.1 78.0 5.2 32.2 94.1 35.1 141.2 52.0	4 76 5 35 98 46 140 57	6 33 2 16 49 27 70 27	39 6 31 2 16 44 23 64 23		2 24 6 19 34 30 52	
rickson elton davens dobts ackson, D oossman ''Connor eedern lerhoeven ekselic	0 0 0 0 0 0 0 0 0 0 0 0 0 0 0 0 0 0 0	54.00 3.58 3.00 4.36 4.21 5.91 4.06 3.98 3.13	1 14 4 14 19 28 24 25	0 12 0 5 13 0 23 0	0 0 1 1 0 0 0 0 2 1 0 0 3 0 0 0	0 0 0 0 5 0 0	1.1 78.0 5.2 32.2 94.1 35.1 141.2 52.0 22.2	4 76 5 35 98 46 140 57 22	6 33 2 16 49 27 70 27 8	39 6 31 2 16 44 23 64 23	12 4 1	2 24 6 19 34 30 52 14	
rickson reiton avens Johns Joh	0 0 3 6 0 0 3 3 3 9 3 9	54.00 3.58 3.00 4.36 4.21 5.91 4.06 3.98	1 14 4 14 19 28	0 12 0 5 13 0 23 0	0 0 0 1 1 1 0 0 0 0 0 0 0 0 0 0 0 0 0 0	0 0 0 0 5 0 0 0	1.1 78.0 5.2 32.2 94.1 35.1 141.2 52.0	4 76 5 35 98 46 140 57	6 33 2 16 49 27 70 27	39 6 31 2 16 44 23 64 23		2 24 6 19 34 30 52	

ITALS	6 41		.08 23 .98 110	22	13	6	22	150.0 979.2	160 1021	72 486	68 433	11 79	52 376	+
			198	2 TWII	NS ST	ATISTI	CS							
tting: (10th in A.L.)		1788150	(000000	The same	37.0	7 380	1100	, Julia				200		
AYER			G AB	R	H	TB	2B	3B	HR	RBI	BB	SO	SB	×,
unansky	.2	272 12	7 463	77	126	218	30	1	20	46	71 8	101	1	
sh		244 5	5 119	13	29	49 34	6	1	4	13	8	28	. 0	
tera	.2	254 5		9 48	29 32	34	2	0	0	8	17	12	0	
stino	.2	41 11		48	99	141	12	6	6	37	36	51	2	
enreich	.3	303 3	4 99	10	30	42	6	0	2	9	11 10	13 22	0	
gle	.2	26 5	8 186	20	42	65	7	2	4	16	10	22	0	
edo	.2	243 9	0 255	16	62	79	8	0	3	22	16	22	1	
etti		30 14		59	117	225	25	4	25	84	37	107	0	
tcher	.2	49 8	4 277	23 82	69 160	95	13	2	3 23	26	8	27	0	
bek		301 14	0 532	82	160	258	21	4	23	92	54	80	3	
nson		248 8	9 234	26	58	98	10	0	10	33	30	46	0	
udner Ibourne		255 9 235 2	3 306 9 98	37 9	78 23	120 26	19		/	33	34	74	0	
tchell		249 12		48	113	142			0	28	54	53	1	
ialley				46	113	3	11	0	2	40	34	4		
ianey iith		217	4 13 9 23		<u>2</u>							4		
ga		266 7		23	53	74	6	0	0 5	20	8	19	6	
ga Ird		289 15	2 570	85	165	296	33	7	28	29 91	37	105	13	• • • •
ishington		71 11	9 451	48	122	166	17	6	5	39	14	79		•••
ells		04 1		5	11	16		2	ŏ	3		8		
lfong		60 2	5 81	7	13	14	1	0	0	5	7	13	0	• • • •
negar		160 2 209 2	4 86	9	18	25	4	0	1	8	10	12	0	• • • • •
TALS	2	257 16:		657	1427	2193	234	44	148	624	474	887	38	_
tching: (14th in A.L.)														
					00			IP.						
AYER	W		ERA G	GS	CG	SHO	SV	IP	Н	R	ER	HR	BB	
AYER royo	W 0	1 5	.27 7	0	0	0	0	13.2	17	8	8	2	6	
AYER oyo ris	0 1	1 5	.27 .7 .99 23	0 0	0 0		0	13.2 49.2	17 46	8 24	8 22	2 8	6 19	
AYER royo ris stillo	0 1 13	1 5 2 3 11 3	.27 7 .99 23 .66 40	0	0 0 6	0 0 1	0 0 0	13.2 49.2 218.2	17 46 194	8 24	8 22 89	2 8 26	6 19 85	
AYER oyo ris stillo oper	0 1	1 5 2 3 11 3 1 9	.27 7 .99 23 .66 40	0 0 25 1	0 0 6 0	0 0 1 0	0 0 0 0	13.2 49.2 218.2 11.1	17 46 194 14	8 24 96 12	8 22 89	2 8 26 0	6 19 85 11	
AYER royo ris stillo oper rbett	0 1 13	1 5 2 3 11 3 1 9 2 5	.27 7 .99 23 .66 40 .53 6 .32 10	0 0	0 0 6	0 0 1 0	0 0 0 0 3	13.2 49.2 218.2 11.1 22.0	17 46 194 14 27	8 24 96 12 13	8 22 89 12	2 8 26 0 3	6 19 85 11 10	
AYER royo ris stillo oper rbett vis	0 1 13	1 5 2 3 11 3 1 9 2 5 9 4	.27 7 .99 23 .66 40 .53 6 .32 10 .42 63	0 0 25 1	0 0 6 0	0 0 1 0 0	0 0 0 0 3 22	13.2 49.2 218.2 11.1 22.0 106.0	17 46 194 14 27 106	8 24 96 12 13	8 22 89 12	2 8 26 0 3	6 19 85 11 10	
AYER oyo ris stillo opper rbett vis ckson	0 1 13	1 5 2 3 11 3 1 9 2 5 9 4 3 4	.27 7 .99 23 .66 40 .53 6 .32 10 .42 63 .87 7	0 0 25 1	0 0 6 0	0 0 1 0 0 0	0 0 0 0 3	13.2 49.2 218.2 11.1 22.0 106.0 40.2	17 46 194 14 27 106	8 24 96 12 13	8 22 89 12	2 8 26 0 3	6 19 85 11 10 47	
AYER royo ris sstillo opper rbett vis cickson	0 1 13 0 0 0 3 4	1 5 2 3 11 3 1 9 2 5 9 4 3 4 13 4	27 7 99 23 66 40 53 6 32 10 42 63 87 7 99 48	0 0 25 1	0 0 6 0	0 0 1 0 0	0 0 0 0 3 22	13.2 49.2 218.2 11.1 22.0 106.0 40.2 117.1	17 46 194 14 27 106 56 99	8 24 96 12 13 53 29 71	8 22 89 12 13 52 22 65	2 8 26 0 3 16 6	6 19 85 11 10 47 12 76	
AYER oyo iris stillo opper bett vis ckson ton	0 1 13 0 0 0 3 4	1 5 2 3 11 3 1 9 2 5 9 4 3 4 13 4 2 8	27 7 99 23 66 40 53 6 32 10 42 63 87 7 99 48	0 0 25 1 0 0 7 6	0 0 6 0	0 0 1 0 0 0 0	0 0 0 0 3 22	13.2 49.2 218.2 11.1 22.0 106.0 40.2 117.1 12.1	17 46 194 14 27 106 56 99	8 24 96 12 13 53 29 71	8 22 89 12 13 52 22 65	2 8 26 0 3 16 6	6 19 85 11 10 47 12 76	
AYER oyo is stillo oper bett vis ckson ton	0 1 13 0 0 3 4 0 0	1 5 2 3 11 3 1 9 2 5 9 4 3 4 13 4 2 8 14 4	.27 7 .99 23 .66 40 .53 6 .32 10 .42 63 .87 7 .99 48 .76 5 .31 33	0 0 25 1	0 0 6 0	0 0 1 0 0 0 0	0 0 0 0 3 22	13.2 49.2 218.2 11.1 22.0 106.0 40.2 117.1 12.1 208.2	17 46 194 14 27 106 56 99 17 201	8 24 96 12 13 53 29 71 12	8 22 89 12 13 52 22 65 12	2 8 26 0 3 16 6 18 2	6 19 85 11 10 47 12 76 8	
AYER oyo is stillo oper bet vis ckson ton son	0 1 13 0 0 0 3 4	1 5 2 3 11 3 1 9 2 5 9 4 3 4 13 4 2 8 14 4 5 6	.27 799 23666 4053 632 1042 6387 799 4876 531 3325 13	0 0 25 1 0 0 7 6 3 32	0 0 6 0	0 0 1 0 0 0 0	0 0 0 0 3 22	13.2 49.2 218.2 11.1 22.0 106.0 40.2 117.1 12.1 208.2 44.2	17 46 194 14 27 106 56 99 17 201	8 24 96 12 13 53 29 71 12 112 33	8 22 89 12 13 52 22 65 12 100	2 8 26 0 3 16 6 18 2 32 6	6 19 85 11 10 47 12 76 8 80 24	
AYER oyo is stillo oper obet wis ckson ton son son son	0 1 13 0 0 3 4 0 0	1 5 2 3 11 3 1 9 2 5 9 4 3 4 13 4 13 4 14 4 5 6 0 4 9 4	.27 799 23666 4053 632 1042 6387 799 4876 531 3325 13	0 0 25 1 0 0 7 6	0 0 6 0	0 0 1 0 0 0 0	0 0 0 0 3 22 0 3 0	13.2 49.2 218.2 11.1 22.0 106.0 40.2 117.1 12.1 208.2	17 46 194 14 27 106 56 99 17 201 51 33	8 24 96 12 13 53 29 71 12 112 33	8 22 89 12 13 52 22 65 12 100 31 17	2 8 26 0 3 16 6 18 2 32 6	6. 19 85. 11 10 47 12 76. 8 80 24 27	
AYER oyo is stillo oper obet obet obs obs obs obs obs obs obs obs obs obs	0 1 13 0 0 3 4 0 0	1 5 2 3 11 3 1 9 2 5 9 4 3 4 13 4 13 4 14 4 5 6 0 4 9 4	.27 799 23666 4053 632 1042 6387 799 4876 531 3325 13	0 0 25 1 0 0 7 7 6 3 32 7	0 0 6 0 0 0 2 0 0 0 4	0 0 1 0 0 0 0	0 0 0 0 3 22 0 3 0	13.2 49.2 218.2 11.1 22.0 106.0 40.2 117.1 12.1 208.2 44.2 36.1 126.0	17 46 194 14 27 106 56 99 17 201 51 33	8 24 96 12 13 53 29 71 12 112 33 20 63	8 22 89 12 13 52 22 65 12 100 31 17	2 8 26 0 3 16 6 18 2 32 6 6	6. 19 85. 11 10 47 12 76. 8 80 24 27	
AYER royo ris sililo opper rbett vvis okson	0 1 13 0 0 3 4 0 0	1 5 2 3 11 3 1 9 2 5 9 4 3 4 13 4 13 4 5 6 0 4 9 4 15 6 16 0	27 7 99 23 .66 40 .53 6 .32 10 .42 63 .87 7 .99 48 .99 48 .91 33 .25 13 .21 33 .22 13 .23 29 23 .32 21	0 0 25 1 0 0 7 6 3 32 7 0 19	0 0 6 0 0 2 0 0 4 0 0	0 0 1 0 0 0 0 0 0 0 0 0	0 0 0 0 3 22 0 3 0	13.2 49.2 218.2 11.1 22.0 106.0 40.2 117.1 12.1 208.2 44.2 36.1 126.0 51.2	17 46 194 14 27 106 56 99 17 201 51 33 122 61	8 24 96 12 13 53 29 71 12 112 33 20 63	8 22 89 12 13 52 22 65 12 100 31 17 60	2 8 26 0 3 16 6 18 2 32 6 6 13 14	6 19 85 11 10 47 12 76 8 8 80 24 27 57	
AYER oyo still still oper obet obet over obet over obet over over obet over obet over obet over obet over obet over obet obet over obet obet obet obet obet obet obet obet	0 1 13 0 0 3 4 0 0	1 5 2 3 11 3 1 9 2 5 9 4 3 4 13 4 2 8 14 4 5 6 0 4 9 4 2 7 11 6 10 5	27 7 99 23 66 40 53 6 32 10 42 63 87 7 99 48 76 5 31 33 25 13 21 33 29 23 32 21	0 0 25 1 0 0 7 7 6 3 32 7	0 0 6 0 0 2 0 0 4 0 0	0 0 1 0 0 0 0 0 0 0 0 0 1 0 0	0 0 0 3 22 0 3 3 0 0 0	13.2 49.2 218.2 11.1 22.0 106.0 40.2 117.1 12.1 208.2 44.2 36.1 126.0	17 46 194 14 27 106 56 99 17 201 51 33 122 61	8 24 96 12 13 53 29 71 12 112 33 20 63	8 22 89 12 13 52 22 65 12 100 31 17	2 8 26 0 3 16 6 18 2 32 6 6	6. 19 85. 11 10 47 12 76. 8 80 24 27	

				1983	TWI	NS SI	ATISTI	CS							
Batting: (11th in A.L.)		11 3							8.7			oll V	9 5 1		000
PLAYER		AVG	G	AB	R	H	TB	2B	3B	HR	RBI	BB	SO	SB	GDP
Brown Brunansky		272 227	91 151	309 542	40 70	84 123	94 241	6 24	2	0 28	22 82	10 61	28 95	3	9 13
ush		249	124	373	43	93	156	24	3	11	56	34	51	Ō	7
astino		277	142	563	83	156	227	30	4	11	57	62	54	4	11
isenreich ngle		286 305	120	374	46	114	3 168	22	4	0	0 43	28	39	2	0 13
aedo		277	51	173	16	48	58	7	0	1	18	4	19	0	4
aetti agne		245 111	157 10	584 27	81	143	242 4	30	3	21	78	54 0	121 6	7	18
atcher		317	106	375	50	119	167	15	3	9	47	14	19	2	12
rbek		297	141	515	75	153	252	41	5	16	84	57	71	4	12
menez untz		174 190	36 31	86 100	5 13	15 19	22 31	5	1	0	9 5	12	11 28	0	C
aunder		185	62	168	20	31	58	9	0	6	18	15	49	0	
litchell		230	59 1	152 0	26 0	35	46 0	4	2	1	15	28	21	1	3 C
chrom mith		224		152	11	34	39	5	0		0 8	10	12	1	
eufel		308	59 21		11	24	42	7	1	3	6	2 5	8	0	1
lllger Vard		190 278	35 157	623	- 8 76	15 173	19 274	4	0	0 19	5 88	5	21 98	0	24
/ashington		246	99	317	76 28	78	103	7	3	4	26	44	50		
lilson		250	5	4	4	1	2	1	0	0	1	0	0	0	7
OTALS	C.0616	261	162	5601	709	1463	2248	280	41	141	671	467	802	44	150
itching: (14th in A.L.)															
LAYER	W	L	ERA	G	GS	CG	SHO	SV	IP	Н	R	ER	HR	BB	SO
astillo	8	12	4.77	27 66	25	3	0	0	158.1	170	91	84 33	17	65	90 84
Davis ilson	5	8	3.34	26	0	0	0	30	89.0 90.0	89 	34	33	6 9	33 29	49
lavens	5	8	8.18	16	14	1	0	0	80.1	110	75	73		38	40
ewis	<u> </u>	12	6.50	6	0	0	0	0	18.0	24	13	13	11	7	8
ysander l'Connor	5	. 12 3	3.38 5.86	61 27	8	1	1	3	125.0 83.0	132 107	63 59	47 54	13	43 36	58 56
lelkers	ō	5	8.65	10	8	Ö	Ö	0	34.1	56	34	54 33	7	17	56 13
ettibone	0	4	5.33	4	4	1	0	0	27.0	28	16	16	8	8	10
ichrom Tiola		 15	3.71 5.49	33	28	b	0	0	196.1 210.0	196 242	92 141	81 128	14 34	80 92	80 127
Valters	1	1	4.12	23	0	0	0	2	59.0	52	31	27	4	20	21
Vhitehouse Villiams	7	14	4.15 4.14	60 36	0 29	0	0	2	73.2 193.1	70 196	34 105	34 89	6 21	68	68
TOTALS		14		30					133.1		100				
	70	92	4.66	162 1984	TWI	NS ST.	5 Atisti	39 CS	1437.1	1559	822	745	163	580	748
Batting: (7th in A.L.)				1984	1000	NS ST	ATISTI	CS		1559					
Batting: (7th in A.L.) PLAYER		AVG	G	1984 AB	R	NS ST.	ATISTI TB		3B 3		RBI	ВВ	SO	\$B 4	GDP
Batting: (7th in A.L.) PLAYER Town Trunansky		AVG 273254	G 95 155	1984 AB 260 567	R 36 75	NS ST H 71 144	TB 89 261	CS 2B		1559	RBI 19 85	BB 14 57	\$0 16 94	SB	
Satting: (7th in A.L.) LAYER srown runansky usish		AVG 273 254 222	G 95 155 113	1984 260 567 311	R 36 75 46	NS ST	TB 89 261 121	CS 2B		HR 1 32 11	RBI 19 85 43	BB 14 57 31	\$0 16 94 60	SB 4 4 1	GDP 5 15
Batting: (7th in A.L.) PLAYER Frown Fromansky Sustin		AVG 273 254 222 444	95 155 113	1984 260 567 311 27	R 36 75	NS ST	TB 89 261 121	CS 2B		1559 HR 1	RBI 19 85	BB 14 57	\$0 16 94	SB	GDP 5 15
Satting: (7th in A.L.) LAYER runansky ush askino avid seereich		AVG 273 254 222 444 250 219	6 95 155 113 8 33 12	AB 260 567 311 27 48 32	R 36 75 46 5	NS ST. H 71 144 69 12 12 7	TB 89 261 121 13 17 8	CS 2B		HR 1 32 11	RBI 19 85 43 3 5	BB 14 57 31 5 7	\$0 16 94 60 2 11 4	\$B 4 4 1 0 0 0 2	GDP 55 15 1 2 2 2 1
Batting: (7th in A.L.) PLAYER rown rown rown rownsky ush sastino revid revid ssenteich ngie		AVG 273 254 222 444 250 219 266	95 155 113 8 33 12 109	1984 AB 260 567 311 27 48 32 391	R 36 75 46 5 5	H 71 144 69 12 12 7 104	TB 89 261 121 13 17 8 138	CS 2B		HR 1 32 11	RBI 19 85 43 3 5 3 3 38	8B 14 57 31 5 7 2	\$0 16 94 60 2 11 4	SB 4 4 1 1 0 0 0 2 0 0 0 0 0 0 0 0 0 0 0 0 0 0	GDP 55 15 1 2 2 2 1
Batting: (7th in A.L.) **LAVER** **Town		AVG 273 254 222 444 250 219 266 250 262	95 155 113 8 33 12 109 16 162	AB 260 567 311 27 48 32	R 36. 75. 46. 5. 5. 1. 56. 6. 55	H 71 144 69 12 12 7 104 13 154	TB 89 261 121 13 17 8 138 17 206	2B 9 21 17 1 1 2 20 1 29		HR 1 32 11	RBI 19 85 43 3 5 3 3 3 8 6 65	BB 14 57 31 5 2 26 4 444	\$0 16 94 60 2 11 4 22 3 81	SB 4 4 1 1 0 0 0 0 2 2 0 0 0 11	GDP 5 15 1 2 2 2 1 1 18 1 19
Satting: (7th in A.L.) **LAVER** **Toyon **To		AVG 273 254 222 444 250 219 266 250 262	95 155 113 8 33 12 109 16 162 2	1984 260 567 311 27 48 32 391 52 588 1	R 36 75 46 5 1 5 6 6 55 0	H 71 144 69 12 12 7 104 13 154	TB 89 261 121 13 17 8 138 17 206 0	28 9 21 17 17 2 1 20 20 29		HR 1 32 11 0 0 4 4 1 5 0 0	RBI 19 85 43 3 5 3 3 8 6 65 0	BB 14 57 31 5 7 2 26 4	\$0 16 94 60 2 11 4 22 3 81	SB 4 4 1 0 0 0 2 2 0 0 11 0 0	GDP 55 155 1 2 2 2 1 188 18 9
Batting: (7th in A.L.) PLAYER Brown Trunansky Sastino Savid Savid Suserpich Angle Saeti Saeti Saeti Saeti Saeti		AVG 273 254 222 444 250 219 266 250 262 000 172	95 155 113 8 33 12 109 16 162	AB 260 567 311 27 48 32 391 52 588 11 29	R 36 75 46 5 1 1 56 6 55 0	H 71 144 69 12 7 104 13 154 0 5	**************************************	28 9 21 17 1 2 1 20 1 29 0		HR 1 32 11 0 0 4 1 1 5 5 0 0 0 0	RBI 19 85 43 3 5 3 3 8 6 6 0 5	8B 14. 57 31. 5. 7 2. 26. 4. 44.	\$0 16 94 60 2 2 111 4 222 3 81 0 0	\$B 4 4 1 0 0 0 0 0 0 0 0 0 0 0 0 0 0 0 0 0	GDP 55 15 2 2 2 1 1 18 9
Batting: (7th in A.L.) LAVER Trown Tromansky Sastino Savid Siseneich ngle Saede Saede Saede Saede Saete		AVG 273 254 252 444 250 219 266 250 262 260 172 302 311	95 155 113 8 33 12 109 16 162 2 2 132 149	AB 260 567 311 27 48 32 391 52 588 1 29 576 559	R 36 75 46 5 5 1 56 6 55 0 0 61 80	NS ST. 71 144 69 12 7 104 13 154 0 5 174 174	TB 89 261 121 13 17 8 138 17 206 0 5 5 234 292	28 9 21 17 17 2 1 20 20 29		HR 1 32 11 0 0 4 4 1 5 0 0 0 0 5 27	RBI 19 85 3 3 5 3 6 6 65 0 0	BB 14 57 31 5 7 2 26 4 44 0 0 1 37 65	\$0 16 94 60 2 11 4 22 3 81 0 2 2 3 81 81 87	SB 4 4 1 0 0 0 2 2 0 11 0 0 0 0 0 0 1 1 0 0 0 0	GDP 55 15 2 2 2 1 18 18 19 0 0 0 17
Satting: (7th in A.L.) **LAVER** **Town **Trunansky **Usin **astino **asti		AVG 273 254 222 444 250 219 266 250 262 000 172 302 311 201	95 155 113 8 8 33 12 109 16 16 2 2 13 152 149 108	AB 260 567 311 27 48 32 391 52 588 1 1 29 576 559 298	R 36 75 46 5 5 5 6 6 55 0 0 0 61 80 28	H 71 144 69 12 7 104 13 154 0 5 174 60	TB 89 261 121 13 17 8 138 17 206 0 5 5 234 292	2B 9 21 17 1 2 2 1 20 1 29 0 35		#R 1 32 11 0 0 4 1 5 0 0 5 5 27 0 0	RBI 19 85 43 3 5 3 38 6 6 6 5 6 6 7 107 19	8B 14 57 31 5 7 2 26 4 44 0 1 37 65	\$0 16 94 60 2 2 11 4 22 3 81 0 2 34 87 34	SB 4 4 1 0 0 0 2 2 0 0 0 0 0 0 0 0 0 0 0	GDF 15 15 2 2 18 18 10 0 0 0 17
Satting: (7th in A.L.) **LAVER** **Town **Trunansky **Ush **astino **astin		AVG 273 254 222 444 250 219 266 250 262 300 311 201 206 238	95 155 113 8 33 12 109 162 2 13 152 149 108 87 59	AB 260 567 311 27 48 32 391 52 588 1 29 576 559	R 36 75 46 5 5 1 56 6 55 0 0 61 80	NS ST. 71 144 69 12 7 104 13 154 0 5 174 174	TB 89 261 121 13 17 8 138 17 206 5 234 292 73 102 45	2B 9 21 17 1 2 2 1 20 1 29 0 35		HR 1 32 1 0 0 1 0 0 0 0 0 0 0 0 0 0 0 0 0 0 0	RBI 19 85 3 3 5 3 6 6 65 0 0	BB 14 57 31 5 7 2 26 4 44 0 0 1 37 65	\$0 16 94 60 2 2 11 4 222 3 3 81 0 2 2 2 3 3 4 87 34 87 34 87 94	\$\begin{array}{cccccccccccccccccccccccccccccccccccc	GDP 5 5 5 15 1 1 1 1 1 1 1 1 1 1 1 1 1 1 1
Satting: (7th in A.L.) LAVER From A.L.)		AVG 273 254 272 2444 260 219 266 250 262 262 300 311 201 206 238 296	95 155 113 8 8 33 12 109 16 162 2 2 13 152 149 108 87 59 128	1984 260 567 311 27 48 32 391 52 588 1 29 576 559 576 559 298 262 147 557	R 36 75 46 5 5 1 56 6 55 0 0 0 6 61 80 28 31 1 18	NS ST. # 71 144 69 12 12 7 104 13 154 0 5 174 60 54 355 165	TB 89 261 121 13 17 88 17 206 5 234 294 292 73 102 45 187	2B 9 21 17 1 20 1 20 0 0 35 31 1 16		HR 1 32 1 1 0 0 4 4 1 5 5 0 0 5 7 0 10 0 0 0 0 0	RBI 19 85 43 3 5 38 6 65 60 7 107 19 315 33 31	8B 14 57 31 5 2 26 4 44 0 1 1 1 5 15 15 15 15 16	\$0 16 94 60 2 2 111 4 2 2 2 2 2 3 81 1 0 2 2 3 3 81 7 7 8 7 8 9 8 7 8 8 9 8 9 8 9 8 9 8 9 8	SB 4 4 1 1 0 0 0 0 0 0 0 0 0 0 0 0 0 0 0 0 0 0	GDP 55 55 15 22 2 2 1 1 18 8 9 9 0 0 0 0 1 7 7 7 7 7 7 7 7 1 7 1 7 1 7 1
Satting: (7th in A.L.) **LAVER** **Town of the control of the co		AVG 273 254 252 4444 250 219 266 262 200 262 311 201 201 206 238 238	95 155 113 8 8 33 12 109 162 2 2 13 152 149 108 87 59 128	1984 260 567 311 27 48 32 391 52 588 1 29 576 559 576 559 298 262 147 557	R 3675 465 55 156 66 00 061 80 2831 1863 1	H 71 144 69 12 7 104 13 154 0 5 174 174 60 54 35	TB 89 261 121 13 17 78 138 17 206 206 234 292 73 102 45 187 4	2B 9 21 17 1 20 1 20 0 0 35 31 1 16		#R 1 32 11 0 4 4 5 0 5 27 0 0 0 0 0 0 0 0 0 0 0 0	RBI 19 85 43 3 3 38 6 65 0 0 5 69 107 19 35 13	88 14 57 31 5 7 7 2 26 4 44 0 0 1 1 37 65 15 65	\$0 16 94 60 2 111 4 22 3 3 81 0 2 2 34 87 87 78 9 9	SB 4 4 4 1 1 0 0 0 0 0 0 1 1 0 0 0 0 1 1 4 0 0 0 0	\$\frac{\text{GOPP}}{5}\$ \$\frac{1}{5}\$ \$\frac{1}{2}\$ \$\frac{2}{2}\$ \$\frac{2}{2}\$ \$\frac{1}{1}\$
Satting: (7th in A.L.) **LAVER** **Town of the control of the co		AVG 273. 254 2522 4444 250 266 250 262 233 311 201 206 238 296 079 143 212	95 155 155 1113 8 33 12 109 162 2 13 152 149 108 87 59 128 144 18	1984 AB 260 567 311 27 48 32 391 52 588 1 1 29 576 559 576 557 38 21 32 33 33 33 34 35 35 35 35 35 35 35 35 35 35	R 36 75 46 5 5 1 5 6 6 55 0 6 61 80 28 28 31 18 63 13	H 71 144 49 12 12 12 12 154 154 164 174 174 174 174 174 175 165 165 3 3 7 7	TB 89 261 13 17 8 138 17 206 206 234 292 45 187 4 6 7	2B 9 21 17 17 2 20 20 0 0 35 31 31 16 8 8 12 1 2 2 3 3 3 3 3 3 3 3 3 3 3 3 3		#R 1 32 11 0 0 4 4 1 5 0 5 7 7 10 0 0 0 0 0 0 0 0	RBI 19 85 43 3 5 3 38 66 65 0 107 19 35 13 31 4 1	BB 14. 57 31 5 7 2 26 4 4 44. 37 65 65 18 6 6 6 6 4 4 2 2 3	\$0 16 94 60 2 111 4 22 3 3 81 0 0 2 34 87, 87, 87, 87, 94 94 94 94 94 94 94 94 94 94 94 94 94	SB 4 4 1 1 0 0 0 0 0 0 0 0 0 0 0 0 0 0 0 0 0 0	\$\frac{\text{GDP}}{5}\$ \$\frac{5}{15}\$ \$\frac{1}{12}\$ \$\frac{2}{2}\$ \$\frac{2}{2}\$ \$\frac{2}{11}\$ \$\frac{1}{12}\$
Batting: (7th in A.L.) LAVER Toron Toron Toron Toron Senior John John John John John John John John		AVG 273 254 252 4444 250 219 266 250 262 262 302 311 201 206 311 201 206 311 201 206 311 201 206 207 207 208 208 208 208 208 208 208 208 208 208	95 155 113 8 33 12 109 16 16 162 2 2 13 152 149 108 8 7 149 128 149 128 149 148 188 129 149 141 141 148 148 148 148 148 148 148 148	1984 260 567 311 27 48 32 391 52 588 1 29 576 575 298 298 298 268 278 298 298 298 298 298 298 298 29	R 36 75 46 5 5 5 5 6 6 55 6 6 6 5 5 80 0 28 31 18 8 6 31 18 18 18 18 18 18 18 18 18 18 18 18 18	NS ST. H 71 144 69 12 12 7 104 13 154 0 5 174 174 60 54 35 165 3 3 7 149	**************************************	28 9 21 17 1 2 20 1 1 29 0 0 0 35 31 11 16 8 12 12 3 3 3 3 3 3 3 3 3 3 3 3 3	38 3. 0. 0. 0. 0. 1. 0. 0. 4. 0. 0. 0. 3. 1. 1. 0. 0. 0. 1. 0. 0. 1. 0. 0. 1. 0. 0. 0. 0. 0. 0. 0. 0. 0. 0	HR 1 32 111 0 0 1 1 1 1 1 1 1 1 1 1 1 1 1 1 1	RBI 19 85 43 3 3 38 66 65 69 107 19 13 31 4 4 4 1 1 61	BB 14 57 31 5 5 7 2 2 26 4 4 4 4 0 1 1 1 8 5 1 5 1 5 1 5 1 5 1 5 1 5 1 5 1	\$0 16 94 60 2 111 4 222 3 3 87 34 87 34 87 9 69 69 69 12 66	SB 4 4 1 1 0 0 0 0 0 0 1 1 4 0 0 0 0 0 0 0	6DP 55 155 115 11 12 22 22 2 2 2 2 2 1 1 1 1
Satting: (7th in A.L.) **LAVER** **Town of the control of the co		AVG 273. 254 2522 4444 250 266 250 262 233 311 201 206 238 296 079 143 212	95 155 155 1113 8 33 12 109 162 2 13 152 149 108 87 59 128 144 18	1984 AB 260 567 311 27 48 32 391 52 588 1 1 29 576 559 576 557 38 21 32 33 33 33 34 35 35 35 35 35 35 35 35 35 35	R 36 75 46 5 5 1 5 6 6 55 0 6 61 80 28 28 31 18 63 13	H 71 144 49 12 12 12 12 154 154 164 174 174 174 174 174 175 165 165 3 3 7 7	TB 89 261 13 17 8 138 17 206 206 234 292 45 187 4 6 7	2B 9 21 17 17 2 20 20 0 0 35 31 31 16 8 8 12 1 2 2 3 3 3 3 3 3 3 3 3 3 3 3 3	3B 300 000 000 000 000 0000 0000 1000 00	#R 1 32 11 0 0 4 4 1 5 0 5 5 7 7 0 0 0 0 0 0 0 0 0	RBI 19 85 43 3 5 3 38 66 65 0 107 19 35 13 31 4 1	BB 14. 57 31 5 7 2 26 4 4 44. 37 65 65 18 6 6 6 6 4 4 2 2 3	\$0 16 94 60 2 111 4 22 3 3 81 0 0 2 34 87, 87, 87, 87, 94 94 94 94 94 94 94 94 94 94 94 94 94	SB 4 4 1 1 0 0 0 0 0 0 1 1 4 0 0 0 0 0 0 0	6DP 55 15 15 1 1 1 18 18 1 1 1 1 7 7 7 4 4 5 5 11
Satting: (7th in A.L.) **LAVER** **Ormansky** **Sornich assistion **		AVG 273 254 222 444 250 266 250 000 172 302 206 238 201 206 238 212 296 007 143 212 226 226 226 226 226 226 226 226 226	6 95 155 113 8 8 33 12 109 16 162 2 2 149 108 87 108 87 12 149 108 113 113 114 115 115 115 115 115 115 115	1984 AB 260 567 311 27 48 32 391 52 588 1 29 576 559 298 262 298 298 264 27 38 38 39 39 39 39 39 30 30 30 30 30 30 30 30 30 30	R 366 755 46. 5 5 5 5 6 6 6 6 6 80. 28. 31 18. 63. 13. 26. 25. 27. 28. 28. 28. 28. 28. 28. 28. 28. 28. 28	NS ST. H 71 144 69 12 12 17 104 0 154 0 5 174 174 60 54 165 33 3 7 149 58	TB 89 261 121 13 17 8 177 8 177 206 5 234 292 45 73 73 102 45 46 6 7 227 88	28 9 21 17 17 1 20 0 0 35 31 16 8 12 1 3 3 3 30 30 31	38 30 00 00 00 10 00 00 10 10 10 1	#R 1 32 111 0 0 0 0 0 0 0 0 0 0 144 3 3	RBI 19 85 43 3 3 3 86 65 0 107 119 315 31 4 4 1 1 1 1 23	888 14 57 31 55 2 2 26 4 44 0 1 1 37 65 15 18 6 16 4 4 4 2 2 3 3 7 6 4	\$0 16 94 60 2 2 3 81 0 0 2 3 81 0 2 3 3 87 87 89 69 12 69 69 60 7 7 7 7 7 7 8 7 8 7 8 8 7 8 8 7 8 8 7 8	\$\begin{array}{cccccccccccccccccccccccccccccccccccc	\$\frac{\text{SDPP}}{5}\$ \$\frac{5}{1}\$ \$\frac{1}{2}\$ \$\frac{2}{2}\$ \$\frac{2}{2}\$ \$\frac{2}{1}\$ \$\frac{1}{1}\$ \$\frac
Satting: (7th in A.L.) LAVER Toron Trunansky Usish astino		AVG 273. 254 252 224 2444 250 219 266 250 262 262 263 302 201 201 201 201 203 208 208 209 209 209 209 209 209 209 209 209 209	6 95 113 113 8 8 8 8 8 109 16 16 2 2 13 15 15 109 16 16 12 13 15 16 16 16 16 16 16 16 16 16 16 16 16 16	AB 260 260 311 321 29 391 392 526 21 33 33 35 588 588 589 262 21 39 39 555 555 555 555 555 555 555 555 5	R 366 75 46 55 5 5 6 6 6 6 80 80 28 31 18 63 3 11 3 2 7 6 6 3 5 5 6 6 6 6 7 7 7 8 8 8 8 8 8 8 8 8 8 8 8 8	H 71 144 69 72 12 12 12 12 104 13 154 60 60 60 60 60 63 33 7 149 58 1473	### ATISTI **TB** **89** 261** 121** 13** 17** 206** 234** 292** 73** 102** 45** 187** 45** 187** 287** 287** 287** 287** 287** 287** 294** 292** 29	28 9 9 17 17 17 17 17 18 18 18 18 18 18 18 18 18 18 18 18 18	38 3 3 0 0 0 0 0 0 0 0 0 0 0 0 0 0 0 0 0	HR 1 322 111 0 0 0 0 0 0 0 0 0 0 144 114 114 114	RBI 19 19 3 5 43 3 38 6 6 6 6 6 9 1007 19 3 5 13 1 1 1 1 1 1 1 1 6 6 6 6 6 6 6 6 6 6	BB 14 14 5 5 7 7 7 2 2 6 4 4 4 4 4 4 3 7	\$0 16 94 60 2 2 111 4 4 8 3 3 8 1 8 3 4 3 4 8 7 9 9 9 9 9 9 9 9 9 9 9 9 9 9 1 1 1 1 1	\$\frac{58}{4} \\ 4 \\ 1 \\ 0 \\ 0 \\ 0 \\ 0 \\ 0 \\ 0 \\ 0	6DP 5 5 15 15 12 2 2 2 2 1 1 1 1 1 1 1 1 1
Satting: (7th in A.L.) LAVER Town Tumansky Usush Jastino Jast	W	AVG 273 254 252 222 244 250 219 266 252 260 262 263 302 311 201 206 238 207 201 206 238 207 201 206 207 207 207 207 207 207 207 207 207 207	6 95 155 113 3 3 12 109 162 2 2 2 2 2 2 2 2 2 2 2 2 2	AB 2600 567 567 567 568 11 12 12 12 12 12 12 12 12 12 12 12 12	R 36 36 55 55 1 1 56 66 55 0 0 0 80 28 3 1 1 3 3 2 7 6 6 3 5 5 5 5 5 5 5 5 5 5 5 6 6 6 6 6 6	NS ST. H 71 144 69 12 12 17 104 0 154 0 5 174 174 60 54 165 33 3 7 149 58	TB 89 261 121 13 17 8 177 8 177 206 5 234 292 45 73 73 102 45 46 6 7 227 88	28 9 9 17 17 1 2 2 1 1 2 2 1 1 2 2 1 1 1 1 1 1	38 3.3 0.0 0.0 0.0 0.0 0.0 0.0 0.0 0.0 0.0	HR 1 322 111 11 0 0 0 0 0 0 0 0 0 0 0 0 114 114	RBI 10 10 85 43 3 3 5 5 5 65 65 65 107 13 13 13 14 4 1 1 6 6 2 3 6 5 6 6 6 6 6 6 6 6 6 6 6 6 6 6 6 6 6	BB 14 14 55, 31 57, 7 22, 26, 26 0 0 1 13, 65, 15, 15, 18, 18, 18, 18, 18, 18, 18, 18, 18, 18	SD 16 94 66 66 2 2 111 4 22 2 3 81 81 8 8 9 9 9 12 6 6 7 7 73 31 735 HR	SB 4 4 4 1 1 0 0 0 0 0 1 1 1 0 0 0 0 0 0 1 1 1 1 1 3 3 3 5 5 5 5 5 5 5 5 5 5 5 5	GDP 5 5 15 1 1 1 1 1 1 1 1 1 1 1 1 1 1 1 1
Satting: (7th in A.L.) **LAVER** **Invitation** **Invitatio	W-13	AVG 273 254 444 250 256 250 250 266 250 206 238 296 200 201 206 228 228 226 220 226 226 226 226 226 226 226 226	6 95 1153 1113 33 33 12 109 109 162 2 2 13 155 2 2 149 149 149 155 157 157 157 158 168 168 168 178 178 178 178 178 178 178 178 178 17	1984 260 567 27 27 28 391 29 32 391 29 391 29 391 29 391 29 391 29 391 295 391 3	R 366 75 46 55 5 5 6 6 6 6 80 80 28 31 18 63 3 11 3 2 7 6 6 3 5 5 6 6 6 6 7 7 7 8 8 8 8 8 8 8 8 8 8 8 8 8	H 1144 144 149 169 112 112 112 112 113 1154 1174	TB 89 92 261 121 13 14 15 16 16 16 16 16 16 16 16 16 16 16 16 16	28 9 21 17 21 17 22 1 1 2 29 0 0 0 35 5 3 1 1 1 1 6 8 8 1 1 2 2 5 1 1 2 2 5 1 1 1 1 1 2 2 5 9 2 5 5 5 5 5 6 5 6 6 6 6 6 6 6 6 6 6 6 6	38 3 3 0 0 0 0 0 0 0 0 0 0 0 0 0 0 0 0 0	HR 1 322 111 11 0 0 0 0 0 0 0 0 0 0 0 0 114 114	RBI 19 19 3 5 43 3 38 6 6 6 6 6 9 1007 19 3 5 13 1 1 1 1 1 1 1 1 6 6 6 6 6 6 6 6 6 6	BB 14 14 5 57 33 1	\$0 16 94 60 2 2 111 4 4 8 3 3 8 1 8 3 4 3 4 8 7 9 9 9 9 9 9 9 9 9 9 9 9 9 9 1 1 1 1 1	SB 4 4 4 1 1 0 0 0 0 1 1 1 0 0 0 0 0 0 1 1 1 1	\$\frac{\text{GDP}}{\text{CDP}}\$
Satting: (7th in A.L.) **LAVER** **Town of the control of the co	W	AVG 273 254 444 250 266 250 262 262 263 331 201 201 206 238 296 238 296 238 296 298 296 298 296 298 298 298 298 298 298 298 298 298 298	G 95 155 113 33 33 12 12 157 155 157	1984 AB	R 36 36 36 36 36 36 36 36 36 36 36 36 36	NS ST. H 71 144 69 69 12 12 12 12 7 7 104 13 154 60 5 54 33 37 7 149 185 8 1473	TB 89 99 261 121 13 147 200 14 14 14 14 14 14 14 14 14 14 14 14 14	28 9 21 17 22 1 1 2 2 2 2 2 2 2 2 2 2 2 2 2	38 3 3 0 0 0 0 0 0 0 0 0 0 0 0 0 0 0 0 0	HR 1 2 2 3 1 1 1 0 0 1 1 1 1 1 1 1 1 1 1 1 1 1 1	RBI 19	BB 14 15 5 5 5 7 7 2 2 26 6 5 15 15 18 8 6 6 4 4 4 4 4 4 3 7 ER 86 5 5 6	\$0 16 94 60 60 2 2 11 4 2 22 3 3 8 8 7 3 4 9 9 9 9 9 1 1 1 2 2 2 3 3 8 7 8 9 9 9 1 1 1 1 1 1 2 1 2 1 2 1 1 1 1 1 1	SB 4 4 4 1 0 0 0 2 0 0 11 1 0 0 0 11 1 0 3 3 8 8 8 8 8 8 8 8 8 8 8 8 8 8 8 8 8	\$\frac{\text{sopposition}}{\text{constraints}}\$ \$\frac{\text{sopposition}}{\text{constraints}}\$ \$\frac{\text{constraints}}{\text{constraints}}\$ \$\frac{\text{constraints}}{\te
Satting: (7th in A.L.) **LAVER** **Toron	W-13	AVG 273 254 250 222 444 250 226 250 226 226 220 201 206 238 238 201 206 238 229 244 245 250 266 250 266 270 270 270 270 270 270 270 270 270 270	95 155 155 166 162 2 2 13 166 162 2 2 13 168 169 169 169 169 169 169 169 169 169 169	AB 260, 260, 567, 311, 32, 32, 351, 352, 552, 552, 568, 197, 556, 559, 559, 559, 559, 559, 559, 559	R 36 36 36 36 36 36 36 36 36 36 36 36 36	H 144 144 169 17 17 17 18 18 18 18 18 18 18 18 18 18 18 18 18	TB 89 99 266 1 121 13 14 15 16 16 16 16 16 16 16 16 16 16 16 16 16	2B 9 21 1 1 2 20 1 1 2 20 1 1 2 20 1 1 2 20 1 1 2 20 1 1 2 20 1 1 2 20 1 1 2 20 1 1 2 20 1 1 2 20 1 1 2 20 1 1 2 20 1 1 2 20 1 1 2 2 5 9 2 2 9 1 1 1 1 1 1 2 5 9	38 3 3 0 0 0 0 0 0 0 0 0 0 0 0 0 0 0 0 0	HR 1 32 32 32 32 32 32 32 32 32 32 32 32 32	RBI 19 19 85 5 5 5 5 5 5 5 5 5 5 5 5 5 5 5 5 5 5	BB 14 15 7 3 31 5 5 7 7 2 2 26 6 6 16 16 4 4 4 4 4 4 4 4 4 4 4 4 4 4	\$0 16 94 94 2 2 2 11 11 11 12 2 2 2 2 3 3 8 18 10 2 2 2 2 3 4 4 8 7 7 7 7 7 7 7 7 7 7 7 7 7 7 7 7 7	\$\frac{\sqrt{8}}{4} \\ 4 \\ 4 \\ 1 \\ 0 \\ 0 \\ 0 \\ 0 \\ 0 \\ 0 \\ 0	\$\frac{\text{sopposition}}{\text{constraints}}\$ \$\frac{\text{sopposition}}{\text{constraints}}\$ \$\frac{\text{constraints}}{\text{constraints}}\$ \$\frac{\text{constraints}}{\te
Satting: (7th in A.L.) **LAVER** **Town	W-13	AVG 273 254 444 250 266 250 262 262 263 331 201 201 206 238 296 238 296 238 296 298 296 298 296 298 298 298 298 298 298 298 298 298 298	6 95 155 155 162 162 2 2 13 162 2 2 13 152 149 162 162 163 164 165 165 166 167 168 168 168 168 168 168 168 168	AB 260, 260, 567, 311, 32, 32, 351, 352, 552, 552, 568, 197, 556, 559, 559, 559, 559, 559, 559, 559	R 35 35 45 46 46 46 46 46 46 46 46 46 46 46 46 46	NS ST. H 1144 169 12 7 104 103 154 154 174 174 174 174 174 174 174 174 174 17	TB 89 99 266 11 12 12 12 12 12 12 12 12 12 12 12 12	28 9 9 221 17 17 2 19 2 19 2 19 2 19 2 19	38 3 3 0 0 1 1 0 0 0 0 0 0 0 0 0 0 0 0 0 0	HR 1 32 32 31 11 1 0 0 1 0 0 0 0 0 0 0 0 0 0 0 0 0	RBI 19 19 85 5 5 5 5 5 5 5 5 5 5 5 5 5 5 5 5 5 5	BB 14. 55. 57. 2 2 2 2 2 3 4 4 4 4 4 4 3 7 6 6 6 6 4 4 2 2 2 3 7 6 6 6 6 4 4 4 4 3 7 6 6 6 6 6 6 6 6 6 6 6 6 6 6 6 6 6 6	\$0 16 94 2 2 11 11 11 2 2 2 2 3 3 8 1 8 1 7 3 4 8 7 7 7 3 3 4 7 7 7 7 7 7 7 7 7 7 7 7 7 7	SB 4 4 4 4 1 1 0 0 0 0 0 0 1 1 1 1 1 1 1 1	GDP 5 5 5 5 5 5 5 5 5 5 5 5 5 5 5 5 5 5 5
Satting: (7th in A.L.) **LAVER** **Invariant	W 13 2 0 7 6 4	AVG 273 2254 2224 4444 2222 250 2250 262 265 262 265 265 265 265 265 265 265	6 95 155 155 162 2 2 2 2 16 162 2 2 2 2 2 13 152 169 169 169 169 169 169 169 169 169 169	AB 260 260 566 311 27 27 28 39 1 39 1 558 2 262 262 262 263 34 1 47 4 48 48 48 48 48 48 48 48 48 48 48 48 4	R 36 36 36 36 36 36 36 36 36 36 36 36 36	NS ST. H 71 144 69 12 7 7 109 13 154 155 154 165 5 174 174 170 5 165 3 3 7 7 149 149 149 149 149 149 149 149 149 149	### ATISTI ### 89 89 266 121 13 121 17 8 17 206 0 0 5 234 4 6 6 7 7 227 227 227 38 88 2140 0 0 0 0 0 0 0 0 0	28 9 9 21 17 1 1 2 2 1 1 2 2 9 9 1 2 1 1 1 1 2 2 9 1 1 1 1	38 3 3 3 0 0 1 1 0 0 0 0 0 0 0 0 0 0 0 0 0	HR 1 2 32 11 1 0 0 0 0 0 0 0 0 11 1 3 3 1114 H 2 242 1 14 6 6 2 7 9 9 10 10 10 16 6 6 2 6 6 2	RBI 19 885 5 5 5 5 5 6 9 100 100 100 100 100 100 100 100 100 1	BB 14 15 7 3 31 5 5 7 7 2 2 26 6 6 16 16 4 4 4 4 4 4 4 4 4 4 4 4 4 4	\$0 16 94 4 4 22 22 3 3 8i 0 0 2 2 3 4 87 7 7 7 3 7 3 7 3 7 3 9 4 7 7 7 7 7 7 7 7 7 7 7 7 7 7 7 7 7 7	SB 4 4 4 4 1 0 0 0 0 0 1 11 0 0 0 1 1 1 39 88 88 88 44 41 41 41 41 42 27	GDP 5 5 5 5 5 5 5 5 5 5 5 5 5 5 5 5 5 5 5
Latting: (7th in A.L.) LATER TOWN TUNIANSY USS ASSIND ASSI	W-13	AVG 273 254 250 222 444 250 226 250 226 226 220 201 206 238 238 201 206 238 229 244 245 250 266 250 266 270 270 270 270 270 270 270 270 270 270	6 95 155 155 155 162 2 2 2 2 13 162 2 2 2 2 2 2 2 16 16 16 16 16 16 16 16 16 16	AB 260 260 566 311 27 27 28 262 262 2 2 2 34 13 36 2 2 2 2 2 2 2 2 2 2 2 2 2 2 2 2 2 2	R 35 35 45 46 46 46 46 46 46 46 46 46 46 46 46 46	NS ST. H 71 144 69 12 7 109 13 154 155 154 165 53 3 7 7 144 149 158 165 58 1473	### ATISTI ### 89 89 266 121 13 147 17 8 17 19 206 0 0 0 0 0 0 0 0 0 0 0 0 0 0 0 0 0 0	28 9 9 221 17 1 1 2 2 1 1 2 2 9 1 2 1 1 1 1 2 2 1 1 1 1	38 3 3 0 0 1 1 0 0 0 0 0 0 0 0 0 0 0 0 0 0	HR	RBI 19 885 85 65 69 98 98 98 98 23 1 19	BB 14 14 57 7 2 2 5 4 4 4 4 4 37 ER 86 5 5 6 6 5 4 4 2 2 2 2 1 15	\$0 16 94 94 94 95 95 95 95 95 95 95 95 95 95 95 95 95	SB 4 4 4 4 1 0 0 2 0 0 11 0 0 11 1 0 1 1 1 39 BBB 53 19 4 41 41 54 59 27 4 4 11	60P 55 15 11 22 22 11 11 18 18 18 19 17 77 74 4 4 5 5 11 11 10 10 10 10 10 10 10 10
Satting: (7th in A.L.) **LAVER** **Involvem** **Involve	W 13 2 2 2 2 3 4 4 4 0 2 2 5 5	AVG 273 273 2754 2754 2752 279 279 279 279 279 279 279 279 279 27	6 95 155 155 162 162 162 162 162 163 164 165 164 165 165 165 166 167 168 168 168 168 168 168 168 168 168 168	AB 260 260 567 311 27 27 391 1 29 298 262 268 1 1 2 29 2 25 2 2 2 3 3 4 5 5 5 5 6 6 6 6 7 5 5 6 6 6 6 7 5 6 7 5 6 7 6 7	R 36 36 36 36 36 36 36 36 36 36 36 36 36	NS ST. H 71 144 69 12 7 104 134 154 154 174 174 174 174 174 174 174 174 174 17	### ATISTI ### 89 261 121 13 145 158 138 138 234 292 292 100 245 45 57 722 100 187 244 50 0 0 0 0 0 0 0 0 0 0	28 9 9 221 17 17 2 9 1 1 2 9 1 1 1 1 1 1 1 1 1 1 1 1 1 1	38 3 3 3 3 0 1 1 0 0 1 1 1 1 1 1 1 1 1 1 1	HR 1 2 32 32 32 32 32 32 32 32 32 32 32 32 3	RBI 19 19 85 5 5 5 6 6 6 6 7 107 19 19 85 13 13 13 13 14 4 1 1 1 1 1 1 1 1 1 1 1	BBB 14 14 15 7 7 2 2 2 2 2 2 2 2 2 2 2 1 1 15 6 8 8 6 8	\$0 16 94 94 16 60 2 2 2 2 2 2 2 3 8 8 1 8 1 7 8 7 8 7 8 7 8 7 8 9 9 9 9 9 9 9 9 9 9	SB 4 4 4 4 1 0 0 0 0 0 1 1 1 1 0 0 0 0 1 1 4 4 1 2 9 4 4 4 4 4 4 4 4 4 4 4 4 4 4 4 4 4 4	\$\frac{\text{sopp}}{5}\$ \$\frac{1}{5}\$ \$\frac{1}{5}\$ \$\frac{1}{1}\$ \$\frac
Satting: (7th in A.L.) LAYER TOWN Trusnarky usish astino astino service Servic	W 13 2 0 0 6 4 4 0 2 2 5 5	AVG 273 273 2754 2754 2752 279 279 279 279 279 279 279 279 279 27	6 95 155 155 162 162 162 162 162 163 164 165 164 165 165 165 166 167 168 168 168 168 168 168 168 168 168 168	AB 260 260 567 311 27 27 391 1 29 298 262 268 1 1 2 29 2 25 2 2 2 3 3 4 5 5 5 5 6 6 6 6 7 5 5 6 6 6 6 7 5 6 7 5 6 7 6 7	R 36. 75. 46. 75. 46. 75. 46. 75. 75. 46. 75. 75. 75. 75. 75. 75. 75. 75. 75. 75	NS ST. H 71 144 69 112 7 109 113 154 155 154 165 51 174 174 174 175 174 174 174 175 174 174 174 175 174 174 174 175 174 174 174 175 174 174 174 175 174 174 174 175 174 174 174 175 174 174 175 174 174 175 174 174 175 174 174 175 174 174 175 174 175 174 175 176 177 177 177 177 177 177 177 177 177	TB 89 92 261 122 122 123 124 125 125 125 125 125 125 125 125 125 125	28 9 21 1 7 2 20 1 7 2 20 0 0 0 0 0 0 0 0 0 0 0 0 0 0 0 0	38 3 3 0 0 1 1 0 0 0 0 0 0 0 0 0 0 0 0 0 0	HR	RBI 19. 855 44 4 5 5 6 6 6 5 6 6 6 6 6 6 6 6 6 6	BB 14. 557. 31. 31. 31. 32. 2. 2. 3. 4. 4. 4. 4. 4. 3. 3. 3. 3. 6. 6. 6. 6. 6. 6. 6. 4. 4. 4. 4. 4. 4. 4. 4. 4. 5. 6. 6. 6. 6. 6. 6. 6. 6. 6. 6. 6. 6. 6.	\$0 16 94 94 94 95 95 95 95 95 95 95 95 95 95 95 95 95	SB 4 4 4 4 1 0 0 0 0 0 1 1 1 1 0 0 0 0 1 1 4 4 1 2 9 4 4 4 4 4 4 4 4 4 4 4 4 4 4 4 4 4 4	6DP 55 15 15 15 15 15 15 15 15 15 15 15 15
Latting: (7th in A.L.) LATER TOWN TUNIANSY USS ASSING ASSI	W 133 2 0 7 6 4 4 0 0 2 5 15 18 8 0 0	AVG 273 254 252 222 222 225 265 265 265 267 302 302 302 302 302 303 311 201 201 206 206 206 207 206 207 206 207 207 207 207 207 207 207 207 207 207	6 95 155 153 33 33 33 109 16 16 2 2 13 152 149 162 17 18 19 19 19 109 109 109 109 109 1	AB 260 567 311 32 52 588 1 29 36 568 197 5562 6 6 34 4 6 55 5 5 36 6 2 3 3 3 3 2 5 5 6 8 6 3 3 6 5 5 6 8 6 6 6 6 6 6 6 6 6 6 6 6 6 6 6	R 36, 35, 36, 35, 36, 36, 37, 36, 36, 37, 37, 37, 37, 37, 37, 37, 37, 37, 37	NS ST. H 1144 164 169 12 12 12 12 104 104 154 154 154 157 165 3 3 3 174 174 174 174 174 174 174 174 174 174	TB 89 266 1 121 13 14 15 15 16 16 16 16 16 16 16 16 16 16 16 16 16	28 9 21 17 17 20 17 20 18 20 20 20 20 20 20 20 20 20 20 20 20 20	38 3 3 0 0 0 0 0 0 0 0 0 0 0 0 0 0 0 0 0 0	HR	RBI 19 8 85 5 6 6 9 100 100 100 100 100 100 100 100 100 1	BB 14 557 31 14 57 2 2 2 2 4 4 44 44 44 43 7 ER 86 6 6 6 6 6 6 6 6 7 6 7 6 8 6 7 6 8 6 7 7 8 8 9 8 9 8 9 8 9 8 9 8 9 8 9 8	\$0 16 94 94 16 60 2 2 2 2 2 2 2 3 8 8 1 8 1 7 8 7 8 7 8 7 8 7 8 9 9 9 9 9 9 9 9 9 9	SB 4 4 4 1 0 0 0 0 0 1 1 1 1 0 0 0 1 1 1 3 3 8 8 8 8 8 8 8 8 8 8 8 8 8 8 8	\$\frac{\text{6DP}}{5}\$ \$\frac{1}{1}\$ \$
Satting: (7th in A.L.) **LAVER** **Town of the Market of	W 13 2 5 7 0 4 4 0 2 5 5 5 15	AVG 273 254 252 222 222 225 265 265 265 267 302 302 302 302 302 303 311 201 201 206 206 206 207 206 207 206 207 207 207 207 207 207 207 207 207 207	6 95 155 153 33 33 33 109 16 16 2 2 13 152 149 162 17 18 19 19 19 109 109 109 109 109 1	AB 260 567 311 32 52 588 1 29 36 568 197 5562 6 6 34 4 6 55 5 5 36 6 2 3 3 3 3 2 5 5 6 8 3 3 6 5 5 6 8 3 6 5 5 6 8 3 6 5 5 6 8 3 6 5 6 8 6 7 6 7 6 7 6 7 6 7 6 7 6 7 6 7 6 7	R 36 36 36 36 36 36 36 36 36 36 36 36 36	NS ST. H 1144 164 169 12 12 12 12 104 104 154 154 154 157 165 3 3 3 174 174 174 174 174 174 174 174 174 174	### ATISTI ### 89 ### 89 ### 121 ### 122 ### 139 ### 139 ### 139 ### 234 ### 234 ### 234 ### 234 ### 24	28 9 9 21 17 1 2 2 9 1	38 3 3 3 0 0 1 1 0 0 0 0 1 1 1 0 0 0 0 0 1	HR	RBI 19 8 85 5 6 6 9 100 100 100 100 100 100 100 100 100 1	BB 14 14 57 7 2 2 5 5 4 4 4 4 4 37 5 6 5 5 5 6 6 8 5 2 2 2 2 1 2 1 5 5 8 8 8 1 6 8 8 1 103 8 1	\$0 16 94 4 22 2 11 11 12 22 3 3 8 8 18 0 0 2 2 3 4 4 8 7 7 7 7 3 1 1 1 1 1 1 1 1 1 1 1 1 1 1 1	SB 4 4 4 4 1 0 0 2 7 0 0 11 1 0 0 0 1 1 1 1 39 8 8 8 8 8 8 8 8 8 8 8 8 8 8 8 8 8 8	\$\frac{\text{6DP}}{5}\$ \$\frac{1}{1}\$ \$
Satting: (7th in A.L.) **LAVER** **Invitation** **Invitatio	W 133 2 0 7 6 4 4 0 0 2 5 15 18 8 0 0	AVG 273 254 252 244 250 250 266 250 266 250 266 250 266 266 266 266 266 266 266 26	6 95 155 155 166 162 162 162 163 164 165 164 165 167 168 167 168 168 169 169 169 169 169 169 169 169 169 169	AB 260 567 311 27 28 31 32 32 32 33 38 32 34 34 34 34 35 556 25 36 36 35 35 35 35 35 35 35 35 35 35 35 35 35	R 36, 35, 36, 35, 36, 36, 37, 36, 36, 37, 37, 37, 37, 37, 37, 37, 37, 37, 37	NS ST. H 71 144 69 12 7 7 154 154 154 174 174 174 174 174 174 174 174 174 17	TB 89 266 1 121 13 14 15 15 16 16 16 16 16 16 16 16 16 16 16 16 16	28 9 21 17 17 20 17 20 18 20 20 20 20 20 20 20 20 20 20 20 20 20	38 3 3 0 0 0 0 0 0 0 0 0 0 0 0 0 0 0 0 0 0	HR 1 2 32 111 0 0 1 1 1 1 1 1 1 1 1 1 1 1 1 1 1	RBI 19 19 85 5 6 6 6 6 6 6 6 6 6 6 6 6 6 6 6 6 6	BB 14 557 31 14 57 2 2 2 2 4 4 44 44 44 43 7 ER 86 6 6 6 6 6 6 6 6 7 6 7 6 8 6 7 6 8 6 7 7 8 8 9 8 9 8 9 8 9 8 9 8 9 8 9 8	\$0 16 94 16 94 17 16 16 16 16 16 16 16 16 16 16 16 16 16	SB 4 4 4 1 0 0 0 0 0 1 1 1 1 0 0 0 1 1 1 3 3 8 8 8 8 8 8 8 8 8 8 8 8 8 8 8	\$\frac{\text{SDPP}}{5}\$ \$\frac{1}{5}\$ \$\frac{1}{1}\$ \$\frac{2}{2}\$ \$\frac{2}{2}\$ \$\frac{2}{1}\$ \$\frac{1}{1}\$ \$\frac

			1985 I	WINS S	TATIST	CS _						
atting: (6th in A.L.)		N-1	1000 1	THE STATE OF	INIIGI	256563	Section.		1000		3223	
AYER	AVG	G	AB	R H	TB	2B	3B	HR	RBI	ВВ	SO	SB
unansky	.242	157	567	71 137	254	28	4	27	90	71	86	5
ısh	.239	97	234	26 56	105 77	13	3	10	35	24	30	3
gle		70	234 172	28 44	77	8	2	7	25	21	28	2
pinoza	.263	32	57	5 15	17	2	0	0	9	1	9	0
ınderburk	.314	23	70	7 22	37	7	1	2	13	5	12	0
ietti	.246	160	560	71 138 37 66	229	31	0	20	63	37	89	13
igne	.225	114	293		93	15	3	2	23	20	57	10
tcher		116	444	46 125 78 165	162	28	0	3	49 93	16	23 87	0
bek iudner	.238	158 72	593 164	78 165 16 39	263 65	31 5		41	19	67 12	45	
mbardozzi	.370	28	54	10 20	26				6	6	43	
eier	.260	28 71	54 104	15 27	36	6			8	18	6 12	
ıckett	.288	161		80 199	266	29	13	4	74	41	87	21
eed	.200	7	10	2 2	2	0	0	0	0	0	3	0
ilas	.300	120	360	2 2 51 108	2 165	20	5	9	41	18	37	0
nalley	.258	129	388	57 100	156	20	0	12	45	60	65	0
enhouse ufel	.223	81 138	179	23 40	60	5 24	0	5 10	21 50	29 48	18	1
ufel	.260	138	434	58 113	173		3	10	50	48	70	4
ashington	.274	70	135	24 37	54	6	4	1	14	- 8	15	5
ITALS	.264	162	5509 7	05 1453	2240	282	41	141	678	502	779	68
itching: (11th in A.L.)												
AYER	W L	ERA		GS CG	SHO	SV	IP.	H	R	ER	HR	BB
yleven	8 5	3.00	14	14 9	1	0	114.0	101	45 13	38	9	26
OWN	0 0	6.89	6	0 0	0	0	15.2	21	. 13	12	1	7
ırtt	2 2	3.81	5	2 0	0	0	28.1	20	13	12	2	7
tcher	11 14	4.98	34 57	33 8	2	0	207.2	239	125	115	24	43
ivis	2 6	3.48	57	0 0	0	25	64.2	55	28 27	25	1	35
femia	4 2	3.79	39	0 0	0	2	61.2	56	21	26	/	21
son	4 5 2 3 0 0	3.67 6.16	40 13	0 0	0	2	95.2 19.0	93 28	42 16	39 13	13	30
owe awitter		6.75	13	2 0	0	0	9.1	20	10	13		13
awitter sander	0 0	6.05	35	1 0	0		61.0	72	43	41	4	13
ortugal	······································	5.55	6	4 0			24.1	24	16	15	3	22 14
hrom	9 12	4.99	29	26 6			160.2	164	95	89	28	59
nithson	15 14	4.34	37	37 8	3	0	257.0	264	134	124	25	78
ola	18 14	4.09	36	36 9	ŏ		250.2	262	136	114	26	68
ardle	1 3	5.51	35	0 0	0	1	49.0	49	32	30	9	28
hitehouse	0 0	11.05	5	0 0	0	1	7.1	12	9	9	4	2
tt	0 0	27.00	·····i	1 0	0	0	0.1	1	1	1	0	2
ITALS	77 85	4.48	162	41	1	34	1426.1	1468	782	710	164	462
. 100		Frank and			1000	U 1211	Same of		V-V400			X 500 50X
			1986 T	WINS S	TATISTI	CS						
atting: (7th in A.L.)			O.O.	X 0 X 1	Otto (1)	1,00010			0.0.			0.00
			11112	1.00000			-	10,000				
AYER	AVG	G	AB	R H	TB	2B	3B	HR	RBI	BB	SO	SB
derson	.213	1	0	0 0	0	0	0	0	0	0	0	0
ane	.213	80	183	20 39 69 152	54	6 28	0	3	15	11	54 98	2
unansky ish	.256 .269	157 130	593 357	50 96	251 150	19		23	75 45	53 39	63	12
sn vid	.200	100		0 1	150	19	/	/	45	39	03	
vidson	.118	5 36	5 68	5 8						6	22	
pinoza	.214	37	42	4 9	10					······································	10	
ntenot	.000			0 0	0	0	0	0	0	0	1	0
etti	.287	157	596	91 171	309	34	·······j	34	108	52	108	14
	.250	156		63 118	188	22	6	12	54	30	108	12
gne	.278	115	317	40 88	116	13	3	3	54 32	19	26	2
	.267	149	550	85 147	263	27	1	29	91	71	81	2
tcher	.244	76	193	21 47	87	10	0	10	29	24	56	1
itcher bek udner	.244	156	453	53 103	157	20	5	8	33	52	76	3
agne atcher bek udner mbardozzi	.227			0 2	2	0	0	0	0	0	8	0
itcher bek udner mbardozzi ttaro	.227 .095	11	21					31	96	34	99	20
tcher bek udner mbardozzi ttaro okett	.227 .095 .328	11 161	21 680 1	19 223	365	37	0					20
tcher bek udner mbardozzi taro ckett ed	.227 .095 .328 .236	11 161 68	21 680 1 165	19 223 13 39	53	37	1	2	9	16	19	1
ntcher bek udner mbardozzi ttaro okett eed	227 095 328 236 233	11 161 68 91	21 680 1 165 258	19 223 13 39 28 60	53		1 4	2 8			19 32	1 3
ticher bek udner mbardozzi ttaro ckett ed ilas nchez	227 095 328 236 233 125	11 161 68 91 8	21 680 1 165 258	19 223 13 39 28 60	53 99 2	6 7 0	1 4 0	2 8 0	9 33 1	16 18 1	19 32 8	1 3 0
ticher bek udner mbardozzi itaro okett ed ilas nochez anlley	227 095 328 236 233 125 246	11 161 68 91 8 143	21 680 1 165 258	19 223 13 39 28 60	53 99 2 201	6 7 0 20	0 1 4 0 4	2 8 0 20	9	16	19 32 8 80	1 3 0 1
tcher bek udner mbardozzi taro ckett ed las nchez	227 095 328 236 233 125	11 161 68 91 8	21 680 1 165 258	19 223 13 39 28 60 1 2	53 99 2	6 7 0	1 4 0 4 0 0	2 8 0	9 33 1	16 18 1	19 32 8	1 3 0 1 1

				21				0					1	
	.227	156	453	53	103	157	20	5	8	33	52	76	3	
	.095	11	21	0	2	2	0	0	. 0	0	0	8	0	
	.328	161	680	119	223		37	6	31	96	34	99	20	
	.236	68	165	13	39	53	6	1	2	9	16	19	1	
	.233	91	258	28	60	99	7	4	8	33	18	32	3	
	.125	8	16	0 2 1	2	2	0	0	0	1	1	8	0	
III - NO.	.246	143	459	59	113	201	20	4	20	57	68	80	1	
	.257	48	74	15	19	34	3	0	4	11	3	21	1	
	.321	23	28	5	9	16	1	0	2	8	3	5	0	
012000	.261	162	5531	741	1446	2369	257	39	196	700	501	977	81	- 1
W	- 1	ERA	G	GS	CG	SHO	SV	IP	Н	R	ER	HR	ВВ	
1	2	8.85	17	1	0	0	1	20.1	43	25	20	1	14	37.5
3	6	5.55	21	10	1	0	0	84.1	106	54	52	11	30	
5	8	3.75	47	0	0	0	10	81.2	82	37		9	35	2
17	14	4.01	36	36	16	3	0	271.2	262	134	121	50	58	- 2
0	0			. 0	0	0	0		7	7	7	1	3	
0	3			10	1	0	0		82		49	11	24	
2	6		36	0	0	0	2			42	39	7	29	
0	0	5.68	4	0	0	0	. 0		. 13	4	4	1	2	
0	0	9.92	15				0	16.1	27		18	3	. 4	
1	1					0	6	26.2	23	13	13		16	
4	9				3	0	1		128			18		
0	1		28	0	0		1					7		
0	1		1	2	0		0					1		
3	1	4.01	33		0		2		54	28	22	4	24	
6	10	4.31	21	15	3	0		112.2				10		
						0	0	10.1	13	8	8	10 K 14 C 1	5	
0	10	6.97		0					004	100	105	0.0		
0 13 16	2 14 13	4.77 4.51	34	33	8		0	198.0 245.2	234 257	123 136	105 123	26 37	57 83	1
	W 1 1 3 3 5 17 7 0 0 0 0 0 1 1 1 0 0 0 0 0 0 0 0 0	233 125 246 247 321 281 W L 1 2 3 6 5 8 17 14 0 0 0 0 3 2 6 9 0 0 1 1 1 4 9 0 1 3 1 3 1	227 156 161 228 161 238 161 238 161 238 161 238 161 238 233 91 125 8 226 143 227 48 321 23 261 162 288 3 6 5.55 5 8 3.75 17 14 4 4.01 0 3 6.30 2 6 9.08 0 0 9.92 1 1 4.39 4 9 3.98 4 9 3.98 4 9 3.98 6 0 1 7.31 3 1 4.01 7.31 3 1 4.01 7.31 3 3 1 4.01 7.31	227 156 453 095 11 21 328 161 680 236 68 165 233 91 258 125 8 16 246 143 459 257 48 74 321 23 28 281 162 5531 W	227 156 453 53 395 11 21 0 328 161 680 119 236 68 165 13 233 91 238 28 125 8 16 15 246 143 459 59 257 48 74 15 321 23 28 5 261 162 5531 741 W	227 156 453 53 103 1095 11 21 0 2 238 161 680 119 223 236 68 165 13 39 233 91 258 26 60 125 8 16 1 2 246 143 459 59 113 257 48 74 15 19 321 23 28 5 9 261 162 5531 741 1446 W	227 156 453 53 103 157 1095 11 21 0 2 2 328 161 680 119 223 355 236 68 155 13 39 53 233 91 258 28 60 99 125 8 16 1 2 2 246 143 459 59 113 201 257 48 74 15 19 34 321 23 28 5 9 16 261 162 5531 741 1446 2369 W	227 156 453 53 103 157 20 095 11 21 0 2 2 2 0 228 161 680 119 223 365 37 236 68 165 13 39 53 6 233 91 258 28 60 99 7 125 8 16 1 2 2 0 0 246 143 459 59 113 201 20 257 48 74 15 19 34 3 321 23 28 5 9 16 1 261 162 5531 741 1446 2369 257 W	227 156 453 53 103 157 20 5 095 11 21 0 2 2 2 0 0 228 161 680 119 223 365 37 6 236 686 165 13 39 33 6 1 233 91 258 28 60 99 7 4 125 8 16 1 2 2 0 0 246 143 459 59 113 201 20 4 257 48 74 15 19 34 3 0 321 23 28 5 9 16 1 0 321 23 28 5 9 16 1 0 321 23 28 5 9 16 1 0 321 23 28 5 9 16 1 0 321 23 28 5 9 16 1 0 33 6 555 21 10 1 0 0 841 5 8 3.75 47 0 0 0 10 812 17 14 401 36 36 16 3 0 2712 17 14 401 36 36 16 3 0 2712 18 3 6 5.00 16 10 0 0 0 2 6 9.08 36 0 0 0 0 2 30 2 0 0 5.88 4 0 0 0 0 61 1 1 439 15 0 0 0 6 25 4 9 3.98 21 17 3 0 1 241 0 1 7.31 7 2 0 0 160 3 1 401 33 1 0 0 2 49 3 1 401 33 1 0 0 2 29 3 3 401 33 1 0 0 2 29 4 9 3.98 21 17 3 0 1 1 241 5 3 1 401 33 1 0 0 2 29 5 6 9.08 60 0 0 0 0 0 6 1 1 439 15 0 0 0 6 262 6 9.08 366 0 0 0 0 0 1 7 8 9 9 9 9 9 9 8 9 9 9 9 9 9 9 9 9 9	227 156 453 53 103 157 20 5 8 398 11 21 0 2 2 0 0 0 328 161 680 119 223 365 37 6 31 238 161 680 119 223 365 37 6 31 238 91 238 28 60 99 7 4 8 125 8 16 1 2 2 0 0 0 246 143 459 59 113 201 20 4 20 257 48 74 15 19 34 3 0 4 321 23 28 5 9 16 1 0 2 261 162 5531 741 1446 2389 257 39 196 W	227 156 453 53 103 157 20 5 8 33 105 11 21 0 2 2 0 0 0 0 0 0 0	227 156 453 53 103 157 20 5 8 33 52 1095 11 21 0 2 2 2 0 0 0 0 0 328 161 680 119 223 365 37 6 31 96 34 236 68 155 13 39 53 6 1 2 9 16 238 91 258 28 60 99 7 4 8 33 8 128 8 16 1 2 2 0 0 0 0 1 1 246 143 459 59 113 20 20 4 20 57 68 257 48 74 15 19 34 3 0 4 11 3 321 23 28 5 9 16 1 0 2 8 3 261 162 5531 741 1446 2369 257 39 196 700 501 W	227 156 453 53 103 157 20 5 8 33 52 76	227 156 453 53 103 157 20 5 8 33 52 76 3 398 11 21 0 2 2 0 0 0 0 0 8 0 328 161 680 119 223 365 37 6 31 96 34 99 20 238 68 165 13 39 53 6 1 2 2 16 119 1 238 16 1 2 2 0 0 0 0 1 1 8 0 246 143 459 59 113 201 20 4 20 57 68 80 1 257 48 74 15 19 34 3 0 4 11 3 21 1 321 23 28 5 9 16 1 0 2 8 3 52 7 261 162 5531 741 1446 2369 257 39 196 700 501 977 81 W

	ACCORD NO. 10.		138/ 1	WIND 3	TATIST	L 5				and the			0.00
atting: (10th in A.L.) LAYER	AVG	G	AB	R H	ТВ	2B	3B	HR	RBI	ВВ	S0	SB	
aylor	.286	20	49	3 14	15	1	0	0	6	5	. 12	0	
eane	.267 .259	12 155	<u>15</u> 532	1 4 83 138	260	2	0	0	1 85	0 74	104	0	
runansky ush	.253	122		46 74	121	10	2	11	46	43	49	10	
utera	.171	51 102	111	7 19	27 49	5	0		12 14	7	16	0	
avidson aetti	.267 .257	154		32 40 95 150	283	36	2	31	109	13	26 92	10	
agne	.265	137	437	68 116	188	28	7	10	40	25	84 72	6	
adden bek	.249 .285	121 143		69 109 85 136	158 260	21 20	2	8 34	38 90	38 84	72 60	25	
ırkin	.266	85	233	23 62	89	11	2	4	28	25	31	1	
udner	.191	113	288	30 55	112	7	1	16	4	23	80	1	
mbardozzi ewman	.238 .221	136 110		51 103 44 68	152 93	19 15	5	8	38 29	33 34	66 27	5	
eto	.200	41	105	7 21	33	7	ĭ	1	12	8	24	Ö	
ttaro ckett	.333	14 157	12 624	6 4 96 207	333	0 32	0	0 28	99	32	0 91	12	
las	.378	22	45	8 17	28 127	2	ŏ	3	9	5	6	0	•••••
nallev	.275	110	309	32 85	127	16	1	8	34	36	52	2	100
TALS	.261	162	5441 7	86 1422	2338	258	35	196	733	523	898	113	
tching: (10th in A.L.)													
AYER	W L 1 0	ERA 10.95	G 1	2 0	SHO 0	SV 0	1P 12.1	H 20	R 15	ER 16	HR	BB 10	
derson herton	7 5	4.54	59	0 0	0	2	79.1	20 81	46	15 40	3 10	30	
renguer	8 1	3.94	47	6 0	0	4	112.0	100	51	49	10	47	
tiger leven	1 0 15 12	5.40 4.01	3 37	1 0 37 8	0	0	8.1 267.0	249	5 132	5 119	2 46	0 101	
riton	1 5	6.70	9	7 0	0	0	43.0	54	35	32	7	23	
zier	5 5	4.98	54 12	0 0	0	2	81.1	77 37	49	45	9	51	
ik kro	4 9	6.65 6.26	19	0 0 18 0	0	0	23.0 96.1	115	18 76	67	11	11 45	
mann	1 0	8.44	6	0 0	0	0	5.1	358	5 40	5	0	7	
tugal	1 3	7.77	13	7 0	0	0	44.0 80.1	58 70	40 41	38 40	13 14	24 28	
ardon natzeder	3 1	6.39	63 30	1 0	0	31 0	43.2	64	37	31	8	28 18	
ith	i ô	4.96	7	1 0	0	0	16.1	20	10	9	3	6	
ithson aker	4 7 8 10	5.94 4.37	21	20 0	0	0	109.0 154.1	126 150	76	72	17	38	
la	8 10 17 10	2.90	31 36	261 36 7	1	0	251.2	230	79 91	75 81	24 29	59 66	••••
TALS	85 77	4.63	162	16	4	39	1427.1	1465	806	734	210	564	66
			AR	D U	TD	20	20	пр	DRI	DD.	- cn	CD	
AYER ker	AVG .000	G 11	AB 7	R H 1 0		2B 0	3B 0	HR 0	RBI 0	BB 0	SO 5	SB 0	
ker unansky	.000 .184	11 14	7 49		0 13					0 7		0 1	
ker mansky Hock	.000	11 14 16 136	7 49 17	1 0 5 9 3 5 51 103	0 13 5 171				0	0 7 3 58		SB 0 1 1	
ker inansky Ilock sh ristensen	.000 184 294 261 263	11 14 16 136	7 49 17 394	1 0 5 9 3 5 51 103	0 13 5 171	0 1 0		0 1 0	0 6 3 51 5	0 7 3 58 3	5 11 1 49 5	SB 0 1 1 8 0	
ter nansky lock sh istensen idson	.000 .184 .294 .261 .263 .217	11 14 16 136 23 100	7 49 17 394 38 106	1 0 5 9 3 5 51 103 5 10 22 23	0 13 5 171 14 33	0 1 0		0 1 0 14	0 6 3 51 5 10	0 7 3 58 3	5 11 1 49 5 20	SB 0 1 1 8 8 0 3 0 0	
ker mansky llock sh ristensen vidson yer etti	.000 .184 .294 .261 .263 .217 .293 .301	11 14 16 136 23 100 20	7 49 17 394 38 106 41	1 0 5 9 3 5 51 103 5 10 22 23 6 12 66 141	0 13 5 171 14 33 19	0 1 0 20 4 7		0 1 0 14 0 1 2	0 6 3 51 5 10 15	0 7 3 58 3 10 13	5 11 1 49 5 20 8	0 1 1 8 0 3 0	
eer nansky lock sh istensen iddson yer titi	.000 .184 .294 .261 .263 .217 .293 .301 .236	11 14 16 136 23 100 20 133 149	7 49 17 394 38 106 41 468 461	1 0 5 9 3 5 51 103 5 10 22 23 6 12 66 141 70 109	0 13 5 171 14 33 19 258 183	0 1 0 20 4 7		0 1 0 14 0 1 2 28 14	0 6 3 51 5 10 15 88 48	0 7 3 58 3 10 13 36 27	5 11 1 49 5 20 8 85 110	0 1 1 8 0 3 0 7	
eer nansky lock sh isistensen vidson yver titl que dden	.000 184 294 261 263 217 293 301 236 269	11 14 16 136 23 100 20 133 149	7. 49 17 394 38 106 41 468 461 576	1 0 5 9 3 5 51 103 5 10 22 23 6 12 66 141 70 109 91 155	0 13 5 171 14 33 19 258 183 232	0 1 0 20 4 7 1 29 20 32		0 1 0 14 0 1 2 28 14 11	0 6 3 51 5 10 15 88 48 62 20	0 7 3 58 3 10 13 36 27 46	5 11 1 49 5 20 8 85 110	0 1 1 8 0 3 0 7 15 28	
ker nansky lock sh isietnen vidson yer sti ker dden per	000 184 294 261 263 217 293 301 236 269 299 295	11 14 16 136 23 100 20 133 149 141 60 86	7 49 17 394 38 106 41 468 461 576 166 304	1 0 5 9 3 5 51 103 5 10 22 23 6 12 66 141 70 109 91 155 15 49 42 80	0 13 5 171 14 33 19 258 183 232 71	0 1 0 20 4 7 1 29 20 32 11		0 1 0 14 0 1 2 28 14 11 3	0 6 3 51 5 10 15 88 48 62 20	0 7 3 58 3 10 13 36 27 46 10	5 11 49 5 20 8 85 110 74 12	0 1 1 8 0 3 0 7 15 28 0	
ker mansky lock bish isterisen vidson yer etti grie dden Tr	000 184 294 261 263 217 293 301 236 269 295 263 312	11 14 16 136 23 100 20 133 149 141 60 86 143	7 49 17 394 38 106 41 468 461 576 166 304	1 0 5 9 3 5 51 103 5 10 22 23 6 12 66 141 70 109 91 155 15 49 42 80 75 159	0 13 5 171 14 33 19 258 183 232 71 99 265	0 1 0 20 4 7 1 29 20 32 11 16		0 1 0 14 0 1 2 28 14 11 3 1	0 6 3 51 5 10 15 88 48 62 20 21	0 7 3 58 3 10 13 36 27 46 10 40	5 11 49 5 20 8 85 110 74 12 47	0 1 1 8 0 3 0 7 15 28	
ker unansky linck sh instensen vidson yet etti gre ddden rr rr okk kk	000 184 294 261 263 217 293 301 236 269 295 263 312 267 251	11 14 16 136 23 100 20 133 149 141 60 86 143 149 117	7 49 17 394 38 106 41 468 461 576 166 304 510 505 375	1 0 5 9 3 5 51 103 5 10 22 23 6 12 66 141 70 109 91 155 15 49 42 80 75 159 56 135 38 94	0 13 5 171 14 33 19 258 183 232 71 99 265 193 153	0 1 0 20 4 7 1 29 20 32 11 16 31 30 18		0 1 0 14 0 1 2 28 14 11 3 1 25 8	0 6 3 51 5 10 15 88 48 62 20 21 76 70	0 7 3 58 3 10 13 36 27 46 10 40 40 67 68	5 11 49 5 20 8 85 110 74 12 47 55 89	0 1 1 8 0 3 0 7 15 28 0	
ker nansky lock h h istensen vidson yer stit que dden per kkin dder bardozzi	000 184 294 261 263 217 293 301 236 269 269 263 312 267 267 251	11 14 16 136 23 100 20 133 149 141 60 86 143 149 117	7 49 17 394 38 106 41 468 461 576 166 304 510 505 375	1 0 5 9 9 5 10 10 10 10 10 10 10 10 10 10 10 10 10	0 13 5 171 14 33 19 258 183 232 71 99 265 193 153 88	0 1 0 20 4 7 1 29 20 32 11 16 31 30 38		0 1 0 14 0 1 2 28 14 11 3 1 2 5 8 13	0 6 3 51 5 10 15 88 48 62 20 21 76 70 54	0 7 3 58 3 10 13 36 27 46 10 40 67 68 36	5 11 49 5 20 8 85 110 74 12 47 55 89	0 1 1 8 0 7 15 28 0 10 10 3 0	
ver mansky holock his holock his his holock his his holock his hol	000. 184 294 261 261 263 217 293 301 228 286 289 295 263 312 267 251 209 000	11 14 16 136 23 100 20 133 149 141 60 86 143 149 117	7 49 17 394 38 106 41 468 461 576 166 304 510 505 375 287 7	1 0 5 9 3 5 51 103 5 10 22 23 6 12 66 141 70 109 91 155 15 49 42 80 75 159 56 135 38 94	0 13 5 171 14 33 19 258 183 232 71 99 265 193 153 88	0 1 0 20 4 7 1 29 20 32 11 16 31 30 18		0 1 0 14 2 28 14 11 3 1 25 8 13 3 3 0 2	0 6 3 51 10 15 88 48 62 20 21 76 70 54 27	0 7 3 58 10 13 36 27 46 10 40 67 68 36 36 36	5 11 1 49 5 20 8 85 110 74 12 47 55 89 89	0 1 1 8 8 0 0 7 15 28 0 0 0 0 0 3 0 0 0 0 0 0 0 0 0 0 0 0 0	
er anasky hock h istensen idson erer tti me dden per ek kin dner bardozzi ry ses	000 184 294 261 263 217 293 301 236 269 295 263 312 267 251 200 000 316 316 223	11 14 16 136 23 100 20 133 149 141 141 143 149 117 103 6 6 105	7 49 17 394 38 106 41 468 461 576 166 304 510 505 375 287 7 206	1 0 5 9 3 5 5 10 10 10 10 10 10 10 10 10 10 10 10 10	0 13 5 5 171 14 33 33 19 258 232 71 99 265 193 193 88 0 87 65	0 1 0 20 4 7 1 1 29 20 32 11 16 31 30 18 15 0 0	0 0 0 3 0 0 0 0 2 6 6 6 1 0 2 2 1 2 2 3 3 0 0 3 0 0 0 0 0 0 0 0 0 0 0 0 0	0 1 0 14 0 1 2 28 28 14 11 3 1 25 8 13 3 0 0 14 11 2 2 3 14 11 2 3 1 2 3 1 3 1 2 5 8 8 1 3 1 3 1 3 1 3 3 3 3 3 3 3 3 3 3 3	0 6 3 51 5 10 15 88 48 62 20 21 76 70 54 27 0	0 7 3 58 3 10 13 36 27 46 10 40 67 68 36 35	5 11 1 49 5 20 8 8 85 110 74 12 47 54 55 89 48 2 2 21	0 1 1 8 0 3 0 7 7 15 28 0 10 0 3 0 2 2 3 0 10 15 2 2 8 0 10 10 10 10 10 10 10 10 10 10 10 10 1	
ker Inansky Ilock St Stephen Index I	000 000 184 244 264 264 265 267 275 285 267 251 267 269 000 316 223 067 267 223 067 267 267 267 267 267 267 267 267 267 2	11 14 16 136 23 100 20 133 149 141 141 143 149 117 103 6 6 105	7 49 17 394 38 106 41 468 461 576 166 304 510 505 287 7 206 260 60	1 0 0 5 9 3 5 5 10 10 10 10 10 10 10 10 10 10 10 10 10	0 13 5 5 171 14 33 33 19 258 232 232 265 265 153 88 8 0 87 65	0 1 20 4 7 1 1 29 20 32 11 16 31 30 18 15 0	0 0 0 3 0 0 0 2 6 6 6 6 0 0 2 2 2 0 0 0 0 0 0 0	0 1 0 14 0 1 2 28 14 11 3 1 25 8 13 3 3 0 0 1 1 2 2 2 3 3 1 2 2 5 3 1 2 5 3 3 3 3 3 3 3 3 3 3 3 3 3 3 3 3 3 3	0 6 3 51 10 15 88 48 62 20 21 76 70 54 27 0	0 77 3 58 3 10 13 36 27 46 10 67 67 68 36 35 0 15 15 15 16 17 17 18 18 18 18 18 18 18 18 18 18 18 18 18	5 11 49 5 20 8 85 110 74 12 47 54 55 89 89 2 21 21	0 1 8 8 0 3 3 7 15 28 0 0 0 0 0 2 0 0 0 0 0 0 0 0 0 0 0 0	
ser nansky lock h h istensen ridson yer tit en dden dden per T esek kin dder nbardozzi vyy eses	000 000 184 294 266 266 267 277 293 301 236 269 295 263 312 267 251 209 000 316 223 067 356 188	11 14 16 136 23 100 20 133 149 141 60 86 143 149 117 103 6 105 105 105 105 105 105 105 105	7 49 17 394 38 38 106 41 468 461 576 166 304 510 505 375 287 7 206 60 60 60 11 11 11 11 11 11 11 11 11 1	1 0 0 5 9 3 5 5 1 103 5 10 103 103	0 13 5 171 171 33 19 258 183 232 71 71 193 193 153 88 0 0 87 65 65	0 11 0 20 4 7 7 1 29 20 32 31 16 31 16 31 15 0 0 7	0 0 3 0 0 0 0 2 6 6 1 0 0 0 2 2 6 3 0 0 0 0 0 0 0 0 0 0 0 0 0 0 0 0 0 0	0 1 1 0 14 2 28 14 11 25 8 13 3 0 0 0 0 2	0 6 3 51 15 88 48 62 20 21 76 54 27 0 12 19 0 0	0 77 3 58 3 10 13 36 27 40 40 67 68 36 35 0 0 15 15 27 27 27 27 27 27 27 27 27 27 27 27 27	5 11 49 5 20 8 8 85 110 47 47 55 89 48 2 21 34 17	0 1 8 8 0 3 3 0 7 15 2 8 0 10 0 0 2 0 10 0 10 10 10 10 10 10 10 10 10 10 10	
ker Inansky Ilock Ilock Inistensen Vidson Vidson Viger etti gne ddden Fper If Fookk Kin Minandozzi Vyy Ses Ses Wiman Ido Lock Kett Vid	000 184 294 261 261 263 217 293 301 226 269 295 263 312 267 251 209 000 316 223 067 336	11 14 16 136 23 100 20 133 149 141 60 86 143 149 117 103 6 105 105 105 105 105 105 105 105	7 49 17 394 38 38 106 41 468 461 576 166 304 510 505 375 287 7 206 60 60 60 11 11 11 11 11 11 11 11 11 1	1 0 0 5 9 9 5 5 1 10 10 3 5 5 10 10 10 3 5 5 10 10 10 3 10 10 10 10 10 10 10 10 10 10 10 10 10	0 13 5 171 171 33 19 258 183 232 71 71 193 193 153 88 0 0 87 65 65	0 1 20 20 4 7 7 1 29 20 32 11 16 31 30 18 15 0 10 7 7	0 0 0 3 0 0 0 2 6 6 6 6 0 0 2 2 2 0 0 0 0 0 0 0	0 1 0 14 0 1 2 28 14 11 3 1 25 8 13 0 2 2 0 0 0 1 1 2 2 2 8 1 3 1 2 0 0 0 0 0 0 0 0 0 0 0 0 0 0 0 0 0 0	0 6 3 51 5 10 15 88 48 62 20 21 76 70 54 27 0 12	0 7 3 58 3 10 13 36 27 46 10 67 68 36 35 0 15 27	5 11 1 49 5 20 8 85 110 74 12 47 54 55 89 2 21 34 17 83	0 1 1 8 8 0 3 0 7 15 28 0 0 0 3 0 0 15 28 0 0 10 10 10 10 10 10 10 10 10 10 10 10	
ser mansky mansky block	000 000 184 294 266 266 267 277 293 301 236 269 295 263 312 267 251 209 000 316 223 067 356 188	11 14 16 136 23 100 20 133 149 141 60 86 143 149 117 103 6 105 105 105 105 105 105 105 105	7 49 17 394 38 38 106 41 468 461 576 166 304 510 505 375 287 7 206 60 60 60 11 11 11 11 11 11 11 11 11 1	1 0 0 5 9 3 5 5 1 103 5 10 103 103	0 13 5 171 171 33 19 258 183 232 71 71 193 193 153 88 0 0 87 65 65	0 11 0 20 4 7 7 1 29 20 32 31 16 31 16 33 18 15 0 0 7	0 0 3 0 0 0 0 2 6 6 1 0 0 0 2 2 6 3 0 0 0 0 0 0 0 0 0 0 0 0 0 0 0 0 0 0	0 1 1 0 14 2 28 14 11 25 8 13 3 0 0 0 0 2	0 6 3 51 15 88 48 62 20 21 76 54 27 0 12 19 0 0	0 77 3 58 3 10 13 36 27 40 40 67 68 36 35 0 0 15 15 27 27 27 27 27 27 27 27 27 27 27 27 27	5 11 49 5 20 8 8 85 110 47 47 55 89 48 2 21 34 17	0 1 8 8 0 3 3 0 7 15 2 8 0 10 0 0 2 0 10 0 10 10 10 10 10 10 10 10 10 10 10	
eef mansky lock ish istensen rdsoon reterer titi me dden per f e ek kin dden bardozzi ryr ysss sss wman to, keett re ikls ching: (6th in A.L.)	000 001 184 294 294 295 295 295 265 265 200 000 316 223 006 188 274	11 14 16 136 23 100 20 20 133 149 141 60 86 143 149 117 103 6 105 105 105 124 158 125 162	7 4 49 177 394 461 461 576 510 505 375 287 7 7 260 667 11 16 5510 71	1 0 0 5 9 3 3 5 5 9 9 3 3 5 5 9 9 1 5 5 9 9 1 5 5 9 9 1 5 5 9 9 1 5 5 9 1 5 6 1 2 2 2 2 3 3 2 9 1 5 5 1 5 9 9 1 5 5 5 1 5 9 9 1 5 5 5 1 5 9 9 1 5 5 5 1 5 9 9 1 5 5 5 5	0 133 5 171 144 33 319 258 183 232 232 232 247 71 193 193 153 88 0 0 87 65 6 2317	0 1 0 20 4 7 7 1 29 20 32 11 16 30 18 18 10 0 0 0 2 2 2 2 2 3 2 2 3 2 3 2 3 2 3 3 3 3	0 0 0 3 3 0 0 0 2 6 6 6 6 1 2 2 2 2 2 3 0 0 0 0 0 0 0 0 0 0 0 0 0 0	0 1 0 0 14 0 12 28 18 11 3 3 25 8 8 3 0 0 0 0 1 1 2 2 8 8 1 9 1 0 1 1 1 2 2 5 5 6 0 0 0 0 0 0 0 0 0 0 0 0 0 0 0 0 0	0 6 3 3 51 10 15 88 48 62 20 70 70 21 76 70 12 19 0 12 19	0 77 3 3 10 113 366 27 46 10 67 67 68 36 35 0 15 129 129 13 13 15 15 15 15 15 15 15 15 15 15 15 15 15	5 11 49 20 88 85 110 74 12 47 54 55 89 48 48 22 21 17 83 28 83 28 85	0 11 8 0 0 7 15 28 0 0 0 3 3 0 0 7 15 28 0 0 10 0 2 10 0 10 10 10 10 10 10 10 10 10 10 10 1	
er anasky lock h h stensen ddson er er ttt tt tt ne dden per e, e, k k in dner hardezz r y ses ses man to c k kett e e ALS	000 184 204 261 263 217 293 301 236 269 295 263 311 209 000 316 223 366 223 367 251 209 368 274	11 14 16 136 23 100 20 20 133 149 141 60 86 81 143 149 117 103 6 105 24 115 24 12 12 162	7 4 49 17 394 41 41 461 576 166 166 304 5510 71 60 60 657 11 16 6510 71 6510 7	1 0 0 1 1 1 1 0 1 1 1 1 1 1 1 1 1 1 1 1	0 133 153 171 144 333 199 258 232 71 99 266 193 153 88 0 87 65 67 65 2317	0 1 0 20 4 4 7 7 1 29 20 32 11 16 30 31 31 30 18 15 0 7 7 20 4 4 7 7 7 10 10 10 10 10 10 10 10 10 10 10 10 10	0 0 0 3 0 0 0 0 0 0 0 0 0 0 0 0 0 0 0 0	0 1 1 0 0 14 0 1 2 2 28 14 11 1 2 5 3 3 3 3 3 3 3 0 2 5 6 0 0 0 0 0 0 0 0 0 0 0 0 0 0 0 0 0 0	0 6 3 3 51 51 10 15 88 48 62 20 21 76 70 54 27 12 19 0 121 2 710	0 77 3 58 3 10 13 36 27 46 40 40 67 68 36 35 29 15 29 1 23 1 23 1 25 27	5 11 49 5 20 8 8 8 8 110 74 12 47 54 55 89 48 2 2 21 34 17 83 2 83 2 84 85 89 89 89 89 89 89 89 89 89 89 89 89 89	0 1 1 8 0 3 3 3 3 1 5 28 0 0 0 2 1 1 1 1 1 1 1 1 1 1 1 1 1 1 1 1	
er anansky lock h h istensen ridson erer titi ree dden per f ek k isi n dner bbardezz y y sess man to k kett e e ALS ching: (6th in A.L.) y erer erer erer erer erer erer erer e	000 184 294 261 261 265 267 27 28 28 28 28 27 29 267 267 267 267 267 267 267 267 267 267	11 1 1 1 1 1 1 1 1 1 1 1 1 1 1 1 1 1 1	7 4 49 17 394 41 41 461 576 166 166 304 5510 71 60 60 657 11 16 6510 71 6510 7	1 0 0 1 1 0 0 1 1 1 0 0 1 1 0 1 0 1 1 0 1 1 1 0 1	0 183 5 171 144 143 33 33 258 183 232 71 99 265 6 193 353 88 88 358 6 2317	0 11 0 20 4 7 1 1 29 29 32 32 31 16 31 30 30 15 0 0 42 0 29 44 7 7 7 10 10 10 10 10 10 10 10 10 10 10 10 10	0 0 0 3 3 0 0 0 2 6 6 6 6 1 0 0 2 2 2 2 3 3 0 0 0 0 0 0 0 0 0 0 0 0	0 1 1 0 0 1 1 2 2 8 14 1 1 1 1 2 2 8 8 3 3 0 0 0 1 2 2 8 8 8 9 0 0 0 0 0 0 0 0 0 0 0 0 0 0 0 0	0 6 3 3 5 5 10 10 15 5 88 48 48 6 6 2 2 1 1 5 5 6 2 2 1 2 1 2 1 2 1 2 1 2 1 2 1 2 1 2 1	0 7 3 3 5 8 3 10 10 13 3 5 2 7 4 4 6 6 7 10 4 6 7 10 10 10 10 10 10 10 10 10 10 10 10 10	5 11 49 20 88 85 110 74 12 47 54 55 89 48 48 22 21 17 83 28 83 28 85	0 11 8 0 0 7 15 28 0 0 0 3 3 0 0 7 15 28 0 0 10 0 2 10 0 10 10 10 10 10 10 10 10 10 10 10 1	
er nansky lock h h steineen de	000 184 264 264 266 268 217 298 209 200 200 316 223 2067 255 188 274 28 4 0 0 0 0 0 0 0 0 0 0 0 0 0 0 0 0 0 0	11 14 16 136 136 23 100 20 133 149 141 60 86 86 143 149 117 103 6 105 105 105 105 105 105 105 106 107 107 108 109 109 109 109 109 109 109 109	7	1 0 0 5 9 9 3 5 5 9 9 9 1 1 3 3 6 5 1 3 3 6 5 1 3 5 1 5 1 1 1 1 3 3 1 5 1 5 1 1 1 1	0 138 5 5 171 14 33 3 19 9 258 8 252 71 19 29 5 19 3 15 3 8 8 6 6 6 2317 SHO	0 1 1 1 1 1 2 2 2 2 2 2 2 2 2 2 2 2 2 2 2	0 0 0 0 3 3 3 0 0 0 0 0 0 0 0 0 0 0 0 0	0 1 1 0 1 1 1 2 2 2 8 3 1 1 1 1 1 1 1 2 2 5 5 5 6 6 7 1 1 1 1 1 1 1 1 1 1 1 1 1 1 1 1 1	0 6 3 3 3 5 1 10 15 5 5 10 15 5 6 22 20 21 21 27 6 27 19 0 12 2 7 10 15 5 7 10 15 15 15 15 15 15 15 15 15 15 15 15 15	0 77 3 3 58 8 3 10 3 3 6 27 4 6 6 7 6 8 8 5 8 5 10 10 10 10 10 10 10 10 10 10 10 10 10	5 111 49 9 8 8 85 110 74 47 55 55 89 2 2 2 11 34 12 2 13 8 8 8 8 11 10 7 4 4 7 4 7 5 8 8 8 8 8 8 8 8 8 8 8 8 8 8 8 8 8 8	0 1 1 1 8 8 8 0 0 7 7 15 28 0 0 0 0 0 0 2 2 0 0 10 10 10 10 10 10 10 10 10 10 10 10 10	
er anasky lock h Istensen vidson erer titi me dden per r c k k in dner bardozz r y s s s s s s c hing: (6th in A.L.) Y R er erson erton enguer t t even	000 184 294 261 261 265 267 27 28 28 28 28 27 29 267 267 267 267 267 267 267 267 267 267	11 1 1 1 1 1 1 1 1 1 1 1 1 1 1 1 1 1 1	7 4 49 17 394 41 41 461 576 510 505 307 16 5510 7:	1 0 0 1 1 0 0 1 1 1 0 0 1 1 0 1 0 1 1 0 1 1 1 0 1	0 183 5 171 144 143 33 33 258 183 232 71 99 265 6 193 353 88 88 358 6 2317	0 11 0 20 4 7 1 1 29 29 32 32 31 16 31 30 30 15 0 0 42 0 29 44 7 7 7 10 10 10 10 10 10 10 10 10 10 10 10 10	0 0 0 0 0 0 0 0 0 0 0 0 0 0 0 0 0 0 0	0 11 0 0 14 14 15 22 28 8 14 11 3 3 3 0 0 0 2 2 8 8 8 0 0 0 0 1 1 1 2 1 1 2 1 1 1 1 1 1 1 1 1	0 6 6 3 3 5 5 10 10 115 5 5 10 10 12 2 2 2 2 2 2 2 2 3 4 4 2 2 2 2 3 2 4 2 4 2 7 3 5 5 4 4 2 2 7 7 6 7 7 9 7 9 7 9 7 9 7 9 7 9 7 9 7 9 7 9 7	0 77 3 3 88 8 3 10 10 3 3 5 4 6 10 0 40 40 6 7 2 7 7 1 1 2 3 5 6 8 3 5 1 1 1 1 1 1 1 1 1 1 1 1 1 1 1 1 1 1	5 11 49 5 20 8 8 8 8 110 74 12 47 54 55 89 48 2 2 21 34 17 83 2 83 2 84 85 89 89 89 89 89 89 89 89 89 89 89 89 89	0 1 1 8 8 0 3 3 7 7 15 28 0 0 0 0 3 3 0 0 10 0 0 0 0 0 0 0 0 0 0	
eef nansky lock istensen ridson ridson rere titt rere dden per r ek ek kin dner nbardozi ry y ses ses chings (6th in A.L.) y VER lerson erlon	000 184 294 261 261 261 261 261 261 261 261 261 261	11 1 1 1 1 1 1 1 1 1 1 1 1 1 1 1 1 1 1	7 4 4 4 4 1 1 1 1 1 1 1 1 1 1 1 1 1 1 1	1 0 0 5 9 9 3 5 5 6 1003 5 5 9 9 1508 C66 330 3 3 7 1 0 0 0 0 0 0 0 0 0 0 0 0 0 0 0 0 0 0	0 138 5 5 171 1 1 1 1 1 1 1 1 1 1 1 1 1 1 1 1	0 0 0 20 4 4 7 7 29 20 32 20 11 13 30 0 0 0 0 0 0 0 0 0 0 0 0 0 0 0	0 0 0 0 0 0 0 0 0 0 0 0 0 0 0 0 0 0 0	0 1 1 1 1 1 1 1 1 1 1 1 1 1 1 1 1 1 1 1	0 6 3 3 5 5 1 10 10 15 15 5 5 10 10 11 15 16 22 20 0 12 12 12 12 12 12 12 12 12 12 12 12 12	0 77 3 3 5 5 8 10 10 13 3 5 6 27 27 27 10 0 6 6 6 3 5 5 6 2 7 15 15 15 15 15 15 15 15 15 15 15 15 15	5 111 449 45 45 46 46 46 46 46 46 46 46 46 46 46 46 46	0 1 1 1 8 8 8 0 0 7 7 7 7 7 7 7 15 28 0 0 0 0 3 3 3 0 0 0 10 10 10 10 10 10 10 10 10 10 10 10 10	
eer nansky noisek his steinsen	000 184 264 264 265 265 265 265 265 265 265 265 265 265	11	7 4 9 19 17 19 19 19 19 19 19 19 19 19 19 19 19 19	1 0 0 5 9 9 3 5 5 9 9 1508 C6 6 13 5 5 9 9 1508 C6 6 3 3 7 7 1 0 0 0 0 0 0 0 0 0 0 0 0 0 0 0 0 0	0	0 0 0 0 0 0 0 0 0 0 0 0 0 0 0 0 0 0 0	0 0 0 0 3 3 0 0 0 0 0 0 0 0 0 0 0 0 0 0	0 1 1 1 2 2 28 1 1 1 1 2 5 5 8 1 3 3 3 3 0 0 2 2 1 1 151 151	0 6 8 3 5 5 10 10 15 88 88 48 88 62 20 0 0 12 12 12 2 70 12 2 71 10 12 2 71 10 10 10 10 10 10 10 10 10 10 10 10 10	0 77 3 3 5 5 8 10 10 13 3 5 6 27 27 27 10 0 6 6 6 3 5 5 6 2 7 15 15 15 15 15 15 15 15 15 15 15 15 15	55 111 49 49 5 5 20 8 8 85 110 12 12 2 47 54 47 55 89 48 2 2 2 2 34 117 83 2 832 832 84 88 88 85 89 89 89 89 89 89 89 89 89 89 89 89 89	0 1 1 1 1 1 1 1 1 1 1 1 1 1 1 1 1 1 1 1	
eef nansky nansky lock	000 184 294 261 261 261 261 261 261 261 261 261 261	11 1 1 1 1 1 1 1 1 1 1 1 1 1 1 1 1 1 1	7 4 9 19 17 19 19 19 19 19 19 19 19 19 19 19 19 19	1 0 0 5 9 9 3 5 5 6 1003 5 5 9 9 1508 C66 330 3 3 7 1 0 0 0 0 0 0 0 0 0 0 0 0 0 0 0 0 0 0	0 138 5 5 171 1 1 1 1 1 1 1 1 1 1 1 1 1 1 1 1	0 0 0 0 0 0 0 0 0 0 0 0 0 0 0 0 0 0 0	0 0 0 0 0 0 0 0 0 0 0 0 0 0 0 0 0 0 0	0	0 5 5 5 10 15 15 18 88 48 48 48 20 0 0 12 2 7 10 5 5 6 2 2 2 10 15 5 6 6 2 2 2 10 10 10 10 10 10 10 10 10 10	0 0 7 3 88 3 3 10 10 13 36 6 6 7 40 40 40 40 6 7 2 7 2 7 3 5 5 5 6 6 8 3 5 5 5 5 5 5 5 5 5 5 5 5 5 5 5 5 5 5	5 111 449 45 45 46 46 46 46 46 46 46 46 46 46 46 46 46	0 1 1 1 8 8 8 0 0 7 7 7 7 7 7 7 15 28 0 0 0 0 3 3 3 0 0 0 10 10 10 10 10 10 10 10 10 10 10 10 10	
ser nansky lock sh istensen ridson reter ritti ree dden per r r ek ek kin dner bbardozzi ry y sss swa to to to to to to to to to to to to to	000 184 294 294 295 293 301 275 295 295 263 312 295 269 200 000 316 223 365 188 274 W L 16 9 7 7 5 8 4 4 0 0 0 7 7 7 7	11	7 4 49 17 3934 41 41 451 576 166 300 505 375 287 7 206 60 60 557 11 1 3 3 3 4 4 1 1 1 6 1 16 16 16 16 16 16 16 16 16 16	1 0 0 5 9 9 3 5 5 9 9 9 9 9 9 9 1 1 0 0 0 0 0 0 0 0 0 0 0	0 138 5 171 14 33 19 258 183 232 71 193 265 193 88 0 87 65 5 4 358 6 6 2317 SHO 0 0 0	0 0 20 20 20 20 20 20 20 20 20 20 20 20	0 0 0 0 0 0 0 0 0 0 0 0 0 0 0 0 0 0 0	0 1 1 1 1 2 2 2 8 8 1 3 3 0 0 2 2 4 1 1 1 1 1 1 1 1 1 1 1 1 1 1 1 1 1	0 0 3 5 5 10 10 15 88 88 48 62 20 21 70 12 12 12 27 10 12 12 27 10 10 10 10 10 10 10 10 10 10	0 0 3 58 3 3 10 10 10 10 10 10 10 10 10 10 10 10 10	55 111 49 49 5 20 20 8 85 85 110 74 47 47 47 54 48 22 832 832 832 HR 44 47 47 47 47 47 47 47 47 47 47 47 47	0 1 1 1 2 8 8 0 0 0 7 7 1 15 28 8 10 10 10 10 10 10 10 10 10 10 10 10 10	
eer nansky lock his stensen nansky lock his stensen nidson ever titt eer name deen eer name deen eer name deen eer name deen eer name deen eer name deen eer name deen eer name deen eer name deen eer name deen eer name deen eer name deen eer name deen eer name deen eer name deen eer name deen eer name deen eer name deen eer name deen eer name e	000 184 294 266 266 266 266 274 274 274 274 27 4 6 0 0 0 0 7 7 7 0 0 0 0 0 0 266 226 266 266 266 266 266	11	7	1 0 0 5 9 9 3 5 5 9 1508 SES C6 33 0 0 0 0 0 0 0 0 0 33 0 0 0 0 0 0 0	0 133 5 171 14 33 33 33 258 183 282 71 99 96 56 193 88 0 0 87 65 4 358 6 2317	0 0 0 0 0 0 0 0 0 0 0 0 0 0 0 0 0 0 0	0 0 0 3 3 0 0 0 0 2 2 6 6 6 6 1 1 0 0 2 2 2 2 0 0 0 0 0 0 0 0 0 0 0 0	0 1 1 1 1 1 1 1 1 1 1 1 1 1 1 1 1 1 1 1	0 0 0 0 0 0 0 0 0 1 1 1 1 1 1 1 1 1 1 1 1 1	0 7 3 58 3 3 10 3 3 4 4 4 0 7 6 8 3 5 5 5 5 2 2 7 1 2 3 1 3 3 5 6 6 8 8 3 5 5 1 5 2 7 1 3 5 2 7 1 3 5 2 8 8 8 8 8 8 8 8 8 8 8 8 8 8 8 8 8 8	55 111 49 49 5 20 20 8 85 85 110 74 47 47 47 54 48 22 832 832 832 HR 44 47 47 47 47 47 47 47 47 47 47 47 47	0 8 8 0 0 0 7 7 15 28 8 0 0 0 0 10	
eer nansky lock lock lock lock lock lock lock lock	000 184 294 261 263 263 217 293 301 236 269 295 263 312 267 251 260 000 000 316 322 356 188 274 W L 16 9 7 5 8 4 0 0 0 0 0 0 0 0 0 0 0 0 0 0 0 0 0 0 0	11	7 4 49 177 3934 41 41 451 576 166 3004 5510 505 375 5510 77 111 333 4 4 1 1 1 1 1 1 1 1 1 1 1 1 1 1	1 0 0 5 9 9 3 5 5 9 9 3 5 5 10 0 10 0 0 0 0 0 0 0 0 0 0 0 0 0 0	0	0 0 0 0 0 0 0 0 0 3 3 3 42	0 0 0 0 0 0 0 0 0 0 0 0 0 0 0 0 0 0 0	0 1 1 1 1 1 1 1 1 1 1 1 1 1 1 1 1 1 1 1	0 5 5 5 10 10 15 88 88 48 62 20 21 70 12 12 12 27 70 12 12 27 70 12 12 29 10 10 10 10 10 10 10 10 10 10	0 0 7 7 8 5 8 8 8 8 8 8 8 70 8 8 8 8 8 8 70 9 9 9 9 9 9 9 9 9 9 9 9 9 9 9 9 9 9	55 111 49 49 5 5 20 8 8 85 110 12 12 2 47 54 47 55 89 48 2 2 2 2 34 117 83 2 832 832 84 88 88 85 89 89 89 89 89 89 89 89 89 89 89 89 89	0 8 8 8 0 0 3 3 15 28 8 10 0 0 10 10 10 10 10 10 10	
ker mansky lock sh fistensen ridson ristensen ridson yer etti gre ddden gre ddden gre kin dder mbardozzi wy ses ses wman to to keket kin to to keket in to to ker dison gre dden gre den dden to to ker dison den den den den den den den den den de	000 184 294 266 266 266 266 274 274 274 274 27 4 6 0 0 0 0 7 7 7 0 0 0 0 0 0 266 226 266 266 266 266 266	11	7 4 49 177 3934 41 16 66 300 505 375 5510 77 260 657 11 16 24 3 3 4 4 1 16 24 3 3 5 5 5 6 6 6 6 6 6 6 6 6 6 6 6 6 6 6	1 0 0 5 9 9 3 5 5 9 9 9 9 9 9 9 9 9 9 9 9 9 9	0	0 0 0 0 0 0 0 0 0 0 0 0 0 0 0 0 0 0 0	0 0 0 0 0 0 0 0 0 0 0 2 2 1 1 0 0 0 0 0	0 1 14 0 14 15 15 15 15 15 15 15 15 15 15 15 15 15	0 5 5 5 10 10 15 88 88 48 62 20 21 70 12 12 12 27 70 12 12 27 70 12 12 29 10 10 10 10 10 10 10 10 10 10	0 0 7 7 8 5 8 8 8 8 8 8 8 70 8 8 8 8 8 8 70 9 9 9 9 9 9 9 9 9 9 9 9 9 9 9 9 9 9	5 1 1 1 4 9 4 9 1 1 1 1 1 1 1 1 1 1 1 1 1	0 1 1 3 3 3 3 3 15 5 8 8 8 8 8 8 8 8 9 9 9 9 9 9 9 9 9 9 9 9 9	
ker mansky mansky flock ch histensen vidson vidson yer etti gne ddden pper ff skk kin ddder mbardozzi yvy sess ses ses viman to to to to to to to to to to to to to	000 184 294 261 263 263 217 293 301 236 269 295 263 312 267 251 260 000 000 316 322 356 188 274 W L 16 9 7 5 8 4 0 0 0 0 0 0 0 0 0 0 0 0 0 0 0 0 0 0 0	11	7 4 49 17 334 44 461 576 60 45 575 10 77 11 1 1 1 1 1 1 1 1 1 1 1 1 1 1 1	1 0 0 5 9 9 3 5 5 9 1508 SES CG SS	0	0 0 20 3 3 3 3 3 3 3 3 3 3 4 4 4 0 0	0 0 0 0 0 0 0 0 0 0 0 0 0 0 0 0 0 0 0	0 1 1 1 1 1 1 1 1 1 1 1 1 1 1 1 1 1 1 1	0 6 7 5 1 10 15 88 88 48 62 20 21 16 70 0 54 12 27 12 12 12 12 12 12 12 12 12 12 12 14 15 15 15 15 15 15 15 15 15 15 15 15 15	0 7 7 3 5 8 8 3 10 13 13 13 13 13 13 13 13 13 13 13 13 13	5 1 1 1 1 4 9 4 9 1 1 1 1 1 1 1 1 1 1 1 1	0 8 8 8 0 0 15 28 8 10 10 10 10 10 10 10 10 10 10	
ker mansky mansky flock ch histensen vidson vidson yer etti gne ddden pper r r sek kin ddner mbardozzi vyy ses ses ses ses vidson vidson vidson per r r sek kin ddner mbardozzi vyy ses ses ses vidner mbardozzi vyy ses ses ses ses vidner mbardozzi vyy ses ses ses ses ses ses ses ses ses s	000 184 294 294 295 295 295 295 295 295 295 295 295 295	11	7 4 49 17 334 44 461 576 60 45 575 10 77 11 1 1 1 1 1 1 1 1 1 1 1 1 1 1 1	1 0 0 5 9 9 3 5 5 9 9 3 5 5 100 22 2 23 6 6 12 10 2 2 2 2 3 6 5 1 10 2 2 2 2 3 6 1 2 2 2 2 3 6 1 2 2 2 2 3 2 3 6 1 2 2 2 2 3 3 6 2 3 2 2 2 2 3 2 3 2 2 2 2	0	0 0 20 3 3 3 3 3 4 2 0 0 0 1 1 0 0 0 0 0 0 0 0 0 0 0 0 0 0	0 0 0 0 0 0 0 0 0 0 0 0 0 0 0 0 0 0 0	0 1 1 1 1 1 1 1 1 1 1 1 1 1 1 1 1 1 1 1	0 6 6 3 3 5 1 10 15 88 88 48 62 20 21 11 19 10 12 11 2 70 2 70 2 70 2 70 2 70 2 70	0 7 7 8 58 8 8 8 8 8 8 8 8 8 8 8 8 8 8 8	51 11 11 49 49 49 49 49 49 49 49 49 49 49 49 49	0 8 8 8 8 0 0 7 7 15 28 0 0 0 0 10 0 0 2 2 0 0 10 10 10 10 10 10 10 10 10 1	
ser mansky mansky lock sh in stepsen red som ever the service	000 184 294 261 263 263 217 293 301 236 269 295 263 312 267 251 260 000 000 316 322 356 188 274 W L 16 9 7 5 8 4 0 0 0 0 0 0 0 0 0 0 0 0 0 0 0 0 0 0 0	11	7	1 0 0 5 9 9 3 5 5 9 1508 SES CG SS	0 138 5 171 14 14 19 258 188 232 71 19 265 193 88 0 87 65 6 2317 SH0 1 0 0 0 0 0 0 0 0 0 0 0 0 0 0 0 0 0 0	0 0 0 0 0 0 0 0 0 0 0 0 0 0 0 0 0 0 0	0 0 0 0 0 0 0 0 0 0 0 2 2 1 1 0 0 0 0 0	0 1 1 1 1 1 1 1 1 1 1 1 1 1 1 1 1 1 1 1	0 6 7 5 1 10 15 88 88 48 62 20 21 16 70 0 54 12 27 12 12 12 12 12 12 12 12 12 12 12 14 15 15 15 15 15 15 15 15 15 15 15 15 15	0 0 7 7 3 5 5 8 5 8 5 8 5 8 6 7 7 7 8 7 8 7 8 7 8 7 8 7 8 7 8 7 8	5 1 1 1 4 9 4 9 1 1 1 1 1 1 1 1 1 1 1 1 1	0 8 8 8 0 0 15 28 8 10 10 10 10 10 10 10 10 10 10	

YER		AVG	G	AB	R	H	TB	2B	3B	HR	RBI	BB	SI	0	SB	GI
derson		.000	1	1	0	0	0	0	0	0	0	0		1	0	
ckman		.231	87 43	299 78	33 17	69 23	85 30	9	2	1	26	32	4	5	1	***
aker		.295	43	78	17	23	30	5	······	0	9	9	18	8	0	
ısh		.263	141	391	60	103	170	17	4	14	54	48	7:	3	5	
astillo		.257	94	218	23	56	99	13		8	33	15	4(1	••••
wyer		.316	88	225	23 34	71	99 91		0	3	23	28		3		•
aetti		.251	130	498	63	125	201	11		19	75	28 25	2.	7	6	••••
		.272	149	460	69	125	195	29		9	48	17	81	ń	11	•••
agne ladden		.272	121	461	69	136	189	23		9	46	23			23	
		.209	28	67	6			23		٥		23		<u></u>	0	
ale						14	17			0	4 57	1				
arper		.325	126	385	43	125 102	173	24	0	8	5/	13	1			
rbek		.272	109	375	59		194	17	0	25	84	53	3	5	3	
rgensen		.174	10	23	1	4	5	1	0	0	2	4		5	0	
arkin		.267	136	446	61	119	164	25	1	. 6	46	54 25	5	7	5	
audner	S. A. Santa	.222	100	239	24	53	84	- 11	- 1	6	27	25	6	5	1	
ercado		.105	19	38	1	4	4	0	0	0	1	4		4	1	RI
oses		.281	129	242	33	68	89	12	3	1	31	19	2	3	14	
ewman		.253	141	446	33 62	113	135	18	2	0	38	59	4	6	25	
Ison		.500	3	2	0	1	1	0	0	0	0	0		0	0	
uckett		.339	159	635	75	215	295	45	A	9	85	41	5		11	
odriguez		.455	6	11	2	5		75			0	0		1	0	
orrento		.238	14	21								······			0	• • • •
oliver				0		0	0	0	0	0				† 0	0	
															U	
		200		20										9	0	
ebster DTALS itching: (12th in A.L.)		.276	14 162	5581	740	1542	2241	278	35	117	691	478	74:	2 3 1	0 111	1
ebster DTALS itching: (12th in A.L.)	W			20		6	8	2	0		691 R			2 3 1		
ebster DTALS itching: (12th in A.L.) LAYER	W 3		162 ERA 3.21	20 5581 G 11	740 6S 11	1542	2241	278	0 35 IP 75.2	117		478 ER 27	74: HI	2 3 1 R 5	BB 17	
lebster OTALS 'itching: (12th in A.L.) LAYER guilera		.276 L	162 ERA 3.21 3.80	20 5581 G	740 GS	1542 CG	2241 SHO	278 SV	0 35	117 H	R	478 ER 27	74: HI	2 3 1 R 5	BB 17	
ebster DTALS itching: (12th in A.L.) LAYER guilera nderson		.276 L	ERA 3.21 3.80 3.48	20 5581 G 11	740 6S 11	6 1542 CG 3	2241 SHO	2 278 SV 0	0 35 IP 75.2 196.2 106.0	117 H 71 214 96	R 32	478 ER	74: HI	2 3 1 R 5	BB 17 53 47	
ebster DTALS itching: (12th in A.L.) LAYER guilera nderson erenguer		.276 L	ERA 3.21 3.80 3.48	20 5581 6 11 33 56	740 6S 11 33	6 1542 CG 3 4	2241 SHO	2 278 SV 0 0	0 35 IP 75.2 196.2 106.0	117 H 71 214 96	R 32 97 44	478 ER 27 83 41	74: HI	2 3 1 8 5 5	BB 17 53 47	
ebster ITALS Itching: (12th in A.L.) LAYER guilera derson erenguer boker	3 17 9	.276 L	ERA 3.21 3.80 3.48 4.15	20 5581 6 11 33 56 6	740 6S 11 33 0	6 1542 CG 3 4 0	8 2241 SHO 0 1	2 278 SV 0 0 0 3	0 35 IP 75.2 196.2 106.0 8.2	117 H 71 214 96	R 32 97 44 4	478 ER 27 83 41 4	74: HI	2 3 1 8 5 5	BB 17 53 47	
ebster UTALS itching: (12th in A.L.) LAYER guilera nderson erenguer ooker	3 17 9	.276 L	ERA 3.21 3.80 3.48 4.15 5.06	20 5581 6 11 33 56 6 15	740 6S 111 33 0 0	6 1542 CG 3 4 0	8 2241 SHO 0 1 0	2 278 SV 0 0 0 3	0 35 IP 75.2 196.2 106.0 8.2 21.1	117 H 71 214 96	R 32 97 44	478 ER 27 83 41	74: HI 1:	2 R 5 5 1 1 1	BB 17 53 47 2	
ebster TALS Itching: (12th in A.L.) LAYER guilera nderson erenguer solker solker solk	3 17 9	.276 L 5	ERA 3.21 3.80 3.48 4.15 5.06 3.86	20 5581 6 11 33 56 6 15 8	740 6S 11 33 0 0 0	6 1542 CG 3 4 0	8 2241 SHO 0 1 0	2 278 SV 0 0 0 3	0 35 IP 75.2 196.2 106.0 8.2 21.1 16.1	117 H 71 214 96 11 22 16	R 32 97 44 4 12	478 ER 27 83 41 4 12	74: HI 1:	2 R 5 5 1 1 1	BB 17 53 47 2	
ebster UTALS itching: (12th in A.L.) LAYER guilera nderson erenguer ooker ook rummond	3 17 9	.276 L 5	ERA 3.21 3.80 3.48 4.15 5.06 3.86 4.82	20 5581 6 11 33 56 6 15	740 6S 11 33 0 0 0 0 12	6 1542 CG 3 4 0	8 2241 SHO 0 1 0	2 278 SV 0 0 0 3 0 0 0 1 0 0 0 0 0 0 0 0 0 0 0 0	0 35 IP 75.2 196.2 106.0 8.2 21.1 16.1 71.0	117 H 71 214 96 11 22 16 74	R 32 97 44 4	478 ER 27 83 41 4	74: HI 1:	2 R 5 5 1 1 1	BB 17 53 47	
ebster JTALS JTALS JTALS LAYER JUILIFER	3 17 9	.276 L 5	ERA 3.21 3.80 3.48 4.15 5.06 3.86 4.82 9.00	20 5581 6 11 33 56 6 15 8 16 1	740 GS 11 33 0 0 0 12 0	6 1542 CG 3 4 0	8 2241 SHO 0 1 0	2 278 SV 0 0 0 0 1 0 0 0 0 0 0 0 0 0 0 0 0 0 0	0 35 IP 75.2 196.2 106.0 8.2 21.1 16.1 71.0	117 H 71 214 96 11 22 16 74	R 32 97 44 4 12	ER 27 83 41 4 12 7 38 38 1	74: HI 1:	2 3 1 R 5 5 1 1	BB 17 53 47 2	
ebster TTALS TTALS TALChing: (12th in A.L.) LAYER guilera deferson serenguer soker soker sok ger adden adden	3 17 9	.276 L 5	ERA 3.21 3.80 3.48 4.15 5.06 3.86 4.82 9.00 4.66	20 5581 6 11 33 56 6 15 8 16 1 22	740 6S 11 33 0 0 0 0 12	6 1542 CG 3 4 0	8 2241 SHO 0 1 0 0 0 0 0 0	278 SV 0 0 3 0 0 1 0 0 0 0 0	0 35 IP 75.2 196.2 106.0 8.2 21.1 16.1 71.0 1.0 29.0	117 H 71 214 96 11 22 16 74 2 32	R 32 97 44 4 12 7 43 1	478 ER 27 83 41 12 7 38 1 15	74: HI 1:	2 3 1 R 5 5 1 1	BB 17 53 47 2 17 8 37 1 11	
ebster TTALS T	3 17 9	.276 L 5	ERA 3.21 3.80 3.48 4.15 5.06 3.86 4.82 9.00 4.66 4.55	20 5581 6 11 33 56 6 15 8 16 1	740 GS 11 33 0 0 0 12 0	6 1542 CG 3 4 0	8 2241 SHO 0 1 0	278 SV 003 00	0 35 IP 75.2 196.2 106.0 8.2 21.1 16.1 71.0 1.0 29.0 57.1	117 H 71 214 96 11 22 16 74 2 32 66	R 32. 97. 444 4 12. 7. 43 1 17. 32.	478 ER 27 83 41 12 7 388 1 15 29	74: HI	2 3 1 8 5 5 6 1 1 1 2 2 7	BB 17 53 47 2	
ebster TTALS TTALS TTALS LAYER quilera uilera defreson seringler socker ook ook ummond er adden morzalez uthrie ooses	3 17 9	.276 L 5	ERA 3.21 3.80 3.48 4.15 5.06 3.86 4.82 9.00 4.66 4.55 0.00	20 5581 6 11 33 56 6 15 8 16 1 22 13 1	740 6S 11. 33. 0 0 0 0 0 0 0 0 8	6 1542 CG 3 4 0	8 2241 SHO 0 1 0 0 0 0 0 0	278 SV 0 0 0 0 1 0 0 0 0 0 0 0 0 0 0 0 0 0 0	0 35 IP 75.2. 196.2. 106.0 8.2. 21.1 16.1 71.0 29.0 57.1 1.0	117 H 71 214 96 11 22 16 74 2 32 66 0	R 32 97 44 12 7 43 1 17 32 0	478 ER 27 83 41 4 12 7 38 1 15 29 0	74: HI	2 3 1 5 5 1 1 1 1 0 2 7	BB 17 53 47 2 17 8 8 37 1 11 21 1	
ebster JTALS JTALS JTALS JTALS JULET GUILET JULET	3 17 9	.276 L 5	ERA 3.21 3.80 3.48 4.15 5.06 4.82 9.00 4.66 4.55 0.00 4.53	20 5581 6 11 33 56 6 15 8 16 1 22 13 1 12	740 GS 11 33 0 0 0 12 0	6 1542 CG 3 4 0	8 2241 SHO 0 1 0 0 0 0 0 0	2 278 SV 0 0 0 0 0 0 0 0 0 0 0 0 0 0 0 0 0 0	0 35 P 75.2 196.2 106.0 8.2 21.1 16.1 71.0 29.0 57.1 1.0	117 H 71 214 96 11 22 16 74 23 32 66 0 64	R 32 97 44 4 12 7 7 43 1 17 32 2 0 0 28	### A78 ######## A78 ##########	74: HI	2 R 5 5 1 1 1 0 2 0 2 7	BB 17 53 47 2 17 8 37 1 11 21 1 1 15	
ebster DTALS ICHOING: (12th in A.L.) LATER guillera nderson erenguer ooker ooker rennenderer eren adden morraler uthrine ooses liveras waley	3 17 9	.276 L 5	ERA 3.21 3.80 3.48 4.15 5.06 3.86 4.82 9.00 4.66 4.55 0.00 4.53 5.21	20 5581 6 11 33 56 6 15 8 8 16 1 22 13 1 12 27	740 6S 11 33 0 0 0 0 0 0 0 8 8 0 8 8 25	6 1542 CG 3 4 0	8 2241 SHO 0 1 0 0 0 0 0 0 0 0 0 0 0	\$\frac{2}{278}\$ \$\frac{3}{0}\$ \$\text{0}\$ \$\t	0 35 IP 75.2 196.2 106.0 8.2 21.1 16.1 71.0 29.0 57.1 1.0 55.2	117 H 71 214 96 11 22 16 74 2 32 60 64 167	R 32 97 44 4 4 12 7 43 1 17 32 0 28	478 ER 27 83 41 4 4 12 7 388 1 155 29 0 0 288 84	74: HI	2 3 1 5 5 1 1 1 1 2 0 2 7 0 8 8	BB 17 53 47 2 17 8 37 1 11 21 15 660	
ebster OTALS OTALS OTALS UNER guilera dederson ererenguer ooker ook wummond yet ladden nozalez unthrice ooses wiever wiever awely were awely a	3 17 9	.276 L 5	ERA 3.21 3.80 3.48 4.15 5.06 3.86 4.82 9.00 4.66 4.55 0.00 4.53 5.21	20 5581 6 11 33 56 6 15 8 16 1 22 13 1 12	740 6S 11 33 0 0 0 0 0 0 0 0 88 0 0 88 25 0	6 1542 CG 3 4 0	8 2241 SHO 0 1 0 0 0 0 0 0 0 0 0 0 0	2 278 SV 00	0 35 IP 75.2 196.2 106.0 8.2 21.1 16.1 71.0 29.0 57.1 1.0 55.2	117 H 71 214 96 11 22 16 74 2 32 66 0 64 167 68	R 32 97 44 4 12 7 43 1 17 32 0 28 89 33	478 ER 27 83 41 4 4 12 7 388 1 155 29 0 0 288 84	74: HI 1:	2 3 1 5 5 1 1 1 1 2 0 2 7 0 8 8 9	BB 17 53 47 2 17 8 8 37 1 11 21 1 15 60 12	
ebster TTALS TTALS TATER QUITER Gerson G	3 17 9	.276 L 5	ERA 3.21 3.80 3.48 4.15 5.06 3.86 4.82 9.00 4.66 4.55 0.00 4.53 5.21 4.07 7.79	20 5581 6 11 33 56 6 15 8 16 1 22 13 12 27 65 61 11	740 6S 11 33 0 0 0 12 0 0 88 0 25 0 0 0 0 0 0 0 0 0 0 0 0 0 0 0 0 0	6 1542 CG 3 4 0	8 2241 SHO 0 1 0 0 0 0 0 0 0 0 0 0 0	\$\frac{2}{278}\$ \$\frac{3}{0}\$ \$\text{0}\$ \$\t	0 35 IP 75.2 196.0 8.2 21.1 16.1 10 29.0 57.1 1.0 55.2 145.0 73.0 17.1	117 H 71 214 96 11 222 26 74 2 32 66 0 64 167 68 68 88	R 32. 97 44. 4 12. 12. 17. 32. 0 0 28. 89. 33. 18	478 ER 27 83 41 4 4 12 7 388 1 155 29 0 0 288 84	74: HI 1 1	2 3 1 8 6 5 1 1 1 0 2 2 7 0 0 8 8 8 8 8 8	BB 17 53 47 2 17 8 8 37 1 11 21 1 5 60 12 6	
ebster JTALS J	3 17 9	.276 L 5	ERA 3.21 3.80 3.48 4.15 5.06 4.82 9.00 4.66 4.55 0.00 4.55 5.21 4.07 7.79 3.99	20 5581 6 11 33 56 6 15 8 16 12 22 27 65 13 11 12 27 61 11 12 13 13 14 15 16 16 17 18 18 18 18 18 18 18 18 18 18	740 6S 11 33 0 0 0 0 0 0 0 0 88 0 0 88 25 0	6 1542 CG 3 4 0	8 2241 SHO 0 1 0 0 0 0 0 0 0 0 0 0 0	2 278 SV 00	0 35 1P 75.2 196.2 106.0 21.1 16.1 71.0 29.0 57.1 1.0 29.0 57.1 1.0 73.0 73.0 177.1	117 H 71 214 96 11 222 166 0 64 167 68 180	R 32 97 44 4 12 7 43 17 32 0 28 89 33 33 88	478 ER 27 83 41 12 7 388 1 155 29 0 288 84 333 31 755	74: HI 1:	2 3 1 8 6 5 1 1 1 0 2 2 7 0 0 8 8 8 8 8 8	BB 17 53 47 2 17 8 37 1 11 21 1 5 6 6 5 1	
ebster TTALS T	3 17 9	.276 L 5	ERA 3.21 3.80 3.44 4.15 5.06 4.82 9.00 9.00 4.66 4.55 5.21 4.07 7.79 3.92	20 5581 6 11 33 56 6 15 16 1 22 27 65 11 32 34 12 27 45 41 41 41 41 41 41 41 41 41 41	740 6S 11 33 0 0 0 12 0 0 88 0 25 0 0 0 0 0 0 0 0 0 0 0 0 0 0 0 0 0	6 1542 CG 3 4 0	8 2241 SHO 0 1 0 0 0 0 0 0 0 0 0 0 0	2 278 SV 00	0 35 1P 75.2 196.2 106.0 21.1 16.1 71.0 29.0 57.1 1.0 29.0 57.1 1.0 73.0 73.0 177.1	117 H 71 214 96 11 222 166 0 64 167 68 180	R 32 97 44 4 4 12 7 7 1 1 1 1 32 0 0 28 89 33 18 88 18	478 ER 27 83 41 12 7 388 1 155 29 0 288 84 333 31 755	74: HI 1 1	2 3 1 5 5 1 1 1 0 2 7 0 0 2 7 0 0 8 8 8 8 8 8 8 8 8 8 8 8 8	BB 17 53 47 2 17 8 8 37 1 11 21 15 60 12 6 51 10	
ebster TIALS TIALS LAYER suilera sulera suberyon sook vook ummond ef adden moralez uthrie sooses wers 3 17 9	.276 L 5	ERA 3.21 3.80 3.48 4.15 5.06 4.82 9.00 4.55 0.00 4.53 5.21 4.07 7.79 3.92 5.24 3.86	20 5581 6 11 33 56 6 15 8 16 12 22 27 65 13 11 12 27 61 11 12 13 13 14 15 16 16 17 18 18 18 18 18 18 18 18 18 18	740 6S 11 33 0 0 0 12 0 0 8 8 25 0 0 26	6 1542 CG 3 4 0	8 2241 SHO 0 1 0 0 0 0 0 0 0 0 0 0 0	2 278 SV 00	0 35 1P 75.2 196.2 106.0 8.2 21.1 16.1 71.0 29.0 57.1 1.0 29.0 57.1 1.0 1.0 1.0 1.0 1.0 1.0 1.0 1.0 1.0 1	117 H	R 32 97 44 4 4 4 12 7 7 17 32 2 8 89 33 18 82 13 15	478 ER 27 83 41 12 7 388 1 155 29 0 288 84 333 31 755	74: HI 1 1	2 3 1 5 5 1 1 1 0 2 7 0 0 2 7 0 0 8 8 8 8 8 8 8 8 8 8 8 8 8	BB 17 2 17 8 11 11 21 1 15 60 12 6 10 8		
ebster JTALS JTALS JTALS JTALS JTALS JTALS JTALS JTALL JTALS J	3 17 9	.276 L 5	ERA 3.21 3.80 3.44 4.15 5.06 4.82 9.00 9.00 4.66 4.55 5.21 4.07 7.79 3.92	20 5581 6 11 33 56 6 15 18 10 12 22 27 65 65 11 12 12 13 14 55 7	740 6S 11 33 0 0 0 12 0 0 8 8 25 0 0 26	6 1542 CG 3 4 0	8 2241 SHO 0 1 0 0 0 0 0 0 0 0 0 0 0	2 278 SV 00	0 35 75.2 196.2 106.0 8.2 21.1 16.1 71.0 1.0 57.1 1.0 57.1 1.0 73.0 172.1 22.1 32.2 29.0	117 H 71 214 96 96 111 222 166 0 0 64 167 4 2 8 666 68 28 28 18 19 19 19 10 10 10 10 10 10 10 10 10 10	R 32, 97 44 4 12, 7 7 32, 1 1 17, 2 28, 89 33, 18, 82 13, 15, 25, 26	478 ER 277 833 411 4 122 77 388 11 155 288 844 333 15 755 133	74: HI 1 1	2 3 1 1	BB 17 53 47 2 17 8 8 37 1 11 21 15 60 12 6 51 10	
ebster DTALS itching: (12th in A.L.) LAYER guilera	3 17 9	.276 L 5	162 ERA 3.21 3.80 3.48 4.15 5.06 4.82 9.00 4.65 4.55 4.53 4.53 4.53 4.53 4.53 4.53 4.5	20 5581 6 11 33 56 6 15 8 16 12 22 13 1 12 27 11 32 27 11 32 47 47 47 47 47 47 47 47 47 47	740 6S 11 33 0 0 0 12 0 0 8 8 25 0 0 26	6 1542 CG 3 4 0	8 2241 SHO 0 0 1 0 0 0 0 0 0 0 0 0 0 0 0 0 0 0 0	\$\frac{2}{278}\$ \$\frac{5V}{0}\$ \$\frac{0}{0}\$ \$\f	0 35 IP 75.2 196.2 106.0 8.2 21.1 16.1 71.0 29.0 57.1 1.0 55.2 145.0 73.0 17.1 172.1 32.2 29.1	117 H 71 214 96 96 111 222 166 0 0 64 167 4 2 8 666 68 28 28 18 19 19 19 10 10 10 10 10 10 10 10 10 10	R 32, 97 44 4 12, 7 7 32, 1 1 17, 2 28, 89 33, 18, 82 13, 15, 25, 26	478 ER 27 27 83 41 4 4 12 7 7 38 29 0 0 28 84 33 15 15 15 13 14 25 55	74: HI 1 1	2 3 1 1	BB 17 553 47 2 17 8 8 37 1 11 15 66 60 12 15 10 8 11 10 10 10 10 10 10 10 10 10	
ebster TTALS TALS TAL	3 17 9	.276 L 5	162 ERA 3.21 3.80 3.48 4.15 5.06 6.00 4.66 4.52 4.53 5.21 4.07 7.79 3.92 5.24 6.00 3.79	20 5581 6 11 33 56 6 15 8 16 12 22 13 1 12 27 11 32 27 11 32 47 47 47 47 47 47 47 47 47 47	740 6S 11. 333 0. 0. 0. 0. 0. 0. 0. 8. 8. 0. 8. 25 0. 0. 0. 0. 5. 5.	CG 3 3 4 0 0 0 0 0 0 0 0 0 0 0 0 0 0 0 0 0	8 2241 SHO 0 0 1 1 0 0 0 0 0 0 0 0 0 0 0 0 0 0 0	\$\frac{2}{278}\$ \$\frac{0}{0}\$ \$\frac{0}{3}\$ \$\frac{0}{0}\$ \$\frac{0}{0}\$ \$\frac{0}{0}\$ \$\frac{0}{0}\$ \$\frac{0}{0}\$ \$\frac{0}{0}\$ \$\frac{0}{0}\$ \$\frac{0}{0}\$ \$\frac{0}{1}\$ \$\frac{1}{1}\$ \$\frac{1}{0}\$ \$\frac{0}{0}\$ \$\fr	0 35 1P 75.2 196.2 106.0 8.2 21.1 16.1 71.0 29.0 57.1 1.0 29.0 57.1 1.0 1.0 1.0 1.0 1.0 1.0 1.0 1.0 1.0 1	117 H 71 214 96 96 111 222 166 0 0 64 167 4 2 8 666 68 28 28 18 19 19 19 10 10 10 10 10 10 10 10 10 10	R 32.97 44.4 4.12.7 43.1.1 17.32.0 0.28.89 33.33.88.89 18.82.13.15.26.88	478 ER 27 27 83 41 4 4 12 7 7 38 29 0 0 28 84 33 15 15 15 13 14 25 55	74: HI 1 1	2 2 3 1 1 2 2 2 2 2 2 2 2 2 2 2 2 2 2 2	BB 17 553 47 2 17 18 8 337 1 11 15 60 12 6 60 12 6 15 11 15 15 15 15 16 16 17 17 17 18 18 18 18 18 18 18 18 18 18	
ebster TTALS TALS TAL	3 17 9	L 5 10 3 0 0 7 7 0 2 4 4 12 4 1 6 0 0 2 3 3	162 ERA 3.21 3.80 3.48 4.15 5.06 6.00 4.66 4.52 4.53 5.21 4.07 7.79 3.92 5.24 6.00 3.79	20 5581 6 11 33 56 6 15 8 16 12 22 13 1 12 27 11 32 27 11 32 47 47 47 47 47 47 47 47 47 47	740 6S 111 33 0 0 0 12 0 0 0 8 8 8 25 0 0 0 5 5 5 0 24	CG 3 3 4 0 0 0 0 0 0 0 0 0 0 0 0 0 0 0 0 0	8 2241 SHO 0 0 1 1 0 0 0 0 0 0 0 0 0 0 0 0 0 0 0	2 278 SV 0 0 3 3 0 0 0 0 0 0 0 0 0 0 0 0 0 0 0	0 35 IP 75.2 196.2 106.0 8.2 21.1 16.1 71.0 29.0 57.1 1.0 29.0 15.7 145.0 73.0 171.1 172.1 22.1 23.2 29.0 12.1 29.0	117 H 71 71 214 966 11 12 22 32 32 666 00 64 167 688 180 190 34 39 181 191 191 191 191 191 191 19	R 32.97 44.4 4.12.7 43.1.1 17.32.0 0.28.89 33.33.88.89 18.82.13.15.26.88	478 ER 27 27 83 41 4 4 12 7 7 38 29 0 0 28 84 33 15 15 15 13 14 25 55	74:74:11 HI	2 2 3 1 1 2 2 2 2 2 2 2 2 2 2 2 2 2 2 2	BB 17 553 47 2 17 18 8 337 1 11 15 60 12 6 60 12 6 15 11 15 15 15 15 16 16 17 17 17 18 18 18 18 18 18 18 18 18 18	1
abster TTALS TTALS TATEA AVER Quilera decrson renguer oker 3 17 9		162 ERA 3.21 3.80 3.48 4.15 5.06 4.82 9.00 4.65 4.55 4.53 4.53 4.53 4.53 4.53 4.53 4.5	20 5581 6 11 33 56 6 15 18 10 12 22 27 65 65 11 12 12 13 14 55 7	740 6S 11. 333 0. 0. 0. 0. 0. 0. 0. 8. 8. 0. 8. 25 0. 0. 0. 0. 5. 5.	CG 3.3 4 4 0 0 0 0 0 0 0 0 0 0 0 0 0 0 0 0 0	8 2241 SHO 0 0 1 1 0 0 0 0 0 0 0 0 0 0 0 0 0 0 0	2 278 SV 0 0 3 3 0 0 0 0 0 0 0 0 0 0 0 0 0 0 0	0 35 IP 75.2 196.2 106.0 8.2 21.1 16.1 71.0 29.0 57.1 1.0 55.2 145.0 73.0 17.1 172.1 32.2 29.1	117 H 71 214 96 96 111 222 166 0 0 64 167 4 2 8 666 68 28 28 18 19 19 19 10 10 10 10 10 10 10 10 10 10	R 32, 97 44 4 12, 7 7 32, 1 1 17, 2 28, 89 33, 18, 82 13, 15, 25, 26	478 ER 277 833 411 4 122 77 388 11 155 288 844 333 15 755 133	7437 HI 1 1 1 1 1 1 1 1 1 1 1 1 1 1 1 1 1 1 1	2 2 3 1 1 1 1 1 1 1 1 1 1 1 1 1 1 1 1 1	BB 17 553 47 2 17 8 8 37 1 11 15 66 60 12 15 10 8 11 10 10 10 10 10 10 10 10 10		

1989 TWING STATISTICS

			1990	I TWI	NS ST	ATISTI	CS							
Batting: (4th in A.L.)		1000	V 868			in in the	3 2 8	200	1000		47800		Secre	-88
PLAYER	AVG	G	AB	R	H	TB	2B	3B	HR	RBI	BB	SO	SB	GDF
Baker	.000	3	1	0	0	0	0	0	0	0	0	0	0	(
Bush	.243	73	181	17	44	70	8	0	6	18	21	27	0	2
Castillo	.219	64	137	11	30	34	4	0	0	12	3	23	0	1
Dwyer	.190	37	63	7	12	15	0	0	1	5	12	7	0	2
Gaetti	.229	154	577	61	132	217	27	5	16	85	36	101	6	22
Gagne	.235	138	388	38	91	140	22	3	7	38	24	76	8	
Gladden	.275	136	534	64	147	201	27	6	5	40	26	67	25	17
Hale	.000	1	2	0	0	0	0	0	0	2	0	1	0	(
larper	.294	134	479	61	141	207	42	3	6	54	19	27	3	20
łrbek	.287	143	492	61	141	233	26	0	22	79	69	45	5	. 17
arkin	.269	119	401	46	108	157	26	4	5	42	42	55	5	. 6
eius	.240	14	25	4	6	10	1	0	1	4	2	2	0	2
Liriano	.254	53	185	30	47	66	5	7	0	13	22	24	5	3
Mack	.326	125	313	50	102	144	10	4	8	44	29	69	13	7
Manrique	.237	69	228	22	54	79	10	0	5	29	4	35	2	8
Moses	.221	115	172	26	38	46	3	1	1	14	19	19	2	4
Munoz	.271	22	85	13	23	29	4	1	0	5	2	16	3	3
Vewman	.242	144	388	43	94	108	14	0	0	30	33	34	13	. 7
Ortiz	.335	71	170	18	57	66	7	1	0	18	12	16	0	- 4
Puckett	.298	146	551	82	164	246	40	3	12	80	57	73	5	15
Sorrento	.207	41	121	. 11	25	46	4	1	5	13	12	31	1	3
Webster	.333	2	6	1	2	3	1	0	0	0	1	1	0	0
TOTALS	.265	162	5499	666	1458	2117	281	39	100	625	445	749	96	148

DID YOU Know?

...that in 1976, Twins pitcher Bill Campbell went 17-5 with a 3.00 ERA and 20 saves in 78 relief appearances. He became the second player in major league history to win and save at least 15 games in a season since saves became an official statistic in 1969 (Dodger's Mike Marshall won 15 and saved 21 in 1974). Campbell's 17 victories tied the American League record for wins in relief. In 1977, Twins reliever Tom Johnson became the third player in major league history to win and save at least 15 games. He finished the season 16-7 with a 3.12 ERA and 15 saves in 71 relief appearances.

			1990 TV	VINS ST	TATISTI	CS					
tching: (11th in A.L.) AYER	w L	ERA	G G	s cg	SHO	SV	IP H	R	ER	HR	DD.
bott	0 5	5.97	7	7 0	0	0 34	.2 37	24	23	0	28
uilera derson	53 7 18	2.76 4.53	56 31 3	0 0 1 5	0	32 65 0 188	.1 .55 .2 214	27 106	20 95	<u>5</u> 20	19 39
renguer	8 5	3.41		0 0	0	0 100		43	38	9	58
ndelaria	7 3	3.39	34	1 0	0	4 58	.1 55	23	22	9	9
sian ummond	2 1 3 5	3.22 4.35		3 0 4 0	0	0 22 1 91		9 46	8 44	2	36
ckson	8 4	2.87	19 1	7 1	0	0 113		49	36	9	51
rces	0 0	1.59	5	0 0	0	2 5	.2 4	2	1	0	4
thrie	7 9	3.79 3.20	24 2	1 3 0 0	1	0 144		65 31	61 29	8	39 21
ach Ises	0 0	13.50	55 2	0 0	0	281 0 2	.2 64	31	29	2	21
vage	0 2	8.31		0 0	0	1 26		26	24	3	11
nith	5 10 12 8	4.81	322 28 2			0 153 0 159	.1 191 .1 164	91 75	82 72	20	47
pani iyne	1 1	4.07		0 0	0	1 38		19	18	12	29 13
st	7 9	5.10 2.08	29 2	7 2	0	0 146	.1 142	88	83	21	78
t	0 0			0 0	0	0 4		2	1	1	1
TALS	74 88	4.12	162	13	13	43 1435	.2 1509	729	658	134	489
100000001			1991 TV	VINS ST	ATISTI	:5					
atting: (1st in Majors)			100 0000		1500	elone i		00000		11 8 110	
AYER	AVG	G		R H	TB		B HR	RBI	BB	SO	SB
own	.216	38		0 8	8	0	0 0	0	2	8	7
sh stillo	.303	93	165 2 12	1 50 0 2	80 4	10 0	1 6	23	24	25 2	0
vis	.277	153	534 8	4 148	271	34	1 29	93	95	117	5
gne	.265	139	408 5	2 108	161	23	3 8	42	26	72	
adden rper	.247	126 123	461 6 441 5	5 114 4 137	164 197	14 28	9 6 1 10	52 69	36 14	60 22	15
bek	.284	132	462 7	2 131	213	20	1 20	89	67 59	48	4
oblauch	.281	151	565 7	8 159	198	24	6 1	50	59	40	25
rkin ius	.286 .286	98 109	255 3 199 3	4 73 5 57	95 83	14 7	1 2 2 5	19 20	30 30	21 35	2
ius ick	.310	143	442 7	9 137	234	27	8 18	74	34	79	13
INOZ	.283	51	138 1	5 39	69	7	1 7	26	9	31	3
wman tiz	.191	118	246 2	5 47 9 28	52 35	5	0 0	19 11	23 15	21	4
tiz gliarulo		61 121	134 365 3	9 28 8 102	140	20	0 6	36	21	55	1
ckett	.319	152	611 9	2 195	281	29	6 15	89	31	78	11
rrento Ebster	.255	26 18	47 34	6 12 7 10	26 20	2	0 4	13	4 6	11	0
TALS	.294	162	5556 77		2331	270	12 140	733	526	747	107
tching: (3rd in A.L.)											
AYER	W L	ERA	G G	s cg	SHO	SV	IP H	R	ER	HR	BB
bott	3 1	4.75		3 0	0	0 47	.1 38	27	25 18	5	36
uilera	4 5	2.35			0	42 69		20	18	3	30
derson nks	5 11	4.96 5.71	29 2	2 2 3 0	0	0 134 0 17	.1 148 .1 21	82 15	74 11	24	42 12
drosian	5 3	4.42			0	0 17 6 77	.1 70	42	38	11	35
sian	0 0	7.36	15	0 0 0 0	0	0 18	.1 28	16	38 15	4	7
ens	2 2	4.09		6 0	0	0 33	.0 34	15	15	2	10
ckson thrie	20 8 7 5	3.18 4.32	32 3 41 1		3	0 204 2 98		80 52	72 47	13 11	71 41
ach	1 2	3.61		0 0	0	0 67		28	27	3	14
orris	18 12	3.43	35 3	5 10	2	0 246	.2 226	107	94	18	92
agle	0 1	4.05		3 0	0	0 20		9	9	3	7
pani yne	16 9 1 0	2.99 5.11	34 3 8	0 0	0	0 244 1 12		84	81 7	23	40
st	4 4	4.54		2 0	0	0 71	.1 66	37	36	13	28
	8 3	2.63		0 0	0	2 89		31	26	4	19
llis		3.69	162	21	12	53 1449	.1 1402	652	595	139	488
	95 67										
			1992 TV	VINS ST	TATISTI	CS	1000000		A. C.		
TALS atting: (1st in Majors)	95 67		n=yll	VINS ST	TATISTI	is.					
TALS atting: (1st in Majors) AYER to	95 67 AVG .143	G 8	AB 14	VINS 57 R H 1 2	TATISTII TB 3	is.	B HR 0 0	RBI 2	BB 0	SO 4	SB 0
ilis TALS atting: (1st in Majors) AYER to wwn	95 67 AVG .143 .067		AB 14 15	R H	ТВ	is.					
TALS atting: (1st in Majors) AYER to own uett	95 67 AVG	8 35 56	AB 14 15 76	R H 1 2 8 1 7 19	TB 3 1 23	2B 3 1 0 4	0 0 0 0 0 0	2 0 2	0 2 6	4 4 12	
atting: (1st in Majors) AVER ito own ueft ssh	85 67 AVG	8 35 56 100	AB 14 15 76 182 1	R H 1 2 8 1 7 19 4 39	TB 3 1 23 55	2B 3 1 0 4 8	0 0 0 0 0 0 1 2	2 0 2 22	0 2 6 11	4 4 12 37	
Itting: (1st in Majors) AYER to to to to to to to to to to to to to	95 67 AVG 143 3 067 250 214 228 246	8 35 56	AB 14 15 76 182 1 444 6 439 5	R H 1 2. 8 1 7 19 4 39 3 128 3 108	TB 3	2B 3 1 0 4 8 27 23	0 0 0 0 0 0	2 0 2	0 2 6 11 73 19	4 4 12 37 76 83	
TALS AVER to www. but www. but sh sh gee	85 67 AVE	8 35 56 100 138 146 140	AB 14 15 76 182 1 444 6 439 5	R H 1 2. 8 1 7 19 4 39 3 128 3 108	TB 3	2B 3 1 0 4 8 27 23 25	0 0 0 0 1 2 2 12 0 7 0 9	2 0 2 22 66 39 73	0 2 6 11 73 19 26	4 4 12 37 76 83 22	
TALS AYER To To To To To To To To To T	95 67 AVG 143 067 250 214 288 246 307 294	8 35 56 100 138 146 140 25	AB 14 15 76 182 1 444 6 439 5 502 5	R H 1 2 8 1 7 19 4 39 3 128 3 108 8 154 7 15	TB 3 1 23 55 195 152 206 18	2B 3 1 0 4 8 27 23 25 3	0 0 0 0 1 2 2 12 0 7 0 9 0 0	2 0 2 22 66 39 73 2	0 2 6 11 73 19 26	4 4 12 37 76 83 22 6	
TALS atting: (1st in Majors) ATCR tio own vown stept 95 67 AVC	8 35 56 100 138 146 140 25	AB 14. 15. 76. 182. 1 444. 6 439. 5 502. 5 51. 394. 5	R H 1 2 8 1 7 19 4 39 3 128 3 108 8 154 7 15 2 96	3 1 23 55 195 152 206 18 161	2B 3 1 0 4 8 27 23 25 3 20	0 0 0 0 1 2 2 12 0 7 0 9 0 0 0 15	2 0 2 22 66 39 73 2 58	0 2 6 11 73 19 26 5	4 4 12 37 76 83 22 6 56		
TALS AYER To To To To To To To To To T	## AVG ##	8 35 56 100 138 146 140 25 112 22 155	AB 14 15 76 182 1 444 6 439 502 51 394 5 600 10	R H 1 2.8 1.7 19 4 39 3 128 3 108 8 154 7 15 5 18 4 178	18 3 1 23 55 195 152 206 18 161 19 215	2B 3 1 0 4 4 8 8 27 23 25 3 20 1 1	0 0 0 0 1 2 2 12 0 7 0 9 0 0 15 0 0 6 2	2 0 2 22 66 39 73 2 58 5 5	0 2 6 11 73 19 26 5 71 3	4 4 12 37 76 83 22 6 56 11 60	
TALS atting: (1st in Majors) AYER to to www uett sh wis gne pper pper bek gensen oblauch kinin	## AVG AVG	8 35 56 100 138 146 140 25 112 22 155 115	AB 14 15 76 182 1 444 439 5 502 5 1394 5 58 58 58 58 333 3 33 3 3	R H 1 2 8 1 7 19 4 39 3 128 3 108 8 154 7 15 2 96 5 18 4 178 8 83	18 3 1 23 55 195 152 206 18 161 19 215	2B : 1 0 4 8 8 27 23 25 3 25 3 20 1 1 19 18	0 0 0 0 0 0 1 2 12 12 0 7 0 9 0 0 15 0 0 0 15 0 0 15 1 6 2 1 6	2 0 2 22 66 39 73 2 58 5 56	0 2 6 11 73 19 26 5 71 3 88	4 12 37 76 83 22 6 56 11 60 43	0 2 6 1 4 6 0 0 5 1 34
TALS atting: (1st in Majors) AYER to to to to to to to to to t	## AVE AVE	8 35 56 100 138 146 140 25 112 22 155 115 129	AB 14 15 76 182 14 444 6 439 5 502 5 51 394 5 8 600 10 337 3 409	R H 1 2. 8 1 7 19 4 39 3 128 3 108 8 154 7 15 2 96 5 18 4 178 8 83 0 102	3 1 23 55 195 195 206 18 161 19 215 121 130	2B : 1 0 4 4 8 27 23 25 3 20 1 1 19 18 18	0 0 0 0 0 0 1 2 12 12 0 7 0 9 0 0 15 0 0 0 15 0 0 15 1 6 2 1 6	2 0 2 22 66 39 73 2 58 5 5 56 42 35	0 2 6 11 73 19 26 5 71 3 88 28 34	4 4 12 37 76 83 22 6 56 11 60 43	0 2 6 1 4 6 0 0 5 1 34 7 6
TALS atting: (1st in Majors) AYCR ito own uett sh vis gne roper l bet gensen gensen gensen gensen gensen triin uss	85 67 AVG 143 165 226 2214 288 246 300 294 244 310 329 227 226 249 315	8 35 56 100 138 146 140 25 112 22 155 115 129 156	AB 14 14 15 76 182 1 444 6 439 5 502 5 502 5 58 600 10 337 3 409 5 600 10	R H 1 2 8 1 7 19 4 39 3 128 8 154 7 15 2 96 2 96 4 178 8 83 0 102 1 189	TB 3 1 23 55 195 195 152 206 18 161 19 215 121 130 280	2B : 1 0 0 4 4 8 8 27 23 25 3 20 1 1 19 18 18 31	0 0 0 0 0 0 0 0 1 1 2 2 12 0 7 0 0 9 0 0 0 15 0 0 0 6 2 1 6 2 2 2 6 16	2 0 2 22 66 39 73 2 58 5 5 5 42 35	0 2 6 11 73 19 26 5 71 3 88 8 28 34 64	4 4 12 37 76 83 22 6 56 56 11 60 43 61	0 2 6 1 4 6 0 0 5 1 34
atting: (1st in Majors) AYER ito www uett sh wis gpe ppe ppe l beb gensen	## AVE AVE	8 35 56 100 138 146 140 25 112 22 155 115 129 156 127	AB 14 15 76 182 1 444 6 439 5 502 5 51 394 5 58 600 100 5 600 100 409 5 600 148	R H 1 2 8 1 7 194 39 3 128 3 108 8 154 7 15 2 96 6 18 4 178 8 83 0 102 1 189 4 113	TB 3 1 23 55 195 195 152 206 18 161 19 215 121 130 280	2B 3 1 0 4 8 8 27 23 25 3 20 1 1 19 18 18 31 16	0 0 0 0 0 0 0 0 1 2 2 12 0 0 7 0 0 0 0 0 0 0 0 0 0 0 0 0 0 0 0	2 0 2 22 66 39 73 2 58 5 5 56 42 35	0 2 6 11 73 19 26 5 71 3 88 28 34	4 4 12 37 76 83 22 6 56 11 60 43 61 106	0 2 6 1 4 6 0 0 5 1 34 7 6
TALS atting: (1st in Majors) AYER to to to to to to to to to t	## AVE AVE	8 35 56 100 138 146 140 25 112 22 155 129 156 127 42	AB 14 14 15 15 16 182 1 14 44 6 439 5 502 5 51 394 5 58 600 10 337 337 3409 5 600 10 418 4 105 1 6	R H 1 2 8 1 1 7 19 4 39 3 128 8 154 7 15 2 96 5 18 8 83 0 102 8 8 83 0 102 4 113 0 2 1 1 2 1 2 1 2 1 2 1 2 1 2 1 2 1 1 2 1 1 2 1 1 2 1	TB 3 1 23 55 195 195 152 206 18 161 191 211 130 280 1711 25 2	2B : 1 0 0 0 0 0 0 0 0 0 0 0 0 0 0 0 0 0 0	0 0 0 0 0 0 1 2 2 12 12 0 0 0 0 0 0 0 0	2 0 2 22 22 66 339 73 2 58 55 56 42 35 75 75	0 2 6 11 73 19 26 5 71 3 88 28 34 64 17	4 4 12 37 76 83 22 6 56 51 11 60 43 61 106 90	0 2 6 1 4 6 0 0 5 1 34 7 6
TALS attings: (1st in Majors) AYER ito own well sit vis gne pref lek gensen, oblauch rkin us sck ckck moz gillarulo rks cket	## AVE AVE	8 35 56 100 138 146 25 112 22 155 115 129 427 42 7	AB 14 15 15 182 1 144 6 444 6 5 502 5 5 194 5 600 10 337 3 409 5 600 10 418 4 105 1 6 639 10	R H 1 2 8 1 7 19 4 39 3 128 3 108 8 154 7 16 5 18 4 18 8 10 7 19 10 10 10 10 10 10 10 10 10 10 10 10 10	TB 3 1 23 55 195 195 152 206 18 161 19 215 121 130 280	28 1 1 0 0 4 4 8 8 27 27 23 25 3 20 1 1 1 19 18 18 18 18 16 4 4 0 3 8 8	0 0 0 0 0 0 0 0 0 0 0 0 0 0 0 0 0 0 0	2 0 2 22 26 66 39 73 2 58 5 5 5 5 42 35 71 71	0 2 6 11 73 19 26 5 71 3 88 28 28 24 64 17	4 4 12 37 76 83 22 6 56 56 11 106 90 17 1	0 2 6 1 4 6 0 0 5 1 34 7 7 6 26 4 1
TALS atting: (1st in Majors) AYER to to to to to to to to to t	## AVE AVE	8 35 56 100 138 146 25 112 22 25 155 115 129 156 127 42 7	AB 14 15 15 182 1 144 6 444 6 5 502 5 5 194 5 600 10 337 3 409 5 600 10 418 4 105 1 6 639 10	R H 1 2 8 1 7 19 4 39 3 128 3 108 8 154 7 16 5 18 4 18 8 10 7 19 10 10 10 10 10 10 10 10 10 10 10 10 10	TB 3 1 23 55 195 195 195 206 161 19 121 130 130 130 171 25 25 2 313	2B : 1 0 0 0 0 0 0 0 0 0 0 0 0 0 0 0 0 0 0	0 0 0 0 0 0 0 0 0 0 0 0 0 0 0 0 0 0 0	2 0 2 22 66 39 73 2 58 5 56 42 35 77 71 9 0 110	0 2 6 11. 73 19 26 5 71 3 88 28 34 64 17 1 1	4 4 12 37 76 83 22 6 56 11 60 43 43 106 90 17 1	0 2 6 1 4 6 0 0 0 5 1 34 7 6 26 4 1 0 0
TALS stting: (1st in Majors) AYER To rown sett sti vis gne pper lek gensen obblauch rkin us sck noz gildrarlo rks	## AVE AVE	8 35 56 100 138 146 25 112 22 155 115 129 427 42 7	AB 14 15 15 16 18 19 19 19 19 19 19 19 19 19 19 19 19 19	R H 1 2 8 1 7 19 4 39 3 128 3 108 8 154 7 16 5 18 4 18 8 10 7 19 10 10 10 10 10 10 10 10 10 10 10 10 10	TB 3 1 23 55 195 195 152 206 18 161 191 211 130 280 1711 25 2	28 1 1 0 0 4 4 8 8 27 27 23 25 3 20 1 1 1 19 18 18 18 18 16 4 4 0 3 8 8	0 0 0 0 0 0 0 0 0 0 0 0 0 0 0 0 0 0 0	2 0 2 22 22 66 339 73 2 58 55 56 42 35 75 75	0 2 6 11 73 19 26 5 71 3 88 28 28 24 64 17	4 4 12 37 76 83 22 6 56 56 11 106 90 17 1	0 2 6 1 4 6 0 0 5 1 34 7 7 6 26 4 1

				1992	TWI	IS ST	ATIST	ICS							
Pitching: (3rd in A.L.)				89	Dell's										
PLAYER	W	- 1	ERA	G	GS	CG	SHO	SV	IP.	H	R	ER	HR	BB	S
Abbott	0	0	3.27	6	0	0	0	0	11.0	12	4	4	1	5	1
\guilera	2	6	2.84	64	0	0	0	41	66.2	60	28	21	7	17	5
Banks	4	4	5.70	16	12	0	0	0	71.0	80	46	45	6	37	3
asian	1	0	2.70	6	0	0	0	0	6.2	7	2	2	0	1	
dens	6	3	2.83	52	0	0	0	3	76.1	65	26	24	1	36	5
rickson	13	12	3.40	32	32	5	3	0	212.0	197	86	80	18	83	10
0ZZ0	0	0	27.00	2	0	0	0	0	1.2	7	5	5	2	0	
uthrie	2	3	2.88	54	0	0	0	5	75.0	59	27	24	7	23	7
ipper	3	3	4.42	25	0	0	0	0	38.2	40	23	19	8	14	2
rueger	10	6	4.30	27	27	2	2	0	161.1	166	82	77	18	46	8
lahomes	3	4	5.04	14	13	0	0	0	69.2	73	41	39	5	37	4
miley	16	9	3.21	34	34	5	2	0	241.0	205	93	86	17	65	16
apani	16	11	3.97	34	34	4	1	0	220.0	226	103	97	17	48	13
rombley	3	2	3.30	10	7	0	0	0	46.1	43	20	17	5	17	3
/ayne	3	3	2.63	41	0	0	0	0	48.0	46	18	14	2	19	2
lest	1 -	3	6.99	9	3	0	0	0	28.1	32	24	22	3	20	1
Villis	7	3	2.72	59	0	0	0	1	79.1	73	25	24	4	- 11	4
TOTALS	90	72	3.70	162	2010	16	13	50	1453.0	1391	653	598	121	479	92

			1993	TWI	ns st	ATISTI	CS							
Batting: (8th in A.L.)				(3)			0.001	0.0000				10000		13
LAYER	AVG	G	AB	R	H	TB	2B	3B	HR	RBI	BB	SO	SB	G
lecker	.286	3	7	3	2	4	2	0	0	0	- 5	4	92.19	
rito	.241	27	54	8	13	27	2	0	4	9	1	20	0	
ruett	.250	17	20	2	5	7	2	0	0	1	1	4	0	701
ush	.156	35	45	1	7	9	2	0	0	3	7	13	0	
ale	.333	69	186	25	62	79	6	1	3	27	18	17	2	
arper	.304	147	530	52	161	225	26	1	12	73	29	29	1	
ocking	.139	15	36	7	5	6	1	0	0	0	6	8	1	
rbek	.242	123	392	60	95	183	11	1	25	83	71	57	4	
orgensen	.224	59	152	15	34	44	7	0	1	12	10	21	1	
noblauch	.277	59 153	602	82	167	208	27	4	2	41	65	44	29	
arkin	.264	56	144	17	38	50	7	1	1	19	21	16	0	
ee	.152	15	33	3	5	6	1	0	0	4	1	4	0	
eius	.167	10	18	4	3	3	0	0	0	2	2	4	0	
lack	.276	128	503	66	139	207	30	4	10	61	41	76	15	
laksudian	.167	5	12	2	2	3	1	0	0	2	4	2	0	
lcCarty	.214	98	350	36	75	100	15	2	2	21	19	80	2	
leares	.251	111	346	33	87	107	14	3	0	33	7	52	4	
lunoz	.233	104	326	34	76	128	11	1	13	38	25	97	1	
lunoz agliarulo	.292	83	253	31	74	107	16	4	3	23	18	34	6	
arks	.200	7	20	3	4	4	0	0	0	1	1	2	0	
uckett	.296	156	622	89	184	295	39	3	22	89	47	93	8	.00
eboulet	.258	109	240	33	62	73	8	0	1	15	35	37	- 5	
tahoviak	.193	109 20	57	- 1	11	15	4	0	0	1	3	37 22	0	15
lebster	.198	49	106	14 72	21 148	26	2	0	1	8	11	8	1	
/infield	.271	143	547	72	148	242	27	2	21	76	45	106	2	Mi
OTALS	.264	162	5601	693	1480	2158	261	27	121	642	493	850	83	

PLAYER	W	- 1	ERA	G	GS	CG	SHO	SV	IP.	H	R	ER	HR	BB	SO
Aguilera	4	3	3.11	65	0	0	0	34	72.1	60	25	25	9	14	59
Banks	- 11	12	4.04	31	30	0	0	0	171.1	186	91	77	17	78	138
Brummett	2	1	5.74	5	5	0	0	0	26.2	29	17	17	3	15	10
Casian	5	3	3.02	54	0	0	0	- 1	56.2	59	23	19	1	14	31
Deshaies	11	13	4.41	27	27	1	0	0	167.1	159	85	82	24	51	80
Erickson	8	19	5.19	34	34	1	0	0	218.2	266	138	126	17	71	116
Garces	0	0	0.00	3	0	0	0	0	4.0	4	2	0	0	2	3
Guardado	3	8	6.18	19	16	0	0	0	94.2	123	68	65	13	36	46
Guthrie	2	1	4.71	22	0	0	0	0	21.0	20	11	11	2	16	15
Hartley	1	2	4.00	53	0	0	0	1	81.0	86	38	36	4	36	57
Mahomes	1	5	7.71	12	5	0	0	0	37.1	47	34	32	8	16	23
Merriman	1	1	9.67	19	0	0	0	0	27.0	36	29	29	3	23	14
lapani	12	15	4.43	36	35	3	1	0	225.2	243	123	111	21	57	150
[rombley	6	6	4.88	44	10	0	0	2	114.1	131	72	62	15	41	85
Tsamis		2	6.19	41	0	0	0	1	68.1	86	51	47	9	27	30
Willis	3	0	3.10	53	0	0	0	. 5	58.0	56	23	20	2	17	44
TOTALS	71	91	4.71	162	A TOO NOT	5	3	44	1444.1	1591	830	756	148	514	901

			1994	TWI	ns st	ATISTI	CS							
Batting: (5th in A.L.) PLAYER	AVG	G	AB	R	н	ТВ	2B	3B	HR	RBI	ВВ	SO	SB	GDI
Becker	.265	28	98	12	26	32	3	0	- 1	- 8	13	25	6	11.2
Cole	.296	105	345	68	102	139	15	5	4	23	44	60	29	
Dunn	.229	14	35	2	8	13	5	0	0	4	1	12	0	
Hale	.263	67	118	13	31	43	9	0	1	11	16	14	0	
Hocking	.323	11	31	3	10	13	3	0	0	2	. 0	4	2	
Hrbek	.270	81	274	34	. 74	115	11	0	10	53	37	28	0	
(noblauch	.312	109	445	85	139	205	45	3	5	51	41	56	35	13
eius	.246	97	350	57	86	146	16	1	14	49	37	58	2	Utali S
Mack	.333	81	303	55	101	171	21	2	15	61	32	51	4	1
Mahomes	.000	22	0	1	0	0	0	0	0	0	0	0	0	- (
McCarty	.260	44	131	21	34	49	8	2	1	12	7	32	2	3,410
Meares	.266	80	229	29	61	81	12	1	2	24	14	50	5	
Munoz	.295	75	244	35	72	124	15	2	11	36	19	67	0	- 1
arks	.191	31	89	6	17	26	6	0	1	9	4	20	0	
uckett	.317	108	439	79	139	237	32	3	20	112	28	47	6	1
Reboulet	.259	74	189	28	49	71	11	1	3	23	18	23	0	171
Valbeck	.204	97	338	31	69	96	12	0	5	35	17	37	1	
Vinfield	.252	77	294	35	74	125	15	3	10	43	31	51	2	9655
TOTALS	.276	113	3952	594	1092	1686	239	23	103	556	359	635	94	9;

L 4 0 3 12 11 0 2	ERA 3.63 2.92 7.08 7.39 5.44 9.64 8.47	6 44 14 33 25 23 7	6S 0 0 0 25 23 0	CG SHO 0 0 0 0 0 0 0 0 0 0 0 0 2 1	23 0 1 0	44.2 24.2 40.2 130.1 144.0	# 57 20 57 170	R 23 8 34 109	ER 18 8 32 107	HR 7 2 11	BB 10 5	\$1 1
4 0 3 12 11 0 2	3.63 2.92 7.08 7.39 5.44 9.64	44 14 33 25	0 0 0 25 23	0 0 0 0 0 0	23 0 1	44.2 24.2 40.2 130.1	57 20 57 170	23 8 34	18 8 32	7 2 11	10 5 12	
12 11 0 2	2.92 7.08 7.39 5.44 9.64	14 33 25	0 0 25 23	0 0 0 0	0 1	24.2 40.2 130.1	20 57 170	8 34	<u>8</u> 32	7 2 11	5 12	<u>1</u>
12 11 0 2	7.08 7.39 5.44 9.64	33 25	23	0 0 0 0 0 0 2 1	0 1 0	40.2 130.1	57 170	8 34	32	2 11	12	1
12 11 0 2	7.39 5.44 9.64	25	23	0 0 0 0 2 1	1 0 0	130.1	57 170			11		- 1
11 0 2	7.39 5.44 9.64	25	23	0 0 2 1	0			109	107			
11 0 2	9.64	23 7	23	2 1	0	144.0			107	30	54	7
2	9.64 8.47	7	0	0 0			173	95	87	15	59	10
	8.47			0 0	0	9.1	9	10	10	3	13	
2		4	4	0 0	0	17.0	26	16	16	3	4	
	6.14	50	2	0 0	1	51.1	65	43	35	8	18	3
5	4.73	21	21	0 0	0	120.0	121	68	63	22	62	5
1	6.35	15	0	0 0	0	17.0	18	13	12	0	14	1
7	5.98	19	14	0 0	0	84.1	87	57	56	17	40	3.
0	2.77	9	0	0 0	1	13.0	13	7	4	0	5	1
2	6.80	24	0	0 0	0	45.0	55	35	34	6	23	2
7	4.62	24	24	4 1	0	156.0	181	86	80	13	39	9
0	6.33	24	0	0 0	0	48.1	56	36	34	10	18	3.
4	5.92	49	0	0 0	3	59.1	89	48	39	6	12	3
60	5.68	113	U10	6 4	29	1005.0	1197	688	634	153	388	60
	2 7 0 4	7 5.98 0 2.77 2 6.80 7 4.62 0 6.33 4 5.92	7 5.98 19 0 2.77 9 2 6.80 24 7 4.62 24 0 6.33 24 4 5.92 49	7 598 19 14 0 2.77 9 0 2 6.80 24 0 7 4.62 24 24 0 6.33 24 0 4 5.92 49 0	7 5.98 19 14 0 0 0 2.77 9 0 0 0 0 2 6.80 24 0 0 0 0 7 4.62 24 24 4 1 0 6.33 24 0 0 0 4 5.92 49 0 0 0	7 5.98 19 14 0 0 0 0 0 0 0 2.77 9 0 0 0 0 1 0 0 0 0 0 0 0 0 0 0 0 0 0 0	$\begin{array}{cccccccccccccccccccccccccccccccccccc$	$\begin{array}{cccccccccccccccccccccccccccccccccccc$	7 5.98 19 14 0 0 0 84.1 87 57 0 2.77 9 0 0 0 0 1 13.0 13 7 52 2 6.80 24 0 0 0 0 45.0 55 35 7 4.62 24 24 4 1 0 156.0 181 86 0 6.33 24 0 0 0 0 48.1 56 36 4 5.92 49 0 0 0 3 55.1 89 48	$\begin{array}{cccccccccccccccccccccccccccccccccccc$	$\begin{array}{cccccccccccccccccccccccccccccccccccc$	$\begin{array}{cccccccccccccccccccccccccccccccccccc$

				1999	TWI	NS ST	ATISTI	CS _							
Batting: (4th in A.L.)		200	05-3	1488	. 9	a little		33100		-3V	III.	6.6	W	-58	18.
PLAYER		AVG	G	AB	R	Н	TB	2B	3B	HR	RBI	BB	SO	SB	GE
Becker		237	106	392	45	93	116	15	1	2	33	34	95	8	001
Brito		200	5 36	5	1	1	4	0 8	0	1	1	0	3	0	
Clark		339	36	109	17	37	60	8	3	3	15	2	- 11	3	
Cole		342	28	79	10	27	37	3	2	1	14	8	15	1	
Coomer		257 277	37	101	15 81	26 142	46	3	1	5 24	19 84	9	11	0	
Cordova		277	137	512	81	142	249	27	4	24	84	52	<u>11</u>	20	
Dunn		000	5	6	0	0	0	0	0	0	0	1	3	0	
Hale		262	69	103	10	27	37	4	0	2 0	18	11	20	0	
Hocking		200	9	25	4	5	9	0	2	0	3	2	2	1	
Ingram		125	4	538	0	1	1	0	0 8	0	1	2 78	1	0	
Knoblauch		333	136		107	179	262	34	8	11	63	78	95	46	
Lawton		317	21	60	11	19	28	4	1	1	12	7	11	1	
Leius		247	117	372	51 5	92 11	130	16	5	4	45	49	54	2	
Maas		193	22 71	57	5	11	18 68	4	0	1	5	7	11	0	
Masteller		237		198	21	47	68	12	0	3	21	18	19	1	
McCarty		218	25 116	55 390	10 57	12 105	17 168	3 19	1	0	4	4	18 68	0	
Meares		269	116	390	57		168	19	4	12	49 27	15	68	10	
Merullo		282	76	195	19	55	74	14 17 39	1	1	27	14	27 86 89	0	
Munoz, P		301	104 137	376	45 83	113	184	17	0	18 23	58 99	19 56	86	0	
Puckett		314	137	538	83	169	277	39	- 0	23	99	56	89	3	14
Raabe		214	6	14	4	3	3	0	0	0	- 1	1	0	0	
Reboulet		292	6 87 94	216	39		86 98	11	0	4	23 23	27	34 61	1	
Stahoviak		266	94	263	28	70	98	11 19	0	3		30	61	5	
Walbeck		257	115	393	40	101	124	18	1	1	44	25	71	3	1
TOTALS		279	144	5005	703	1398	2096	270	34	120	662	471	916	105	15
Pitching: (28th in Majo	rs)														
PLAYER	W	1	ERA	G	GS	CG	SHO	SV	IP	н	R	ER	HR	BB	
guilera	1	. 1	2.52	22	0	0	0	12	25.0	20	7	7	2	6	2
ampbell	0	0	4.66	22 6 15	0 15	0	0	0	9.2	8 102	5 61	5	0	5	
rickson	4	6	5.95	15	15		0	0	87.2	102		58	11	32	
Guardado	4	9	5.12	51	5 0	0	0	2	91.1	99 47	54	52	13	45	
Guthrie	5	3	4.46	36		0	0	0	42.1	47	22	21 32	5	16	
larris	0	5	8.82	7	6	0	0	0	32.2	50	35	32	5	16	
lawkins	2	3	8.67	6	6	1	0	0	27.0	39 12	29 8	26	3	12	
lorsman	0	0	7.00		- 0	0	0	0	9.0	12	8	7	2	4	
llingenbeck	0	2	8.57	18	4	0	0	0	48.1	69	48	46	16	24	
Mahomes	4	10	6.37	47	7	0	0	3	94.2	100	74	67	22	47	(
A 0				10								22			

PLAYER	W	- 1	ERA	G	GS	CG	SHO	SV	IP.	H -	R	ER	HR	BB	S
Aguilera	poposition and the	1	2.52	22	0	0	0	12	25.0	20	7	7	2	6	2
ampbell rickson	0	0	4.66	6	0	0	0	0	9.2	8	5	5	0	5	
rickson	4	6	5.95	15	15	0	0	0	87.2	102	61	58	11	32	4
luardado	4	9	5.12	51	5	0	0	2	91.1	99	54	52	13	45	7
luthrie	5	3	4.46	36	0	0	0	0	42.1	47	22	21	5	16	4
larris	0	5	8.82	7	6	0	0	0	32.2	50	35	32	5	16	2
lawkins	2	3	8.67	6	6	1	0	0	27.0	39	29	26	3	12	
orsman	0	0	7.00	6	0	0	0	0	9.0	12	8	7	2	4	
lingenbeck	0	2	8.57	18	4	0	0	0	48.1	69	48	46	16	24	2
lahomes	4	10	6.37	47	7	0	0	3	94.2	100	74	67	22	47	6
lunoz, O	2	1	5.60	10	3	0	0	0	35.1	40	28	22	6	17	2
arra	1	5	7.59	12	12	0	0	0	61.2	83	59	52	11	22	2
adke	11	14	5.32	29	28	2	1	0	181.0	195	112	107	32	47	7
obertson	2	0	3.83	25	4	1	0	0	51.2	48	28	22	4	31	3
odriguez	5	6	5.38	16	16	0	0	0	90.1	93	64	54	8	47	4
anford	0	0	5.30	11	0	0	0	0	18.2	16	11	11	7	16	1
chullstrom	0	0	6.89	37	0	0	0	0	47.0	66	36	36	8	22	2
tevens	- 5	4	5.07	56	0	0	0	10	65.2	74	40	37	14	32	4
apani	6	11	4.92	20	20	3	1	0	133.2	155	79	73	21	34	. 8
rombley	4	8	5.62	20	18	0	0	0	97.2	107	68	61	18	42	6
latkins	0	0	5.40	27	0	0	0	0	21.2	22	14	13	2	11	1
lillis	0	0	94.50	3	0	0	0	0	0.2	5	7	7	0	5	
OTALS	56	- 88	5.76	144		7	2	27	1272.2	1450	889	815	210	533	79

	TEN-OR-MORE Y	EARS WITH TWINS	
PLAYER	YEARS	PLAYER	YEARS
Tony Oliva	15 (1962-76)	Rick Aguilera	11 (1989-99)
Joe Mauer	14 (2004-present)	Bert Blyleven	11 (1970-76, 85-88)
Harmon Killebrew	14 (1961-74)	Denny Hocking	11 (1993-03)
Kent Hrbek	14 (1981-94)	Justin Morneau	11 (2003-13)
Jim Kaat	13 (1961-73)	Michael Cuddyer	11 (2001-11)
Glen Perkins	12 (2006-present)	Bob Allison	10 (1961-70)
Randy Bush	12 (1982-93)	Greg Gagne	10 (1983-92)
Rod Carew	12 (1967-78)	Gary Gaetti	10 (1981-90)
Torii Hunter	12 (1997-2007, 15)	Jim Perry	10 (1963-72)
Kirby Puckett	12 (1984-95)	Rich Reese	10 (1964-73)
Brad Radke	12 (1995-06)	Roy Smalley	10 (1976-82, 85-87)
Eddie Guardado	12 (1993-03, 08)		

atting: (3rd in A.L.)		30.00	-0.0	A00016		0000000	otene		100000	NO 225 W		000000	690001	1000
AYER ecker	AVG .291	G 148	AB 525	92	H 153	TB 228	2B 31	3B 4	HR 12	RBI 71	BB 68	\$0 118	SB 19	GI
ede	.300	146 10 95	20 233	2	6	8 8	0	1	0 12	2			0	
omer	.296	95	233	34	69 69		12	1	12	41	1 17	24	3	
rdova	.309	145	569	97	176	272	46	1	16	111	53	96	11	
rant e	.210 .276	40 85	81 87	15	17 24	20 32	3	V	0	5 16	10 10	15 6	3	
king	.197	49	127	16	25	34	6	0	·····i··	10	8	24	3	
ins	.242	121	422	71 41	102	167	26	0	13	53	71 23	102	6 10	
y	.323	98	322	41	104	147	17	4	6	47	23	53 74		
oblauch	.341 .258	153	578	140 34	197	299 92	35	14	13	72 42	98	28	45 4	
vton ares	.267	79 152	252 517	66	138	202	26	·····	8	67	28 17	90	9	
litor	.341	161	660	99	225	309	41	8	9	113	56	72	18	
ers	.286	97	329	37	94	140	22	3	6	47	19	52	0	
inlan	.000 .222	4	6	0	0	0	0	0	0	0	0	3	0	
abe boulet	.222	107	234	20	52	61	9			23	0 25	34		
ahoviak	.284	130	405	20 72	115	190	30	3	13	61	59	114	3	
lbeck	.223	63	215	25	48	64	10	0	2	24	9	34	3	
ker	.256	25	82	8	21	27	6	0	0	6	4	13	2	
TALS	.288	162	5673	877	1633	2413	332	47	118	812	576	958	143	1
tching: (12th in A.L.)														
	W L	ERA	G	GS	CG	SHO	SV	IP	Н	R	ER	HR	BB	
uilera	8 6	5.42	19	19 17	2	0	0	111.1	124	69	67	20 20	27	
red inett	6 5	5.09 7.90	25 24	0	0	0	1	122.0 27.1	134 33	73 24	69 24	7	42 16	
mett ardado	6 5	5.25	83	0	0	Ö	4	73.2	61	45	43	12	33	
isell	3 0	5.69	50	0	0	0	3	74.1	83	48	47	14	31	
vkins	11	8.20	7	6	0	0	0	26.1	42	24 28	24	8	9	
igenbeck	11	7.85	10	3	0	0	0	28.2	42	28	25	5	10	
nomes Shin	14	7.20	20	5				45.0 21.2	63	38	36	10	27 12	
er	·i	8.31 9.23	26	7		o		26.1	31 45	21 29	20 27	6 7	9	
lty	3 2	3.79	49	0	0	0	4	57.0	43	26	24	5	35	
ra	5 5	6.04	27	5	0	0	0	70.0 232.0	88	48	47 115	15	27 57	
lke 1	1 16	4.46	35	35	3	0	0	232.0	231	125	115	40		1
erton	7 17	5.12	36	31	5	3	0	186.1	197	113	106	22	116]
	3 14	5.05	38	33	3	0	2	206.2	218	129	116	27	78	1
	3 3	10.38 4.66	49	1	0	0	11	4.1 58.0	58	31	30	12	25	
	5 1	3.01	43	0	0	0	6	68.2	61	24	23	2	25	
	18 84	5.28	162		13	5	31	1439.2	1561	900	844	233	581	9
Atting (2nd in A.I.)	00011070000000	odicionici di c	001000											1750
	AVO		AD.			70	an.	an	un	DDI		20	CD.	
AYER	AVG 264	G	AB 443	R	H 117	TB 175	2B 22	3B 3	HR 10	RBI 45	BB 62	SO	SB	G
AYER Sker	.264	132 61	AB 443 190	61 25	117	175 74	22	3B 3 	HR 10 3	45	62 21	130 38		G
I <mark>YER</mark> cker de brunn	.264 .274 .281	132 61 70	443 190 217	61 25 24	117 52 61	175 74 90	22 11 14	3B 3 1	10 3 5	45 21 26	62 21	130 38 38		G
YER ker de brunn mer	.264 .274 .281 .298	132 61 70 140	443 190 217 523	61 25 24 63	117 52 61 156	175 74 90 229	22 11 14 30	3B 3 1 0 2	10 3 5 13	45 21 26 85	62 21 8 22	130 38 38 91		G
YER ker de brunn mer dova	.264 .274 .281 .298 .246	132 61 70 140 103	443 190 217 523 378	61 25 24 63 44	117 52 61 156 93	175 74 90 229 164	22 11 14 30 18	3B 3 1 0 2 4	10 3 5	45 21 26 85 51	62 21 8 22 30	130 38 38 91 92		G
YER ker de de prunn mer dova king	.264 .274 .281 .298 .246 .257	132 61 70 140	443 190 217 523 378 253	61 25 24 63 44 28	117 52 61 156 93 65	175 74 90 229 164 91	22 11 14 30 18 12	3B 3 1 0 2 4 4	10 3 5 13	45 21 26 85 51 25	62 21 8 22 30 18	130 38 38 91 92 51		G
YYER ker de brunn mer dova king ter	.264 .274 .281 .298 .246 .257	132 61 70 140 103 115	443 190 217 523 378 253 0	61 25 24 63 44 28	117 52 61 156 93 65 0	175 74 90 229 164 91	22 11 14 30 18 12	3B 3 1 0 2 4 4 0	10 3 5 13 15 2 0	45 21 26 85 51 25	62 21 8 22 30 18	130 38 38 91 92 51		G
yER ker de prunn mer dova king ter sson	.264 .274 .281 .298 .246 .257 	132 61 70 140 103 115 1	443 190 217 523 378 253 0 130	61 25 24 63 44 28 0	117 52 61 156 93 65 0	175 74 90 229 164 91 0	22 11 14 30 18 12	3B 3 1 0 2 4 4 0 1	10 3 5 13 15 2 0	45 21 26 85 51 25 0	62 21 8 22 30 18	130 38 38 91 92 51 0		G
YER ker Je prunn mer dova king ter son X J	.264 .274 .281 .298 .246 .257 .254 .287 .291	132 61 70 140 103 115 1 49 75	443 190 217 523 378 253 0 130 247 611	61 25 24 63 44 28 0 19 39 117	117 52 61 156 93 65 0	175 74 90 229 164 91 0 46 109 251	22 11 14 30 18 12 0	3B 3 1 0 2 4 4 0 1 2 10	10 3 5 13 15 2 0 3 5	45 21 26 85 51 25	62 21 8 22 30 18 0 4 17 84	130 38 38 91 92 51 0 21 50 84		6
YER Ner de punn mer dova kiking keter SSON Y blauch anam	.264 .274 .281 .298 .246 .257 .254 .287 .291	132 61 70 140 103 115 1 49 75 156	443 190 217 523 378 253 0 130 247 611 22	61 25 24 63 44 28 0 19 39 117 4	117 52 61 156 93 65 0 33 71 178	175 74 90 229 164 91 0 46 109 251	22 11 14 30 18 12 0 2 19 26	3B 3 1 0 2 4 4 0 1 1 2 10	10 3 5 13 15 2 0 3 5 9	45 21 26 85 51 25 0 21 37 58	62 21 8 22 30 18 0 4 17 84	130 38 38 91 92 51 0 21 50 84		6
YER ket fe prunn mer bova king ter ter Soon Y Solauch ham ham ton	.264 .274 .281 .298 .246 .257 .254 .287 .291 .182 .248	132 61 70 140 103 115 1 49 75 156 15 142	443 190 217 523 378 253 0 130 247 611 22 460	61 25 24 63 44 28 0 19 39 117 4	117 52 61 156 93 65 0 33 71 178 4	175 74 90 229 164 91 0 46 109 251 5	22 11 14 30 18 12 0 2 19 26 1	3B 31.00 24.4.4.00 12.10.00 33.10.00	10 3 5 13 15 2 0 3 5 9 0	45 21 26 85 51 25 0 21 37 58 1	62 21 8 22 30 18 0 4 17 84 0	130 38 38 91 92 51 0 21 50 84 8		6
ver ker de brunn mer dova king ter ssen y blauch ham don	264 274 281 298 246 257 257 287 291 182 248 276	132 61 70 140 103 115 1 49 75 156 15 142 134	443 190 217 523 378 253 0 130 247 611 22 460 439	61 25 24 63 44 28 0 19 39 117 4 74	117 52 61 156 93 65 0 333 71 178 4 114 121	175 74 90 229 164 91 0 46 109 251 5 191	22 11 14 30 18 12 0 2 19 26	3B 3. 1. 0. 2. 4. 4. 0. 1. 2. 10. 0. 3. 3. 3. 4. 4. 4. 0. 1. 0. 0. 1. 0. 0. 0. 0. 0. 0. 0. 0. 0. 0	10 3 5 13 15 2 0 3 3 5 9 0	45 21 26 85 51 25 0 21 37 58 1 60	62 21 8 22 30 18 0 4 17 84 0 76	130 38 38 91 92 51 0 21 50 84 8 81		6
YER ket fie fie frum mer tova king ter ter Sson Y Dalauch nam non res er, D	264 274 281 298 246 257 257 287 291 182 248 276 273	132 61 70 140 103 115 1 49 75 156 156 142 134 25	443 190 217 523 378 253 0 130 247 611 22 460 439 66	61 25 24 63 44 28 0 19 39 117 4 74 63	117 52 61 156 93 65 0 33 71 178 4 114 121	175 74 90 229 164 91 0 46 109 251 5 191 180 25	22 11 14 30 18 12 0 2 19 26 1 29 23	3B 3 1 0 2 4 4 4 0 1 1 0 0 2 10 0 0 3 3 3 3 3 4 4 4 4 6 6 6 7 1 7 1 8 1 8 1 8 1 8 1 8 1 8 1 8 1 8 1	10 3 5 13 15 2 0 3 3 5 5 9 0	45. 21. 26. 85. 51. 25. 0. 21. 37. 58. 1. 60. 60. 13.	62. 21. 8. 22. 30. 18. 0. 4. 17. 84. 0. 76. 18.	130 38 38 91 92 51 0 21 50 84 8 8 81 86		6
VER le le runn mer dova king ter le le lova king ter le le lova king ter le le le le le le le le le le le le le	264 274 281 288 246 257 254 287 291 182 248 276 273 305	132 61 70 140 103 115 1 1 49 75 156 152 142 134 25	443 190 217 523 378 253 0 130 247 611 22 460 439 66 538	61 25 24 63 44 28 0 19 39 117 4 74 63 5	117 52 61 156 93 65 0 33 71 178 4 114 121 18	175 74 90 229 164 91 0 46 109 251 5 191 180 25 234	22 11 14 30 18 12 0 2 19 26 1 29 23 1 32	3B 3 1 0 2 4 4 4 0 1 1 0 0 3 3 3 3 0 0 0 1 0 0 0 0 0 0 0	10 3 5 13 15 2 0 3 3 5 9 0	45 21 26 85 51 25 0 21 37 58 1 60 60 13	62. 21. 8. 22. 30. 18. 0. 4. 17. 84. 0. 76. 18. 2.	130 38 38 91 92 51 0 21 50 84 8 8 81 86		6
VER le le rrunn mer dova king ter ssp. blauch aam tun ses er, D	264 274 281 298 246 257 257 254 287 291 182 248 276 273 305 267 327	132 61 70 140 103 115 1 15 156 156 142 134 25 135 62	443 190 217 523 378 253 0 130 247 611 22 460 439 66 538 165	61 25 24 63 44 28 0 19 39 117 4 74 63 5 63 24	117 52 61 156 93 65 0 33 71 178 4 114 121	175 74 90 229 164 91 0 46 109 251 5 191 180 25 234 72 22	22 11 14 30 18 12 0 2 19 26 1 29 23 1 32 1 31 31 31 31 31 31 31 31 31	3B 3 1 0 2 4 4 4 1 1 2 10 0 3 3 3 0 4 4 4 1 1 1 1 1 1 1 1 1 1 1 1 1	10 3 5 13 15 2 0 3 5 9 0 14 10 2 10 5	45 21 26 85 51 25 0 21 37 58 1 60 60 13 89 28	62 21 8 22 30 18 0 4 17 84 0 76 18 2 4 16 2	130 38 38 91 92 51 0 21 50 84 8 81 86 12 73 29 19		6
YER Ner de prunn mer dova kiking ter SSON Y blauch nam ton res er,D tor tor tor tor tor tor tor to	264 274 281 298 246 257 257 257 287 291 182 248 276 273 305 267 229	132 61 70 140 103 115 1 15 156 156 142 134 25 135 62	443 190 217 523 378 253 0 130 247 611 22 460 439 66 538 165 49 275	61 25 24 63 44 28 0 19 39 117 4 74 63 5 63 24 10	117 52 61 156 93 65 0 33 71 178 4 114 121 18 164 44 44 44 46 63	175 74 90 229 164 91 0 46 109 251 5 191 180 25 234 72 21	22 11 14 30 18 12 0 2 19 26 1 29 23 1 32 11 32 17	3. 1. 0. 2. 4. 4. 4. 0. 1. 1. 10. 0. 3. 3. 3. 0. 4. 1.	10 3 5 13 15 2 0 0 3 5 9 0 0 14 10 2 10 5	45 21 26 85 51 25 0 21 37 58 1 60 60 13 89 28	62 21 8 22 30 18 0 4 17, 84 0 76 18 2 45 16 2	130 38 38 91 92 51 0 21 50 84 8 81 86 12 73 29 19		6
VER ker le runn mer dova king ter SSO , Jalauch aam too ees ees er,D tuc tuc ts s s s s s s s s s s s s s s s s s s	264 274 281 298 246 257 254 287 291 182 248 276 273 305 267 327 229 248	132 61 70 140 103 115 1 49 75 156 15 142 134 25 62 15 62 15	443 190 217 523 378 253 0 130 247 611 22 460 439 66 538 165	61 25 24 63 44 28 0 19 39 117 4 74 63 5 63 24	117 52 61 156 93 65 0 33 71 178 4 114 121 18 164 44 164 63	175 74 90 229 164 91 0 46 109 251 180 251 191 180 234 72 22 110 176	22 11 14 30 18 12 0 2 19 26 1 29 23 1 32 11 32 17 27	3 0 0 2 4 4 0 10 0 3 3 0 4 1 1 0 0 1 1 0 0 1 1 0 0 0 1 0 0 0 0	10 3 5 13 15 2 0 3 5 9 0 14 10 2 10 5 10 10 10 10 10 10 10 10 10 10 10 10 10	45 21 26 85 51 25 0 21 37 58 1 60 13 89 28 6 33 33	62 21 8 22 30 18 0 4 4 76 18 2 45 16 2 2 45	130 38 38 91 92 51 0 21 50 84 8 81 12 73 29 19 73 106		6
YER Ner le Purunn mer dova kiking tet tet tet y U U U U U U U U U U U U U U U U U U	264 274 281 298 246 245 257 257 254 287 291 182 248 276 273 305 267 229 248 276 277 277 277 279 279 289 289 276 276 277 277 278 278 278 278 278 278 278 278	132 61 70 140 103 115 1 49 75 156 15 142 134 25 62 15 91	443 190 217 523 378 253 0 0 130 247 611 22 460 439 66 538 165 49 275 447 7	61 25 24 63 44 28 0 19 39 117 4 74 63 24 10 33 60	117 522 61 156 93 65 0 0 33 71 178 4 114 121 184 44 16 63 111 2	175 74 90 229 164 91 0 46 109 251 5 191 180 25 234 110 176 2	22 11 14 30 18 12 0 2 19 26 1 29 23 1 32 11 32 17	3. 1 0. 2 2. 4 4 4. 0 1. 1 0. 3 3 3 0 0. 4 4 1	10 3 5 13 15 2 0 0 3 5 9 0 0 14 10 2 10 5	45 21 26 85 51 25 0 21 37 58 1 1 60 60 60 13 89 28 6	62 21 8 22 30 18 0 4 17 84 0 76 18 2 45 16 2 2 45	130 38 38 91 92 51 0 21 50 84 8 81 86 12 73 29 19 73 106 3		6
VER ker de prunn mer dova king ter sson y blauch blauch blaum toton ters res er,D totor TS Z T boviak mbiach ntin ker	264 274 281 298 246 257 257 257 291 291 292 248 273 305 267 327 292 248 248 248 248 248 248 248 248 248 24	132 61 70 140 103 115 1 49 756 15 142 134 25 135 62 15 91 122 4 91	443 190 217 523 378 253 0 130 247 611 22 460 439 66 538 165 49 275 447 7 156	61 25 24 63 44 28 0 19 39 117 4 63 5 63 24 10 33 60 11	117 52 61 156 93 65 0 33 71 178 4 114 121 18 164 44 44 44 44 44 16 63 111 2 37	175 74 90 229 164 91 0 46 109 251 180 251 191 180 234 72 22 110 176	22 11 14 30 18 12 0 2 19 26 1 32 29 23 1 31 31 31 37 27 27 27 27 27 27 27 27 27 2	3 1 0 2 4 4 4 0 0 0 0 3 3 3 0 4 4 1 0 0 0 0 0 0 0 0 0 0 0 0 0 0 0 0	10 3 3 13 15 2 0 0 3 5 9 0 14 10 2 2 10 5 10 10 10 10 10 10 10 10 10 10 10 10 10	45 21 26 85 51 25 0 21 37 58 1 60 13 89 28 6 33 33	62 21 8 8 22 30 18 0 4 17 84 0 76 18 2 4 5 16 2 2 4 3 3 18 0 0 18 0 0 18 0 0 18 0 0 18 0 0 0 0	130 38 91 92 51 0 21 50 84 8 81 86 12 73 106 3 3 3 3 3 3	17 7 1 4 5 3 0 2 7 7 62 0 7 7 7 0 11 0 0 0 0 0 0 0 0 0 0 0 0 0	G
YER le le runn mer dova king ter son y dolauch nam don res er,D tor tor ts z z z tor tor ts z z z tor tor ts z z z tor tor ts ts z z z tor tor ts z z tor tor ts z z z tor tor ts z z z tor tor ts z z z tor tor ts z z z tor tor ts z z z tor tor ts z z z tor tor ts z z z tor tor ts z z z tor tor ts z z z tor tor ts z z z tor tor ts z z z tor tor ts z z z tor tor ts z z z tor tor ts z z z tor tor ts z z z tor tor ts z z z tor tor ts z z z tor tor ts z z z tor tor ts z z z tor ts ts z z z tor ts ts z z z tor ts ts z z z tor ts ts ts ts ts ts ts ts ts ts ts ts ts	264 274 281 298 298 246 257 254 287 291 182 248 276 275 267 275 267 277 299 248 248 248 248 248 248 259 261 276 277 278 278 278 278 278 278 278	132 61 70 140 103 115 1 1 49 75 156 156 142 134 25 134 25 135 62 15 15 25 122 4 4 122 122 4 122 122	443 190 217 523 378 253 0 130 247 611 22 460 439 66 538 165 49 275 447 7	61 25 24 63 44 28 0 19 39 117 4 74 74 63 5 63 24 10 33 60 15	117 52 61 156 93 65 0 33 71 178 4 114 121 18 164 44 165 63 111 27	175 74 90 229 164 91 0 46 109 251 5 191 180 252 234 72 22 110 176 25 55 2	22 11 30 18 12 0 2 19 26 6 1 32 11 32 11 37 27 0	3 1 0 2 4 4 4 0 1 1 2 0 0 3 3 3 3 3 4 1 1 0 0 0 1 0 0 0 0 0 0 0 0 0 0 0 0 0	10 3 5 13 15 2 0 0 3 5 5 0 14 10 10 5 10 10 10 10 10 10 10 10 10 10 10 10 10	45 21 26 85 51 25 0 21 37 58 1 60 60 60 60 60 33 89 28 6 6 6 6 6 6 6 6 6 6 6 6 6 6 6 6 6 6	62 21 8 22 30 18 0 4 17, 84 0 76 18 2 45 16 2 24 35 0	130 38 38 91 92 51 0 21 50 84 86 81 86 12 73 29 19 106 3 3 30 6	17 7 1 4 5 3 0 2 7 7 7 7 7 7 9 0 0 11 0 0 0 11 0 0 0 0 0 0 0 0 0 0 0 0 0	
VER lee le	264 274 281 298 246 257 257 257 291 291 292 248 273 305 267 327 292 248 248 248 248 248 248 248 248 248 24	132 61 70 140 103 115 1 49 756 15 142 134 25 135 62 15 91 122 4 91	443 190 217 523 378 253 0 130 247 611 22 460 439 66 538 165 49 275 447 7 156	61 25 24 63 44 28 0 19 39 117 4 63 5 63 24 10 33 60 11	117 52 61 156 93 65 0 33 71 178 4 114 121 18 164 44 44 44 44 44 16 63 111 2 37	175 74 90 229 164 91 0 46 109 251 5 191 180 25 234 110 176 2	22 11 14 30 18 12 0 2 19 26 1 32 29 23 1 31 31 31 37 27 27 27 27 27 27 27 27 27 2	3 1 0 2 4 4 4 0 0 0 0 3 3 3 0 4 4 1 0 0 0 0 0 0 0 0 0 0 0 0 0 0 0 0	10 3 3 13 15 2 0 0 3 5 9 0 14 10 2 2 10 5 10 10 10 10 10 10 10 10 10 10 10 10 10	45 21 26 85 51 25 0 21 37 58 1 1 60 60 60 13 89 28 6	62 21 8 8 22 30 18 0 4 17 84 0 76 18 2 4 5 16 2 2 4 3 3 18 0 0 18 0 0 18 0 0 18 0 0 18 0 0 0 0	130 38 91 92 51 0 21 50 84 8 81 86 12 73 106 3 3 3 3 3 3	17 7 1 4 5 3 0 2 7 7 62 0 7 7 7 0 11 0 0 0 0 0 0 0 0 0 0 0 0 0	
yer ker de de brunn mer dova king tter sson y blauch haam don res e,D ttor tter y bloudh haam don res e,D ttor tter y bouldh haam don res e,D ttor tter sson y con ter sson y don ter sson y blauch haam don ter sson ton ter sson y blauch haam don ter sson ton ter sson ton ter sson y blauch haam don ter sson ton ter ther ther ther ther ther ther ther	264 274 281 298 298 246 257 257 291 182 248 273 273 267 273 287 248 275 275 287 273 273 274 287 275 277 277 277 277 277 277 277 277 27	132 61 70 140 103 115 1 49 75 15 15 142 25 134 25 135 62 15 122 4 4 122 4 122 122 142 142 143 144 15 15 15 15 15 15 15 15 15 16 16 16 16 16 16 16 16 16 16 16 16 16	443 190 217 523 378 253 0 130 247 611 22 460 439 66 538 165 49 275 447 7 7 156 18	61 224 63 44 28 0 19 39 39 117 4 74 74 63 24 10 33 60 1 10 15 0	117 52 61 156 93 65 0 33 71 178 4 114 121 188 63 111 121 237 2	175 74 90 229 164 91 0 46 109 251 191 180 25 24 27 22 22 22 22 22 22 23 23 23 23 23	22 11 14 30 18 12 2 19 26 11 29 23 11 32 11 17 27 0 0 305	3 1 1 2 4 4 0 0 10 0 3 3 3 0 4 4 1 0 0 0 0 0 0 0 0 0 0 0 0 0 0 0 0	10 3 5 5 13 15 2 2 2 2 3 5 5 9 0 0 14 10 5 5 10 10 10 10 10 10 10 10 10 10 10 10 10	45 21 26 85 51 25 0 21 37 58 1 60 60 60 33 58 9 28 6 6 1 1 1 1 1 1 1 1 1 1 1 1 1 1 1 1 1	62 21 8 8 22 30 0 4 17 84 0 76 18 2 45 16 2 2 45 0 11 0 0 76 18 18 2 4 4 17 18 18 18 18 18 18 18 18 18 18 18 18 18	130 388 91 92 51 0 21 50 84 88 81 86 12 73 29 19 106 3 3 3 6 1121	17 7 1 4 5 3 0 2 2 7 7 62 0 7 7 0 0 11 0 5 6 6 7 7 7 0 0 0 0 0 0 0 0 0 0 0 0 0	
YER ker Je Je Je Je Je Je Je Je Je Je Je Je Je	264 274 281 281 298 246 257 257 254 267 261 273 305 273 305 267 267 273 305 277 229 248 273 305 277 227 227 227 227 227 227 227 227 22	132 61 70 140 103 115 115 125 156 15 125 134 25 135 62 15 91 122 4 52 162 162	443 190 217 523 378 253 0 247 611 22 460 439 66 538 165 49 275 447 7 156 18	61 25 24 63 44 28 0 19 39 117 4 63 5 63 24 10 10 10 10 10 10 10 10 10 10 10 10 10	117 52 61 156 93 65 0 33 771 178 114 121 18 16 63 111 2 37 2	175 74 90 229 164 91 0 0 0 0 0 251 155 191 180 255 234 72 22 22 22 22 22 22 23 23 SHO	22 11 14 30 18 18 12 19 26 21 29 23 31 11 27 0 7 0 30 25 26 27 29 29 20 30 30 30 30 30 30 30 30 30 3	3 1 1 2 4 4 0 1 1 0 0 0 3 3 3 3 0 0 0 1 1 0 0 0 0 0	10 3 3 13 15 2 0 0 3 5 9 9 0 10 10 10 10 10 10 10 10 10 10 10 10 1	45 21 26 85 51 25 0 21 37 58 1 60 60 60 13 38 6 6 6 7 7 8 8 7 8 8 7 8 8 8 8 8 8 8 8	62 21 8 8 22 30 18 0 4 17 84 0 76 18 2 2 45 16 2 2 4 35 0 0 4 4 0 0 18 2 19 19 19 19 19 19 19 19 19 19 19 19 19	130 38 38 91 92 51 0 21 21 50 84 8 8 8 81 12 73 29 19 10 6 3 3 3 3 6 1121	17 7 1 4 5 5 3 0 0 7 62 7 7 7 7 7 0 11 0 0 5 6 0 151	
YER ker le prunn mer dova king ter ssspn J J J J J J J J J J J J J J J J J J	264 274 281 298 298 246 257 257 291 182 248 273 273 267 273 287 248 275 275 287 273 273 274 287 275 277 277 277 277 277 277 277 277 27	132 61 70 140 103 115 1 49 75 15 15 142 25 134 25 135 62 15 122 4 4 122 4 122 122 142 142 143 144 15 15 15 15 15 15 15 15 15 16 16 16 16 16 16 16 16 16 16 16 16 16	443 190 217 523 378 253 0 130 247 611 22 460 439 66 538 165 49 275 447 7 7 156 18	61 25 24 63 44 28 0 19 39 117 74 63 5 63 24 10 10 117 74 63 63 24 10 117 117 117 117 117 117 117 117 117	117 52 61 156 93 65 0 33 71 178 4 114 121 188 63 111 121 237 2	175 74 90 229 164 91 0 46 109 251 191 180 25 24 27 22 22 22 22 22 22 23 23 23 23 23	22 11 14 30 18 12 2 19 26 11 29 23 11 32 11 17 27 0 0 305	3 1 1 2 4 4 0 0 10 0 3 3 3 0 4 4 1 0 0 0 0 0 0 0 0 0 0 0 0 0 0 0 0	10 3 5 5 13 15 2 2 2 2 3 5 5 9 0 0 14 10 5 5 10 10 10 10 10 10 10 10 10 10 10 10 10	45 21 26 85 51 25 0 21 21 37 58 60 60 60 60 33 54 28 7 7 7 7 8 9 28 7 7 7 8 7 8 7 8 8 7 8 7 8 8 7 8 8 7 8	62 211 8 222 30 18 0 4 17 84 17 84 0 76 18 2 2 45 16 2 2 2 30 76 18 18 18 18 18 19 4 4 4 4 4 4 4 4 4 4 4 4 4 4 4 4 4 4	130 38 38 91 92 51 50 84 81 86 12 73 29 19 21 10 87 87 88 81 86 12 13 13 14 15 16 17 18 18 18 18 18 18 18 18 18 18	17 7 1 4 4 5 5 3 0 2 2 7 6 6 7 7 0 11 0 15 6 0 151	
yER ker de te prunn mer dova king ter sysp y blauch ham don res er,D titor rs z	264 274 281 291 291 291 291 291 294 295 296 257 291 182 298 298 297 291 292 248 273 305 267 327 229 248 227 3111 270	132 61 70 140 103 115 115 125 156 15 142 125 134 225 134 225 134 122 4 4 4 9 125 126 127 128 128 128 128 128 128 128 128 128 128	443 190 217 523 378 253 0 247 611 22 460 439 66 538 165 49 275 447 7 7 156 18 5634	61 25 24 63 44 28 0 19 39 117 4 63 5 63 24 10 10 10 10 10 10 10 10 10 10 10 10 10	117 52 61 156 93 33 71 178 14 114 121 18 164 44 46 63 111 2 37 2 1522	175 74 90 229 164 91 0 46 109 251 55 234 176 22 110 176 25 25 55 52 2303	22 11 14 30 18 12 19 26 23 29 23 32 11 32 17 27 0 30 30 30 30 30 30 30 30 30	3 1 1 2 4 4 4 4 0 0 0 0 0 0 0 0 0 0 0 0 1 1 0 0 0 0	10 3 3 15 15 15 2 0 0 3 3 5 5 9 0 14 14 10 5 10 2 10 3 11 10 12 10 13 11 10 13 11 10 13 11 10 10	45 21 26 85 51 25 25 25 27 21 37 58 89 28 28 60 60 60 60 60 60 60 60 60 60 60 60 60	62 21 8 8 22 30 4 17 84 17 84 18 10 2 2 4 4 5 6 6 6 6 6	130 38 38 91 92 51 0 21 21 50 84 8 8 8 81 12 73 29 19 10 6 3 3 3 3 6 1121	17 7 1 4 5 5 5 6 7 7 7 7 1 0 0 1 1 1 0 5 6 0 7 7 0 1 1 1 1 1 1 1 1 1 1 1 1 1 1 1 1	1
YER ker Je Je Je Je Je Je Je Je Je Je Je Je Je	264 274 281 281 281 281 246 257 254 287 291 182 248 248 273 305 267 327 229 248 273 305 267 273 305 267 273 305 273 305 273 305 273 305 273 305 273 305 307 307 307 307 307 307 307 307	132 61 70 140 103 115 1 1 1 1 1 1 1 1 1 1 1 1 1 1 1 1 1	443 190 217 523 378 253 263 247 647 647 649 66 439 66 49 275 447 7 156 18 5634	61 25 26 63 34 44 28 0 19 39 117 4 7 4 63 65 65 65 60 1 1 1 1 1 1 1 1 1 1 1 1 1 1 1 1 1 1	117 52 61 156 93 33 71 178 14 114 121 18 164 44 46 63 111 2 37 2 1522	175 74 90 229 164 91 0 46 91 109 251 109 125 110 125 234 72 22 22 22 22 2303	22 11 14 30 0 12 0 2 19 26 1 29 32 23 3 3 3 27 0 0 0 0 0 0 0 0 0 0 0 0 0	3 1 1 0 2 2 4 4 4 4 0 0 0 0 0 0 0 0 0 0 0 0 0	10 3 3 5 13 115 2 0 3 3 5 5 9 0 14 10 10 5 1 10 10 10 10 10 10 10 10 10 10 10 10 10	45 21 26 85 85 65 25 0 21 21 1 1 60 60 13 89 28 6 6 1 1 7 30 7	62 21 8 8 22 22 30 18 0 4 4 17 7 6 84 2 4 5 16 2 2 4 5 0 0 4 4 16 16 16 16 16 16 16 16 16 16 16 16 16	130 38 38 99 91 51 0 0 21 21 55 50 84 8 8 8 8 8 11 2 73 3 106 3 3 0 6 1121 1121	17 7 1 4 4 5 5 3 0 0 2 7 7 6 2 2 7 7 0 0 0 0 0 0 0 0 0 0 0 0 0 0 0 0	1
VER ker le le rrunn mer dove king ter SSon N N N N N N N N N N N N N N N N N N N	264 274 281 288 286 246 257 267 287 287 281 182 248 276 273 305 267 227 229 248 286 237 111 270 W L 5 4 2 10 0 3 6 4	132 61 70 140 103 115 142 134 25 142 135 15 15 15 15 162 162 162 162 162 162 163 165 165 165 165 165 165 165 165 165 165	443 190 217 523 378 253 0 0 130 247 150 161 22 2460 49 49 165 165 18 18 165 18 165 18 165 165 17 17 17 18 18 18 18 18 18 18 18 18 18 18 18 18	61 25 24 63 44 44 74 63 39 117 4 74 63 33 33 33 33 33 60 0 1 15 0 0 77 2 6 3 9 7 7 7 7 8 9 9 9 9 9 9 9 9 9 9 9 9 9 9	117 52 61 156 93 33 71 178 14 114 121 18 164 44 46 63 111 2 37 2 1522	175 175 175 176 177 178 1890 229 164 91 0 46 109 251 5 191 180 25 234 72 22 21 176 2 2 2303 SH0 0 0 0	22	3 1 1 2 2 4 4 4 4 0 0 0 0 0 0 0 0 0 0 0 0 0 0	10 3 3 3 5 15 2 2 0 0 1 1 2 1 1 2 1 2 1 2 1 2 2 1 2 2 1 2 2 1 2 2 1 2 2 2 2 2 2 2 2 2 2 2 4 5 5 1 3 4 4 4 5 1 3 4 5 1 2 2 2 2 2 2 2 2 2 4 5 5 1 3 4 4 5 1 3 4	45 21 26 85 51 25 50 0 0 21 37 37 58 1 60 60 13 38 28 51 60 60 13 37 73 16 16 17 17 18 18 18 18 18 18 18 18 18 18 18 18 18	62 22 21 8 8 22 22 30 30 18 4 17 7 84 4 0 0 76 18 2 2 24 45 16 5 2 2 24 45 5 5 6 6 7 7 2 0 6 7 6 7 6 7 6 7 6 7 6 7 6 7 6 7 6 7 6	130 38 38 91 92 55 50 0 0 0 21 55 84 8 8 8 8 8 12 7 7 3 3 3 3 9 2 1 1 1 1 1 1 1 1 1 1 1 1 1 1 1 1 1 1	17 7 7 1 4 5 3 0 0 6 2 7 7 0 1 11 0 0 0 151 151	1
YER ket Je Je Je Je Je Je Je Je Je	264 274 281 281 281 281 281 281 286 246 257 259 267 291 182 248 267 273 305 267 229 248 266 237 111 270 W L 5 4 2 10 0 3 0 3 0 0 3 0 0 0 0 0 0 0	132 61 70 140 103 115 1 49 75 156 15 142 134 134 25 135 162 162 162 162 162	443 190 217 523 378 253 0 0 130 247 150 161 22 2460 49 49 165 165 18 18 165 18 165 18 165 165 17 17 17 18 18 18 18 18 18 18 18 18 18 18 18 18	61 25 26 63 34 44 28 0 19 39 117 4 7 4 63 65 65 65 60 1 1 1 1 1 1 1 1 1 1 1 1 1 1 1 1 1 1	117 52 61 156 93 33 71 178 14 114 121 18 164 44 46 63 111 2 37 2 1522	175 74 90 229 164 91 0 46 91 109 225 109 255 191 180 26 27 22 22 22 2303	22 1 1 1 3 3 1 1 2 2 1 1 1 1 3 2 1 1 1 1	3 1 0 2 2 4 4 4 4 4 1 1 2 2 10 0 0 0 3 3 3 3 0 0 0 0 0 0 0 0 0 0 0	10 3 3 3 5 15 2 2 0 0 1 1 2 1 1 2 1 2 1 2 1 2 2 1 2 2 1 2 2 1 2 2 1 2 2 2 2 2 2 2 2 2 2 2 4 5 5 1 3 4 4 4 5 1 3 4 5 1 2 2 2 2 2 2 2 2 2 4 5 5 1 3 4 4 5 1 3 4	45 26 85 51 25 50 0 21 37 37 58 1 1 60 60 60 60 13 37 37 37 37 37 37 37 37 37 37 37 37 37	62 21 8 8 22 22 30 30 8 8 9 0 18 9 0 19 19 19 19 19 19 19 19 19 19 19 19 19	130 38 38 99 91 51 0 0 21 21 55 50 84 8 8 8 8 8 11 2 73 3 106 3 3 0 6 1121 1121	17 7 7 1 4 4 5 5 3 0 2 7 7 6 6 0 11 0 0 151 BBB 8 8 8 8 8 17 47 8 8	1
yER ker de de prunn mer dova king ter sson y blauch ham non res er,D tor tor ss 2 boviak mbach entine entine ker ker ker ker ker hers ALS ching: (12th in A.L.) yYER uilleta ed ed eres ris sis er,I	264 274 281 288 286 246 257 267 287 287 281 182 248 276 273 305 267 227 229 248 286 237 111 270 W L 5 4 2 10 0 3 6 4	132 6 1 7 7 0 1 1 1 1 1 1 1 1 1 1 1 1 1 1 1 1	443 190 217 523 378 253 20 130 0 130 0 247 611 22 22 24 450 450 450 450 450 450 450 450 450 45	61 25 24 24 28 66 39 39 99 39 99 1117 4 4 63 5 5 63 24 10 10 11 15 5 5 10 10 772 65 0 772 65 7 7 7 7 7 7 7 7 7 7 7 7 7 7 7 7 7 7	117 52 61 156 93 33 71 178 14 114 121 18 164 44 46 63 111 2 37 2 1522	175 74 90 229 164 91 164 91 109 251 191 180 255 191 180 25 191 25 25 230 25 200 0 0 0 0 0 0	22	3 1 1 0 2 4 4 4 4 4 1 1 2 2 1 10 0 0 3 3 3 3 0 0 0 1 1 1 0 0 0 0 0	100 3 3 15 15 2 2 10 0 14 10 10 10 10 10 10 10 10 10 10 10 10 10	45 21 26 85 51 27 37 37 58 1 60 60 33 33 44 730 89 28 66 62 21 73 73 73 73 73 73 73 73 73 74 74 74 74 74 74 74 74 74 74 74 74 74	62 22 21 8 8 22 22 30 30 8 8 4 17 7 8 8 4 4 0 0 7 6 6 18 2 2 2 2 2 2 2 2 2 2 2 2 2 2 2 2 2 2	130 38 38 91 92 55 50 21 50 21 50 84 88 88 88 81 12 12 10 3 3 3 3 3 6 6 1121 1121	17 7 7 1 4 4 5 5 3 0 0 7 7 0 1 11 0 0 5 6 0 7 7 1 11 1 1 1 1 1 1 1 1 1 1 1 1 1 1	1
yER ker de prunn mer dova king tter sson Y Solution blauch blauch blauch blauch pam don neres er, D tter tter tter ston tter ston tter ston tter ston tter ston tter ston tter ston tter ston tter tter ston tter ston tter tter ston tter tter ston tter tter tter tter tter ston tter tter tter tter tter tter tter tte	264 274 281 281 281 281 281 286 246 257 259 269 287 291 182 248 273 305 267 327 229 248 267 327 327 270 W L 2 10 0 1 0 1 1 5	132 70 70 140 103 115 156 156 155 154 25 134 25 135 156 26 27 162 162 162 162 163 163 163 163 163 163 163 163	443 190 207 523 378 255 3 0 130 130 611 445 558 49 568 61 117 5 69 20 6	61 25 26 63 44 28 0 19 39 39 117 74 4 10 63 24 10 77 77 22 15 0 0 15 0 0 17 77 17 17 17 17 17 17 17 17 17 17 17	117 52 61 156 65 293 65 0 0 333 37 118 118 164 44 121 121 18 164 553 111 2 2 1522	174 90 90 90 164 91 0 466 109 255 191 180 255 231 176 176 25 2303	22	3 3 1 1 0 2 2 1 1 0 1 1 1 0 1 1 1 1 0 1 1 1 1	100 3 3 15 2 2 3 100 100 100 100 100 100 100 100 100 1	45. 26. 85. 51. 25. 52. 52. 52. 52. 52. 52. 52. 52. 52	62 21 21 30 30 48 40 0 4 47 5 45 5 66 66 67 17 22 67 67 67 68 44 5 5 66 66 67 67 68 67 67 67 67 67 67 67 67 67 67 67 67 67	130 38 38 91 92 51 0 0 21 50 84 88 81 12 12 13 30 66 1121 HR 9 2 2 7 1 1 1 1 1 1 1 1 1 1 1 1 1	17 7 7 7 7 7 7 7 7 7 7 7 7 7 7 7 1 4 4 5 5 3 3 0 2 2 7 7 7 7 7 0 111 0 0 5 6 0 7 7 7 0 151	1
yER ker le le rrunn mer dove king ter SSon Y Solauch Jaam ton ress er,D Totor SS Z Tovolak hers ALS CKER LER LER LER LER LER LER LER LER LER L	264 224 224 224 226 226 226 2257 2254 227 227 229 248 276 277 229 248 276 277 229 248 277 220 248 277 220 248 226 211 2770 227 229 248 286 286 237 237 227 229 248 266 276 277 229 29 20 20 20 20 20 20 20 20 20 20 20 20 20	132 61 70 140 103 115 115 125 155 15 142 25 15 15 15 15 15 15 162 162 162 162 162 162 163 175 164 165 165 165 165 165 165 165 165	443 190 523 378 253 378 253 253 263 264 611 22 24 460 499 499 499 499 499 490 156 165 185 185 185 185 185 185 185 185 185 18	61 25 63 63 0 0 19 19 39 39 5 63 63 60 0 11 17 4 4 7 4 63 5 63 5 63 10 10 10 10 10 10 10 10 10 10 10 10 10	117 52 61 156 93 33 71 178 14 114 121 18 164 44 46 63 111 2 37 2 1522	175 74 90 229 164 91 164 91 109 251 191 180 255 191 180 25 191 25 25 230 25 200 0 0 0 0 0 0	22 1 1 1 3 3 1 1 2 2 1 1 1 1 3 2 1 1 1 1	3 3 1 1 0 2 2 1 1 0 1 1 1 0 1 1 1 1 0 1 1 1 1	100 3 3 15 2 2 10 10 10 10 10 10 10 10 10 10 10 10 10	45. 22. 22. 25. 25. 25. 25. 25. 25. 27. 27. 27. 27. 27. 27. 27. 27. 27. 27	62 22 22 22 22 22 22 22 22 22 22 22 22 2	130 38 38 91 92 51 50 60 81 86 86 86 81 12 12 13 106 30 6 6 1121 HR 9 20 20 44 44 86 86 86 86 86 87 87 87 87 87 87 87 87 87 87	17, 7, 1, 1, 1, 1, 1, 1, 1, 1, 1, 1, 1, 1, 1,	1
yER ker de prunn mer dova king tter sson Y Soluth blauch blauch blauch blauch ton neres er,D tter sson y Les er,D tter str sson y Les er str str sson y Les er s	264 274 281 281 281 281 281 286 246 257 259 269 287 291 182 248 273 305 267 327 229 248 267 327 327 270 W L 2 10 0 1 0 1 1 5	132 70 70 140 103 115 156 156 155 154 25 134 25 135 156 26 27 162 162 162 162 163 163 163 163 163 163 163 163	443 190 217 522 253 2 53 2 0 0 130 0 247 461 122 2460 66 66 66 165 27 27 439 49 49 20 21 447 45 18 18 553 447 27 18 27 27 28 28 28 28 28 28 28 28 28 28 28 28 28	61 25 26 24 28 88 28 89 117 4 4 5 5 6 6 6 6 15 15 0 7772 88 0 0 20 20 20 20 35 5 0	117 52 61 156 65 293 65 0 0 333 37 118 118 164 44 121 121 18 164 553 111 2 2 1522	174 90 90 90 164 91 0 466 109 255 191 180 255 231 176 176 25 2303	22 23 1 14 14 15 16 16 16 16 16 16 16 16 16 16 16 16 16	3 1 1 0 2 4 4 4 4 4 9 1 1 1 0 0 0 0 0 0 0 0 0 0 0 0 0	100 3 3 15 2 2 3 100 100 100 100 100 100 100 100 100 1	455 21 22 22 25 85 85 85 15 12 25 0 0 22 21 13 37 58 89 98 98 98 16 16 17 17 18 28 66 60 60 60 60 60 60 60 60 70 70 70 70 70 70 70 70 70 70 70 70 70	62 21 21 30 8 8 22 22 30 9 8 8 4 9 9 9 9 9 9 9 9 9 9 9 9 9 9 9 9	130 38 38 91 92 51 0 0 21 50 84 88 81 12 12 13 30 66 1121 HR 9 2 2 7 1 1 1 1 1 1 1 1 1 1 1 1 1	17 7 7 7 7 7 7 7 7 7 7 7 7 7 7 7 1 4 4 5 5 3 3 0 2 2 7 7 7 7 7 0 111 0 0 5 6 0 7 7 7 0 151	1
yER ker de furunn mer dova king tter sson Y Solout blauch ham don neres er,D ttor tts SS Z Z D Norlak habach entin ker ker ker ker Ching: (12th in A.L.) YER VER VER VIII ker er, I sis er, I si	264 224 224 224 224 225 226 225 225 226 225	132 70 140 103 115 156 156 157 158 158 159 159 159 159 159 159 159 159	443 190 217 522 253 2 53 2 0 0 130 0 247 461 122 2460 66 66 66 165 27 27 439 49 49 20 21 447 45 18 18 553 447 27 18 27 27 28 28 28 28 28 28 28 28 28 28 28 28 28	61 25 26 24 28 88 28 89 117 4 4 5 5 6 6 6 6 15 15 0 7772 88 0 0 20 20 20 20 35 5 0	11/2 522 56 66 67 67 67 67 67 67 67 67 67 67 67 67	174 90 90 91 164 91 0 46 91 109 255 191 180 255 234 176 176 255 20 20 20 20 20 20 20 20 20 20 20 20 20	22 23 30 30 5 SV 26 0 0 0 0 0 0 0 0 0 0 0 0 0 0 0 0 0 0	3 1 2 2 2 2 4 4 4 4 4 4 5 5 5 5 5 5 5 5 5 5	100 3 3 15 2 2 0 0 10 10 10 10 10 10 10 10 10 10 10 10	455 21 21 22 21 22 22 22 22 22 22 22 22 22 2	62 22 30 30 48 8 8 8 8 8 8 8 8 8 8 8 8 8 8 8 8 8 8	130 38 38 39 91 92 21 51 0 0 21 21 21 30 84 84 81 81 86 87 73 106 1121 1121 1121 1121 1121 122 133 143 143 143 143 143 143 143	17, 7, 14, 15, 16, 16, 16, 16, 16, 16, 16, 16, 16, 16	1
VYER keer de de brunn mer dova king teer ksoon y blauch bam viton pres eer, D titor	264 224 224 224 228 246 257 257 251 182 248 273 305 267 273 307 271 270 287 291 111 270 W L 5 4 111 270 0 0 3 0 5 6 12 0 0 0 15 1 15 2 10 0 0 0 0 11 15 1 0 0 0 0 10 10 10 27 3 27 3 11	132 61 70 140 103 115 125 135 142 155 162 162 162 162 162 162 162 163 175 185 185 185 185 185 185 185 18	443 190 217 523 253 253 0 0 130 247 661 22 248 66 66 165 165 185 185 185 185 185 185 185 185 185 18	61 25 26 24 44 42 88 60 19 39 39 117 4 4 74 63 33 60 0 7772 65 0 0 0 0 0 0 0 0 0 0 0 0 0 0 0 0 0 0	117 52 61 155 93 93 55 55 65 56 56 71 178 4 4 114 122 186 4 4 4 4 4 4 4 112 186 6 6 6 6 7 186 186 186 186 186 186 186 186	175 74 90 229 164 91 164 91 109 251 191 180 255 191 180 255 191 25 20 30 30 00 00 00 00 00 00 00 00	22 1 1 1 1 2 2 3 1 1 1 2 2 3 1 1 1 2 2 3 1 1 1 1	3 3 1 2 2 2 2 2 2 2 2 2 2 2 2 2 2 2 2 2	100 3 3 5 5 9 0 0 144 100 100 155 1	455 21 21 266 551 252 21 21 21 21 267 268 268 27 21 21 21 21 21 21 21 21 21 21 21 21 21	62 2 30 18 8 8 9 9 3 7 3	130 38 38 39 91 92 51 50 21 21 21 30 30 66 1121 HR 9 9 20 21 13 13 13 13 13 13 13 13 13 1	17, 2, 3, 3, 3, 3, 4, 4, 4, 5, 5, 6, 6, 6, 6, 7, 7, 7, 0, 11, 1, 0, 0, 5, 5, 6, 6, 6, 7, 7, 0, 151	1
yER ker de frum de frum mer dova king ter sson Y Solauch blauch ham don neres er,D tor tor trs - Z - A boviak mhach entin ker ter sson Y S - S - S - S - S - S - S - S - S -	264 224 224 224 224 225 226 225 225 226 225	132	443 190 217 522 378 253 253 130 0 0 130 247 460 460 490 66 538 49 275 275 275 47 7 7 7 7 156 61 117 53 66 61 117 61 61 61 61 61 61 61 61 61 61 61 61 61	61 25 26 24 44 44 44 44 44 44 44 44 44 44 44 44	11/1 11/2 15	175 774 90 229 164 91 046 91 109 2551 5 191 180 255 254 272 22 255 250 176 0 0 0 0 0 0 0 0 0 0 0 0 0 0 0 0 0 0 0	22 23 30 19 20 30 5 SV 26 0 0 0 0 0 0 0 0 0 0 0 0 0 0 0 0 0 0	3 1 2 2 2 2 2 2 2 2 2 2 2 2 2 2 2 2 2 2	100 3 3 15 2 2 2 3 3 5 5 9 9 10 10 10 2 2 10 10 10 10 10 10 10 10 10 10 10 10 10	455 21 21 22 21 22 22 22 22 22 22 22 22 22 2	62 22 30 18 8 8 2 2 2 2 30 17 7 8 4 4 2 2 2 2 4 35 5 2 2 2 4 35 5 2 2 2 2 4 35 5 2 2 2 4 35 5 2 2 2 4 35 5 2 2 2 3 3 8 8 3 3 8 3 3 3 8 3 3 3 3 3 3	130 38 38 39 91 92 25 51 50 84 88 81 81 86 66 1121 HR 9 20 20 7 7 7 9 10 10 10 10 10 10 10 10 10 10	17, 7, 14, 14, 15, 15, 16, 16, 16, 16, 16, 16, 16, 16, 16, 16	1
VYER view of the control of the con	264 224 224 224 228 246 257 257 257 258 281 182 248 276 276 277 279 287 291 111 270 W L 5 4 6 12 0 0 3 3 6 12 0 1 0 1 1 1 1 1 1 1 1 1 1 1 1 1 1 1	132 61 70 140 140 140 140 140 140 140 14	443 190 217 227 253 372 253 372 253 372 247 611 22 460 460 247 439 460 439 447 77 74 118 568 66 66 66 66 118 66 66 66 118 66 66 66 66 66 66 66 66 66 66 66 66 66	61 25 25 26 27 27 27 27 27 27 27 27 27 27 27 27 27	11/1 11/2 15	175 74 90 229 164 91 164 91 109 251 191 180 255 191 180 255 234 72 22 110 176 2 5 2 2 2303	22 1 1 1 1 2 2 3 1 1 1 2 2 3 1 1 1 2 2 3 1 1 1 1	3 1 2 2 2 2 2 2 2 2 2 2 2 2 2 2 2 2 2 2	100 3 3 5 5 9 0 0 144 100 102 12 12 12 12 12 12 12 12 12 12 12 12 12	455 21 21 22 21 22 22 22 22 22 22 22 22 22 2	62 22 35 0 4 4 1 1 1 1 1 1 1 1 1 1 1 1 1 1 1 1 1	130 38 38 39 91 92 51 50 21 21 21 30 30 66 1121 HR 9 9 20 21 30 30 66 1121 121 121 132 133 143 143 143 143 143 143 143	17, 2, 3, 3, 3, 3, 4, 4, 4, 5, 5, 6, 6, 6, 7, 7, 7, 0, 11, 1, 0, 0, 5, 5, 6, 6, 6, 7, 7, 7, 0, 151	GI
uilerg fred vers ardado wkvins vyis ller,T uity son dee 2 betson	264 224 224 224 224 225 226 225 225 226 225	132	443 190 217 522 378 253 253 130 0 0 130 247 460 460 490 66 538 49 275 275 275 47 7 7 7 7 156 61 117 53 66 61 117 61 61 61 61 61 61 61 61 61 61 61 61 61	61 25 26 24 44 44 44 44 44 44 44 44 44 44 44 44	11/1 11/2 15	175 774 90 229 164 91 046 91 109 2551 5 191 180 255 254 272 22 255 250 176 0 0 0 0 0 0 0 0 0 0 0 0 0 0 0 0 0 0 0	22 23 30 19 20 30 5 SV 26 0 0 0 0 0 0 0 0 0 0 0 0 0 0 0 0 0 0	3 1 2 2 2 2 2 2 2 2 2 2 2 2 2 2 2 2 2 2	100 3 3 15 2 2 2 3 3 5 5 9 9 10 10 10 2 2 10 10 10 10 10 10 10 10 10 10 10 10 10	455 21 21 266 551 252 21 21 21 21 267 268 268 27 21 21 21 21 21 21 21 21 21 21 21 21 21	62 22 30 18 8 8 2 2 2 2 30 17 7 8 4 4 2 2 2 2 4 35 5 2 2 2 4 35 5 2 2 2 2 4 35 5 2 2 2 4 35 5 2 2 2 4 35 5 2 2 2 3 3 8 8 3 3 8 3 3 3 8 3 3 3 3 3 3	130 38 38 39 91 92 25 51 50 84 88 81 81 86 66 1121 HR 9 20 20 7 7 7 9 10 10 10 10 10 10 10 10 10 10	17, 7, 14, 14, 15, 15, 16, 16, 16, 16, 16, 16, 16, 16, 16, 16	

1996 TWINS STATISTICS

				1998	TW	NS S	TATISTI	CS							
atting: (9th in A.L.)	Asia Tali	1		1000		mo 0			41(1)0			olly.	8 5	m	000
LAYER		AVG	G	AB	R	H	TB	2B	3B	HR	RBI	BB	SO	SB	GD
oomer ordova		.276 .253	137 119	529 438	54 52	146 111	215 165	22	1	15 10	72 69	18 50	72 103	2	2
ates		.249	107	333	31	83	107	15		3	42	36	46	3	
ocking		.202	110	198	32	40	57	6	1	3	15	16	44	2	
unter Oskie		.235	6 11	17 29	0	4	5 7	1	0	1	2 2	2	6 10	0	
itham		.160	34	94	14	15	19	1	0	1	5	13	36	4	
awton eares		.278	152 149	557 543	91 56	155 141	266 200	36 26	6	21	77 70	86 24	64 86	16	
erced		.289	63	204	22	59	86	12	Ö	5	33	17	29	i i	
ientkiewicz		.200	126	25 502	75 71	5 141	6 192	1	0	0	2 69	4 45	3 41	1	1
olitor ixon		.297	110	448	71	133	154	29 6	6		20	44	56	37	
choa		.257	94	249	35	64	88	14	2	2	25	10	35 72	6	
rtiz erzynski		.277	86	278 10	47	77	124	20	0	9	46	39	/2	0	
1ave		.250	19	40	7	10	16	3	0	1	5	3	10		
ahoviak einbach		.105	9	19 422	45	102	5 173	0	0	14	54	38	7 89	0	
alentin		.198	55	162	11	32	50	7	1	3	18	11	30	0	
alker		.316	143	528	84	167	250	41	3		62	47	65	19	1
tchers DTALS		.313 .266	162 162	16 5641	734	5 1499	2193	285	32	115	691	506	9 915	112	15
itching: (8th in A.L.)			40.0	1					00108			43.			
LAYER	W	9	ERA	G	GS 0	CG 0	SHO	SV	74.1	H 75	R	ER	HR	BB	5
guilera aptist	4 0	1	5.67	68 13	0	0	0 0	38	27.0	75 34	35 18	35 17	8	<u>15</u> 11	
arrasco	4	2	4.38	63	0	0	0	1	61.2	75	30	30	4	31	4
uardado awkins	3 7	14	4.52 5.25	79 33	0	0	0	0	65.2 190.1	66 227	34 126	33 111	10 27	28 61	10
iller	Ó	2	3.86	14	0	0	0	0	23.1	25	10	10	0	- 11	2
ilton organ	8	. 14	5.64 3.49	32 18	32	1	0	0	172.1 98.0	195 108	113 41	108	25 13	70 24	10
aulty	0	2	4.94	19	0	0	0	0	23.2	25	16	13	3	10	1
adke	12	14	4.30	32	32	5	1	0	213.2	238	109	102	23	43	14
tchie odriguez	0 4	6	5.63 6.56	15 20	0 11	0	0	0	24.0 70.0	30 88	17 58	15 51	1 6	30	2
ampson	i	0	1.56	5 28	2	0	0	0	17.1	10	3 58	3 54	0 10	6 29	- 1
erafini	7	3	6.48	28 52	9	0	0	0 2	75.0 66.1	95 67	58 27	54 27		29 18	4
windell	3		3.66	32	U	U	U		66.1		82	79	10 19	20	6
wksbury	7	13	4.79	26	25	30 1	0	0	140.1	1/4					
wksbury ombley OTALS	7 6 70	13 5 92	4.79 3.63 4.75	26 77 162	25 1	1 0 7	0 0 8	1 42	148.1 96.2 1447.2	90 1622	818	39 764	16	41	8
ombley		- 5	3.63	162	1	7	0 8	1 42	96.2	90	41	39	16	41	8
ombley DTALS		- 5	3.63	162	1	7	0	1 42	96.2	90	41	39	16	41	95
ombley DTALS atting: (11th in A.L.)		5 92	3.63 4.75	162 1999	1 TW	NS S	TATISTI	1 42	96.2 1447.2	90 1622	41 818	39 764	16 180	41 457	95
ombley DTALS		- 5	3.63	162	1	7	0 8	1 42 CS 28 21	96.2	90	41	39	16	41 457 SB	8
atting: (11th in A.L.) LAYER len		5 92 AVG .277 .263	3.63 4.75 G 137 127	162 1999 AB 481 467	1 TW	NS S	0 8 TATISTI TB 190 198	1 42 CS 28 21	96.2 1447.2	90 1622 HR 10 16	818 RBI 4665	39 764 BB 37. 30	16 180 80 89 69	41 457 SB 14 2	8 95 6D 1
ombley DTALS atting: (11th in A.L.) LAYER len Domer Ordova		5 92 AVG .277 .263 .285	3.63 4.75 6 137 127 124	162 1995 AB 481 467 425	1 TW R 69 53 62	7 NS S	0 8 TATISTI TB 190 198 197	1 42 CS 28 21 25 28	96.2 1447.2	90 1622 HR 10	RBI 46 65 70	39 764 BB 37 30 48	16 180 SO 89	41 457 SB 14 2	8 95 GD 1 2
atting: (11th in A.L.) LAYER len comer urdrova unmings		5 92 AVG 277 263 285 263 136	3.63 4.75 6 137 127 124 16 12	162 1999 AB 481 467 425 38 22	1 TWI R 69 53 62 1 3	7 NS S H 133 123 121 10	0 8 TATISTI 190 198 197 13	1 42 CS 2B 21 25 28 0 0	96.2 1447.2	90 1622 HR 10 16 14 1	RBI 46 65 70 9 3	39 764 8B 37 30 48 3	\$0 89 69 96 7	41 457 SB 14 2	8 95 6D 1 1 2 2
atting: (11th in A.L.) LAVER lein somer urdova uwimings		5 92 AVG 277 263 285 263 136 255	3.63 4.75 6 137 127 124 16 12 110	1999 AB 481 467 425 38 22 306	1 TW 69 53 62 1 3 40	7 NS S H 133 123 121 10 3 78	0 8 TATISTI TB 190 198 197 13 3	1 42 CS 2B 21 25 28 0 0 0	96.2 1447.2	90 1622 HR 10 16 14	RBI 46 65 70 9 3 3 38	39 764 8B 37 30 48 3 0	\$0 89 69 96 7 4 56	\$B 14 2 2 13 2 2 1	8 95 6D 1 1 2
atting: (11th in A.L.) LAYER len cooner ordova printings widson ates uzman		5 92 AVG 277 263 285 263 2136 255 226	3.63 4.75 6 137 127 124 16 12 110 131 136	162 1999 481 467 425 38 22 306 420	1 R 69. 53. 62. 1 3 40. 47	7 NS S H 133 123 121 10 3 78 95	0 8 TATIST TB 190 198 197 13 3 104 116	1 42 CS 2B 21 25 28 28 0 0 13 12	96.2 1447.2	90 1622 HR 10 16 14 1	RBI 46 65 70 9 3 3 38 8 26 41	39 764 8B 37 30 48 0 34 22	\$0 89 69 96 7 7 4 56 90	\$B 14 2 13 2 2 1 9	8 95 6D 1 1 2 2
atting: (11th in A.L.) AYER len onome rdova wwidson les zuman scking inter		5 92 AVG 2777 263 285 263 136 255 226 225	3.63 4.75 6 137 127 124 16 12 110 131 136 135	1999 AB 481 467 425 38 22 306 420 386 384	R 69. 53. 62. 1. 3. 40. 47. 47. 52	7 NS S H 133 123 121 10 3 78 95 103 98	0 8 TATISTI 18 190 198 197 13 3 3 104 116 146	1 42 28 21 25 28 0 0 13 12 18 18	96.2 1447.2	90 1622 HR 10 16 14 1	RBI 46 65 70 9 3 3 8 26 41 35	39 764 8B 37 30 48 3 48 3 2 2 2 2 2 2 2 2 6	\$0 89 69 96 7 4 56 90 54 72	\$B 14 2 2 13 2 2 1 1 10 10 10 10 10 10 10 10 10 10 10 10	8 95 95 95 1 1 1 1 1 1 1
atting: (11th in A.L.) AVER len len minings widson teles turnan cking turnan cking turnan turnan turnan turnan		5 92 AVG 277 263 285 263 136 255 226 267 255 228 289	3.63 4.75 6 137 127 124 16 12 110 131 136 135 95	162 1995 481 467 425 38 22 306 420 386 384 322	R 69 53 62 1 3 40 47 52 54	7 NS S H 133 123 121 10 3 78 95 103 98 93	0 8 TATISTI 190 198 197 13 3 3 104 116 146 146	1 42 28 21 25 28 0 0 13 12 18 17 24	96.2 1447.2	90 1622 HR 10 16 14 1	RBI 46 65 70 9 3 38 26 41 35 44	39 764 8BB 37, 30, 48, 3, 0, 34, 22, 22, 26, 17	\$0 89 69 69 7 4 56 90 54 72 63	\$B 14 2 13 2 2 1 1 9 11	8 95 95 95 1 1 1 1 1 1 1
atting: (11th in A.L.) AVER Jen John Strick Jen John Strick Jen John Strick Jen John Strick Jen John Strick Jen John Strick Jen John Strick Jen John Strick Jen John Strick J		5 92 AVG 277 263 285 263 136 255 226 267 255 289 310 091	3.63 4.75 137 127 124 16 12 110 131 136 135 95 117 14	162 1995 AB 481 467 425 38 22 306 420 386 384 322 342 22	1 R 69 53 62 1 30 47 47 52 54 42 1	7 NS S H 133 121 10 3 78 95 103 98 93 106 2	0 8 TATIST 190 199 198 197 13 3 3 104 116 146 146 148	1 42 28 21 25 28 0 0 0 13 12 18 17 24 24	96.2 1447.2	90 1622 HR 10 16 14 1	RBI 46 65 70 3 3 38 26 41 35 44 35	39 764 8B 37 30 48 3 0 22 22 26 17 40 0	\$0 89 69 96 77 4 56 56 72 63 72 63 72 13	\$\frac{\sqrt{SB}}{14}\$ \$\frac{1}{2}\$ \$	8 95 95 95 95 95 95 95 95 95 95 95 95 95
attings (11th in A.L.) LAYER len commerciations urmings vidson ales uzman cocking urmer ees siskie tham		5 92 AVG 277 263 285 263 136 226 267 226 289 310 289 310 259	3.63 4.75 6 137 127 124 16 12 131 136 135 95 14 118	162 AB 481 467 425 38 22 306 420 384 322 342 22 406	1 R 69 53 62 1 3 40 47 47 52 54 42 51 58	7 NS S H 133 123 121 10 3 78 95 103 98 93 106 2 105	0 8 TATIST TB 190 198 197 133 3 104 116 146 146 148 160 2	1 42 2B 21 25 28 0 0 13 12 18 17 24 21 24 21	96.2 1447.2	90 1622 HR 10 16 14 1 1 7 9 9	RBI 46. 65. 70. 3 3 38. 26. 41. 35. 44. 588. 3 54	39 764 8BB 37. 30. 48. 3. 0. 34. 22. 22. 22. 26. 17. 40. 57.	\$0 89 69 96 56 90 54 72 63 72 63 72 13	\$\frac{\sqrt{8}}{41}\$ \$\frac{\sqrt{8}}{457}\$ \$\frac{\sqrt{8}}{2}\$ \$\frac{1}{2}\$ \$\frac{2}{2}\$ \$\frac{1}{2}\$ \$\frac	8 95 95 95 1 1 1 1 1 1 1 1 1 1 1 1 1 1 1
atting: (11th in A.L.) AVER Jen John Strick John Strick		5 92 AVG 277 263 285 263 136 255 226 267 255 289 310 091	3.63 4.75 137 127 124 16 12 110 131 136 95 117 14 118 118	162 1995 AB 481 467 425 38 22 306 420 386 384 324 322 406 342 22 407 427 428 429 420 420 420 420 420 420 420 420	1 R 69 53 62 1 30 47 47 52 54 42 1	7 NS S H 133 121 10 3 78 95 103 98 93 106 2	0 8 TATIST 190 199 198 197 13 3 3 104 116 146 146 148	1 42 28 21 25 28 0 0 0 13 12 18 17 24 24	96.2 1447.2	90 1622 HR 10 16 14 1 1 7 9 9	RBI 46 655 770 9 3 3 8 26 44 4 558 3 5 4 4 3 3 2	39 764 8B 37 30 48 34 22 22 26 17 40 0 57 43	\$0 89 69 96 77 4 56 56 72 63 72 63 72 13	\$\frac{\sqrt{SB}}{14}\$ \$\frac{1}{2}\$ \$	8 95 95 95 1 1 1 1 1 1 1 1 1 1 1 1 1 1 1
atting: (11th in A.L.) AVER len cooner rordova ummings evidson stes stes umman stes stes stes stes stes stes stes ste		5 92 AVG 2277 263 285 265 226 226 226 226 310 091 229 000 2273	3.63 4.75 137 127 124 16 12 110 131 136 135 95 117 14 118 118 118 119 9	162 1995 481 467 425 38 22 306 420 384 322 342 406 327 20 20 22	R 69 53 62 1 3 40 47 52 54 1 1 58 34 1 3	7 NS S H 133 123 121 100 3 78 953 106 98 93 106 2 105 75 0 6	0 8 TATISTI 18 190 198 197 13 3 3 104 116 146 146 146 146 146 146 146 146 14	1 42 2B 21 25 28 0 0 13 13 17 24 24 21 0 18 21 0 2 2	96.2 1447.2	90 1622 HR 10	RBI 46. 65. 70. 9 9 26. 41. 35. 44. 58. 33. 54. 32. 0	39 764 8BB 37, 30 48 34 22 22 22 26 17 40 0 57, 43	\$0 89 69 96 74 4 56 90 54 72 63 72 63 72 53 42 51 42	\$\frac{\sqrt{8B}}{14}\$ \$\frac{2}{13}\$ \$\frac{2}{13}\$ \$\frac{1}{13}\$ \$\frac{1}{13}	6D 6D 1 1 2 2 2 2 2 2 2 2 2 2 2 2 2 2 2 2 2
atting: (11th in A.L.) LAVER lein some radova unwinings unidowa uzman ooking uniter nes siskie thom without uniter rensiskie einhäch		80	3.63 4.75 137 127 124 16 12 110 131 136 135 17 14 18 118 118 10 10 10 10	162 1995 481 481 467 425 38 386 420 420 384 322 406 384 322 22 406 327 20 22 338	1 R 69 53 62 1 3 40 47 47 52 54 42 1 58 34 1 3 35	NS S H 133 123 121 10 3 78 95 103 98 93 106 25 75 0 6 6 96	0 8 TATIST 18 190 198 197 13 3 3 104 146 146 148 160 2 144 108 108 109 109 110 144 100 100 100 100 100 100 100 100	1 42 2B 2B 21 25 28 0 0 13 18 17 21 0 0 18 21 0 0 18 21 0 0 18 21 0 0 18 21 0 0 18 21 0 0 18 21 16	96.2 1447.2	90 1622 HR 10 16 14 1 1 0 3 3 1 7 7 9 9 9 11 1 0 7 7	RBI 46 65 70 9 9 3 38 26 41 35 44 58 3 54 40 58 3 3 40 40 40 40 40 40 40 40 40 40	39 764 8B 37 30 48 34 22 22 26 17 40 0 57 43 55 138	\$0 89 69 96 56 56 97 72 72 13 42 51 12 4 4 54	\$\frac{\sqrt{8B}}{41}\$ \$\frac{\sqrt{8B}}{457}\$ \$\frac{14}{2}\$ \$\frac{2}{2}\$ \$\frac{2}{2}\$ \$\frac{1}{11}\$ \$\frac{10}{10}\$ \$\frac{3}{3}\$ \$\frac{4}{4}\$ \$\frac{4}{0}\$ \$\frac{2}{0}\$ \$\frac{2}{0}\$ \$\frac{2}{0}\$ \$\frac{1}{0}\$ \$	GD 1 1 1 2 2 1 1 1 1 1 1 1 1 1 1 1 1 1 1
atting: (11th in A.L.) LAVER len somer vrdova ummings vividson ates uzman cocking unter nes sokie than vivion eentkewicz ttz cryskie einbach		8V6 277 263 285 263 226 226 226 226 226 226 227 229 000 229 000 229 229 248 248 248 279 279	3.63 4.75 6 137 127 124 166 166 131 135 95 117 14 118 118 118 119 9 9	162 1995 AB 481 487 425 388 22 306 420 386 384 22 342 22 302 307 20 22 338 218 238 2318	R 699 553 662 1 1 3 3 40 47 477 477 477 477 558 334 1 1 3 3 35.5 22 662	7 NS S H 133 123 121 100 3 78 953 106 98 93 106 2 105 75 0 6	0 8 TATISTI 18 190 198 197 13 3 3 104 116 146 146 146 146 146 146 146 146 14	1 42 28 21 25 28 20 0 0 13 13 17 24 21 24 21 21 24 21 21 22 31 24 21 21 21 25 28 28 28 28 28 28 28 28 28 28 28 28 28	38 38 3 3 1 3 3 0 0 2 2 2 2 0 0 0 0 0 0 0 0 0 0 0 0	90 1622 HR 10 16 14 1 1 2 3 3 3 1 7 9 9 9 11 0 7 7 2 0 0 0 0 0 0 0 0 0 0 0 0 0 0 0 0	818 RBI 46 65 70 3 38 36 41 35 44 58 3 3 44 58 3 3 44 48 49 40 40 40 40 40 40 40 40 40 40	39 764 8B 37 30 48 34 22 22 26 17 40 0 0 17 43 57 43 57 43 57 43 57 43 57 57 43 57 57 57 57 57 57 57 57 57 57 57 57 57	\$0 89 69 96 56 54 72 13 42 42 43 44 54 39 83	\$\frac{\sqrt{8}}{41}\$ \$\frac{\sqrt{8}}{457}\$ \$\frac{\sqrt{8}}{2}\$ \$\frac{1}{3}\$ \$\frac{2}{3}\$ \$\frac{1}{10}\$ \$\frac{1}{0}\$ \$\frac{3}{3}\$ \$\frac{4}{4}\$ \$\frac{1}{0}\$ \$\frac{0}{0}\$ \$\frac{2}{0}\$ \$\frac{1}{2}\$ \$\fra	6D 6D 11 1 2 2 1 1 1 1 1 1 1 1 1 1 1 1 1 1 1
attings: (11th in A.L.) AVER len cooner, ordova ummings avidson ales sukran eleking unter enes sakle tham witton erritiewicz riz erzynski einbach elekini alker tchers		80 AVE 277 263 285 263 136 2266 2255 2267 2259 229 229 229 229 224 248 279 056	3.63 4.75 137 127 124 16 12 110 135 135 135 137 127 124 110 139 131 131 131 131 131 131 131 131 141 17 17 17 17 17 17 18 18 18 18 18 18 18 18 18 18 18 18 18	1999 AB 481 467 425 38 420 384 322 342 22 406 327 407 407 407 407 407 407 407 40	R R 69 53 62 1 3 40 40 47 7 52 2 54 42 1 5 58 34 1 2 52 2 62 0 0	7 NS S H 133 123 121 10 10 98 98 93 106 106 6 6 96 54 148	0 8 IVATIST 198 199 197 133 3 104 146 146 146 148 160 2 2 144 108 8 132 132 132 132 133 134 145 146 146 146 146 146 146 146 146 146 146	1 42 2B 21 25 28 28 28 17 22 18 18 17 24 21 21 21 21 21 21 21 21 21 21 21 21 21	38 38 3. 3. 3. 0. 0. 0. 2. 2. 2. 2. 2. 0. 0. 0. 0. 0. 0. 0. 0. 0. 0. 0. 0. 0.	90 1622 HR 10 16 14 1 0 3 3 1 7 7 9 9 9 11 10 0 7 7 7 7 7 9 9 1 0 0 0 0 0 0 0 0 0 0 0 0 0 0 0 0 0	RBI 46. 65. 70. 99. 38. 266. 411. 444. 588. 35. 42. 26. 44. 44. 44. 45. 44. 44. 46. 46. 46. 46. 46. 46. 46. 46	39 764 8BB 37. 30. 48. 33. 0. 22. 22. 22. 22. 40. 57. 43. 58. 17. 48. 48. 38. 38. 48. 48. 48. 48. 48. 48. 48. 4	\$0 89 69 96 56 90 54 72 72 72 72 72 72 73 83 83 83 83	\$\frac{\sqrt{8B}}{14}\$ \$\frac{13}{2}\$ \$\frac{2}{2}\$ \$\frac{1}{2}\$ \$\frac	8 95 95 1 1 1 1 1 1 1 1 1 1 1 1 1 1 1 1 1
atting: (11th in A.L.) LAVER len somer vrdova ummings vividson ates uzman cocking unter nes sokie than vivion eentkewicz ttz cryskie einbach		8V6 277 263 285 263 226 226 226 226 226 226 227 229 000 229 000 229 229 229 229 229 229	3.63 4.75 6 137 127 124 166 166 131 135 95 117 14 118 118 118 119 9 9	162 1995 AB 481 487 425 388 22 306 420 386 384 22 342 22 302 307 20 22 338 218 238 2318	R 699 553 662 1 1 3 3 40 47 477 477 477 477 558 334 1 1 3 3 35.5 22 662	7 NS S H 133 123 121 10 3 78 95 103 93 106 75 75 6 96 96	0 8 TATISTI 18 190 198 197 13 3 3 104 116 146 146 148 160 2 2 144 108 0 8 132 8	1 42 28 21 25 28 20 0 0 13 13 17 24 21 24 21 21 24 21 21 22 31 24 21 21 21 25 28 28 28 28 28 28 28 28 28 28 28 28 28	38 38 3 3 1 3 3 0 0 2 2 2 2 0 0 0 0 0 0 0 0 0 0 0 0	90 1622 HR 10 16 14 1 1 2 3 3 3 1 7 9 9 9 11 0 7 7 2 0 0 0 0 0 0 0 0 0 0 0 0 0 0 0 0	818 RBI 46 65 70 3 38 36 41 35 44 58 3 3 44 58 3 3 44 48 49 40 40 40 40 40 40 40 40 40 40	39 764 8B 37 30 48 34 22 22 26 17 40 0 0 17 43 57 43 57 43 57 43 57 43 57 57 43 57 57 57 57 57 57 57 57 57 57 57 57 57	\$0 89 69 96 56 54 72 13 42 42 43 44 54 39 83	\$\frac{\sqrt{8}}{41}\$ \$\frac{\sqrt{8}}{457}\$ \$\frac{\sqrt{8}}{2}\$ \$\frac{1}{3}\$ \$\frac{2}{3}\$ \$\frac{1}{10}\$ \$\frac{1}{0}\$ \$\frac{3}{3}\$ \$\frac{4}{4}\$ \$\frac{1}{0}\$ \$\frac{0}{0}\$ \$\frac{2}{0}\$ \$\frac{1}{2}\$ \$\fra	8 95 95 1 1 1 1 1 1 1 1 1 1 1 1 1 1 1 1 1
attings: (11th in A.L.) AVER len cooner, ordova ummings avidson ales sukran eleking unter enes sakle tham witton erritiewicz riz erzynski einbach elekini alker tchers		80 AVE 277 263 285 263 136 2266 2255 2267 2259 229 229 229 229 224 248 279 056	3.63 4.75 137 127 124 16 12 110 135 135 135 137 127 124 110 139 131 131 131 131 131 131 131 131 141 17 17 17 17 17 17 18 18 18 18 18 18 18 18 18 18 18 18 18	1999 AB 481 467 425 38 420 384 322 342 22 406 327 407 407 407 407 407 407 407 40	R R 69 53 62 1 3 40 40 47 7 52 2 54 42 1 5 58 34 1 2 52 2 62 0 0	7 NS S H 133 123 121 10 10 98 98 93 106 106 6 6 96 54 148	0 8 IVATIST 198 199 197 133 3 104 146 146 146 148 160 2 2 144 108 8 132 132 132 132 133 134 145 146 146 146 146 146 146 146 146 146 146	1 42 2B 21 25 28 28 28 17 22 18 18 17 24 21 21 21 21 21 21 21 21 21 21 21 21 21	38 38 3. 3. 3. 0. 0. 0. 2. 2. 2. 2. 2. 0. 0. 0. 0. 0. 0. 0. 0. 0. 0. 0. 0. 0.	90 1622 HR 10 16 14 1 0 3 3 1 7 7 9 9 9 11 10 0 7 7 7 7 7 9 9 1 0 0 0 0 0 0 0 0 0 0 0 0 0 0 0 0 0	RBI 46. 65. 70. 99. 38. 266. 411. 444. 588. 35. 42. 26. 44. 44. 44. 45. 44. 44. 46. 46. 46. 46. 46. 46. 46. 46	39 764 8BB 37. 30. 48. 33. 0. 22. 22. 22. 22. 40. 57. 43. 58. 17. 48. 48. 38. 38. 48. 48. 48. 48. 48. 48. 48. 4	\$0 89 69 96 56 90 54 72 72 72 72 72 72 73 83 83 83 83	\$\frac{\sqrt{8B}}{14}\$ \$\frac{13}{2}\$ \$\frac{2}{2}\$ \$\frac{1}{2}\$ \$\frac	8 95 95 1 1 1 1 1 1 1 1 1 1 1 1 1 1 1 1 1
atting: (11th in A.L.) AVER len nomer redova minings	70 To To To To To To To To To To To To To	80 AVE 277 263 285 263 136 2266 2255 2267 2259 229 229 229 229 224 248 279 056	3.63 4.75 6 137 127 124 166 12 120 131 135 135 195 17 14 118 118 118 118 118 119 143 143 143 143 143 143 143 143 143 144 145 145 145 145 145 145 145 145 145	AB 481 462 425 386 420 420 386 322 22 28 406 327 20 22 218 531 18 5495	R 69 53 562 1 3 40 47 47 552 1 1 58 34 42 1 2 2 2 6 6 6 6 6 6 6 6 6 6 6 6 6 6 6	7 NS S H 133 123 121 120 3 3 78 88 98 106 95 105 75 96 96 96 94 148 1450	0 8 1ATIST 18 190 198 197 193 3 104 116 146 146 148 160 2 2 2 144 108 108 108 108 108 118 118 118 118 118	1 42 2B 2B 21 21 25 5 28 3 3 7 2 2 1 6 6 12 2 85 SV	38 3 3 1 3 3 5 5 5 5 5 5 5 5 5 5 5 5 5 5 5	90 1622 HR 10 10 16 11 1 1 1 7 7 9 9 9 9 11 11 0 0 0 0 0 0 0 0 0 0 0 0 0	RBI 44 45 65 5 70 9 9 3 3 8 26 6 5 5 4 4 4 5 8 3 3 4 4 4 4 4 4 4 4 4 4 4 4 4 4 4 4 4	39 764 888 37 30 48 3 3 4 22 22 26 6 40 0 17 43 43 5 5 7 43 3 8 8 8 8 8 8 8 8 8 8 8 8 8 8 8 8 8	\$0 889 96 69 96 7 7 4 4 90 95 63 96 96 96 96 96 96 96 96 96 96 96 96 96	\$\frac{\sqrt{8}}{457}\$ \$\frac{\sqrt{8}}{4}\$ \$\frac{1}{2}\$ \$\frac{2}{2}\$ \$\frac{2}{2}\$ \$\frac{2}{2}\$ \$\frac{2}{2}\$ \$\frac{2}{2}\$ \$\frac{1}{10}\$ \$\frac{3}{3}\$ \$\frac{3}{4}\$ \$\frac{4}{0}\$ \$\frac{0}{0}\$ \$\frac{2}{2}\$ \$\frac{2}{0}\$ \$\frac{1}{118}\$ \$\frac{1}{118}\$	\$ \$ \$ \$ \$ \$ \$ \$ \$ \$ \$ \$ \$ \$ \$ \$ \$ \$ \$
atting: (11th in A.L.) AVER len cooner cordova ummings avidson ales sulzman perking unter ces skie ththam witon errynski einbach elentin alker tchers TTALS itching: (9th in A.L.) AVER		80 AVE 277 263 285 263 136 2266 2255 2267 2259 229 229 229 229 224 248 279 056	3.63 4.75 137 127 127 124 116 131 135 135 135 135 137 14 118 118 118 118 118 161 161	AB 481 462 425 386 420 420 386 322 22 28 406 327 20 22 218 531 18 5495	R 69 53 3 40 47 552 54 42 1 3 3 35 52 62 62 68 68 6S	7 NS S H 133 133 122 121 100 3 3 78 95 103 98 93 106 96 6 96 1448 1 1450	0 8 TATISTI 190 198 197 13 3 104 116 146 146 148 108 109 109 118 108 108 109 118 118 118 118 118 118 118 118 118 11	1 42 28 28 21 25 28 28 21 25 28 28 28 21 24 21 22 24 21 21 22 24 22 21 22 24 22 24 22 24 22 24 22 24 22 24 22 24 22 24 24	96.2 1447.2 38 3 3 1 3 3 0 0 0 0 0 0 0 0 0 0 0 0 0 0 0	90 1622 HR 100 161 16 16 16 16 17 7 7 9 9 9 11 10 0 0 0 0 0 0 0 0 0 0 0 0 0 0	RBI 44. 45. 46. 46. 46. 46. 46. 46. 46. 46. 46. 46	39 764 888 37 30 48 3 3 4 22 22 26 6 40 0 17 43 43 5 5 7 43 3 8 8 8 8 8 8 8 8 8 8 8 8 8 8 8 8 8	\$0 889 96 69 96 7 7 4 4 90 95 63 96 96 96 96 96 96 96 96 96 96 96 96 96	\$\frac{\sqrt{8B}}{44}\$ \$\frac{14}{457}\$ \$\frac{1}{3}\$ \$\frac{2}{2}\$ \$\frac{2}{2}\$ \$\frac{1}{1}\$ \$\frac{1}{10}\$ \$\frac{1}{0}\$ \$\frac{2}{0}\$ \$\frac{2}{0}\$ \$\frac{1}{118}\$ \$\frac{1}{118}\$	600 GD 1 1 1 2 2 2 2 2 2 2 2 2 2 2 2 2 2 2 2
atting: (11th in A.L.) LAVER len noomer relova urmings vivideon reles soking unter nes soking unter nes sokie tham wwton leintin aller there the	70 To To To To To To To To To To To To To	80 AVE 277 263 285 263 136 2266 2255 2267 2259 229 229 229 229 224 248 279 056	3.63 4.75 6 137 127 124 166 12 120 131 135 135 195 17 14 118 118 118 118 118 119 143 143 143 143 143 143 143 143 143 144 145 145 145 145 145 145 145 145 145	1995 AB 481 481 467 425 306 420 386 384 382 22 342 22 342 327 327 388 388 218 531 18 5495	R 69 53 562 1 3 40 47 47 552 1 1 58 34 42 1 2 2 2 6 6 6 6 6 6 6 6 6 6 6 6 6 6 6	7 NS S H 133 123 121 120 3 3 78 88 98 106 95 105 75 96 96 96 94 148 1450	0 8 1ATIST 18 190 198 197 193 3 104 116 146 146 148 160 2 2 2 144 108 108 108 108 108 118 118 118 118 118	1 42 2B 2B 21 21 25 5 28 3 3 7 2 2 1 6 6 12 2 85 SV	38 3 3 1 3 3 5 5 5 5 5 5 5 5 5 5 5 5 5 5 5	90 1622 HR 10 10 16 11 1 1 1 7 7 9 9 9 9 11 11 0 0 0 0 0 0 0 0 0 0 0 0 0	RBI 44 45 65 5 70 9 9 3 3 8 26 6 5 5 4 4 4 5 8 3 3 4 4 4 4 4 4 4 4 4 4 4 4 4 4 4 4 4	39 764 88 37 30 30 48 34 43 44 40 0 0 55 57 55 52 22 22 26 55 55 55 55 55 55 55 56 56 56 56 56 56	\$0 89 96 96 96 7 4 4 56 56 54 7 7 7 7 7 7 7 7 7 7 7 7 7 7 7 7 7 7	\$\frac{\sqrt{8}}{457}\$ \$\frac{\sqrt{8}}{4}\$ \$\frac{1}{2}\$ \$\frac{2}{2}\$ \$\frac{2}{2}\$ \$\frac{2}{2}\$ \$\frac{2}{2}\$ \$\frac{2}{2}\$ \$\frac{1}{10}\$ \$\frac{3}{3}\$ \$\frac{3}{4}\$ \$\frac{4}{0}\$ \$\frac{0}{0}\$ \$\frac{2}{2}\$ \$\frac{2}{0}\$ \$\frac{1}{118}\$ \$\frac{1}{118}\$	8 95 95 95 95 95 95 95 95 95 95 95 95 95
atting: (11th in A.L.) LAYER len nooner ordova nummings svidson stess suzman cocking unter nes sokie ththam wdon ientikewicz ttz rergnski eienthach ielentin silker tchers ittching: (9th in A.L.) LAYER uilfera uardado	70 To To To To To To To To To To To To To	5 92 277 263 277 265 265 265 265 265 276 277 255 266 276 276 276 276 276 276 276 276 276	3.63 4.75 6 137, 127 124 16, 16, 127 12, 12, 12, 12, 13, 13, 13, 13, 13, 13, 13, 14, 14, 14, 14, 14, 14, 14, 14, 14, 14	162 AB 481 467 475 482 483 366 366 384 322 342 406 387 367 367 37 20 20 21 388 549 549 549 549 549 549 549 549 549 549	R 699 553 562 1 3 40 47 47 552 4 1 558 34 1 3 3 5 52 2 0 6886	7 NS S H 1333 123 121 137 100 3 100 3 100 100 100 100 100 100 100	0 8 TATIST 190 198 197 13 3 3 104 116 146 146 148 160 2 2 144 108 8 3 3 2 11 1 2 11 2 11 2 11 2 11 2 11	1 42 28 28 21 25 28 31 32 32 32 33 7 7 6 6 6 1 2 2 2 2 2 8 8 8 8 9 7 7 7 7 8 8 9 8 9 8 9 8 9 8 9	96.2 1447.2 38 3 3 1 1 2 0 0 0 0 2 2 2 2 2 2 0 0 0 0 0 0 0	90 1622 HR 110 16 16 14 17 7 9 9 11 10 0 0 0 0 10 15 6 0 0 10 15 15 15 15 15 15 15 15 15 15 15 15 15	RBI 46 65 70 9 3 38 26 41 41 44 44 44 44 44 44 44 44 44 44 44	39 764 888 87 377 30 30 48 82 22 22 22 22 22 25 50 60 60 60 60 60 60 60 60 60 60 60 60 60	\$0 89 69 99 56 99 56 90 7 7 2 2 3 3 8 8 8 8 8 9 9 6 9 9 9 1 1 1 2 1 1 1 1 1 1 1 1 1 1 1 1 1	\$\frac{\sqrt{8B}}{\sqrt{14}}\$ \$\frac{2}{2}\$ \$\frac{2}{2}\$ \$\frac{2}{2}\$ \$\frac{1}{2}\$	60 60 1 1 2 2 2 2 3 1 1 1 1 1 1 1 1 1 1 1 1 1
atting: (11th in A.L.) LAVER lein sooner ordova ummings swidson ateles uzman ocking unter nes siskle thom without einfixerit it iz eraynisk einhach alert tohers yraks itching: (9th in A.L.) LAVER guilera surrasco unvian	W 3 2 2 2 2	5 92 277 263 277 263 265 265 265 265 265 265 265 265 265 265	3.63 4.75 6 137 127 124 126 12 126 12 126 12 13 136 136 131 135 9 9 9 117 118 118 118 118 119 119 119 119 119 119	AB 481 467 467 467 467 467 467 467 467 467 467	R 699 62 1 1 1 5 8 8 8 9 9 9 9 9 9 9 9 9 9 9 9 9 9 9 9	7 NS S H 1333 123 121 137 100 3 100 3 100 100 100 100 100 100 100	0 8 TATIST 190 198 197 13 3 1004 1166 146 146 148 100 0 8 132 147 108 108 109 108 109 109 109 109 109 109 109 109 109 109	1 42 28 28 29 29 29 29 29 29 29 29 29 29 29 29 29	96.2 1447.2 38 3 3 3 1 3 0 0 0 2 2 2 2 2 2 2 0 0 0 0 0 4 4 1 1 1 4 1 1 1 1 1 1 1 1 1	90 1622 HR 10 10 16 14 1 1 0 0 3 3 1 7 7 9 9 9 9 10 10 10 10 10 10 10 10 10 10 10 10 10	RBI 46 65 70 9 3 38 26 41 41 44 44 44 44 44 44 44 44 44 44 44	39 764 888 87 37 30 30 48 88 3 0 0 34 42 22 26 57 40 57 43 55 1 3 500 ER 27 27 24 29 56 56	\$\frac{\$\sqrt{\$\qqrt{\$\sq}}}}}}}} \end{\sqrt{\$\sq}}}}}}} \end{\sqrt{{\sqrt{\$\sqrt{\$\sqrt{\$\sqrt{\$\sqrt{\$\sqrt{\$\sqrt{\$\sqrt{\$\sqrt{\$\sqrt{\$\sqrt{\$\sqrt{\$\sqrt{\$\sqrt{\$\sqrt{\$\sq}}}}}}} \end{\sqrt{\$\sqrt{\$\sqrt{\$\sqrt{\$\sqrt{\$\sqrt{\$\sqrt{\$\sqrt{\$\sqrt{\$\sqrt{\$\sqrt{\$\sqrt{\$\sqrt{\$\sqrt{\$\sqrt{\$\sqrt{\$\sq}}}}}}} \end{\sqrt{{\sqrt{\$\sqrt{\$\sqrt{\$\sqrt{\$\sqrt{\$\sqrt{\$\sqrt{\$\sqrt{\$\sqrt{\$\sqrt{\sqrt{\sqrt{\$\sqrt{\$\sqrt{\$\sqrt{\$\sqrt{\$\sqrt{\$\sqrt{\$\sqrt{\$\sqrt{\$\sqrt{\$\sq}}}}}}} \end{\sqrt{\$\sqrt{\$\sqrt{\$\sqrt{\$\sqrt{\$\sqrt{\$\sq}}}}}}} \end{\sqrt{\$\sqrt{\$\sq}	41 457 SB 14 2 2 2 2 1 1 9 1 1 1 0 0 0 1 18 18 18 2 2 2 2 1 1 1 1 1 1 1 1 1 1 1 1 1	8 8 95 95 95 95 95 95 95 95 95 95 95 95 95
atting: (11th in A.L.) LAVER lein some radova unwings swidson steles uzman cocking unter nes siskie einbach sienbach sienbach sienbach sientic titz erzynski einbach sientin sientic tichers titching: (9th in A.L.) LAVER zuilera undado	W 3 2 2 2 2	5 92 277 263 277 263 263 265 265 265 265 265 265 265 265 265 266 265 265	3.63 4.75 6 137 127 124 126 127 129 129 129 129 136 131 135 135 136 131 143 143 161 161 161 161 177 181 181 181 181 181 181 181 181 18	AB 481 467 425 425 426 426 426 426 426 426 426 426 426 426	R	7 NS S H 1333 123 121 137 100 3 100 3 100 100 100 100 100 100 100	0 8 TATIST 190 198 197 13 3 3 104 116 146 146 148 160 2 2 144 108 8 3 3 2 11 1 2 11 2 11 2 11 2 11 2 11	1 42 28 21 21 25 28 0 0 0 0 0 0 0 0 0 0 0 0	96.2 1441.2 38 3 3 1 1 3 3 0 0 1 1 1 1 1 1 1 1 1 1 1 1	90 1622 HR 10 10 16 16 14 1 1 7 7 9 9 9 9 9 9 10 11 10 0 0 0 0 0 0 0 0 0	RBI	39 764 888 37 30 38 34 34 22 26 57 40 57 43 55 13 500 ER 22 24 24 25 3 500	\$0 \$0 \$89 \$69 \$96 \$9 \$4 \$56 \$56 \$90 \$1 \$2 \$2 \$2 \$3 \$8 \$9 \$9 \$9 \$6 \$9 \$9 \$6 \$1 \$1 \$2 \$1 \$2 \$1 \$2 \$1 \$2 \$1 \$2 \$1 \$2 \$1 \$2 \$1 \$2 \$1 \$1 \$1 \$1 \$1 \$1 \$1 \$1 \$1 \$1 \$1 \$1 \$1	\$\frac{\$\sqrt{8}}{\sqrt{9}}\$ \$\frac{\$\sqrt{8}}{\sqrt{14}}\$ \$\frac{2}{2}\$ \$\frac{1}{3}\$ \$\frac{2}{3}\$ \$\frac{1}{3}\$	8 8 95 95 95 95 95 95 95 95 95 95 95 95 95
atting: (11th in A.L.) LAYER lein Dooner Doo	W 3 2 2 2 2	5 92 277 263 277 265 267 277 265 267 277 265 267 277 278 279 279 279 279 279 279 279 279 279 279	3.63 4.75 6 137 127 127 124 16 12 110 131 135 135 143 143 143 161 161 161 161 161 161 161 161 161 16	162 188 18	R 69 9 53 3 62 2 1 3 3 40 47 7 47 47 47 52 54 42 1 1 1 2 58 83 34 42 62 2 0 686 686 686 686 686 686 686 686 686 6	7 NS S H 1333 123 121 137 100 3 100 3 100 100 100 100 100 100 100	TR 190 190 198 197 198 199 197 13 104 116 146 146 148 160 2 144 108 8 132 111 10 2110 SH0 0 0 0 0 0 0 0 0 0 0 2	1 42	96.2 1447.2 38 3 3 3 3 0 0 2 2 2 2 2 2 0 0 0 3 0 0 1 1 2 1 1 4 3 0 1 4 3 0 1 1 1 1 1 1 1 1 1 1 1 1 1 1 1 1 1 1	90 1622 HR 10 10 16 14 14 14 17 7 7 9 9 11 10 0 0 0 0 0 10 15 15 15 16 16 16 16 16 16 16 16 16 16 16 16 16	RBI RBI RBI RBI RBI RBI RBI RBI RBI RBI	39 764 888 37. 300 0 0 48 8. 3 3 3 48 8. 3 3 48 8. 3 3 5 6 6 6 6 6 6 6 6 6 6 6 6 6 6 6 6 6	\$0 89,969,966,97,44,556,900,900,900,900,900,900,900,900,900,90	\$\frac{\sqrt{8}}{\sqrt{8}}\$ \$\frac{\sqrt{8}}{\sqrt{8}}\$ \$\frac{\sqrt{8}}{\sqrt{14}}\$ \$\frac{2}{2}\$ \$\frac{2}{2}\$ \$\frac{2}{2}\$ \$\frac{2}{2}\$ \$\frac{2}{2}\$ \$\frac{1}{2}\$ \$	8 8 8 95 95 95 95 95 95 95 95 95 95 95 95 95
atting: (11th in A.L.) LAYER lein some radova unmings widson ates uzman cocking unter nes soskie enthem withon leintin aller tick tick tick tick tick tick tick tick	W 3 2 2 2 10 10 10 10 10 10 10 10 10 10 10 10 10	5 92 277 263 277 263 265 265 265 265 265 265 265 265 265 265	3.63 4.75 6 137 127 124 16 12 12 110 131 135 135 14 118 118 118 118 118 118 118 119 101 101 78 4.56 4.56 6.66 6.68 4.43 4.43 4.43 4.44 4.44 4.44 4.44 4.4	AB 481 467 425 425 426 426 426 426 426 426 426 426 426 426	R	7 NS S H 1333 123 121 137 100 3 100 3 100 100 100 100 100 100 100	0 8 ITATIST IB 190 198 197 133 3 104 116 146 146 148 188 189 183 211 1 1 1 1 1 1 1 1 1 1 1 1 1 1 1 1 1 1	1 42 2B	96.2 1447.2 38 3 3 3 3 3 0 0 0 0 2 2 2 2 2 0 0 0 0 0 4 4 0 0 30 174.1 171.0 174.0 175.1 176.1 177.0 188.6	90 1622 HR 110 10 16 11 1 1 0 3 3 1 7 7 9 9 9 11 1 0 0 0 0 0 0 0 0 0 0 0 0 0 0	### ### ### ### ### ### ### ### ### ##	99 764 BB 37 37 30 0 48 3 3 44 48 3 5 5 5 5 5 5 5 5 5 5 5 5 5 5 5 5 5 5	\$0 889 89 96 69 96 77 4 556 889 996 77 4 4 566 889 996 89 996 89 996 89 996 89 996 89 996 89 996 89 996 89 996 89 996 89 996 89 998 89 89 89 89 89 89 89 89 89 89 89	\$\frac{\$\sqrt{8}}{44}\$ \$\frac{\$\sqrt{8}}{457}\$ \$\frac{\$\sqrt{8}}{\$\sqrt{8}}\$ \$\frac{14}{2}\$ \$\frac{2}{2}\$ \$\frac{1}{1}\$ \$\frac{2}{2}\$ \$\frac{1}{2}\$ \$\frac{1}{2}\$ \$\frac{2}{2}\$ \$2	8 8 95 95 95 95 95 95 95 95 95 95 95 95 95
atting: (11th in A.L.) AVER len nomer redova minings widson stees zman cking miner nes skie ththam witon entkiewicz tz tz tz tz tz tz tz tc tc tc tc tc tc tc tc tc tc tc tc tc	W 3 2 2 2 2 10 3 6 6 2 7 7	5 92 277 263 277 265 267 277 265 267 277 265 267 277 278 279 279 279 279 279 279 279 279 279 279	3.63 4.75 6 137 127 127 124 16 12 110 131 135 135 9 9 117 14 118 118 119 9 9 101 119 119 119 119 119 119 119	AB 481 467 425 426 426 426 426 426 426 426 426 426 426	R 69 9 53 3 62 2 1 3 3 40 47 7 47 47 47 52 54 42 1 1 1 2 58 83 34 42 62 2 0 686 686 686 686 686 686 686 686 686 6	7 NNS S H 1333 123 123 123 123 121 10 0 0 10 10 10 10 10 10 10 10 10 10 1	0 8 ITATIST IB 190 198 197 133 3 104 116 146 146 148 188 189 193 211 1 1 1 1 1 1 1 1 1 1 1 1 1 1 1 1 1 1	1 42 2B	96.2 1447.2 38 3 3 3 3 3 0 0 0 0 2 2 2 2 2 0 0 0 3 3 3 4 4 0 174.1 76.1 177.0 174.0	90 1622 HR 110 156 14 17 1 0 3 3 1 7 7 9 9 111 0 0 0 0 0 0 105 16 16 16 16 16 16 16 16 16 16 16 16 16	RBI 446 655 655 656 657 644 1 676 657 677 677 677 677 677 677 677 677	99 764 BB 37 7 30 0 48 3	\$0 89,969,966,97,44,556,900,900,900,900,900,900,900,900,900,90	\$\frac{\$\sqrt{8}}{44}\$ \$\$\frac{\$\sqrt{8}}{457}\$ \$\$\$\$ \$\$\$\$\$\$ \$	8 8 95 95 95 95 95 95 95 95 95 95 95 95 95
atting. (11th in A.L.) LAYER len pooner profova pomer profova pomer profova position profov	W 3 2 2 10 3 3 3 3 6 6 2 7 1 1 1 2	5 92 277 263 264 265 265 265 265 265 265 265 265 265 265	3.63 4.75 137 127 127 16 16 12 10 136 135 135 137 136 138 139 141 118 118 119 118 118 119 119 119 119 11	AB 481 467 467 4725 388 467 4726 386 322 22 22 33 386 531 18 5495 472 52 52 52 52 52 52 52 52 52 52 52 52 52	R 69 9 53 3 40 0 47 52 2 42 42 42 42 42 62 2 6 686 686 686 686 9 0 0 0 0 0 0 0 0 0 0 0 0 0 0 0 0 0 0	7 NNS S H 133 123 127 127 127 100 3 78 8 93 108 93 100 6 6 96 6 148 1 1450 Ce 0 0 0 0 1 1 0 0 0 0 0 0 0 0 0 0 0 0 0	TATIST TB 190 198 197 13 3 104 116 146 146 148 160 2 144 128 188 2 11 2110 SH0 0 0 0 0 0 0 0 0 0 0 0 0 0 0 0 0 0	1 42 28 21 25 28 30 10 13 31 22 25 32 37 7 10 24 31 22 1 1 2 5 5 5 5 5 5 5 5 5 5 5 5 5 5 5	96.2 1447.2 38 3 3 3 3 0 0 2 2 2 0 0 0 3 3 3 4 4 4 9 174.1 174.0 177.	90 1622 HR 10 10 16 11 11 11 11 10 0 0 9 9 9 11 11 0 0 0 0	RBI RBI RBI RBI RBI RBI RBI RBI RBI RBI	BB	\$0 89 69 99 69 96 7 4 4 56 53 7 7 7 7 7 8 9 9 9 9 9 9 9 9 9 9 9 9 9 9	\$\frac{\sqrt{8}}{\sqrt{8}}\$ \$\frac{\sqrt{8}}{\sqrt{8}}\$ \$\frac{14}{2}\$ \$\frac{2}{2}\$ \$\frac{1}{2}\$ \$	6D 6D 6D 6D 6D 6D 6D 6D 6D 6D 6D 6D 6D 6
atting: (11th in A.L.) LAYER len pomer radova unmings vividson ates uzman cocking unter nes sokie thatham whon ientitiewicz trix sokie titching: (9th in A.L.) LAYER unifera unradova unter nes sokie titching: (9th in A.L.) LAYER unifera unifera rarsco unadado uniferins itching: (9th in A.L.) LAYER unifera unifera rarsco unifera unifera rarsco unifera unifera unifera diton uniferins unifera unifera diton uniferins unifera unifer	W 3 2 2 2 2 10 3 6 6 2 7 7	5 92 277 263 277 263 265 265 265 276 277 255 266 277 255 276 277 277 277 277 277 277 277 277 277	3.63 4.75 6 137, 127, 127, 127, 127, 127, 127, 127, 12	AB 481 467 425 426 426 426 426 426 426 426 426 426 426	R 69 9 53 3 40 0 47 52 2 42 42 42 42 42 62 2 6 686 686 686 686 9 0 0 0 0 0 0 0 0 0 0 0 0 0 0 0 0 0 0	7 NNS S H 1333 123 123 123 123 121 10 0 0 10 10 10 10 10 10 10 10 10 10 1	TATIST TB 190 198 197 13 3 104 116 146 146 148 160 2 144 128 188 2 11 2110 SH0 0 0 0 0 0 0 0 0 0 0 0 0 0 0 0 0 0	1 42 28 28 21 21 25 28 28 28 29 29 29 29 29 29 29 29 29 29 29 29 29	96.2 1447.2 38 38 3 1 1 3 0 0 0 0 2 2 2 2 0 0 0 4 4 0 30 174.1 76.1 171.0 171.0 171.0 172.2 182.2 282.	90 1622 HR 10 10 16 14 1 1 2 3 3 1 7 7 9 9 11 1 0 0 0 0 0 0 0 1 0 0 0 0 0 0 0	RBI 446 655 655 656 656 656 656 656 656 656	39 764 888 37, 30 0 48, 3 3 44, 42, 22, 26, 40, 0 57, 43, 38, 88, 38, 52, 22, 26, 40, 51, 52, 53, 54, 55, 56, 56, 56, 56, 56, 56, 56	\$0.000	\$\frac{\sqrt{8}}{\sqrt{8}}\$\$ \$\frac{\sqrt{8}}{\sqrt{8}}\$\$ \$\frac{\sqrt{8}}{\sqrt{8}}\$\$ \$\frac{\sqrt{8}}{\sqrt{8}}\$\$ \$\frac{\sqrt{8}}{\sqrt{8}}\$\$ \$\frac{\sqrt{9}}{\sqrt{1}}\$\$ \$\frac{\sqrt{1}}{\sqrt{1}}\$\$ \$\frac{\sqrt{9}}{\sqrt{1}}\$\$ \$\frac{\sqrt{1}}{\sqrt{1}}\$\$ \$\frac{\sqrt{1}}	8 8 95 95 95 95 95 95 95 95 95 95 95 95 95
atting: (11th in A.L.) LAYER len nonner len nonner rordova nonner	**************************************	5 92 277 263 277 265 265 265 265 265 277 255 265 277 255 277 255 277 255 277 278 279 279 279 279 279 279 279 279 279 279	6 137, 127 127, 127 16, 12, 110 16, 12, 12, 13, 13, 13, 13, 13, 13, 13, 14, 11, 11, 11, 11, 11, 11, 11, 11, 11	AB 481 467 425 467 426 426 426 426 426 426 426 426 426 426	R 69 9 53 3 40 0 47 52 2 42 42 42 42 42 62 2 6 686 686 686 686 9 0 0 0 0 0 0 0 0 0 0 0 0 0 0 0 0 0 0	7 NS S H 1333 1221 123 1221 10 10 10 3 3 8 95 95 103 103 105 105 105 105 105 105 105 105 105 105	TATIST TB 190 198 199 193 104 116 146 146 146 148 188 190 0 0 0 0 0 0 0 0 0 0 0 0 0 0 0 0 0 0	1 42 28 28 21 25 28 28 21 25 28 28 21 25 28 28 21 25 28 28 21 25 28 21 25 28 21 25 28 21 25 28 21 25	96.2 1447.2 38 3 3 3 3 3 3 3 3 3 2 2 2 2 2 0 0 3 3 2 2 2 2 2 2 2 2 3 3 4 4 9 9 9 9 9 9 9 9 9 9 9 9 9	90 1622 HR 10 10 16 14 17 7 9 9 9 11 11 0 0 7 7 2 2 0 0 0 0 0 10 10 10 10 10 10 10 10 10 10	RBI 44 44 45 88 26 65 65 65 65 65 65 65 65 65 65 65 65 65	39 764 88 88 88 89 52 22 26 8	\$0.000	\$\frac{\sqrt{8}}{\sqrt{8}}\$ \$\frac{\sqrt{8}}{\sqrt{14}}\$ \$\frac{2}{2}\$ \$\frac{2}{2}\$ \$\frac{2}{2}\$ \$\frac{1}{2}\$ \$	8 8 95 95 95 95 95 95 95 95 95 95 95 95 95
atting. (11th in A.L.) LAYER len pooner profova pomer profova pomer profova position profov	**************************************	5 92 277 263 264 265 265 265 265 265 265 265 265 265 265	3.63 4.75 137 127 127 16 16 12 110 136 135 135 137 117 14 118 118 10 9 9 101 78 143 161 161 161	AB 481 467 467 4725 388 4725 398 4720 3	R 69 9 53 3 40 0 47 52 2 42 42 42 42 42 62 2 6 686 686 686 686 9 0 0 0 0 0 0 0 0 0 0 0 0 0 0 0 0 0 0	7 NNS S H 1333 123 123 121 10 0 3 8 95 103 98 98 93 106 6 6 6 144 14450 C6 0 0 0 0 0 0 0 0 0 0 0 0 0 0 0 0 0	TATIST TB 190 198 199 194 104 116 116 116 116 116 116 117 117 118 118 118 118 118 118 118 118	1 42 28 21 21 25 28 30 10 31 33 22 2 37 7 24 4 2 1 1 2 5 5 5 8 8 7 7 7 7 0 0 285 SV 6 6 1 2 2 2 5 6 6 1 2 2 5 6 6 1 2 5 6 6 6 6 1 2 5 6 6 6 6 1 2 5 6 6 6 6 1 2 5 6 6 6 6 6 6 6 6 6 6 6 6 6 6 6 6 6 6	96.2 1447.2 38 3 3 3 3 0 0 2 2 2 2 0 0 0 0 3 3 3 3 3 0 0 0 0 0 0 0 0 0 0 0 0 0	90 1622 HR HR 10 10 16 16 17 17 17 17 17 17 17 17 17 17 17 17 17	RBI A46. 655. 656. 656. 656. 656. 657. 670. 670. 670. 670. 670. 670. 670. 67	BB	\$0 89 69 99 69 99 54 4 55 53 7 7 7 7 7 7 7 7 7 7 7 7 7 7 7 7 7	\$\frac{\sqrt{8}}{\sqrt{8}}\$ \$\frac{14}{457}\$ \$\frac{2}{3}\$ \$\frac{1}{3}\$ \$\frac{2}{2}\$ \$\frac{1}{3}\$ \$\frac{2}{3}\$ \$\frac{4}{3}\$ \$\frac{1}{3}\$ \$\frac{1}{3}\$ \$\frac{2}{3}\$ \$\frac{4}{3}\$ \$\frac{2}{3}\$ \$\frac{1}{3}\$	6D 1 1 2 2 1 1 1 1 1 1 1 1 1 1 1 1 1 1 1

					5000	I TWII	NS S'	IATI	STIC	S										
atting: (10th in A.L.)			805			Sells.							218		85		26			
LAYER	AVG	G	AB	R	н	2B	3B	HR	RBI	SH	SI	F HI	в в	в :	SO	SB	CS		E	0
len	.300	15	50	2	15	3	0	0	7	0	202	1990	1	3	14	0	2	18/A	0	.3
doin	.125	15	32	4	4	1	0	1	5	0	() (10	0	0		1	.3
arnes	.351	15 11	3237	5	13	4	0	0	2	0			2	2	6	0	1		0	
ake	.188	7	16	1	3	2	0	0	1	0		1	1	3	7	0	0		0	
uchanan	.232	30	82	10	19	3	0	1	8	0		2	1	8	22	0	2		0	
anizaro	.269	102	346	43	93	21	1	7	40	0	()	1 2		57	4	2		6	
oomer	.270	140	544	64	147	29	1	16	82	0		5	4 3	6	50	2	0		5	
ummings	.276	77	181	28	50	10	- 0	4	22 54 47	1	()	3 1	1	25	0	0		0	
uzman	.247	156	631	89	156	25	20	8	54	7		1	2 4	6 1	01	28	10	2	2	
ocking	.298	134	373	52	111	24	4	4	47	7		5	0 4	8	77	7	5		5	
unter	.280	99 64	336	44	94	14	7	5	44	0	2	2	2 1		68	4	3		3	
uskey	.223	64	215	44 22	48	14 13	0	5	27	0		3	2 2	5	49	0	2		3	
nsen	.209	52	139	16	29	7	1	3	14	1	() (0 2	4	36	0	1		2	
nes	.285	154	523	66	149	26	5	19	76	1	() (0 2	6 1	11	7	5		2	
oskie	.300	146	474	79	142	32	4	9	65	1	3	3	0 2 4 7	7 1	04	5	4	1	2	
awton	.305	156	561	84	171	44	2	13	88	0		5	7 9	1	63	23	7		5	
ecroy	.174	56	167	18	29	10	0	5	17	1	3	3	2 1	7	38	0	0		4	
axwell	.243	64	111	14	29 27	6	0	1	- 11	0		3	1	9	32	2	1		6	
ientkiewicz	.429	3	14	0	6	0	0	0	4	0	1	1	0	0	0	0	0		0	
peller	.211	48	128	13	27	3	1	- 1	9	1	1	1	0	9	33	1	0		6	
rtiz	.282	130	415	59	117	36	1	10	63	0	(ŝ	0 5	7	81	1	0		1	
	.307	33	88	12	27	5	1	2	11	0			2	5	14	1	0		0	
erzvnski	.30/																			
erzynski ivas	.310	16	58	8	18	4	1	0	6	2	2	2 (0	2	4	2	0		1	
	.310	16 23	58 77		18 18	4 1	1 0	0	6 8	2		3 1	0	2 7	4	2	0		1 4	
ivas	.310 .234 .176	16	58 77 17		18	4 1 2	1 0 0	0 2	6 8 0	2 0 2		3	Ö	2 7 0		3			1 4 4	
ivas alker tchers DTALS	.310	16 23	58 77		18 18	325	0 0 49	2	8	2 0 2 24	51	j i	0 0		9	2 3 0 90	0			
vas alker tchers tTALS ttching: (11th in A.L.) AYER	.310 .234 .176 .270	16 23 162 162 ERA	58 77 17 5615		18 18 3 1516	H SV	49 IP	0 116	8 0 711	R	51 EF	3 1 3:	0 0 5 55	6 10: B I	10 9 21 BB	90	0 45	10 10	2 K	
vas Jikker Ichiers TALS Itching: (11th in A.L.) AYER Igman	310 234 .176 .270 W L 4 5	16 23 162 162 ERA 9.66	58 77 17 5615	8 14 1 748 6S 14	18 18 3 1516	H SV	49 IP 68.0	0 116	711 H	R 76	51 EF	3 1 3: R HI	0 0 5 55 R H	6 10: B 1	10 9 21 8B 33	90 S0 35	0 45	10 10 /P B	K 0	
vas. Jiker tchiers TALS tching: (11th in A.L.) AYER rgman.	.310 .234 .176 .270	16 23 162 162 162 ERA 9.66 4.25	58 77 17 5615 6 15 61	8 14 1 748 6S 14 0	18 18 3 1516 CG SI 0	H SV 0 0 0	49 IP 68.0	0 116	711 H 11 75	R 76 38	51 EF	3 3 3 3 3 3 3 3 3 3 3 3 3 3 3 3 3 3 3	0 0 5 55 R H	6 10: B 1	10 9 21 8B 33 33	90 SO 35 57	0 0 45	10 10 10 10 10 10 10 10 10 10 10 10 10 1	2 K	
VAS. Lilker chers TALS tching: (11th in A.L.) AYER rgman. mrasco essend	310 234 .176 .270 W L 4 5	16 23 162 162 162 ERA 9.66 4.25 5.27	58 77 17 5615 6 15 61	8 14 1 748 6S 14 0	18 18 3 1516 CG SI 0	H SV 0 0 0 1 0 0	49 IP 	2 0 116	8 0 711 H 11 75 20	R . 76 . 38 . 8	51 EF 73 34	3 3 3 3 3 3 3 3 3 3 3 3 3 3 3 3 3 3 3	0 0 5 55 R H	6 10: B 1 2 3	10 9 21 8B 33 33 6	90 \$0 35 57 6	0 0 45 V	10 10 /P B	K 0	
vas, ikler tchers TALS tching: (11th in A.L.) AVER srgman trasco essend aradado	310 234 .176 .270 W L 4 5	16 23 162 162 162 ERA 9.66 4.25 5.27 3.94	58 77 17 5615 6 15 61 11 70	8 14 1 748 6S 14 0 0	18 18 3 1516 CG SI 0 0	H SV 0 0 0 0 1 0 0	49 68.0 72.0 13.2 61.2	2 0 116	8 0 711 H 11 75 20	R .76 .38 .8 .27	51 EF 	3 1 3: 3: 3: 3: 3: 3: 3: 3: 3: 3: 3: 3: 3:	0 0 5 55 R H	6 10: B I 2 3 0	10 9 21 8B 33 33 6	90 \$0 35 57 6 52	0 0 45 V	/P E 2 14 0 1	K 0 0 0	
vas Jaker tchers TALS TCHING: (11th in A.L.) AYER Brigman Irrasco essend Jardado Wikins	310 234 .176 .270 W L 4 5	16. 23 162 162 162 ERA 9.66 4.25 5.27 3.94 3.39	58 77 17 5615 6 15 61 11 70 66	8 14 1 748 6S 14 0 0	18 18 3 1516 CG SI 0 0 0 0 0 0 0 0 0 0 0 0 0 0 0 0 0 0	SV 0 0 0 0 0 0 0 0 0 0 0 0 0 0 0 0 0 0 0	49 68.0 72.0 13.2 61.2 87.2	0 116	8 0 711 H 1175 20 5585	R . 76 . 38 . 8 . 27 . 34	51 EF 73 34 8 27	R HI 33 R HI 33 1:4	0 0 5 55 R H	6 10: B ! 2	10 9 21 8B 33 33 6 25	90 80 35 57 6 52 59	0 0 45	/P E 2 14 0 1 6	K 0 0 0 1	
vas . Islaer Iching: (11th in A.L.) AYER Irgman Irgsoo Irgado Irg	310 234 .176 .270 W L 4 5	16 23 162 162 162 ERA 9.66 4.25 5.27 3.94 3.39 5.10	58 77 17 5615 6 15 61 11 70 66 8	8 14 1 748 6S 14 0 0 0 0	18 18 3 1516 CG SI 0 0 0 0 0 0 0 0 0 0 0 0 0 0 0 0 0 0	SV 0 0 0 0 0 0 0 0 0 0 0 0 0 0 0 0 0 0 0	49 68.0 72.0 13.2 61.2 87.2 42.1	0 116	8 0 711 H 1175 20 55 85 41	R .76 .38 .8 .27 .34 .26	51 EF 73 32 8 27 33	R HI 33 R HI 33 1: 4 1 8 7 1:	0 0 5 55 8 8 6 0 4 7	6 10: B 1 2 3 0 1 1 0	10 9 21 8B 33 33 6 25 32 25	90 \$0 35 57 6 52 59 24	0 0 45 W	10 10 /P E 2 14 0 1 1 6	K 0 0 0 0 1 0 0	
vas Liker chers TALS TALS TALS AYER agman rrasco sessend ardado wwkins ney Locoln	310 234 176 270 W L 4 5 4 3 0 0 0 0 7 4 2 5 2 2 0 3	16 23 162 162 162 ERA 9.66 4.25 5.27 3.94 3.39 5.10	58 77 17 5615 6 15 61 11 70 66 8	8 14 1 748 6S 14 0 0 0 0 0 0 8 4 4	18 18 3 1516 CG SI 0 0 0 0 0 0 0 0 0 0 0 0 0 0 0 0 0 0	H SV 0 0 0 0 1 0 0 0 9 0 14 0 0 0 0	49 68.0 72.0 13.2 61.2 87.2 42.1 20.2	0 116	711 H 11 75 20 55 85 41 36	R .76 .38 .8 .27 .34 .26	51 EF 73 32 8 27 33	R HI 33 R HI 33 1: 4 1 8 7 1:	0 0 5 55 8 H 8 6 0 4 7 7	B 10: 2 3	10 9 21 8B 33 33 6 25 32 25	90 \$0 35 57 6 52 59 24	0 0 45 W	10 10 /P E 2 14 0 1 1 6	K 0 0 0 1	
yas, laker tching: (11th in A.L.) AYE YEM TITAS TO THE T	310 234 176 270 W L 4 5 4 3 0 0 7 4 2 5 2 2 0 3 7 15	16 23 162 162 162 ERA 9.66 4.25 5.27 3.34 3.39 5.10 10.89 5.56	58. 77 17 17 5615 61 11 70 66 88 8 31	8 14 1 748 6S 14 0 0 0 0 8 8 4	18 18 3 1516 CG SI 0 0 0 0 0 0 0 0 0 0 0 0 0 0 0 0 0 0	SV 0 0 0 0 0 0 0 0 0 0 0 0 0 0 0 0 0 0 0	49 68.0 72.0 13.2 61.2 87.2 42.1 20.2 160.1	2 0 116	711 H 11 75 20 55 85 41 36	R 76 38 8 27 34 26 25 105	51 EF 73 34 27 33 24 29 99	8 HI 3: 1: 1: 1: 1: 1: 1: 1: 1: 1: 1: 1: 1: 1:	0 0 5 55 8 H 8 6 6 0 4 7 7 7	B I 2	10 9 21 33 33 6 25 32 25 13 67	\$0 35 57 6 52 59 24 15	0 0 45 W	1 10 10 10 10 10 10 10 10 10 10 10 10 10	K 0 0 0 1 0 0 0	
vas , laker , tchers TALS TALS TALS AFER AGRICA 310 234 176 270 W L 4 5 4 3 0 0 7 4 2 5 2 2 2 2 0 3 7 15 2 3	16 23 162 162 2 8 9.66 4.25 5.27 3.94 3.39 5.10 10.89 5.56 3.90	58 77 17 5615 61 11 70 66 8 8 31 67	8 14 1 748 6S 14 0 0 0 0 8 8 4 28	18 18 3 1516 CG SI 0 0 0 0 0 0 0 0 0 0 0 0 0 0 0 0 0 0	H SV 0 0 0 0 1 0 0 0 9 0 14 0 0 0 0 1 0	49 68.0 72.0 13.2 61.2 87.2 42.1 20.2 160.1	116	711 H 11 75 20 55 85 41 36 93 83	76 38 8 27 34 26 25 105	51 EF 73 34 8 27 33 24 25 99 29	8 HI 33 11 4 16 17 17 17 17 17 17 17 17 17 17 17 17 17	0 0 5 55 55 8 8 6 6 0 4 7 7 7 0 0 0 4 4 4 4 4 4 4 4 4 4 4 4	B I 2 2 3 3 0 1 1 1 1 1 1 1 1 1 1 1 1 1 1 1 1 1	10 9 21 33 33 6 25 32 25 13 67 32	\$0 35 57 6 52 24 15 102 62	0 0 45 W	1 10 10 10 10 10 10 10 10 10 10 10 10 10	K 0 0 0 0 1 0 0 0 0 0		
yas, isler tching: (11th in A.L.) AYER rigman rirasco essend dardado wkins inney cooln jys lier itton	310 234 176 270 W L 4 5 4 3 0 0 0 7 4 2 2 5 2 2 0 3 7 15 2 3 13 10	16 23 162 162 ERA 9.66 4.25 5.27 3.94 3.39 5.10 10.89 5.56 3.90 4.86	58 77 17 5615 61 11, 70 66 8 8 31 67, 33	8. 14 14 748 6S 14 0 0 0 0 0 8 8 4 28 0 333	18 18 3 1516 CG SI 0 0 0 0 0 0 0 0 0 0 0 0 0 0 0 0 0 0	H SV 0 0 0 0 1 0 0 0 0 0 0 1 0 0 0 0 0 1 0	49 68.0 72.0 13.2 61.2 87.2 42.1 20.2 160.1 67.0 200.0	2 0 116	711 H 11 75 20 55 85 41 36 93 83 05	R 76 38 8 27 34 26 25 105 35	51 EF 73 32 23 24 25 99 20 108	R HI 33 13 34 4 5 14 5 19 21 9 3 3 3 3	0 0 5 55 55 8 8 6 6 0 4 7 7 7 0 0 0 4 4 4 4 4 4 4 4 4 4 4 4	B I 2 2 3 3 0 1 1 1 1 1 1 1 1 1 1 1 1 1 1 1 1 1	10 9 21 33 33 6 25 32 25 13 67	\$0 35 57 6 52 24 15 102 62 160	0 0 45 W	10 10 10 10 10 10 10 10 10 10 10 10 10 1	K 0 0 0 0 1 0 0 0 0 0 0 0 0 0 0 0 0 0 0	
vas laker chers tracking (11th in A.L.) AVER regman strasco essend sessend within a color of the color of th	310 234 176 270 W L 4 5 4 3 0 0 0 7 4 2 5 2 2 2 2 0 3 7 15 2 3 13 10 0 0 0	16 23 162 162 162 ERA 9.66 4.25 5.27 3.34 5.10 10.89 5.56 3.39 4.86 4.86 8.44	58 77 17 5615 61 15 61 70 66 8 8 8 31 67 33	8. 14 1 748 6S 14 0 0 0 0 0 0 0 4 28 0 33 0	18 18 3 1516 CG SI 0 0 0 0 0 0 0 0 0 0 0 0 0 0 0 0 0 0	H SV 0 0 0 0 1 0 0 0 0 0 1 0 0 0 0 0 0 0 1 1 0 0 0 0 0 0 1 1 0 0 0 0 0 0 0 1 0	49 68.0 72.0 13.2 61.2 87.2 42.1 20.2 160.1 67.0 200.0 5.1	2 0 116	8 0 711 H 11 75 20 55 85 41 36 93 3 05 10	R .76388827342625105351235	51 73 34 27 33 33 24 29 99 108	B 33 R HI 3 3 1 4 4 4 4 4 4 4 4 4 4 4 4 4 4 4 4 4	0 0 55 55 55 8 H 8 6 6 0 4 7 7 7 0 0 0 0 4 4 5 1 1	B 103 B 22 33 00 11 11 10 10 11 11	10 9 21 33 33 6 25 32 25 13 67 32 44	\$0 35 57 6 52 24 15 102 62 160	0 0 45 W	/P E 2 14 0 1 1 1 1 1 1 1 1 1 1 1 1 1 1 1 1 1	K 0 0 0 0 0 0 0 0 0 0 0 0 0 0 0	
vas aller tobers TTALS 310 234 176 270 W L 4 55 4 3 0 0 0 7 4 4 2 55 2 2 2 0 3 13 10 0 0 0 12 16	16 23 162 162 162 ERA 9.666 4.25 5.27 3.94 3.39 5.10 10.89 5.56 3.90 4.86 8.44 4.45	58 77 17 5615 6 15 61 11 70 66 8 8 8 31 67 33 4 34	8 14 1 748 14 0 0 0 0 0 0 8 4 28 33 0 33	18 18 3 1516 CG SI 0 0 0 0 0 0 0 0 0 0 0 0 0 0 0 0 0 0	H SV 0 0 0 0 1 0 0 0 0 0 0 1 0 0 0 0 0 1 0	49 68.0 72.0 13.2 61.2 87.2 42.1 20.2 160.1 67.0 200.0 5.1	116 116 116 1	8 0 711 H 11 75 20 55 85 41 36 93 83 05 10 61	R .7638 .827 .3426 .25105 .35123 5	51 EF 73 32 23 33 24 25 99 108	B	0 0 55 55 88 8 66 0 0 4 4 7 7 7 0 0 0 4 4 5 5 1 7 7 7 7 7 7 7 7 7 7 7 7 7 7 7 7 7	B 103 B 22 33 00 11 11 10 10 11 11	110 9 221 221 233 6 6 225 133 67 332 444 1	\$0 35 57 6 52 59 24 15 160 3 3141	0 0 45 W	/P B 2 14 0 1 6 4 1 11 2 5 1	K 0 0 0 0 1 0 0 0 0 0 0 0 0 0 0 0 0 0 0		
vas laker tchers titching: (11th in A.L.) AYER Prgman Priffraso essend sundade	310 234 176 270 W L 4 5 4 3 0 0 0 7 4 2 5 2 2 2 2 0 3 7 15 2 3 13 10 0 0 0	16 23 162 162 162 ERA 9.66 4.25 5.27 3.94 3.39 5.10 10.89 5.56 3.90 4.86 8.44 4.45 4.76	58 77 17 5615 61 15 61 11 70 66 8 8 8 8 8 67 31 67 33 4 34	8. 14 1 748 6S 14 0 0 0 0 0 0 0 4 28 0 33 0	18 18 3 1516 CG SI 0 0 0 0 0 0 0 0 0 0 0 0 0 0 0 0 0 0	H SV 0 0 0 0 1 0 0 0 0 0 0 0 0 0 0 0 0 0 0	49 68.0 72.0 13.2 61.2 87.2 42.1 20.2 160.1 67.0 200.0 5.1 226.2 151.1	2 0 116	8 0 711 H 11 75 20 55 85 41 36 93 83 05 10 61 68	76 38 8 27 34 26 25 105 35 123 5 119 81	51 73 32 27 33 22 29 99 29 108	3 11 33 14 1 1 1 1 1 1 1 1 1 1 1 1 1 1 1	0 0 5 55 55 8 H 8 8 6 0 0 0 0 0 0 0 0 0 0 0 0 0 0 0 0 0	B 103 B 22 33 00 1 1 1 1 1 1 1 1	110 9 21 21 33 33 6 225 225 113 67 23 244 1 51 445	\$0 35 57 6 52 59 24 15 160 3 141 17	0 0 45 V	/P E 2 14 0 1 1 1 1 1 1 1 1 1 1 1 1 1 1 1 1 1	K 0 0 0 0 0 0 0 0 0 0 0 0 0 0 0	
vas alaker chers tracks and tracks and tracks and tracks are seen and tracks	310 234 176 270 270 W L 4 5 4 3 0 0 0 7 4 2 5 2 2 2 0 3 3 7 15 2 3 3 3 10 0 0 0 0 0 0 7 4 2 5 2 2 2 2 2 0 3 13 10 12 16 12 9 12 9 12 9 12 9 12 9 12 9 12 9 12 9	16 23 162 162 162 9.66 4.25 5.27 3.94 4.33 5.10 10.89 5.56 3.90 4.86 8.44 4.45 7.02	58 77 17 5615 61 15 61 11 70 66 8 8 8 31 67 33 4 34 34 32	8 14 1 748 14 0 0 0 0 0 0 8 4 28 33 0 33	18 18 3 1516 CG SI 0 0 0 0 0 0 0 0 0 0 0 0 0 0 0 0 0 0	H SV 0 0 0 0 1 0 0 0 0 0 0 0 0 0 0 0 0 0 0	49 68.0 72.0 13.2 61.2 87.2 42.1 20.2 160.1 200.0 5.1 226.2 151.1	2 0 116	8 0 711 H 11 75 20 55 85 41 36 93 83 05 10 61 68	76 38 8 27 34 26 25 105 35 123 5 119 81	51 EF 73 32 27 33 22 29 99 108 112 80 45	R HI 33 1 4 4 5 1 1 2 2 2 2 2 2 2 2 2 2 2 2 2 2 2 2 2	0 0 5 55 55 8 H 8 8 6 0 0 4 4 7 7 7 0 0 0 4 5 1 7 7 2 8 8 8 8 8 8 8 9 9 9 9 9 9 9 9 9 9 9 9	B	110 9 21 21 333 6 225 233 225 113 67 232 444 1 51 45 30 30	\$0 35 57 6 52 59 24 15 102 62 160 3 141 117 50	0 0 45 V	10 10 10 10 10 10 10 10 10 10 10 10 10 1	K 0 0 0 0 0 0 0 0 0 0 0 0 0 0 0 0 0 0 0	
vas laker tchers tratchings: (11th in A.L.) AYER Prigman artrisso essend suddade wkins meny ncoln oys liter titon data dake dedman meno men an	310 234 176 270 W L 4 55 4 3 0 0 0 7 4 4 2 55 2 2 2 0 3 13 10 0 0 0 12 16	16 23 162 162 162 9,66 4,25 5,27 3,94 5,10 10,89 5,56 3,90 4,86 4,45 4,76 7,76 7,76 7,76	58 77 17 5615 6 15 161 11 70 66 8 8 8 8 31 67 33 4 34 32 12	8 14 1 748 6S 14 0 0 0 0 0 8 4 28 0 33 0 34 11 1	18 18 3 1516 CG SI 0 0 0 0 0 0 0 0 0 0 0 0 0 0 0 0 0 0	# SV 0 0 0 1 0 0 0 0 0 0 0 1 0 0 0 0 0 0 0	49 68.0 72.0 13.2 61.2 87.2 42.1 20.2 160.1 67.0 200.0 5.1 226.2 157.2 26.0	2 0 116	8 0 711 H 11 75 20 55 85 41 36 93 83 05 10 61 62 37 23 37	R .76 .38 .8 .27 .34 .26 .25 .105 .35 .123 .5 .119 .81 .51 .24	51 EFF 73 32 27 28 29 99 29 108 112 45 45 22	3	0 0 5 55 55 8 H 8 8 6 0 0 0 0 0 0 0 0 0 0 0 0 0 0 0 0 0	B I 22	110 9 21 21 8BB 333 6 225 232 225 113 66 7 12 13 14 15 14 14 10 10 10 10 10 10 10 10 10 10	\$0 35 57 62 59 24 15 102 62 160 3 141 117 50	0 0 45	10 10 10 10 10 10 10 10 10 10 10 10 10 1	K 0 0 0 0 0 0 0 0 0 0 0 0 0 0 0	
vas alaker chers tracks and tracks and tracks and tracks are seen and tracks	310 234 176 270 270 W L 4 5 4 3 0 0 0 7 4 2 5 2 2 2 0 3 3 7 15 2 3 3 3 10 0 0 0 0 0 0 7 4 2 5 2 2 2 2 2 0 3 13 10 12 16 12 9 12 9 12 9 12 9 12 9 12 9 12 9 12 9	16 23 162 162 162 9.66 4.25 5.27 3.94 4.33 5.10 10.89 5.56 3.90 4.86 8.44 4.45 7.02	58 77 17 5615 61 15 61 11 70 66 8 8 8 31 67 33 4 34 34 32	8 14 1 748 14 0 0 0 0 0 0 8 4 28 33 0 33	18 18 3 1516 CG SI 0 0 0 0 0 0 0 0 0 0 0 0 0 0 0 0 0 0	H SV 0 0 0 0 0 0 0 0 0 0 0 0 0 0 0 0 0 0	49 68.0 72.0 13.2 61.2 87.2 42.1 20.2 160.1 200.0 5.1 226.2 151.1	2 0 116 1 1 1 2 2 1 1 1 1 1 1 1 1 1 1 1 1 1	8 0 711 H 11 75 20 55 85 41 36 93 83 05 10 61 68	76 38 8 27 34 26 25 105 35 123 5 119 81	51 EF 73 32 27 33 22 29 99 108 112 80 45	R HI 33 11 4 1 1 1 1 1 1 1 1 1 1 1 1 1 1 1 1	0 0 0 5 55 55 55 55 55 55 55 55 55 55 55	B 103	110 9 21 21 333 6 225 233 225 113 67 232 444 1 51 45 30 30	\$0 35 57 6 52 59 24 15 102 62 160 3 141 117 50	0 0 45	1 10 10 10 10 10 10 10 10 10 10 10 10 10	K 0 0 0 0 0 0 0 0 0 0 0 0 0 0 0 0 0 0 0	

					2001	TWI	IS S1	TATI!	STICS	;								
Batting: (4th in A.L.)						S. J.		-0.05		d18.		20015		50.11		ikiro	300	
PLAYER	AVG	G	AB	R	H	2B	3B	HR	RBI	SH	SF	HB	BB	SO	SB	CS	E	OBF
Allen	.263	57	175	20	46	13	2	4	20	0	1	0	19	37	1	2	2	.333
Barnes	.048	7	21	1	1	0	0	0	0	0	0	1	1	3	0	0	2	.130
Blake	.318	10 69	22	1	7	1	0	0	2	0	0	0	3	8	1	0	1	.400
Buchanan	.274	69	197	28	54	12	0	10	32	0	1	2	19	58	1	1	2	.342
Cuddyer	222	8	18	1	4	2	0	0	1	0	0	0	2	6	1	0	1	.300
Guzman	.302	118	493	80	149	28	14	10	51	8	0	5	21	78	25	8	21	.337
łocking	.251	112	327	34	82	16	2	3	25	4	1	2	29	67	6	1	5	.315
lunter	.261	148	564	82	147	32	5	27	92	1	1	8	29	125	9	6	4	.306
ones	.276	149	475	57	131	25	0	14	49	2	0	3	39	92	12	9	5	.335
ielty	.250	37	104	8	26	8	0	2	14	0	5	1	8	25	3	0	3	.297
loskie	.276	153	562	100	155	37	2	26	103	0	7	12	68	118	27	6	15	.362
awton	.293	103	376	71	110	25	0	10	51	0	2	3	63	46	19	6	4	.396
eCrov	.425	15	40	6	17	5	0	3	12	0	1	1	0	8	0	1	0	.429
Maxwell	.191	39	68	4	13	4	0	1	10	1	0	0	9	23	2	0	2	.286
McCracken	.219	24	64	7	14	2	2	0	3	1	0	0	5	13	0	1	0	.275
Mientkiewicz	.306	151	543	77	166	39	1	15	74	0	7	9	67	92	2	6	4	.387
Mohr	.235	20	51	- 6	12	2	0	0	4	0	1	0	5	17	1	1	0	.298
)rtiz	.234	89	303	46	71	17	1	18	48	1	2	1	40	68	1	0	0	.324
Pierzynski	.289	114	381	51	110	33	2	7	55	1	3	4	16	57	1	7	10	.322
rince	219	64	196	19	43	4	1	7	23	0	1	6	12	39	3	1	0	.284
Rivas	.266	153	563	70	150	21	6	7	47	5	5	6	40	99	31	11	15	.319
Pitchers	.353	19	17	2	6	2	0	0	1	1	0	0	0	4	0	0	1	.353
TOTALS	.272	162	5560	771	1514	328	38	164	717	25	38	64	495	1083	146	67	96	.337

		TWINS PO	ISTSEASON CLINCHING DATES
YEAR	GAME	DATE	DETAILS
1965	157	September 26	Twins defeated Washington 2-1 at Washington
1969	153	September 22	Twins defeated Kansas City 4-3 at Kansas City
1970	154	September 22	Twins defeated Oakland 5-3 at Oakland
1987	157	September 28	Twins defeated Texas 5-3 at Texas
1991	155	September 29	Twins lost 2-1 at Toronto while Chicago lost 2-1 to Seattle
2002	150	September 15	Twins won 5-0 at Cleveland while Chicago lost 8-4 to New York
2003	157	September 23	Twins won 4-1 vs. Cleveland while Chicago and Kansas City lost
2004	150	September 20	Twins defeated Chicago 8-2 at Chicago
2006	162	September 25	Twins defeated Kansas City 3-2 to clinch a playoff spot, eventually Division title on 10/1
2009	163	October 6	Twins defeated Detroit 6-5 in 12 innings in Central Division Tiebreaker game
2010	151	September 21	Twins defeat Cleveland 6-4, 91st win of season, Gardenhire's 800th career wir

Pitching: (7th in <i>l</i>				100		288			257773		1000111	20 m. /	min			-5.3		-83	Sec.
PLAYER	W	8	L ERA		GS	CG	SH	SV	IP.	H	R	ER	HR	HB	BB	SO	WP	BK	BAA
Balfour	0		0 13.50) 2	0	. 0	0	0	2.2	3	4	4	2	0	3	2	0	0	.333
Carrasco	4		3 4.64	56	0	0	0	1	73.2	77	40	38	8	0	30	70	. 7	1	.277
Cressend	3		2 3.67	44	0	0	0	0	56.1	50	24	23	6	1	16	40	2	0	237
Duvall	0		0 7.71		0	0	0	0	4.2	7	4	4	1	0	2	4	1	0	.368
Fiore	0		1 5.68		0	. 0	0	0	6.1	5	4	4	0	0	2	5	0	0	.208
Guardado	7		1 3.51		0	0	0	12	66.2	47	27	26	5	1	23	67	4	0	
Hawkins			5 5.96	62	0	. 0	0	28	51.1	59	34	34	3	1	39	36	7	0	.291
lohnson	1		2 8.28	3 7	4	. 0	0	0	25.0	32	25	23	6	5	13	17	1	0	.323
ones			0 3.26		0	. 0	0	2	19.1	27	8	7	3	0	7	15	0	0	.333
ohse	4		7 5.68	19	16	. 0	0	0	90.1	102	60	57	16	8	29	64	5	0	.284
Mays	17	1	3 3.16		34	4	2	0	233.2	205	87	82	. 25	5	64	123	. 11	0	.235
Miller	1		4 4.81	45	0	0	0	0	48.2	54	30	26	5	1	20	30	1	0	.283
Milton	15		7 4.32	35	34	2	1	0	220.2	222	109	106	35	5	61	157	2	0	.257
Radke	15	1	1 3.94	33	33	6	2	0	226.0	235	105	99	24	10	26	137	4	1	.271
Redman	2		4 4.22	9	9	0	0	0	49.0	57	26	23	6	0	19	29	6	0	
Reed	4		6 5.19	12	12	0	0	0	67.2	92	45	39	12	4	14	43	1	0	.325
Rincon	0		0 6.35	4	0	- 0	. 0	0	5.2	7	5	4	1	0	5	4	0	0	.318
Romero	1		4 6.23	14	11	0	0	0	65.0	71	48	45	10	1	24	39	1	0	
Santana	1		0 4.74		4	0	0	0	43.2	50	25	23	6	3	16	28	3	0	.292
Thomas	0		2 9.37	5	5	0	0	0	16.1	20	17	17	6	1	14	6	2	0	.303
Wells	8		5 5.11	65	0	0	0	2	68.2	72	39	39	12	10	18	49	0	0	.273
TOTALS	85	7	7 4.51	162	- 7	12	8	45	1441.1	1494	766	723	192	56	445	965	58	2	.268

omero antana	·····-	4 6.23 0 4.74	15	11 		0 0	65.0 43.2		48 25	45 23 17 39	10	1	24		8		0	.20
nomas		2 9.37	5	5		0 0	16.1		17	17	6	·····	14		6		0	.30
ells	8	5 5.11	65			0 2	68.2	20 72	17 39	30	12	10	18		9		0	.5
		7 4.51	162	U		8 45	1441.1		766	723	192	56	445	96			2	
TALS	85 /	1 4.51	162		12	8 45	1441.1	1494	766	123	192	56	445	96	5	58	2	.2
		3		380	300				300	8 170			335	508	osti.		231	ß
					2008	: TW	'INS S'	TATIST	ICS									
atting: (5th in A.L.)			0.00	W-1.	37700						No.		200	20,5	200		us,	
LAYER	AVG	G	AB	R	Н	2	В 3В	HR R	BI SH	SF	НВ	ВВ	SO	SB	CS		E	OE
ake	.200	9	20	2	4	9/5	1 0	0	1 0		0	2	7	0	(2	.27
uchanan	.252	44	135	19	34		5 1		15 0	0	2	6	33	2			0	20
anizaro	.214	38	112	19 14	24		8 1		11 1		·····	10	22				3	.28
ıddyer	.259	41	112	12	29		7 0		13 1	······	·····-	8	30				1	.31
ızman	.273	148	623	80	170	3	1 6		59 8	6		17	79	12	13	1	2	20
iziliali icking	.250	102	260	28	65		2 0		25 4			24	44	12			ć	.29
	.289	148		89	162	1 3	7 4		94 0				118	23			3	
inter			561			5	44			3		35					J	.33
ies	.300	149	577	96	173	3	/2		85 4	ь	2.	37	129	6			5	.3
elty	.291	112	289	49	84	1	4 3		46 C	2	5	52 72	66	4			0	.40
skie	.267	140	490	71	131	3			69 C	5	9		127	10	11		2	.3
mb	.100	7	10	0	1		0 0	0	0 0	0	0	0	38	0	(0	.1
croy	.260	63	181	19	47	1	1 1		27 C	2	0	13	38	0	2)	1	.3
entkiewicz	.261	143	467	60	122	2	9 1	10	64 C	7	6	74	69	1	2		5	.3
ohr	.269	120	383	55	103	1 2 2	3 2	12	45 2	0	1	31	86	6	3	3	2	.32
rris	.000	4	7	0	0		0 0	0	0 0	0	0	0	1	0	()	0	.0
iz	.272	125	412	52	112	3	2 1	20	75 C	8	3	43	87	1			1	.3
rzynski	.300	130	440	54	132	3	1 6	6	49 2	3	11	13	61	1)	3	3
100	.224	51	125	14	28		7 1	A	16 3		1	14	26				1	.3
stovich	.308	8	13	3	4		0 0		1 0				Δ				i	.3
		93	316	46		2						19)		·	.0.
vas	.256 .091	9.5		46	81			4	35 8 0 0		3	19	51	9			5	.30
an			11	3			0 0 2 0										0	.33
ars	.333		12	2	4			0	0 0	0	0	0		0	(0	.3
lentin	.500	4	4	0	2		0 0	0	0 0	0	0	0	0	0			0	.50
tchers	.227	161	22	. 0	5		0 0	0	1 1	. 0	0	1	6	. 0	(8	.26
TALS	.272	161	5582	768	1518	34	8 36	167 7	31 34	52	56	472	1089	79	62	7	4	.3:
tching: (6th in A.L.)																		
AYER	W	L ERA	G	GS	CG S	H SV	IP	н	R	ER	HR	НВ	ВВ		0 V	VP B	K	BA
essend	0	1 5.91	23	0		0 0	32.0	40	25	21	6	1	19	2			0	.30
re	0 10	3 3.16	18			0 0	91.0		32	33	10		43		5		0	.22
derick	0	0 10.03	48 8	2	0	0 0	11.2		13	32 13	10		10	5	5	5	0	.2
ardado		3 2.93	68			0 45	67.2	53	22	22			18		0		0	.2
		0 2.13		0					23	19		1			3		0	.2
wkins	b	3 3.27	65	0		0 0	80.1 55.0	63 59	23	20	5		15	2	3			.2
kson	Z		58						20		5	4	13 33		j		0	
ney	2	7 4.64	14	12	0	0 0	66.0		39	34	13	1.	33	4		5	0	.2
150	13	8 4.23	32	31	. 1	1 0	180.2		92 60	85	26	9	70	12			0	.2
ys .	4	8 5.38	17	17	1	1 0	95.1	113	60	57	14	2	25	3	8		0	.2
ler		0 4.50	5	0	0	0 0	4.0		2	2	0	0	2		3	0	0	.2
ton	13	9 4.84	17 5 29	29	2	1 0	171.0		96	57 2 92	24	3	30	12	1	4	0	2
dke	9	5 4.72	21	21	2	1 0	118.1	124	64	62	24 12	7	20	6	2	0	0	2
ed	15	7 3.78	33	32	2	1 0	188.0		89	79	32	6	26	12	1	1	1	2
icon	0	2 6.28	10	3	0	0 0	28.2		23	20	5		9	2		2	0	.3
con Iriguez		1 14.73	4	3		0 0	3.2	8	6	6			4	A	i		0	.3
niguez		2 1.89	81	0		0 1	81.0	62	17				36	7	ć		0	.4
mero	9										3	4			0		Ü	.2.
ntana	8	6 2.99	27 5	14		0 1	108.1	84	41	36	/		49	13	/	15	۷	.2
mbley	0	1 15.75	5	0	0	U 0	4.0	10	1	7	2	0	1		3	U	0	.4
ells	2	1 5.90	48	0		0 0	58.0		41	38	8	1	16		0		0	.32
TALS	94 6	7 4.12	161	ALC: U.S.	- 8	9 47	1444.2	1454	712	662	184	45	439	102	0	62	3	.26

PITCHER	DATE	OPPONENT	OPPOSING PITCHER	RESULT
Vic Albury	7-12-75	at New York-AL	Pat Dobson	Strikeout
Bill Campbell	7-12-75	at New York-AL	Pat Dobson	Strikeout
Ray Fontenot	8-24-86	Toronto	Tom Henke	Strikeout
Allan Anderson#	6-13-89	Seattle	Jerry Reed	Strikeout
Matt Garza	7-6-07	at Chicago-AL	Gavin Floyd	Strikeout, Groundout, Sac-Bunt
Bobby Korecky	5-19-08	Texas	Frank Francisco	Single
Kevin Correia#	8-2-13	Houston	Dallas Keuchel	Sacrifice Bunt

				5	003 <u>T</u> Y	WINS S	TATIST	TCS _								
atting: (3rd in A.L.)			3.5	1788	100									AU.		
AYER	AVG	G	AB	R	H	2B 3B		RBI SH		HB	BB	SO	SB	CS	E	
wen	.100	7	10	0	1	0 0	0	1 0		0	0	4	0	0	1	
ddyer	.245	34 30	102	14	25 24	1 3	4	8 0	0	0	12	19 9	1	1	1	
rd	.329	30	73	16	24	. 7 1	3	15 1	0	1	8		2	0	3	
mez	.251	53	175	14	44	9 3		15 2	1	0		13	2	1	3	
ızman	.268	141	534	. 78	143	15 14	3	53 12	4	5	30	79	. 18	9	11	
cking	.239	69 154	188	83	45 145	10 2	3	22 3 102 0	3	0	15 50	37	0		3	
inter			581			31 4			ļ <u>þ</u>	5		106	. 6		4	
ies	.304	136	517 238	76 40	157 60	33 1 13 0	16 9	69 1 32 0	5	4	21 42	105 56	13		5	
elty	.252	75 131		76	137	13 0				3	77	113	b	٠٠٠٠٠٠٠ إ	4.	
skie	.292		469		99	29 2 19 0	14	69 C) 9	/	25	82	11	5	9	
croy entkiewicz		106	345 487	39 67	146	19 0 38 1	1/	65 2	ļ	4	74	82 55			3	
	.250	111	348	50	87		11	36 2	0		33		4	1	4.	
hr		40	106		24		10 4	16 C	0	1		106 30	3	4	b	
rneau		137	487	63	152	35 3	11	74 2	5	16	9 24	30 55	3			
erzynski ieto	.091	137	11	1	132	0 0	11	0 0		13	24	4		1	0	
	.200		11	5		2 0		5 2	0			4		0		
nce stovich	.283	19 20	40 53	10	15			4 0		4	10	12				
/as	.259	134	475	69	123	16 9		43 8		·····	30	65	17		10	
	.393	27	61	13	24	7 0		13 0	3		6	12	1/		10	
an ars	.246	23	65		16		5	11 0				15				
ewart	.322	65	270	43	87	22 0	6	38 2			25	36				
tchers	.200	162	20	1	4	0 0	0	0 5	0	4	2	7	3	0	13	
ITALS	.200	162	5655			318 45		755 42			512	1027	94	44	74	
4-1-1 /741-1 A 1																
	W	L ERA	G	GS CG	SH S			R	ER	HR	НВ	ВВ	SO	WF	э вк	
AYER Idwin		L ERA 1 5.40	G	GS CE		1 15.0	21	10	9	HR 6	HB	BB 4	7	WP C		20
AYER Idwin	W 0				0	1 15.0 0 26.0	21 23						SO 7 30		0	
AYER Idwin Ifour tters	W 0	1 5.40 0 4.15 0 0.00	10 17 5	0 (0	1 15.0 0 26.0 0 6.0	21 23 2	10 12 0	9 12 0	6 4	0	4	7 30 1	() 0) 0	
AYER Idwin Ifour tters ore	W 0	1 5.40 0 4.15 0 0.00 1 5.50	10 17 5 21	0 (1 () 0) 0) 0	1 15.0 0 26.0 0 6.0 0 36.0	21 23 2 32	10 12 0 25	9 12 0 22	6 4	0	4 14 1 21	7 30 1 23	0	0 0	
AYER Idwin Ifour tters ore ardado	W 0	1 5.40 0 4.15 0 0.00 1 5.50 5 2.89	10 17 5 21 66	0 (1 (0 (0 0 0 0 0 0 0 0 0 0 4	1 15.0 0 26.0 0 6.0 0 36.0 1 65.1	21 23 2 32 50	10 12 0 25 22	9 12 0 22 21	6 4	0 0 1	4 14 1 21 14	7 30 1 23 60	0	0 0 0 0 0 0 0 0 0	
AYER Idwin Ifour tters re ardado wkins	W 0	1 5.40 0 4.15 0 0.00 1 5.50 5 2.89 3 1.86	10 17 5 21 66 74	0 (1 (0 (0 (0 (0 0 0 0 0 0 0 0 0 0 0 4	1 15.0 0 26.0 0 6.0 0 36.0 1 65.1 2 77.1	21 23 2 32 50 69	10 12 0 25 22 20	9 12 0 22	6 4	0 0 1	4 14 1 21	7 30 1 23 60 75	0) 0) 0) 0 3 0 5 0	
itching: (7th in A.L. AYER aldwin alfour tters are ardado awkins hnson	W 0 1 0 1 3 9	1 5.40 0 4.15 0 0.00 1 5.50 5 2.89 3 1.86 1 47.25	10 17 5 21 66 74	0 (1 (0 (0 (0 (0 (0 (0 0 0 0 0 0 0 0 0 0 4 0 0	1 15.0 0 26.0 0 6.0 0 36.0 1 65.1 2 77.1 0 1.1	21 23 2 32 32 50 69	10 12 0 25 22 20 8	9 12 0 22 21 16 7	6 4 0 5 7 4	0 0 1	4 14 1 21 14 15	7 30 1 23 60 75	0 0 3 5	0 0 0 0 0 0 8 0 6 0 6 0	
AYER Idwin Ifour tters re ardado wkins nnson	W 0 1 1 0 1 1 3 3 9 0 1 1 4 1	1 5.40 0 4.15 0 0.00 1 5.50 5 2.89 3 1.86 1 47.25 1 4.61	10 17 5 21 66 74 2	0 (1 (0 (0 (0 (0 (33) 2	0 0 0 0 0 0 0 0 0 0 0 0 0 0 0 0 0 0 0	1 15.0 0 26.0 0 6.0 0 36.0 1 65.1 2 77.1 0 1.1 0 201.0	21 23 2 32 50 69 8 211	10 12 0 25 22 20 8 107	9 12 0 22 21 16 7	6 4 0 5 7 4 1 28	0 0 1 3 0	4 14 1 21 14 15 1 45	7 30 1 23 60 75 0	0 0 0 3 3 1	0 0 0 0 3 0 5 0 1 0	
AYER Ildwin Ifour tters ore ardado wkins nson hse	W 0 1 1 0 1 1 3 3 9 0 1 1 4 1	1 5.40 0 4.15 0 0.00 1 5.50 5 2.89 3 1.86 1 47.25 1 4.61 8 6.30	10 17 5 21 66 74 2 33 31	0 (1 (0 (0 (0 (0 (33 2 21 (0 0 0 0 0 0 0 0 0 0 0 0 0 0 0 0 0 0 0	1 15.0 0 26.0 0 6.0 0 36.0 1 65.1 2 77.1 0 1.1 0 201.0 0 130.0	21 23 2 32 50 69 8 211	10 12 0 25 22 20 8 107	9 12 0 22 21 16 7 103 91	6 4 0 5 7 4	0 0 1 3 0	4 14 1 21 14 15 1 45 39	7 30 1 23 60 75	0 0 3 3 1 10	0 0 0 0 0 0 8 0 6 0 6 0 1 0 0 1	
AYER Idwin Ifour Iters Ide Section Sec	W 0 1 1 0 1 1 3 3 9 0 1 1 4 1	1 5.40 0 4.15 0 0.00 1 5.50 5 2.89 3 1.86 1 47.25 1 4.61 8 6.30 0 2.65	10 17 5 21 66 74 2 33 31 31	0 (1 (0 (0 (0 (0 (33 2 21 (3 (0 0 0 0 0 0 0 0 0 0 0 0 0 0 0 0 0 0 0	1 15.0 0 26.0 0 6.0 0 36.0 1 65.1 2 77.1 0 1.1 0 201.0 0 130.0 0 17.0	21 23 2 32 50 69 8 211 159	10 12 0 25 22 20 8 107 92	9 12 0 22 21 16 7 103 91	6 4 0 5 7 4 1 28	0 0 1 3 0	4 14 1 21 14 15 1 45 39	7 30 1 23 60 75 0 130 50	0 0 3 3 1 10	0 0 0 0 0 0 8 0 5 0 6 0 1 0 0 1 3 0	
AYER Idwin Ifour Iters re arraddo wkins inson isse Sise	W 0 1 1 0 1 1 3 3 9 0 1 1 4 1	1 5.40 0 4.15 0 0.00 1 5.50 5 2.89 3 1.86 1 47.25 1 4.61 8 6.30 0 2.65 0 7.82	10 17 5 21 66 74 2 33 31 31	0 (1 (0 (0 (0 (0 (0 (33 2 21 (3 (0 (0 0 0 0 0 0 0 0 0 0 0 0 0 0 0 0 0 0 0	1 15.0 0 26.0 0 6.0 0 36.0 1 65.1 2 77.1 0 1.1 0 201.0 0 130.0 0 17.0 1 12.2	21 23 2 32 50 69 8 211 159 15	10 12 0 25 22 20 8 107 92 5	9 12 0 22 21 16 7 103 91	6 4 4 0 5 7 7 4 1 28 21 2 4	0 0 1 3 0	4 14 1 21 14 15 1 45 39 1 2	7 30 1 23 60 75 0 130 50 7	0 0 3 3 1 10	0 0 0 0 0 0 8 0 5 0 1 0 0 1 1 0 0 0	
AYER Idwin Itour Iters re ardado wkins nnson inse yys Iton kamura	W 0 1 1 0 1 1 3 3 9 0 1 1 4 1	1 5.40 0 4.15 0 0.00 1 5.50 5 2.89 3 1.86 1 47.25 1 4.61 0 2.65 0 7.82 1 5.79	10 17 5 21 66 74 2 33 31 31	0 (1 (0 (0 (0 (0 (33 2 21 (3 (0 0 0 0 0 0 0 0 0 0 0 0 0 0 0 0 0 0 0	1 15.0 0 26.0 0 6.0 0 36.0 1 65.1 2 77.1 0 1.1 0 201.0 0 130.0 0 17.0 1 12.2	21 23 2 32 50 69 8 211 159 15	10 12 0 25 22 20 8 107 92 5	9 12 0 22 21 16 7 103 91	6 4 4 0 0 5 7 4 1 1 28 21 2 4 0 0	0 0 1 3 0	4 14 1 21 14 15 1 45 39 1 2	7 30 1 23 60 75 0 130 50 7 14	0 0 3 3 1 10	0 0 0 0 0 0 0 0 0 0 0 0 0 0 0 0 0 0 0	
AYER Idwin Ifour Iters re ardado wkins nson sse ys ton kamura	W 0 1 1 0 0 1 1 1 3 3 9 0 0 1 4 1 1 0 0 1 1 0 0 1 1 0 0 1 1 1 1	1 5.40 0 4.15 0 0.00 1 5.50 5 2.89 3 1.86 1 47.25 1 4.61 8 6.30 0 2.65 0 7.82 1 5.79 1 4.02	10 17 5 21 66 74 2 33 31 31 12 8	0 0 0 0 0 0 0 0 0 0 0 0 0 0 0 0 0 0 0	0 0 0 0 0 0 0 0 0 0 0 0 0 0 0 0 0 0 0	1 15.0 0 26.0 0 6.0 0 36.0 1 65.1 2 77.1 0 1.1 0 201.0 0 130.0 0 17.0 1 12.2 0 4.2 0 15.2	21 23 2 32 50 69 8 211 159 15 20 4	10 12 0 25 22 20 8 107 92 5 11	9 12 0 22 21 16 7 103 91 5 111 3	6 4 4 0 0 5 5 7 4 1 1 28 21 2 4 0 0 0	0 0 1 3 0	4 14 1 21 14 15 1 45 39 1 2 2	7 30 1 23 60 75 0 130 50 7 14 3	0 0 3 3 5 1 1 0 0	0 0 0 0 0 0 0 0 0 0 0 0 0 0 0 0 0 0 0	
AYER Idwin flour ters re ardado wkins nson sse ys ton kamura ssco ido dke	W 0 1 1 0 1 1 1 1 1 1 1 1 1 1 1 1 1 1 1	1 5.40 0 4.15 0 0.00 1 5.50 5 2.89 3 1.86 1 47.25 1 4.61 8 6.30 0 2.65 0 7.82 1 5.79 1 4.02	10 17 5 21 66 74 2 33 31 3 12 8 7	0 (0 (0 (0 (0 (0 (0 (0 (0 (0 (0 (0 (0 (0	0 0 0 0 0 0 0 0 0 0 0 0 0 0 0 0 0 0 0	1 15.0 0 26.0 0 60.0 0 36.0 1 65.1 2 77.1 0 1.1 0 2010 0 130.0 0 17.0 1 12.2 0 42.2 0 15.2 0 212.1	21 23 2 32 50 69 8 211 159 15 20 4 15	10. 12 0 25 22. 20 8 107 92 5 11 3 9	9 12 0 22 21 16 7 103 91 5 11 3 7	6 4 0 0 5 7 7 4 1 28 21 2 2 4 0 0 0 32	0 0 1 3 0	4 14 1 21 14 15 1 45 39 1 2 5 3 3 28	7 30 1 23 60 75 0 130 50 7 14 3 6	0 0 3 3 1 10	0 0 0 0 0 0 0 0 0 0 0 0 0 0 0 0 0 0 0	
AYER Idwin Ifour Iters re ardado Wikins INSON IN	W 0 1 1 0 1 1 1 1 1 1 1 1 1 1 1 1 1 1 1	1 5.40 0 4.15 0 0.00 1 5.50 5 2.89 3 1.86 1 47.25 1 4.61 0 2.65 0 7.82 1 5.79 1 4.02 0 4.49 2 5.07	10 17 5 21 66 74 2 33 31 3 12 8 7 7 3 3 3	0 (0 0 0 0 0 0 0 0 0 0 0 0 0 0 0 0 0 0	0 0 0 0 0 0 0 0 0 0 0 0 0 0 0 0 0 0 0	1 15.0 0 26.0 0 6.0 0 36.0 1 65.1 2 77.1 0 11.0 0 201.0 0 17.0 1 12.2 0 4.2 0 15.2 0 212.1 0 135.0	21 23 22 32 50 69 8 211 159 20 4 4 15 242	10 12 0 25 22 20 8 107 92 5 11 3 3	9 12 0 22 21 16 7 103 91 5 11 13 3 7	6 4 4 0 0 5 7 7 4 1 28 21 2 2 4 0 0 0 32 21	0 0 1 3 0	4 14 1 21 14 15 1 45 39 1 2 5 3 3 2 2	7 30 1 23 60 75 0 130 50 7 14 3 6 120	0 0 3 3 5 1 1 0 0	0 0 0 0 0 0 0 0 0 0 0 0 0 0 0 0 0 0 0	
AYER Idwin Iffour Iters Iters Ire Ire Ire Ire Ire Ire Ire Ire Ire Ire	W 0 1 1 0 1 1 1 1 1 1 1 1 1 1 1 1 1 1 1	1 5.40 0 4.15 0 0.00 1 5.50 5 2.89 3 1.86 1 4.61 8 6.30 0 2.65 0 2.65 1 4.02 1 5.70 0 4.49 1 5.70 1 4.02 0 4.49 2 5.07 6 3.68	10 17 5 21 66 74 2 2 33 31 3 12 8 7 7 3 3 3	0 0 0 0 0 0 0 0 0 0 0 0 0 0 0 0 0 0 0	0 0 0 0 0 0 0 0 0 0 0 0 0 0 0 0 0 0 0	1 15.0 0 26.0 0 6.0 0 36.0 1 65.1 2 77.1 0 201.0 0 130.0 0 17.0 1 12.2 0 4.2 0 15.2 0 212.1 0 212.1 0 385.2	21 23 22 32 50 69 8 211 159 20 4 4 15 242	10 12 0 25 22 20 8 107 92 5 11 3 9	9 12 0 22 21 16 7 103 91 5 11 3 3 106 35	6 4 4 0 0 5 7 7 4 1 1 228 21 2 2 0 0 32 21 5	0 0 1 3 0	4 14 1 21 14 15 1 45 39 2 5 3 3 2 8	7 30 1 23 60 75 0 130 50 7 14 3 6 120 71 63	0 0 3 3 5 1 1 0 0	0 0 0 0 0 0 0 0 0 0 0 0 0 0 0 0 0 0 0	
AVER Idovin Infor Infor Infor Iters Ire Ire Ire Ire Ire Ire Ire Ire Ire Ire	W 0 1 1 1 1 1 1 1 1 1 1 1 1 1 1 1 1 1 1	1 5.40 0 4.15 0 0.00 1 5.50 5 2.89 3 1.86 1 4.61 1 4.61 1 8 6.30 0 2.65 0 2.65 0 7.82 1 4.02 0 4.49 2 5.50 0 4.49 2 5.50 6 6 3.68 8 4.57	10 17 5 21 66 74 2 33 31 12 8 7 33 27 58	0 (0 (1 (1 (1 (1 (1 (1 (1 (1 (1 (1 (1 (1 (1	0 0 0 0 0 0 0 0 0 0 0 0 0 0 0 0 0 0 0	1 15.0 0 26.0 0 6.0 0 36.0 1 65.1 2 77.1 0 11.0 0 201.0 0 17.0 1 12.2 0 42.2 0 15.2 0 212.1 0 35.0 0 19.0 0 30.0 0 17.0 1 19.0 0 4.2 0 15.2 0 19.0 0 19.0	21 23 22 32 50 69 8 211 159 20 4 15 242 155 242 242	10 12 0 25 22 20 8 107 92 11 3 9 111 80 38 108	9 12 0 22 21 166 7 103 91 5 11 3 7 106 35 99	6 4 4 0 0 5 7 7 4 1 28 21 2 2 4 0 0 0 32 21	0 0 1 3 0 0 5 4 0 1 1 0 5 4 1 0 5 4 1 1 0 4 1 1 1 1 1 1 1 1 1 1 1 1 1 1 1	4 14 1 121 14 15 15 39 1 2 5 3 3 2 8 29 38	7 30 1 23 60 75 0 130 50 7 14 3 6 120 71 63	0 0 3 3 1 10 0 0 0	0 0 0 0 0 0 0 0 0 0 0 0 0 0 0 0 0 0 0	
AYER Iddwin iliaur iliaur itters rer inson inson inson itse itse itse itse itse itse itse itse	W 0 1 1 1 1 1 1 1 1 1 1 1 1 1 1 1 1 1 1	1 5.40 0 4.15 0 1.55 1 5.50 5 2.89 3 1.86 1 47.25 1 4.61 8 6.30 0 2.65 0 7.82 1 5.79 1 5.79 1 4.02 0 4.49 2 5.07 6 3.68 8 4.57 0 5.00	10 17 5 21 66 74 2 33 31 3 12 8 7 33 32 27 58 33 37	0 (0 (0 (0 (0 (0 (0 (0 (0 (0 (0 (0 (0 (0	0 0 0 0 0 0 0 0 0 0 0 0 0 0 0 0 0 0 0	1 15.0 0 26.0 0 6.0 0 36.0 0 36.0 1 65.1 2 77.1 0 201.0 0 130.0 0 15.2 0 4.2 0 4.2 0 15.2 0 20.0 0 30.0 0 15.0 0 5.0 0	21 23 22 32 50 69 8 21 11 159 20 4 4 15 242 155 74 242	10 12 0 25 22 20 8 107 19 9 5 11 3 80 38 108 38	99 12 22 21 16 6 103 91 5 11 3 7 106 76 76 35 99	6 4 0 5 7 4 1 28 21 2 2 4 0 0 32 1 5 2 7 2 7 2 7 2 7 2 7 2 7 7 2 7 7 7 7 7	0 1 3 3 0 1 0 5 4 0 0 5 1 1 1 1 0 5 5 5 4 1 1 6 6 5 5 5 7 7 8 8 8 8 8 8 8 8 8 8 8 8 8 8 8	4 14 1 121 14 15 15 39 1 2 5 3 3 2 8 29 38	7 30 1 23 60 75 130 50 7 14 3 6 120 71 63 116	0 0 3 3 1 10 0 0 0 0	0 0 0 0 0 0 0 0 0 0 0 0 0 0 0 0 0 0 0	
AYER Iddwin Infor Infor Iters	W 0 1 1 1 1 1 1 1 1 1 1 1 1 1 1 1 1 1 1	1 5.40 0 4.15 0 0.00 1 5.50 5 2.89 3 1.86 1 47.25 1 4.61 8 6.30 0 7.82 1 5.79 1 4.02 0 7.82 1 5.79 1 4.02 0 3.68 8 4.57 6 3.68 8 4.57 6 3.68 8 4.57	10 17 5 66 74 2 2 33 31 3 12 8 8 7 7 3 3 3 12 8 7 7 8 7 7 8 7 7 8 7 8 7 8 8 7 8 8 7 8 7 8 8 7 8 8 8 7 8 8 8 8 7 8 8 8 8 8 7 8	0 0 0 0 0 0 0 0 0 0 0 0 0 0 0 0 0 0 0	0 0 0 0 0 0 0 0 0 0 0 0 0 0 0 0 0 0 0	1 15.0 26.0 0 26.0 0 6.0	21 23 32 32 50 69 8 8 211 159 15 20 4 15 24 24 24 227 74 227	10 12 0 25 25 22 20 8 8 107 92 5 11 3 9 111 3 9 9 108 38 38	9 12 0 22 21 16 7 103 91 5 11 13 7 76 76 39 99 35 55 54	6 4 4 0 0 5 7 7 4 1 1 228 21 2 2 0 0 32 21 5	0 0 1 3 0 0 1 0 5 4 0 1 1 0 5 5 4 0 1 1 0 5 5 4 1 1 0 6 5 5 5 5 6 7 7 8 7 8 7 8 7 8 7 8 8 7 8 7 8 8 8 8	4 14 11 21 14 15 39 1 1 2 5 39 2 5 39 2 5 2 2 3 2 4 5 3 3 4 5 5 4 5 5 4 5 5 7 8 7 8 8 9 8 9 9 9 9 8 9 9 9 9 9 9 9 9	7 30 1 23 60 75 0 130 50 7 4 4 3 6 120 71 63 64 120 71 63 64 65 60 75 75 75 75 75 75 75 75 75 75 75 75 75	0 0 0 3 1 10 3 0 0 0 0 0	0 0 0 0 0 0 0 0 0 0 0 0 0 0 0 0 0 0 0	
AYER Iddwin Iliaur Iters Ive Ive In Ive Ive Ive Ive Ive Ive Ive Ive Ive Ive	W 0 1 1 1 1 1 1 1 1 1 1 1 1 1 1 1 1 1 1	1 5.40 0 4.15 0 1.55 1 5.50 5 2.89 3 1.86 1 47.25 1 4.61 8 6.30 0 2.65 0 7.82 1 5.79 1 5.79 1 4.02 0 4.49 2 5.07 6 3.68 8 4.57 0 5.00	10 17 5 21 66 74 2 33 31 3 12 8 7 33 32 27 58 33 37	0 (0 (0 (0 (0 (0 (0 (0 (0 (0 (0 (0 (0 (0	0 0 0 0 0 0 0 0 0 0 0 0 0 0 0 0 0 0 0	1 15.0 0 26.0 0 6.0 0 36.0 0 36.0 1 65.1 2 77.1 0 201.0 0 130.0 0 15.2 0 4.2 0 4.2 0 15.2 0 20.0 0 30.0 0 15.0 0 5.0 0	21 23 22 32 50 69 8 21 11 159 20 4 4 15 242 155 74 242	10 12 0 25 22 20 8 107 19 9 5 11 3 80 38 108 38	99 12 22 21 16 6 103 91 5 11 3 7 106 76 76 35 99	6 4 0 5 7 4 1 28 21 2 2 4 0 0 32 1 5 2 7 2 7 2 7 2 7 2 7 2 7 7 2 7 7 7 7 7	0 1 3 3 0 1 0 5 4 0 0 5 1 1 1 1 0 5 5 5 4 1 1 6 6 5 5 5 7 7 8 8 8 8 8 8 8 8 8 8 8 8 8 8 8	4 14 1 121 14 15 15 39 1 2 5 3 3 2 8 29 38	7 30 1 23 60 75 130 50 7 14 3 6 120 71 63 116	0 0 3 3 1 10 0 0 0 0	0 0 0 0 0 0 0 0 0 0 0 0 0 0 0 0 0 0 0	

					2004	TWI	IS S'	TATI	STIC	5								
Batting: (11th in A.L.)	180		80			25	W.,	400			Yass	: Y 0	100 m	9	1		Shad
PLAYER	AVG	G	AB	R	H	2B	3B	HR	RBI	SH	SF	НВ	BB	SO	SB	CS	E	OB
Bartlett	.083	8	12	2	1	0	0	0	- 1	- 1	0	0	1	- 1	2	- 0	2	.15
Blanco	.206	114	315	36	65	19	1	10	37	11	3	3	21	56	0	3	7	.26
Borders	.286	19	42	3	12	4	0	0	5	1	0	1	0	10	2	0	3	.30
Bowen	.111	17	27	1	3	0	0	1	2	1	0	0	4	10	0	0	1	.22
Cuddyer	.263	115	339	49	89	22	1	12	45	2	1	3	37	74	5	5	10	.33
ord	.299	154	569	89	170	31	4	15	72	2	7	13	67	75	20	2	4	.38
Guzman	.274	145	576	84	158	31	4	8	46	13	4	1	30	64	10	5	12	.30
lunter	.271	138	520	79	141	37	0	23	81	0	2	7	40	101	21	7	4	.33
ones	.254	151	555	69	141	22	1	24	80	2	1	10	40	117	13	10	2	.31
oskie	.251	118	422	68	106	24	2	25	71	0	5	12	49	103	9	3	11	.34
lubel	.300	23	60	10	18	2	0	2	7	0	1	0	6	9	1	1	0	.35
eCroy	.269	88	264	25	71	14	0	9	39	0	2	5	16		0	0	5	.32
lauer	.308	35	107	18	33	8	1	6	17	0	3	1	11	14	1	0	2	.36
lientkiewicz	.246	78	284	34	70	18	0	5	25	2	1	3	38	38	2	2	4	.34
lorneau	.271	74	280	39	76	17	0	19	58	0	2	2	28	54	0	0	3	.34
Ifferman	.256	77	172	22	44	14	2	2	22	1	0	0	29	31	1	1	3	.36
)jeda	.339	30	59	16	20	1	0	2	7	2	1	0	10	3	1	1	2	.42
rieto	.250	16	32	4	8	1	0	1	4	0	1	0	3	9	0	1	0	.30
unto	.253	38	91	17	23	0	0	2	12	0	0	0	12	19	6	0	1	.34
estovich	.255	29	47	9	12	3	0	2	6	0	0	0	4	10	0	0	0	.31
livas	.256	109	336	44	86	19	5	10	34	5	3	1	13	53	15	1	3	.28
yan	.239	36	71	9	17	2	1	0	7	0	0	0	4	16	1	1	1	.28
tewart	.304	92	378	46	115	17	2	11	47	1	3	1	47	44	6	3	3	.38
iffee	.273	17	44	7	12	4	0	2	8	0	0	1	3	3	0	0	1	.33
itchers	.143	162	21	0	3	0	0	0	2	2	0	0	0	8	0	0	17	.14
TOTALS	.266	162	5623	780	1494	310	24	191	735	46	40	64	513	982	116	46	101	.33



DID YOU Krow?

...that Rich Rollins, Zoilo Versalles, Tony Oliva, Don Mincher and Harmon Killebrew each homered in the 7th inning, June 9, 1966 vs. Kansas City. The five home runs in an inning is an American League record.

itching: (1st in A.L.)																		
LAYER	W	L ERA	G	GS	CG	SH	SV	IP.	H	R	ER	HR	HB	BB	SO	WP	BK	BA
alfour	4	1 4.35	36	0	0	0	0	39.1	35	19	19	4	2	21	42	3	0	.23
eimel rain	0	0 43.20	3	0	0	0	0	1.2	8	8	8	1	0	2	2	0	0	.61
rain	3	0 2.00	22	0	0	0	0	27.0	17	6	6	2	1	12	14	1	0	.17
urbin	0	1 7.36	4	1	0	0	0	7.1	12	6	6	0	0	6	6	1	0	.38
ıltz	3	3 5.04	55	0	0	0	1	50.0	50	28	28	5	1	23	37	3	0	.26
reisinger	2	5 6.18	12	9	0	0	0	51.0	68	40	35	12	2	15	36	1	0	.31
Jerrier	0	1 5.68	9	2	0	0	0	19.0	22	13	12	5	1	6	11	0	0	.29
hse	9	13 5.34	35	34	1	1	0	194.0	240	128	115	28	7	76	111	6	0	.30
ulholland	5	9 5.18	39	15	0	0	0	123.1	163	76	71	17	5	33	60	2	0	.32
athan	1	2 1.62	73	0	0	0	44	72.1	48	14	13	3	2	23	89	5	0	.18
ılido	0	0 8.74	6	0	0	0	0	11.1	16	13	11	2	1	4	9	0	0	.33
adke	11	8 3.48	34	34	- 1	1	0	219.2	229	92	85	23	6	26	143	2	0	.26
incon	11	6 2.63	77	0	0	0	2	82.0	52	27	24	5	2	32	106	2	0	.18
oa	2	3 4.50	48	0	0	0	0	70.0	84	38	35	9	5	24	47	1	0	29
omero	7	4 3.51	74	0	0	0	- 1	74.1	61	32	29	4	5	38	69	5	0	.22
intana	20	6 2.61	34	34	1	1	0	228.0	156	70	66	24	9	54	265	7	0	.19
lva	14	8 4.21	33	33	- 1	1	0	203.0	255	100	95	23	5	35	76	5	1	.31
nomas	0	0 16.88	3	0	0	0	0	2.2	7	5	5	0	0	1	0	1	0	.50

					2005	TWI	IS S	TATI	STIC	;								
Batting: (13th in A.L.						1				61.6	786		anony	3.0	0121	3		
PLAYER	AVG	G	AB	R	- H	2B	3B	HR	RBI	SH	SF	HB	BB	SO	SB	CS	E	OBI
Abernathy	.239	24	67	5	16	1	0	1	6	3	1	1	7	- 9	2	0	2	.310
Bartlett	.241	74	224	33	54	10	1	3	16	2	1	4	21	37	4	0	7	.31
Boone	.170	14	53	3	9	0	0	0	3	0	0	1	4	13	0	0	2	.24
Castro	.257	97	272	27	70	18	1	5	33	9	2	0	9	39	0	1	9	.279
Cuddyer	.263	126	422	55	111	25	3	12	42	1	3	3	41	93	3	4	15	.330
Ford	.264	147	522	70	138	30	4	7	53	2	5	16	45	85	13	6	6	.33
Heintz	.200	8	25	1	5	3	0	0	2	0	0	0	1	6	0	0	0	23
Hunter	.269	98	372	63	100	24	1	14	56	0	4	6	34	65	23	7	3	.33
lones	.249	142	523	74	130	22	4	23	73	2	4	5	51	120	13	4	4	.319
LeCroy	.260	101	304	33	79	5	0	17	50	0	1	4	41	85	0	0	3	.35
Mauer	.294 .000	131	489	61	144	26	2	9	55	0	3	1	61	64	13	1	5	.37
Miller	.000	5	12	0	0	0	0	0	0	0	0	0	0	2	0	0	0	.000
Morneau	.239	141	490	62	117	23	4	22	79	0	5	4	44	94	0	2	8	.304
Punto	.239	112	394	45	94	18	4	4	26	7	2	0	36	86	13	- 8	9	.30
Redmond	.311	45	148	17	46	9	0	1	26	2	0	3	6	14	0	0	0	.30 .35
Rivas	257	59	136	21	35	3	1	1	12	0	1	2	9	17	4	0	2	.31
Rodriguez	.269	79	175	21	47	10	2	2	20	6	3	1	18	23	2	2	3	.33
Rvan	.231	57	117	7	27	- 5	0	2	13	4	1	0	9	22	1	2	0	.33 .28
Stewart	.274	132	551	69	151	27	3	10	56	1	5	8	34	73	7	5	4	.32
liffee	.207	54	150	9	31	8	1	1	15	0	1	0	8	15	1	0	6	
lyner	.321	18	56	8	18	1	1	0	5	0	0	0	4	4	2	0	0	.24
Williams	.425	13	40	3	17	1	0	0	3	1	0	0	2	7	1	2	2	.45
TOTALS	.259	162	5564	688	1441	269	32	134	644	42	42	59	485	978	102	44	102	.32

Pitching: (5th in A.L.)																			
PLAYER	W	L	ERA	G	GS	CG	SH	SV	IP.	H	R	ER	HR	HB	BB	SO	WP	BK	BAA
Baker	3	3	3.35	10	9	0	0	0	53.2	48	21	20	5	0	14	32	0	0	.241
Bowyer	0	1	5.59	8	0	0	0	0	9.2	10	6	6	3	1	3	12	1	0	.270
Crain	12	5	2.71	75	0	0	0	1	79.2	61	28	24	6	5	29	25	2	0	.219
Gassner	1	0	5.87	2	2	0	0	0	7.2	9	7	5	1	0	1	2	0	0	.281
Guerrier	0	3	3.39	43	0	0	0	0	71.2	71	29	27	6	3	24	46	3	0	.259
Liriano	1	2	5.70	6	4	0	0	0	23.2	19	15	15	4	0	7	33	0	0	.221
Lohse	9	13	4.18	31	30	0	0	0	178.2	211	85	83	22	9	44	86	4	1	.299
Mays	6	10	5.65	31	26	1	1	0	156.0	203	109	98	23	3	41	59	4	0	.318
Mulholland	0	2	4.27	49	0	0	0	0	59.0	61	30	28	6	2	17	18	3	1	.276
Nathan	7	4	2.70	69	0	0	0	43	70.0	46	22	21	5	0	22	94	2	0	.183
Radke	9	12	4.04	31	31	3	1	0	200.2	214	98	90	33	7	23	117	2	0	.272
Rincon	6	6	2.45	75	0	0	0	0	77.0	63	26	21	2	3	30	84	5	1	.224
Romero	4	3	3.47	68	0	0	0	0	57.0	50	26	22	6	6	39	48	1	1	.235
Santana	16	7	2.87	33	33	3	2	- 0	231.2	180	77	74	22	1	45	238	8	0	.210
Silva	9	8	3.44	27	27	2	0	0	188.1	212	83	72	25	3	9	71	0	0	.290
TOTALS	83	79	3.71	162	162	9	8	44	1464.1	1458	662	604	169	43	348	965	35	4	.261

					5006	TWI	IS S1	ATI	STIC!	i								
Batting: (1st in A.L.)	E 15	3704	31100			Ole .	1748	357	100	18			IIE	100		800		1160
PLAYER	AVG	G	AB	R	H	2B	3B	HR	RBI	SH	SF	HB	BB	SO	SB	CS	E	OB
artlett	.309	99	333	44	103	18	2	2	32	1	5	11	22	46	10	5	13	.36
asilla	.250	9	4	1	1	0	0	0	0	0	0	0	2	1	0	0	0	.50
astillo	.296	142	584	84	173	22	6	3	49	9	2	1	56	58	25	11	6	.35
uddyer	.284	150	557	102	158	41	5	24	109	0	6	10	62	130	6	0	5	.36
ord	.226	104	234	40	53	6	1	4	18	1	0	4	16	43	9	1	2	.28
eintz	.000	2	1	0	0	0	0	0	0	0	0	0	0	0	0	0	0	.00
unter	.278	147	557	86	155	21	2	31	98	0	4	5	45	108	12	6	4	.33
ubel	.241	73	220	23	53	8	0	8	26	2	1	0	12	45	2	0	2	.27
lauer	.347	140	521	86	181	36	4	13	84	0	7	1	79	54	- 8	3	4	.42
lorneau	.321	157	592	97	190	37	1	34	130	0	11	5	53	93	3	3	8	.37
evin	.190	16	42	2	8	1	0	1	4	1	1	0	10	15	0	0	0	34
unto	.290	135	459	73	133	21	7	1	45	10	7	1	47	68	17	5	13	.35
abe	.286	24	49	8	14	1	0	3	7	0	0	0	2	11	0	1	2	.31
edmond	.341	47	179	20	61	13	0	0	23	1	2	4	4	18	0	0	0	36
odriguez	.235	59	115	- 11	27	4	0	2	6	2	1	0	14	16	0	0	2	.31
tewart	.293	44	174	21	51	5	1	2	21	0	1	1	14	19	3	1	1	.34
ffee	.244	20	45	4	11	1	0	2	6	0	0	0	4	8	0	1	2	.30
/ner		62	218	29	68	5	2	0	18	0	2	1	11	18	4	2	1	.34
/hite	.246	99	337	32	83	17	1	7	38	0	3	4	11	54	1	1	0	.27
itchers	.105	162	19	1	2	0	- 0	0	1	3	0	0	1	10	0	0	6	.15
OTALS	.287	162	5602	801	1608	275	34	143	754	31	55	50	490	872	101	42	84	.34

						50	06	TW	INS STA	ATIST	CS								
Pitching: (2nd in A.L.)			Jaja,	8.4	100	88		809											
PITCHER	W	1	ERA	G	GS	CG	SH	SV	IP	H	R	ER	HR	HB	BB	SO	WP	BK	BA
Baker	5	8	6.37	16	16	0	0	0	83.1	114	63	59	17	3	16	62	0	0	.32
Bonser	7	6	4.22	18	18	0	0	0	100.1	104	50	47	18	1	24	84	2	0	.26
rain	4	5	3.52	68	0	0	0	1	76.2	79	31	30	6	2	18	60	1	0	.26
yre	1	0	5.31	42	0	0	0	0	59.1	75	36	35	8	6	22	26	4	0	.30
arza	3	6	5.76	10	9	0	0	. 0	50.0	62	33	32	6	0	23	38	1	0	.30
luerrier	1	. 0	3.36	39	1	0	. 0	1	69.2	78	29	26	9	0	21	37	6	0	.28
iriano	12	3	2.16	28	16	0	0	1	121.0	89	31	29	9	1	32	144	9	1	.20
ohse	2	5	7.07	22	8	0	0	. 0	63.2	80	50	50	8	6	25	46	. 1	1	.30
lathan	7	0	1.58	64	0	0	0	36	68.1	38	. 12	12	3	1	16	95	3	0	.15
leshek	4	2	2.19	32	. 0	0	0	0	37.0	23	9	9	6	0	6	53	0	0	.17
erkins	0	0	1.59	4	0	0	0	0	5.2	3	1	1	0	0	0	6	0	0	.15
adke	12	9	4.32	28	28	0	0	0	162.1	197	87	78	24	1	32	83	2	0	.30
eyes	5	0	0.89	66	0	0	. 0	0	50.2	35	8	5	3	0	15	49	4	0	.19
incon	3	1	2.91	75	0	0	0	1	74.1	76	30	24	2	3	24	65	2	0	.27
antana	19	6	2.77	34	34	- 1	0	0	233.2	186	79	72	24	4	47	245	4	1	.21
ilva	11	15	5.94	36	31	0	0	0	180.1	246	130	119	38	7	32	70	1	0	.32
mith	0	0	12.00	1	- 1	0	0	0	3.0	5	4	4	1	1	3	1	0	0	.35
TOTALS	96	66	3.95	162	Whoh	1	6	40	1439.1	1490	683	632	182	36	356	1164	40	3	.26

Part March Land Harry		i in i		-	21/2-04	0.0				ballat 1		الصمد	n/hoh	-	alleso.	100.400	CONTRACT		
						20	J/ I\	WIN:	5 51/	ATIST	C5								
atting: (9th in A.L.)			00111	8.			8 5												
LAYER aker		.000	G 24	AB 6	R 0		0	2B	3B	HR R	BI SH 0 0	SF 0	HB	BB	SO 1	SB 0	CS 0	2	
artlett		.265	140	510	75	13		20	7		43 0	2	8	50	73	23	3	26	
onser		.000	31	3	,0		0	0	0	0	0 2		0	0	1	0	0	3	•••••
ıscher		.244	33	82	8		0	1		2	10 1	······	0	10	16	·····j	0	4	
asilla		.222	56	189	15		2	5	1	0	9 5	1	0	9	29	11	1	10	
rillo		.261	50	153	18	1	0	9	2		21 3	2	1	15	13	2	0	3	
ıddyer		.276	144	547	87	15	1	28	5		81 0	5	7	64	107	5	0	4	
rd		.233	55	116	13		7	6	0	3	14 0	0	3	11	24	3	1	1	
arza		.000	16	2 56	0		0 4	0	0	0	0 1	0	0	0	1	0	0	2	
eintz		.250	24	56	0	1	4	0	0	0	7 2	0	0	3	12	0	0	0	
unter		.287	160	600	94	17		45	1		07 0	5	5	40	101	18	9	2	
nes		.208	31 128	77	7		6	2		2	5 0	1.	0	6	20 79	1	1	1	
ibel		.273	128	418	49	11	4	31	2		65 1	5	1	41	79	5	0	2	
croy		.150	/	20	<u>l</u> .		3		0	0	0 0	0	0	0	4	0	0		
achado		.000	0 109	406	0 62	11	0	0	0		0 0	0	0	<u>0</u>	0	9	0	0	
auer cDonald		.100	109	400	02.		9	27		/	0 0		3	3/	51 3				
orales		1.000	4	10			1		0	0	0 0			1	3		0		1
orneau		.271	157	590	84	16	0	31	3		11 0		5	64	91				
into		.210	150	472	53		9	18	A		25 6			55	90	16		13	
ibe		.194	14	31	2		6	0	0		2 0			0	7	0		13	
edmond		.294	82	272	23		0	13		1	38 0	3	5	18	23		0		
driguez		.219	68	155	18		4	5	1		12 2	2	2	12	14	·····j	0	4	
intana		.286	33	7	2		2	1	1	0	1 0	0	0	1	0	0	0	0	
lva		.000	33	4	0		0	0	0	0	0 2	0	0	0	1	0	0	0	
ner		.286	114	304	42	8	7	14	2	1	22 2	1	5	16	26	8	3	1	
atkins		.357	9	28	2		0	0	0	0	0 0	0	0	4	4	1	0	0	
hite		.174	38	109	8		9	4	0		20 0	1	3	6	19	0	0	0	
DTALS		.264	162	5522	718	146	iO :	273	36	118 6	71 34	45	48	512	839	112	30	95	
itching: (4th in A.L)																		
TCHER	W	. 1	ERA	G	GS	CG	SH S		IP	Н	R	ER	HR	НВ	BB	SO	WP	BK	
aker	9	9	4.26	24	23	2	1	0	143.2	162	70	68	15	5	29	102	0	0	
ackburn	0	2	7.71	6	0	0		0	11.2	19	12	10	2	0	2 65	8	0	0	
inser	8	12	5.10	31	30	0		0	173	199	108	98	27	5		136	3	1	
li	0	1	4.71	24 18	0	0	0	0	21.0	22 19	11 16	11	2	2	16	14	2	0	
ain	1	2	5.51		0	. 0	0	0	16.1	19	16	10	4	1	4	10	. 0	1	
paula	0	1	8.55	16	0	0		0	20.0	30	20	19	5	3	10	8	0	. 0	
arza	5	7	3.69	16	15	0		0	83.0	96	44	34	8	4	32	67	4	0	
ierrier	2	4	2.35	73	0	0	. 0	1	88.0	71	23	23 8	9	5	21	68	6	0	
ller	0	0	18.00	4	0	0		0	4.0		8	8	2.	0	3	2	0	0	
than	4	2	1.88	68	0	0	0 3		71.2	54	15	15	4	1	19	77 74	3	0	
shek	/		2.94	74 19	0	0		0	70.1	44	15 25 10	23 10			27 12				
rkins	0	0	3.14 6.93	19	0		0	0	28.2	23	10	10				20	2		
inson	2	5	3.99	50	/	0		0	37.2	54 34	31 14	29 13		5	17 21	23 21	0		
eyes	2	3	5.13	63	0	0		0	59.2	65	38	34	1		28	21 49	4		
ncon intana	3	13	3.33	0.5	33				219.0	183	88	81	33	3	52	235	4	0	
lva	15 13	14	4.19	33 33 13	33				202.0	229	99	94	20	4	36	89	·····/		
owey	4	14	4.73	12	11	2		0	66.2	82	39	35	16		11	47	4		

		TWINS WITH 100-I	PLUS R	BI SEASONS	
NO.	PLAYER	TOTAL (YEAR)	NO.	PLAYER	TOTAL (YEAR)
8	Harmon Killebrew	122 (1961); 126 (62); 111 (64);	- 1	Larry Hisle	119 (1977)
		110 (66); 113 (67); 140 (69); 113 (70); 119 (71)	1	Kent Hrbek	107 (1984)
4	Justin Morneau	130 (2006); 111 (07); 129 (08); 100 (09)	1	Paul Molitor	113 (1996)
3	Kirby Puckett	121 (1988); 110 (92); 112 (94)	1	Marty Cordova	111 (1996)
2	Bob Allison	105 (1961); 102 (62)	1	Corey Koskie	103 (2001)
2	Tony Oliva	101 (1969); 107 (70)	1	Michael Cuddyer	109 (2006)
2	Gary Gaetti	108 (1986); 109 (87)	1	Jason Kubel	103 (2009)
2	Torii Hunter	102 (2003); 107 (07)	1	Delmon Young	112 (2010)
1	Rod Carew	100 (1977)	1	Josh Willingham	110 (2012)

Satting: (3rd in A.L.) PLAYER	4 4.87 1 4.05 7 5.93	AB 2 2 3 3 218 8 9 127 7 577 7 147 1 1 1 1 1 1 1 1 1 1 1 1 1 1 1 1	R 1 1 0 0 29 58 0 0 30 0 19 79 57 0 0 74 20 0 74 20 1 13 1 1 7 7 1 8 80 829	H 1 1 1 1 1 1 1 1 1 1 1 1 1 1 1 1 1 1 1	28 0 0 9 9 15 2 13 13 13 6 6 0 0 0 0 15 24 29 16 17 18 18 18 18 19 19 19 19 19 19 19 19 19 19	3B 0 0 0 0 0 0 4 1 1 7 7 3 3 0 0 0 0 0 4 4 1 0 0 0 0 0 0 0 0 0 0 0 0 0	HR RBI 0 0 0 0 0 4 4 47 7 7 50 0 0 1 3 3 36 6 2 2 20 0 0 0 0 2 2 28 8 29 23 129 3 2 3 129 0 0 0 2 2 28 2 3 1 7 9 0 1 1 7 1 1 1 1 1 1 1 1 1 1 1 1 1 1 1 1	SH	SF 0 0 0 0 7 7 6 6 0 0 0 0 0 0 0 0 0 0 0 0	HB 0 0 0 0 0 0 0 0 0 0 0 0 0 0 0 0 0 0 0	BB 0 0 19 19 19 19 25 25 39 0 0 0 0 47 17 7 2 2 484 16 6 76 0 0 0 0 0 0 0 0 0 0 0 0 0 0 0 0 0	\$00	1 1 1 1 1 1	0 0 0 0 0 0 0 0 0 0 0 0 0 0 0 0 0 0 0	2 1 2 1	E 1 0 0 0 0 2 2 0 2 2 7 7 8 8 3 1 1 0 0 0 0 3 3 4 4 1 1 1 0 0 0 0 1 1 4 4 6 6 8 8 8 8 8 8 8 8 8 8 8 8 8 8 8 8
aker 500 1	28 28 70 98 98 44 71 153 130 23 2 16 141 141 146 58 163 26 10 99 38 22 26 10 10 10 10 10 10 10 10 10 10	218 385 8 249 127 434 2 2 463 34 463 338 1296 623 3 4 338 129 622 8 8 8 8 8 8 8 9 127 11 11 11 11 11 11 11 11 11 11 11 11 11	1 0 29 58 0 19 58 0 0 19 79 19 0 0 0 0 0 0 0 0 0 0 0 0 0 0 0 0 0 0	108 62 62 27 149 115 1 1 1 126 55 111 176 33 187 0 96 37 177 1572		0 0 0 0 0 0 0 0 0 0 0 0 0 0 0 0 0 0 0	0 0 0 0 0 0 0 0 0 0 0 0 0 0 0 0 0 0 0	3 0 0 13 0 0 0 0 0 0 0 0 0 0 0 0 0 0 0 0	0 0 0 7 6 6 0 0 0 4 4 2 6 6 0 0 0 0 7 7 7 8 8 0 0 0 0 0 0 0 0 0 0 0	0 0 0 2 2 0 5 5 1 7 7 4 4 0 0 0 0 0 0 0 0 0 0 0 0 0 0 0 0	0 0 0 19 31 0 25 25 39 0 0 0 47 17 2 2 84 16 76 0 0 1 3 2 5 5 6 6 6 7 6 7 6 7 6 7 6 7 6 7 6 7 6 7	1 0 0 422 455 400 400 400 400 400 400 400 400 400	1 1 1 1 1 1	0 0 0 0 0 0 0 0 0 0 0 0 0 0 0 0 0 0 0	0 0 0 0 0 0 0 0 0 0 0 0 0 0 0 0 0 0 0	0 2 2 7 7 8 8 3 3 1 1 0 0 0 0 3 3 4 4 1 1 1 1 0 0 0 0 0 0 1 1 4 4 6 6 8 8
ackburn 333	333 700 988 44 71 488 1533 1500 1500 161 141 181 181 186 158 163 266 100 999 388 222 28 28 933 41 152 163 L ERA 4 3.457 4 4 3.457 1 4.053 7 5.938	3 218 385 8 8 249 127 7577 2 2 1 1 1 3 3 8 6 23 3 4 4 533 6 623 3 4 4 536 6 5 6 5 6 6 1 1 1 3 5 75 5 6 6 1 6 8 8 4 4 4 4 4 4 4 5 6 6 8 8 8 4 4 4 4 4 4 4 6 6 6 6 6 6 6 6	0 0 29 3 3 3 9 8 22 2 9 7 1 8 8 8 0 8 29 2 28 2 8	108 62 62 27 149 115 1 1 1 126 55 111 176 33 187 0 96 37 177 1572	9 9 9 15 15 2 13 13 6 6 24 4 29 0 0 0 0 22 2 12 12 1 1 1 9 9 6 6 2 1 1 1 1 6 6 2 28 298 SV	0 0 0 0 0 4 1 7 7 3 3 0 0 0 0 5 5 3 3 0 0 4 4 0 0 0 0 0 0 0 0 0 0 0 0 0 0	0 0 4 4 77 7 50 0 1 1 3 3 36 6 1 7 7 59 7 7 59 7 7 49 9 0 1 1 3 2 2 1 1 4 4 2 3 1 2 3 1 2 9 8 5 8 8 2 9 2 3 1 2 9 2 3 1 2 9 2 3 1 2 9 2 3 1 2 9 2 3 1 2 9 2 3 1 2 9 2 3 1 2 9 2 3 1 2 9 6 4 7 0 0 0 0 0 0 0 0 0 0 0 0 0 0 0 0 0 0	0 0 0 0 0 6 3 7 7 0 0 0 0 0 0 0 0 0 0 0 0 0 0 0 0 0	0 7 6 0 0 0 4 4 2 6 6 0 0 0 7 7 8 8 0 0 0 0 0 0 0 0 0 0 0 0 0	0 0 0 2 2 0 5 5 1 7 7 4 4 0 0 0 0 0 0 0 0 0 0 0 0 0 0 0 0	0 19 31 0 0 25 12 25 39 0 0 0 0 47 17 2 2 84 16 76 6 0 0 0 0 7 7 3 3 5	45, 2 40, 40, 15, 14, 14, 14, 14, 14, 14, 14, 14, 14, 14	1	0 0 0 0 0 0 0 0 0 0 0 0 0 0 0 0 0 0 0	0 2 1 2 1 0 1 1 1 1 1 1 1 1 1 1 1 1 1 1	0 2 2 7 7 8 8 3 3 1 1 0 0 0 0 3 3 4 4 1 1 1 1 0 0 0 0 0 0 1 1 4 4 6 6 8 8
uscher 294 assilla 281 lafk 250 dudger 281 lafk 250 unez 249 ererett 213 unez 258 urris 265 errinander 500 urecky 1,000 urecky 2,000 urecky 1,000 urecky 2,000 urecky 1,000 urecky 2,000 urecky 1,000 urecky 2,000 urecky 1,000 ur	98 4 71 48 153 153 153 153 16 141 81 181 186 588 163 26 100 99 388 228 288 93 41 152 163 L ERA 4 3,457 4 4,877 5,593	385 8 249 127 577 434 434 463 334 463 623 34 163 623 34 4 163 623 34 4 536 623 34 4 536 623 545 623 577 577 577 577 577 577 577 57	29 58 58 68 68 28 68 28 28 28 58 68 58 68 58 68 58 68 58 68 58 68 58 68 68 68 68 68 68 68 68 68 68 68 68 68	108 62 62 27 149 115 1 1 1 126 55 111 176 33 187 0 96 37 177 1572	9 15 2 13 6 6 24 29 0 0 0 0 0 22 12 12 13 13 9 9 0 0 0 0 0 0 0 0 1 1 1 1 1 1 1 1 1 1	0 0 0 4 1 1 7 7 3 3 0 0 0 5 5 3 0 0 4 4 0 0 0 0 7 7 3 3 4 4 4 4 9	4 477 50 0 1 1 3 3 36 2 20 7 59 7 49 0 0 1 1 0 0 0 0 0 0 20 7 1 1 32 2 3 129 0 0 0 0 0 0 2 2 28 8 0 12 2 6 47 0 6 6 10 6 9	0 13 0 0 6 3 3 7 1 0 0 0 0 0 1 1 1 5 0 0 0 0 0 0 0 0 0 0	0 7 7 6 0 0 0 0 0 0 0 0 0 0 0 0 0 0 0 0	0 0 0 5 5 1 7 7 4 4 0 0 0 0 0 0 0 0 0 0 0 0 0 0 0 0	19 31 0 25 12 25 39 0 0 47 17 2 84 16 76 0 1 32 5 6	45, 2 40, 40, 15, 14, 14, 14, 14, 14, 14, 14, 14, 14, 14	1	0 7 7 0 5 5 0 0 13 1 1 0 0 0 0 0 0 0 0 0 0 0 0 0 0	2 1 2 1 0 1 0 1 1 1 1 1 1 1 0 0 0 0 1 1 1 1 1 1 1 1 1 1 1 1 1 1 1 0 0 0 0	0 2 2 7 7 8 8 3 3 1 1 0 0 0 0 3 3 4 4 1 1 1 1 0 0 0 0 0 0 1 1 4 4 6 6 8 8
ssila 281 ark 250 ark	98 4 71 48 153 153 153 153 16 141 81 181 186 588 163 26 100 99 388 228 288 93 41 152 163 L ERA 4 3,457 4 4,877 5,593	385 8 249 127 577 434 434 463 334 463 623 34 163 623 34 4 163 623 34 4 536 623 34 4 536 623 545 623 577 577 577 577 577 577 577 57	58 0 30 19 79 9 79 0 0 0 74 20 3 3 8 3 8 3 1 1 7 9 9 7 9 9 0 0 0 1 1 1 1 1 1 1 1 1 1 1 1 1 1 1	108 62 62 27 149 115 1 1 1 126 55 111 176 33 187 0 96 37 177 1572	15 2 13 6 24 29 0 0 0 0 22 12 11 1 1 1 9 0 0 0 0 0 0 1 1 1 1 1 1 1 1	0 0 4 1 7 3 0 0 0 0 0 0 5 5 3 0 0 4 4 0 0 0 0 0 0 0 0 0 0 0 0 0 0 0	7 50 0 1 3 366 2 20 7 59 0 1 0 0 0 0 20 78 1 32 1 4 9 85 8 29 23 129 0 0 0 0 0 0 0 0 1 7 1 32 1 32 1 4 9 85 8 29 23 129 0 0 0 0 0 0 0 0 0 0 0 0 0 0 0 0 0 0 0	13 0 0 6 3 7 1 0 0 0 0 0 0 0 1 1 1 5 6 0 0 0 0 0 0 0 0 0 0 0 0 0 0 0 0 0 0	7 6 0 0 2 6 0 0 7 7 8 8 0 11 0 0 0 10 0 10 0 10 0 1	0 2 0 5 1 1 7 4 4 0 0 0 0 0 0 0 0 0 0 0 0 0 0 0 0 0	31 0 25 12 25 39 0 0 47 17 2 84 16 76 0 1 32 5 6 0	45, 2 40, 40, 15, 14, 14, 14, 14, 14, 14, 14, 14, 14, 14	1	7 0 5 5 0 0 0 0 0 0 0 0 0 0 0 0 0 0 0 0	2 1 0 1 0 0 1 1 1 1 1 1 1 0 0 0 0 0 0 1 1 1 1 1 1 1 0 0 0 0	2 0 2 2 7 8 8 3 1 1 0 0 0 0 3 3 4 4 1 1 1 1 0 0 0 0 0 0 1 4 4 4 6 6 8 8
ark 250 ddyer 249 erett 213 mez 249 erett 213 mez 258 minandez 500 minandez 500 minandez 500 minandez 1000 minandez 1000 minandez 1000 minandez 1000 minandez 1000 minand	4 71 48 153 153 150 2 2 16 141 181 18 146 163 266 163 266 27 28 29 38 93 41 152 163 264 27 28 28 28 29 29 20 16 20 20 16 20 20 20 20 20 20 20 20 20 20 20 20 20	8 249 127 577 434 463 34 536 623 3 4 38 129 62 8 8 347 113 575 5641 6 8 4 4 4 4	0 30 30 19 79 97 97 97 97 97 97 97 97 97 97 97 97	2 62 7 149 115 1 1 1 1 1 1 1 1 1 1 1 1 1 1 1 1 1	2 13 6 24 29 0 0 0 0 22 12 12 1 31 9 47 0 0 0 0 2 2 12 1 1 2 1 6 6 6 7 9 9 9 9 9 9 9 9 9 9 9 9 9 9 9 9		0 1 3 36 36 36 36 36 36 36 36 36 36 36 36 3	0 0 6 3 7 1 0 0 0 0 1 1 1 5 0 0 0 0 0 0 0 0 0 0 0	6 0 0 0 4 2 0 0 0 0 0 0 0 0 0 0 0 0 0 0 0	2 0 5 1 7 4 4 0 0 0 0 0 0 0 0 0 0 0 0 0 0 0 0 0	0 25 12 25 39 0 0 47 17 2 84 16 76 0 1 32 5 6 0	2 40 40 155 988 988 0 0 0 0 0 0 50 50 488 85 3 3 1 1 1 2 1 1 1 1 1 1 1 1 1 1 1 1 1 1 1	1 1 1 1	7 4	0 1 0 0 0 0 0 0 0 0 0 0 0 0 0 0 0 0 0 0	0 2 2 7 8 8 3 1 1 0 0 0 0 3 3 4 4 1 1 1 1 0 0 0 0 1 1 4 4 6 6 6 8 8
iddyer 249 erest 213 impez 258 imris 265 rmandez 500 gensen 000 gensen 000 gensen 000 gensen 000 mb 233 scr 324 suer 328 jorne 202 zorneu 300 rkins 000 ide 000 ide 000 ide 000 ide 200 ide 274 wwy 250 an 294 betr 283 ug 230 TALS 279 taching: (7th in A.L.) TCHER V L 4 us 3 4 ackburn 11 1 1 1 1 1 1 <td>71 48 153 130 23 23 26 141 181 181 186 163 266 100 99 38 22 28 38 22 28 16 10 10 10 10 10 10 10 10 10 10</td> <td>249 127 577 434 2 2 1 1 4 6 3 3 4 4 6 3 3 8 8 2 9 6 2 8 8 3 47 575 5641 6 8 8 4 4 4 4 4 4 4 4 4 4 4 6 5 6 6 6 6 6 6 6</td> <td>30 19 79 57 0 0 0 0 74 20 3 3 98 22 29 7 0 0 1 1 1 1 1 1 1 1 1 1 1 1 1 1 1 1 1</td> <td>27 149 115 0 115 126 55 117 176 33 187 0 0 96 337 17 2 102 167 157 2 167 157 2 167 175 175 175 175 175 176 176 176 176 176 176 176 176</td> <td>13 6 24 29 0 0 0 0 22 12 12 13 19 47 7 0 0 0 0 0 0 0 0 0 0 0 0 0 0 0 0 0</td> <td></td> <td>2 20 7 59 7 49 0 1 0 0 20 78 1 32 1 4 9 85 8 29 23 129 0 0 0 0 0 0 0 0 20 78 1 32 1 4 9 85 6 8 129 123 129 14 17 18 18 18 18 18 18 18 18 18 18 18 18 18</td> <td>0 6 3 7 1 0 0 0 0 0 0 0 1 1 5 0 0 0 0 0 0 0 0 0</td> <td>0 0 4 2 6 0 0 0 7 8 8 8 0 11 0 0 0 0 2 12 10 0 0 0 0 0 0 0 0 0</td> <td>0 5 1 7 4 0 0 0 0 0 0 0 0 0 0 0 0 0 0 0 0 0 0</td> <td>25 12 25 39 0 0 0 47 17 2 84 16 76 0 1 32 5 6 0 0</td> <td>400 151 142 98 00 00 00 91 100 500 48 85 85 11 11 21 11 11 11 11 10 10 10 10 10 10 10 10 10</td> <td>1 1 1 1</td> <td>7 4</td> <td>0</td> <td>2 7 8 8 3 1 1 0 0 0 0 3 3 4 4 1 1 1 1 0 0 0 0 0 0 1 1 1 1 1 1 1 1</td>	71 48 153 130 23 23 26 141 181 181 186 163 266 100 99 38 22 28 38 22 28 16 10 10 10 10 10 10 10 10 10 10	249 127 577 434 2 2 1 1 4 6 3 3 4 4 6 3 3 8 8 2 9 6 2 8 8 3 47 575 5641 6 8 8 4 4 4 4 4 4 4 4 4 4 4 6 5 6 6 6 6 6 6 6	30 19 79 57 0 0 0 0 74 20 3 3 98 22 29 7 0 0 1 1 1 1 1 1 1 1 1 1 1 1 1 1 1 1 1	27 149 115 0 115 126 55 117 176 33 187 0 0 96 337 17 2 102 167 157 2 167 157 2 167 175 175 175 175 175 176 176 176 176 176 176 176 176	13 6 24 29 0 0 0 0 22 12 12 13 19 47 7 0 0 0 0 0 0 0 0 0 0 0 0 0 0 0 0 0		2 20 7 59 7 49 0 1 0 0 20 78 1 32 1 4 9 85 8 29 23 129 0 0 0 0 0 0 0 0 20 78 1 32 1 4 9 85 6 8 129 123 129 14 17 18 18 18 18 18 18 18 18 18 18 18 18 18	0 6 3 7 1 0 0 0 0 0 0 0 1 1 5 0 0 0 0 0 0 0 0 0	0 0 4 2 6 0 0 0 7 8 8 8 0 11 0 0 0 0 2 12 10 0 0 0 0 0 0 0 0 0	0 5 1 7 4 0 0 0 0 0 0 0 0 0 0 0 0 0 0 0 0 0 0	25 12 25 39 0 0 0 47 17 2 84 16 76 0 1 32 5 6 0 0	400 151 142 98 00 00 00 91 100 500 48 85 85 11 11 21 11 11 11 11 10 10 10 10 10 10 10 10 10	1 1 1 1	7 4	0	2 7 8 8 3 1 1 0 0 0 0 3 3 4 4 1 1 1 1 0 0 0 0 0 0 1 1 1 1 1 1 1 1
erett 213 mmez 258 mris 265 mr	48 153 153 23 23 24 16 16 141 18 148 148 163 266 163 266 266 267 27 28 29 38 29 38 29 20 20 20 20 20 20 20 20 20 20	127 577 434 2 1 1 463 236 163 623 623 623 623 623 623 536 163 536 163 536 163 536 163 536 536 536 536 536 536 536 536 536 5	19 79 57 0 0 0 74 20 3 3 98 8 22 22 97 0 0 14 13 14 13 17 70 18 8 8 8 9	27 149 115 0 115 126 55 117 176 33 187 0 0 96 337 17 2 102 167 157 2 167 157 2 167 175 175 175 175 175 176 176 176 176 176 176 176 176	6 24 29 0 0 0 0 22 12 12 13 31 9 47 0 0 19 6 2 2 1 1 1 1 1 1 1 1 1 1 1 1 1 1 1 1 1		2 20 7 59 7 49 0 1 0 0 20 78 1 32 1 4 9 85 8 29 23 129 0 0 0 0 0 0 0 0 20 78 1 32 1 4 9 85 6 8 129 123 129 14 17 18 18 18 18 18 18 18 18 18 18 18 18 18	0 0 3 7 1 0 0 0 0 0 0 1 1 1 1 5 0 0 0 0 0 0 0 0	0 4 2 6 0 0 7 8 8 0 11 0 10 0 2 1 2 1 0 0 2 1 1 0 0 0 0 0	5 1 7 4 0 0 0 0 0 0 0 0 0 0 0 0 0 0 0 0 0 0	12 25 39 0 0 0 47 17 2 84 16 76 0 1 32 5 6 0	15 142 98 0 0 0 91 32 10 50 48 85 57 11 21 21 60 60 61 91	1 1 1	7 4	1 0 0 1 1 1 1 0 0 0 0 1 1 1 1 1 1 1 1 1	3 4 1 3 0 4 1 1 1 0 0 0 0 1 4 4 1 1 1 6 8
mez 258 (1715) (153 130 23 23 16 141 181 188 163 163 26 100 26 100 28 28 93 38 22 28 93 38 21 152 163 164 175 185 185 185 185 185 185 185 185 185 18	577 434 1 1 1 1 1 236 34 536 623 3 3 4 338 129 62 8 347 535 623 535 545 555 5641	79 57 0 0 0 74 20 3 3 98 22 97 0 0 0 3 1 4 1 1 7 7 0 8 8 8 8 8 8 8 8 8 8 8 8 8 8 8 8 8	149 115 1 0 1 126 55 111 176 33 187 0 96 37, 17 2 102 32 167 1572	24 29 0 0 0 22 12 13 31 9 47 0 0 0 0 1 1 1 1 1 1 1 6 2 2 2 2 1 1 1 1 1 1 1 1		7 59 7 49 0 1 0 0 1 0 0 0 20 78 1 32 1 4 32 1 4 9 85 8 29 23 129 0 0 0 0 2 28 0 12 1 7 0 2 6 47 0 6 10 69	6. 37 7 1 0 0 0 0 0 0 0 0 0 0 0 0 0 0 0 0 0	4 2 6 0 0 0 7 8 8 0 11 0 0 0 2 2 1 1 0 0 2 7 7 7 8 0 0 0 0 0 0 0 0 0 0 0 0 0 0 0 0	1 7 4 0 0 0 0 0 0 0 0 0 0 0 0 0 0 0 0 0 0	25 39 0 0 0 47 17 2 84 16 76 0 1 32 5 6 0 5 7	142 98 0 0 0 91 32 10 50 48 85 11 57 11 60 19 105	1 1	7 4	0 11 1 1 0 0 0 0 1 1 1 1 1 1 1 1 0 0 0 6 1 0 0 7 7 1 5	3 4 1 3 0 4 1 1 1 0 0 0 0 1 4 4 1 1 1 6 8
mandez 500 gegnsen 000 recky 1,000 bel 272 mb 233 ueer 324 ueer 328 unroe 202 zorneau 300 rkins 000 dide 000 nto 284 wey 250 an 294 wey 250 an 294 taching 287 taching 290 TALS 279 taching 11 teker 11 4 ssS 3 4 ackburn 11 11 mser 3 7 selow 2 2 mandez 10 8 mber 0 0 cecky 2 0	130 23 23 24 16 141 81 18 146 58 163 26 26 27 29 29 39 39 41 152 163 L ERA 4 3.45 4 4.87 1 4.05	434 2 1 1 463 236 163 536 163 623 3 4 338 129 62 8 8 347 113 575 5641	57 0 0 74 20 3 98 22 97 0 3 43 14 13 1 70 80 829	115 1 1 26 1 126 55 176 33 187 0 0 96 337 17 2 102 167 1572	29 0 0 0 22 12 1 31 31 0 0 0 19 6 2 1 1 1 1 1 1 1 1 1 1 1 1 1 1 1 1 1 1		7 49 0 1 0 0 0 0 0 0 20 78 1 32 1 4 4 9 85 8 29 23 129 0 0 0 0 0 0 2 28 0 0 12 1 7 0 2 6 47 0 69 10 69	3 7 1 0 0 0 0 0 0 1 1 0 0 0 0 0 0 0 0 0 0	2 6 0 0 7 8 8 0 11 0 0 0 2 1 1 0 0 2 7	7 0 0 0 0 0 0 0 1 1 0 0 0 0 0 0 0 0 0 0	39 0 0 0 47 17 2 84 16 76 0 1 32 5 6 0 0 7	98 0 0 0 91 32 10 50 48 85 3 1 1 1 1 60 19 105	1	7 4	11 1 0 0 0 0 1 1 1 1 1 1 1 1 1 1 1 1 1	3 4 1 3 0 4 1 1 1 0 0 0 0 1 4 4 1 1 1 6 8
mandez 500 gegnsen 000 recky 1,000 bel 272 mb 233 ueer 324 ueer 328 unroe 202 zorneau 300 rkins 000 dide 000 nto 284 wey 250 an 294 wey 250 an 294 taching 287 taching 290 TALS 279 taching 11 teker 11 4 ssS 3 4 ackburn 11 11 mser 3 7 selow 2 2 mandez 10 8 mber 0 0 cecky 2 0	23 23 16 141 81 18 146 58 58 53 26 10 9 38 22 22 28 93 38 41 152 163 152 163 164 165 165 165 165 165 165 165 165	2 1 463 236 34 536 163 623 3 4 338 129 62 8 347 113 575 5641	0 0 74 20 3 3 98 22 97 0 14 13 14 13 15 80 829	1 0 1 126 55 11 176 33 187 0 0 96 37 177 2 2 102 32 167 1572 C6 SH 0 0 0	0 0 0 22 12 12 1 1 31 9 47 0 0 0 19 19 19 16 2 2 11 10 10 10 10 10 10 10 10 10 10 10 10		0 1 0 0 0 20 78 1 32 1 4 9 85 8 29 23 129 0 0 0 0 0 2 2 28 0 12 1 7 0 2 6 47 0 69	7 0 0 0 0 0 1 1 0 0 0 1 1 1 0 0 0 0 0 0	6 0 0 0 7 8 8 0 11 0 0 0 2 2 1 0 0 2 2 1 1 0 0 0 0 0	4 0 0 0 0 0 0 0 1 0 0 0 0 0 0 0 0 0 0 0	0 0 47 17 2 84 16 76 0 1 32 5 6 0 7	0 0 0 91 32 10 50 48 85 3 1 1 57 11 21 1 60 19	1	7 4	1 1 0 0 0 0 1 1 1 1 1 1 1 1 1 1 1 1 1 1	3 4 1 3 0 4 1 1 1 0 0 0 0 1 4 4 1 1 1 6 8
rgensen 0.000 recky 1.000 bel 277 imb 223 act 233 act 233 act 324 act 324 act 326 act	2 16 141 81 18 146 58 163 26 10 99 99 38 38 93 41 152 163 152 163	1 1 1 463 236 34 536 163 623 3 4 62 8 347 113 575 5641 6 8 8 44	0 0 74 20 3 3 98 22 97 0 14 13 14 13 15 80 829	55 111 176 33 187 0 96 37, 17, 2 102 32, 167 1572	0 0 0 122 12 12 1 31 9 47 0 0 0 19 6 2 1 16 6 28 298		1 32 1 4 9 85 8 29 23 129 0 0 0 0 2 28 0 12 1 7 0 2 6 47 0 6 10 69	1 0 0 0 0 0 1 1 1 5 0 0 0 0 0 0 0 0 0 0	0 0 7 8 0 11 0 10 0 2 1 1 0 0 2 2 1	0 0 0 0 0 1 0 0 3 0 0 0 0 0 0 0 0 0 0 0	17 2 84 16 76 0 1 32 5 6 0 7 7	0 91 32 10 50 48 85 3 1 57 11 21 21 160 199	1	7 4	0 0 0 1 1 1 1 1 1 0 0 0 6 1 1 1 1 1 1 0 0 0 0	3 4 1 3 0 4 1 1 1 0 0 0 0 1 4 4 1 1 1 6 8
recky 1.000 bel 277 mb 273 mb 233 men 324 suer 322 suer 3	141 181 181 146 58 58 163 26 10 10 99 38 22 28 93 341 152 163 L ERA 4 3.45 4 4.87 1 4.05	236 34 536 163 623 3 4 338 129 62 8 347 113 575 5641	0 74 20 3 98 22 97 0 3 43 14 13 1 10 18 80 829	55 111 176 33 187 0 96 37, 17, 2 102 32, 167 1572	1 31 9 47 0 0 19 6 2 1 16 6 28 28		1 32 1 4 9 85 8 29 23 129 0 0 0 0 2 28 0 12 1 7 0 2 6 47 0 6 10 69	0 0 0 0 1 0 0 1 1 5 0 0 0 0 0 1 1 5 0 0 0 0	0 0 7 8 0 11 0 10 0 2 1 1 0 0 2 2 1 1 7	0 0 0 1 0 3 0 0 0 0 2 0 0 0 4 0 7	17 2 84 16 76 0 1 32 5 6 0 7 7	0 91 32 10 50 48 85 3 1 57 11 21 21 60 19	1	7 4	0 0 1 1 1 1 1 1 1 0 0 0 6 6 1 0 0 7 1 1 1 1 1 1 1 1 1 1 1 1 1 1 1 1	3 4 1 3 0 4 1 1 1 0 0 0 0 1 4 4 1 1 1 6 8
bel 277 mb 277 mb 278 mb 278 mb 278 mb 278 mc 278 mc 278 mc 278 mreau 300 mr	141 181 181 146 58 58 163 26 10 10 99 38 22 28 93 341 152 163 L ERA 4 3.45 4 4.87 1 4.05	236 34 536 163 623 3 4 338 129 62 8 347 113 575 5641	74 20 3 98 22 97 0 3 43 14 13 70 18 80 829	55 111 176 33 187 0 96 37, 17, 2 102 32, 167 1572	1 31 9 47 0 0 19 6 2 1 16 6 28 28		1 32 1 4 9 85 8 29 23 129 0 0 0 0 2 28 0 12 1 7 0 2 6 47 0 6 10 69	0 0 0 1 0 0 1 1 5 0 0 0 0 0 0 0 0 0 0 0	0 7 8 0 11 0 0 0 2 1 0 0 2 2 1 0 0 2 7	0 0 0 1 0 0 3 0 0 0 0 2 0 0 4 0 7	17 2 84 16 76 0 1 32 5 6 0 7 7	91 322 100 500 48 85 3 1 57 11 21 1 600 199	1	7 4	0 1 1 1 1 1 1 1 0 0 0 6 1 0 0 0 7 1 1 5	3 4 1 3 0 4 1 1 1 0 0 0 0 1 4 4 1 1 1 6 8
mb 233 acri 324 auer 328 auer 329 auer 329 auer 320 mroe 202 mreau 300 rkins 000 arkins 026 arkins 026 arkins 027 arkins 029 arkins	81 146 146 158 163 26 100 99 38 22 28 93 41 152 163 L ERA 4 3.45 4 4.87 1 4.07	236 34 536 163 623 3 4 338 129 62 8 347 113 575 5641	20 3 98 22 97 0 3 43 14 1 70 18 80 829	55 111 176 33 187 0 96 37, 17, 2 102 32, 167 1572	1 31 9 47 0 0 19 6 2 1 16 6 28 28		1 32 1 4 9 85 8 29 23 129 0 0 0 0 2 28 0 12 1 7 0 2 6 47 0 6 10 69	0 0 0 1 0 0 1 1 5 0 0 0 0 0 0 0 0 0 0 0	7 8 0 11 0 10 0 0 2 1 0 0 2 2 1 0 0 2 7	0 0 1 0 3 3 0 0 0 2 0 0 4 0 7	17 2 84 16 76 0 1 32 5 6 0 7 7	10 50 48 85 3 1 57 11 21 21 60 19	1	7 4	1 1 1 1 1 1 1 1 1 1 1 1 1 1 1 1 1 1 1	3 4 1 3 0 4 1 1 0 0 0 0
tern 324 super 328 super 328 super 328 super 328 super 320 super 300 super 3	146 588 163 26 100 99 38 22 22 28 93 41 152 163 L ERA 4 3.45 4 4.87 1 4.87 7 5.93	34 536 163 623 3 4 338 129 62 8 347 113 575 5641	3 98 22 97 0 3 3 43 14 13 70 18 80 829	11 176 33 187 0 96 37 17 2 102 32 167 1572	1 31 9 47 0 0 19 6 2 1 16 6 28 28		1 4 9 85 8 29 23 129 0 0 0 0 2 28 0 12 1 7 0 2 6 47 0 69	0 0 1 0 0 1 1 1 5 0 0 0 0 0 0 0 0 0 0 0	8 0 11 0 0 10 0 0 0 1 1 1 0 0 0 0 1 1 1 0 0 0 0 1 1 5 72	0 0 1 0 3 0 0 0 2 0 0 4 0 7	16 76 0 1 32 5 6 0 50 7	10 50 48 85 3 1 57 11 21 21 60 19	1	7 4	1 1 1 1 1 1 1 1 1 1 1 1 1 1 1 1 1 1 1	4 1 3 0 4 1 1 0 0 0 0
uper 328 umpe 202 umpe 202 umpe 202 umpe 200 ump 000 die 000 und 287 iz 274 iz 274 wey 250 an 294 betr 283 ung 290 TALS 278 tching: (7th in AL.) 1 ICHER W L ker 11 4 ss 3 4 scbbur 1 11 nser 3 7 eslow 0 2 ain 5 4 archadad 1 1 remer 6 9 mandez 10 8 mber 0 0 cely 2 0	146 588 163 26 100 99 38 22 22 28 93 41 152 163 L ERA 4 3.45 4 4.87 1 4.87 7 5.93	536 163 623 3 4 338 129 62 8 347 113 575 5641	98 22 97 0 3 43 14 13 70 18 80 829	176 33 187 0 0 96 37 17 2 102 32 167 1572	9 47 0 0 19 6 2 1 16 6 28 28 298		9 85 8 29 23 129 0 0 0 2 28 0 12 1 7 0 2 6 47 0 69	0 1 0 0 1 1 5 0 0 0 0 0 0 0 0 0 0 0 0 0	0 11 0 10 0 0 2 1 0 0 2 1 5	0 1 0 3 0 0 0 2 0 0 4 0 7	16 76 0 1 32 5 6 0 50 7	50 48 85 3 1 57 11 21 21 60 19		7 4	1 1 1 1 0 0 0 6 6 1 0 0 0 7 1 1 5	3 0 4 1 1 0 0 0 0 1 4 6 8
200 200	58 163 26 10 99 38 22 28 93 41 152 163 L ERA 4 3.45 4 4.87 7 5.93	163 623 3 4 338 129 62 8 347 113 575 5641	22 97 0 3 43 14 13 70 18 80 829	33 187 0 96 37 17 2 102 32 167 1572	9 47 0 0 19 6 2 1 16 6 28 28 298		8 29 23 129 0 0 0 0 2 28 0 12 1 7 0 2 6 47 0 69	1 0 0 1 1 5 0 0 0 0 8 2 1	11 0 10 0 0 2 1 0 0 2 1 5	1 0 3 0 0 0 0 2 0 0 0 4 0	16 76 0 1 32 5 6 0 50 7	48 85 3 1 57 11 21 1 60 19	1	7 4	1 1 1 0 0 6 6 1 0 0 0 7 1 1 5	3 0 4 1 1 0 0 0 0 1 4 6
1989 300	163 266 10 99 38 22 28 93 41 152 163 L ERA 4 3.45 4 4.87 1 4.87 7 5.93	623 3 4 338 129 62 8 347 113 575 5641 6 28 44	0 3 43 14 13 1 70 18 80 829	187 0 0 96 37 17 2 102 32 167 1572	47 0 0 19 6 2 1 16 6 28 28 298		23 129 0 0 0 2 28 0 12 1 7 0 2 6 47 0 69	0 0 1 1 5 0 0 0 8 2 1	0 10 0 2 1 0 0 2 1 5	0 3 0 0 0 2 0 0 4 0 7	76 0 1 32 5 6 0 50 7 35	85 3 1 57 11 21 1 60 19	1	7 4	1 1 0 0 0 6 1 0 0 0 7 1 1 5	0 4 1 1 0 0 0 0 1 4 6
rkins 000 dide 000 mto 284 dwond 287 Hz 274 kg 275 en 294 on 294 on 295 mto 297 mto 29	26 10 99 38 22 28 93 41 152 163 L ERA 4, 3, 45 4, 4, 87 1 4, 4, 87 7 5, 93	338 129 62 8 347 113 575 5641 6	0 3 43 14 13 1 70 18 80 829	0 96 37 17 2 102 32 167 1572	0 0 19 6 2 1 16 28 298		0 0 0 0 2 28 0 12 1 7 0 2 6 47 0 6 10 69	0 1 1 5 0 0 0 0 8 2 1	10 0 0 2 1 0 0 2 1 5	3 0 0 0 2 0 0 4 0 7		3 57 11 21 1 60 19	1 1	7 4	1 0 0 0 6 1 0 0 0 7 1 5	1 1 0 0 0 1 4 6 8
dide 000 100 100 100 100 100 100 100 100 10	10 99 38 22 28 93 41 152 163 L ERA 4 3.45 4 4.87 7 5.93	338 129 62 8 347 113 575 5641	3 43 14 13 70 18 80 829	0 96 37 17 2 102 32 167 1572	0 19 6 2 1 16 6 28 298		0 0 2 28 0 12 1 7 0 2 6 47 0 6 10 69	1 5 0 0 0 8 2 1	0 2 1 0 0 2 1 5	0 0 2 0 0 4 0 7		1 57 11 21 1 60 19	1	7 4	0 6 1 0 0 7 1 5	1 0 0 0 0 1 4 6 8
nto	99 38 22 28 93 41 152 163 L ERA 4 3.45 4 4.87 1 4.05 7 5.93	338 129 62 8 347 113 575 5641	43 14 13 1 70 18 80 829	96. 37. 17. 2. 102. 32. 167. 1572.	19 6 2 1 16 6 28 298		2 28 0 12 1 7 0 2 6 47 0 6 10 69	1 5 0 0 0 8 2 1	0 2 1 0 0 2 1 5	0 0 2 0 0 4 0 7		11 21 1 60 19	1	7 4	0 1 0 0 0 7 1 5	0 0 0 1 4 6
Amound 287 1	38 22 28 93 41 152 163 L ERA 4 3.45 4 4.87 1 4.05 7 5.93	129 62 8 347 113 575 5641	13 1 70 18 80 829	37 17 2 102 32 167 1572 CG SH 0 0	2 1 16 6 28 298		0 12 1 7 0 2 6 47 0 6 10 69	5 0 0 0 8 2 1	2 1 0 0 2 1 5	0 2 0 0 4 0 7		11 21 1 60 19	1	7 4	6 1 0 0 7 1 5 10	0 0 1 4 6 8
iz. 274 wwy 250 an 294 an 294 ing 283 ing 290 TALS 279 tChing: (7th in A.L.) TCHER W L ker 11, 4 ss 3, 3 ackburn 11, 11, 11 rsselw 3, 17 rsslow 0, 2 ain 5, 11 ardado 1, 1 ardado 2, 2 ardado 2, 2 ardado 2, 2 ardado 2, 2 ardado 2, 2 ardado 2, 2 ardado 2, 2 ardado 3, 2 ard	22 28 93 41 152 163 L ERA 4 3.45 4 4.87 1 4.05 7 5.93	62 8 347 113 575 5641 6 28 44	13 1 70 18 80 829	172	2 1 16 6 28 298		1 7 0 2 6 47 0 6 10 69	0 0 8 2 1	1 0 0 2 1 5	2 0 0 4 0 7		21 1 60 19 105	1	7 4	0 0 7 1 5	0 1 4 6 8
an	93 41 152 163 L ERA 4 3.45 4 4.87 1 4.05 7 5.93		1 70 18 80 829 GS 28	2 102 32 167 1572 CG SH 0 0	6 28 298		0 6 10 69	0 0 8 2 1	0 0 2 1 5	0 0 4 0 7		1 60 19 105	1	7 4	0 7 1 5 12 10	1 4 6 8
an	93 41 152 163 L ERA 4 3.45 4 4.87 1 4.05 7 5.93	347 113 575 5641 G 28	18 80 829 6S 28	32 167 1572 CG SH 0 0	6 28 298		0 6 10 69	0 8 2 1	0 2 1 5	0 4 0 7 36		19 105	1	7 4	7 1 5 12 10	4 6 8
bert 283 ung 290 TALS 279 tching: (7th in A.L.) TCHER W L keer 11 4 5 4 ss 3 4 4 schburn 11 11 11 user 3 7 7 8 slow 0 2 2 sin 5 4 ardado 1 1 9 erriter 6 9 understands 10 8 understands 10 8 understands 10 8 understands 10 8 understands 10 8 understands 2 0 0 0 8 understands 10 8 understands 2 0 0 0 8 understands 2 0 0 0 8 understands 2 0 0 0 8	41 152 163 L ERA 4 3.45 4 4.87 1 4.05 7 5.93	113 575 5641 6 28 44	18 80 829 6S 28	32 167 1572 CG SH 0 0	6 28 298		0 6 10 69	8 21	25	4 0 7		19 105	1	7 4	7 1 5 12 10	4 6
ung 290 TAIS 279 TCHING: (7th in A.L.) TCHER W L ker 11 4 ss 3 4 schburn 11 11 11 nser 3 7 7 selow 0 2 2 sin 5 4 aradada 1 1 1 erriter 6 9 mendez 10 8 mber 0 0 0	152 163 L ERA 4 3.45 4 4.87 1 4.05 7 5.93	575 5641 6 28 44	829 GS 28	1572 CG SH 0 0	298 SV		10 69	2 1	<u>1</u> 5	0 7					.1 5 12 10	6 8
TALS 278 tching: (7th in A.L.) ICHER W L ker 11, 4 ss 3 4 schburn 11 11 11 sislow 0 2 2 sin 5 4 ardado 1 1 1 ardado 1 6 9 errier 6 9 mandez 10 8 mber 0 0 0 metely 2 0	163 L ERA 4 3.45 4 4.87 1 4.05 7 5.93	5641 G 28 44	829 GS 28	1572 CG SH 0 0	298 SV			52	72	36					5 12 10	8
tching: (7th in A.L.) W L ICHER W L ker 11 4 ss 3 4 schburn 11 11 nssel 3 7 sslow 0 2 sin 5 4 ardado 1 1 errier 6 9 mandez 10 8 mber 0 0 creby 2 0	L ERA 4 3.45 4 4.87 1 4.05 7 5.93	G 28 44	GS 28	CG SH 0 0	SV		111 791	52	72	36		979	10	12 4	12 10	
TCHER W L	4 3.45 4 4.87 1 4.05 7 5.93	28 44	28	0 0		SILLO					323	0.0				0
ker 11 4 4 5 5 5 3 4 4 6 6 6 6 7 7 7 7 7 7 7 7 7 7 7 7 7 7	4 3.45 4 4.87 1 4.05 7 5.93	28 44	28	0 0			н	R	ER	HR	НВ	ВВ		SO	WP B	K
sss 3 4 1 schum 11 11 sser 3 7 sellow 0 2 2 sain 5 4 satdada 1 1 1 serrier 6 9 smandez 10 8 smber 0 0 0	4 4.87 1 4.05 7 5.93	44			0	172.1	161	66			3			141		0
ackburn 11 11 11 11 11 11 11 11 11 11 11 11 11	1 4.05 7 5.93	33		0 0	<u>1</u>	68.1	84	42	66 37	20 11	3	42 22		32	4	Ŏ
nser 3 7 2 2 3 1 1 1 1 1 1 1 1 1 1 1 1 1 1 1 1 1	7 5.93		33	0 0	0	193.1	224	102	87	23	7	39		96	2	0
eslow 0 2 ain 5 4 ardado 1 1 1 errier 6 9 mandez 10 8 mber 0 0 recky 2 0		47	12	0 0	0	118.1	139	87	78	16	1	36		97	6	1
ain 5 4 ardado 1 1 1 errier 6 9 rnandez 10 8 mber 0 0 recky 2 0	2 1.63	42	0	0 0	1	38.2	24	9	7	0	0	14		32	4	i
ardado 1 1 errier 6 9 mber 10 8 mber 0 0 recky 2 0		66	0	0 0	0	62.2	62	29	25	6	1	24		50	2	0
errier 6 9 rnandez 10 8 imber 0 0 recky 2 0	1 7.71	9	0	0 0	0	7.0	12	6	6	1	0	2		5	0	0
mber 0 0 recky 2 0	9 5.19	76	0	0 0	1	7.0 76.1	84	47	44	12	0	37		59	2	Ò
imber 0 0 recky 2 0	8 5.48	23	23	2 0	0	139.2	199	93	85	18	1	29		54	2	1
recky 2 0	0 4.63	5	0	0 0	0	11.2	11	6	6	4	1	5		6	0	0
	0 4.58	16	0	0 0	0	17.2	19	9	9	2	0	8		6	0	0
	4 3.91	14	14	0 0	0	76.0	74	40	33	7	1	32		67	3	0
jares 0 1	1 0.87	10	0	0 0	0	10.1	3	1	1	0	0	0		5	1	0
than 1 2	2 1.33	68	0	0 0	39	67.2	3 43	13	10	5	2	18		74	2	0
shek 0 1	1 4.73	15	0	0 0	0	13.1	12	7	7	2	0	4		15	0	0
rkins 12 4	4 4.41		26	0 0	0	151.0	183	81	74	25	3	39		74	2	1
yes 3 0	0 2.33	26 75	0	0 0	0	46.1	40	12	12	4	2	15		39	5	0
icon 2 2	2 6.11	24	0	0 0	0	28.0	33	21	19	5	2	16		20	3	0
owey 12 11		27	27	3 2	0	160.1	161	74	71	22	4	24		123	1	0
TALS 88 75		163	101	5 10	42 1	459.0	1568	745	675	183	31	406		995	45	4
				15000	College	200	10 11 1		1178	100				550		12
	2,040.1.0			2009	TWILL	e en	TISTO	·C			0-0000	(2000)				
atting: (3rd in A.L.)	110200			6003	T WIN.	J J1/	TI STILL		100				HUX			Y.
AYER AVG	G	AB	R	Н	2B	3B	HR RBI	SH	SF	НВ	ВВ	SO	S	В	es	E
ker .000	33	6	0	0	0	0	0 0		0	0	0	1		0		0
ickburn .000		4	0	0	0	0	0 0	0	0	0	0	2		0	0	1
scher .235	33		14	32 70	3	1	2 12	0	1	3		35		0	0	1
brera .289	33 61	136			13	3	5 36	1	6	0	24 11	32		2	0 1	1
silla .202	61 59	242	42	46	7	3	0 17	2	1	3	22	36		1	0	5
ede .225	61		42 25	40								56		0	0	4
ddver .276	61 59	242		75	16	1	15 48	0	3	2	29					
	61 59 80 90 153	242	25	75 162	34	<u>1</u>	32 94	0	3	2	29 54	118		6	1	6
mez 229	61 59 80 90 153	242 228 333 588	25 42 93	75 162	34 15		32 94	0 0 7	3 2	6 4	54	118		6	7	6
mez .229	61 59 80 90 153 137	242 228 333 588 315	25 42	75 162 72	34 15	1 7 5	32 94 3 28	0 0 7	3 2 1	6 4	54 22	118 72	1	6	7 1	6 1 2
mez .229 rris .261	61 59 80 90 153	242 228 333 588	25 42 93 51	75 162	34 15	1 7 5 1	32 94 3 28 6 37	0 0 7 1 0	3 2 1 6	2 6 4 3	54	118 72 78	1	6.4	1 7 2 1	6 1 2
mez .229 rris .261 ber .500	61 59 80 90 153 137 123	242 228 333 588 315 414 2	25 42 93 51 44 0	75 162 72 108 1	34 15	1 7 5 1 0	32 94 3 28	0 0 7 1 0	3 2 1 6 0	2 6 4 3 0	54 22 29	118 72	1	6.4	1 7 2 1 0	6 1 2 0
mez .229 rris .261	61 59 80 90 153 137	242 228 333 588 315	25 42 93 51 44	75 162 72	34	1 7 5 1 0 0 2	32 94 3 28 6 37 0 0	0 0 7 1 0 0	3 2 1 6 0	2 6 4 3 0	54 22 29	72 78 0	1	6 4 0 0		6 1 2 0 0



97 180 28 46 50 112 .444 .381 .363 .000 .337 .299 .000 .392 .303 .308

...that the Twins club record for consecutive wins against a given opponent is 17, set against Boston between June 2, 1965 and May 7, 1966. They beat the Red Sox 15 straight times in 1965 and twice more to begin the 1966 season before losing in the first game of a doubleheader May 8, 1966.

Morales Morneau Pavano

Punto Redmond Slowey

Young

.311 .274 .000

.000 .311 .232 .284

						50	09	TWI	INS STA	ATISTI	CS								
Pitching: (11th in /																			
PITCHER	W	_00 L	ERA	G	GS	CG	SH	SV	IP.	Н	R	ER	HR	HB	BB	80	WP	BK	BAA
Baker	15	9		33	33	1	. 1	0	200.0	190	99	97	28	4	48	162	4	0	.247
Blackburn	11	11	4.03	33	33	3	0	0	205.2	240	103	92	25	3	41	98	2	0	.290
Crain	7	4	4.70	56	0	0	0	0	51.2	48	28	27	3	5	27	43	1	10	.250
Duensing	5	2	3.64	24	9	0	0	0	84.0	84	37	34	7	3	31	53	1	0	.263
Gabino	0	0	17.18	2	1	0	0	0	3.2	9	7	7	1	0	5	2	0	0	450
Guerrier	5	1	2.36	79	0	0	0	1	76.1	58	23	20	10	4	16	47	6	0	.207
lenn	0	3	7.15	14	0	0	0	0	11.1	9	9	9	9	1	8	9	0	0	225
(ерре!	1	1	4.83	37	0	0	0	0	54.0	63	30	29	4	5	21	32	2	0	.297
iriano	5	13	5.80	29	24	0		0	136.2	147	93	88	21	6	65	122	5		.279
Mahay	1	0	2.00	16	. 0	0	0	0	9.0	7	3	2	1	2	3	8	1	0	206
Manship	1	1	5.68	11	5	0	0	0	31.2	39	21	20	4	1	15	21	2	0	.310
Mijares	2		2.34	71	0	0	0	0	61.2	50	17	16	7	2	23	55	0		224
Morillo	0	0	22.50	3	0	0		0	2.0	3	5	5	1	0	3	1	0	0	.333
Mulvev			27.00	2		0		0	11	6	A	A		0	0		1		.600
Vathan			2.10	70				47	68.2	42	16	16	7	2	22	89	4		.171
avano		····· 1	4.64	12	12			0	73.2	85	39	38		3	16	59	1		.284
Rauch			1.72	17				0	15.2	13	3	3		j	6	14			.245
Slowev	10	3	4.86	16	16				90.2	113	50	49	15	5	15	75	3		.309
TOTALS	87	76		163	10	4	7	48	1453.0	1542	76	5 72	6 185	58	466	1052	43	3	.272

					2010	TWIN	IS ST	ATI:	STICS									
atting: (3rd in A.L.)			i i i i i i i i i i i i i i i i i i i	272		All8				334.	8							
LAYER	AVG	G	AB	R	H	2B	3B	HR	RBI	SH	SF	HB	BB	SO	SB	CS	E	0
aker	.000	29	3	0	0	0	0	0	0	1	0	0	0	2	0	0	1	.0
lackburn	.000	28	1	0	0	0	0	- 0	0	0	0	0	0	0	0	0	2	.(
utera	.197	28 49 69	142	12	28	6	1	2	13	3	2	4	4	25	0	0	5	
asilla	.276	69	152	26	42	7	4	1	20	4	1	0	13	17	6	- 1	5	
rain	.000	71	1	0	0	0	0	0	0	0	0	0	0	1	0	0	1	.(
uddyer	.271	157	609	93	165	37	5	14	81	0	4	4	58	93	7	3	6	
uensing	.000	53	1	0	0	0	0	0	0	0	0	0	0	1	0	0	0	.(
ardy	.268	101	340	44	91	19	3	6	38 37	3	4	0	28	54	1	1	11	.3
udson	.268	126	497	80	133	24	5	6	37	5	3	4	28 50	87	10	3	8	
ughes	.286	2	7	1	2	0	0	1	1	0	0	0	0	3	0	1	0	.2
ubel	.249	143	518	68	129	23	3	21	92	0	5	3	56	116	0	1	5	.3
riano	.000	31	2	0	0	0	0	0	0	0	0	0	0	1	0	0	1	.(
anship	.000	13	1	0	0	0	0	0	0	0	0	0	0	1	0	0	0	.(
lauer	.327	137	510	88	167	43	1	9	75	0	6	3	65	53	1	4	3	
lorales	.194	19	36	4	7	2	0	0	7	0	2	0	6	14	0	0	0	.2
lorneau	.345	81	296	53	102	25	1	18	56	0	2	0	50	62	0	0	1	
avano	.500	32	6	0	3	0	0	0	0	2	- 0	0	0	2	0	0	0	
louffe	.146	22	41	7	6	1	0	2	6	2	1	0	0	14	0	0	1	
unto	.238	88	252	24	60	11	1	1	20	4	3	1	28	50	6	2	8	
amos	.296	7	27	2	8	3	0	0	1	0	0	1	0	3	0	0	0	.3
auch	.000	59	0	0	0	0	0	0	0	1	0	0	0	0	0	0	0	.(
epko	.228	58	127	19	29	6	0	3	9	1	0	5	13	38	3	2	0	
evere	.179	13	28	1	- 5	0	0	0	2	0	0	0	2	5	0	1	- 1	.2
lowey	.000	13 31	28 2	0	0	0	0	0	0	1	0	0	0	1	0	0	2	2
pan	.264	153	629	85	166	24	10	3	58	10	2	4	60	74	26	4	4	
nome	.283	108	276	48	78	16	2	25	59	0	2	2	60	82	0	0	0	
olbert	230	48	87	8	20	4	3	1	18	1	3	0	9	18	1	1	2	.2
alencia	.311	85	299	30	93	18	1	7	40	0	3	0	20	46	2	0	6	3
oung	.298	153	570	77	170	46	1	21	112	0	9	6	28	81	5	4	4	
OTALS	.274	163	5608	817	1539	271	40	172	770	51	57	45	585	1021	85	32	76	.3

Pitching: (5th in A.L.) PITCHER Baker Blackburn 277 302 287 247 215 500 247 500 211 094 219 252 252 293 268 266 337 268 300 280 148 4.49 5.42 43 Blackburn Burnett Capps Crain Delaney Duensing Flores 5.29 2.00 3.04 47.2 27.0 68.0 52 24 53 9.00 2.62 4.91 1.0 130.2 3.2 5.2 9.2 71.0 191.2 34.0 29.0 32.2 9.0 221.0 122 3.18 0.00 3.17 Fox Fuentes Guerrier Liriano Mahay Manship 3.62 3.44 5.28 3.31 5.00 3.75 Mijares Neshek Pavano 227 29 61 Perkins Rauch Slama 21.2 57.2 4.2 155.2 4.45 80



...that five Minnesota Twins have won American League Rookie of the Year honors. Tony Oliva (1964), Rod Carew (1967), John Castino (1979), Chuck Knoblauch (1991) and Marty Cordova (1995) have each been named the league's top first-year performer.

					2011	TWI	NS S1	TATIS	TICS								
atting: (11th in A		1	1							unit S	100				3		
LAYER	AVG .400	G	AB 5	R 0	H 2	2B	3B 0	HR 0	RBI	SH 0	SF H			D SB 1 0	0	E	
aker enson	.239	23 21		3	17	6		0	0	0			0 3 2		2	0	
lackburn	.000	26	71		1/.				2	ö		0	0 1			2	2
utera	.167	93	234	19	39	9	1		23			2 1					
asilla		07	323	52	84	21			21			3 2				11	
uddyer	.260 .284	97 139	529	70	150	29		20	70			4 4	8 9			A	,
	.301	23	73		22	43		20	/				4 1				
inkelman		Z3				l			4			1		2 0	<u>V</u> .		
uensing	.000 .118	33	4	0	0		U					0				4	
olm	8	6	17			1	U	0				U		4 0			
ughes	.223	96	287	31	64	12	0	/	30	2		3 2		9 3	2		
ıbel	.273	99	366	37	100	21		12	58	0	.2	1 3			1		
riano	.500	26	2	0	1	0		0		0	0	0		0 0	0	(
auer	.287	82	296	38	85	15		3	30	0	2	3 3			0	5	
orneau	.227	69	264	19	60	16	0	4	30	0	2	3 1	9 4		0	1	
shioka	.226	68	221	. 14	50	5	0	. 0	19	3	0	1 1	5 4		. 4	12	
ırmelee	.355	21	76	8	27	6	0	4	14	0	0		2 1	3 0	. 0	2	2
ivano	.000	33	6	0	0	0	0	0	0	0	0		0	4 0	0	2	2
ouffe	.238	81	286	47	68	18	1	8	31	2	3	4 2	5 7	1 3	3	12	2
pko	.226	67	133	21	30	2	0	2	11	3	0	2	6 3	8 7	2	1	1
vere	.267	117	450	56	120	9	5	0	30	3	0	2 2	6 4	1 34	9	7	7
vera	.144	45	104	9	15	3	0	1	5	0	1	1	8 3	2 0	0	3	3
oan	.264	70	284	37	75	11	5	2	16	0	0	0 2	7 3	6 6	1		
ome	.243	71	206	21	50	12	0	12	40	0	1	0 3)
bert	.198	87	207	21	41	10	2		11	A	Ď	4 1	1 3	1 3		6	
soni	.203	60	172	20	35	7	1	5	22	0	0		4 4			3	
alencia	.246	154	564	63	139	28	2	15	72	0	4	0 4			6	18	
oung	.266	84	305	26	81	20			32				0		0	19	
ITALS	.247	162	5487	619	1357	259		103	572	31	2 25 3	0 1 7 44			39	119	
ITALS itching: (13th in <i>l</i>	.247 A.L.)	162	5487	619	1357	259	25		572	31	25 3	7 44	0 104	8 92	39	119	3
ITALS itching: (13th in <i>i</i> TCHER	.247 A.L.) W I	162 ERA	5487 G	619 GS	1357 CG S	259 H SV	1 25 IF		572 H	31 R	25 3 ER H	7 44 R H	0 104 B BI	8 92 B SI	39 D W	119 P B	9
ITALS itching: (13th in <i>I</i> TCHER aker	.247 A.L.) W <u>I</u> 8 6	162 ERA 3.14	5487 G 23	619 6S 21	1357 CG S	259 H SV 0 0	25 IF 134.2	2 1	572 H 26	R 50	25 3 ER H 47 1	7 44 R H	0 104 B Bl 4 3:	8 92 8 SI 2 12	39 0 W	119 P BP 4 0	((
TALS tching: (13th in <i>1</i> TCHER oker ackburn	.247 A.L.) W 1 8 6 7 10	162 ERA 3.14 4.49	5487 G 23	619 6S 21 26	1357 CG S 1	259 H SV 0 0 0	134.2 148.1	21 1 1	H 26	31 R 50 91	25 3 ER H 47 1 74 1	7 44 R H 5	0 104 B Bl 4 3: 4 5	8 92 8 SI 2 12	39 0 W	119 P BF 4 C	(()
ITALS itching: (13th in I TCHER sker ackburn rnett	.247 A.L.) W <u>I</u> 8 6	162 ERA 3.14 4.49 5.51	5487 6 23 26 66	619 6S 21 26 0	1357 CG S 1 1	259 H SV 0 0 0 0	1 25 134.2 148.1 50.2	2 1 1 1	H 26 33	R 50 91 32	25 3 ER H 47 1 74 1 31	7 44 R H 5 9	B BI 4 3: 4 5: 8 2	8 92 8 SI 2 12 4 7, 1 3.	39 D W 3 6	P BF 4 . 0 5 . 0 2 . 0	())
ITALS itching: (13th in I TCHER iker ackburn irnett ipps	.247 A.L.) W I 8 6 7 10 2 5 4 7	ERA 3.14 4.49 5.51 4.25	5487 G 23	619 6S 21 26 0	1357 CG S 1 1 0 0	259 H SV 0 0 0 0 0 0 0 15	134.2 148.1 50.2 65.2	2 1 1 1 2	H 26 33 50	R 50 91 32 31	ER H 47 1 74 1 31 31 1	7 44 R H 5 9 4 0	0 104 B Bl 4 3: 4 5	8 92 8 SI 2 12 4 7 1 3 3 3	39 D W 3. 6. 3.	P BM 4 0 5 0 2 0	())
ITALS itching: (13th in / TCHER aker ackburn rmett appps uddyer	.247 A.L.) W I 8 6 7 10 2 5 4 7 0 0	ERA 3.14 4.49 5.51 4.25	5487 6 23 26 66	619 6S 21 26 0	1357 CG S 1 1 0 0 0	259 H SV 0 0 0 0 0 0 0 15 0 0	134.2 148.1 50.2 65.2	2 1 1 1 2	H 26 33 50 66 2	R 50 91 32 31	ER H 47 1 74 1 31 31 1 0	7 44 R H 5 9 4 0	B BI 4 3: 4 5: 8 2	8 92 8 SI 2 12 4 7 1 3 3 3	39 D W 3 3 6 3 4	P BM 4 0 5 0 2 0 1 0	())))
TALS tching: (13th in I TCHER ker ackburn rnett pps ddyer amond	.247 A.L.) W 1 8 6 7, 10 2 5 4 7 0 1 1 5	162 ERA 3.14 4.49 5.51 4.25 0.00 5.08	5487 6 23 26 66 69 1	619 6S 21 26 0 0 0	1357 CG S 1 1 0 0 0	259 H SV 0 0 0 0 0 0 0 15 0 0 0 0	134.2 148.1 50.2 65.2 1.0 39.0	2 1 1 1 2 2	572 H 26 33 50 66 2	8 50 91 32 31 0 25	ER H 47 1 74 1 31 31 1 0 22	7 44 R H 5 9 4 0 0 0	B Bi 4 3. 4 5. 8 2 4 1. 0 0	8 92 8 Si 2 12 4 7 1 3 3 3 1	39 D W 3 6 6 3 4 D	P BM 4 0 5 0 2 0 1 0 0 0 3 0	())))
TALS tching: (13th in / ICHER ker ackburn rnett pps ddyer amond ensing	.247 A.L.) W I 8 6 7 10 2 5 4 7 0 0	162 ERA 3.14 4.49 5.51 4.25 0.00 5.08 5.23	5487 6 23 26 66 69 1 7 32	619 6S 21 26 0 0 7 28	1357 CG S 1 0 0 0 1	259 H SV 0 0 0 0 0 0 0 15 0 0	134,2 148,1 50,2 65,2 1,0 39,0	2 1 1 1 2 2 2 1	572 H 26 33 50 56 2 51	8 50 91 32 31 0 25 102	ER H 47 1 74 1 31 31 1 0 22 94 2	7 44 R H 5 9 4 0 0 0	B Bi 4 3: 4 5: 8 2 4 1: 0 0 1 1 5:	8 92 8 SI 2 12: 4 7: 1 3: 3 3: 1 1: 7 1: 2 11:	39 D W 3 6 6 3 4 0 9	P BK 4 0 5 0 2 0 1 0 0 0 3 0	())))
ITALS itching: (13th in A TOHER ackburn Arrett appps Addyer amond Jensing	.247 A.L.) W 1 8 6 7, 10 2 5 4 7 0 1 1 5	ERA 3.14 4.49 5.51 4.25 0.00 5.08 5.23 3.92	5487 6 23 26 66 69 1 7 32 45	619 6S 21 26 0 0 7 28 0	1357 CG S 1 1 0 0 0 0 1 1 0	259 H SV 0 0 0 0 0 0 0 0 0 15 0 0 0 1 0 0 0 1 0 1 0	134.2 148.1 50.2 65.4 1.0 39.0 161.2	2 1. 1. 2. 2. 2. 3. 3. 3. 3. 3. 3. 3. 3. 3. 3. 3. 3. 3.	572 H 26 33 50 66 2 51 33 45	8 50 91 32 31 0 25	ER H 47 1 74 1 31 31 31 0 22 94 2	7 44 R H 5 9 4 0 0 0 3 1	B Bi 4 3. 4 5. 8 2 4 1. 0 0	8 92 8 S(2 12: 4 7/ 1 3: 3 3: 7 1: 2 11:	39 D W 3 6 6 3 4 0 9	P BM 4 0 5 0 2 0 1 0 0 0 3 0 3 0 2 0	()))))
TALS ttching: (13th in) TCHER iker ackburn urnett upps uddyer amond eensing matrait acker	.247 A.L.) W I 8 6 7 10 2 2 4 7 0 0 1 5 9 14 1 3 0 0	ERA 3.14 4.49 5.51 4.25 0.00 5.08 5.23 3.92 0.00	5487 6 23 26 66 69 1 7 32 45 2	619 6S 21. 26. 0. 0. 7. 28. 0.	1357 CG S 1 1 0 0 0 0 1 0 0 0	259 H SV 0 0 0 0 0 0 0 0 0 0 15 0 0 0 1 0 0 1 0 0 0 1 0	134.2 148.1 50.2 65.4 1.0 39.0 161.1 41.1	2 1 1 1 2 2 2 1 1 1 2 1	572 H 26 33 50 66 2 51 33 45 4	R 50 91 32 31 0 0 25 102 22 1	ER H 47 1 74 1 31 31 1 0 22 94 2	7 44 R H 5 9 4 0 0 0 3 1 7	B B B 4 3:4 5:5 8 2:4 1:0 0 0 0 1 1 5:1 2:0 0	B SI SI SI SI SI SI SI SI SI SI SI SI SI	39 D W 3	P BM 4 0 5 0 2 0 1 0 3 0 3 0 2 0 0 0	
TALS TCHER ker ackburn mett ppps dddyer amond ensing mattait cker andriks	.247 A.L.) W 1 8 6 7, 10 2 5 4 7 0 1 1 5	ERA 3.14 4.49 5.51 4.25 0.00 5.08 5.23 3.92 0.00 6.17	5487 6 23 26 66 69 1 7 32 45 2	619 6S 21. 26. 0. 0. 7. 28. 0. 0. 4.	1357 CG S 1 1 0 0 0 1 0 0 0 0 0 0 0 0 0 0 0 0 0	259 H SV 0 0 0 0 0 0 0 0 0 0 15 0 0 1 0 0 0 0 1 0 0 0 0 0 0 0 0 0 0 0 0	148.1 134.2 148.1 50.2 65.4 1.0 39.0 41.1 5.1 23.1	2 1. 1 1. 2 2 2 0 0 0	572 H 26 33 50 66 2 51 33 45 4	R 50 91 32 31 0 25 102 22 1 16	ER H 47 1 74 1 31 31 0 22 94 2 18 0 16	7 44 R H 5 9 4 0 0 0 3 1	B BI 4 3.4 5.4 1.0 0 1.1 5.1 1.2 0.0 0.0 0.0 0.0 0.0 0.0 0.0 0.0 0.0 0	B SI 2 122 4 7, 1 3, 3 3 3, 1 1 122 11. 5 12, 6 1,	39 0 W 3 6 3 4 0 9 5 9 2	119 P BF 4 0 5 0 1 0 0 0 3 0 2 0 0 0 1 0	(K)
TAÏS tching: (13th in) TCHER ker ackburn mrett upps ddyer amond ensing matrait cker endriks	.247 A.L.) W I 8 6 7 10 2 2 4 7 0 0 1 5 9 14 1 3 0 0	ERA 3.14 4.49 5.51 0.00 5.08 5.23 3.92 0.00 6.17 5.47	5487 6 23 26 66 69 1 7 32 45 2 4 26 45 26 45 26 45 26 45 26 45 45 46 46 46 46 46 46 46 46 46 46	619 6S 21 26 0 0 7 28 0 0 4	1357 CG S 1 1 0 0 0 0 1 0 0 0 0 0 0 0 0 0 0 0 0	259 H SV 0 0 0 0 0 0 0 0 0 15 0 0 0 1 0 0 0 0 1 0 0 0 0 0 0 0 0 0 0 0	134.2 134.2 148.1 50.2 65.4 1.0 161.2 41.1 5.1 23.2	2 1 1 1 2 2 2 0 0 0 1 1 1 1	H 26 33 50 66 2 2 51 33 45 4 29	R 50 91 32 31 0 0 25 102 22 1 16 20	ER H 47 1 74 1 31 31 1 0 22 94 2 18 0 16 15	7 44 R H 5 9 4 0 0 0 3 1 7	B BI 4 3.3 4 5.8 8 2.4 1.1 0 0 1 5.2 0 0 1 0 0 0	B SI 92 B SI 12 4 7 1 3 3 3 3 1 7 1 12 1 12 4 6 11 3 1	39 0 W 3 6 3 4 0 9 5 9 2 6 4	P BM 4 0 5 0 1 0 0 0 3 0 2 0 0 0 1 0 1 0	(K)
TAL'S tching: (13th in / TCHER ker ackbum mett upps ddyer amond ensing umatrait cker ev ey gighes	.247 M.L.) 8 6 7 10 2 2 7 0 0 1 1 1 3 1 3 0 0 2 1 1 7	ERA 3.14 4.49 5.51 4.25 0.00 5.08 5.23 3.92 0.00 6.17 5.47 9.95	5487 6 23 26 66 69 1 7 32 45 26 4 26 15	619 6S 21 26 0 0 7 28 0 4 0 0	1357 CG S 1 1 0 0 0 1 0 0 0 0 0 0 0	259 H SV 0 0 0 0 0 0 0 0 15 0 0 0 1 0 0 1 0 0 0 0 0 0 0 0 0 0 0 0 0	134.2 148.1 134.2 148.1 10.3 10.3 10.1 161.2 41.1 5.1 23.1 24.2	2 1 1 1 2 2 2 3 3 3 1 1 1 1	572 H 266 33 50 566 2 51 33 45 4 29 34	R 50 91 32 31 0 0 25 102 22 1 16 20 14	ER H 47 1 74 1 31 31 0 22 94 2 18 0 16	7 44 R H 5 9 4 0 0 0 3 1 7	B B B 4 3.3 4 5.5 8 2 4 1.0 0 1 1 5.1 1 2.0 0 0 0 0 0 0 1.1 1 1 2.0 0 0 0 0 1.1 1 1 1 1 1 1 1 1 1 1 1 1 1	B SU 92 B SU 12: 12: 4 7: 1 33 3 3 3: 1 1: 1 5: 2 4: 4 6: 1 1: 3 3: 1 1: 1 8: 1 1: 8: 1 1: 8: 1 1: 8: 1 1	39 0 W 3 3 6 3 4 0 9 9 9 9 2 6 4 1	P Bk 4 0 5 0 1 0 0 0 3 0 2 0 0 0 1 0 1 0 1 0 1 0 0 0 0 0 1 0 0 0 0	(K)
tching: (13th in i TCHER Ker ker ker ker ker ker ker ker ker ker k	.247 W 1 8 6 7 10 2 9 9 14 9 1 9 16 0 0 2 1 0 0 0 0 0 0 0 0 0 0 0	ERA 3.14 4.49 5.51 4.25 0.00 5.08 5.23 3.92 0.00 6.17 5.47 9.95 6.10	5487 6 23 26 66 69 1 7 32 45 2 4 26 15 8	619 6S 21 26 0 0 7 28 0 0 4 0 0	1357 CG S 1 1 0 0 0 1 0 0 0 0 0 0 0	259 H SV 0 0 0 0 0 0 0 0 15 0 0 0 1 0 0 1 0 0 0 0 0 0 0 0 0 0 0 0 0	134.2 134.2 148.1 150.2 10.1 161.2 15.1 23.1 24.2 12.2 10.1	2 1. 1. 2. 2. 3. 3. 3. 3. 3. 3. 3. 3. 3. 3. 3. 3. 3.	572 H 266 33 500 566 2 51 33 45 4 29 34 19 12	R 50 91 32 31 0 25 102 22 1 16 20 14 7	ER H 47 1 74 1 31 31 1 0 22 94 2 18 0 16 15 14 7	7 44 R H 5 9 4 0 0 0 3 1 7	B B B 4 3.4 5.5 4 1.0 0 1 1 5.1 2.0 0 1 1 2.0 0 1 1 2.0 0 1 1 2.0 0 1 1 2.0 0 1 1 1 2.0 0 1 1 1 1 1 1 1 1 1 1 1 1 1 1 1 1 1 1	B SU 92 B SU 12 4 77 1 33 3 3 3 7 11 2 11 5 2 4 6 1 33 1 1 4 1	39 0 W 3 3 6 3 4 0 9 9 2 2 6 4 1	P Bk 4 0 5 0 2 0 1 0 3 0 2 0 2 0 1 0 1 0 1 0 0 0 1 0 0 0 0 0 0 0 0 0 0	(K)
TALS tching: (13th in) TCHER ker ackburn mett mett moett mond metral mond matrait cker ndriks ey ey ghes mes mes minn mes	.247 M.L.) 8	ERA 3.14 4.49 5.51 4.25 0.00 5.08 5.23 3.92 0.00 6.17 5.47 9.95 0.00 6.10 6.10	5487 6 23 26 66 69 1 7 32 45 2 4 26 8 20 20 20 20 20 20 20 20 20 20	619 6S 21 26 0 0 7 28 0 0 4 0 0 0 28 0 0 0 29 10 10 10 10 10 10 10 10 10 10	1357 CG S 1 1 0 0 0 0 0 0 0 0 1 0 0 0 1 1 0 1	259 H SV 0 0 0 0 0 0 0 15 0 0 0 1 0 0 0 0 0 0 0 0 1 0 0 0 0 1 0 0 0 0	25 134.2 148.1 50.2 51.0 39.0 161.2 41.1 5.1 23.1 24.2 12.2 134.1	2 1. 1. 2	572 H 26 33 50 66 2 51 33 45 4 29 34 19 12 25	R 50 91 32 32 31 0 25 102 22 1 16 20 14 7 7 81	ER H 47 1 74 1 31 31 1 0 22 94 2 18 0 16 15 14 7 7 7 76 1	7 44 R H 5 9 4 0 0 0 3 1 7 0 3 4 4 4 1 4 4	B B B 4 3.4 5.5 8 2.4 1.0 0 1.1 5.1 0 0 0 0 1.1 1.2 0 0 0 1.1 1.2 0 0 0 0 1.1 1.2 0 0 0 0 1.1 1.2 0 0 0 0 0 0 0 0 0 0 0 0 0 0 0 0 0 0 0	B S1 S2 12: 12: 4 7: 1 3: 3 3: 1 1: 5 2: 4 4: 6 1: 3 3: 1 1: 5 4: 4 4: 5 11: 5	39 0 W 3 3 6 3 4 0 9 9 2 2 6 4 1	P B# 4 0 0 5 0 0 0 0 0 0 0 0 0 0 0 0 0 0 0 0	(())))))))))))))))))))))))))))))))))))
TALS tching: (13th in I TCHER ker sker sker skebun met pps ddyer amond ensing matrait keker ndriks ey, ghes iano mship	.247 W 1 8 6 7 10 2 9 9 14 9 1 9 16 0 0 2 1 0 0 0 0 0 0 0 0 0 0 0	ERA 3.14 4.49 5.51 4.25 0.00 5.08 5.23 3.92 0.00 6.17 5.47 9.95 6.10 5.08	5487 6 23 26 66 69 1 7 32 45 26 15 8 26 15 26 45 26 15 26 45 26 45 26 45 45 45 45 45 45 45 45 45 45	619 6S 21 26 0 0 0 7 7 28 0 0 0 0 0 0 0 0 0 0 0 0 0	1357 CG S 1 1 0 0 0 0 0 0 0 0 1 0 0 1 0 0 1 0	259 H SV 0 0 0 0 0 0 0 0 0 0 15 0 0 0 0 0 0 0 0 0 0 0 0 0 0 0 0 0 0 0	25 134.2 148.1 50.2 65.2 1.0 39.0 161.2 41.1 23.1 24.2 10.1 134.1	2 1. 1. 2	572 H 26 33 50 66 2 51 33 45 4 29 34 19 12 25	R 50 91 32 31 0 0 25 102 22 1 16 20 14 7	ER H 47 1 74 1 31 1 0 22 94 2 18 0 16 15 14 7 76 1	7 44 R H 5 9 4 0 0 0 3 1 7	B BI 4 3.4 5.5 8 2.2 4 1.1 5.5 1 2.2 0 0 1.1 1.5 5.1 2.7 0 0 7.7 7.7 0 0 7.7 7.7 0 0 1.0 1.0 1.0 1.0 1.0 1.0 1.0 1.0 1.0	B SI 22 1224 77 1 33 33 33 1 1 2 11 25 2 11 1 2 11 1 3 3 1 1 1 1 1 1 1 1 1 1 1 1 1 1 1	39 W 3. 6. 9. 9. 9. 2. 6. 4. 1. 8. 2. 2.	119 BW 44 CC CC CC CC CC CC CC CC CC CC CC CC	K ())))))))))))))))))
TALS tching: (13th in I TCHER ker ackburn unett upps ddyer amond ensing matrait acker endriks eye gipes mes aino anship aiares	.247 M.L.) 8	ERA 3.14 4.49 5.51 4.25 0.00 5.08 5.23 3.92 0.00 6.17 5.47 9.95 6.10 5.09 8.09 4.59	5487 6 23 26 66 69 1 7 32 45 26 15 8 26 55 58	619 6S 21 26 0 0 7 28 0 0 4 0 0 0 28 0 0 0 29 10 10 10 10 10 10 10 10 10 10	1357 CG S 1 1 0 0 0 0 0 0 0 0 1 0 0 1 0 0 1 0	259 H SV 0 0 0 0 0 0 0 15 0 0 0 1 0 0 0 0 0 0 0 0 1 0 0 0 0 1 0 0 0 0	154.25 134.2 148.1 150.2 10.3 1	2 1 1 2 2 2 3 3 3 3 3 3 3 3 3 3 3 3 3 3	572 H 26. 33 50 62 21 51 93 45 45 49 19 12 25 55 53	R S 91 32 32 31 0 25 102 22 1 16 20 14 7 81 81 33 31	ER H 47 1 74 1 31 31 1 0 22 94 2 18 0 16 15 14 7 7 7 76 1	7 44 R H 5 9 4 0 0 0 3 1 7 0 3 4 4 4 1 4 4	B B B 4 3.4 5.5 8 2.4 1.0 0 1.1 5.1 0 0 0 0 1.1 1.2 0 0 0 1.1 1.2 0 0 0 0 1.1 1.2 0 0 0 0 1.1 1.2 0 0 0 0 0 0 0 0 0 0 0 0 0 0 0 0 0 0 0	B SI 2 122 124 77 1 33 3 3 3 3 3 3 3 3 3 3 3 3 3 3 3 3	39 W 33 66 33 4 0 99 55 66 4 1 1 8 2 2 0	P B# 4 0 0 5 0 0 0 0 0 0 0 0 0 0 0 0 0 0 0 0	K ())))))))))))))))))
tching: (13th in I TCHER Ker ker ker ker ker ker ker ker ker ker k	.247 M.L.) 8	ERA 3.14 4.49 5.51 4.25 0.00 5.08 5.23 3.92 0.00 5.47 5.47 9.95 6.10 4.59 4.84	5487 6 23 26 66 69 1 7 32 45 26 58 26 58 48	619 6S 21 26 0 0 0 7 7 28 0 0 0 0 0 0 0 0 0 0 0 0 0	1357 CG S 1 1 0 0 0 0 0 0 0 0 1 0 0 1 0 0 1 0	259 H SV 0 0 0 0 0 0 0 0 0 0 15 0 0 0 0 0 0 0 0 0 0 0 0 0 0 0 0 0 0 0	25 148.1 148.1 50.2 65.2 1 (61.2 41.1 23.1 24.2 12.2 10.1 134.1 3.3 49.0	2 1 1 2 2 2 3 3 3 3 3 3 3 3 3 3 3 3 3 3	572 H 26 33 50 50 50 50 51 51 52 51 52 55 55 53 38	R 50 91 32 31 0 25 102 22 1 16 20 14 7 7 81 3 31 26	ER H 47 1 74 1 31 1 0 222 94 2 18 0 16 15 17 7 76 1 3 1 3 1 3 1 3 1 4 7 7 7 6 1 3 2 25	7 44 R H 5 9 4 0 0 0 3 1 7 0 3 4 4 4 1 4 4	B BI 4 3.4 5.5 8 2.2 4 1.1 5.5 1 2.2 0 0 1.1 1.5 5.1 2.7 0 0 7.7 7.7 0 0 7.7 7.7 0 0 1.0 1.0 1.0 1.0 1.0 1.0 1.0 1.0 1.0	B SI 22 12 12 14 7 1 3 3 3 3 3 1 1 1 1 1 1 1 1 1 1 1 1 1	39 W 33 66 33 4 0 99 55 66 4 1 1 8 2 2 0	119 BW 44 CC CC CC CC CC CC CC CC CC CC CC CC	K ())))))))))))))))))
TAL'S tching: (13th in i TCHER Ker ackburn Innett	.247 M.L.) 8	ERA 3.14 4.49 5.51 4.25 0.00 5.08 5.23 3.92 0.00 6.17 5.47 9.95 6.10 5.09 8.09 4.59	5487 23 26 66 69 1 7 32 45 26 15 8 8 8 8 48 10	619 6S 21. 26. 0 0 7. 28. 0 0 4. 0 0 0 24. 0	1357 CG S 1	259 H SV 0 0 0 0 0 0 0 0 0 0 0 1 0 0 0 0 0 0 0 0	25 134.2 148.1 50.2 65.2 1.0 39.0 161.2 41.1 5.1 23.1 10.1 134.1 3.3 49.0 44.2	2 1. 1. 2. 2. 3. 3. 3. 3. 3. 3. 3. 3. 3. 3. 3. 3. 3.	572 H 26 33 50 56 2 2 51 33 4 29 34 19 12 25 5 5 33 8 13	R 50 91 32 31 0 25 102 22 1 16 7 7 81 3 3 31 26 6	ER H 47 1 74 1 31 31 31 1 0 22 994 2 18 0 16 15 14 76 1 3 25 24 6	7 44 R H 5 9 4 0 0 0 3 1 7 0 3 4 4 4 1 4 4	B BI 4 3.4 5.5 8 2.2 4 1.0 0 1 1.1 5.5 1 2.0 0 1.1 0.0 1 1.0 0.0 1.1 0.0 0.0 1.0 0.0 1.0 0.0 0.	B SI 2 122 124 77 1 33 3 3 3 3 3 3 3 3 3 3 3 3 3 3 3 3	39 W 33 66 33 4 0 99 55 66 4 1 1 8 2 2 0	119 BW 44 CC CC CC CC CC CC CC CC CC CC CC CC	K ())))))))))))))))))
TALS tching: (13th in i TCHER tching: (13th in i TCHER ackburn unett upet tddyer mond ensing matrait ccker endriks ey gy ghes mes lano naship lares than	.247 M.L.) 8	ERA 3.14 4.49 5.51 4.25 0.00 5.08 5.08 5.23 3.92 0.00 6.17 5.47 9.95 6.10 4.59 4.844 4.05	5487 6 23 26 66 69 1 7 32 45 26 58 26 58 48	619 619 21 26 0 0 7 28 0 0 0 4 0 0 0 24 0 0 0 0 0 0 0 0 0 0 0 0 0	1357 CG S 1 1 1 0 0 0 0 0 1 1 0 0 0 1 1 0 0 0 0	259 H SV 0 0 0 0 0 0 0 0 0 0 0 1 0 0 0 0 0 0 0 0	25 148.1 148.1 50.2 65.2 1 (61.2 41.1 23.1 24.2 12.2 10.1 134.1 3.3 49.0	2 1. 1. 2. 2. 3. 3. 3. 3. 3. 3. 3. 3. 3. 3. 3. 3. 3.	572 H 26 33 50 66 2 2 51 33 45 4 29 34 19 12 25 55 53 38 88 18 52	R 50 91 32 31 0 25 102 22 1 16 7 7 81 3 3 31 26 6	ER H 47 1 74 1 31 1 0 22 94 2 18 0 16 15 14 7 76 1 3 25 24 6 6	7 44 R H 5 9 4 0 0 0 3 1 7 0 3 4 4 4 1 4 4	B BI 4 3.4 5.5 8 2.2 4 1.0 0 1 1.1 5.5 1 2.0 0 1.1 0.0 1 1.0 0.0 1.1 0.0 0.0 1.0 0.0 1.0 0.0 0.	B SI B SI 2 12.2 2 1.2 2 1.1 1 3.3 3 3.3 3 3.3 7 1.1 2 11.3 5 .2 4 8 1 4 8 1 4 5 4 4 4 4 5 6 7 6 6 6 6 6 6 6 6 6 6 7 6 7 6 6 6 6 7	39 W W 33 3 5 6 5 5 5 5 5 5 5 6 6 6 6 6 6 6 6	119 BW 44 CC CC CC CC CC CC CC CC CC CC CC CC	K ())))))))))))))))))
tching: (13th in / TCHER ker ker ker ker ker ker ker mett pps ddyer amond ensing matrat ker ndriks ey ghes nes jano j	.247 M. I. 8. 6. 7. 11. 2. 5. 3. 7. 9. 14. 1. 3. 0. 2. 1. 9. 14. 0. 0. 2. 1. 9. 16. 0. 0. 2. 0	ERA 3.14 4.49 5.51 0.00 5.08 5.23 3.92 0.00 6.17 5.47 9.95 6.10 5.09 8.10 4.84 4.05 4.30	5487 6 23 26 66 69 1 7 45 26 15 8 26 15 8 45 26 15 8 45 26 15 8 45 26 15 15 15 15 15 15 15 15 15 15	619 619 21 26 0 0 0 0 28 0 0 0 0 0 0 0 0 0 0 0 0 0	1357 CG S 1 1 0 0 0 0 1 0 0 0 0 0 0	259 H SV 0 0 0 0 0 0 0 0 15 0 0 1 0 0 1 0 0 0 1 0 0 0 0 0 0 0 0 0 0	25 134.2 148.3 50.2 65.2 1.0 39.0 161.2 23.1 24.2 10.1 134.1 34.0 44.2 44.2 122.2	2 1. 1. 2. 2. 3. 3. 3. 3. 3. 3. 3. 3. 3. 3. 3. 3. 3.	572 H 26 33 50 66 2 2 51 33 45 4 29 34 19 12 25 55 53 38 88 18 52	R 50 91 32 31 0 25 100 2 2 1 1 1 6 20 14 7 7 81 3 31 2 6 6 6 6 123 1 1	25 3 ER H 47 1 74 1 31 31 0 22 94 2 18 0 16 15 1 17 7 76 1 25 24 6 6 6 06 2	7 44 R H 55 9 4 0 0 3 1 7 0 3 4 4 4 0 0 0 3 1 7 0 0 0 0 0 0 0 0 0 0 0 0 0	0 104 8 8 8 4 3. 4 5. 8 2 2 4 1. 0 1 5. 1 5. 1 2. 0 0 1 1 7 7 7 7 7 7 7 7 7 7 7 7 7 7 7 7 7 7 7	8 92 8 SI 12: 4 7, 1 33 3 3 3 3 3 3 3 3 3 3 3 3 3 3 3 3 3	39 W W W W W W W W W W W W W W W W W W W	119 BW 44 CC CC CC CC CC CC CC CC CC CC CC CC	(K)
TALS ttching: (13th in) TCHER iker ackburn urnett upps uddyer amond eensing matrait acker	.247 W 1 8 6 7 1 9 1 9 1 1 2 0 7 0 7 0 7 0 7 0 7 0 7 0 7 0	ERA 3.14 4.49 5.51 0.00 5.08 5.23 3.92 0.00 6.17 5.47 9.95 6.10 5.09 8.10 4.84 4.05 4.30	5487 23 26 66 69 1 7 32 45 26 15 8 8 8 8 48 10	619 6S 21 26 0 0 7 28 0 0 4 0 0 0 24 0 0 0 0 0 0 0 0 0 0 0 0 0	1357 CG S 1 0	259 H SV 0 0 0 0 0 0 0 0 0 15 0 0 0 1 0 0 0 0 0 0 1 0	25 134.2 148.1 50.2 10.3 39.0 161.2 41.1 5.1 24.2 12.2 12.3 49.0 49.0 44.1 13.1 49.0 61.2	2 1 1 1 2 2 2 1 1 1 2 2 2 2 2 2 2 2 2 2	572 H 66 633 60 66 2 15 15 15 15 15 2 2 2 5 5 5 6 6 7 6 6 7 7 7 7 8 8 8 8 8 8 8 8 8 8 8	81 31 32 31 32 31 32 31 32 32 31 31 32 32 31 31 32 32 31 31 32 32 31 31 32 32 31 32 31 32 31 32 31 32 31 32 31 32 31 32 31 32 31 31 32 31 32 31 31 32 31 31 32 31 31 32 31 31 31 32 31 31 31 31 31 31 31 31 31 31 31 31 31	25 3 ER H 47 1 74 1 31 1 31 2 22 94 2 18 0 16 15 1 14 7 76 1 3 25 24 6 6 2 17	R H H H H H H H H H H H H H H H H H H H	0 104 B B B 4 3.3 4 5.5 8 2 4 1.0 0 1.1 1.5 1.2 0.0 0.0 1.1 1.0 0.0 0.0 1.1 1.0 0.0 0	8 92 8 SI 12: 4 7, 1: 1 33 3 3; 1 7 1: 2 11: 2 11: 2 11: 4 1. 6 1: 8 1: 4 1. 4 1. 6 11: 4 1. 7 1: 7 1: 8 1: 8 1: 9 1: 9 1: 9 1: 9 1: 9 1: 9 1: 9 1: 9	39 W W W W W W W W W W W W W W W W W W W	119 BB BB BB BB BB BB BB BB BB BB BB BB BB	(K)
TALS tching: (13th in I ICHER Ker ackburn Irnett	.247 W 1 8 6 7 1 9 1 9 1 1 2 0 7 0 7 0 7 0 7 0 7 0 7 0 7 0	ERA 3.14 4.49 5.51 0.00 5.08 5.23 3.92 0.00 6.17 5.47 9.95 6.10 4.59 4.84 4.05 4.30 2.48	5487 6 23 26 66 69 1 7 32 45 26 15 86 65 58 48 48 48 65 58 65 58	619 62 21 26 0 0 0 7 7 7 28 0 0 0 0 0 0 0 0 0 0 0 0 0	1357 C6 S 1 1 0 0 0 0 1 1 0 0 1 0 0 0 1 0 0 0 0	259 H SV 0 0 0 0 0 0 0 0 0 0 0 0 0 0 0 0 0 0 0	25 1342 1483 502 652 10 10 10 134 12 10 134 134 134 137 137 138 139 149 161 178 188 188 188 188 188 188 18	2 1 1 1 2 2 2 1 1 1 2 2 2 2 2 2 2 2 2 2	572 H 66 633 60 66 2 15 15 15 15 15 2 2 2 5 5 5 6 6 7 6 6 7 7 7 7 8 8 8 8 8 8 8 8 8 8 8	81 50 91 32 31 0 25 10 16 20 17 7 81 3 3 31 26 6 123 19 0 0	25 3 ER H 47 1 74 1 74 1 31 31 1 0 22 94 2 18 0 16 1 17 7 3 3 15 1 17 6 1 3 25 26 6 06 2 17 0	7 44 R H 0 0 0 0 0 0 0 0 0 0 0 0 0 0 0 0 0 0 0	B BI 4	8 92 8 SI 2 122 1 1 3 3 3 3 7 1 1 7 12 1 1 2 1 1 4 6 1 3 1 4 4 7 7 7 7 0 100 1 6 6 2 6	39 W W 33 3 3 3 3 4 4 4 4 5 5 5 5 5 5 5 3 3 3 3	1189 P BW 44 C C C C C C C C C C C C C C C C C C	(K) (C) (C) (C) (C) (C) (C) (C) (C) (C) (C
tching: (13th in i CCHER ICHER ker ackburn rinett pps ddyer amond ensing matrait cker ndriks ey ghes mes iano iano iano iano iano iano iano iano	.247 W 1 8 6 7 1 9 1 1 5 0 7 0 7 0 7 0 7 0 7 0 7 0 7 0	ERA 3.14 4.49 5.51 4.25 0.00 5.08 5.23 3.92 0.02 6.17 5.47 9.95 6.10 5.09 8.10 4.59 4.84 4.05 4.30 6.66	\$\begin{align*} \textbf{c} & \text{c} & \tex	619 68S 21 26 0 0 0 7 7 28 0 0 0 0 0 0 0 0 0 0 0 0 0	1357 C6 S 1 1 0 0 0 0 0 0 1 1 0 0 0 0 0 0 0 0 0	259 H SV 00 0 0 0 0 0 0 0 0 0 0 0 0 0 0 0 0 0	25 IF 134.2 148.1 50.2 55.2 1.0 23.1 12.2 12.2 10.0 1334.1 3.1 44.2 12.2 61.2 22.0 61.2 22.0 61.2 22.5 65.2 65.2 65.2 65.2 65.2 65.2 65	2 1 1 2 1 2 2 3 3 3 3 3 3 3 3 3 3 3 3 3	572 H H 226 333 50 66 66 67 67 68 68 68 68 68 68 68 68 68 68 68 68 68	R 50 91 32 31 0 25 100 22 1 1 6 7 8 8 1 3 3 31 26 6 6 6 1 19 0 0 44 44	25 3 ER H 47 1 74 1 31 2 22 2 18 0 16 15 17 7 76 1 33 2 25 24 6 6 2 17 0 0 44 1	R H H G H H H H H H H H H H H H H H H H	B B B 4 3.3 4 5.5 8 2 4 1.1 5.1 5.1 2 0.0 1.1 5.0 0.0	8 92 8 SI 2 122 4 7, 1 3 3 3 3 3 1 2 11 2 11 2 11 4 4 4 4 7 0 10 1 6 2 5 3	39 W W W W W W W W W W W W W W W W W W W	119 BB BB BB BB BB BB BB BB BB BB BB BB BB	(C) (C) (C) (C) (C) (C) (C) (C) (C) (C)
tching: (13th in / ICHER ICHER ker sker sker sker sker sker sker sker	.247 W 1 8 6 7 1 9 1 1 5 0 7 0 7 0 7 0 7 0 7 0 7 0 7 0	ERA 3.14 4.49 5.51 4.25 0.00 0.50 0.00 0.00 0.00 0.00 0.00 0	5487 6 23 26 66 69 1 7 32 45 26 15 86 65 58 48 48 48 65 58 65 58	619 62 21 26 0 0 0 7 7 7 28 0 0 0 0 0 0 0 0 0 0 0 0 0	1357 CG S 1 1 0 0 0 0 0 0 0 0 0 0 0 0 0 0 0 0 0	259 H SV 0	25 1342 1483 502 652 10 10 10 134 12 10 134 134 134 137 137 138 139 149 161 178 188 188 188 188 188 188 18	2 1 1 2 2 2 3 3 3 3 3 3 3 3 3 3 3 3 3 3	572 H 66 633 60 66 2 15 15 15 15 15 2 2 2 5 5 5 6 6 7 6 6 7 7 7 7 8 8 8 8 8 8 8 8 8 8 8	R 50 91 32 31 0 25 100 22 1 1 6 7 8 8 1 3 3 3 1 26 6 6 1 1 9 0 4 4 4 4	25 3 ER H 47 1 74 1 31 2 22 2 18 0 16 15 17 7 76 1 33 2 25 24 6 6 2 17 0 0 44 1	7 44 H H H H H H H H H H H H H H H H H H	B BI 4 33 4 55 8 2 4 1. 5 1 2 0 1 1 5 1 2 0 7 7 0 7 0 7 0 7 0 7 0 7 0 7 0 7 0 7 0	8 92 8 SI 2 122 4 7, 1 3 3 3 3 3 1 1 2 11 2 11 4 7 4 7 4 7 6 10 10 10 10 16 16 16 16 16 16 16 17 18 18 18 18 18 18 18 18 18 18 18 18 18	39 W W W W W W W W W W W W W W W W W W W	1189 P BW 44 C C C C C C C C C C C C C C C C C C	(K (D) (D) (D) (D) (D) (D) (D) (D) (D) (D)

					2012	TWIN	S S1	ATIS	TICS									
Batting: (7th in A.L.)		8 8	201		51.08	1120	20	New Y	dis		118		54		1	9.3	8450	13
PLAYER	AVG	G	AB	R	Н	2B	3B	HR	RBI	SH	SF	HB	BB	SO	SB	CS	E	01
Burroughs	.118	10	17	0	2	1	0	0	1	0	0	0	1	3	0	0	. 0	.1
Butera	.198	42	111	7	22	6	0	1	5	0	0	2	9	26	0	0	1	.2
Carroll	.268	138	470	65	126	18	1	1	40	7	4	4	52	65	9	5	12	.3
Carson	.227	26	66	3	15	1	0	0	4	0	1	0	2	21	0	0	0	.2
Carson Casilla	.241	106	299	33	72	17	2	1	30	3	5	3	16	52	21	1	9	.2
Doumit	.275	134	484	56	133	34	1	18	75	0	8	7	29	98	0	0	5	.3
)ozier	.234	84	316	33	74	11	1	6	33	4	3	1	16	58	9	2	15	.2
scobar	.227	14	44	4	10	0	0	0	6	1	1	1	2	8	1	0	0	.2
lorimon	.219	43	137	16	30	5	2	1	10	3	0	0	10	30	3	1	- 7	.2
lerrmann	.056	7	18	0	1	0	0	0	1	0	0	0	1	5	0	0	0	.1
lughes	.200	4	10	0	2	0	0	0	2	0	1	0	0	4	1	0	1	.1
(omatsu	.219	15	32	2	7	0	0	0	1	0	1	0	4	3	0	0	1	.2
Mastroianni	.252	77	163	22	41	3	2	3	. 17	3	1	1	18	45	21	3	3	3
Mauer	.319	147	545	81	174	31	4	10	85	1	3	2	90	88	8	4	5	.4
Morneau	.267	134	505	63	135	26	2	19	77	0	10	- 6	49	102	1	- 0	6	.3
lishioka	.000	3	12	0	0	0	0	0	1	0	1	0	1	1	0	0	2	.0
Parmelee	.229	64	192	18	44	10	2	5	20	0	1	4	13	52	0	0	2	.2
louffe		119	422	56	99	19	1	24	55	0	2	4	37	92	. 1	3	19	.3
Revere	.294	124 128	511	70	150	13	6	. 0	32	6	4	3	29	54	40	9	0	3
pan			516	71	146	38	4	4	41	4	1	0	47	62	17	6	4	
homas	.143	12	28	2	4	1	0	1	4	0	. 0	1	0	16	0	0	0	.1
'alencia	.198	34	126	13	25	6	1	2	17	0	3	0	3	32	0	1	4	.2
Villingham	.260	145	519	85	135	30	1	35	110	0	6	14	76	141	3	2	4	.3
OTALS	.260	162	5562	701	1448	270	30	131	667	33	56	53	505	1069	135	37	107	.3



...to determine a team's 'magic number' in the pennant race, compute the number of games remaining, add one, then subtract the number of games ahead in the loss column of the standings of the closest opponent.

						2012	TW	INS ST	ATISTI	CS								
itching: (13th in <i>l</i>	A.L.)			8.45	100		201											
ITCHER	W	- 1	ERA	G	GS	CG SH	SV	IP	Н	R	ER	HR	HB	BB	SO	WP	BK	
lackburn	4	9	7.39	19	19	0 (0	98.2	143	81	81	23	1	26	42	2	0	.3
urnett	4	4	3.52	67	0	0 (0	71.2	71	33	28	4	3	26	36	6	0	7
urton	3	2	2.18	64	0	0 (5	62.0	41	21	15	5	5	16	55	0		
utera	0	0	0.00	1	0	0 (0	1.0	0	0	0	0	0	1	1	1	0	.0
apps	1	4	3.68	30	0	0 (14	29.1	28	13	12	5	0	4	18	3	0	.2
eduno	6	5	4.44	15	15	0 (0	79.0	69	40	39	10	5	53	57	5	0	7
e Vries	5	5	4.11	17	16	0 (0	87.2	88	48	40	16	4	18	58	1	0	.2
amond	12	9	3.54	27	27	1 1	0	173.0	184	76	68	17	4	31	90	10	0	
Jensing	4	12	5.12	55	11	0 (0	109.0	126	71	62	10	2	27	69	5	0	2
en	2	1	2.06	35	. 0	0 (0	35.0	25	9	8	3	111	9	32	0	0	1
ay	6	1	5.71	49	0	0 (0	52.0	58	34	33	9	4	22	26	5	1	.2
endriks	1	8	5.59	16	16	1 (0	85.1	106	61	53	17	4	26	50	4	0	- 3
riano	3	10	5.31	22	17	0 (0	100.0	89	63	59	12	4	55	109	6	1	.2
aloney	1	0	8.18	9	0	0 (0	11.0	17	10	10	2	1	1	5	0	0	3
anship	0	0	7.89	12	0	0 (0	21.2	29	19	19	4	1	7	12	0	0	.3
arquis	2	4	8.47	7	7	0 (0	34.0	52	33	32	9	3	14	12	1	0	3
iveros	0	0	5.40	1	0	0 (0	1.2	1	1	1	0	0	1	1	0	0	
ivano	2	5	6.00	11	11	0 (0	63.0	80	46	42	9	2	8	33	0	0	
erdomo	0	0	3.18	15	0	0 (0	17.0	15	8	6	0	2	12	8	1	0	2
erkins	3	1	2.56	70	0	0 (16	70.1	57	25	20	8	3	16	78	3	0	2
bertson		2	5.40	40	0	0 (0	25.0	21	16	15	4	·····j	14	26	1	0	.2
varzak	3	6	5.03	44	5	0 (0	96.2	106	57	54	15	0	31	62	3	0	2
Isquez	0	2	5.68	6	6	0 (0	31.2	32	20	20	2	1	19	14	1	0	2
ldrop	0	1	2.53	17	0	0 (0	21.1	27	6	6	2	3	6	7	1		2
aldrop alters	2	5	5.69	12	12	1 (0	61.2	71	41	39	12	3	22	42	1	0	.2
OTALS	66	96	4.77	162	JUIC	3 E	35	1438.2	1536	832	762	198	57	465	943	60	2	

					2013	TWIN	IS 51	ATI!	TICS									
Batting: (13th in A.L	_)	MI E	m.	1.0	1731		89	100	8 90	244		er es	. Tek	niev.		Y S		
PLAYER	AVG	G	AB	R	H	2B	3B	HR	RBI	SH	SF	HB	BB	SO	SB	CS	E	OE
rcia	.251	97	351	34	88	17	2	14	43	0 -	- 0	4	23	117	1	2	2	.31
ernier	.226	33	53	9	12	3	0	0	5	2	0	1	8	15	2	1	0	.33
ıtera	.000	2	3	0	. 0	0	0	0	0	0	0	0	0	1	0	. 0	0	.00
arroll	.230	59	191	21	44	6	0	0	9	1	0	1	13	35	2	0	2	.21
olabello	.194	55	160	14	31	3	0	7	17	0	0	1	20	58	0	1	3	.21
oumit	.247	135	485	49	120	28	1	14	55	0	4	1	48	99	1	0	3	.3
ozier	.244	147	558	72	136	33	4	18	66	3	4	6	51	120	14	7	6	.3
cobar	.236	66	165	23	39	5	2	3	10	2	1	0	11	34	0	2	7	.21
orimon	.221	134	403	44	89	17	0	9	44	5	3	2	33	115	15	6	18	.21
yer	.385	6	13	2	- 5	1	0	1	4	0	0	0	3	3	0	0	0	.51
errmann	.204	57	157	16	32	7	0	4	18	3	0	0	18	49	0	0.1	2	2
cks	.192	81	281	37	54	11	3	8	27	4	2	2	24	84	9	3	0	
astroianni	.185	30	65	5	12	2	0	0	5	3	1	1	3	23	2	1	0	.23
auer	.324	113	445	62	144	35	0	11	47	0	2	0	61	89	0	1	3	.3
orneau	.259	127	495	56	128	32	0	17	74	0	5	6	37	98	0	0	3	
rmelee	.228	101	294	21	67	13	0	8	24	0	3	3	33	81	1	1	2	.30
nto	.342	21	76	10	26	5	0	4	12	0	0	1	6	. 22	0	0	2	.39
ouffe	.254	129	477	44	121	22	1	14	52	1	4	6	34	112	2	1	13	.31
esley	.283	28	113	9	32	4	1	1	11	0	0	1	8	21	1	3	0	.33
amirez	.272	35	81	5	22	6	- 1	0	6	0	1	. 1	3	23	0	0	0	.31
omas	.214	92	290	39	62	15	0	4	13	1	0	1	30	92	1	3	3	.29
illingham	.208	111	389	42	81	20	0	14	48	0	2	14	66	128	1	0	1	.34
tchers	.056	162	18	0	1	0	0	0	0	4	0	0	0	11	0	0	0	.0:
OTALS	.242	162	5564	614	1346	285	15	151	590	29	32	52	533	1430	52	33	81	.3

PITCHER	W	0 L	ERA	G	GS	CG	SH	SV	IP	O H	R	ER	HR	HB	BB	SO	WP	BK	AVG
Albers	2	5	4.05	10	10	1	- 1	. 0	60.0	64	34	27	6	2	7	25	0	- 1	.271
Burton	2	9	3.82	71	0	0	0	2	66.0	61	29	28	6	5	22	61	2	0	.242
Carroll	0	0	0.00	1	0	0	0	0	1.0	0	0	0	0	0	0	0	0	0	.000
Correia	9	13	4.18	31	31	0	0	0	185.1	218	89	86	24	2	45	101	2	0	.297
Deduno	8	8	3.83	18	18	0	0	0	108.0	105	48	46	7	9	41	67	8	2	.259
De Vries	0	2	10.80	4	2	0	0	- 0	15.0	22	18	18	6	0	9	12	- 0	0	.333
Diamond	6	13	5.43	24	24	0	0	0	131.0	163	88	79	21	1	36	52	5	0	.306
Duensing	6	2	3.98	73	0	0	0	1	61.0	68	28	27	4	2	22	56	6	0	.283
Fien	5	2	3.92	73	0	0		0	62.0	51	28	27	9	0	12	73	2	0	.225
Gibson	2	4	6.53	10	10	0	0	0	51.0	69	38	37	7	5	20	29	4	0	.327
Hendriks	1	3	6.85	10	8	0	0	0	47.1	67	39	36	10	3	14	34	1	0	.327
Hernandez	3	3	6.83	14	12	0	0	0	56.2	80	43	43	10	23	1	29	1	1	.338
Martis	0	1	5.59	6	0	0	0	0	9.2	6	6	6	3	0	4	7	0	0	.171
Pelfrey	5	13	5.19	29	29	0	0	0	152.2	184	92	88	13	6	53	101	1	0	.300
Perkins	2	0	2.30	61	0	0	0	36	62.2	43	16	16	5	3	15	77	0	0	.196
Pressly	3	3	3.87	49	0	0	0	0	76.2	71	37	33	5	0	27	49	7	0	.251
Robertson	0	0	9.00	2	0	0	0	0	1.0	1	1	1	1	0	0	2	0	0	.250
Roenicke	3	1	4.35	63	0	0	. 0	1	62.0	63	31	30	6	1	36	45	7	0	.263
Swarzak	3	2	2.91	48	0	0	0	0	96.0	89	33	31	7	1	22	69	1	0	.249
Thielbar	3	2	1.76	49	0	0	0	0	46.0	24	11	9	4	0	14	39	1	0	.154
Tonkin Walters	0	0	0.79	9	. 0	0	0	0	11.1	9	6	1	0	0	3	10	1	- 0	.205
Walters	2	5	5.95	8	8	0	0	0	39.1	51	30	26	5	1	18	22	0	0	.311
Worley	1	5	7.21	10	10	0	0	0	48.2	82	43	39	9	3	15	25	1	0	.381
TOTALS	66	96	4.55	162	162	- 1	7	40	1450.1	1591	788	733	168	44	458	985	50	4	.280

Pitching: (14th in A.L.)



DID YOU Know?
...that Minnesota's Tony Oliva hit the first home run by a designated hitter in American League history. He went deep off Catfish Hunter, April 6, 1973 at Oakland.

					2014	TWIN	S S1	ATIS	STICS									
Batting: (7th in A.L.)				- 33	25.13			333				100		F 0	10	81		100
PLAYER	AVG	G	AB	R	н	2B	3B	HR	RBI	SH	SF	НВ	ВВ	SO	SB	CS	E	0
Arcia	.231	103	372	46	86	16	3	20	57	0	1	6	31	127	1	2	5	.3
Bartlett	.000	3	3	3	0	0	0	0	0	0	0	1	0	3	0	0	0	.2
ernier	.286	7	7	2	2	0	0	0	0	0	0	1	1	2	0	0	0	.4
olabello	.229	59	205	17	47	13	0	6	39	0	0	1	14	66	0	2	3	.2
ozier	.242	156	598	112	145	33	1	23	71	3	8	9	89	129	21	7	15	.3
scobar	.275	133	433	52	119	35	2	6	37	4	2	2	24	93	1	1	9	.3
lorimon	.092	33	76	7	7	1	1	0	1	2	0	0	8	22	6	0	2	1
ryer	.213	28 53	75	- 11	16	4	0	1	5	0	0	1	5	15	1	0	1	2
uld	.274	53	164	15	45	10	0	1	17	3	2	0	26	29	12	3	2	.3
errmann	.213	33	75	8	16	3	0	0	4	0	0	0	4	17	1	0	1	.2
icks	.215	69 45	186	<u>22</u>	40	8	0	1	18	2	1	0	36 19	56	4	3	2	3
ubel	.224	45	156	12	35	6	1	1	13	0	0	1	19	59	1	0	0	.3
lastroianni	.000	7	11	3	0	0	0	0	0	0	0	0	1	5	1	0	0	. (
lauer	.277	120	455	60	126	27	2	4	55	0	2	1	60	96	3	0	3	.3
lorales	.234 .250	39	154	12	- 36	- 11	0	1	18	0	2	0	6	27	0	0	0	.2
unez	.250	72	204	26	51	7	4	4	24	3	0	1	5	31	9	3	7	.2
armelee	.256	87	250	27	64	11	0	7	28	0	1	2	17	64	0	3	2	3
into	.219	57	169	25	37	8	0	7	18	0	3	1	24	50	0	1	5	
louffe	.258	136	520	69	134	40	2	14	80	0	5	4	53	109	2	1	14	.3
olanco	.333	5	6	2	2	1	1	0	3	0	0	0	2	2	0	0	0	.5
antana	.319	101	405	70	129	27	7	7	40	2	1	3	19	98	20	4	- 6	.3
chafer	.285	41	130	17	37	5	1	1	13	5	0	0	12	28	15	5	2	.3
uzuki	.288	131	452	37	130	34	0	3	61	1	7	9	34	46	0	1	4	3
argas	.274	53	215	26	59	10	1	9	38	0	4	3	12	63	0	0	- 3	.3
lillingham	.210	68	224	34	47	5	1	12	34	0	5	7	42	78	1	0	0	.3
itchers	.091	162	22	0	2	1	0	0	-1	0	0	0	0	14	0	0	0	.0
OTALS	.254	162	5567	715	1412	316	27	128	675	25	44	53	544	1329	99	36	97	.3

Pitching:	(T13th	in A.L.)
-----------	--------	----------

PITCHER	W	- 1	ERA	G	GS	CG	SH	SV	IP.	H	R	ER	HR	HB	BB	SO	WP	BK	AVE
Achter	1	0	3.27	7	. 0	0	0	0	11.0	14	7	4	2	0	3	5	0	0	.304
Burton	3	5	4.36	68	0	0	0	3	64.0	58	34	31	6	3	25	46	1	0	.241
Correia	5	13	4.94	23	23	0	0	0	129.1	157	76	71	13	5	32	61	3	1	.297
Darnell	0	2	7.13	7	4	0	0	0	24.0	31	20	19	5	1	8	22	0	0	.307
Deduno	2	5	4.60	30	8	0	0	0	92.0	92	49	47	9	10	41	74	8	3	.261
)uensing	3	3	3.31	62	0	0	0	0	54.1	52	20	20	6	1	20	33	2	0	.254
ien	5	6	3.98	73	0	0	0	1	63.1	64	29	28	7	0	10	51	2	0	.262
Gibson	13	12	4.47	31	31	0	0	0	179.1	178	91	89	12	2	57	107	- 11	0	.258
Guerrier	0	1	3.86	27	0	0	0	0	28.0	30	12	12	1	1	10	12	3	0	.273
lughes	16	10	3.52	32	32	1	0	0	209.2	221	88	82	16	5	16	186	1	0	.268
May	3	6	7.88	10	9	0	0	0	45.2	59	41	40	7	2	22	44	3	0	.314
Milone	6	- 4	4.19	22	21	0	0	0	118.0	128	63	55	16	5	37	75	0	0	.270
lolasco	6	12	5.38	27	27	1	0	0	159.0	203	96	95	22	5	38	115	5	0	.316
)liveros	0	1	7.11	7	0	0	0	0	6.1	6	5	5	2	0	3	5	2	0	.261
Pelfrey	0	3	7.99	5	5	0	0	0	23.2	29	23	21	5	2	18	10	1	0	.305
Perkins	4	3	3.65	63	0	0	0	34	61.2	62	29	25	7	2	11	- 66	3	0	.258
Pino	2	5	5.07	11	11	0	0	0	60.1	66	37	34	8	1	14	50	2	0	.278
ressly	2	0	2.86	25	0	0	0	0	28.1	30	10	9	3	1	8	14	1	0	.278
Swarzak	3	2	4.60	50	4	0	0	0	86.0	100	48	44	5	0	28	47	0	2	.288
hielbar	2	1	3.40	54	0	0	0	0	47.2	51	19	18	3	1	16	35	0	0	280
hompson	0	0	2.45	7	0	0	0	0	7.1	8	2	2	. 0	0	2	6	0	0	.286
lonkin	0	0	4.74	25	0	0	0	0	19.0	23	13	10	2	2	6	16	1	0	.307
TOTALS	70	92	4.57	162	162	2	7	38	1435.0	1588	777	728	147	45	408	1031	50	6	.280


					2015	TWIN	IS S1	ATI:	STICS	i								
Batting: (14th in A.L.)						anine.	100		MIS			The .	. 1		118		AND .	N)
PLAYER	AVG	G	AB	R	Н	2B	3B	HR	RBI	SH	SF	HB	BB	SO	SB	CS	E	OB
rcia	.276	19	58	6	16	0	- 0	2	8	0	- 1	2	4	15	0	0	1	.33
Bernier	.200	4	5	1	1	1	0	0	2	0	0	0	1	3	0	0	0	.33
Buxton	.209	46	129	16	27	7	1	2	6	2	0	1	6	44	2	2	0	.25
)ozier	.236	157	628	101	148	39	4	28	77	0	8	7	61	148	12	4	8	.30
scobar	.262	127	409	48	107	31	4	12	58	2	5	2	28	86	2	3	6	.30
ryer	.227	15	22	2	5	2	0	0	2	0	0	0	5	- 11	0	0	1	.37
errmann	.146	45	103	13	15	5	1	2	10	1	0	2	7	37	0	0	3	.21
licks	.256	97	352	48	90	11	3	11	33	0	2	2	34	66	13	3	1	.32
lunter	.240	139	521	67	125	22	0	22	81	0	5	6	35	105	2	5	5	.29
epler	.143	3	7	0	1	0	0	0	0	0	0	0	0	3	0	0	0	.14
lauer	.265	158	592	69	157	34	2	10	66	1	5	-1	67	112	2	1	- 5	.33
unez	.282	72	188	23	53	14	1	4	20	2	1	1	12	29	8	4	3	.32
olanco	.300	4	10	1	3	0	0	0	- 1	0	0	0	2	1	1	0	2	.41
louffe	.244	152	573	74	140	35	4	22	86	1	4	4	50	124	2	1	12	.30
obinson	.250	83	180	28	45	7	3	0	16	3	1	1	12	29	6	1	1	20
osario	.267	122	453	60	121	18	15	13	50	3	3	0	15	118	11	6	7	.28
ano	.269	80	279	46	75	17	1	18	52	0	2	- 1	53	119	1	1	0	.38
antana	.215	91	261	30	56	10	5	0	21	7	0	3	6	68	8	4	16	.24
antana chafer	.217	27	69	9	15	3	0	0	5	2	0	0	3	23	0	3	1	.25
uzuki	.240	131	433	36	104	17	0	5	50	6	4	7	29	59	0	0	3	.29
argas	.240	58	175	18	42	4	0	5	17	0	0	0	9	54	0	0	0	.27
OTALS	.247	162	5467	696	1349	277	44	156	661	30	41	40	439	1264	70	38	86	.30




...that on 22 occasions, Twins catchers and pitchers have combined to nab three would-be base stealers in a game, but only once, on May 29, 1982, have they ever nailed four runners in one game. Ken Griffey, Graig Nettles, Bobby Murcer and Willie Randolph were caught by Twins catcher Sal Butera that day; Nettles and Murcer as part of a Twins triple play.

						2015	TWI	NS ST	ATISTI	CS								
Pitching: (10th in			TELE.	814	100		2011											
PITCHER	W	- 1	ERA	G	GS	CG S	l SV	IP.	H	R	ER	HR	HB	BB	SO	WP	BK	A
chter	0	1	6.75	11	0	0	0 0	13.1	12	10	10	4	0	6	14	0	0	.2
Boyer	3	6	2.49	68	0	0) 1	65.0	62	24	18	5	0	19	33	5	0	.2
otts	0	0	3.95	17	0	0	0	13.2	14	8	6	3	1	5	9	0	0	2
)uensing	4	1	4.25	55	0	0) 1	48.2	46	24	23	5	4	21	24	3	0	.2
Ouffey	5	1	3.10	10	10	0	0	58.0	56	20	20	4	0	20	53	1	0	.2
ien	4	6	3.55	62	0	0	0	63.1	61	26	25	6	0	8	41	0	0	.2
ibson	11	11	3.84	32	32	1	0	194.2	186	88	83	18	7	65	145	7	0	.2
raham	1	1	4.95	39	1	0	0	63.2	73	41	35	10	4	21	53	5	1	2
Graham Hughes	11	9	4.40	39 27	25	1	0 0	155.1	73 184	41 76	35 76	10 29	2	21 16	53 94	1	0	
epsen	1	1	1.61	29	. 0	0	10	28.0	18	5	5	1	0	7	25	3	0	
May	8	9	4.00	48	16	0	0	114.2	127	53	51	11	4	26	110	4	0	.2
Meyer	0	0	16.88	2	0	0	0	2.2	4	5	5	2	0	3	3	0	0	3
Milone	9	5	3.92	24	23	0	1	128.2	128	64	56	17	1	36	91	3	0	.2
lolasco	5	2	6.75	9	8	0	0 0	37.1	50	31	28	3	1	14	35	1	1	
)'Rourke	0	0	6.14	28	0	0	0	22.0	16	15	15	3	0	15	24	2	0	
elfrey	6	11	4.26	30	30	0	0	164.2	198	86	78	11	12	45	86	5	0	3
erkins	3	5	3.32	60	0	0	32	57.0	58	21	21	9	0	10	54	4	0	.2
ressly	3	2	2.93	27	0	0	0	27.2	27	9	9	0	0	12	22	2	0	2
Robinson	0	0	0.00	1	0	0	0	1.0	0	0	0	0	0	1	1	0	0	.0
antana	7	5	4.00	17	17	0	0	108.0	104	50	48	12	4	36	82	3	0	.2
antana tauffer	1	0	6.60	17	0	0	0	15.0	24	13	- 11	4	0	7	6	2	0	
hompson	1	3	5.01	41	0	0	0	32.1	32	19	18	2	0	11	17	1	0	.2
hielbar	0	0	5.40	6	0	0	0	5.0	5	3	3	0	0	0	5	1	0	.2
onkin	0	0	3.47	26	0	0	0 0	23.1	21	9	9	4	1	9	19	1	0	
OTALS	83	79	4.07	162	162	2 1	2 45	1443.0	1506	700	653	163	41	34	1046	54	2	.2

						0.000	2000	100		1300	88	13	¥111			88	
					9105	TWI	NS ST.	ATISTI	CS								
atting: (11th in A.L.)	4110				38,3	0.0		up p							00		
AYER	AVG .214	G 32	103	R	H 22	2B 4	3B 0		BI SH 12 0	SF 0	HB	10	SO 46	SB 0	CS 0	2	
cia, O resford, J	214	10	22		<u>22</u> 5			0	0 1			10	6	0			••••
ixton, B	.225	92	298	44	67	19	6		38 4			23	118	10			
enteno, J	.261	55	176	16	46	12	······i	3	25 3			23 12 61	38	0		6	• • • • •
zier, B	.268	155	615	104	46 165	12 35 0	5	3 42	99 2	5	8	61	38 138	0 18	2	8	
iffey, T	.000	26	1	0	0	0	0	0	99 2 0 1		0	0	1	0	0	1	
cobar, E	.236	105	352	32	83	14	2	6	37 2	1	1	21	72	1	3	10	
ossman, R	.280	99	332	32 49	83 93	19	1	11	37 0	0	2	55	96	2	3	8	
pler, M	.235	113	396	52	93	20	2		63 1	5	3	42	93	6	2	7	
astroianni, D	.000	7	9	1	. 0	0	0	0	0 0	0	0	2	4	1	0	0	
auer. J	.261	134	494	68	0 129	22	4	11	49 0	2	1	79	93	2	0	2	
urphy, J	.146	26	82	4	12	3	0	1	3 2	1	0	5	19	0	0	10	33
ınez, E	.296	91	371	49	110	15	1	12	47 2	5	3	15	58	27	6	- 11	
rk, B	.191	91 62	215	49 28	41	9	1	12	24 0	3	5	15 21	80	1	0	1	10
ouffe, T	.260	84	319	35	83	13	1	12	47 1	3	2	19	60	1	0	7	
olanco, J	282		245	24	69 90		4	4	27 2	3	3	17	46	4	3	15	
osario, E	.269	69 92	335			15 17	2	10	32 2	3	2	12	91	5	2	4	
no, M	.236	116	437	57	103	22	1		66 0	3	1	54	178	1	0	18	9
intana, D	.240	75	233	- 29	56	10	2		14 1	1	1	12	55 16	12	9	4	
chafer, L	.238	75 26	63	8	15	3	1	0	1 1	0	2	8	16	0	0	0	
ızuki, K	.258	106	345	34	89	24	1		49 1	4	5	18	48	0	0	5	
argas, K	.230	47	152	27		11	0		20 0	1	0	24	57	0	0	1	
tchers	.125	162	24	1	35	0	0	0	0 2	0	0	2	14	0	0	- 11	
INNESOTA	.251	162	5618	722	1409	288	35	200 6	90 27	43	44	513	1426	91	32	126	
TCHER	W L	ERA	G 39	GS	CG SH	SV	1P 34.0	H	R	ER 10	HR 2	HB	BB	SO	WP	BK	-
ad, F	4	2.65 5.82		0	0 0	1	17.0	27 27	11 16	11			14	29 16	0		
bers, A		8.02	6 14	14	0 0	0	58.1	74	56	52	12		6 35	49		0	
errios, J		4.25	14	14		0	36.0	35	30	17	12		35	49		0	
oshers, B hargois, J		4.70	37 25		0 0	0	23.0	25	21 12	17 12	3		7 12	37 17		0	
an, P		6.28	19				67.1	88	47	47	13		23	50			
iffey, T	0 12		26	26	0 0			00		4/				30			• • • •
cobar, E				20				167	102	O.E.				114	0		
	0 12	6.43		0		0	133.0	167	103	95	25	6	32	114	9	1	
	0 0	0.00	1	0	0 0	0	1.0	1	0	0	25	6 0	32	0	9	0	
en, C	0 0 1 0	0.00 7.90	1 14	0	0 0	0	1.0 13.2	1 21	0 12	0 12	0 5	6 0	32 0 3	12	9 0 1	0 0	
en, C bson, K	0 0 1 0 6 11	0.00 7.90 5.07	1	0 0 25	0 0	0 0 0 0	1.0 13.2 147.1	1 21	0 12 89	0 12	0 5 20	6 0 0 4	32 0 3 55	12	9 0 1 9	0 0 0	
en, C bson, K aham, J	0 0 1 0 6 11 0 0	0.00 7.90 5.07 10.80	1 14 25 1	0	0 0 0 0 1 0 0 0	0	1.0 13.2 147.1 1.2	1 21 175 3	0 12 89 2	0 12 83 2	0 5 20 0	6 0 0 4	32 0 3 55	12	Ŏ	0 0 0 0	
en, C bson, K aham, J Ighes, P	0 0 1 0 6 11 0 0 1 7	0.00 7.90 5.07 10.80 5.95	1 14 25 1	0 11	0 0 0 0 1 0 0 0 1 0		1.0 13.2 147.1 1.2 59.0	1 21 175 3 76	0 12 89 2 40	0 12 83 2 39	0 5 20	6 0 0 4 0	32 0 3 55 1	0 12 104 2 34	9 0 1 9 0 0	0 0 0 0	
en, C bson, K aham, J ighes, P psen, K	0 0 1 0 6 11 0 0 1 7 2 5	0.00 7.90 5.07 10.80 5.95 6.16	1 14 25 1 12 33	0	0 0 0 0 1 0 0 0 1 0	0	1.0 13.2 147.1 1.2 59.0 30.2	1 21 175 3 76 42	0 12 89 2 40	0 12 83 2 39 21	0 5 20 0	6 0 0 4 0 0	32 0 3 55 1 13	0 12 104 2 34 22	Ŏ	0 0 0 0 0	
en, C bson, K aham, J ighes, P psen, K ntzler, B	0 0 0 1 0 0 6 11 0 0 1 7 2 5 0 2	0.00 7.90 5.07 10.80 5.95 6.16 3.15	1 14 25 1 12 33 54	0 11	0 0 0 0 1 0 0 0 1 0 0 0 0 0	0 0 0 7 17	1.0 13.2 147.1 1.2 59.0 30.2 54.1	1 21 175 3 76 42	0 12 89 2 40 22 22	0 12 83 2 39 21 19	0 5 20 0	6 0 0 4 0 0 0	32 0 3 55 1 13	0 12 104 2 34 22 35	0 0 2 0	1 0 0 0 0 0	
en, C bson, K aham, J ighes, P psen, K ntzler, B ght, P	0 0 0 0 1 0 0 0 0 0 0 0 0 0 0 0 0 0 0 0	0.00 7.90 5.07 10.80 5.95 6.16 3.15 9.00	1 14 25 1 12 33 54 15	0 11	0 0 0 0 1 0 0 0 1 0 0 0 0 0	0 0 0 7 17 0	1.0 13.2 147.1 1.2 59.0 30.2 54.1 14.0	1 21 175 3 76 42 59	0 12 89 2 40 22 22 14	0 12 83 2 39 21 19	0 5 20 0	6. 0 0 4 0 0 0 2	32 0 3 55 1 13 12 8	0 12 104 2 34 22 35	0 0 2 0 5	1 0 0 0 0 0 0	
en, C Spon, K aham, J ghes, P ssen, K ntzler, B stht, P y, T	0 0 0 0 0 0 0 0 0 0 0 0 0 0 0 0 0 0 0	0.00 7.90 5.07 10.80 5.95 6.16 3.15 9.00 5.27	1 14 25 1 12 33 54	0 11	0 0 0 0 1 0 0 0 1 0 0 0 0 0 0 0	0 0 0 7 17	1.0 13.2 147.1 1.2 59.0 30.2 54.1 14.0 42.2	1 21 175 3 76 42 59 15	0 12 89 2 40 22 22	0 12 83 2 39 21 19	0 5 20 0	6 0 0 4 0 0 0 2 0 2	32 0 3 55 1 13	0 12 104 2 34 22 35 14 60	0 0 2 0 5	1 0 0 0 0 0 0 0	
n, C Sson, K ghes, P Ssen, K Itzler, B Int, P Ju, T Jia, A	9 12 0 0 0 1 0 0 6 11 0 0 1 7 2 5 0 2 0 1 2 2 2 0 0	0.00 7.90 5.07 10.80 5.95 6.16 3.15 9.00 5.27 7.71	1 14 25 1 12 33 54 15 44	0 11	0 0 0 1 0 0 0 0 0 0 0 0 0 0 0 0 0 0 0 0	0 0 0 7 17 0	1.0 13.2 147.1 1.2 59.0 30.2 54.1 14.0 42.2 2.1	1 21 175 3 76 42 59 15 39	0 12 89 2 40 22 22 14 26	0 12 83 2 39 21 19 14 25 2	0 5 20 0	6. 0 0 0 4 0 0 0 2 2 0 2	32 0 3 55 1 13 12 8	0 12 104 2 34 22 35 14 60	0 0 2 0 5	1 0 0 0 0 0 0 0 0	
un, C Nson, K Jaham, J Ighes, P Nsen, K Itzler, B Ittl, P Jul, T Jija, A	0 0 0 1 0 0 6 11 7 2 5 0 2 2 0 0 1 2 2 2 0 0 0	0.00 7.90 5.07 10.80 5.95 6.16 3.15 9.00 5.27 7.71 12.27	1 14 25 1 12 33 54 15 44 1	0 11 0 0 0 0	0 0 0 0 1 0 0 0 0 0 0 0 0 0 0 0 0 0 0 0	0 0 0 7 17 0 0	1.0 13.2 147.1 1.2 59.0 30.2 54.1 14.0 42.2 2.1 3.2	1 21 175 3 76 42 59 15 39 5	0 12 89 2 40 22 22 14 26 2	0 12 83 2 39 21 19 14 25 2	0 5 20 0	6. 0 0 4 0 0 0 0 2 0 2 0 0 0	32 0 3 55 1 13 12 8 15 17 1 1	0 12 104 2 34 22 35 14 60 0	0 0 2 0 5 10	0 0 0 0	
ın, Ç İsson, K Jaham, J İghes, P Issen, K İttler, B İttl, P İya, A İyar, A Jone, T	3 12 0 0 0 1 0 0 6 11 0 0 1 7 2 5 0 2 0 1 2 2 0 0 0 1 3 5 4 8	0.00 7.90 5.07 10.80 5.95 6.16 3.15 9.00 5.27 7.71 12.27 5.71	1 14 25 1 12 33 54 15 44 1	0 11 0 0 0 0	0 0 0 0 1 0 0 0 0 0 0 0 0 0 0 0 0 0 0 0	0 0 0 7 17 0 0	1.0 13.2 147.1 1.2 59.0 30.2 54.1 14.0 42.2 2.1 3.2 69.1	1 21 175 3 76 42 59 15 39 5 8	0 12 89 2 40 22 22 14 26 2	0 12 83 2 39 21 19 14 25 2	0 5 20 0 11 7 5 2 7 0 1	6. 0 0 4 0 0 0 0 2 0 0 2 0 0 1 3	32 0 3 55 1 13 12 8 15 17 1 1	0 12 104 2 34 22 35 14 60 0 5	0 0 2 0 5 10 0 2	0 0 0 0	
an, C bson, K aham, J ghes, P ssen, K ntzler, B ath, P ay, T one, T lasco, R	3 12 0 0 0 1 1 0 6 11 7 2 5 0 2 2 0 1 2 2 2 0 0 1 3 5 4 8	0.00 7.90 5.07 10.80 5.95 6.16 3.15 9.00 5.27 7.71 12.27 5.71 5.13	1 14 25 1 12 33 54 15 44 1 2 19	0 11	0 0 0 0 1 0 0 0 0 0 0 0 0 0 0 0 0 0 0 0	0 0 7 17 0 0 0	1.0 13.2 147.1 1.2 59.0 30.2 54.1 14.0 42.2 2.1 3.2 69.1 124.2 25.0	1 21 175 3 76 42 59 15 39 5 8 8 84 139	0 12 89 2 40 22 22 14 26 2	0 12 83 2 39 21 19 14 25 2	0 5 20 0	6 0 0 0 4 0 0 0 0 0 0 0 0 0 0 0 0 0 0 0	32 0 3 55 1 13 12 8 15 17 17 1 4 22 29	0 12 104 2 34 22 35 14 60 0 5 49	0 0 2 0 5 10 0 2	0 0 0 0	
an, C Oson, K Alam, J Ighes, P Oson, K Alam, C Ighes, A Ighes,	0 0 0 1 0 0 0 0 0 0 1 7 2 2 5 0 2 0 1 2 2 2 0 0 1 3 5 4 8 0 1	0.00 7.90 5.07 10.80 5.95 6.16 3.15 9.00 5.27 7.71 12.27 5.71 5.13	1 14 25 1 12 33 54 15 44 1 2 19 21	0 11 0 0 0 0	0 0 0 0 0 0 0 0 0 0 0 0 0 0 0 0 0 0 0	0 0 7 17 0 0 0	1.0 13.2 147.1 1.2 59.0 30.2 54.1 14.0 42.2 2.1 3.2 69.1 124.2 25.0	1 21 175 3 76 42 59 15 39 5 8 8 84 139	0 12 89 2 40 22 22 14 26 2 5 5 77	0 12 83 2 39 21 19 14 25 2 5 44 71	0 5 20 0 11 7 5 2 7 0 1	6 0 0 0 4 0 0 0 0 0 0 0 0 0 0 0 0 0 0 0	32 0 3 55 1 13 12 8 15 17 1 1 4 22 29	0 12 104 2 34 22 35 14 60 0 5 49	0 0 2 0 5 10 0 2	0 0 0 0	
en, C shorn, I albam, J ughes, P speen, K ntzler, B eth, P sy, T sylla, A year, A looe, T alasco, R Rourke, R rivins, G	3 L2 0 0 0 1 0 6 11 0 0 0 1 7 2 5 0 2 0 1 2 2 0 0 0 0 1 3 5 4 8 0 1 0 0	0.00 7.90 5.07 10.80 5.95 6.16 3.15 9.00 5.27 7.71 12.27 5.71 5.13	1 14 25 1 12 33 54 15 44 1 2 19 21	0 11 0 0 0 0	0 0 0 0 0 0 0 0 0 0 0 0 0 0 0 0 0 0 0	0 0 0 7 17 0 0 0 0	1.0 13.2 147.1 1.2 59.0 30.2 54.1 14.0 42.2 2.1 3.2 69.1 124.2 25.0	1 21 175 3 76 42 59 15 39 5 8 8 84 139	0 12 89 2 40 22 22 14 26 2 5 5 77	0 12 83 2 39 21 19 14 25 2 5 44 71	0 5 20 0 11 7 5 2 7 0 1	6 0 0 4 0 0 0 2 0 2 0 0 2 0 1 3 1 1 0 0	32 0 3 55 1 13 12 8 15 17 1 1 4 22 29	0 12 104 2 34 22 35 14 60 5 49 93 24	0 0 2 0 5 10 0 2	0 0 0 0	
en, C shon, K shon, K	3 L2 0 0 0 1 0 6 11 0 0 0 1 7 2 5 0 2 0 1 2 2 2 2 0 0 1 3 5 4 8 0 0 6 7	0.00 7.90 5.07 10.80 5.95 6.16 3.15 9.00 5.27 7.71 12.27 5.71 5.13 3.96 9.00 3.70	1 14 25 1 12 33 54 15 44 1 2 19	0 11 0 0 0 0	0 0 0 0 0 0 0 0 0 0 0 0 0 0 0 0 0 0 0	0 0 0 7 17 0 0 0 0	1.0 13.2 147.1 1.2 59.0 30.2 54.1 14.0 42.2 2.1 3.2 69.1 124.2 25.0 2.0 75.1	1 21 175 3 76 42 59 15 39 5 8 8 84 139 18 5 79	0 12 89 2 40 22 22 14 26 2 5 5 53 77 13 2 34	0 12 83 2 39 21 19 14 25 2 5 44 71 11 2	0 5 20 0 11 7 5 2 7 0 1	6 0 0 4 0 0 0 2 0 2 0 0 1 3 1 1 0 0 2	32 0 3 55 1 13 12 8 15 17 1 1 4 22 29 10	0 12 104 2 34 22 35 14 60 0 5 49 93 24 3 3	0 0 2 0 5 10 0 2	0 0 0 0	
en, C bson, K alban, J pples, P spsen, K ntzler, B ght, P ay, T jeja, A long, T lasco, R Rourke, R rithins, G essly, R smire, N	3	0.00 7.90 5.07 10.80 5.95 6.16 3.15 9.00 5.27 7.71 12.27 5.71 5.13 3.96 9.00 3.70 6.14	1 14 25 1 12 33 54 15 44 1 2 19 21 26 2 72	0 11 0 0 0 0	0 0 0 0 0 0 0 0 0 0 0 0 0 0 0 0 0 0 0	0 0 0 7 17 0 0 0 0	1.0 13.2 147.1 12.5 59.0 30.2 54.1 14.0 42.2 2.1 3.2 69.1 124.2 25.0 75.1	1 21 175 3 76 42 59 15 39 15 8 84 139 18 5 79	0 12 89 2 40 22 22 14 26 2 5 5 53 77 13 2 34	0 12 83 2 39 21 19 14 25 25 44 71 11 2 31	0 5 20 0 11 7 5 2 7 0 1	6 0 0 4 0 0 2 0 2 0 2 0 1 3 1 0 0	32 0 3 55 1 13 12 8 8 15 17 17 1 4 22 29 10 10 16	0 12 104 2 34 22 35 14 60 0 5 49 93 24 3 67	0 0 2 0 5 10 0 2	0 0 0 0	
en, C Sson, K aham, I Sson, K Sson, K Sson, K State B Sson, K Sson, K	3	0.00 7.90 5.07 10.80 5.95 6.16 3.15 9.00 5.27 7.71 12.27 5.71 5.13 3.96 9.00 3.70 6.14	1 14 25 1 12 33 54 15 44 1 2 19 21 26 2 72 8	0 11 0 0 0 0 0 1 12 21 0 0	0 0 0 0 1 0 0 0 0 0 0 0 0 0 0 0 0 0 0 0	0 0 0 7 17 0 0 0 0 0 0 0	1.0 13.2 147.1 1.2 59.0 30.2 54.1 14.0 42.2 2.1 3.2 69.1 124.2 25.0 2.0 75.1 14.2	1 21 175 175 176 176 176 176 176 176 176 176 176 176	0 12 89 2 40 22 22 14 26 2 5 5 53 77 13 2 34	0 12 83 2 39 21 19 14 25 2 5 44 71 11 2 31 10 27	0 5 20 0 11 7 5 2 7 0 1	6 0 0 0 0 0 2 0 2 0 1 3 1 0 0 2 0 0 0 0 0 0 0 0 0 0 0 0 0 0 0 0	32 0 3 55 1 13 12 8 8 15 17 17 1 4 22 29 10 10 16	0 12 104 2 34 22 35 14 60 0 5 49 93 24 3 67	0 0 2 0 5 10 0 2	0 0 0 0	
en, C sson, K sham, J sples, P spen, K	3	0.00 7.90 5.07 10.80 5.95 6.16 3.15 9.00 5.27 7.71 12.27 5.71 5.13 3.96 9.00 3.70 6.14 3.96	1 14 25 1 12 33 54 15 44 1 2 2 19 21 26 2 72 8 8 57	0 11 0 0 0 0 1 12 21 0 0 0	0 0 0 0 0 1 0 0 0 0 0 0 0 0 0 0 0 0 0 0	0. 0. 0. 7. 17. 0. 0. 0. 0. 0. 0. 0. 0. 0. 0. 0. 0. 0.	1.0 13.2 147.1 1.2 59.0 30.2 54.1 14.0 42.2 2.1 3.2 69.1 124.2 25.0 2.0 75.1 14.2	1 21 175 3 3 76 42 59 15 5 8 8 84 139 15 79 15 63 168	0 12 89 2 40 22 22 14 26 2 5 5 53 77 13 2 34	0 12 83 2 39 21 19 14 25 2 5 44 71 11 2 31 10 27 68	0 5 20 0 11 7 5 2 7 0 1 15 18 3 0 8 8	6 0 0 0 0 0 2 0 2 0 1 3 1 0 2 0 0 0 0 0 0 0 0 0 0 0 0 0 0 0 0 0	32 0 3 55 1 13 12 8 8 15 17 17 1 4 22 29 10 10 16	0 12 104 2 34 22 35 14 60 0 5 5 49 93 24 3 67 11 64 149	0 0 2 0 5 10 0 2	0 0 0 0 0 0 1 0 1 0 0 0 0	
en, C shoon, K shoon, K pasen, K pasen, K pasen, K pasen, K pasen, K pasen, A pasen, R pasen, R	3	0.00 7.90 5.07 10.80 5.95 6.16 3.15 9.00 5.27 7.71 12.27 5.71 5.13 3.96 9.00 3.70 6.14 3.96 9.33 9.00	1 14 25 1 12 33 54 15 44 1 2 2 19 21 26 2 72 8 57 30 11	0 11 0 0 0 0 0 1 12 21 0 0	0 0 0 0 1 0 0 0 0 0 0 0 0 0 0 0 0 0 0 0	0 0 0 7 17 0 0 0 0 0 0 0	1.0 13.2 147.1 1.2 59.0 30.2 54.1 14.0 42.2 2.1 3.2 69.1 124.2 25.0 75.1 14.2 61.1 181.1 161.1	1 21 175 3 76 42 59 15 39 5 8 84 139 18 5 79 15 63 168	0 12 89 2 40 22 24 14 26 2 5 5 53 77 13 2 34 10 29 39	0 122 83 39 21 19 14 25 2 5 44 71 11 2 31 10 27 68	0 5 20 0 11 7 5 2 7 0 1 15 18 3 0 8 5 7	6 0 0 0 0 0 2 0 0 2 0 0 1 3 1 0 2 0 0 2 0 0 0 0 0 0 0 0 0 0 0 0 0 0	32 0 3 3 55 1 13 12 8 15 17 17 1 4 22 29 10 10 16 53 23	0 12 104 22 34 22 35 14 60 0 5 49 93 24 3 67 11 67 14 37	0 0 2 0 5 10 0 2	0 0 0 0	
Fien, C Gibson, K Graham, J Hughes, P Jepsen, K Kintzler, B Light, P Meya, I Melja, A Meyer, A Milone, T Nolasco, R O'Rourke, R Perkins, G Pressly, R Raminez, N Kogers, I Santana, E Santiago, H Jonkin, M	3 L 0 0 0 1 0 0 6 11 0 6 11 7 2 5 0 0 2 2 0 1 2 3 5 0 0 1 3 0 0 0 0 2 0 0 1 3 0 0 0 0 1 7 0 0 0 0 1 7 0	0.00 7.90 5.07 10.80 5.95 6.16 3.15 9.00 5.27 7.71 12.27 5.71 5.13 3.96 9.00 3.70 6.14 3.96	1 14 25 1 12 33 54 15 44 1 2 2 19 21 26 2 72 8 8 57	0 11 0 0 0 0 1 12 21 0 0 0	0 0 0 0 0 1 0 0 0 0 0 0 0 0 0 0 0 0 0 0	0. 0. 0. 7. 17. 0. 0. 0. 0. 0. 0. 0. 0. 0. 0. 0. 0. 0.	1.0 13.2 147.1 1.2 59.0 30.2 54.1 14.0 42.2 2.1 3.2 69.1 124.2 25.0 2.0 75.1 14.2	1 21 175 3 3 76 42 59 15 5 8 8 84 139 15 79 15 63 168	0 12 89 2 40 22 22 14 26 2 5 5 53 77 13 2 34	0 12 83 2 39 21 19 14 25 2 5 44 71 11 2 31 10 27 68	0 5 20 0 11 7 5 2 7 0 1 15 18 3 0 8 8	6 0 0 0 0 0 0 0 0 0 0 0 0 0 0 0 0 0 0 0	32 0 3 55 1 13 12 8 8 15 17 17 1 4 22 29 10 10 16	0 12 104 2 34 22 35 14 60 0 5 5 49 93 24 3 67 11 64 149	0 0 2 0 5 10 0 2		0 0 0 0 0 0 1 1 0 0 0



Tlcasino.com | 1-800-222-7077





1965 WORLD SERIES Twins vs. los angeles dodgers

DODGERS:	AVG	G AB	R	H 2E	3B	HR	RBI	ВВ	SO	SE
Crawford, ph	.500	2 2	0	1 (0	0	0	0	1	(
efebvre, 2b	.400	2 2 3 10	2	4 (0	0	0	Ô	(
airly, rf	.379	7 29	7	11		2	6	0	1	(
fille on	.367	7 30				0		······································	3	
Vills, ss	.30/		3		,			1		
steen, p	.333	3 3	0	1 (0	0	0	0	(
arker, 1b	.304	7 23	3			1	2	3	3	2
ohnson, If	.296	7 27	3	8 2		2 0	4	1	3	(
Roseboro, c	.286	7 21	100	6	. 0	0	3	5	3	1
V. Davis, cf	.231	7 26	3	6 (0	0	0	0	2	
		7 28	2	6	. 0				0	
Gilliam, 3b	.214	, LO				0	0			(
racewski, ph-2b	.118	6 17	0			0	U	1	5	(
Koufax, p	.111	3 9	0	1 (0	1	1	5	(
Orysdale, p-ph	.000	3 9 3 5	0	0 (0	0	0	. 4	(
Moon, ph	.000	2 2	0	0 (0	0	0	0	0	(
Kennedy, 3b-pr	.000	A 1	0	0 (0	0	0	0	(
_eJohn, ph	.000		0	0 (0	0	0		(
ejoini, pii			0	0 (0		0	1	(
Miller, p		2 0					0		0	
Perranoski, p		2 0	0	0 (0	0	0	0	(
Reed, p		2 0	0	0 (0	0	0	0	0	
Brewer, p	56000	1 0	0	0 (0	0	0	0	0	
otals	.274	7 234	24	64 10		5	21	13	31	
Pitchers:	W W	L ERA	G GS			IP	H	R ER	BB	SI
Miller	0	0 0.00	2 0		0 0		0	0 0	0	
loufax	2	1 0.38	3 3	2	2 0	24.0	13	2 1	5	2
)steen	1	1 0.64			1 0	14.0	13 9 12	2 1 2 1 9 5	5	
Orysdale	······	1 3.86	2 2 2		0 0		12	0 5		1
	1	1 3.00	2	<u>1</u>	0 0		12	9 5		
Brewer	0	0 4.50	1 0		0 0	2.0	3	11.	0	
Perranoski	0	0 7.36	2 0		0 0	3.2	3 3 2	3 3	4	
Reed	0	0 8.10	2 0		0 0	3.1		3 3	2	4
Totals	4	3 2.10	14 7	4	3 0	60.0	42	20 14	19	54
ruune	AVG	G AB	R	H 2E	3B	HR	RBI	ВВ	SO	SE
WINS:						HK				
Killebrew, 3b	.286	7 21	2	6 (1	2	6	4	(
Versalles, ss	.286	7 28	3	8 1	. 1	1	4	2	7	1
Valdespino, lf-ph	.273	5 11	1	3 1	0	0	0	0	1	(
Grant, p	.250	3 8	3	2	. 0		3	0	1	(
	.200	3 8 6 20		Δ (0		0		
Nossek, cf-ph		0 20	0	4					<u>†</u>	00001
Quilici, 2b	.200	7 20	2	. 4	0	0		4	3	
Oliva, rf	.192	7 26	2	5	. 0	1	2	1	6	1
			0	1 (0	2	Λ		1
	167	3 6							5	
(aat, p	.167	3 6			0	0	0	0	5	
Kaat, p Hall, cf	.167 .143	2 7	0	1 (0	0	1	5 5	
Kaat, p Hall, cf Mincher, 1b	.167 .143 .130	2 7 7 23			0	0 1	0	1 2	5 5 7	
aat, p lall, cf Mincher, 1b Ulison, lf	.167 .143 .130 .125	2 7 7 23 5 16	0	1 (0 1 1	0 1 2	1	5 5 7 9	
aat, p lall, cf Mincher, 1b Ulison, lf	.167 .143 .130	2 7 7 23 5 16 7 25	0	1 (3 (2 1 3 (0 0 0	0 1 1 0	0 1 2 2	1	5 5 7 9 5	
aat, p lall, cf fincher, 1b Ilison, lf lattey, c	.167 .143 .130 .125 .120	2 7 7 23 5 16 7 25	0	1 (3 (2 1 3 (0 0 0	0 1 1 0 0	0 1 2 2	1	5 5 7 9 5	
aat, p all, cf flincher, 1b llison, lf attey, c collins, ph	.167 .143 .130 .125 .120 .000	2 7 7 23 5 16	0 3 3 1 0	1 (3 (2 2 3 (0 (0 0 1 1	0 1 1 0 0	1 2 2 0	1 2 2 0 1	5 7 9 5 0	
aat, p all, cf lincher, 1b llison, lf attey, c ollins, ph immerman, c		2 7 7 23 5 16 7 25	0 3 3 1 0	1 (3 (2) 3 (0 (0 0 1 0 0	0 1 1 0 0	1 2 2 0 0	1 2 2 0 1	0	
aat, p all, cf lincher, 1b Ilison, If iattey, c Iollins, ph immerman, c ascual, p	167 143 130 125 120 000 000	2 7 7 23 5 16 7 25 3 2 2 1	0 3 3 1 0 0	1 (3 (2) 3 (0 (0 (0)	0 0 1 1 0 0 0	0 1 1 0 0 0	1 2 2 0 0	1 2 2 0 1 0	0	
aat, p all, cf lincher, lb llison, lf attey, c ollins, ph immerman, c ascual, p lippstein, p		2 7 7 23 5 16 7 25 3 2 2 1 1 1 2 0	0 3 3 1 0 0 0	1 (3 (2) 3 (0 (0 (0 (0)	0 0 1 0 0 0 0	0 1 1 0 0 0 0 0	1 2 2 0 0 0	1 2 2 0 1 0 0	0 0 0	
iaat, p lall, cf linicher, 1b illison, If latety, c lollins, ph immerman, c 'accul, p lippstein, p	167 143 130 125 120 000 000	2 7 7 23 5 16 7 25 3 2 2 1 1 1 2 0 2 0	0 3 3 1 0 0 0	1 (3 (2) 3 (0) (0) (0) (0) (0 0 1 1 0 0 0 0	0 1 1 0 0 0 0 0	1 2 2 0 0 0	1 2 2 0 1 0 0 0	0 0 0	
aat, p lall, cf inicher, 1b illison, lf attey, c kollins, ph immerman, c ascual, p ilippstein, p derrit, p	167 143 130 125 120 000 000	2 7 7 23 5 16 7 25 3 2 2 1 1 1 2 0 2 0	0 3 3 1 0 0 0	1 (3 (2) 3 (0) (0) (0) (0) (0 0 1 1 0 0 0 0	0 1 1 0 0 0 0 0	1 2 2 0 0 0	1 2 2 0 1 0 0	0 0 0	
iaat, p lall, cf Mincher, 1b Mison, if Mattey, c Mollins, ph Immerman, c Mascual, p Mincheritt, p Perry, p	167 143 130 125 120 000 000	2 7 7 23 5 16 7 25 3 2 2 1 1 1 2 0 2 0 2 0	0 3 3 1 0 0 0	1 (3 (2) 3 (0) (0) (0) (0) (0 0 0 1 1 0 0 0 0 0 0 0 0	0 1 1 0 0 0 0 0	1 2 2 0 0 0	1 2 2 0 1 0 0 0 0	0 0 0 0	
aat, p lail, cf lincher, 1b lilson, if lattey, c loilins, ph immerman, c ascual, p lippstein, p lerritt, p erry, lorthington, p	167 143 130 125 120 000 000	2 7 7 23 5 16 7 25 3 2 2 1 1 1 2 0 2 0 2 0 2 0	0 3 3 1 0 0 0 0	1 (3 () () () () () () () () ()	0 0 0 0 1 1 0 0 0 0 0 0 0 0 0 0 0 0 0 0	0 1 1 0 0 0 0 0 0 0 0	1 2 2 0 0 0 0 0	1 2 2 0 1 0 0 0 0 0 0 0 0 0 0 0 0 0 0 0	0 0 0 0 0	
aat, p all, cf linicher, 1b llison, lf attey, c ololins, ph immerman, c ascual, p lippstein, p erry, p erry, p olonthington, p oswell, p	167 143 130 125 120 000 000	2 7 7 23 5 16 7 25 3 2 2 1 1 1 2 0 2 0 2 0 2 0 1 0	0 3 3 1 0 0 0 0 0	1 (1 (3 (3 (4 (4 (4 (4 (4 (4 (4 (4 (4 (4 (4 (4 (4	0 0 0 0 0 0 0 0 0 0 0 0 0 0 0 0 0 0 0	0 1 1 0 0 0 0 0 0 0 0 0 0	1 2 2 0 0 0 0 0 0	1	0 0 0 0 0 0	
kaat, p lail, cf Mincher, Ib Mison, If Sattey, c Sollins, ph Cimmerman, c 'ascual, p Clippstein, p Merritt, p erry, p Worthington, p Soswell, p	167 143 130 125 120 000 000 000	2 7 7 23 5 16 7 25 3 2 2 1 1 1 1 2 0 2 0 2 0 2 0 1 0 1 0	0 3 3 1 0 0 0 0 0	1 (0 3 (0 0 0 0 0 0 0 0 0 0 0 0 0 0 0 0 0	0 0 0 0 0 0 0 0 0 0 0 0 0 0 0 0 0 0 0	0 1 1 0 0 0 0 0 0 0 0 0 0 0	1 2 2 0 0 0 0 0 0 0	1 2 2 0 0 0 0 0 0 0 0 0 0 0 0 0 0 0 0 0	0 0 0 0 0 0 0	
kaat, p lail, cf Mincher, Ib Mison, If Sattey, c Sollins, ph Cimmerman, c 'ascual, p Clippstein, p Merritt, p erry, p Northington, p Soswell, p	167 143 130 125 120 000 000	2 7 7 23 5 16 7 25 3 2 2 1 1 1 2 0 2 0 2 0 2 0 1 0	0 3 3 1 0 0 0 0 0	1 (1 (3 (3 (4 (4 (4 (4 (4 (4 (4 (4 (4 (4 (4 (4 (4	0 0 0 0 0 0 0 0 0 0 0 0 0 0 0 0 0 0 0	0 1 1 0 0 0 0 0 0 0 0 0 0	1 2 2 0 0 0 0 0 0	1	0 0 0 0 0 0	
aat, p laid, p lilson, if latety, c lollins, ph limmerman, c ascual, p lippstein, p lerrit, p lerry, p lorthington, p losswell, p leis, p lets, p lets, p	.167 143 130 125 120 000 000 000 	2 7 7 23 5 16 7 25 3 2 2 1 1 1 2 0 2 0 2 0 2 0 2 0 1 0 0 1 0 7 215	0 3 3 1 0 0 0 0 0 0 0 0 0 0 0 0 0 0 0 0	1 (2 3) (3 4) (4) (4) (4) (4) (4) (4	0 0 0 1 1 0 0 0 0 0 0 0 0 0 0 0 0 0 0 0	0 1 1 0 0 0 0 0 0 0 0 0 0 0 0 0 0 0 0 0	1 2 2 0 0 0 0 0 0 0 0 0 0 0 0 0 0 0 0 0	1 2 2 0 0 1 0 0 0 0 0 0 0 0 0	0 0 0 0 0 0 0 0 0 5	
(aat, p itali, cf ilinicher, Ib illison, If aster, c solulins, ph ilimmerman, c ilinicher, c ili	.167 143 130 125 120 000 000 000	2 7 7 23 5 16 7 25 3 2 2 1 1 1 2 0 2 0 2 0 2 0 1 0 1 0 7 215 L ERA	0 3 3 1 0 0 0 0 0 0 0 0 0 0 0	1 () () () () () () () () () (0 0 0 0 0 0 0 0 0 0 0 0 0 0 0 0 0 0 0	0 1 1 0 0 0 0 0 0 0 0 0	1 2 2 0 0 0 0 0 0 0 0 0 0 0 0 0 0 0 0 0	1 2 2 0 0 1 1 0 0 0 0 0 0 0 0 0 0 0 0 0	0 0 0 0 0 0 0 0 0 54 BB	Si
izat, p latal, p latal, cf lincher, 1b lilison, if sattey, c loolins, ph immerman, c ascual, p dippstein, p lerrit, p erry, p Vorthington, p loswell, p lets, p letis, p letis, p letis, p lottlets Vorthington	167 143 130 125 120 000 000 000 .000	2 7 7 23 5 16 7 25 3 2 2 1 1 1 2 0 2 0 2 0 2 0 2 0 1 0 1 0 7 215 L ERA 0 0.00	0 3 3 1 0 0 0 0 0 0 0 0 0 0 0	1 () () () () () () () () () (0 0 0 0 0 0 0 0 0 0 0 0 0 0 0 0 0 0 0	0 1 1 0 0 0 0 0 0 0 0 0 0 0 0 0 0 0 0 0	1 2 2 0 0 0 0 0 0 0 0 0 0 0 0 0 0 0 0 0	1 2 2 2 0 0 1 0 0 0 0 0 0 0 0 0 0 0 0 0	0 0 0 0 0 0 0 0 0 54 BB	Si
kaat, p lail, cf lail, cf lincher, Ib lilson, If sattey, c sollins, ph climmerman, c 'ascual, p dippstein, p derritt, p erry, p Northington, p lotals itchers: lotals vitchers: lotalon lippstein	167 143 130 125 120 000 000 000 	2 7 7 23 5 16 7 25 3 2 2 1 1 1 1 2 0 2 0 2 0 2 0 1 0 7 215 L ERA 0 0.000	0 3 3 1 0 0 0 0 0 0 0 0 0 0 0	1	0 0 0 0 0 0 0 0 0 0 0 0 0 0 0 0 0 0 0	0 1 1 0 0 0 0 0 0 0 0 0 0 0 0 0 0 0 0 0	1 2 2 0 0 0 0 0 0 0 0 0 0 0 0 0 0 0 0 0	1 2 2 0 0 0 0 0 0 0 0 0 0 19 R ER 1 0 0 0 0 0 0 0 0 0 0 0 0 0 0 0 0 0 0	0 0 0 0 0 0 0 0 54 BB	Si
(aat, p itali, cf ilinicher, Ib illison, If isatey, c itality, c i		2 7 7 23 5 16 7 25 3 2 2 1 1 1 1 2 0 2 0 2 0 2 0 1 0 1 0 1 0 7 215 L ERA 0 0.00 0 0.00 0 0.270	0 3 3 1 0 0 0 0 0 0 0 0 0 0 0	1 3 (2 2 3 4 4 4 4 4 4 4 4 4 4 4 4 4 4 4 4 4	0 0 0 0 0 0 0 0 0 0 0 0 0 0 0 0 0 0 0	0 1 1 0 0 0 0 0 0 0 0 0 0 0 0 0 0 0 0 0	1 2 2 0 0 0 0 0 0 0 0 0 0 0 0 0 0 0 0 0	1 2 0 0 0 0 0 0 0 0 0 0 0 0 0 0 1 1 1 1	0 0 0 0 0 0 0 0 0 54 BB 2	\$
isat, p isat, p isat, p isate, c isolins, ph immerman, c immerman, c ilippstein, p ilippstein, p ilippstein, p ilipstein, p ilipstein, p ilipstein, p ilipstein, p ilipstein, p ilipstein ilippstein ilipstein ilipstein		2 7, 23, 5 16, 7 25, 3 2 2, 1 1 1 1 2 0 2 0 2 0 1 0 0 7 215 L ERA 0 0 0,00 0 0 0,00 0 2,70 1 2,74	0 3 3 1 0 0 0 0 0 0 0 0 0 0 0	1 3 (2 2 3 4 4 4 4 4 4 4 4 4 4 4 4 4 4 4 4 4	0 0 0 0 0 0 0 0 0 0 0 0 0 0 0 0 0 0 0	0 1 1 0 0 0 0 0 0 0 0 0 0 0 0 0 0 0 0 0	1 2 2 0 0 0 0 0 0 0 0 0 0 0 0 0 0 0 0 0	1 2 2 0 0 0 0 0 0 0 0 0 0 19 R ER 1 0 0 0 0 0 0 0 0 0 0 0 0 0 0 0 0 0 0	0 0 0 0 0 0 0 0 54 BB	
izat, p latal, p latal, cf lilicon, if sattey, c lollins, ph immerman, c sascual, p dirpstein, p derrit, p erry, p lotswell, p leis, p leis, p lets, p lets, p lipstein lipstein lipstein lets, p lets, p lets, p lets, p lipstein lipstein lipstein lipstein lipstein lipstein		2 7, 23, 5 16, 7 25, 3 2 2, 1 1 1 1 2 0 2 0 2 0 1 0 0 7 215 L ERA 0 0 0,00 0 0 0,00 0 2,70 1 2,74	0 3 3 1 0 0 0 0 0 0 0 0 0 0 0	1 3 (2 2 3 4 4 4 4 4 4 4 4 4 4 4 4 4 4 4 4 4	0 0 0 0 0 0 0 0 0 0 0 0 0 0 0 0 0 0 0	0 1 1 0 0 0 0 0 0 0 0 0 0 0 0 0 0 0 0 0	1 2 2 0 0 0 0 0 0 0 0 0 0 0 0 0 0 0 0 0	1 2 0 0 0 0 0 0 0 0 0 0 0 0 0 0 1 1 1 1	0 0 0 0 0 0 0 0 0 54 BB 2	<u>s</u>
aat, p laat, p laid, cf lincher, 1b lilson, if lattey, c loollins, ph limmerman, c limperman, c lippstein, p lerritt, p lerry, p lorthington, p losswell, p leis, p lotals lippstein lipps	167 143 130 125 120 000 000 000 	2 7, 233, 5 16. 7, 25, 3 2, 2 1, 1 1 1 2, 2 0, 2 0, 2 0, 2 0, 1 0, 0 0, 0	0 3 3 1 0 0 0 0 0 0 0 0 0 0 0 0 0 0 0 0	1 3 C 2 2 3 3 C 0 0 C 0 C 0 C 0 C 0 C 0 C 0 C 0 C	0 0 0 0 0 0 0 0 0 0 0 0 0 0 0 0 0 0 0	0 1 1 0 0 0 0 0 0 0 0 0 0 0 0 0 0 0 0 0	1 2 2 0 0 0 0 0 0 0 0 0 0 0 0 0 0 0 0 0	1 2 0 0 0 0 0 0 0 0 0 0 0 0 0 0 1 1 1 1	0 0 0 0 0 0 0 0 0 54 BB 2 2	
iaat, p latal, p latal, of lincher, Ib lilson, if sattey, c loollins, ph immerman, c sacual, p liippstein, p, derritt, p erry, p lothington, p losswell, p liets, p litchers: liothington liippstein lerritt lipstein lipstein	167 143 130 125 120 000 000 000 000 000 000 000 000 000	2 7, 233, 5 16. 7, 25, 3 2, 2 1, 1 1 1 2, 2 0, 2 0, 2 0, 2 0, 1 0, 0 0, 0	0 3 3 1 0 0 0 0 0 0 0 0 0 0 0 0 0 0 0 0	1 3 3 C 2 2 1 3 3 0 C C 5 0 C C C 5 0 C C C 5 0 C C C 5 0 C C C C	0 0 0 0 0 0 0 0 0 0 0 0 0 0 0 0 0 0 0	0 1 1 0 0 0 0 0 0 0 0 0 0 0 0 0 0 0 0 0	1 2 2 0 0 0 0 0 0 0 0 0 0 0 0 0 0 0 0 0	1 2 0 0 0 0 0 0 0 0 0 0 0 0 0 0 1 1 1 1	0 0 0 0 0 0 0 0 0 54 BB 2 2	Si
kaat, p latal, cf lincher, Ib lilison, if sattey, c solutins, ph cimmerman, c sascual, p lilison, ph dippstein, p derritt, p erry, p vorthington, p sooswell, p dippstein dippstein dippstein solution dippstein dispstein solution dippstein dispstein dispstein dispstein dispstein direrrit irant soswell daat	167 143 130 125 120 000 000 000 000 000 000 000 000 000	2 7, 23, 3, 5, 16, 7, 25, 3, 2, 2, 1, 1, 1, 1, 2, 2, 0, 2, 0, 2, 0, 2, 0, 1, 0, 0, 0, 0, 0, 0, 0, 0, 0, 0, 0, 0, 0,	0 3 3 1 0 0 0 0 0 0 0 0 0 0 0 0 0 0 0 0	1 3 3 C 2 3 3 3 C 0 0 C 0 C 0 C 0 C 0 C 0 C 0 C 0	0 0 0 0 0 0 0 0 0 0 0 0 0 0 0 0 0 0 0	0 1 1 0 0 0 0 0 0 0 0 0 0 0 0 0 0 0 0 0	1 2 2 0 0 0 0 0 0 0 0 0 0 0 0 0 0 0 0 0	1 2 0 0 0 0 0 0 0 0 0 0 0 0 0 0 1 1 1 1	0 0 0 0 0 0 0 0 0 54 BB 2 2	SI
kaat, p idal, cf idincher, Ib illison, If sattey, c solutins, ph climmerman, c 'ascual, p dippstein, p derritt, p erry, p worthington, p soswell, p leis, p iotals litchers: othington derritt irant sowell derritt irant soswell daat 'erry, ascual	167 143 130 125 125 120 000 000 000 000 000 000 000 000 000	2 7, 233, 5 16, 7, 25, 3 2, 2 1, 1 1 1 2, 0 0, 2 0, 0 0, 1 0, 0 0, 0	0 3 3 1 0 0 0 0 0 0 0 0 0 0 0 0 0 0 0 0	1 3 3 C 2 2 3 3 C 5 5 5 5 5 5 5 5 5 5 5 5 5 5 5 5 5	0 0 0 0 0 0 0 0 0 0 0 0 0 0 0 0 0 0 0	0 1 1 0 0 0 0 0 0 0 0 0 0 0 0 0 0 0 0 0	1 2 2 2 0 0 0 0 0 0 0 0 0 0 0 0 0 0 0 0	1 2 0 0 0 0 0 0 0 0 0 0 0 0 0 0 1 1 1 1	0 0 0 0 0 0 0 0 0 54 BB 2 2	SI 1
kaat, p laid, cf lincher, Ib lilison, if sattey, c loolins, ph immerman, c ascual, p dippstein, p lerrit, p erry, p Vorthington, p loswell, p leis, p lets, p lotals Vorthington	167 143 130 125 120 000 000 000 000 000 000 000 000 000	2 7, 23, 3, 5, 16, 7, 25, 3, 2, 2, 1, 1, 1, 1, 2, 2, 0, 2, 0, 2, 0, 2, 0, 1, 0, 0, 0, 0, 0, 0, 0, 0, 0, 0, 0, 0, 0,	0 3 3 1 0 0 0 0 0 0 0 0 0 0 0 0 0 0 0 0	1 3 3 C 2 2 3 3 C 5 5 5 5 5 5 5 5 5 5 5 5 5 5 5 5 5	0 0 0 0 0 0 0 0 0 0 0 0 0 0 0 0 0 0 0	0 1 1 0 0 0 0 0 0 0 0 0 0 0 0 0 0 0 0 0	1 2 2 0 0 0 0 0 0 0 0 0 0 0 0 0 0 0 0 0	1 2 0 0 0 0 0 0 0 0 0 0 0 0 0 0 1 1 1 1	0 0 0 0 0 0 0 0 0 54 BB 2 2	SI

1965 WORLD SERIES [CONTINUED]

GAME 1 Wednesday, October 6 at Minnesota	GAME 5 Monday, October 11 at Los Angeles
Los Angeles 0 1 0 0 0 0 0 0 1 — 2 10 1	Minnesota 0 0 0 0 0 0 0 0 0 0 4 1
Minnesota 0 1 6 0 0 1 0 0 x — 8 10 0	Los Angeles 2 0 2 1 0 0 2 0 x — 7 14 0
WP — Grant. LP — Drysdale.	WP — Koufax. LP — Kaat.
Drysdale, Reed (3), Brewer (5), Perranoski (7) and Roseboro.	Kaat, Boswell (3), Perry (6) and Battey.
Grant and Battey.	Koufax and Roseboro.
HR — Fairly, Mincher, Versalles. T — 2:29. A — 47,797.	T — 2:34. A — 55,801.
GAME 2 Thursday, October 7 at Minnesota	GAME 6 Wednesday, October 13 at Minnesota
Los Angeles 0 0 0 0 0 0 1 0 0 — 1 7 3	Los Angeles 0 0 0 0 0 0 1 0 0 — 1 6 1
Minnesota 0 0 0 0 0 2 1 2 x — 5 9 0	Minnesota 0 0 0 0 2 0 3 0 0 x — 5 6 1
WP — Kaat. LP — Koufax.	WP — Grant. LP — Osteen.
Koufax, Perranoski (7), Miller (8) and Roseboro.	Osteen, Reed (6), Miller (8) and Roseboro.
Kaat and Battey.	Grant and Battey.
T — 2:13. A — 48,700.	HR — Fairly, Allison, Grant. T — 2:16. A — 49,578.
GAME 3 Saturday, October 9 at Los Angeles	GAME 7 Thursday, October 14 at Minnesota
Minnesota 0 0 0 0 0 0 0 0 0 0 0 0 0 0 0	Los Angeles 0 0 0 2 0 0 0 0 0 — 2 7 0
Los Angeles 0 0 0 0 2 1 1 0 0 x — 4 10 1	Minnesota 0 0 0 0 0 0 0 0 0 0 0 3 1
WP — Osteen, LP — Pascual.	WP — Koufax, LP — Kaat,
Pascual, Merritt (6), Klippstein (8) and Battey, Zimmerman (7).	Koufax and Roseboro.
Osteen and Roseboro.	Kaat, Worthington (4), Klippstein (6), Merritt (7), Perry (9) and Battey.
T — 2:06. A — 55,934.	HR — Johnson. T — 2:27. A — 50,596.
GAME 4 Sunday, October 10 at Los Angeles	
Minnesota 0 0 0 1 0 1 0 0 0 — 2 5 2	
Los Angeles 1 1 0 1 0 3 0 1 x — 7 10 0	
WP — Drysdale. LP — Grant.	
One t West in the (C) Delie (O) and Detter 7:	



Drysdale and Roseboro.

Grant, Worthington (6), Pleis (8) and Battey, Zimmerman (7).

HR — Killebrew, Parker, Oliva, Johnson. T — 2:15. A — 55,920.

1969 AMERICAN LEAGUE CHAMPIONSHIP SERIES TWINS VS. BALTIMORE ORIOLES

DRIOLES:	AVG	G	AB	R	Н	2B	3B	HR	RBI	BB	SO	SE
3. Robinson, 3b	.500	3	14	1-1-	7	1	0	0	0	0	0	(
Motton, ph	.500	2	2	- 0	1	0	0	0	- 1	0	0 2	(
Blair, cf	.400	3	15	1	6	2	0	1	6	2	2	(
owell, 1b	.385	3	13	2	5	0	0	1	1	2	0	(
. Robinson, rf	.333	3	12	1	-4	2	0	- 1	2	3	3	2 01
luford, If	.286	3	14	3	4	1	0	0	1	3	0	
Belanger, ss	.267	3	15	4	4	0	1	1	- 1	0	0	
endricks, ph-c	.250	3	8	2	2	2	- 0	0	3	1	2	
ohnson, 2b	.231	3	13	2	3	0	0	0	0	2	1	
almer, p	.000	1	5	0	0	0	0	0	0	0	3	
tchebarren, c	.000	2	4	0	0	0	0	0	. 0	0	0	
AcNally, p	.000	1	4	0	0	0	0	0	0	0	2	
uellar, p	.000	1	2	0	0	0	0	0	0	0	1	
lay, ph	.000	1	1	0	0	0	0	0	0	0	0	
almon, ph	.000	1	1	0	0	0	0	0	0	0	0	
l. Hall, p		1	0	0	0	0	0	0	0	0	0	
opez, p		1	0	0	0	0	0	0	0	0	0	
ettenmund, ph		1	0	0	0	0	0	0	0	0	0	
lichert, p		1	0	0	0	0	0	0	0	0	0	
latt, p		1	0	0	0	0	0	0	0	0	0	
otals	.293	3	123	16	36	8	1	4	15	13	14	-01
itchers:	w	1	ERA	G 6	s co	SHO	SV	IP	н	R ER	BB	S
cNally	3 3 1	0	0.00	1	1 1	1	0	11.0	3	0 0	5	1
latt	Ô	0	0.00	1	0 0	0	0	2.0	0	0 0	0	
ichert	0	0	0.00	1	0 0		0	1.0	0	0 0	2	
. Hall	1	0	0.00	1	0 0	0	0	0.2	0		0	
opez	Ô	0	0.00	1	0 0		0	0.1	1	0 0		
almer	1	0	2.00	1	1 1	0	0	9.0	10	2 2	2 2	
uellar		0	2.25	1	1 0		0	8.0	3	3 2	1	
otals	3	0	1.13	7	3 2		n	32.0	17	5 4	12	2

1969 ALCS [CONTINUED]

TWINS:	AVG	G	AB	R	Н	2B	3B	HR	RBI	BB	SO	SE
Nettles, ph	1.000	1	1	0	1	0	0	0	0	0	0	0
Woodson, p	1.000	1	1	0	1	0	0	0	0	0	0 0 3	C
Oliva, rf	.385	3	13	3	5	0 2	0	1	2	1	3	1
Roseboro, c	.200	2	5	0	1	0	0	0	0	0	0	(
leese, 1b	.167	2 3	5 12	0	2	0	0	0	2	1	1	(
Ihlaender, If	.167	2	6	0	1	0	0	0	0	0	0	(
ardenas, ss	.154	3	13	0	2	0	1	0	0	0	7	
litterwald, c	.143	2	7	0	1	0	0	0	0	1	3	(0.0)
illebrew, 3b	.125	3	8	2	1	1	0	0	0	6	2	00 0
ovar, cf	.077	3	13	0	1	0	0	0	0	1	2	
arew, 2b	.071	3	14	0	1	0	0	0	0	1	4	200
Ilison, If	.000	2	8	0	0	0	0	0	1	0	0	
oswell, p	.000	1	4	0	0	0	0	0	0	0	4	
erry, p	.000	1	3	0	0	0	0	0	0	0	1	
erranoski, p	.000	3	1	0	0	0	0	0	0	0	0	
enick, ph	.000	1	1	0		0			0	0	0	
hance, p		1	0	0	0	0	0 0	0	0	0	0	
rzenda, p		1	0	0	0	0	0	0	0	0	0	
Hall, p		1	0	0	0	0	0	0	0	0	0	
lanuel, ph		1		0	0	0	0	0	0	1	0	
liller, p		1	0	0	0	0	0	0	0	0	0	
/orthington, p		1	0	0	0	0	0	0	0	0	0	
otals	.155	3	110	5	17	3	1	1	5	12	27	
itchers:	w		ERA	G G	s cg	SHO	SV	IP	н	R ER	BB	SI
rzenda	0	0	0.00		0 0	0	0	0.2	0	0 0	0	
Hall	Ö	0	0.00		0 0		0	0.2	0	0 0		
oswell	Ö	····j······	0.84	1	1 0		0	10.2	7	1 1		
erry	0	0	3.38	1	1 0		0	8.0	6	3 3	3	
liller	0	j	5.40	1	1 0		0	1.2	5	3 1	0	
erranoski	0	1	5.79	3	0 0		0	4.2	8	3 3		
orthington	0	0	6.75					1.1	3	1 1	0	
loodson	0		10.80	1	0 0 0 0	0	0	1.2	3	2 2	3	
hance	0		13.50		0 0		0	2.0	4	3 3	0	
otals	0	3			3 0		n	31.1		16 14		1

GAME 1 Saturday, October 4 at Baltimore

Minnesota
 0
 0
 0
 0
 1
 0
 2
 0
 0
 0
 0
 0
 0
 0
 0
 0
 0
 0
 0
 0
 0
 0
 0
 0
 0
 0
 0
 0
 0
 0
 0
 0
 0
 0
 0
 0
 0
 0
 0
 0
 0
 0
 0
 0
 0
 0
 0
 0
 0
 0
 0
 0
 0
 0
 0
 0
 0
 0
 0
 0
 0
 0
 0
 0
 0
 0
 0
 0
 0
 0
 0
 0
 0
 0
 0
 0
 0
 0
 0
 0
 0
 0
 0
 0
 0
 0
 0
 0
 0
 0
 0
 0
 0
 0
 0
 0
 0
 0
 0
 0
 0
 0
 0
 0
 0
 0
 0
 Baltimore

WP —Hall. LP —Perranoski.

Perry, Perranoski (9) and Mitterwald, Roseboro (12).

Cuellar, Richert (9), Watt (10), Lopez (12), R. Hall (12) and Hendricks, Etchebarren (10).

HR —F. Robinson, Belanger, Oliva, Powell.

T —3:29. A —39,324.

 Sunday, October 5 at Baltimore

 0
 0
 0
 0
 0
 0
 0
 0
 0
 0
 0
 0
 0
 0
 0
 0
 0
 0
 0
 0
 0
 0
 0
 0
 0
 0
 0
 0
 0
 0
 0
 0
 0
 0
 0
 0
 0
 0
 0
 0
 0
 0
 0
 0
 0
 0
 0
 0
 0
 0
 0
 0
 0
 0
 0
 0
 0
 0
 0
 0
 0
 0
 0
 0
 0
 0
 0
 0
 0
 0
 0
 0
 0
 0
 0
 0
 0
 0
 0
 0
 0
 0
 0
 0
 0
 0
 0
 0
 0
 0
 0
 0
 0
 0
 0
 0
 0
 0
 0
 0
 0
 0
 0 GAME 2 Minnesota Baltimore

WP -McNally. LP -Boswell. Boswell, Perranoski (11) and Mitterwald.

McNally and Etchebarren, Hendricks (10). -3:17. A —41,704.

GAME 3 Monday, October 6 at Minnesota Baltimore 0 3 0 2 0 1 0 2 3 — 1 0 0 0 1 0 0 0 0 — Minnesota WP —Palmer. LP —Miller. Palmer and Hendricks. Miller, Woodson (2), T. Hall (4), Worthington (5), Grzenda (6), Chance (7), Perranoski (9) and Roseboro. HR --- Blair, T --- 2:48, A --- 32,735,





1970 AMERICAN LEAGUE CHAMPIONSHIP SERIES

TWINS VS. BALTIMORE ORIOLES

ORIOLES:	AVG	G AB	R	Н	2B	3B	HR	RB	l B	В	SO	SE
3. Robinson, 3b	.583	3 12	3	7	2	0	0			0	10200	Ų.
Cuellar, p	.500	1 2	ĭ	·····	0	o	1	/		0	1	
R. Hall, p	.500	1 2		·····†······	0	0	0			0	1	
Powell, 1b	.429	3 14		6	2	0	1			0 N	3	
Buford, If	.429	2 7	2	3	1	0	····			0 2 0		(
Hendricks, c	.400	1 5	2	2		0	0			۷ ۱	1	(
McNally, p	.400		1	2	0	0	0	1		0		
Johnson, 2b	.364	1 5 3 11	<u>1</u>	4	1	0				1	-	(
		3 12			0	0	2			1		
Belanger, ss	.333	1 3		4	0	0	0			1	0	
Rettenmund, If						0	0			2 0	0	1
Palmer, p	.250	1 4 3 10	1	1	0						2	
F. Robinson, rf	.200		3	<u>4</u>	0	0	1	4		5	3	(
Etchebarren, c	.111	2 9 3 13				0	0			0		(
Blair, cf	.077		0	1	0		0			1	4	- (
Totals	.330	3 109	27	36	7	0	6	24	1	2	19	
Pitchers:	W	L ERA	G GS	CG	SHO	SV	IP	Н	R	ER	ВВ	SC
R. Hall	1	0 0.00	1 (0	0	4.2	1	0	0	0	12
Palmer		0 1.00	1 1	i	0	0	9.0	7	1	1	3	13
McNally	ī	0 3.00	1 1	1	0	0	9.0 9.0	6	3	3	5	ŗ
Cuellar	Ô	0 12.46	1 1	0	0	0	4.1	10	6	6	1	
Totals	3	0 3.33	4 3	2	Ö	Ō	27.0	24	10	10	9	22
roc Situ Hoad I		100		1.000000						010.00		000
TWINS:	AVG	G AB	R	H	2B	3B	HR	RB	l B	В	SO	SE
Oliva, rf	.500	3 12	2	6	2	0	1	201 (101	2000	0	1	(
Mitterwald, c	.500	2 8 3 13	2	4	- 1	0	0	2		0	2	(
Tovar, cf-2b-lf	.385	3 13	2	5	0	1	0	1		0	0	(
Killebrew, 3b-1b	.273	3 11	2	3	0	0	2	- 4			4	(
Ratliff, c	.250	1 4	0	1	0	0	2	()	2 0	1	(
Renick, 3b-ph	.200	2 5	0	1	0	0	0	(0	1	(
Cardenas, ss	.182	3 11	1	2	0	0	0	1		i	1	(
Reese, 1b	.143	2 7	0	1	0	0	0	()	1	1	(
Thompson, 2b	.125	3 8	0	1	1	0	0	(1	0	(
Alyea, If-ph	.000	3 7	······j	Ô		0	0			2	3	
Holt, ph-cf-pr	.000	3 5	0	0	0	0	0			0	2	(
Allison, ph	.000	3 2	0	0	0	0	0			1	1	(
Quilici, 2b-ph	.000	3 2	0	0	0	0	0			0		
Carew, ph	.000		0	0	0	0	0			0		(
T. Hall, p	.000		0	0	0	0	0			0		
Dorne n	.000	2 1	0	0	0	0	0			0		
Perry, p Kaat, p	.000		0	0	0	0				0	1	(
	.000		0	0	0	0	0			0	1	
Manuel, ph	.000		0	0	0	0	0			0	0	(
Perranoski, p		2 0	0	0	0	0	0			0	0	(
Tiant, p-pr		2	0	0	0	0	0			1	0	
Williams, p		2 0	0	0	0	0	0			0	0	(
Zepp, p				U		U	0			0	0	
Blyleven, p		1 0	0	0	0	0	0			0		(
Woodson, p	.238	1 0 3 101	0 10	0 24	<u>0</u>	1	3	10	0,000	0 9	0 22	(
Totals	.238	3 101	10	24	4	0.01	3	- 11	3450	3	22	1
Pitchers:	W	L ERA	G GS	CH CH	SHO	SV	IP	Н	R	ER	BB	SC
Williams	0	0 0.00	2 (0	0	6.0	2	0	0	1	2
Blyleven		0 0.00	1 (0	0	2.0	2	1	0	0	7
T. Hall	0 0	1 6.75	2 1	0	0	0	2.0 5.1	6	4	4	4	2 2 1 0
Zepp	0	0 6.75	2 () 0 . 0) 0	0	0	11	2 6 2 6 2 10	1	1	2	
Kaat		1 9.00		n	0	0	1.1 2.0 1.0	6	Δ	2	2	
Voodson	0 0	0 9.00	1 1) 0) 0	0	0	1.0	2	······	···	····	
Perry	0	1 13.50	2 1	0	0	0	5.1	10	Q	8		
Fiant	0	0 13.50	1 () 0	0	0	0.2	10	2	1	0	
		0 19.29	1 () 0	0	0	2.1	5	5	5		
Perranoski												



...that the last time the Twins/Senators won a World Series road game was on October 7, 1925. Starting pitcher Walter Johnson allowed one run on five hits in 9.0 innings pitched to go along with 10 strikeouts in Game 1 vs. Pittsburgh. Since that game, the Twins/Senators have 14 straight losses (three straight losses in '25, two straight in '33, three straight in '65, three straight in '87 and three more in '91).

1970 ALCS [CONTINUED]

 GAME 1
 Saturday, October 3 at Minnesota

 Baltimore
 0
 2
 0
 7
 0
 1
 0
 0
 0
 0
 —
 10
 13
 0

 MP—Hall.
 LP—Perry.
 LP—Perry.
 LP—Terry.
 LP—Terry.
 LP—Terry.
 LP—Terry.
 LP—Terry.
 LP—Terry.
 LP—Terry.
 LP—Terry.
 LP—Terry.
 LP—Terry.
 LP—Terry.
 LP—Terry.
 LP—Terry.
 LP—Terry.
 LP—Terry.
 LP—Terry.
 LP—Terry.
 LP—Terry.
 LP—Terry.
 LP—Terry.
 LP—Terry.
 LP—Terry.
 LP—Terry.
 LP—Terry.
 LP—Terry.
 LP—Terry.
 LP—Terry.
 LP—Terry.
 LP—Terry.
 LP—Terry.
 LP—Terry.
 LP—Terry.
 LP—Terry.
 LP—Terry.
 LP—Terry.
 LP—Terry.
 LP—Terry.
 LP—Terry.
 LP—Terry.
 LP—Terry.
 LP—Terry.
 LP—Terry.
 LP—Terry.
 LP—Terry.
 LP—Terry.
 LP—Terry.
 LP—Terry.
 LP—Terry.
 LP—Terry.
 LP—Terry.
 LP—Terry.
 LP—Terry.
 LP—Terry.
 LP—Terry.
 LP—Terry.
 LP—Terry.
 LP—Terry.
 <

Cuellar, R. Hall (5) and Hendricks.

Perry, Zepp (4), Woodson (5), Williams (6), Perranoski (9) and Mitterwald. HR — Cuellar, Buford, Powell, Killebrew. T — 2:36. A — 26, 847.

 GAME 2
 Sunday, October 4 at Minnesota

 Baltimore Minnesota
 1
 0
 2
 1
 0
 0
 0
 0
 7
 —
 11
 13
 0

 Minnesota
 0
 0
 0
 0
 0
 0
 0
 0
 0
 0
 0
 0
 0
 0
 0
 0
 0
 0
 0
 0
 0
 0
 0
 0
 0
 0
 0
 0
 0
 0
 0
 0
 0
 0
 0
 0
 0
 0
 0
 0
 0
 0
 0
 0
 0
 0
 0
 0
 0
 0
 0
 0
 0
 0
 0
 0
 0
 0
 0
 0
 0
 0
 0
 0
 0
 0
 0
 0
 0
 0
 0
 0
 0
 0
 0
 0
 0
 0
 0
 0
 0
 0
 0
 0
 0</t

Minnesota 0
WP — McNally. LP — Hall.
McNally and Etchebarren.

T. Hall, Zepp (4), Williams (5), Perranoski (8), Tiant (9) and Mitterwald. HR — F. Robinson, Killebrew, Oliva, Johnson. T — 2:59. A — 27,490. GAME 3 Monday, October 5 at Baltimore

Minnesota Baltimore 1 1 3 0 0 0 1 0 x - 6 10

WP —Palmer. LP —Kaat.

Kaat, Blyleven (3), T. Hall (5), Perry (7) and Ratliff. Palmer and Etchebarren. HR — Johnson. T — 2:20. A — 27,608.



1987 AMERICAN LEAGUE CHAMPIONSHIP SERIES TWINS VS. DETROIT TIGERS

IGERS:	AVG	G AB	R	Н	2B	3B	HR	RBI	BB	SO	S
irubb, ph-dh	.571	4 7	0	4	0	0	0	0	0	1	
Norrison, dh-3b	.400	4 7 2 5	1	2	0	0	0		0	1	
lerndon, rf-ph-dh	.333	2 5 3 9	1	3	1	0	0	0 2	1	1	
heridan, rf-pr	.300	3 9 5 10		3	······i	0	1	2	0		
vans, 1b-3b	.294	5 17		5		0	0	<u>2</u> .	Δ		
	.286							4		4	
ibson, If			4	6	<u>1</u>	0			5	8	
leath, c	.286	3 7		2	0	0	<u>l</u>	2	0	0	
emon, cf	.278	5 18	4	5	0	0	2	4	1	4	
lergman, ph-dh-1b	.250	4 4	0	1	0	0	0	2	0	1	
rammell, ss	.200	5 20	3	4	1	0	0	2	1	2	
/hitaker, 2b	.176	5 20 5 17	4	3	0	0	1	1	7	3	
lokes, ph-dh-c	.143	5 14	2	2	0	0	1	2	1	4	
rookens, 3b	.000	5 13	0	0	0	0	0	0	0	3	
Madlock, dh	.000	1 5	0	0	0	0	0	0	0	3	
otals	.240	5 167	23	40	4	n	7	21	18	35	
utais	.240	3 107	23	40	4	U		21	10	33	
Pitchers:	W	L ERA	G GS	CG CG	SHO	SV	IP	H	R ER	BB	S
etry	0	0 0.00	1 0	0	0	0	3.1	9110	1 0	0	m
lernandez	0	0 0.00	1 0		0	0	0.1	2	0 0	0	
lobinson	0	0 0.00	1 0		0	0	0.1	·····•	0 0		
hurmond	0	0 0.00	1 0		0	0	0.1	0	0 0	0 0	
	0	0 1.69	2 0		0	0	5.1	3	1 1	2	
ing			U						ļ		
anana	0	1 5.06		1 0	0	. 0	5.1	6	4 3	4	
Morris	0	1 6.75	1 1	1 1	0	0	8.0	6	6 6	3	
errell	0	0 9.00	1 1	1 0	0	0	6.0	7	6 6	4	
lexander	0	2 10.00	2 2	2 0	0	0	9.0	14	10 10	1	
lenneman	1	0 10.80	1 0	0	0	0	5.0	6	6 6	6	
otals	the Contract	4 6.70	12 5	1	0	0	43.0	46	34 32		2
			0101011	14000E		- 1:00 l		MI POOLIO			.00
WINS:	AVG	G AB	R	Н	2B	3B	HR	RBI	BB	SO	S
arkin, ph	1.000	100102000000	0	1	1	0	0	Second.	0	0	200
lutera, c	.667	1 1 3	0	2	0	0		Ô	0	0	
runansky, rf	.412	1 1 1 3 5 17	5	7	4	0	0 2	9	4	3	
	.400		0	/	0	0	0		0	0	
aylor, ph-dh		2 5 5 20	5	2		0	0				
ladden, If	.350	2 70	2	0 00/	2	U		5	2	11	
aetti, 3b	.300	5 20	5	6	1	0	2	5	1	3	
lagne, ss	.300 .278	5 20 5 18	5 5	5	1 3	0	2	5 3	1 3	4	
	.300 .278 .267	5 20 5 18 5 15	5	5 4	1 3 0		2		1 3 2		
lagne, ss	.300 .278	5 20 5 18 5 15	5 5	5	1 3 0 0	0	2		1 3 2 3	4	
iagne, ss ombardozzi, 2b-pr bush, dh	.300 .278 .267	5 20 5 18 5 15	5 5	5 4 3		0	2		3	4	
lagne, ss ombardozzi, 2b-pr Jush, dh Juckett, cf	.300 .278 .267 .250 .208	5 20 5 18 5 15	5 5 2 4	5 4 3		0 0 1 0	2		3	4 2 2	
lagne, ss ombardozzi, 2b-pr Jush, dh Juckett, cf Irbek, 1b	300 278 267 250 208 150	5 20 5 18 5 15	5 5 2 4 3	5 4	0 1	0 0 1 0	2 0 0 1 1		3	4 2 2 5 0	
agne, ss ombardozzi, 2b-pr ush, dh uckett, cf irbek, 1b audner, c	300 278 267 250 208 150	5 20 5 18 5 15 4 12 5 24 5 20 5 14	5 5 2 4 3 4	5 4 3 5 3	0 1 0 1	0 0 1 0 0	2 0 0 1 1	3 1 2 3 1 2	3 0 3 2	4 2 2 5 0	
agne, ss ombardozzi, 2b-pr ush, dh uckett, cf Irbek, 1b audner, c iewman, 2b	300 .278 .267 .250 .208 .150 .071 .000	5 20 5 18 5 15 4 12 5 24 5 20 5 14 1 2	5 5 2 4 3 4 1	5 4 3 5 3 1	0 1 0 1 0	0 0 1 0 0 0	2 0 0 1 1 0 0	3 1 2 3 1 2 0	3 0 3 2	4 2 2 5 0	
agne, ss ombardozzi, 2b-pr jush, dh juckett, cf irbek, 1b audner, c lewman, 2b avidson, pr	.300 278 267 250 208 .150 071 .000 .000	5 20 5 18 5 15 4 12 5 24 5 20 5 14 1 2 1 0	5 5 2 4 3 4 1 0	5 4 3 5 3 1 0	0 1 0 1 0	0 0 1 0 0 0 0	2 0 0 1 1 0 0	3 1 2 3 1 2 0	3 0 3 2 0	4 2 2 5 0 5 0	
agne, ss ombardozzi, 2b-pr ush, dh uckett, cf Irbek, 1b audner, c iewman, 2b	300 .278 .267 .250 .208 .150 .071 .000	5 20 5 18 5 15 4 12 5 24 5 20 5 14 1 2	5 5 2 4 3 4 1	5 4 3 5 3 1	0 1 0 1 0	0 0 1 0 0 0	2 0 0 1 1 0 0	3 1 2 3 1 2 0	3 0 3 2	4 2 2 5 0	
agne, ss ombardozzi, 2b-pr wish, dh uckett, cf ribek, 1b audner, c ewman, 2b avidson, pr otals	300 278 267 250 208 150 071 000 000	5 20 5 18 5 15 4 12 5 24 5 20 5 14 1 2 1 0 5 171	5 5 2 4 3 4 1 0	5 4 3 5 3 1 0 0 46	0 1 0 1 0 0 0	0 0 1 0 0 0 0	2 0 0 1 1 0 0 0	3 1 2 3 1 2 0 0 0	3 0 3 2 0 0 0	4 2 2 5 0 5 0 0 2 5	
iagne, ss ombardozzi, 2b-pr ussh, dh uckett, cf Irbek, 1b audner, c ewman, 2b, auvidson, pr otals	300 278 267 250 208 150 071 000 000 269	5 20 5 18 5 15 4 12 5 24 5 20 5 14 1 2 1 0 5 171 L ERA	5 5 2 4 3 4 1 0 0 34 6 GS	5 4 3 5 3 1 0 0 46	0 1 0 1 0 0 1 3 SH0	0 0 1 0 0 0 0 0	2 0 0 1 1 0 0 0 8	3 1 2 3 1 2 0 0 0 3 3 H	3 0 3 2 0 0 20 20	4 2 2 5 0 5 0 0 25	S
agne, ss ombardozzi, 2b-pr uush, dh uckett, cf rbek, 1b audner, c lewman, 2b avidson, pr otals itchers: chatzeder	300 278 267 250 208 150 071 000 .000 .269	5 20 5 18 5 15 4 12 5 24 5 20 5 14 1 2 1 0 5 171 L ERA 0 0.00	5. 5. 2. 4. 3. 4. 1. 0. 0. 344 G. G. GS. 2. 0	5 4 3 5 3 1 0 0 46 8 CG	0 1 0 1 0 0 13 SH0	0 0 1 0 0 0 0 0 1 SV	2 0 0 1 1 0 0 0 8 IP	3 1 2 3 1 2 0 0 0	3 0 3 2 0 0 20 R ER 0 0	4 2 2 5 0 5 0 0 25 BB	S
agne, ss ombardozzi, Zb-pr ush, dh uckett, cf rhek, lb audner, c ewman, Zb avidson, pr otals itchers: chatzeder therton	300 278 267 250 208 150 071 000 000 269 W	5 20 5 18 5 15 4 12 5 24 5 20 5 14 1 2 1 0 5 171 L ERA 0 0,00 0 0,00	5 5 2 4 3 4 1 0 0 0 34 6 6 6 2 2 0 1	5. 4	0 1 0 1 0 0 13 SHO	0 0 1 0 0 0 0 0	2 0 0 1 1 0 0 0 8 IP 4.1	3 1 2 3 1 2 0 0 0 3 3 H	3 0 3 2 0 0 20 20	4 2 2 5 0 5 0 0 25 BB	S
agne, ss ombardozzi, 2b-pr uush, dh uckett, cf rbek, 1b audner, c lewman, 2b avidson, pr otals itchers: chatzeder	300 278 267 250 208 150 071 000 .000 .269	5 20 5 18 5 15 4 12 5 24 5 20 5 14 1 2 1 0 5 171 L ERA 0 0.00 0 0.00 0 1.50	5 5 2 4 3 4 1 0 34 G GS 2 2 0 4 0	5. 4 3. 5 3. 1 0. 0 46 6 CG 0. 0 0 0 0 0 0 0 0 0 0 0 0 0 0 0 0 0 0	0 1 0 1 0 0 13 13 SHO 0	0 0 1 0 0 0 0 0 1 SV	2 0 0 1 1 0 0 0 8 IP	3 1 2 3 1 2 0 0 3 3 3 H 2 1	3 0 3 2 0 0 20 R ER 0 0	4 2 2 5 0 5 0 0 25 BB 0	S
agne, ss ombardozzi, Zb-pr ush, dh uckett, cf rhek, lb audner, c ewman, Zb avidson, pr otals itchers: chatzeder therton	300 278 267 250 208 150 071 000 000 269 W	5 20 5 18 5 15 4 12 5 20 5 14 1 2 1 0 5 171 L ERA 0 0,00 0 0,00 0 1,50 0 4,05	5 5 2 4 3 4 1 0 0 0 34 6 6S 2 2 0 1	5. 4 3. 5 3. 1 0. 0 46 6 CG 0. 0 0 0 0 0 0 0 0 0 0 0 0 0 0 0 0 0 0	0 1 0 1 0 0 13 SHO	0 0 1 0 0 0 0 0 1 SV	2 0 0 1 1 0 0 0 8 IP 4.1 0.1 6.0	3 1 2 3 1 2 0 0 0 3 3 H	3 0 3 2 0 0 20 R ER 0 0	4 2 2 5 0 5 0 0 25 BB	S
agne, ss combardozzi, 2b-pr comb	300 278 267 250 208 150 000 000 269 W 0	5 20 5 18 5 15 4 12 5 20 5 14 1 2 1 0 5 171 L ERA 0 0,00 0 0,00 0 1,50 0 4,05	5 5 2 4 3 4 1 0 0 0 34 6 6 8 6 2 0 1 0 4 0 2 2 2 4 0 2 4 0	5 4 3 5 5 3 1 0 0 46 6 CG 0 0 0 0 0 0 0 0 0 0 0 0 0 0 0 0 0 0	0 1 0 1 0 0 0 13 SHO 0	0 0 1 0 0 0 0 0 1 SV 0	2 0 0 1 1 0 0 0 8 IP 4.1 0.1 6.0	3 1 2 3 1 2 0 0 3 3 3 H 2 1	3 0 3 2 0 0 20 R ER 0 0 0 0	4 2 2 5 0 5 0 0 25 BB 0	S
agne, ss ombardozzi, Zb-pr ussh, dh uckett, cf trbek, 1b audner, c ewman, Zb auvidson, pr otals vitchers: chatzeder therton eerenguer tyleven eeardon	300 278 267 250 208 150 000 000 269 W 0	5 20 5 18 5 15 4 12 5 20 5 14 1 2 1 0 5 171 L ERA 0 0.00 0 0.00 0 1.50 0 4.05 1 5.06	5 5 2 4 3 4 1 0 0 0 34 6 6 8 6 2 0 1 0 4 0 2 2 2 4 0 2 4 0	5 4 3 5 3 5 3 1 0 0 0 46 8 CG 0 0 0 0 0 0 0 0 0 0 0 0 0 0 0 0 0 0	0 1 0 1 0 0 0 13 SHO 0 0 0	0 0 1 0 0 0 0 0 1 SV 0	2 0 0 1 1 0 0 0 8 IP 41 0.1 6.0 13.1 5.1	3 1 2 3 1 1 2 0 0 3 3 H 1 1 1 1 1 2 7	3 0 3 2 0 0 20 R ER 0 0 0 0	4 2 2 5 0 0 0 25 BB 0 3 3 3	S
agne, ss ombardozzi, 2b-pr uush, dh uckett, cf rbek, 1b audner, c lewman, 2b avidson, pr otals itchers: chatzeder therton leernguer	300 278 267 250 208 150 000 000 269 W 0	5 20 5 18 5 15 4 12 5 20 5 14 1 2 1 0 5 171 L ERA 0 0,00 0 0,00 0 1,50 0 4,05	5 5 2 4 3 3 4 1 0 0 34 6 6 8 8 2 2 0 1 0 0 2 2 4 0 0 0 1 1 0 0 1 0 0 1 0 0 0 0 0 0 0 0	5	0 1 0 1 0 0 0 13 SHO 0	0 0 1 0 0 0 0 0 1 SV	2 0 0 1 1 0 0 0 8 IP 4.1 0.1 6.0	3 1 2 3 1 2 0 0 3 3 3 H 2 1	3 0 3 2 0 0 20 R ER 0 0 0 0	4 2 2 5 0 0 0 25 BB 0 0 3 3	S

1987 ALCS (CONTINUED)

NAME I WEUNESUAY, OCTOBER 7 AT MINITESULA	dame 4 Sunday, october 11 at betton
Detroit 0 0 1 0 0 1 1 2 0 — 5 10 0	Minnesota 0 0 1 1 1 1 0 1 0 — 5 7
Minnesota 0 1 0 0 3 0 0 4 x — 8 10 0	Detroit 1 0 0 0 1 1 0 0 0 — 3 7
WP —Reardon. LP —Alexander.	WP — Viola. LP — Tanana. Save — Reardon.
Alexander, Henneman (8), Hernandez (8), King (8) and Heath.	Viola, Atherton (6), Berenguer (6), Reardon (9) and Laudner.
Viola, Reardon (8) and Laudner.	Tanana, Petry (6), Thurmond (9) and Heath.
HR — Gaetti 2, Heath, Gibson. T — 2:46. A — 53,269.	HR — Puckett, Gagne. T — 3:24. A — 51,939.
GAME 2 Thursday, October 8 at Minnesota	GAME 5 Monday, October 12 at Detroit
Detroit 0 2 0 0 0 0 0 1 0 — 3 7 1	Minnesota 0 4 0 0 0 0 1 1 3 — 9 15
Minnesota 0 3 0 2 1 0 0 0 x — 6 6 0	Detroit 0 0 0 3 0 0 0 1 1 — 5 9
WP —Blyleven. LP —Morris. Save —Berenguer.	WP —Blyleven. LP —Alexander. Save —Reardon.
Morris and Heath, Nokes (8).	Blyleven, Schatzeder (7), Berenguer (8), Reardon (8) and Laudner.
Blyleven, Berenguer (8) and Laudner.	Alexander, King (2), Henneman (7), Robinson (9) and Nokes.
HR — Lemon, Hrbek, Whitaker. T — 2:54. A — 55,245.	HR — Nokes, Lemon, Brunansky. T — 3:14. A — 47,448.
GAME 3 Saturday, October 10 at Detroit	
Minnesota 0 0 0 2 0 2 2 0 0 — 6 8 1	
Detroit 0 0 5 0 0 0 0 2 x — 7 7 0	



Detroit 0 0 5 WP — Henneman. LP — Reardon.

1987 WORLD SERIES TWINS VS. ST. LOUIS CARDINALS

Straker, Schatzeder (3), Berenguer (7), Reardon (8) and Butera, Laudner (7).

Terrell, Henneman (7) and Nokes.

HR — Gagne, Brunansky, Sheridan. T — 3:29. A — 49,730.

CARDINALS:	AVG	G	AB	R	Н	2B	3B	HR	RBI	BB	SO	S
Pendleton, dh-ph	.429	3	7	2	3	0	0	0	1	1	1	1118
Pena, c-dh	.409	7	22	2	9	1	0		4	3	2	
McGee, cf	.370	7	27	2	10	2	0	0 0	4	0	9	
indeman, 1b-ph-rf	.333	6	15	3	5	1	0	0	2	0	3	
_ake, c	.333	3	3 13	0	1	0		0	1	0	0	
ord, rf-ph	.308	- 5	13	1	4	0	0 0	0 0	2	1	1	0.5
Herr, 2b	.250	7	28 24	2	7	0	0	1	1	2	2	
Oquendo, rf-3b	.250	7	24	2	6	0	0	0	2	1	4	
Pagnozzi, dh-ph	.250	2	4	0	1	0	0	0	0	0	0	
Driessen, 1b	.231	4	13	3	3	2	0	0	1	1	1	
Smith, ss	.214	7	28	3	6	0	0		2	2 2	3	
Coleman, If	.143	7	28	5	4	0 2	0 0	0	2	2	10	
Lawless, 3b	.100	3	10	1	1	0	0	1	3	0	4	
Cox, p	.000	3	2	0	0	0	0	0	0	0	1	-
Forsch, p	.000	3	2	0	0	0	0	0	0	0	0	
Tudor, p	.000	2	2	0	0	0	0	0	0	0	2	
Morris, rf	.000	1	2	0	0	0	0		0	0	0	
Dayley, p	.000	4	1	0	0 0 0	0	0 0 0	0 0 0	0	0	1	
Mathews, p	.000	1	1	0	0	0	0	0	0	0	0	
Worrell, p		4	0	0	0	0	0	0	0	0	0	
Horton, p		2	0	0	0	0	0	0 0	0	0	0	
Magrane, p		2	0	0	0	0	0	0	0	0	0	000
funnell, p		2	0	0	0	0	0	0	0	0	0	
ohnson, pr		1	0	0	0	0	0	0	0	0	0	
otals	.259	7	232	26	60	8	0	2	25	13	44	- 1
Pitchers:	w	200	ERA	G	gs ce	SHO SHO	SV	IP	Н	R ER	BB	S
Vorrell	0	0	1.29	4			2	7.0		1 1	4	
Dayley		0	1.93	4	0 (·····	4.2	6 2	1 1		
Tunnell	0 0	0	2.08	2	0 0		Ô	4.1	Δ	2 1	0 2	
Mathews	0	0	2.45	1) 0	0	3.2	2	· i · · · i	2	
udor	1	1	5.73	2) 0	0	11.0	15	7 7	3	
lorton	Ô	0	6.00	2	0 (0	3.0	5	2 2	0	
Cox	1	2	7.71	2 2 3) 0	0	11.2	13	2 2 10 10	8	
Magrane	0	1	8.59) 0	0	7.1	9	7 7	5	
orsch	1	0	9.95	3		0	0	6.1	8	7 7	5	
Totals	3	4	5.64	23	7 (3	59.0		38 37	29	3



...that the 1987 World Series was the first in which games were played indoors.

1987 WORLD SERIES (CONTINUED)

TWINS:	AVG	G	AB	R	Н	2B	3B	HR	RBI	BB	SO	SE
Smalley, ph	.500	4	<u>2</u>	0	1	1	0	0	0	2	0	(
ombardozzi, 2b	.412	6	17	3	7	1	. 0	1	4	2	2	(
Baylor, dh-ph	.385	5	13	3	5	0	0	1	3	1	1	(
uckett, cf	.357	7	28 22 31	5	10	1	1	0	3	2	1	550
audner, c	.318	7	22	4	7	1	0	1	4	5	4	(
Gladden, If	.290	7	31	3	9	2	1	1	7	3	4	2
Gaetti, 3b	.259	7	27	4	7	2	1	1	4	2	5	2
Irbek, 1b	.208	7	24	4	5	0	0	1	6	5	3	(
Sagne, ss	.200	7	30	5	6	1	0	1	3	1	6	(
runansky, rf	.200	7	25	5	5	0	0	0	2	4	4	
lewman, pr-2b-ph	.200	4	5	0	1	0	0	0	0	1	1	(
lush, dh-ph	.167	4	6	1	1	1	0	0	2	0	1	(
arkin, 1b-ph	.000	5	3	1	0	0	0	0	0	1	0	(
traker, p	.000	2	2	0	0	0	0	0	0	0	2	
iola, p	.000	2	1	0	0	0	0	0 0	0	0	1	
lyleven, p	.000	2	1	0	0	0	0	0	0	0	1	
avidson, rf-ph	.000	2	1	0	0	0	0	0	0	0	0	
leardon, p		4	0	0	0	0	0 0 0	0 0 0	0	0	0	
Berenguer, p		3	0	0	0	0			0		0	
chatzeder, p		3	0	0	0	0	0	0	0	0	0	
therton, p		2	0 0	0	0	0	0	0	0	0	0	
utera, c		1	0	0	0	0	0	0	0	0	0	
razier, p		1	0	0	0	0	0	0	0	0	0	
liekro, p		1	0	0	0	0	0	0	0	0	0	- (
otals	.269	7	238	38	64	10	3	1	38	29	36	
Pitchers:	W	1	ERA	G G	S CG	SHO	SV	IP .	Н	R ER	BB	SC
eardon	0	0	0.00	4	0 0	0	1	4.2	5	0 0	0	50
razier	0	0	0.00	1	0 0	0	0	2.0	1	0 0	0	
liekro	0	0	0.00	1	0 0 0 0	0	0	2.0	1	0 0	1	
lyleven	1	1	2.77	2	2 0	0	0	13.0	13	5 4	2	1
iola	2	1	3.72	3	3 0	0	0	19.1	17	8 8	3	1
traker	0	0	4.00	2 3 2	2 0 3 0 2 0	0	0	9.0	9	4 4	3	
chatzeder	1	0	6.23	3	0 0	0	0	4.1	4	3 3	3	
therton	0	0	6.75	3 2 3	0 0	0	0	1.1	0	1 1	1	
erenguer	0	1 -	10.38		0 0	0	0	4.1	10	5 5	0	
otals	4	3	3.75	21	7 0	0	000 ft 100	60.0	60 2	26 25	13	4

Minnesota	0	0	0	7	2	0	- 1	0	X	_	10	11	0
WP -Viola.	LP -Magrane.												
	sch (4), Horton		and	Pen	a I	ake	(8)						
	n (9) and Laud			1 011	и, с	unc	(0).						
	en. Lombardozz			2.30	Δ	5	5 17	71					
Till Gladu	cii, Luiibaiduzz		77	2.00.	. ^	-	,,,,,,	1.					
GAME 2	Sunday, Octo	bei	18	at M	inn	esot	a						
St. Louis	0		0		1	0	1	2	0	-	4	9	0
Minnesota	0	1	0	6	0	1	0	0	X	_	8	10	0
WP -Blyleve	en. LP —Cox.												
Cox. Tunnell	(4), Dayley (7), V	Nor	rell ((8) a	nd I	Pena							
	enguer (8), Rea												
HR — Gaetti	. Laudner. T —	2.4	2. A	_	55.	257.							
GAME 3	Tuesday, Oct	obe	r 20	at S	St. L	ouis			6	13	M S		1000
Minnesota	0	0	0	0	0	1	0	0	0	-	1	5	1
St. Louis	0	0	0	0	0	0	3	0	X	_	3	9	1
WP —Tudor.	LP -Berengue	er.	Save	-	Nor	rell.							
Straker, Bere	nguer (7), Scha	tzec	ler (7) ar	nd I	audi	ner.						
	(8) and Pena.				100								
,	(-,												

0 0 0

Saturday, October 17 at Minnesota

 GAME 4
 Wednesday, October 21 at St. Louis

 Minnesota
 0 0 1 0 1 0 0 0 0 0 - 2

 St. Louis
 0 0 1 6 0 0 0 0 x - 7

 WP — Forsch. LP — Viola, Save — Dayley, Viola, Schatzeder (4), Niekro (5), Frazier (7) and Laudner, Butera (8).

Mathews, Forsch (4), Dayley (7) and Pena. HR — Gagne, Lawless. T — 3:11. A — 55,347.

GAME 5	iursday, Uc	top	er 2	z at	St.	Lou	IS						
Minnesota	0	0	0	0	0	0	0	2	0	=	2	6	- 1
St. Louis	0	0	0	0	0	3	1	0	X	-	4	10	1
WP —Cox. LP —	-Blyleven. S	Sav	e —	Wor	rell.								
Blyleven, Athertor	1 (7), Reard	on	(7) a	nd I	au	dner							
Cox, Dayley (8), W	forrell (8) as	nd I	Pena	, La	ke (9).							
T — 3:21. A — 5	5,347.												
GAME 6 Sa	aturday, Oc	tob	er 2	4 at	Mir	ines	ota	15			110		
St. Louis	1	1	0	2	1	0	0	0	0	9	5	11	2
Minnesota	2	0	0	0	4	4	0	1	X	-	11	15	0
WP —Schatzeder	: LP —Tud	or.											
Tudor, Horton (5),	Forsch (6),	Da	yley	(6),	Tun	nell	(7) a	nd	Per	ia.			
Straker, Schatzed	or (A) Roro	nai	ior (3) P	nar	don	191 2	hn	La	udnor			
								IIu	Lu	uunci			
HR — Herr, Baylo								iiu	Lu	uunci			

GAME 7	Sunday,	Octo	bei	25	at M	inn	esot	a						
St. Louis	Gold o	0	2	0	0	0	0	0	0	0	-8	2	6	1
Minnesota		0	1	0	0	1	1	0	1	X		4	10	0
WP —Viola. Magrane, Co						n.								

Magrane, Cox (5), Worrell (6) and Lak Viola, Reardon (9) and Laudner. T — 3:04. A — 55,376.

DID YOU Know?

...that in 1991, the Twins became the first team in major league history to go from last place the previous season, to World Champions the next.

GAME 1

St. Louis

T — 2:45. A — 55,347.



1991 AMERICAN LEAGUE CHAMPIONSHIP SERIES TWINS VS. TORONTO BLUE JAYS

BLUE JAYS:	AVG	G AB	R	H	2B	3B	HR	RBI	BB	SO	S
lomar, 2b	.474	5 19	3	9	0	0	0	4	2	3	
Vhite, cf	.364	5 22	5	9 8	1	Ö	Ö	0	2	3	
	.286	5 21		6		0	0	4	0		
Gruber, 3b			<u>i</u>	<u>5</u>				4		4	
Borders, c	.263	5 19	0	5	<u>l</u>	0	0	Z	0	0	
Carter, rf-dh	.263	5 19	3	5	2	0	1	4	1	5	
Vilson, pr-If	.250	3 8	1	2	0	0	0	0	1	3	
Olerud, 1b	.158	5 19	10	3	0	0	0	3	3	1	
ee, ss	.125	5 16	3	2	0	0	0	0	1	5	
Aulliniks, dh-ph	.125	5 8	······································	······	0	0	0	0	3	0	
Maldonado, If-rf	.100	5 20		2		0	0	1		6	
		1 1	<u>l</u>	4	1			1	1		
lucey, pr-rf	.000		U	0	0	0	0	U	0	0	
abler, ph-dh	.000	2 1	0	0	0	0	0	0	1	0	
Gonzales, pr-ss	- 2 X	2 0	0	0	0	0	0	0	0	0	
otals	.249	5 173	19	43	6	0	1	18	15	30	898
					0110		100	2.5			
Pitchers:	W	L ERA	G	GS CG	SHO	SV	IP 2.2	H	R ER	BB	S
lenke	0	0 0.00	4	0 0		0	2.2	0	0 0	1	
cker	0	0 0.00	1	0 0	0	0	0.2	1	0 0	0	
lells	0	0 2.35	4	0 0	0	0	7.2	6	2 2	2	
ey	0	0 3.00	1	1 0	0	0	6.0	5	2 2	1	
uzman	1	0 3.18	1	1 0	0	0	5.2	Δ	2 2	Δ	
imlin	Ô	1 3.18	<u>1</u>	0 0	0	0	5.2	5	1 2		
/ard		1 6.23		0 0 0 0	0	1	4.1	y		4	
			2	0 0		1	4.1	4	3 3	1	
andiotti	0	1 8.22	2	2 0	0	0	7.2	17	9 /	2	
lacDonald	0	0 9.00	1	0 0	0	0	1.0	1	1 1	1	
tottlemyre	- 0	1 9.82	1	1 0	0	0	3.2	7	4 4	1	
otals	= 1	4 4.60	5	5 0	0	1	45.0	50 2	27 23	15	3
Service Inc.					- CO V			1750	6.276		150
WINS:	AVG	G AB	R	Н	2B	3B	HR	RBI	BB	SO	S
uckett, cf	.429	5 21	4	9 7	1	0	2	6	1	4	
noblauch, 2b	.350	5 20	5	7	2	0	0	3	3	3	
lack, rf	.333	5 18	Λ	6	1	1	0	3	2	4	
	.333	5 15	······································			0			0	2	
agliarulo, 3b-ph			4	<u>5</u>	<u>i</u>			<u>s</u>	<u>V</u>		
avis, dh	.294	5 17	3	5	2	0	0	Z	5	8	
arper, c	.278	5 18	1	5	2	0	0	1	0	2	
ladden, If	.261	5 23	4	6	0	0	0	3	1	3	
agne, ss	.235	5 17	1	4	0	0	0	1	1	5	
rbek, 1b	.143	5 21	0	3	0	0	0	3	1	3	
eius, 3b	.000	3 4	0	0	0	0	0				
		4				0	0	0	1	1	
arkin, ph	.000		0	0	0			Ü	U	1	
rtiz, c	.000	3 3	0	0	0	0	0	0	0	0	
orrento, ph	.000	. 1 1	0	0	0	0	0	0	0	1	
ewman, 3b-ss		2 0	0	0	0	0	0	0	0	0	
rown, pr		1 0	1	0	0	0	0	0	0	0	
otals	.276	5 181	27	50	9	1.	3	25	15	37	
4.1	W.			00 00	cuc	CV	ID.			D.C.	
itchers:	W	0 0.00	G	GS CG	SHO 0	SV 0	1P 5.2	H	R ER 0 0	BB	S
lank	1		2	0 0				<u>1</u>		4	
	0	0 0.00 0 0.00	3	0 0 0 0	0	0	5.1	2	0 0	0	
lillis		0 00	3	0 0	0	3	3.1	1	0 0	0	
lillis	0				0	0	2.2	0	0 0	0	
/illis guilera	0 1		2	0 0	· U						
lillis guilera uthrie	1	0 0.00	2	0 0		0	11	3		2	
lillis guilera uthrie edrosian	<u>1</u> 0	0 0.00 0 0.00	2	0 0	0	0	1.1	3	2 0	2	
/illis guilera uthrie edrosian Iorris	1 0 2	0 0.00 0 0.00	2 2	0 0	0	0	1.1 13.1	3 17	2 0 6 6	2 1	
/illis guilera uthrie edrosian Iorris rickson	1 0 2 0	0 0.00 0 0.00 0 4.05 0 4.50	2 2 2 1	0 0 2 0 1 0	0 0 0	0 0 0	1.1 13.1 4.0	3 17 3	2 0 6 6 2 2	2 1 5	
lest ililis guilera uthrie edrosian forris rickson apani	1 0 2	0 0.00 0 0.00	2 2 2 1 2 5	0 0	0	0	1.1 13.1	3 17 3 16	2 0 6 6	2 1	3



...that when Rick Aguilera pinch-hit for Mark Guthrie in Game 3 of the 1991 World Series, he became the first pitcher to be used in that role since Don Drysdale did so for the Dodgers in Game 2 of the 1965 Series vs. Minnesota.

1991 ALCS [CONTINUED]

Tuesday, October 8 at Minnesota GAME 1 0 0 0 1 0 3 0 0 0 — 4 9 2 2 2 1 0 0 0 0 0 x — 5 11 0 Toronto Minnesota

WP -- Morris. LP -- Candiotti. Save -- Aguilera. Candiotti, Wells (3), Timlin (6) and Borders. Morris, Willis (6), Aguilera (8) and Harper, Ortiz (8). T — 3:17. A — 54,766.

 GAME 2
 Wednesday, October 9 at Minnesota

 Toronto
 1
 0
 2
 0
 0
 2
 0
 0
 —

 Minnesota
 0
 0
 1
 0
 0
 1
 0
 0
 0
 0
 0
 —
 2 5 1 WP —Guzman. LP —Tapani. Save —Ward.

Guzman, Henke (6), Ward (8) and Borders. Tapani, Bedrosian (7), Guthrie (7) and Harper. T - 3:02. A - 54,816.

 GAME 3
 Friday, October 11 at Toronto

 Minnesota
 0
 0
 0
 1
 1
 0
 0
 1
 3
 7

 Toronto
 2
 0
 0
 0
 0
 0
 0
 0
 0
 0
 0
 2
 5

 WP — Guthrie L. P.— Timilia (7)
 Saw — Aguilera
 (10)
 and Ortiz Harner (10)
 and Ortiz Harner (10)
 and Ortiz Harner (10)

Erickson, West (5), Willis (7), Guthrie (9), Aguilera (10) and Ortiz, Harper (10). Key, Wells (7), Henke (8), Timlin (10) and Borders.

HR — Carter, Pagliarulo. T — 3:36. A — 51,454.

Saturday, October 12 at Toronto

GAME 4 Minnesota 0 0 0 4 0 2 1 1 1 — 9 13 0 1 0 0 0 1 0 0 1 — 3 11 Toronto

WP —Morris. LP —Stottlemyre. Morris, Bedrosian (9) and Harper.

Stottlemyre, Wells (4), Acker (6), Timlin (7), MacDonald (9) and Borders.

HR — Puckett. T — 3:15. A — 51,526.

GAME 5 Minnesota

Sunday, October 13 at Toronto

1 1 0 0 0 3 0 3 0 3 0 -0 0 3 2 0 0 0 0 0 0 0 --Toronto

WP —West. LP —Ward. Save —Aguilera.

Tapani, West (5), Willis (8), Aguilera (9) and Harper, Ortiz (9). Candiotti, Timlin (6), Ward (6), Wells (8) and Borders.

HR — Puckett. T — 3:29. A — 51,425.



BRAVES:	AVG	G AB	R	Н	2B	3B	HR	RBI	BB	SO	SE
emke, 2b	.417	6 24	- 4	10	1	3	0	4	2	4	.000
Belliard, ss	.417 .375	6 24 7 16 7 30		10 6	1	Ō		4	1	4 2	(
Pendleton, 3b	.367	7 30	0 6	11	3	0	0 2	3	3	1	(
Gant, cf	.267	7 30	3	8	0	1	0		2	3 5	
ustice, rf	.259	7 27	5	7	0	0	0 2	4 6	5	5	
readway, 2b-ph	.250	3 4	1	1	0	0	0	0	1	2	(
Smith, dh-lf	.231		5	6	0	0	3	3	3	4	
Olson, c	.222	7 26 7 27	5 3 2	6 6	2		0	1	3 5	4	
lunter, If-1b	.190	7 21	2	4	1	0	1	3	0	2	(
Blauser, ss-ph	.167	5 6	0	1	0	0	0	0	1	1	(
Bream, 1b	.125	7 24	0	3	2	0	0	0	3	4	. (
ivery, p	.000	2 3	0	0	0	0	0	0	0	2	(
Gregg, ph	.000	4 3					0				
Glavine, p	.000	4 3 2 2	0 0	0 0 0	0	0	0	0 0	0	2 0	(
Aitchell, If-pr	.000	3 2	0	0	0	0	0	0	0	1	(
Smoltz, p	.000		Ô		0	0	0		0	î	
abrera, ph-c	.000	3 1	Ō	0	0	0	0	0	0	Ō	(
lancy, p	.000	2 2 3 1 3 1	0	0	0	0	0	Ō	0	1	(
eibrandt, p			0	0	0	0	0		0	0	
Mercker, p		2 0	0 0	0	0	0	0	0	0	0	(
ena, p		3 0	Ö	0	0	0	0	0	0	0	(
t. Claire, p		1 0	Ô	0	0	0	0	0	0	Ö)
tanton, p		5 0	Ō	Ö	0	Ō	0	0	0	Ö	(
Villard, ph	.000	1 0	Ō	0	0	0	0	1	0	0	(
Vohlers, p		3 0	Ô	0	0	0	0	0	0	0	(
otals	.253	7 249	29	63	10	4	8	29	26	39	13.0
itchers:	W	L ERA	G G	S CG	SHO	SV	IP		R ER	BB	SC
tanton		0 0.00		0 0		0	7.1	H 5	0 0	2	31
Vohlers	0						1.2				
vomers Mercker				0 0	0	0	1.0	2		2	
mercker Smoltz	0	0 0.00 0 1.26	2 2 2	0 0 2 0	0	0	14.1	0 13	0 0 2	0	1
llavine		1 2.70	4	2 1		0	13.1	8			
ena	0	1 3.38			0				6 4	3	
	0		3 2 3	0 0		0	5.1 13.0	6 10	2 2 5	3 1	
very		0 3.46 0 4.15	2	2 0	0				6 5 2 2		
lancy t. Claire				0 0		0	4.1 1.0	3	1 1	4	
	0	0 9.00 2 11.25	<u>1</u>	0 0		0	4.0	8	5 5	0	
eibrandt otals	0 3	4 2.89		1 0 7 1	0	0	65.1		5 5 24 21	21	48

1991 WORLD SERIES [CONTINUED]

TWINS:	AVG	G	AB	R	Н	2B	3B	HR	RBI	ВВ	SO	SE
Larkin ph	.500	- 4	4	0	2	0	0	0	1	0	0	(
Newman ph-3b-2b-pr	.500	4	2			0	1	0	1	0	0	(
Harper c-ph	.381	7	21	0 2	1 8	2	0	0	1	2	2	(
_eius 3b-ph-ss	.357	7	14	2	5	0	0	1	2	1	2	(
(noblauch 2b	.308	7	26	3	8	1	0	0	2	4	2	1
Pagliarulo ph-3b	.273	6	11	1	3	0	0	1	2	1	2	(
Puckett cf	.250	7	24	4	6	0	1	2	4	5	7	
Bush ph-rf	.250	3	4	0	1	0	0	0	0	0	1	(
Gladden If	.233 .222	3 7	30	5	7	2	2	0	0	0 3	4	(
Davis dh-ph-rf	.222	6	18	4	4	0	0	2	4		3	(
Ortiz c	.200	6 3	5	0	1	0	0 0	0	1	2 0	1	(
agne ss	.167	7	24	1	4	1	0	1	3	0	7	(
Mack rf	.130	6	23	0	3	1	0	0	1	0	7	(
Irbek 1b	.115	7	26	2	3	1	0	1	2	2	6	(
Brown pr-rf-cf	.000	3	2	0	0	0	0	0	0	0	0	(
Norris p	.000	3	2	0	0	0	0	0	0	0	1	(
orrento ph-1b	.000	3	2	0	0	0	0	0	0	1	2	
guilera p-ph	.000	4	1	0	0	0	0	0	0	0	0	
rickson p	.000	2	1	0	0	0	Ō	0	0	Ō	1	(
apani p	.000	2	1	0		0	0	0	0	0	0	
ledrosian p		3	0	0	0	0	0	0	0	0	0	(
uthrie p		4	0	0	0	0	0	0	0	0	0	
each p		2	0			0	0		Ō		0	
Vest p		2	0	0	0	0	0	0	0	0	0	
Villis p		4	0	0	0	0	0	0	0	0	0	(
otals	.232	7	241	24	56	8	4	8	24	21	48	
Pitchers:	W		ERA	G G	s cg	SHO	SV	IP	н	R ER	ВВ	SC
lorris	2	0	1.17		3 1	3HU 1	0	23.0	18	3 3	9	15
guilera	·····		1.80		0 0	0	2	5.0	6	1 1		
luthrie	0		2.25		0 0	0	<u>2</u>	4.0	3		4	
each	0	0	3.86					2.1		1 1		
	U		4.50		0 0	0	0	12.0	13	6 6	0 2	
apani	1	1			2 0		0	10.2				
rickson	0	0	5.06		2 0	0	0		10	7 6	4	
Villis	0	0	5.14		0 0	0	0	7.0	6	4 4 2	2 0	
Bedrosian	0	0			0 0					4		
Vest	0	0	INF		0 0	0	0	0.0	2	4 4	4	2
otals	4	3	3.74	7	7 1	1	2	67.1	63	29 28	26	39

GAME 1 Saturd	lay, October 1	9 at I	Minnes	ota							GAME 5	Thursday, October 24
Atlanta	0 0 0	0	0 1	0	1	0	-	2	6	1	Minnesota	0 0 0
Minnesota	0 0 1	0	3 1	0	0	X	_	5	9	1	Atlanta	0 0 0
WP Morris. LP L	eibrandt. Sav	e —/	Aguiler	a.							WP —Glavine	e. LP —Tapani.
Leibrandt, Clancy (5),	Wohlers (7), S	tanto	on (8) a	ind 0	Iso	n.					Tapani, Leach	h (5), West (7), Bedrosiai
Morris, Guthrie (8), Ag HR — Gagne, Hrbek.												cker (6), Clancy (7), St. C e, Smith, Hunter. T — 2:

Sunday, October 20 at Minnesota Atlanta 0 1 0 0 1 0 0 0 0 — 2 0 0 0 0 0 0 1 x — Minnesota WP — Tapani. LP — Glavine. Save — Aguilera.

Glavine and Olson. Tapani, Aguilera (9) and Harper. HR — Davis, Leius. T — 2:37. A — 55,145.

GAME 3 Tuesday, October 22 at Atlanta

1 0 0 0 0 0 1 2 0 0 0 0 0 1 0 1 2 0 0 0 0 0 1 -Minnesota WP —Clancy. LP —Aguilera.

Erickson, West (5), Leach (5), Bedrosian (6), Willis (8), Guthrie (10), Aguilera (12) and Ortiz, Harper (8).

Avery, Pena (8), Stanton (10), Wohlers (12), Mercker (12), Clancy (12) and

HR — Justice, Smith, Puckett, Davis. T — 4:04. A — 50,878.

 Wednesday, October 23 at Atlanta

 0
 1
 0
 0
 0
 1
 0
 0
 —

 0
 0
 0
 1
 0
 0
 —
 0
 0
 —
 GAME 4 Minnesota Atlanta WP -Stanton. LP -Guthrie.

Morris, Willis (7), Guthrie (8), Bedrosian (9) and Harper. Smoltz, Wohlers (8), Stanton (8) and Olson.

HR — Pendleton, Pagliarulo. T — 2:57. A — 50,878.

4 at Atlanta 0 0 3 0 1 1 -4 1 0 6 3 x — 14 17

in (7), Willis (8) and Harper, Ortiz (8). Glavine, Mercker (6), Clancy (7), St. Claire (9) and Olson, Cabrera (9). HR — Justice, Smith, Hunter. T — 2:59. A — 50,878.

Saturday, October 26 at Minnesota Atlanta Minnesota WP -Aguilera. LP -Leibrandt.

Avery, Stanton (7), Pena (9), Leibrandt (11) and Olson. Erickson, Guthrie (7), Willis (7), Aguilera (10) and Ortiz, Harper (7). HR — Pendleton, Puckett. T — 3:36. A — 55,155.

 Sunday, October 27 at Minnesota

 0
 0
 0
 0
 0
 0
 0
 0
 0
 0
 0
 0
 0
 0
 0
 0
 0
 0
 0
 0
 0
 0
 0
 0
 0
 0
 0
 0
 0
 0
 0
 0
 0
 0
 0
 0
 0
 0
 0
 0
 0
 0
 0
 0
 0
 0
 0
 0
 0
 0
 0
 0
 0
 0
 0
 0
 0
 0
 0
 0
 0
 0
 0
 0
 0
 0
 0
 0
 0
 0
 0
 0
 0
 0
 0
 0
 0
 0
 0
 0
 0
 0
 0
 0
 0
 0
 0
 0
 0
 0
 0
 0
 0
 0
 0
 0
 0
 0
 0
 0
 0
 0
 0</td GAME 7 Atlanta Minnesota WP -- Morris. LP -- Pena.

Smoltz, Stanton (8), Pena (9) and Olson. Morris and Harper.





2002 AMERICAN LEAGUE DIVISION SERIES TWINS VS. DAKLAND ATHLETICS

ATHLETICS:	AVG	G	AB	R	H		2B	3B	HR	RBI		3B	SO	SB
Byrnes	.000	2	1	0			0	0	0	0	N E	0	1	0
Chavez	.381	5	21	3	8	. 88	0	0	1	5		2	1	0
Durham	.333	5	21	7	7		3	0	2	2		2	4	1
Dye	.400	5	20	3	8		2	0	1	1		1	5	0
Ellis	.368	5	19	1	7		2	0	1	4		1	2	0
Hatteberg	.500	5	14	5	7		2	0	1	3		3	0	0
Hernandez	.059	5	17	0	1		0	0	0	0		0	4	0
Justice	.238	5	21	2	5		1	1	0	4		0	4	0
Long	.167	5	18	1	3		0	0	1	1		1	2	0
Mabry	.000	2	2	0	0		0	0	0	0		0	1	0
Myers	.000	2	1	0	0		0	0	0	0		0	1	0
Piatt	.333	3	3	0	1		1	0	0	0		0	1	0
Saenz	.000	1	0	0	C		0	0	0	0		1	0	0
Tejada	.143	5	21	3	3		1	0	1	4		1	7	0
Velarde	.600	4	5	1	3		1	0	0	-1		0	1	0
Totals	.288	5	184	26	53	8.48	13	- 1	8	25	200	12	34	1
Pitchers:	W	L	ERA	G	GS	CG	SHO	SV	IP	Н	R	ER	BB	SO
Bowie	0	0	0.00	1	0	0	0	0	1.1	0	0	0	0	3
Bradford	0	0	0.00	2	0	0	0	0	3.0	1	0	0	0	1
Hudson	0	1	6.23	2	2	0	0	0	8.2	13	11	6	4	8
Koch	0	0	9.00	3	0	0	0	1	3.0	5	3	3	2	3
Lidle	0	0	9.00	1	0	0	0	0	1.0	2	1	1	0	0
Lilly	0	1	13.50	2	0	0	0	0	4.0	10	6	6	1	3
Mecir	0	0	0.00	1	0	0	0	0	1.0	0	0	0	0	2
Mulder	1	1	2.08	2	2	0	0	0	13.0	14	3	3	3	12
Rincon	0	0	0.00	2	0	0	0	0	3.0	2	0	0	0	2
Zito	1	0	4.50	1	1	0	0	0	6.0	5	3	3	4	8
Totals	2	3	4.09	5	5	0	n	255	44.0	52	27	22	14	42

TWINS:	AVG	G	AB	R	Н	2B	3B	HR	RBI	BB	SO	SE
Cuddyer	.385	5	13	1	5	1	0	0	1	3	3	(
Guzman	.286	5	21	5	6	2	0	1	2	2	4	2
Hocking	.500	3	6	0	3	1	0	0	1	0	1	(
lunter	.300	5	20	4	6	4	0	0	2	1	4	(
ones	.250	5	20	3	5	3	0	0	1	1	8	. (
(ielty	.000	3	4	0	0	0	0	0	0	0	1	(
(oskie	.143	5	21	3	3	0	1	1	5	2	6	
.eCroy	.444	3	9	1	4	0	0	0	1	0	3	
Mientkiewicz	.250	5	20	3	5	0	0	2	4	1	1	
Mohr	1.000	4	2	1	2	1	0	0	0	1	0	
)rtiz	.231	4	13	0	3	2	0	0	2	0	5	
ierzynski	.438	5	16	4	7	0	1	1	4	2	2	
Prince	.000	1	2	0	0	0	0	0	0	0	2	
Rivas	.250	4	12	2	3	1	0	0	0	1	2	0.3
otals	.291	5	179	27	52	15	2	5	23	14	42	33
Pitchers:	W	ι	ERA	G (as co	SHO	SV	IP	Н	R ER	BB	SI
iore	0	0	20.25	1	0 (0	0	1.1	4	3 3	2	377
Guardado	0	0	13.50	2	0 (0	1	2.0	5	3 3	1	
ławkins	0	0	0.00	3	0 (0 (0	2.1	0	0 0	0	
ackson	0	0	0.00	1	0 (0	0	0.2	1	0 0	0	
.ohse	0	0	0.00	2	0 (0	0	4.0	2	0 0	0	
Nays	0	1	14.73	1	1 (0 0	0	3.2	9	6 6	2	12512
Milton	1	0	2.57	1	1 (0	0	7.0	6	2 2	1	
Radke	2	0	1.54	2	2 (0	0	11.2	14	6 2	-1	
leed	0	1	7.20	1	1 (0 (0	5.0	6	4 4	2	
Romero	0	0	0.00	3	0 () 0	0	3.1	3	0 0	1	
Santana	0	0	6.00	2	0 () 0	0	3.0	3	2 2	2	

2002 DIVISION SERIES (CONTINUED)

GAME 1 Minnesota WP -Radke. LP -Lilly. Save -Guardado.

Radke, Santana (6), Romero (7), Guardado (9) and Pierzynski. Hudson, Lilly (6), Lidle (7), Rincon (8), Mecir (9) and Hernandez. HR-Koskie, Mientkiewicz. T-3:44. A-34,853.

 Wednesday, October 2 at Oakland

 0
 0
 0
 0
 1
 0
 0
 0
 0
 0
 0
 0
 0
 0
 0
 0
 0
 0
 0
 0
 0
 0
 0
 0
 0
 0
 0
 0
 0
 0
 0
 0
 0
 0
 0
 0
 0
 0
 0
 0
 0
 0
 0
 0
 0
 0
 0
 0
 0
 0
 0
 0
 0
 0
 0
 0
 0
 0
 0
 0
 0
 0
 0
 0
 0
 0
 0
 0
 0
 0
 0
 0
 0
 0
 0
 0
 0
 0
 0
 0
 0
 0
 0
 0
 0
 0
 0
 0
 0
 0
 0
 0
 0
 0
 0
 0
 0
 0
 0
 0
 0
 0
 0
 <t 0 0 0 -**Oakland** WP -- Mulder, LP -- Mays,

Mays, Fiore (4), Lohse (6), Hawkins (9) and Pierzynski, Prince (6). Mulder, Bradford (7), Koch (9) and Hernandez. HR-Chavez, Guzman. T-3:04. A-31,953.

Friday, October 4 at Minnesota

Oakland 2 0 0 1 0 1 2 0 0 — 0 0 0 1 2 0 0 0 0 — Minnesota

WP -Zito, LP -Reed, Save -Koch, Zito, Rincon (7), Koch (9) and Hernandez

Reed, Santana (6), Jackson (7), Romero (8), Hawkins (9) and Pierzynski.

HR-Durham, Hatteberg, Long, Dye. T-3:26. A-55,932.



WP -Milton. LP -Hudson. Hudson, Lilly (4), Bowie (7) and Hernandez, Myers (8). Milton, Lohse (8) and Pierzynski. HR-Tejada, Mientkiewicz. T-3:20. A-55,960.

GAME 5 Minnesota Sunday, October 6 at Oakland **0 1 1 0 0 0** 0 0 0 0 0 1 0 0 0 0 0 3 -Oakland 0 0 3

WP -Radke, LP -Mulder, Radke, Romero (5), Hawkins (8), Guardado (9) and Pierzynski. Mulder, Bradford (6), Koch (6) and Hernandez, Myers (9). HR-Durham, Ellis, Pierzynski. T-3:23. A-32,146.





2002 AMERICAN LEAGUE CHAMPIONSHIP SERIES

ANGELS:	AVG	G	AB	R		Н	2B	3B	HR	RBI	В	В	SO	SB
Anderson	.250	5	20	3	100	5	1	0	1	3	WHO	1	0	0
Eckstein	.286	5	21	1		6	0	0	0	2		0	2	0
Erstad	.364	5	22	4		8	0	0	1	2		0	3	1
Figgins Fullmer	1.000	3	1	2		1	0	0	0	0		0	0	0
Fullmer	.333	4	12	2		4	2	0	1	4		0	2	0
Gil	.000	1	2	0		0	0	0	0	0		0	1	0
Glaus	.316	5	19	4		6	0	1	1	2		2	5	- 0
Kennedy	.357	4	14	5		5	0	0	3	5		0	2	1
B. Molina	.214	5	14	0		3	0	1	0	2		1	2	0
J. Molina	.000	3	1	0		0	0	0	0	0		0	0	0
Ochoa	.000	4	4	2		0	0	0	0	0		0	3	0
Palmeiro	.000	2	2	0		0	0	0	0	0		0	1	0
Salmon	.214	5	14	0		3	0	0	0	0		3	1	0
Spiezio	.353	5	17	5		6	2	0	1	5		2	1	1
Wooten	.250	3	8	- 1		2	0	0	0	1	2	0	3	0
Totals	.287	5	171	29		49	5	2	8	26		9	26	3
Pitchers:	W	L	ERA	G	GS	CG	SHO	SV	IP	Н	R	ER	BB	SO
Appier	0	1 :	3.48	2	2	0	0	0	10.1	10	4	4	4	3
Donnelly	0	0	8.10	3	0	0	0	0	3.1	3	3	3	0	5
Lackey	1	0	0.00	1	1	0	0	0	7.0	3	0	0	0	7
Ortiz	1	0	5.06	1	1	0	0	0	5.1	10	3	3	1	3
Percival	0	0	0.00	3	0	0	0	2	3.1	0	0	0	0	3
Rodriguez	2	0	0.00	4	0	0	0	0	4.1	2	0	0	2	7
Schoeneweis	0	0	0.00	1	0	0	0	0	0.2	0	0	0	0	0
Washburn	0		1.29	1	1	0	0	0	7.0	6	1	1	0	7
Weber	0		3.38	3	0	0	0	0	2.2	3	1	1	0	3
Totals	4	-1 :	2.45	5	5	0	0	2	44.0	37	12	12	7	38

2002 ALCS [CONTINUED]

TWINS:	AVG	G	AB	R		Н	2B	3B	HR	RBI	В	В	SO	SB
Cuddyer	.200	3	5	0		1	0	0	0	0	Swin	1	- 1	0
Guzman	.167	5	18	1	/ 1	3	1	. 0	0	0		0	3	0
Hunter	.167	5	18	2		3	2	0	0	0		1	3	0
Jones	.100	5	20	0		2	1	0	0	2		0	4	0
Kielty	.000	4	3	. 0		0	. 0	0	0	1		1	2	0
Koskie	.278	- 5	18	3		5	2	0	0	2	100	2	8	0
Lamb	.000	2	0	0		0	0	0	0	0		0	0	0
LeCroy	.333	1	3	0		1	0	0	0	0		0	1	0
Mientkiewicz	.278	5	18	1		5	1	0	0	2		1	2	0
Mohr	.417	5	12	3		5	1	0	0	0		0	4	1
Ortiz	.313	- 5	16	0		5	1	0	0	2		0	5	0
Pierzynski	.250	5	16	1		4	0	0	0	2		0	2	0
Prince	.000	1	1	0		0	0	0	0	0		0	0	0
Rivas	.250	5	12	1		3	0	0	0	0		1	3	0
Totals	.231	5	160	12	:	37	9	0	0	- 11		7	38	1
Pitchers:	W	L	ERA	G	GS	CG	SHO	SV	IP	Н	R	ER	BB	SO
Guardado	0	0	0.00	1	0	0	0	1	1.0	0	0	0	3 1	2
Hawkins	0	0	20.25	4	0	0	0	0	1.1	4	3	3	1	1
Jackson	0	0	27.00	3	0	0	0	0	1.0	5	3	3	2	2
Lohse	0	0	0.00	1	0	0	0	0	1.0	0	0	0	0	1
Mays	1	0	2.03	2	2	0	0	0	13.1	12	4	3	0	3
Milton	0	0	1.50	1	1	0	0	0	6.0	5	1	1	2	4
Radke	0	1	2.70	1	- 1	0	0	0	6.2	5	2	2	1	4
Reed	0	1	10.13	-1	1	0	0	0	5.1	8	6	6	0	0
Romero	0	1	22.50	4	0	0	0	0	2.0	4	5	5	2	3
Santana	0	1	10.80	4	0	0	0	0	3.1	4	4	4	0	4
Wells	0	0	9.00	2	0	0	0	0	1.0	2	1	1	0	2
Totals	DOMESTIC STREET	4	6.00	5	5	n	n	1	42.0	49	29	28	9	26

UAME	luesuay,	UUL	บมะ	10	at mi	ш	とろひし	1						
Anaheim		0	0	1	0	0	0	0	0	0	127	1	4	0
Minnesota		0	1	0	0	1	0	0	0	X	-	2	5	- 1
WP -Mays.	LP -Appie	r. S	ave	-	-Guar	dad	do.							

Appier, Donnelly (6), Schoenweis (7), Weber (8) and B. Molina, J. Molina (8). Mays, Guardado (9) and Pierzynski.

T — 2:58. A — 55.562.

Wednesday, October 9 at Minnesota

Anaheim	1	3	0	0	0	2	0	0	0	4	6	10	0
Minnesota	0	0	0	0	0	3	0	0	0		3	11	1
WP -Ortiz. LP -Reed.	Sa	ve -	-Pe	erciv	al.								

Ortiz, Donnelly (6), Rodriguez (7), Percival (8) and B. Molina. Reed, Santana (6), Romero (7), Hawkins (7), Jackson (9) and Pierzynski. HR — Erstad, Fullmer. T — 3:13. A — 55,990.

Friday, October 11 at Anaheim

Minnesota	0	0	0	0	0	0	- 1	0	0	-	1	6	0
Anaheim	0	1	0	0	0	0	0	1	Х	-	2	7	0
WP -Rodriguez.	LP -Rom	ero	. Sa	ve -	-Pe	erciv	al.						

Milton, Hawkins (7), Santana (7), Jackson (7), Romero (7) and Pierzynski. Washburn, Rodriguez (8), Percival (9) and B. Molina, J. Molina (8). HR — Anderson, Glaus. T — 3:13. A — 44,234.

GAME 4 Saturday, October 12 at Anaheim

Minnesota			U	U	U	U	U	U	U	U	-1.	_	- 1	6	2
Anaheim			0	0	0	0	0	0	2	5	X	-	7	10	0
um I I	10	-													

WP —Lackey. LP —Radke.

Radke, Santana (7), Hawkins (8), Romero (8), Jackson (8), Wells (8) and

Lackey, Rodriguez (8), Weber (9) and B. Molina. T — 2:49. A — 44,830.

GAME 5 Sunday, October 13 at Anaheim

Minnesota	- 1	1	0	0	0	0	3	0	0	-	5	9	0
Anaheim	0	0	1	0	2	0	10	0	X	_	13	18	0
WD Podriguez ID	Can	ton.											

Mays, Santana (6), Hawkins (7), Romero (7), Wells (7), Lohse (8) and Pierzynski, Prince (8).

Appier, Donnelly (6), Rodriguez (7), Weber (8), Percival (9) and B. Molina, J. Molina (8).

HR — Kennedy (3), Spiezio. T — 3:30. A — 44,835.





2003 AMERICAN LEAGUE DIVISION SERIES TWINS VS. NEW YORK YANKEES

YANKEES:		G AB	R	Н	2B	3B	HR	RBI	BB	SO	S
Boone	.200	4 15	1	3	1	0	0	0	0	3	8/08
ellucci	.000	1 0	0	0	0		0		0		
iambi	.250	1 0 4 16	1	4	0 2	0	0	0 2	0 2	0 5	
	.429			6	0	0			4	2	
ter		4 14	4				1				
hnson	.077	4 13 4 15	2	1]	0	0	2	3	2	
atsui	.267	4 15	2	4	1	0	<u>l</u>	3	2	3	
osada	.176	4 17	1	3	1	0	0	0	0	6	933
ivera	.333	4 12	2	4	0	0	0	0	1	0	
ierra	.000	1 2	0	0	0	0	0	0	0	0	
oriano	.368	4 19		7	1	0	0	4	0	6	
Villiams	.400	4 15	2 3	6	2	0	0	3	2	2	
otals	.275	4 138	16	38	9	0	2	15	14	29	9000
otais		4 138	16	38	9	U	2	13	14	29	
itchers:	William William	L ERA	G G	S CG	SHO	SV	IP.	H	R ER	BB	S
lemens	1 (1.29	1	1 0	0	0	7.0	5	1 1	1	0.00
eredia	0 0	0.00	1	0 0	0	0	2.0	1	0 0	1	
lussina	0 1	3.86	1	1 0	0	0	7.0	7	0 0	3	
elson	0 (1	0 0	0	0	0.0	0	0 0	······i	
ettitte	1 (1 0	0	0	7.0	4	1 1	1	1
		1.29								3	1
livera	0 (2	0 0	0	2	4.0	0	0 0	0	
Vells	1 () 1.17	1	1 0	0	0	7.2	8	1 1	0	
/hite	0 (1	0 0	0	0	1.1	1	0 0	0	
otals	3 (0.1	1.50	4	4 0	0	2	36.0	26	6 6	9	3
WINS:	AVG	G AB	R	Н	2B	3B	HR	RBI	BB	SO	S
uddyer	.250	1 4	0	100	0	0	0	1.001	0	3	3-1
ord	.000	1 1	0		0	0	0		0	1	
omez	.000	1 0	0	0 0 2	0		0	0	0	0	
						0				2	
uzman	.154	4 13			0		0	0	1		
ocking	.000	1 0	0	0	0	0	0	0	0	0	
lunter	.429	4 14	3	6	0	1	1	2	2	2	
ones	.125	4 16	0	2	0	0	0	0	0	- 5	
oskie	.200	4 15	0	3	1	0	0	0	0	5	
eCroy	.091	3 11	1	1	0	0	0	Ö	1	4	
	122		0	2		0	0	0			
Mientkiewicz	.133 .231	4 15			0					2	
ierzynski	.231	4 13		3	0	0	1		2	0	
livas	.000	4 13	0	0	0	0	0	1	0	4	-
yan	.000	1 1	0	0	0	0	0	0	0	1	
tewart	.400	4 15	0	6	2	0	0	0	2	4	35,010
otals	.198	4 131	6	26	3	1	2	5	9	33	300
itchers:	w	ERA	G G	s cg	SHO	SV	IP	н	R ER	ВВ	S
uardado	0 (0 0	0	1	2.0	5		0	-
lawkins	1 (6.00	3	0 0	0	0	3.0	5	3 2	0	
ohse	0 1	5.40		1 0	0	0	5.0	b	3 3	2	
lilton	0 (1	0 0	0	0	3.1	2	0 0 2 2 0 0	0 2 0	
adke	0 1	2.84	1	1 0	0	0	6.1	5	2 2	2	
eed	0 0	0.00	1	0 0	0	0	0.2	1	0 0	0	
incon	0 (3	0 0	0	0	2.1	·····i	0 0	4	
	0 0		1	0 0	0	0	1.1		0 0		
ogers							1.1	1			
omero	0 (3	0 0	0	0	3.1		0 0	2	
			2	2 0	0	0	7.2	9	6 6	3	9110
antana otals	0 1	7.04 3 3.86	4	4 0	0	1	35.0		16 15	14	2

GAME 1 Tu	esday, Sep	ten	ıber	30 a	at N	ew \	York						
Minnesota	0	0	1	0	0	2	0	0	0	-	3	8	0
New York	0	0	0	0	0	0	0	0	1	-	1	9	1
WP -Hawkins. L	P Mussi	na.	Sa	ve -	-Gu	arda	ado.						
Santana, Reed (5)	, Romero (5),	Haw	kins	(7)	, Gua	arda	do (9)	and Pi	erzyn	ski.	
Mussina Nelson (8) Heredia	(8)	ani	d Pne	sad	a					148		

T — 3:18. A — 56,292.

GAME 2 T	hursday, Oc	tob	er 2	at N	lew	York	k						
Minnesota	0	0	0	0	1	0	0	0	0	-	1	4	1
New York	1	0	0	0	0	0	3	0	X	-	4	8	1
WP -Pettitte. I	P -Radke.	Sa	ave -	-Ri	vera	а.							
Radke, Hawkins	(7), Romero	(7)	, Rir	con	(8)	and	Pier.	zyns	ski.				
Pettitte, Rivera (8) and Posa	da.						íS					

HR — Hunter. T — 3:07. A — 56,479.

GAME 3	Saturday, Oc	tob	er 4	at N	linn	ieso	ta						
New York	0	2	1	0	0	0	0	0	0	-	- 3	8	1
Minnesota	0	0	1	0	0	0	0	0	0	-8	1	5	0
WP —Clemen Clemens, Rive	s. LP —Lohse era (8) and Pos			—R	iver	ra.							

Lohse, Rogers (6), Romero (7), Rincon (8) and Pierzynski. HR — Matsui, Pierzynski. T — 3:02. A — 55,915.

GAME 4 Sunday,	Octo	ber	5 a	t Mir	nne	sota							
New York	0	0	0	6	0	0	0	1	1	-	8	13	0
Minnesota	0	0	0	- 1	0	0	0	0	0	8	1	9	-1
WP —Wells. LP —San Wells, White (8) and Pos													

Santana, Rincon (4), Milton (4), Hawkins (8), Guardado (9) and Pierzynski. HR — Jeter. T — 2:49. A — 55,875.



2004 AMERICAN LEAGUE DIVISION SERIES

TWINS VS. NEW YORK YANKEES

/ANKEES:	AVG	G AB	R H	2B	3B	HR	RBI	BB	SO	5
Cairo	.214	4 14	3 3	00E 1	0	0	1	2	5	Ξ.
Clark	.000	1 1	0 0	0	0	0	0	0 0	1	
Crosby	.000	2 0	0 0	0	0	0	0	0	0	
eter	.316	2 0 4 19	3 6		0	1	Δ	······i	4	
	.250	1 4		0	0	0		0		
ofton	.412	1 4 4 17	0 1		0			<u>V</u>	 	
Matsui		4 1/	3 7			<u>l</u>	3	5	4	
Olerud	.214	4 14	2 3	2	0	0	0	1	2	
osada	.222	4 18	3 8	0	0	0	0	0	6	
Rodriguez	.421	4 19	3 8	3	0	1	3	2	1	
Sheffield	.222	4 18	2 4	1	0	1	2	3	1	
Sierra	.167	3 12	1 2	0	0	1	3	2	3	
Villiams	.278	4 18	2 5		0	1	3	1	2	
otals	.279	4 154	21 43		0	6	20	15	30	100
	W	1000 TOO 1000		ion recor	SV		onoeto.	601111118		٠,
Pitchers: Brown	W	0 1.50	G GS	0 SHO	0 2V	6.0	H 8	R ER	BB 0	
Gordon	0	0 4.91	3 0	0 0	0	3.2	0	2 2	0	
leredia	0	0 54.00	1 0	0 0	0	0.1	0	2 2	0	
ieber	0	0 4.05	1 1	0 0	0	6.2	7	3 3	1	
oaiza	0	0 0.00	1 0	0 0	0	2.0	4	0 0	0	
Mussina	0	1 2.57	1 1	0 0	0	7.0	7	2 2	1	
Quantrill	1	0 0.00	2 0		0	2.0	2	0 0	0	
Rivera		0 0.00	4 0	0 0	0	5.2	2	0 0	0	
		0 6.75			0	2.2		2 2	3	
Sturtze	0		2 0	0 0		2.2 5.0	4	. 		
/azquez	0	0 9.00	1 1		0		1	5 5		
otals	3	1 3.73	4 4	0 0	0	41.0	43 1	7 17	7	
WINS:	AVG	G AB	R H	2B	3B	HR	RBI	BB	SO	5
Blanco	.250	4 8	1 2	0	0	1	2	0	2	950
Borders	.000	2 2	0 0	0	0	0	2	0	1	
Guddyer	.467	2 2 4 15	0 0 1 7	0 0 0	0	0		0	3	
	.273	3 11	1 3			0	2	0	3 2	
ord				<u>†</u>	0	0			4	
Guzman	.333	4 15	2 5	0	0	0	0	2	3	
lunter	.353	4 17	5 6		0	1	2	1	1	
ones	.300	4 20	3 6	1 -	0	2	2	0	6	
loskie	.308	4 13	2 4	1	0	0	2	3	2	
ubel	.143	2 7	0 1	1	0	0	0	0	2	
eCroy	.333	3 3	0 1	·····	0	0	0	······i		
Morneau	.235	3 3 4 17	1		0	0		0	3	
	.000		4	2			4			
		3 3	0 0		0	0		0	0	
fferman						0	0	0	0	
livas	.000	3 1	0 0		0					
livas tewart	.000 .200	4 20	1 4	0	0	0	2	0	2	•••••
livas	.000			0						
livas tewart otals	.000 .200	4 20 4 152 L ERA	1 4 17 43 G GS	0	0	0 4 IP	17	0	2	
ivas tewart otals itchers:	.000 .200 .283 W	4 20 4 152 L ERA	1 4 17 43 G GS	0 7 CG SHO	0	0 4 IP	17	0 7	2 28 BB	9
ivas tewart otals itchers: alfour	.000 .200 .283 W	4 20 4 152 L ERA 0 0.00	1 43 17 43 G GS 2 0	0 7 CG SHO 0 0	0 0 SV 0	0 4 IP 2.2	2 17 H	0 7 R ER 0 0	2 28 BB 0	
ivas tewart otals litchers: lalfour rain	.000 .200 .283 W 0	4 20 4 152 L ERA 0 0.00 0 0.00	1 4 17 43 G GS 2 0 1 0	0 7 CG SHO 0 0	0 0 SV 0	0 4 IP 2.2 0.1	2 17 H	0 7 R ER	2 28 BB 0 0	Ş
ivas tewart otals itchers: alfour rain ohse	.000 200 283 W 0 0	4 20 4 152 L ERA 0 0.00 0 0.00 1 4.50	1 4 17 43 G GS 2 0 1 0	0 7 CG SHO 0 0 0 0	0 0 SV 0 0	0 4 IP 2.2 0.1 2.0	2 17 H 0 1	0 7 R ER 0 0	2 28 BB 0	Ş
ivas tewart otals itchers: alfour rain ohse luholland	000 200 283 W 0 0	4 20 4 152 L ERA 0 0.00 0 0.00 1 4.50 0 3.00	1 4 17 43 G GS 2 0 1 0 1 0	0 7 CG SHO 0 0 0 0	0 0 SV 0	0 4 IP 2.2 0.1 2.0 3.0	2 17 H 0 1 1 3	0 7 R ER 0 0	2 28 BB 0 0	•
ivas tewart otals itchers: alfour rain ohse uluholland athan	.000 200 283 W 0 0 0 0	4 20 4 152 L ERA 0 0.00 0 0.00 1 4.50 0 3.00 1 3.60	1 4 17 43 G GS 2 0 1 0	0 7 CG SHO 0 0 0 0 0 0 0 0 0 0	0 0 SV 0 0	0 4 IP 2.2 0.1 2.0 3.0 5.0	2 17 H 0 1 1 3 2	0 7 R ER 0 0	2 28 BB 0 0	
ivas tewart otals itchers: alfour rain ohse uluholland athan	000 200 283 W 0 0	4 20 4 152 L ERA 0 0.00 0 0.00 1 4.50 0 3.00 1 3.60	1 4 17 43 G GS 2 0 1 0 1 0	0 7 CG SHO 0 0 0 0 0 0 0 0 0 0	0 0 SV 0 0	0 4 IP 2.2 0.1 2.0 3.0	2 17 H 0 1 1 3	0 7 R ER 0 0	2 28 BB 0 0	
ivas tewart otals itchers: alfour rain ohse lulholland athan adke	.000 200 .283 	4 20 4 152 L ERA 0 0.00 0 0.00 1 4.50 0 3.00 1 3.60	1 4 17 43 6 6S 2 0 1 0 1 0 1 0 3 0 1 1	0 7 CG SHO 0 0 0 0 0 0 0 0 0 0	0 0 SV 0 0 0 0 0	0 4 IP 2.2 0.1 2.0 3.0 5.0 6.1	2 17 H 0 1 1 3 2	0 7 R ER 0 0	2 28 BB 0 0	•
ivas tewart otals itchers: talfour rain ohse lulholland athan tadke incon	000 200 283 W 0 0 0 0 0	4 20 4 152 L ERA 0 0.00 0 0.00 1 4.50 0 3.00 1 3.60 0 7.11 0 10.80	1 4 17 43 G GS 2 0 1 0 1 0 1 0 1 0 1 1 3 0	0 7 CG SHO 0 0 0 0 0 0 0 0 0 0 0 0 0 0	0 0 SV 0 0 0 0 1	0 4 IP 2.2 0.1 2.0 3.0 5.0 6.1 3.1	2 17 H 0 1 1 3 2 8 4	0 7 R ER 0 0	2 28 BB 0 0	
ivas tewart totals itchers: alfour rain ohse uluholland athan adke incon	.000 200 .283 	4 20 4 152 L ERA 0 0.00 0 0.00 1 4.50 0 3.00 1 3.60 0 7.11 0 10.80 0 9.00	1 4 17 43 6 GS 2 0 1 0 1 0 3 0 1 1 0 3 0 2 0	0 7 CG SHO 0 0 0 0 0 0 0 0 0 0 0 0 0 0 0 0	0 0 SV 0 0 0 0 1 0 0	0 4 IP 2.2 0.1 2.0 3.0 5.0 6.1 3.1 1.0	2 17 H 0 1 1 3 2 8 4	0 7 R ER 0 0	2 28 BB 0 0	
ivas tewart otals itchers: alfour rain ohse lulholland athan adke	000 200 283 W 0 0 0 0 0	4 20 4 152 L ERA 0 0.00 0 0.00 1 4.50 0 3.00 1 3.60 0 7.11 0 10.80	1 4 17 43 G GS 2 0 1 0 1 0 1 0 1 0 1 1 3 0	0 7 CG SHO 0 0 0 0 0 0 0 0 0 0 0 0 0 0	0 0 SV 0 0 0 0 1	0 4 IP 2.2 0.1 2.0 3.0 5.0 6.1 3.1	2 17 H 0 1 1 3 2 8 4	0 7 R ER 0 0	2 28 BB 0 0	\$

GAME	Tuesday, Uct	obe	rba	at Ne	ew 1	rork	₹61				-	5566	855
Minnesota	0	0	1	0	0	1	0	0	0	(40)	2	7	0
New York	0	0	0	0	0	0	0	0	0	-	0	9	0
WP —Santana													
Santana, Rinco	on (8), Nathar	1 (9)	and	l Bla	nco								

Santana, Rincon (8), Nathan (9) and Blanco. Mussina, Gordon (8), Rivera (9) and Posada. HR — Jones. T — 2:53. A — 55,749.

 GAME 2
 Wednesday, October 6 at New York

 Minnesota
 1 2 0 0 0 0 0 2 0 0 0 1 - 6 12

 New York
 1 0 2 0 1 0 1 0 0 0 0 2 - 7 9

 WP—Quantrill. LP—Nathan.

Radke, Balfour (7), Rincon (8), Nathan (10), Romero (12) and Blanco, Borders (7).

Lieber, Gordon (7), Rivera (8), Sturtze (10), Quantrill (12) and Posada. HR — Jeter, Sheffield, Rodriguez, Hunter. T — 4:19. A — 56,354. GAME 3 Friday, October 8 at Minnesota

New York 0 3 0 0 0 4 1 0 0 — 8 14

Minnesota 1 0 0 0 0 0 0 3 — 4 12

WP — Brown. LP — Silva.

Brown, Quantrill (7), Heredia (8), Sturtze (9), Rivera (9) and Posada. Silva, Romero (6), Crain (6), Mulholland (7) and Blanco, LeCroy (8). HR — Jones, Williams, Matsui. T — 3:02. A — 54,803.

GAME 4 Saturday, October 9 at Minnesota

Vazquez, Loaiza (6), Gordon (8), Rivera (10) and Posada.

Santana, Balfour (4), Rincon (4), Nathan (8), Lohse (9) and Blanco, Borders (9).

HR — Blanco, Sierra. T — 4:16. A — 52,498.



1 0 0 0 0 1 0 0 0 0 0 0 1 1 0 0 0 0 0 0	0 0 3 13 3 10 2 7, 2 4 0 0 0 3 14 0 0 0 3 14 0 0 0 3 12 3 10 3 10 6 ERA 0 0 0,0	0 1 2 0 0 0 1 1 0 3 3 8 R	0 0 0 0 0 0 0 0 0 0 0 0 0 0 0 0 0 0 0	0 0 0 1 0 0 0 0 1 0 0 0 0 0 0 0 0 0 0 0	0 0 0 0 0 0 0 0 0 0 0 0 0 0 0 0 0 0 0	0.0 0.0 0.0 0.0 0.0 0.0 0.0 0.0 0.0 0.0	0 0 0 0 0 1 0 0 2 0 0 1 0 0 1 0 0 1 0 0 0 1 0 0 0 0	0 0 1 0 0 2 0 2 0 2	0 0 1 1 1 1 1 1 1 1 1 1 1 1 1 1 1 1 1 1)))))))
200 286 000 000 000 000 214 000 143 300 500 245 W 0 0 1 0 0 0 1 0 0 0 0 0 0 0 0 0 0 0 0	3 10 2 7 2 4 0 0 0 3 14 0 0 0 3 14 0 0 0 3 12 3 10 3 10 6 ERA 0 0 0,00 0	0 0 0 1 0 2 2 0 3 1 1 3 3 3 16 6 6 6 6 0 0 1 1 2 2 1 1 2 2 1 1 0 0 0 0 0 0 0 0	2 0 0 3 0 2 0 4 4 3 3 5 26 8 8 0 0 0 0 0 0 0 0 0 0 0 0 0 0 0 0 0	1 0 0 0 0 0 0 0 0 0 0 4 2 1 9 9 8 8 0 0 0 0 0 0 0 0 0 0 0 0 0 0 0 0	0 0 0 0 0 0 0 0 0 0 0 0 0 0 0 0 0 0 0	0 0 0 0 0 1 1 0 0 0 0 2 5 1P 0 0 0 0 0 0 0 0 0 0 0 0 0 0 0 0 0 0	1 0 0 0 0 1 1 0 0 0 6 1 1 2 15 H 0 0 0 0 6 1 1 0 0 0 1 0 0 0 0 0 0 0 0 0	2 0 0 0 0 0 0 0 0 0 0 0 0 0 0 0 0 0 0 0	2 2 1 1 1 1 1 1 1 1 1 1 1 1 1 1 1 1 1 1	3 3 3
286 000 000 000 214 000 333 333 333 300 245 W 0 1 1 0 0 0 1 1 3 AVG 273 273	2 7 2 4 0 0 0 3 14 0 0 0 3 14 0 0 0 3 12 3 12 3 10 3 106 L FRA 0 0,00 0 0 0,00 0 0 0 0,00 0 0 0 0,00 0 0 0 0,00 0 0 0 0,00 0 0 0 0,00 0 0 0 0 0 0 0 0 0 0 0 0 0 0 0 0 0 0	0 0 0 1 0 2 2 0 3 1 1 3 3 3 16 6 6 6 6 0 0 1 1 2 2 1 1 2 2 1 1 0 0 0 0 0 0 0 0	2 0 0 3 0 2 0 4 4 3 3 5 26 8 8 0 0 0 0 0 0 0 0 0 0 0 0 0 0 0 0 0	0 0 0 1 0 0 0 0 4 2 2 1 9 8 8 8 0 0 0 0 0 0 0 0 0 0 0 0 0 0 0 0	0 0 0 0 0 0 0 0 0 0 0 0 0 0 0 0 0 0 0	0 0 0 0 0 1 1 0 0 0 0 2 5 1P 0 0 0 0 0 0 0 0 0 0 0 0 0 0 0 0 0 0	0 0 0 1 0 2 2 0 0 6 6 6 1 2 2 15 H 0 0 0 0 0 0 1 2 2 1 5 0 0 0 0 0 0 0 0 0 0 0 0 0 0 0 0 0 0	0 0 0 0 0 0 0 0 0 0 0 0 0 0 0 0 0 0 0	2 2 1 1 1 1 1 1 1 1 1 1 1 1 1 1 1 1 1 1	33 \$ 3)
286 000 000 000 214 000 333 333 333 300 245 W 0 1 1 0 0 0 1 1 3 AVG 273 273	2 7 2 4 0 0 0 3 14 0 0 0 3 14 0 0 0 3 12 3 12 3 10 3 106 L FRA 0 0,00 0 0 0,00 0 0 0 0,00 0 0 0 0,00 0 0 0 0,00 0 0 0 0,00 0 0 0 0,00 0 0 0 0 0 0 0 0 0 0 0 0 0 0 0 0 0 0	0 0 0 1 0 0 0 0 0 0 0 0 0 0 0 0 0 0 0 0	2 0 0 3 0 2 0 4 4 3 3 5 26 8 8 0 0 0 0 0 0 0 0 0 0 0 0 0 0 0 0 0	0 0 0 1 0 0 0 0 4 2 2 1 9 8 8 8 0 0 0 0 0 0 0 0 0 0 0 0 0 0 0 0	0 0 0 0 0 0 0 0 0 0 0 0 0 0 0 0 0 0 0	0 0 0 0 0 1 1 0 0 0 0 2 5 1P 0 0 0 0 0 0 0 0 0 0 0 0 0 0 0 0 0 0	0 0 0 1 0 2 2 0 0 6 6 6 1 2 2 15 H 0 0 0 0 0 0 1 2 2 1 5 0 0 0 0 0 0 0 0 0 0 0 0 0 0 0 0 0 0	0 0 0 0 0 0 0 0 0 0 0 0 0 0 0 0 0 0 0	4 4 0 0 0 0 0 1 1 1 0 0 0 0 0 0 0 0 0 0	33 \$ 3)
000 000 214 000 144 000 143 333 300 500 245 W 0 0 1 1 0 0 0 1 3 AVG 273	2	0 0 0 1 0 0 0 0 0 0 0 0 0 0 0 0 0 0 0 0	0 0 0 0 0 0 0 0 0 0 0 0 0 0 0 0 0 0 0	0 0 0 1 0 0 0 0 4 2 2 1 9 8 8 8 0 0 0 0 0 0 0 0 0 0 0 0 0 0 0 0	0 0 0 0 0 0 0 0 0 0 0 0 0 0 0 0 0 0 0	0 0 0 0 0 1 1 0 0 0 0 2 5 1P 0 0 0 0 0 0 0 0 0 0 0 0 0 0 0 0 0 0	0 0 0 1 0 2 2 0 0 6 6 6 1 2 2 15 H 0 0 0 0 0 0 1 2 2 1 5 0 0 0 0 0 0 0 0 0 0 0 0 0 0 0 0 0 0	0 0 0 0 0 0 0 2 2 2 6 8 8 8 8 9 0 0 0 0 0 0 0 0 0 0 0 0 0 0 0	4 4 0 0 0 0 0 1 1 1 0 0 0 0 0 0 0 0 0 0	33 \$ \$ \$ \$ \$ \$ \$ \$ \$ \$ \$ \$ \$ \$ \$ \$ \$ \$
000 214 000 143 000 1443 000 500 200 200 245 W 0 0 0 1 1 0 0 0 1 0 0 0 0 0 0 0 0 0 0	0 0 0 0 0 0 0 0 0 0 0 0 0 0 0 0 0 0 0	0 1 2 0 3 3 16 6 6 6 0 0 1 1 2 0 0 0 1 1 1 0 0 3 3 1 1 3 3 8 8 0 0 0 0 0 1 1 3 3 8 0 0 0 0 0 1 1 1 0 0 0 0 1 1 1 0 0 0 1 1 1 1 0 0 0 1 1 1 1 0 0 0 1	0 3 0 2 0 4 4 4 3 3 5 26 0 0 0 0 0 0 0 0 0 0 0 0 0 0 0 0 0 0	0 1 0 0 0 0 0 0 4 2 2 1 9 8 8 9 0 0 0 0 0 0 0 0 0 0 0 0 0 0 0 0	0 0 0 0 0 0 0 0 0 0 0 0 0 0 0 0 0 0 0	0 0 0 1 0 0 0 0 2 5 1P 0.0 1.0 4.0 0.0 0.0 0.0 0.0 0.0 0.0 0.0 0.0 0	1 0 2 0 0 6 1 1 2 2 15 H 0 0 0 0 1 0 0 0 1 1 0 0 0 1 0 0 0 0 0	0 0 0 0 0 0 0 0 2 2 2 6 6 8 8 8 6 0 0 0 0 0 0 0 0 0 0 0 0 0 0	4 4 0 0 0 0 0 1 1 1 0 0 0 0 0 0 0 0 0 0	33 \$ \$ 1
214 000 143 000 333 333 330 500 500 245 W 0 0 1 0 0 0 1 3 AVG 273 273	3 14 0 0 0 0 3 14 0 0 0 0 3 12 3 12 3 12 3 10 3 106 L ERA 0 0.00 0 0 0.00 0 0 0.00 0 0 0.00 0 0 0.00 0 0 0.00 0 0 0.00 0 0 0.00 0 0 0.00 0 0 0.00 0 0 0.00 0 0 0.00 0 0 0.00 0 0 0.00 0 0 0.00 0 0 0.00 0 0 0.00 0 0 0.00 0 0 0.00 0 0 0.00 0 0 0 0.00 0 0 0 0.00 0 0 0 0.00 0 0 0 0	1 0 0 3 3 1 1 0 0 0 1 1 1 0 0 1 1 1 3 3 8 R 0 0 0 0 0 0 0 0 0 0 0 0 0 0 0 0 0 0	3 0 2 0 4 4 4 3 5 26 8 8 0 0 0 0 0 0 0 0 0 0 0 0 0 0 0 0 0	1 0 0 0 0 4 2 1 9 8H0 0 0 0 0 0 0 0 0 0 0 0 0 0 0 0 0 0 0	0 0 0 0 0 0 0 0 0 0 0 0 0 0 0 0 0 0 0	0 0 0 1 0 0 0 0 2 5 1P 0.0 1.0 4.0 0.0 0.0 0.0 0.0 0.0 0.0 0.0 0.0 0	1 0 2 0 0 6 1 1 2 2 15 H 0 0 0 0 1 0 0 0 1 1 0 0 0 1 0 0 0 0 0	0 0 0 0 0 0 2 2 2 6 8 8 0 0 1 0 0 0 0 0 2 2 2 2 0 0 0 0 0 0 0 0	4 4 0 0 0 0 0 1 1 1 0 0 0 0 0 0 0 0 0 0	33 S
.000 .143 .000 .333 .333 .300 .500 .245	0 0 0 3 14 0 0 0 0 0 0 0 0 0 0 0 0 0 0 0 0 0 0	3 1 3 3 16 6 6 6 0 0 0 0 0 0 0 0 1 1 2 0 0 0 0 0 1 1 0 0 0 1 0 0 0 0	0 2 2 0 0 0 0 0 0 0 0 0 0 0 0 0 0 0 0 0	0 4 2 1 9 8H0 0 0 0 0 0 0 0 0 0 0 0 0 0 0 0 0 0 0	0 0 0 0 0 0 0 0 0 0 0 0 0 0 0 0 0 0 0	0 1 0 0 0 2 5 1P 0.0 1.0 0.0 4.0 0.0 0.0 6.0 0.0 0.0 3.0 8.0 2.0 7.0 9.0 9.0 9.0 9.0 9.0 9.0 9.0 9.0 9.0 9	2 0 0 6 1 2 15 H 0 0 0 0 0 8 0 0 4 4 26	0 0 0 0 0 0 0 0 0 0 0 0 0 0 0 0 0 0 0	0 2 2 1 0 0 0 0 0 0 0 0 0 0 0 0 0 0 0 0	3 S
143 000 000 333 333 300 500 245 W 0 0 1 0 0 0 1 3 AVG 273 273	3 14 0 0 0 3 12 3 12 3 10 3 106 L ERA 0 0 0.00 0 0.00 0 0 0 0.00 0 0 0.00 0 0 0.00 0 0 0 0.00 0 0 0 0.00 0 0 0 0.00 0 0 0 0.00 0 0 0 0.00 0 0 0 0.00 0 0 0 0.00 0 0 0 0.00 0 0 0 0.00 0 0 0 0.00 0 0 0 0.00 0 0 0 0.00 0 0 0 0.00 0 0 0 0.00 0 0 0 0.00 0 0 0 0.00 0 0 0 0	3 1 3 3 16 6 6 6 0 0 0 0 0 0 0 0 1 1 2 0 0 0 0 0 1 1 0 0 0 1 0 0 0 0	2 0 0 0 0 0 0 0 0 0 0 0 0 0 0 0 0 0 0 0	0 4 2 1 9 8H0 0 0 0 0 0 0 0 0 0 0 0 0 0 0 0 0 0 0	0 0 0 0 0 0 0 0 0 0 0 0 0 0 0 0 0 0 0	1 0 0 0 0 0 2 5 1P 0.0 1.0 4.0 0.0 0.0 6.0 0.0 5.0 0.0	2 0 0 6 1 2 15 H 0 0 0 0 0 8 0 0 4 4 26	0 0 0 2 2 6 R E 0 0 0 0 0 0 0 0 0 0 0 0 0 0 0 0 0 0	2 0 1 1 19 8 8 88 0 0 0 0 1 1 0 0 0 0 0 0 0 2 1 1 3 3 7 6	3 S)))))))))))))))))))
.000 333 333 300 .500 245 W 0 0 0 1 1 0 0 0 1 3 AVG 273	0 0 1 2 3 12 3 106 ERA 0 0 0.00 0 0 0.00 0 0 0.00 0 0 0.00 0 0 0.00 0 0 0 0 0 0 0 0 0 0 0 0 0 0 0 0 0 0 0	3 1 3 3 16 6 6 6 0 0 0 0 0 0 0 0 1 1 2 0 0 0 0 0 1 1 0 0 0 1 0 0 0 0	4 4 4 4 5 5 26 S CG 0 0 0 0 0 0 0 0 0 0 0 0 0 0 0 0 0 0	0 4 2 1 9 8H0 0 0 0 0 0 0 0 0 0 0 0 0 0 0 0 0 0 0	0 0 0 0 0 0 0 0 0 0 0 0 0 0 0 0 0 0 0	0 0 0 2 5 1P 0.0 1.0 4.0 0.0 6.0 0.0 5.0 0.0 5.0 0.0 5.0 0.0 5.0 0.0 0	0 6. 1 2 15 H 0 0 0 0 0 0 9 0 0 8 0 4 4 4 2 8 8	0 0 2 2 6 R E 0 0 0 0 0 0 0 0 0 0 0 0 0 0 0 0 0 0	1 1 2 1 1 1 1 1 1 1 1 1 1 1 1 1 1 1 1 1	3 S) (1) (1) (1) (1) (1) (1) (1) (1) (1) (
.000 333 333 300 .500 245 W 0 0 0 1 1 0 0 0 1 3 AVG 273	0 0 1 2 3 12 3 106 ERA 0 0 0.00 0 0 0.00 0 0 0.00 0 0 0.00 0 0 0.00 0 0 0 0 0 0 0 0 0 0 0 0 0 0 0 0 0 0 0	3 1 3 3 16 6 6 6 0 0 0 0 0 0 0 0 1 1 2 0 0 0 0 0 1 1 0 0 0 1 0 0 0 0	4 4 4 4 5 5 26 S CG 0 0 0 0 0 0 0 0 0 0 0 0 0 0 0 0 0 0	0 4 2 1 9 8H0 0 0 0 0 0 0 0 0 0 0 0 0 0 0 0 0 0 0	0 0 0 0 0 0 0 0 0 0 0 0 0 0 0 0 0 0 0	0 0 0 2 5 1P 0.0 1.0 4.0 0.0 6.0 0.0 5.0 0.0 5.0 0.0 5.0 0.0 5.0 0.0 0	0 6. 1 2 15 H 0 0 0 0 0 0 9 0 0 8 0 4 4 4 2 8 8	0 0 2 2 6 R E 0 0 0 0 0 0 0 0 0 0 0 0 0 0 0 0 0 0	1 1 2 1 1 1 1 1 1 1 1 1 1 1 1 1 1 1 1 1	3 S) (1) (1) (1) (1) (1) (1) (1) (1) (1) (
333 333 330 300 500 500 245 W 0 0 1 1 0 0 0 1 3 4V6 273	3 10 3 106 L ERA 0 0.00 0 0.00 0 2.25 0 0.00 0 0.00 0 0.00 0 3.00 0 0.00 0 0.00 0 0.00 0 0.00 0 3.60 0 0.00 0 3.60	3 1 3 3 16 6 6 6 0 0 0 0 0 0 0 0 1 1 2 0 0 0 0 0 1 1 0 0 0 1 0 0 0 0	4 4 4 4 5 5 26 S CG 0 0 0 0 0 0 0 0 0 0 0 0 0 0 0 0 0 0	0 4 2 1 9 8H0 0 0 0 0 0 0 0 0 0 0 0 0 0 0 0 0 0 0	0 0 0 0 0 0 0 0 0 0 0 0 0 0 0 0 0 0 0	0 0 0 2 5 1P 0.0 1.0 4.0 0.0 6.0 0.0 5.0 0.0 5.0 0.0 5.0 0.0 5.0 0.0 0	0 6. 1 2 15 H 0 0 0 0 0 0 9 0 0 8 0 4 4 4 2 8 8	0 0 2 2 6 R E 0 0 0 0 0 0 0 0 0 0 0 0 0 0 0 0 0 0	1 1 2 1 1 1 1 1 1 1 1 1 1 1 1 1 1 1 1 1	3 S
333 300 500 245 W 0 1 0 0 0 0 0 0 0 0 0 0 0 0 0 0 0 0 0	3 10 3 106 L ERA 0 0.00 0 0.00 0 2.25 0 0.00 0 0.00 0 0.00 0 3.00 0 0.00 0 0.00 0 0.00 0 0.00 0 3.60 0 0.00 0 3.60	1 3 3 3 16 6 6 6 0 0 0 0 0 0 0 0 0 0 0 0 0 0 0	3 5 26 S CG 0 0 0 0 0 0 0 0 0 1 0 0	4 2 1 9 8H0 0 0 0 0 0 0 0 0 0 0 0 0 0 0 0 0 0 0	0 0 0 0 0 0 0 0 0 0 0 0 0 0 0 0 0 0 0	0 0 2 5 1P 0.0 1.0 4.0 0.0 6.0 0.0 5.0 0.0 3.0 8.0 27.0	6 1 2 15 H 0 0 0 0 1 1 0 0 0 8 0 4 4 26	0 2 2 6 R E 0 0 0 1 1 0 0 2 0 2 0 2 0 1 1 7	19 R BBB 0 C C C C C C C C C C C C C C C C C C C	3 S
300 500 245 W 0 1 1 0 0 0 0 0 0 0 0 0 0 0 0 0	3 10 3 106 L ERA 0 0.00 0 0.00 0 2.25 0 0.00 0 0.00 0 0.00 0 3.00 0 0.00 0 0.00 0 0.00 0 0.00 0 3.60 0 0.00 0 3.60	3 16 6 0 0 1 1 2 0 0 0 0 1 1 0 0 3 3 1 3 8 8 8 8 8 8 8 8 8 8 8 8 8 8 8 8	26 S CG 0 0 0 0 0 0 0 0 0 1 0 0	2 1 9 0 0 0 0 0 0 0 0 0 0 0 0 0 0 0 0 0 0	0 0 0 0 0 0 0 0 0 0 0 0 0 0 0 2 0 0 0 0	0 2 5 1P 0.0 1.0 4.0 0.0 6.0 0.0 5.0 0.0 3.0 8.0 27.0	1 2 15 H 0 0 0 0 0 0 0 0 0 0 0 0 0 0 0 0 0 0	2 6 R E 0 0 1 0 0 2 0 2 0 1 1 7	19 R BBB 0 C C C C C C C C C C C C C C C C C C C	S S S S S S S S S S S S S S S S S S S
.500 .245 W 0 1 1 0 0 0 1 1 0 0 0 1 1 0 0 3 AVG .273	3 106 L ERA 0 0.00 0 0.00 0 0.00 0 0.00 0 0.00 0 0.00 0 0.00 0 0.00 0 0.00 0 0.00 0 0.00 0 0.00 0 0.00 0 1.13 0 2.33 G AB 3 11	3 16 6 0 0 1 1 2 0 0 0 0 1 1 0 0 3 3 1 3 8 8 8 8 8 8 8 8 8 8 8 8 8 8 8 8	26 S CG 0 0 0 0 0 0 0 0 0 1 0 0	SHO 0 0 0 0 0 0 0 0 0 0 0 0 0 0 0 0 0 0 0	0 0 0 0 0 0 0 0 0 0 0 0 0 2 0 0 2 0 0 2 0	2 5 IP 0.0 1.0 4.0 0.0 6.0 0.0 5.0 0.0 3.0 8.0 27.0	H 0 0 1 0 0 0 0 9 0 8 0 4 4 4 26	2 6 R E 0 0 1 0 0 2 2 0 2 0 1 1 7	19 R BBB 0 C C C C C C C C C C C C C C C C C C C	S S S S S S S S S S S S S S S S S S S
.245 W 0 0 1 1 0 0 0 0 1 1 0 0 0 1 1 3 AVG 273 273	3 106 L FRA 0 0.00 0 0.00 0 2.25 0 0.00 0 0.00 0 0.00 0 0.00 0 0.00 0 0.00 0 0.00 0 0.00 0 1.13 0 2.33 G AB	G G G G G G G G G G G G G G G G G G G	26 S CG 0 0 0 0 0 0 0 0 0 1 0 0	SHO 0 0 0 0 0 0 0 0 0 0 0 0 0 0 0 0 0 0 0	0 SV 0 0 0 0 0 0 0 0 0 0 0 0 0 0 0 0 0 0	5 IP 0.0 1.0 4.0 0.0 0.0 6.0 5.0 0.0 3.0 8.0 27.0	H 0 0 1 0 0 0 0 9 0 8 0 4 4 4 26	R E 0 0 0 0 0 0 0 0 0 0 0 0 0 0 0 0 0 0	R BB 0 C 0 1 1 C 0 C 0 C 0 C 0 C 0 C 2 C 0 C 0 C 2 C 0 C 0 C 1 C 1 C 0 C 0 C 0 C 0 C 0 C 0 C 0 C 0 C 0 C 0	S S S S S S S S S S S S S S S S S S S
W 0 1 1 0 0 0 0 0 0 0 0 0 0 0 0 0 0 0 0	3 106 L FRA 0 0.00 0 0.00 0 0.00 0 2.25 0 0.00 0 0.00 0 0.00 0 0.00 0 0.00 0 0.00 0 0.00 0 0.00 0 0.00 0 3.60 0 0.00 0 3.60 0 0.00 0 3.60 0 3.	G G G G G G G G G G G G G G G G G G G	S CG 0 0 0 0 0 0 0 0 0 0 0 0 0 0 0 0 0 0	SHO 0 0 0 0 0 0 0 0 0 0 0 0 0 0 0 0 0 0 0	SV 0 0 0 0 0 0 0 0 0 0 0 0 0 0 0 0 0 0 0	IP 0.0 1.0 4.0 0.0 0.0 6.0 0.0 5.0 0.0 3.0 8.0 27.0	H 0 0 1 0 0 0 0 9 0 8 0 4 4 4 26	R E 0 0 0 0 0 0 0 0 0 0 0 0 0 0 0 0 0 0	R BB 0 C 0 1 1 C 0 C 0 C 0 C 0 C 0 C 2 C 0 C 0 C 2 C 0 C 0 C 1 C 1 C 0 C 0 C 0 C 0 C 0 C 0 C 0 C 0 C 0 C 0	S S S S S S S S S S S S S S S S S S S
0 1 1 0 0 0 0 0 1 1 0 0 0 0 0 1 3 1 3 AVG	0 0.00 0 2.25 0 0.00 0 3.00 0 3.00 0 0.00 0 3.00 0 0.00 0 3.60 0 0.00 0 1.13 0 2.33 G AB	0 1 2 0 0 0 1 1 0 1 0 3 3 1 3	0 0 0 0 0 0 0 0 0 0 0 0 0 0 0 0 0 0 0	0 0 0 0 0 0 0 0 0 0	0 0 0 0 0 0 0 0 0 2 0	0.0 1.0 4.0 0.0 6.0 0.0 5.0 0.0 3.0 8.0 27.0	0 1 0 0 9 0 8 0 4 4 26	0 0 1 0 0 2 0 2 0 2 0 1 1	0 0 0 0 1 1 1 0 0 0 0 0 0 0 0 0 0 0 0 0)
0 1 1 0 0 0 0 0 1 1 0 0 0 0 0 1 3 1 3 AVG	0 0.00 0 2.25 0 0.00 0 3.00 0 3.00 0 0.00 0 3.00 0 0.00 0 3.60 0 0.00 0 1.13 0 2.33 G AB	0 1 2 0 0 0 1 1 0 1 0 3 3 1 3	0 0 0 0 0 0 0 0 0 0 0 0 0 0 0 0 0 0 0	0 0 0 0 0 0 0 0 0 0	0 0 0 0 0 0 0 0 0 2 0	0.0 1.0 4.0 0.0 6.0 0.0 5.0 0.0 3.0 8.0 27.0	0 1 0 0 9 0 8 0 4 4 26	0 0 1 0 0 2 0 2 0 2 0 1 1	0 0 0 0 1 1 1 0 0 0 0 0 0 0 0 0 0 0 0 0)
1 0 0 0 0 1 0 0 0 0 0 0 1 1 0 0 0 0 0 0	0 0,00 0 2,25 0 0,00 0 0,00 0 0,00 0 3,00 0 3,60 0 0,00 0 3,60 0 0,00 0 3,00 0 0 3,60 0 0 2,33 0 2,33	1 2 0 0 0 1 1 0 0 3 3 1 3 8 R 0 0 0 0	0 0 0 0 0 0 0 0 0 0 0 0 0 0 0 0 0 0 0	0 0 0 0 0 0 0 0 0	0 0 0 0 0 0 0 0 2 0	1.0 4.0 0.0 0.0 6.0 0.0 5.0 0.0 3.0 8.0 27.0	0 1 0 0 9 0 8 0 4 4 26	0 1 0 0 2 0 2 0 2 0 1 1	0 1 1 0 0 0 0 0 2 1 0 0 2 0 0 0 1 1 1 3 7 6)))))))) 1
0 0 0 0 0 0 0 0 0 0 0 0 0 0 0 0 0 0 0	0 0.00 0 0.00 0 3.00 0 0.00 0 3.60 0 0.00 0 3.60 0 1.13 0 2.33 G AB	0 0 1 0 1 0 3 1 3	0 0 0 0 0 0 1 0 0 0 0 0 0 0 0 0 0 0 0 0	0 0 0 0 0 0 0 0	0 0 0 0 0 0 2 0 2	4.0 0.0 0.0 6.0 0.0 5.0 0.0 3.0 8.0 27.0	1 0 0 9 0 8 0 4 4 26	1 0 0 2 0 2 0 1 1 7	1 0 0 0 0 0 0 0 0 0 0 0 0 0 0 0 0 0 0 0))))))) (
0 0 0 0 0 0 0 0 0 0 0 0 0 0 0 0 0 0 0	0 0.00 0 0.00 0 3.00 0 0.00 0 3.60 0 0.00 0 3.60 0 1.13 0 2.33 G AB	0 0 1 0 1 0 3 1 3	0 0 0 0 1 0 0 0 0 0 0 0 0 0 0 0 0 0 0 0	0 0 0 0 0 0 0 0	0 0 0 0 0 0 2 0 2	0.0 0.0 6.0 0.0 5.0 0.0 3.0 8.0 27.0	9 0 8 0 4 4 26 RBI	0 2 0 1 1 7	0 0 0 0 0 2 1 0 0 0 0 0 0 0 0 0 0 0 1 1 1 1)))))) L
0 0 0 0 0 0 0 0 0 0 0 0 0 0 0 0 0 0 0	0 0.00 0 3.00 0 0.00 0 3.60 0 0.00 0 3.00 0 1.13 0 2.33	1 0 1 0 3 1 3 R 0	0 0 0 1 0 0 0 1 0 0 0 0 0 0 0 0 0 0 0 0	0 0 0 0 0 0 0	0 0 0 0 0 2 0 2	0.0 6.0 0.0 5.0 0.0 3.0 8.0 27.0	9 0 8 0 4 4 26 RBI	0 2 0 1 1 7	2 1 0 0 2 0 0 0 1 1 1 3 7 6	i))) i i
1 0 0 0 0 0 0 0 0 1 0 0 0 0 0 0 0 0 0 0	0 0.00 0 3.00 0 0.00 0 3.60 0 0.00 0 3.00 0 1.13 0 2.33 G AB 3 11	1 0 1 0 3 1 3 R 0	0 0 0 1 0 0 0 1 0 0 0 0 0 0 0 0 0 0 0 0	0 0 0 0 0 0 0	0 0 0 0 0 2 0 2	0.0 6.0 0.0 5.0 0.0 3.0 8.0 27.0	9 0 8 0 4 4 26 RBI	0 2 0 1 1 7	2 1 0 0 2 0 0 0 1 1 1 3 7 6	i))) i i
1 0 0 0 0 0 0 0 0 1 0 0 0 0 0 0 0 0 0 0	0 3.00 0 0.00 0 3.60 0 0.00 0 3.00 0 1.13 0 2.33 G AB 3 11	1 0 1 0 3 1 3 R 0	1 0 0 0 1 0 0 0 0 0 0 0 0 0 0 0 0 0 0 0	0 0 0 0 0 0	0 0 0 0 2 0 2	6.0 0.0 5.0 0.0 3.0 8.0 27.0	0 8 0 4 4 26 RBI	0 2 0 1 1 7	2 1 0 0 2 0 0 0 1 1 1 3 7 6	i))) i i
0 0 0 0 0 1 0 0 0 0 0 0 0 0 0 0 0 0 0 0	0 0.00 0 3.60 0 0.00 0 3.00 0 1.13 0 2.33 G AB 3 11	0 1 0 3 1 3 R 0	0 0 0 1 0 0 0 0 0 0 0 0 0 0 0 0 0 0 0 0	0 0 0 0 0 0	0 0 0 2 0 2 3B	0.0 5.0 0.0 3.0 8.0 27.0	0 8 0 4 4 26 RBI	0 2 0 1 1 7	0 0 0 0 0 0 1 1 1 1 3 7 6 S0))) ! 3
0 0 0 0 0 1 0 0 0 0 0 0 0 0 0 0 0 0 0 0	0 3.60 0 0.00 0 3.00 0 1.13 0 2.33 G AB 3 11	1 0 3 1 3 R 0	1 0 0 0 0 0 1 0 3 0	0 0 0 0 0	0 0 2 0 2 3B	5.0 0.0 3.0 8.0 27.0	8 0 4 4 26 RBI	2 0 1 1 7	2 0 0 0 1 1 1 3 7 6) } } 1
0 0 0 0 1 0 3 0 AVG .273	0 0.00 0 3.00 0 1.13 0 2.33 G AB 3 11	0 3 1 3 R 0	0 0 0 0 1 0 3 0 H	0 0 0 0 2B	0 2 0 2 3B	0.0 3.0 8.0 27.0 HR	0 4 4 26 RBI	1 1 7	1 1 1 3 7 6) } } 1
0 1 3 AVG .273 .273	0 3.00 0 1.13 0 2.33 G AB 3 11	3 1 3 R 0 0	0 0 1 0 3 0 H 3	0 0 0 2B	2 0 2 3B	3.0 8.0 27.0 HR	4 4 26 RBI	1 1 7	1 1 1 3 7 6) } } 1
1 3 AVG .273 .273	0 3.00 0 1.13 0 2.33 G AB 3 11	3 1 3 R 0 0	0 0 1 0 3 0 H 3	0 0 0 2B	2 0 2 3B	3.0 8.0 27.0 HR	26 RBI	1 1 7	1 1 1 3 7 6	l 3 3 1
1 3 AVG .273 .273	0 1.13 0 2.33 G AB 3 11	1 3 R 0 0	1 0 3 0 H 3	0 0 2B	0 2 3B	8.0 27.0 HR	26 RBI	000150	1 3 7 6	} i 1
3 AVG .273 .273	0 2.33 G AB 3 11	R 0 0	3 O H 3	0 2B	2 3B	27.0 HR	26 RBI	000150	7 6 SO	3 1
AVG .273 .273	G AB 3 11	R 0 0	Н 3	2B	3B	HR	RBI	000150	SO	
.273 .273	3 11	0	3					BB		S
.273	3 11 3 11	0	3	1	0					
.273	3 11	0	3		U	0	0	0	2	
0.0				0	0	0	0	3	3	
.250	3 12	2	3	0	1	1	1	0	2	
.000	1 0	0	0	0	0		0	0	0	
	1 1							0		
.273	3 11	1	3	1	0		<u>2</u>			
.000	0 0	U	0	0	0	0		0	0	
.182	3 11	0	2	0	0	0	0	1	0	
.417	3 12	3	5	1	0	2	2	0	0	
.417 .000	1 3	0	0	0	n	0	ñ	0	0	
				0						
.167	3 12	0	<u>L</u>	0	0	0	0	0		
									0	
.000	0 0	0	0	0	0	0	0	0	0	
	2 6	0	0	0		0		2	2	
		1		······j		1		n n	n	
257	2 101	7	26	1	1	F				
					000,000	LISCHOT S	DE 300	. a 15		
W	L ERA	G G		SHO	SV	IP	H			
0 (0 3.00	14000	1 0	0	0	6.0	7-0	2	2 1	
		2	0 0		n		3	3	1 1	
									ô)
	U U.UU	<u>l</u>	0 0	U	U	U.Z		U	U ()
0		2			0		1	1	1 0)
0 (0 0.00	1	0 0	0	0	0.1	2	0	0 0)
Ō		1					5	Δ	3 1	
	0.75		0 0			1.0	1	·	1 7	<u>.</u>
		4				1.0			14	
0 (2	0 0	0			1	1)
0	1 2.25	1			0		5	2	2 1	l
0 (0		0			0	0)
	000 000 000 417 257 W 0 0 0 0 0 0 0 0 0	000 0 0 0 0 0 0 0 0 0 0 0 0 0 0 0 0 0	000	.000 0 0 0 0 .000 0 0 0 0 .000 2 6 0 0 .417 3 12 1 5 .257 3 101 7 26 L ERA 6 6S C6 0 0 3.00 1 1 0 0 0 9.00 2 0 0 0 0 0.00 1 0 0 0 0 0.00 1 0 0 0 0 0.00 1 0 0 0 0 0.00 1 0 0 0 0 0.00 1 0 0 0 0 0.00 1 0 0 0 <td< td=""><td>.000 0 0 0 0 0 .000 0 0 0 0 0 0 .000 2 6 0 0 0 0 .417 3 12 1 5 1 1 257 3 101 7 266 4 4 8 8 C6 SHO SHO 0<td> 000</td><td> 000</td><td>.000 0</td><td> 000</td><td> 000</td></td></td<>	.000 0 0 0 0 0 .000 0 0 0 0 0 0 .000 2 6 0 0 0 0 .417 3 12 1 5 1 1 257 3 101 7 266 4 4 8 8 C6 SHO SHO 0 <td> 000</td> <td> 000</td> <td>.000 0</td> <td> 000</td> <td> 000</td>	000	000	.000 0	000	000

0 2 0 0 0 0 0 0 1 — 3 7 0 Oakland

Minnesota 000000101-WP -Zito. LP -Santana. Save -Street.

Tito, Street (9) and Kendall.
Santana, Crain (9), Neshek (9) and Mauer.
HR — Thomas (2), White. T — 2:19. A — 55,542.

 Wednesday, October 4 at Minnesota

 0
 0
 0
 2
 0
 2
 0
 1
 —

 0
 0
 0
 0
 0
 2
 0
 0
 0
 0
 —
 GAME 2 Oakland Minnesota

WP —Calero. LP —Neshek. Save —Street. Loaiza, Calero (6), Duchscherer (7), Street (9) and Kendall. Bonser, Neshek (7), Reyes (7), Rincon (8), Nathan (9) and Mauer. HR — Kotsay, Morneau, Cuddyer. T — 3:02. A — 55,710.

Minnesota 0 0 0 1 0 1 0 1 0 -0 2 2 0 0 0 4 0 x — Oakland

WP -Haren. LP --Radke.

Radke, Perkins (5), Rincon (5), Reyes (7), Crain (7), Guerrier and Mauer. Haren, Duchscherer (7), Street (9) and Kendall.

HR — Hunter, Morneau, Chavez, Bradley. T — 2:55. A — 35,694.



2009 AMERICAN LEAGUE DIVISION SERIES

YANKEES:	AVG	G AB	R H	2B	3B HR	RBI	BB	SO
Cabrera	.167	3 12	1 2	0	0 0	0	0	5
ano	.167	3 12	1 2	0	0 0	1	0	1
Cervelli	.000	1 0 3 12	0 0	0	0 0	0	0	0
amon	.083	3 12	0 1	0	0 0	0	1	4
Gardner	.000		0 0	0	0 0	0	0	0
lairston	.000	1 0 1 0 3 10	0 0	0	0 0	0	0	0
eter	.400	3 10	4 4	2	0 1	2	3	0
atsui	.222	3 9	1 2	0	0 1	2	3	
	.000			0	0 0	0		3 0 2
lolina		1 1					0	0
osada	.365	3 11	1 4	0	0 1	Z	0	
Rodriguez	.455	3 11	4 5	0	0 2	6	1	2
Swisher	.083	3 12	0 1	1	0 0	1	0	4
eixeira	.167	3 12	3 2	0	0 1	1	1	1
otals	.225	3 102	15 23	3	0 6	15	9	22
Pitchers:	W	L ERA	G GS (G SHO	SV IP	H	R ER	BB
ceves	0	0 0.00	1 0	0 0	0 1.0		0 0	355
Jurnett	0	0 1.50	1 1	0 0	0 6.0	3	1 1	5
Chamberlain	0	0 0.00	3 0	0 0	0 1.2	2	0 0	0
oke	0	0 0.00	2 0	0 0	0 0.2	0	0 0	0
	0	0 9.00		0 0				0
lughes			3 0 1 0	0 0		5	2 2 0	
Narte	, , , , , , , , , , , , , , , , , , ,				0 0.0	2	0 0	Ü
'ettitte	<u>l</u>	0 1.42	1 1	0 0	0 6.1	3	.ļ	<u>ļ</u>
Rivera	0	0 0.00	3 0 1 0	0 0	1 3.2	4	0 0	1
Robertson	1	0 0.00		0 0	0 1.0	1	0 0	0
Sabathia	1	0 1.35	1 1	0 0	0 6.2	8	2 1	0
otals	3	0 1.55	3 3	0 0	0 29.0	29	6 5	9
TWINS:	AVG	G AB	R H	2B	3B HR	RBI	BB	SO
Cabrera	.154	3 13	1 2	0	0 0	0	2	3
Cuddyer	.429	3 13 3 14	1 2 0 6	0	0 0	······································	0	3 2
iomez	.000	1 4	1 0	0	0 0	0		2
	.250							3
larris			1 3	0	1 0	<u>†</u>	0	9
ubel	.071	3 14	0 1	0	0 0	0	0	
Nauer	.417	3 12 1 3	1 5	1	0 0	1	2 0	4
Morales	.000	1 3	0 0	0	0 0	0		2
unto	.444	3 9	0 4	1	0 0	1	3	1
pan	.400	3 9 3 15	1 6	1	0 0	1	0	2
								1
	.200	2 5	0 1	0	0 0	0	0	1
olbert	.200	2 5 3 12	0 1	0	0 0		0 1	5
olbert Young Totals	.200 .083 . 257	2 5 3 12 3 113	0 1 1 1 6 29	0 1 4	0 0 0 0 1 0	0 0 5	1 9	5 34
olbert 'oung 'otals	.200 .083 .257	2 5 3 12 3 113	1 1 6 29	4	1 0	0 5	1 9	34
olbert oung otals 'itchers:	.200 .083 . 257 W	2 5 3 12	1 1 6 29	-1		0 5 H	1	
olbert oung otals V <mark>itchers:</mark> Ilackburn	.200 .083 .257 W 0	2 5 3 12 3 113 L ERA 0 1.59	1 1 6 29	1 4 3G SHO 0 0	1 0 SV IP 0 5.2	0 5	1 9 R ER 1 1	34 BB
olbert oung otals Vitchers: Vlackburn uensing	.200 .083 .257 W 0	2 5 3 12 3 113 L ERA 0 1.59 1 9.64	1 1 6 29 6 GS (1 4 SG SHO 0 0 0 0	1 0 SV IP 0 5.2 0 4.2	0 5 H 3 7	1 9 R ER 1 1 5 5	34 BB
olbert oung otals vitchers: llackburn luensing uerrier	.200 .083 .257 W 0 0	2 5 3 12 3 113 L ERA 0 1.59 1 9.64 0 0.00	1 1 6 29 6 GS (1 4 3G SHO 0 0 0 0 0 0	1 0 SV IP 0 5.2 0 4.2 0 2.0	0 5 H	1 9 R ER 1 1	34 BB
olbert foung fotals Pitchers: Blackburn uensing uerrier iriano	.200 .083 .257 W .0 .0 .0	2 5 3 12 3 113 L ERA 0 1.59 1 9.64 0 0.00 0 4.50	1 1 1 6 29 6 6 6S 0 1 1 1 1 2 2 2 1 0	1 4 8 G SHO 0 0 0 0 0 0 0 0	1 0 SV IP 0 5.2 0 4.2 0 2.0 0 2.0	0 5 H 3 7 0	1 9 R ER 1 1 5 5	34 BB
olbert oung otals itchers: lackburn uensing uerrier irirano lahay	200 083 257 W 0 0 0	2 5 3 12 3 113 L ERA 0 1.59 1 9.64 0 0.00 0 4.50 0 5.40	1 1 1 6 29 6 6 6S 0 1 1 1 1 2 2 2 1 0 3 0	1 4 0 SHO 0 0 0 0 0 0 0 0 0 0	1 0 SV IP 0 5.2 0 4.2 0 2.0 0 2.0 0 1.2	0 5 H 3 7	1 9 R ER 1 1 5 5	34 BB
olbert oung otals Pitchers: Blackburn Duensing Guerrier Iriano Ashay Mjjares	.200 083 .257 W 0 0 0 0	2 5 3 12 3 113 L ERA 0 1.59 1 9.64 0 0.00 0 4.50 0 5.40 1 13.50	1 1 1 6 29 6 6 6S 0 1 1 1 1 2 2 2 1 0 3 0	1 4 CG SHO 0 0 0 0 0 0 0 0 0 0 0	1 0 SV IP 0 5.2 0 4.2 0 2.0 0 2.0 0 1.2 0 0.2	0 5 H 3 7 0 1	1 9 R ER 1 1 5 5	34 BB
olbert oung otals 'itchers: !lackburn uensing uerrier iriano lahay lijares lathan	200 083 257 W 0 0 0 0 0 0	2 5 3 12 3 113 L ERA 0 1.59 1 9.64 0 0.00 0 4.50 0 5.40 1 13.50 0 9.00	1 1 1 6 29 6 6 6S 0 1 1 1 1 2 2 2 1 0 3 0	1 4 0 SHO 0 0 0 0 0 0 0 0 0 0 0 0 0 0 0 0 0 0 0	1 0 SV IP 0 5.2 0 4.2 0 2.0 0 2.0 0 1.2 0 0.2 0 0.2	0 5 H 3 7 0	1 9 R ER 1 1 5 5	34 BB
olbert oung otals 'itchers: Blackburn uensing uerrier iriano dahay Mijares lathan	200 083 257 W 0 0 0 0 0 0	2 5 3 12 3 113 L ERA 0 1.59 1 9.64 0 0.00 0 4.50 0 5.40 1 13.50 0 9.00 1 2.57	1 1 1 1 1 1 1 1 1 1 1 1 1 1 1 1 1 1 1	1 4 0 0 0 0 0 0 0 0 0 0 0 0 0 0 0 0 0 0 0	1 0 SV IP 0 5.2 0 4.2 0 2.0 0 2.0 0 1.2 0 0.2 0 0.2 0 7.0	0 5 H 3 7 0 1	1 9 R ER 1 1 5 5	34 BB 2 1 0 1 1 1 1 0
olbert 'oung	200 083 257 W 0 0 0 0 0 0	2 5 3 12 3 113 L ERA 0 1.59 1 9.64 0 0.00 0 4.50 0 5.40 1 13.50 0 9.00	1 1 1 6 29 6 6 6S 0 1 1 1 1 2 2 2 1 0 3 0	1 4 0 SHO 0 0 0 0 0 0 0 0 0 0 0 0 0 0 0 0 0 0 0	1 0 SV IP 0 5.2 0 4.2 0 2.0 0 2.0 0 1.2 0 0.2 0 0.2	0 5 H 3 7 0 1	1 9 R ER 1 1 5 5	34 BB 2 1 0 1 1 1

GAME 1	Wednesday,	Oct	obei	7 a	t Ne	ew Y	ork					
Minnesota	0	0	2	0	0	0	0	0	0 —	2	. 9	1
New York	0	0	2	1	3	0	1	0	x —	7	9	0
WP -Sabathi	a. LP - Duen	sin	g.									

Sabathia, Hughes (7), Coke (8), Chamberlain (8), Rivera (9) and Posada. Duensing, Liriano (5), Rauch (7), Mahay (8) and Mauer. HR — Jeter, Matsui. T — 3:38. A — 49,464.

Friday, October 9 at New York

0 0 0 0 0 1 0 2 0 0 0

0 0 0 0 1 0 2 0 1 GAME 2 Minnesota - 4 New York WP —Robertson. LP —Mijares.

Burnett, Chamberlain (7), Coke (7), Hughes (8), Rivera (9), Aceves (10), Marte (11), Robertson (11) and Molina, Posada (7).

Blackburn, Mahay (6), Rauch (7), Guerrier (8), Nathan (9), Mijares (10) and Mauer. HR — Rodriguez, Teixeira. T — 4:22. A — 50,006.

Sunday, October 11 at Minnesota

GAME 3 New York 2 0 2 0 0 0 0 0 0 Minnesota 0 0 0 0 0 1
WP — Pettitte. LP — Pavano. Save — Rivera. 0 0 0 -

Pettitte, Chamberlain (7), Hughes (8), Rivera (8) and Posada.

Pavano, Guerrier (8), Mahay (9), Rauch (9), Mijares (9), Nathan (9) and Mauer. HR — Rodriguez, Posada. T — 3:45. A — 54,735.



10 AMERICAN LEAGUE DIVISION SERIES

ANKEES:	AVG	G A	B R	Н	2B	3B	HR	RBI	BB	SO	S
erkman	.500		4 2	2	1	0	1	2	0	1	
ano	.333	3 1	2 3	4	0	1	0	1	0	0	
ardner	.200	3 1	0 1	2	0	0	0	1	1	0 3	
olson	.000		0 0	0	0	0	0	0	0	0	
randerson	.455		1 2	5			0	3		1	
	.286				1					<u>†</u>	
eter				4	0	0	0		0	3	
osada	.273		1 2	3	0	0		2	1	4	
odriguez	.273	3 1	1 1 2 3	3	0	0	0	1	1	2	
wisher	.333	3 1	2 3	4	2	0	1	1	1	1	
eixeira	.308	3 1	3 2	4	1	0	1	3	1	2	
hames	.286	2	7 1	2	0	0	1	2	1	1	
otals	.314	3 10	5 17	33	5	2	4	17	7	18	800
	W	I FDA		00 00	SHO	SV	ID.		n rn	DD.	
titchers: lughes	W	0 0.00	G	GS CG 1 0	2HO		7.0		R ER 0 0	BB	S
						0	1.0			1	
ogan	0		2	0 0 1 0	0				0 0	0	
ettitte	<u>l</u>	0 2.57	1		0	0	7.0	5	2 2	1	
ivera	0	0 0.00	3	0 0	0	2	3.1		0 0	0	
obertson	0	0 0.00	2	0 0	0	0	0.2	0	0 0	1	
abathia	1	0 4.50	1	1 0	0	0	6.0	5	4 3	3	
lood	Ô	0 4.50	3	0 0	0	Ö	2.0	Δ	i i	2	
otals	3	0 2.00	3	3 0	0		27.0	21	7 6	8	2
WINS:	AVG	G A	B R	Н	2B	3B	HR	RBI	BB	SO	S
uddyer	.182			п 2	ZD 1		nn.	2	0	30 4	<u>،</u>
						0	1		0		
						0	0			2	
	.100							0			
ludson	.333	3 1	2 2	4	0	0	1	2	0	2	
ludson	.333 .000	3 1		4 0	0		1 0	2 0			
ludson ubel	.333 .000	3 1 3	2 2			0	1	2	0	2	
ludson lubel lauer	.333 .000 .250	3 1 3 3 1	2 2 8 0 2 0	0 3	0	0 0 0	1 0 0	2	0 3 1	2 2 3	
lardy Judson Jubel Jauer Jepko	.333 .000 .250 .000	3 1 3 3 1	2 2 8 0 2 0	0 3 0	0 0 0	0 0 0 0	1 0 0 0	2 0 0 0	0 3 1 0	2 2 3 0	
udson ubel lauer epko pan	.333 .000 .250 .000 .308	3 1 3 3 1 1 3 1	2 2 8 0 2 0 0 0 3 0	0 3	0 0 0 0	0 0 0 0 0	1 0 0 0 0	2	0 3 1 0 0	2 2 3 0	
ludson ubel lauer epko pan home	333 .000 .250 .000 .308	3 1 3 3 1 1 3 1	2 2 8 0 2 0 0 0 3 0 0 2	0 3 0	0 0 0	0 0 0 0 0	1 0 0 0 0	2 0 0 0	0 3 1 0	2 2 3 0 0 3	
ludson ubel lauer iepko pan home olbert	333 000 250 000 308 100 000	3 1 3 3 1 1 3 1	2 2 8 0 2 0 0 0 3 0 0 2 0 2	0 3 0	0 0 0 0	0 0 0 0 0 0	1 0 0 0 0 0	2 0 0 0	0 3 1 0 0	2 2 3 0 0 3	
udson ubel lauer epko pan home olbert	.333 .000 .250 .000 .308 .100 .000 .222	3] 3 3] 1 1 3 1 3 1 1 3 3	2 2 8 0 2 0 0 0 3 0 0 2 0 0 9 1	0 3 0 4 1 0 2	0 0 0 0 0 0	0 0 0 0 0	1 0 0 0 0 0 0	2 0 0 0 0 0 0	0 3 1 0 0	2 2 3 0 0 3	
udson ubel lauer epko pan home ubert alencia	333 ,000 ,250 ,000 ,308 ,100 ,000 ,222 ,333	3] 3 3] 1 1 3] 3 1 1 3] 1 3 3] 3 3 1	2 2 8 0 2 0 0 0 3 0 0 2 0 0 9 1 2 1	0 3 0 4 1 0 2	0 0 0 0 0 0 0	0 0 0 0 0 0	1 0 0 0 0 0 0	2 0 0 0 0 0	0 3 1 0 0 2 0	2 2 3 0 0 3 0 3	
udson ubel lauer epeko pan nome olbert alencia	.333 .000 .250 .000 .308 .100 .000 .222	3	2 2 8 0 2 0 0 0 3 0 0 2 0 0 9 1	0 3 0 4 1 0 2	0 0 0 0 0 0	0 0 0 0 0 0	1 0 0 0 0 0 0	2 0 0 0 0 0 0	0 3 1 0 0	2 2 3 0 0 3	
udson ubel lauer epko pan home olbert alencia oung otals	333 ,000 ,250 ,000 ,308 ,100 ,000 ,222 ,333	3] 3 3] 1 1 3] 3 1 1 3] 1 3 3] 3 3 1	2 2 8 0 2 0 0 0 3 0 0 2 0 0 9 1 2 1	0 3 0 4 1 0 2	0 0 0 0 0 0 0	0 0 0 0 0 0	1 0 0 0 0 0 0	2 0 0 0 0 0 0 2 0	0 3 1 0 0 2 0	2 2 3 0 0 3 0 3	
udson ubel lauer epko pan home olbert alencia oung otals itchers:	333 000 250 000 308 100 000 222 333 216	3 1 3 3 1 1 3 1 3 1 3 3 1 3 5 L ERA	2 2 8 0 2 0 0 0 3 0 0 2 0 0 9 1 2 1 7 7	0 3 0 4 1 0 2 4 21 6S CG	0 0 0 0 0 0 1 0 3 SHO	0 0 0 0 0 0 0 0 1 1	1 0 0 0 0 0 0 0 0	2 0 0 0 0 0 2 0 6	0. 3 1 0 0 2 0 1 1	2 2 3 0 0 3 0 3 1 20 BB	S
udson ubel lauer epko pan home ibert alencia oung itales itichers: aker	333 000 250 000 308 100 000 222 333 216 W	3 1 3 1 1 1 1 1 1 1 1 1 1 1 1 1 1 1 1 1	2 2 8 0 2 0 0 0 3 0 0 2 0 0 9 1 2 1 7 7	0 3 0 4 1 0 0 2 2 4 4 21 6S CG 0 0	0 0 0 0 0 0 1 0 3 SHO	0 0 0 0 0 0 0 0 1 1 SV	1 0 0 0 0 0 0 0 0 0 2 1 1 1 1 1 2	2 0 0 0 0 0 2 0 6 H	0. 3 1 0 0 2 0 1 1	2	S
udson ubel lauer epko pan home olbert alencia oung otals itchers: aker apps	333 000 250 000 308 100 000 222 333 216 W	3 1 3 3 1 1 3 1 3 1 3 1 3 3 1 4 ERA 0 3.86 0 9.00	2 2 8 0 2 0 0 0 3 0 0 2 0 0 9 1 2 1 7 7	0 3 0 4 1 0 0 2 2 4 4 21 6S CG 0 0	0 0 0 0 0 0 0 1 0 3 SHO 0	0 0 0 0 0 0 0 0 1 1 SV	1 0 0 0 0 0 0 0 0 2 IP	2 0 0 0 0 0 2 0 6 H	0. 3 1 0 0 2 0 1 1	2	S
udson ubel lauer epko pan home olbert alencia oung otals itchers: aker apps rain	333 000 250 000 308 100 000 222 333 216 W	3 1 3 1 1 3 1 1 1 3 3 1 1 3 3 1 3 3 1 3 5 5 1 5 1	2 2 8 0 2 0 0 0 3 0 0 2 0 0 9 1 2 1 7 7	0 3 3 0 4 1 1 0 0 2 2 4 4 21 6S CG 0 0 0 0 0 0 0 0 0	0 0 0 0 0 0 0 1 0 3 SHO 0	0 0 0 0 0 0 0 0 1 1 SV 0	1 0 0 0 0 0 0 0 0 2 IP 2.1 1.0	2 0 0 0 0 0 2 0 6	0 3 1 0 0 2 0 1 1 8 R ER 1 1 1 1 2 2	2 2 3 0 0 3 0 3 1 20 BB	S
udson ubel lauer epko pan home ubert alencia oung otals itchers: apps rain uensing	333 000 250 000 308 100 000 222 333 216 W 0 0	3] 3 3 1 3 1 3 1 3 1 3 1 3 1 3 1 5 1 5 0 1 5 4.00 1 1 1 1 1 1 1 1 1 1 2 2 2 3 2 4 2 3 4 5 5 6	2 2 8 0 2 0 0 0 3 0 0 2 0 0 9 1 2 1 7 7	0 3 3 0 4 4 1 0 0 2 2 4 4 21 6S CG 0 0 0 0 0 0 0 0 1 0 0 1 0 0	0 0 0 0 0 0 1 1 0 3 SHO 0	0 0 0 0 0 0 0 0 1 1 1 sv 0 0	1 0 0 0 0 0 0 0 0 2 IP 2.1 1.0 0.1 3.1	2 0 0 0 0 0 2 0 6 H	0 3 1 0 0 2 0 1 1 8 8 R ER 1 1 1 1 2 2 2 5	2 2 3 0 0 3 0 3 1 20 BB 0 0	S
udson ubel lauer epko pan home olbert alencia oung otals itchers: aker apps rain uensing uentsig	333 000 250 000 308 100 000 222 333 216 W 0 0 0 0 0 0 0 0 0 0 0 0	3 1 3 1 3 1 1 3 1 1 3 1 1 3 1 1 3 1 1 3 1 1 3 1	2 2 2 8 0 0 2 0 0 0 0 0 0 0 0 0 0 0 0 0	0 3 3 0 4 4 1 0 0 2 2 4 4 21 6S CG 0 0 0 0 0 0 0 0 1 0 0 1 0 0	0 0 0 0 0 0 0 1 1 0 3 3 SHO 0 0	0 0 0 0 0 0 0 0 0 1 1 1 SV 0	1 0 0 0 0 0 0 0 0 2 IP 2.1 1.0 0.1 3.1 2.2	2 0 0 0 0 0 0 0 0 0 0 0 0 0 0 0 0 0 0 0	0 3 1 0 0 0 2 0 1 1 8 8 R ER 1 1 1 1 1 1 2 2 5 5 8 5 8 1 1 1 1 1 1 1 1 1 1 1 1 1 1 1	2	S
ludson lubel lauer	333 000 250 000 308 100 000 222 333 216 W 0 0	3 1 3 1 3 1 3 1 3 1 3 1 3 1 3 1 3 1 3 1	2 2 8 0 2 0 0 0 3 0 0 2 0 0 9 1 2 1 7 7	0 3 3 0 4 4 1 0 0 2 2 4 4 21 6S CG 0 0 0 0 0 0 0 0 1 0 0 1 0 0	0 0 0 0 0 0 1 1 0 3 SHO 0	0 0 0 0 0 0 0 0 1 1 1 sv 0 0	1 0 0 0 0 0 0 0 0 2 1P 2.1 1.0 0.1 3.1 2.2 1.2	2 0 0 0 0 0 0 0 0 0 0 0 0 0 0 0 0 0 0 0	0 3 1 0 0 2 0 1 1 8 8 R ER 1 1 1 1 2 2 2 5	2 2 3 0 0 3 0 3 1 20 BB 0 0	S
udson ubel lauer epko pan home olbert alencia oung oung otals itchers: aker apps rarin uensing uentes ueurier	333 000 250 000 308 100 000 222 333 216 W 0 0 0 0 0 0 0 0 0 0 0 0	3 1 3 1 3 1 3 1 3 1 3 1 3 1 3 1 3 1 3 1	2 2 2 8 0 0 2 0 0 0 0 0 0 0 0 0 0 0 0 0	0 3 3 0 4 4 1 0 0 2 2 4 4 21 6S CG 0 0 0 0 0 0 0 0 1 0 0 1 0 0	0 0 0 0 0 0 0 1 1 0 3 3 SHO 0 0	0 0 0 0 0 0 0 0 1 1 1 SV 0 0 0	1 0 0 0 0 0 0 0 0 2 IP 2.1 1.0 0.1 3.1 2.2	2 0 0 0 0 0 0 0 0 0 0 0 0 0 0 0 0 0 0 0	0 3 1 0 0 0 2 0 1 1 8 8 R ER 1 1 1 1 1 1 2 2 5 5 8 5 8 1 1 1 1 1 1 1 1 1 1 1 1 1 1 1	2 2 3 0 0 3 0 3 1 20 BB 0 0	S
udson ubel lauer lepko pan home olbert alaencia oung otals ittchers: alaker apps rain uensing uentes uerrier iriano	333 000 250 000 308 100 000 222 333 216 W 0 0 0 0 0 0 0 0 0 0 0 0 0 0 0 0 0 0	3 3 1 1 1 3 3 1 1 1 3 3 1 1 1 3 3 1 1 1 3 3 1	2 2 2 8 0 0 2 0 0 0 0 0 0 0 0 0 0 0 0 0	0 3 3 4 1 1 0 0 0 0 0 0 0 0 0 0 0 0 0 0 0 0 0	0 0 0 0 0 0 1 0 3 8H0 0 0 0 0 0 0 0 0 0 0 0 0 0 0 0 0 0 0	0 0 0 0 0 0 0 0 0 0 1 1 1 SV 0 0 0 0 0 0 0 0 0 0 0 0 0 0 0 0 0 0	1 0 0 0 0 0 0 0 0 0 2 1 1 1.0 0.1 3.1 2.2 2 1.2	2 0 0 0 0 0 0 2 0 6 H 3 2 3 7 1 1	0 3 1 0 0 0 2 0 1 1 8 8 R ER 1 1 1 1 2 2 2 5 0 0 0 1 1 1 1 1 1 1 1 1 1 1 1 1 1 1 1	2 2 3 0 0 0 3 3 1 20 8B 0 0 0 3 3 0 0 0 3 0 0 0 0 0 0 0 0 0 0	S
udson ubel lauer epko pan home albert alencia oung otals itchers: aker apps rain uensing uentse uerrier irriano lijares	333 000 250 000 308 100 000 222 333 216 W 0 0 0 0 0 0 0 0 0 0 0 0 0	3 1 3 1 3 1 3 1 3 1 3 1 3 1 3 1 3 1 3 1	2 2 2 8 0 0 0 0 0 0 0 0 0 0 0 0 0 0 0 0	0 3 3 4 1 1 0 0 0 0 0 0 0 0 0 0 0 0 0 0 0 0 0	0 0 0 0 0 0 0 1 0 3 3 SH0 0 0 0 0 0 0 0 0 0 0 0 0 0 0 0 0 0 0	0 0 0 0 0 0 0 0 1 1 1 sv 0 0 0 0 0 0 0 0 0 0 0 0 0 0 0 0 0 0	1 0 0 0 0 0 0 0 0 0 0 0 0 0 0 0 0 0 0 0	2 0 0 0 0 0 0 0 2 0 6 H 3 2 3 2 7 1 1	0 31 1 0 0 2 2 1 1 8 8 R ER 1 1 1 2 2 5 5 5 0 0 0 0 4 4 4	2 2 3 0 0 0 3 3 1 20 8B 0 0 0 3 3 0 0 0 3 0 0 0 0 0 0 0 0 0 0	S
udson ubel lauer epko pan home libert alencia oung otals itchers: aker apps rain uensing uerrier	333 000 250 000 308 100 000 222 333 216 W 0 0 0 0 0 0 0 0 0 0 0 0 0 0 0 0 0 0	3 3 1 1 1 3 3 1 1 1 3 3 1 1 1 3 3 1 1 1 3 3 1	2 2 2 8 0 0 0 0 0 0 0 0 0 0 0 0 0 0 0 0	0 3 3 4 1 1 0 0 0 0 0 0 0 0 0 0 0 0 0 0 0 0 0	0 0 0 0 0 0 1 0 3 8H0 0 0 0 0 0 0 0 0 0 0 0 0 0 0 0 0 0 0	0 0 0 0 0 0 0 0 0 0 1 1 1 SV 0 0 0 0 0 0 0 0 0 0 0 0 0 0 0 0 0 0	1 0 0 0 0 0 0 0 0 0 2 1 1 1.0 0.1 3.1 2.2 2 1.2	2 0 0 0 0 0 0 0 0 2 0 6 H 3 2 3 7 1 1 1 6 0 0 0 0 0 0 0 0 0 0 0 0 0 0 0 0	0 31 1 0 0 2 2 1 1 8 8 R ER 1 1 1 2 2 5 5 5 0 0 0 0 4 4 4	2 2 3 0 0 0 3 3 1 20 8B 0 0 0 3 3 0 0 0 3 0 0 0 0 0 0 0 0 0 0	S

 Wednesday, October 6 at Minnesota

 0
 0
 0
 0
 4
 2
 0
 0
 —

 0
 2
 1
 0
 0
 1
 0
 0
 0
 —
 GAME 1 New York Minnesota WP — Sabathia. LP — Crain. Save — Rivera.
Sabathia, Logan (7), Robertson (7), Wood (8), Rivera (8) and Posada. Liriano, Mijares (6), Crain (7), Fuentes (7), Rauch (9) and Mauer. HR — Cuddyer, Teixeira. T — 3:47. A — 42,032.

GAME 2 New York Thursday, October 7 at Minnesota

0 0 0 1 1 0 2

0 1 0 0 1 0 0 0 0 -Minnesota

WP —Pettitte. LP —Pavano. Save —Rivera. Pettitte, Wood (8), Rivera (9) and Posada.

Pavano, Mijares (7), Rauch (7), Guerrier (8), Capps (9) and Mauer.

HR — Berkman, Hudson. T — 2:59. A — 42,035.

GAME 3 Minnesota

 Saturday, October 9 at New York

 0
 0
 0
 0
 0
 0
 1
 0
 —

 0
 1
 1
 3
 0
 0
 1
 0
 x
 —
 New York

WP —Hughes. LP —Duensing.

Hughes, Wood (8), Logan (8), Robertson (8), River (9) and Posada. Duensing, Guerrier (4), Baker (5), Mijares (7), Fuentes (8) and Mauer. HR — Thames, Swisher. T — 3:06. A — 50,840.

TWINS POSTSEASON LEADERS

			TING —		
		[MINIMUM DI	30 AT-BATS]		
BATTING	VERAGE		GAMES		
344	Steve Lombardozzi	1987	24	Greg Gagne	1987, 9
338	Michael Cuddyer	2002, 03, 04, 06, 09, 10		Dan Gladden	
333		1991			1987, 9
326		1991		Kirby Puckett	1987, 9
314	Tony Oliva	1965, 69, 70	22	Michael Cuddyer	2002, 03, 04, 06, 09, 1
T-BATS			RUNS		
04	Dan Gladden	1987, 91	17	Dan Gladden	
97	Kirby Puckett	1987, 91	16	Kirby Puckett	
91		1987, 91	15		2002, 03, 04, 0
89	Greg Gagne	1987, 91	12	Greg Gagne	1987, 9
80	Torii Hunter	2002, 03, 04, 06	10	Tom Brunansky	198
				Kent Hrbek	1987, 9
ITS			DOUBLE		
30	Kirby Puckett	1987, 91	8	Torii Hunter	2002, 03, 04, 0
29	Dan Gladden	1987, 91	6	Dan Gladden	1987, 9
25	Michael Cuddver	2002, 03, 04, 06, 09, 10	5		
24	Torii Hunter	2002, 03, 04, 06			1987, 9
19		1987, 91		Jacque Jones	2002, 03, 0
			DUUG D		
OME RU	NS Vishu Duelsett	1987, 91		ATTED IN	1007.0
5	Kirby Puckett	1987, 91	16		
4		1987, 91	15		
3		1965, 69, 70	12		1987, 9
		1965, 69, 70	11		
		1987	10	Greg Gagne	1987, 9
	Kent Hrbek	1987, 91			
	Iorii Hunter	2002, 03, 04, 06			
ALKS			STRIKE		
14		1965, 69, 70	23		2002, 03, 0
11	Kent Hrbek	1987, 91	22	Greg Gagne	
9	Dan Gladden	1987, 91	21	Corey Koskie	
8	Tom Brunansky	1987	18		
	Kirby Puckett	1987, 91	17	Kirby Puckett	1987, 9
		PITC	HING —		
			IO INNINGS)		
VINS				STARTED	TO HIS TO SEE THE SECOND
4		1991	6		2002, 03, 04, 0
3		1970, 87	5		199
		1987			2002, 03, 04, 0
2	Mudcat Grant	1965		Frank Viola	198
	Brad Radke	2002, 03, 04	4		1970, 8
				kevin iapani	199
OSSES			ERA		
3		1965, 70	1.35		1965, 6
		2002, 03, 04, 06	1.65		2002, 0
	Johan Santana	2002, 03, 04, 06	2.23	Jack Morris	
2	Kyle Lohse	2002, 03, 04	2.70	Jeff Reardon	
		2002, 03	2.74	Mudcat Grant	196
	Carl Pavano	2009, 10			
2 SAINN	PITCHED		SAVES		
6.1		1991	5	Rick Aguilera	199
5.0		2002, 03, 04, 06	3		
4.0		2002, 03, 04, 06			2002, 0
1.1		1987	1		
8.1		1970, 87			
ALKS	Total Manufa	1001	STRIKE		0000 00 04 0
0		1991	32		2002, 03, 04, 0
		2002, 03, 04, 06	25		198
9		1965, 69	23		1970, 8
		1991	22	Jack Morris	199
		1987	17	Brad Radko	2002. 03. 04. 0
8				Diau Nauko	2002, 03, 04, 0
8	David West			Diad Nauko	



MINOR LEAGUE INFORMATION

MINNESOTA TWINS - MINOR LEAGUE DEPT.

Target Field 1 Twins Way Minneapolis, MN 55403 P: (612) 659-3480 F: (612) 659-4026



MINNESOTA TWINS - SPRING TRAINING

CenturyLink Sports Complex 14110 Six Mile Cypress Pkwy. Fort Myers, FL 33912 P: (239) 479-6400

MINNESOTA TWINS MINOR LEAGUE SYSTEM

Director, Minor League Operations	Brad Steil
Senior Manager, Minor League Administration	
Senior Manager, Florida Operations and Dominican Academy	
Assistant, Florida and Latin America Operations	
Florida Operations Assistant	

MINOR LEAGUE INSTRUCTORS

Minor League Field Coordinator	Joel Lepel
Minor League Pitching Coordinator	Eric Rasmussen
Minor League Hitting Coordinator	
Minor League Infield and Baserunning Coordinator	
Latin America Operations Coordinator	Jose Marzan
Minor League Athletic Training and Rehab Coordinator	Chad Jackson
Minor League Rehab Assistant	Corey Dietze
Minor League Strength and Conditioning Coordinator	
Minor League Video Coordinator	David Jeffrey
Minor League Equipment Manager	Dave Ringler

TWINS 2016 ORGANIZATIONAL STANDINGS

	I WING L	OID DUDVE	ITVI IOUVE 3 IVUDINO3		
TEAM Rochester	LEAGUE International	LEVEL Triple-A	WON-LOST 81-63 (North Division)	STANDINGS Third	GB/GA -10.5
Chattanooga	Southern	Double-A	36-34 1st Half (North Division) 39-31 2nd Half (North Division) 75-65 Season Total (North Division)	Second Second Third	-10.0 -3.0 -9.5
Ft. Myers	Florida State	High-A	34-35 1st Half (South Division) 36-33 2nd Half (South Division) 70-68 Season Total (South Division)	Third Third Third	-4.5 -3.5 -5.5
Cedar Rapids*	Midwest	Low-A	36-33 1st Half (Western Division) 42-28 2nd Half (Western Division) 78-61 Season Total (Western Division)	Third Second Second	-3.5 -5.0 -7.5
Elizabethton#	Appalachian	Rookie	36-31 (West Division)	Second	-2.5
GCL Twins	Gulf Coast	Rookie	39-29 (South Division)	Second	-0.5
DSL Twins	Dominican Summer League	Rookie	36-34 (Boca Chica South)	Fifth	-11.5

^{*} Cedar Rapids lost 2-1 in the Midwest League Semifinals to Clinton.

TWINS MINOR LEAGUE STADIUMS PLAYING DIMENSIONS & ATTENDANCE FIGURES

			DI	MENSION	IS S	2016 ATTENDANCE				
CITY	NAME	SURFACE	LF	CF	RF	TOTAL	DATES	AVERAGE		
Rochester	Frontier Field	Natural	335'	402'	325'	434,897	68	6,396		
Chattanooga	AT&T Field	Natural	330'	400'	325'	223,517	70	3,193		
Ft. Myers	Bill Hammond Stadium	Natural	330'	405'	330'	124,273	65	1,912		
Cedar Rapids	Veterans Memorial Stadium	Natural	315'	400'	325'	166,413	67	2,484		
Elizabethton	Joe O'Brien Field	Natural	339'	399'	322'	19,427	31	627		
Ft. Myers - GCL Twins	Bill Smith Field - Centuryl ink Sports Complex	Natural	330'	405'	330'					

[#] Elizabethton lost 2-1 in the Appalachian League Semifinals to Johnson City.



BRADSTEIL DIRECTOR, MINOR LEAGUE OPERATIONS

Brad Steil begins his 17th year in the Twins organization, and fifth as Twins Director of Minor League Operations, after spending the previous five seasons as Director of Baseball Operations. Steil's duties include full administration of the minor league department, including the working relationships with the Twins' six affiliates.

He is responsible for player moves at the minor league level and for the development of young talent for the major league club. Steil also handles contract negotiations with minor league players and travels to all the affiliates to evaluate players in the Twins system.

Steil was hired as the Administrative Assistant for Scouting in 2001 and was promoted to Baseball Operations
Assistant in July of 2003. He was named Assistant Director of Baseball Operations in January of 2006 and was
eventually promoted to Director of Baseball Operations in September of 2007.

Steil is a native of Litchfield, MN, and graduated magna cum laude from Concordia College (Moorhead) in 1999. He also attended the St. Thomas Graduate School of Business (1999-2000).

Brad and his wife, Megan, reside in Ham Lake, MN.



DERONJOHNSON SENIOR ADVISOR, SCRUTING

Deron Johnson has been a member of the Twins organization since January of 1994. While working as the Northern California Area Scout, Johnson was promoted to West Coast Supervisor in October of 1998 and September 13, 2007 he was promoted to Director of Scouting for the Twins. In December of 2016, he was promoted to his current role of Senior Advisor of the Scouting department. In this position, Deron scouts the best talent in the domestic and international, amateur markets. In addition, he will assist the Professional Scouting Department by undertaking targeted minor and major league scouting assignments.

Johnson was born and raised in Vallejo, CA, and graduated from St. Many's College in Moraga, CA, with a BA in Liberal Arts in 1991. Prior to joining the Twins, Johnson played three minor league seasons as an outfielder in the Pittsburgh Pirates organization from 1988-1990. He served as the assistant baseball coach and recruiting coordinator for the University of San Francisco from 1992-1993. In addition, Johnson has provided coverage of

minor league and major league teams and has been part of the Twins Advance Scouting team for the postseason over the past seven years.

Deron and his wife, Alecia, have four children, Ashley, Alexis, Deron Jr. and Dominique, and reside in Sacramento, CA.



SEANJOHNSON DIRECTOR, SCOULTING

Johnson, 41, joined the Twins as an area scout in 2002, originally scouting Arizona, New Mexico, Utah, Wyoming and Colorado. In 2007, Sean was promoted to West Coast Supervisor, overseeing the amateur scouts on the west coast for the June First-Year Player Draft. In his new role, Sean will establish the Minnesota Twins Amateur Scouting philosophies. Sean will be responsible for the strategic preparation of the Amateur Draft, and he will be charged with developing the 27-man amateur scouting staff.

Johnson was a catcher at Wichita State University from 1996-98 and received his BA in Exercise Science and Sport Administration in 1999. Following his playing career, he worked as the Director of Baseball Operations at Wichita State from 2001-01.



JOELLEPEL
MINOR LEAGUE FIELD COORDINATOR

Joel Lepel enters his 12th season as the Twins Minor League Field Coordinator. He is responsible for evaluating minor league players and staff, coordinating and participating in on-field instruction, developing organization policies throughout the system and setting up and overseeing the daily workout schedule during spring training, regular season and instructional league.

Lepel spent five seasons (2001-05) as the Twins Midwest Scouting Supervisor. Prior to that, he spent eight years as an area scout, covering North and South Dakota, Nebraska, Iowa, Wisconsin and Minnesota.

A native of Plato, MN, Lepel was signed as an 18th round draft choice by the Montreal Expos out of Mankato State University in 1980. He spent three seasons as a player in the Expos system before coaching at Western Kentucky University and Clemson University from 1983-88. Lepel came to the Twins organization in 1989, managing the Sarasota Twins (Rookie, Gulf Coast League) for two seasons and the Kenosha Twins (Single-A,

Midwest League) in 1991, before becoming an area scout. Joel and his wife, Elynn, reside in Ft. Myers, FL.

2016 MINOR LEAGUE RECAP



ROCHESTER (81-63, Triple-A, International League) — The Red Wings finished third in the International League North Division with a record of 81-63. 30 different players recorded an at-bat for Rochester, and 32 different players threw a pitch for the Red Wings this season. The offense was full of power, as Rochester tied for the league lead in home runs with 129. Outfielder Adam Brett Walker II finished second in the International League in home runs with 27, and the Red Wings had six players finish with double-digit home runs. Left-handed pitcher Jason Wheeler led the team in

wins and innings pitched, and right-handed pitcher Jose Berrios led in ERA and strikeouts. Both players were rewarded for their performances by being named International League All-Stars. Even though he was up and down between Rochester and the Twins, Berrios pitched well enough to finish in the top 10 in strikeouts in the International League, as well as finishing tied for sixth in wins. Fellow teammate and left-handed pitcher Andrew Albers also finished tied for sixth with 10 wins, both finishing behind Wheeler, who tied for the league lead with 11 wins.



CHATTANOOGA (75-65, Double-A, Southern League) — The Lookouts finished the season third in the Southern League North Division with a record of 75-65 and failed to make the playoffs one year after winning the league title. They used a quick and balanced attack at the plate, finishing first in stolen bases (145), second in hits (1206), runs (630) and triples (45), and tied for second in both batting average (.257) and RBI (572) in the Southern League. The pitching staff posted a 3.60 ERA and finished second in the league with five complete games. Individually at the plate, the Lookouts offense was led by outfielder Zack Granite, who led the team in batting average (.295), hits (155), runs (86) and stolen bases (56) on his way to being named team MVP. His numbers were also amongst the top

in the Southern League, finishing first in at-bats (526), hits and stolen bases, and finishing second in the league in runs and third in triples. On the mound, the Lookouts were paced by their starting pitching and back-end of the bullpen. Plenty of top organizational talent pitched for the Lookouts during the 2016 season, as left-handed pitchers Tyler Jay (MLB.com #1 prospect) and Stephen Gonsalves (MLB.com #3 prospect), and right-handed pitcher Kohl Stewart (MLB.com #5 prospect) each made starts for the Lookouts. Right-handed pitcher Aaron Slegers led the team with 10 wins, 145.1 innings pitched and 104 strikeouts in a team-high 25 starts. Right-handed pitcher Trevor Hildenberger led the team in saves with 16 while posting a 0.70 ERA in 38.2 innings. Gonsalves made 13 starts, going 8-1 with a 1.82 ERA in 74.1 innings after being promoted from Single-A Ft. Myers June 22.



FT. MYERS (70-68, High-A, Florida State League) — The Miracle finished in third place in the FSL South in both the first and second half of the season, posting an overall record of 70-68 and failing to reach the postseason for the second straight year. The team found success with the pitching staff, which finished second in the league in ERA (3.20) and runs allowed (496), and fourth in strikeouts (1,035), hits allowed (1,088) and WHIP (1.27). Right-handed pitcher Felix Jorge led the team in wins, going 9-3 with a 1.55 ERA in 14 starts before being promoted to Chattanooga in July. The Miracle hosted the All-Star Game and had nine players named to the All-Star team, including seven

pitchers. Infielder Nick Gordon was the lone Miracle to be named to the Postseason All-Star team after hitting a team-best .291 with three home runs and 52 RBI in 116 games; he finished fifth in the FSL in batting average. Outfielder Edgar Corcino, who was named a Midseason All-Star, was named Player of the Week for the period of May 2-8, and left-handed pitcher Tyler Jay earned Pitcher of the Week honors for the period of May 30-June 5 after striking out a career-high 11 batters in a scoreless start.



CEDAR RAPIDS (78-61, Low-A, Midwest League) — The Kernels finished the regular season 78-61 and qualified for the Postseason for the fourth straight year. The Kernels defeated Wisconsin 2-0 in the West Division Quarterfinals but lost to Clinton 2-1 in the semifinals. On offense, the Kernels ranked near the top of the league in multiple categories. They finished second in hits (1241) and runs (645), and third in RBI (572), total bases (1747), walks (471) and OPS (.695). On the mound, Cedar Rapids posted a 3.18 ERA, good for third best in the league, and also allowed the fewest hits (1035). The offense was paced by infielders Luis Arraez and Zander Wiel. Arraez led the league in

batting average (.347) and was second in hits (165), while his 66 RBI were good for second on the Kernels team. Wiel led the league in RBI (86) and was second in home runs (19), while leading the Kernels with his 75 runs. On the mound, the top hurlers for the Kernels were lefty Lachlan Wells and righty Randy LeBlanc. LeBlanc went 6-2 with a 0.74 ERA in nine starts before being promoted to Ft. Myers on May 31. On June 24, Wells was promoted to Cedar Rapids from Elizabethton and went on to throw 71.1 innings for the Kernels posting a record of 6-4 with a 1.77 ERA.



ELIZABETHTON (36-31, Rookie Advanced, Appalachian League)— The Elizabethton Twins finished 36-31 and in second place in the Appalachian League West Division, 2.5 games behind Johnson City, but earned a Wild Card berth. The E-Twins lost in the semi-final series 2-1 to the eventual league champions, Johnson City, The offense tied for the league lead with 60 home runs, led by infielder Amaurys Minier's 10, which ranked tied for fourth in the league. Infielders Lewin Diaz and Travis Blankenhorn added nine each. Diaz finished among Appy League leaders in multiple offensive categories, including second in extra-base hits (26) and slugging percentage (.575), fourth in total bases

(100), and 10th in batting average (.310). Right-handed pitcher Patrick McGruff recorded a league-best nine saves while posting a 2.77 ERA in 18 relief appearances. Outfielder and 2016 first-round pick Alex Kirilloff won Player of the Week award for the period of July 18-24, and right-handed pitcher Tyler Wells was named the Pitcher of the Week for the week of August 22-28.

GCL TWINS (32-29, Rookie, Gulf Coast League) — The GCL Twins finished second in the GCL South, 0.5 game behind the Red Sox. The Twins offense finished last in batting average (.225) and strikeouts (530) but were a menace on the base paths, stealing a league-high 107 bases. The pitching staff posted the third lowest ERA in the GCL (2.79). Their 22 saves led the GCL, and they finished second in WHIP (1.13) and home runs allowed (11). Left-handed starter Bo Hellquist anchored the pitching staff, winning a team-high five games with a 2.25 ERA. Moises Gomez was the GCL Twins toughest reliever, appearing in 14 games and going 4-0 with a 1.19 ERA. Outfielder Aaron Whitefield led the offensive, collecting a team-high 57 hits while hitting .298 on the season. Whitefield also collected a league-high 31 stolen bases.

DSL TWINS (36-34, Rookie, Dominican Summer League) — The DSL Twins finished fifth in the DSL South with a record of 36-34. The offense hit .256 on the season, 10th in the 42-team league, and stole 100 bases with a .351 slugging, each good for sixth in the DSL. Contrarily, the pitching staff posted a 4.11 ERA, which was eighth worst in the league. A bright spot for the pitching staff was their 545 strikeouts, which was fifth best in the DSL. Offensively, the DSL Twins were led by 19-year-old infielder Edgar Herrera, who hit .317 with a team-high 59 hits, 11 doubles, three triples and 14 RBI and 17-year-old infielder Victor Tademo who hit .311 with 55 hits, a team-high 16 doubles, 22 RBI and 21 stolen bases. The pitching staff was led by 19-year-old rightly Carlos Suniaga, who had a team-best seven wins and 1.01 WHIP with a 2.03 FRA.

TWINS MINOR LEAGUE COORDINATORS

ERIC RASMUSSEN

MINOR LEAGUE PITCHING COORDINATOR



Born March 22, 1952...wife, Linda...sons, twins Derek and Brock, and Michael...resides in Cape Coral, FL...begins 27th season with the Twins and ninth in this position...served as the pitching coach for Ft. Myers for 10 seasons (1999-2008)...prior to that was pitching coach for New Britain (1998), Ft. Myers (1996-97) and GCL Twins (1991-95)...was minor league pitching coach for Cleveland (1988-89)...selected by St. Louis in 32nd round of the 1973 First-Year Player Draft from University of New Orleans where he was First-Team All-American...passed up fourth round selection by Boston in the January 1971 Draft from Indian Hills Community College in Centerville, IA...played three seasons for St. Louis before being traded to San Diego where he played 1978-80...played two seasons in Mexico before being purchased again by St. Louis in 1982...holds major league record by pitching shutouts in first National League game July 21, 1975 and first American League game August 6, 1983.

RICK ECKSTEIN

MINOR LEAGUE HITTING COORDINATOR



Born March 4, 1973...wife, Caroline...returns to the Twins organization after having spent 2000 as the Twins bullpen catcher and 2001 as the Twins minor league strength and conditioning coordinator...spent last two seasons as an assistant coach with the University of Kentucky baseball team under head coach Gary Henderson...was the player information coach, assistant hitting coach and an advanced scout for the Los Angeles Angels in 2014...spent 2009-13 as the hitting coach for the Washington Nationals...was Triple-A assistant coach in Washington organization in 2008 and 2006, and held the same position in the St. Louis organization in 2007...was affiliated with USA Baseball from 2005-2008...served as bullpen coach for the United States during the 2006 World Baseball Classic and bench coach for the bronze-medal winning U.S. Olympic team in the 2008 Beijing Games...was appointed to bullpen catcher for MLB's Japan All-Star Tour in 2002...in the Montreal organization from 2004-05 as Double-A hitting coach in 2004 and extended spring training assistant coach in 2005...University of Georgia assistant coach 2002-03...Seminole Community

College assistant coach in 2000...Oviedo High School (FL) assistant coach from 1998-2000...in 1999 was a bullpen catcher and batting practice pitcher for Tampa Bay's Double-A affiliate...volunteer assistant with University of Florida from 1997-98 under head coach Gary Henderson...graduated from the University of Florida in 1997...ended playing career at UF due to injury in 1996...played three seasons at Seminole Community College from 1992-94... brother of former major league infielder David Eckstein.

SAM PERLOZZO

MINOR LEAGUE INFIELD AND BASERUNNING COORDINATOR



Samuel Benedict Perlozzo...wife, Beth...daughter, Mia (12/13/78), and son, Eric (9/7/84)...resides in Tampa, FL...begins his fourth season as the Twins minor league infield and baserunning coordinator...was third base coach/infield instructor (2001-12) and first base coach/baserunning instructor (2009-10) for the Philadelphia Phillies...was coach for the 2009 and 2010 NL All-Star teams... manager for the Baltimore Orioles from August 4, 2005 to June 18, 2007 with a record of 122-164...was bench coach (2001-05) and third base coach (1996-00) with Baltimore...third base coach for Seattle (1993-95, 2008), Cincinnati (1990-92) and New York Mets (1987-89)...minor league manager in the Mets organization from 1982-86 where he won three titles and never had a losing season...named Carolina League Manager of the Year with Lynchburg in 1983 and Baseball America's Manager of the Year in 1984...has a career minor league managerial record of 364-263 (.581)...1973 graduate of George Washington University with a BS in Physical Education...selected to GW's Sports Hall of Fame in 1986 and to GW's Sports Executive Hall of Fame in 2007.

originally signed by Minnesota on August 15, 1972 as a free agent...called up by the Twins in September 1977 and hit .292 in 10 games...was a five-time fielding champion in nine minor league seasons.

JOSE MARZAN

LATIN AMERICA OPERATIONS COORDINATOR



Born November 5, 1965...wife, Marvilla...sons, Jonah and Sebastian...resides in Ft. Myers, FL...begins 13th year as Latin America operations coordinator after managing Ft. Myers for five years (2000-04)...had a career record of 641-579 (.255) as a minor league manager...managed Single-A Quad City in 1999 and Single-A Ft. Myyere in 1998, leading both teams to the playoffs...has been affiliated with Twins organization for 23 years...managed Rookie Elizabethton 1996-97...coached for Single-A Ft. Myers in 1995 and managed Gulf Coast League Twins 1993-94..began coaching career in 1992 as coach for the GCL Twins...was selected by Minnesota in the 16th round of the 1987 First-Year Player Draft from Florida State University...named best defensive first baseman by California League managers while playing for Visalia in 1989...retired from playing after the 1991 season.

CHAD JACKSON

HEAD MINOR LEAGUE ATHLETIC TRAINER AND REHAB COORDINATOR



Born May 5, 1971...wife, Pauline...daughter, Payten...resides in Cape Coral, FL...begins his 16th season in the Twins organization and fifth as the minor league athletic training and rehab coordinator...spent the previous two seasons as the head trainer for Triple-A Rocchester...prior to his time with the Red Wings spent six seasons with Double-A New Britain, one season with Duab Cities and two seasons with Elizabethton...also served as the head athletic trainer for Navigantes de Magallanes from 2005-08...interned for the Cubs (1996) and the Indians (2001)...earned a BA in Physical Education and Exercise Science with specialization in Athletic Training from John Carroll University (0H) in 1993...earned a Master's of Science in Physical Education with specialization in Athletic Training from Ohio University in 1995.

ERIK BEISER

MINOR LEAGUE STRENGTH AND CONDITIONING COORDINATOR



Born April 4, 1987...wife, Nicole (December 15, 2012)...son, Brody (7/20/15)...resides in Ft. Myers, FL...begins his eighth year with the Twins and fifth as the minor league strength and conditioning coordinator...was the strength and conditioning coach for Rochester in 2012, Ft. Myers in 2011 and Elizabethton in 2010...prior to joining the Twins he was the strength and conditioning coach for the GCL Cardinals in 2009...worked with MLB International in 2011 as a strength and conditioning coordinator for France...earned his Master's of Science in Kinesiology with a concentration in Sports Performance from Louisiana Tech University in 2011...earned his Bachelor's Degree in Exercise Science and Health Promotion from Florida Atlantic University in 2009.



TRIPLE-A ROCHESTER

ROCHESTER RED WINGS

International League - Triple-A (15th year)
Red Wings 2016 Record: 81-63 (3rd in North)

One Morrie Silver Way Rochester, New York 14608 (585) 454-1001 FAX: (585) 454-1056

President/CEO	Naomi Silver
General Manager	Dan Mason
Media Relations	
Stadium	Frontier Field

Capacity	10,840
Manager	Mike Quade
Pitching Coach	Stu Cliburn
Hitting Coach	
Trainer	
Strength and Conditioning Coach	Tyler Burks



MIKEQUADE MANAGER

Gregory Mike Quade (KWAH-dee)... born March 12, 1957 in Evanston, IL...resides in Bradenton, FL... entering his third season as manager at Triple-A...Quade speat 2014 as a roving outfield and baserunning instructor for the New

York Yankees...prior to that, he served as Chicago Cubs manager from 2010-11 where he posted a record of 95-104 (.472)...won his first game as a major league manager on August 23, 2010 at Washington, a 9-3 victory...was a Cubs coach from 2007-10, Triple-A lowa (Cubs) manager from 2003-07, Oakland Athletics first base coach from 2000-02 and a minor league manager at various levels from 1985-99...he has a career minor league managerial record of 1.365-1.290 (.514) in 19 seasons...his 1.365 minor league wins is 12th among active managers heading into 2017...is a two-time Manager of the Year award winner (1991 for Double-A Harrisburg and 1993 for Triple-A Ottawa)...in 1999 led the Triple-A Vancouver Canadians to the Pacific Coast League championship and the Triple-A World Series championship...won the Midwest League title as West Michigan's (A's) manager in 1996...won his 1.000th game as a minor league manager on April 18, 2004 with the lowa Cubs in New Orleans...drafted by Pittsburgh in the 22nd round

REGORD AS MANAGER									
Year	Club	League	W	- 1	Pct.	Finish (Div./Overall)			
1985	Macon	South Atlantic	56	82	.406	4th/5th			
1986	Macon	South Atlantic	54	84	.391	4th/5th			
1989	Rockford	Midwest	74	59	.556	3rd/1st			
1990	Rockford	Midwest	56	80	.412	4th/7th			
1991	Harrisburg	Eastern	87	53	.621	1st			
1992	Harrisburg	Eastern	78	59	.569	3rd			
1993	Ottawa	International	73	69	.514	2nd			
1994	Scranton	International	62	80	.437	5th			
1995	Scranton	International	70	72	.493	4th			
1996	West Michigan	Midwest	77	61	.558	1st/1st			
1997	Huntsville	Southern	77	62	.554	5th/1st			
1998	Edmonton	Pacific Coast	76	67	.531	3rd			
1999	Vancouver	Pacific Coast	84	58	.592	1st			
2003	lowa	Pacific Coast	70	72	.493	3rd			
2004	lowa	Pacific Coast	79	64	.552	1st			
2005	lowa	Pacific Coast	64	75	.460	4th			
2006	lowa	Pacific Coast	70	63	.528	T-1st			
2010	CHICAGO	NATIONAL	24	13	.649	5TH			
2011	CHICAGO	NATIONAL	71	91	.438	5TH			
2015	Rochester	International	77	67	.535	2nd			
2016	Rochester	International	81	63	.563	3rd			
Minor	League Totals		1365	1290	.514	34.			
Major	League Totals	372	95	104	.477	The same of the same			

DECODO AS MANAGED

of the 1979 First-Year Player Draft...played college baseball for the University of New Orleans...spent five seasons in Pittsburgh's minor league system and ended his playing career in 1982...had a career .264 average with 45 doubles, 12 triples, five home runs and 128 RBI in 424 minor league games.



CHADALLEN HITTING COACH

Born February 6, 1975...resides in Dallas, TX...begins his fifth season coaching at the professional level and second as hitting coach for Triple-A Rochester...spent the previous three seasons as the Twins Double-A hitting coach...played seven years in the major leagues, including three with the Twins from 1999-2001...had a career

average of .269 with 14 home runs, 44 doubles, 84 RBI in 267 career major league games with Minnesota, Cleveland (2002), Florida (2003) and Texas (2004-05). .was originally selected by the Twins in the fourth round of the 1996 First-Year Player Draft out of Texas A&M University...returned to New Britain in 2013 where he debuted as a player in 1997...played 11 seasons in the minors, batting .307 with 219 doubles, 79 home runs and 559 RBI in 896 career games from 1996-2007.



STUCLIBURN PITCHING COACH

Born December 19, 1956...wife, Cyndi... resides in Ft. Myers, FL...returns to Rochester for the second consecutive season as the pitching coach where he also spent 2006-08...spent 14 seasons as pitching coach at the Twins Double-A affiliate, 1999-2005 and 2009-15...2017 marks his 26th season in the Twins organization...was pitching coach for

Single-A Ft. Myers in 1998 and was pitching coach for Wilmington of the Maryland Fall League in 1998...pitching coach for Single-A Ft. Wayne 1994-97...pitching coach for Scottsdale in 1996 Arizona Fall League...pitching coach for Rookie Elizabethton in 1993...pitching coach for California's Single-A affiliate Palm Springs 1991-92...selected by Pittsburgh in fourth round of the 1977 First-Year Player Draft from Delta State University (MS)... signed as free agent by California in 1982...was 9-3 with a 2.09 ERA and six saves in 1985...was the Angels Rookie of the Year by Baseball Writers Association of Southern California and finished fifth in American League Rookie of the Year voting that same season.

		02420000	50		UCH.		K FI	TAL .	TIME	e Hice	ar area		00000		20410	100 P-004	
LAYER	AVG	G	AB	R	H	2B		HR	RBI	SF SH		BB	<u>SO</u>	SB	CS	E	0
Beresford, James	.269	122	465 253		125	14 13				3 4	1	43	47	<u>2</u>		4	
Britton, Buck	194	73 49	190	27 41	58	13	<u>1</u> .	3	25	2 0	<u>0</u> 3		58	<u>U</u>	1		
Buxton, Byron	.303	15	49	5	12		3	44		0 1	<u>)</u>	14 4	4				
Centeno, Juan nglish, Tanner	.245	15	17		5		U	1			1	4	4 5		0	4	
inglish, familier	294	82		22		12	2	11	0		<u>U</u> .	26	5.0	4		0	
ield, Tommy	233		281	33	00	13			42	4	7	40	59		4	0	
Garver, Mitch	.250	22	76	0	20			<u>1</u>	0		0	/	21			1	
Grossman, Robbie	230	1	4		1						0		<u>†</u> .	<u>†</u>			
licks, John	.242	9	110	10	0		6	<u>†</u>	1		0						
lepler, Max Mastroianni, Darin	282	30	110	16	31	4	6	<u>†</u>	. 19	2 0	0	lb	14	<u>†</u>	<u>†</u>		
lastrolanni, Darin	.256	51	180		46	b		<u>U</u>	. 15		4.	18	39	8	3		
Meneses, Heiker	.103	23	58	/	6		<u>1</u>		4	j	0	8	24		0	3	
Aurphy, David	.194	10	36	3	/		0	<u>†</u>	3		0	3	9	0	0		
Aurphy, John Ryan	.236	83	263	24	62	14	0	3	39	. 6 0	0	21	51	0	0	2	
Olson, Brian	.000	1	3	0	0	0	0	0	0	0 0	0	0	0	0	0	0	(
Palka, Daniel	.232	54	203	31	47	12	0	13	. 25	.10	1.	18	86	2	1	2	
ark, Byung Ho	.224	31	116	18	26	5	0	. 10	19	0 0	6	6	32	0	0	1	
Paulino, Carlos	.232	34	99	10	23	5	0	0	11	.2 . 1	0	12	22	0	0	0	
louffe, Trevor		5	19	4	6	2	0	1	2	0 0	0	1	5	0	0	0	
Polanco, Jorge	.276	75	293	. 32	81	14	6	9	39	4 0	1	. 27	51	5	. 4	8	
Reginatto, Leonardo	.241	23	79	2	19	3		0	9	1 1	0	3	19	0	0	2	
Rodriguez, Reynaldo	.220	50	173	21	38	7	0	4	12	0 0	0	21	45	3	. 0	5	
Rosario, Eddie	.319	41	160	26	51	14	0	. 7	25	2 0	0	7	25	5	3	. 1	
ano, Miguel	.160	8	25	3	4	1	0	2	2	0 0	0	5	10	0	0	1	
antana, Danny	.364	3	11	3	4	0	0	0	0	0 0	0	0	2	1	0	0	
chafer, Logan	264	64	216	29	57	7	1	4	19	0 3	3	22	35	5	2	2	3
ovar, Wilfredo	.249	125	450	49	112	24	4	1	35	4 5	3	32	59	29	9	17	
argas, Kennys	.233	96	330	41	77	16	1	15	58	4 0	2	66	89	1	0	2	1
Valker, Adam		96 132	478	61	116	22		27	75	7 0	2	44	202	7	4	5	
Vickens, Stephen	.200	30	80	11	16	2	0	3	5	0 1	0	10	23	3	1	5	
TEAM TOTAL	.248	144	4750	589	1178	220		129	557	46 21	32	452	1120	85	32	80	
LAIII IUIAL	.240	177	7700	000	1170	220	7.0	123	001	70 21	02	702	1120	00	32	- 00	
PITCHER	W L	ERA	G	GS	CG SH	SV	IF.	1	100	R ER	HR	HB	BB	SC	WP	BK	E
lbers, Andrew	10 6		- 21	21	2 0	0	124.1	150) 5		10	4	30	84		0	.:
Baxendale, D.J.	2 1	1.29	23	0	0 0	0	35.0	28	3	9 5 2 11	1	1	8 5	40) 2	0	.2
Bencomo, Omar	3 1	3.49	5	4	0 0	- 0	28.1	3	1 1	2 11	2	0	5	23	1	0	
Parriag Igna	10 5	2.51	5 17	4 17	1 (0	111.1	74	4 3	9 31	8	3	36	125	3	0	
Boshers, Buddy	1 1	1 04	22	0	0 0	2	26.0	1	3	8 3	1	0	- 11	29	2	0	
Bernos, Juse Borshers, Buddy Burnett, Sean Busenitz, Alan Chargois, J.T. Darnell, Logan	0 3	2.15 3.52	29	0	0 0	3	29.1 7.2	20)	9 7	1	0	7	18	3 4	0	
Rusenitz Alan	2 0	3.52	6	0	0 0	1	7.7		3	3 3	0	0	4		0	0	
hargois IT	2 1	1.29	28	0	0 0	9	35.0	2	7	7 5	1		8	Δ1	6	0	1
Jarnell, Logan	8 8	3.53	18	18	2 2	0	109.2		5 4	7 43	7		36	53		0	
Jean, Pat	5 7	5.56	16	16	1 (0	87.1			8 54	10		19	40		0	
Juffey, Tyler		2.93	5	5	1 7	0	30.2	2				<u>.</u>	19 12	25		0	
heon Kulo	1 0	1.50		·····j	0 0		6.0		;·······.	2 1	4		14	4	0	0	
iibson, Kyle Graham, J.R.	1	10.80	8	<u>†</u>	0 0		8.1		1 1	0 10	0		3	4		1	4
Graham, J.R. Greenwood, Nick	0 2	2.84	16	11	0 0		79.1				<u>†</u> .			41	2	0	
Inchist Devid	6 3	4.50		11	0 0	1)		5		17			0	
lurlbut, David	U 2	3.52	5	5	0 0	0	26.0)			0	U.	3	14	<u>Q</u>	0	
intzler, Brandon	4 1	3.52	10				15.1		2	6 6	0		3		5	0	
ight, Pat		2.57 6.23	6	0	0 0		7.0)	4 2	0		2	(·	0	
Aartinez, David	1 3	6.23	19	6	0 0	0	52.0		3	/ 36	8		13	4]	3	0	
lay, Trevor	0 1	2.45	4	0	0 (3.2			11	0	1	1	(1	0	(
lejia, Adalberto	2 2	3.76	4	4	0 0	0	26.1			1 11	3	1	3	25	0	0	
Never. Alex	10000	1.04	3	2	0 0	1	17.1			2 2	0	0	4	19		0	
lilone. Tommy	4 0	1.66	7	7	0 0	0	48.2	4		1 9	4	1	4	41	1	0	
lujica, Edward	0 0	1.35	6	0	0 0	3	6.2	(ĵ	1 1	0	0	2	8	0	0	
'Rourke, Ryan	1 1	1.93	33	0	0 0	1	28.0		ô	9 6	1	1	6	29 27	0	1	.2
Ramirez, Neil	0 0		16	0	0 0		20.1	14		7 7	2	1	7			0	
leed, Jake		1.69	9 7 20	0	0 0	0	10.2		3	2 2	0	1	2	8	1	0	
Rogers, Taylor	0 1	4.50	7	2	0 0		18.0			5 9	1	0	6	15	0	0	7
Runzler, Dan	1 2	5.82	20	0	0 0		21.2				n	2	16	18		0	
an Mil, Loek	0 1	23.63	5	·····j···	0 0		5.1						6	4		0	
	1 1	2.54	36	0	0 0		46.0					3	13	33		0	
Valden Marcus		4.04					145.1	13						113		0	
Valden, Marcus	11 6	3 53	24	74													
Valden, Marcus Vheeler, Jason	11 6	3.53	24	24		0				2 20	13	3	37 24			0	
lalden, Marcus	11 6 2 1 81 63	3.62	39 144	0	0 C 8 14	- 11	49.2 1266.1	42	2 2	2 20	2	29	24 349	50 1010) 6	0	

TWINS 2016 MINOR LEAGUE ALL-STARS

Rochester, International League (AAA)

Jose Berrios Jorge Polanco Jason Wheeler

Chattanooga, Southern League (AA)

DJ Baxendale Mitch Garver Zack Granite Travis Harrison Trevor Hildenberger Daniel Palka

Fort Myers, Florida State League (A)

Edgar Corcino Raul Fernandez Stephen Gonsalves Nick Gordon Tyler Jay Felix Jorge Yorman Landa Todd Van Steensel Kohl Stewart Trey Vavra

Cedar Rapids, Midwest League (A)

Sam Clay A.J. Murray Luis Arraez LaMonte Wade

Elizabethton, Appalachian League (R)

Lewin Diaz Alex Kirilloff Patrick McGuff

Twins, Gulf Coast League (R)

Aaron Whitefield

Twins, Dominican Summer League (R) None



DOUBLE-A CHATTANOOGA

CHATTANOOGA LOOKOUTS

Southern League - Double-A (3rd year) Lookouts 2016 Record: 75-65 (3rd in North) 201 Power Alley Chattanooga, TN 37402 (423) 267-4849 FAX: (423) 267-4258

 President
 Rich Mozingo

 Media Relations
 Dan Kopf

 Stadium
 AT&T Field

 Capacity
 6,362

Manager	Jake Mauer
Pitching Coach	
Hitting Coach	
Trainer	Chris Johnson
Strength and Conditioning Coach	Ryan Grose



JAKEMAUER MANAGER

Named manager 12/10/12...born December 20, 1978...wife, Rachel... daughter, Lauren Joann, and sons, Jake William and Andrew Joseph...resides in Shoreview, MN...begins his first season as manager of Double-A Chattanooga... spent previous four seasons as manager of Cedar Rapids...2017 marks his 10th

season as a manager in the organization...led Single-A Cedar Rapids to the Midwest League championship in 2015, losing in the fifth and decisive game 3-2...managed Ft. Myers from 2010-12 and the GCL Twins from 2008-09...led the GCL Twins to a wild card victory in 2008 and won the South Division in 2009...was a coach for the GCL Twins from 2006-07...was a 23rd round draft pick by the Twins in the 2001 First-Year Player Draft...played five seasons in Twins minor league system...attended the University of St. Thomas in St. Paul, MN...brother of Twins first baseman Joe Mauer...brother Bill signed with the Twins as a free agent in 2003 and played parts of three seasons in the Twins minor league system.

Year	Club	League	W	L	Pct.	Finish (Div/Overall)
2008	GCL Twins	Gulf Coast	35	21	.625	2nd/won wild card
2009	GCL Twins	Gulf Coast	34	21	.618	1st in division
2010	Ft. Myers	Florida State	64	75	.464	4th/9th
2011	Ft. Myers	Florida State	63	76	.453	5th/10th
2012	Ft. Myers	Florida State	60	75	.444	4th/9th
2013	Cedar Rapids	Midwest	88	50	.638	1st/1st
2014	Cedar Rapids	Midwest	73	67	.521	2nd/4th
2015	Cedar Rapids	Midwest	77	63	.550	3rd/4th
2016	Cedar Rapids	Midwest	70	68	.507	2nd/3rd
Minor	l parius Totals	STATE OF THE PARTY OF	504	441	533	

RECORD AS MANAGER

POSTSEASON PLAY

Year	Club	League	W	L	Pct.	Finish
2008	GCL Twins	Gulf Coast	. 0	1	.000	Lost in semi's to Nationals
2009	GCL Twins	Gulf Coast	0	1	.000	Lost in semi's to Nationals
2013	Cedar Rapids	Midwest	0	2	.000	Lost in semi's to Quad Cities
2014	Cedar Rapids	Midwest	2	3	.400	Lost in semi's to Kane County
2015	Cedar Rapids	Midwest	6	3	.500	Lost in finals to West Mich.
2016	Cedar Rapids	Midwest	3	2	.600	Lost in semi's to Clinton
Postse	ason Totals	10.200010	- 11	12	.478	



JAVIER VALENTIN HITTING COACH

Born September 19, 1975 in Manati, PR... resides in Manati, PR... is the younger brother of former major league infielder Jose Valentin...begins third season as coach in the Twins organization, and first as hitting coach for Double-AChattanooga... served as hitting coach for GCL Twins from 2015-16...drafted by the Twins in the third

round of 1993 First-Year Player Draft from Manati, Puerto Rico...played 17 seasons of professional baseball and 10 in the majors, including four with the Twins from 1997-2002, one with Tampa Bay in 2003 and five with Cincinnati from 2004-09.



IVANARTEAGA PITCHING COACH

Born June 20, 1972...wife, Angelica del Valle Guevara Diaz...sons, Ivan and Alexander, and daughter, Ashley...resides in Valencia, VZ... begins his second season as pitching coach for the Lookouts...spent 2015 as pitching coach for Ft. Myers, 2014 at Cedar Rapids and 2013 as the Miracle pitching coach... prior to that spent seven seasons as pitching

coach at various levels for the Twins...was pitching coordinator at the Twins Venezuelan Academy and for the VSL Twins from 2001-05...was pitching coach for the Twins minor league team in the Dominican Summer League in 2004...pitched for Mets organization from 1997-98...pitched for Rockies organization from 1994-96...pitched for Expos organization from 1989-93... originally signed by Montreal as an undrafted free agent May 11, 1989.

TWINS SCOUTING & MINOR LEAGUE DIRECTORS

	I MIND DEPOSITION OF LITT	ION CEVOOR DIVERIONS				
Scouting	Directors	Minor League Directors				
Sean Johnson	2017-present	Brad Steil	2013-present			
Deron Johnson	2008-2016	Jim Rantz	1986-2012			
Mike Radcliff	1994-2007	George Brophy	1970-85			
Larry Corrigan	1992-93	Sherry Robertson	1961-69			
Terry Ryan	1986-91					
George Brophy	1970-85					
Sherry Robertson	1961-69					

2016 CHATTANOOGA FINAL STATISTICS											5							
PLAYER	AVG	G	AB	R	Н	21	3 3B	HR	RBI	SF	SH	НВ	BB	SO	SB	CS	E	ОВ
Garver, Mitch	.257	95	358	44	92	25	5 0	11	66	5	0	1	43	86	. 1	3	5	.33
Goodrum, Niko	.275	49	182	25	50	10) 2	6	28	- 1	0	2	22	52	8	2	9	.35
Granite, Zack	.295	127	526	86	155	18	3 8	4	52	5	8	3	42	43	56	14	1	.34
Harrison, Travis	.230	120	434	62	100	22		7	52	3	0	11	61	126	15	11	2	.33
Hicks, D.J.	.264	111	420	47	111	2	7 0	6	59	2	0	3	52	109	2	0	3	.34
Maloney, Joe	.241	39	145	12	35	1		1	16	0	0	3	14	51	1	1	0	.32
Meneses, Heiker	.313	4	16	3	5	±			3	0	0	0	1	2		T	2	.35
Michael, Levi	.215	96	316		68		1 7	9	27	0	0	12	23	83				.29
				41		12				1	0	14				ΔΔ		.34
Palka, Daniel	.270	79	300	42	81			41	65	6			38	100	/	4	4	
Paulino, Carlos	.200	3	10	1	2	(0	0	<u>0</u>	<u>V</u>		I	3		0	1	33
Reginatto, Leonardo	.270	109	404	44	109	17	· · · · · · · · · · · · · · · · · · ·	2	37	b	5	/	31	66	9	3	IJ.	32
Rodriguez, Jairo	.136	13	44	40	. 6			0	4	0	2	0	0	10	0	0	l	.13
Turner, Stuart	.239	97	322		77	22		6	41	5	1	7	35	72	5	3	. 4	.32
/ielma, Engelb	.271	90	314	47	85	7	7 4	0	21	3	13	3	34	62	10	8	15	.34
Valker, Ryan	.274	83	296	49	81	10) 4	2	30	3	3	4	32	63	13	5	5	.34
White, T.J.	.218	58	197	29	43	(6 4	0	22	2	0	6	16	48	9	0	10	.29
Wilkerson, Shannon	.241	59	199	26	48	10) 1	2	20	1	4	2	14	28	1	3	2	.29
Witt, Tanner	.194	9	31	4	6		0	0	2	0	1	1	1	6	2	0	0	.24
TEAM TOTAL	.257	140	4697	630	1206	211			572	44	43	68	473	1045	145	60	87	.33
	20000	188	l dose	100	-900	100	1.000	19511	1488	, Oli		1000		1011		-33		
PITCHER	WI			GS	CG SH		IP 14.0	1/		R	ER	HR	HB	BB	\$0		BK	BA
ard, Luke	0 0		9	0	0 0	0	14.2	16		8	8	<u>l</u>	<u>I</u>	8	12		I	.28
Baxendale, D.J.	6 7			14	1 0	0	81.0	82	<u></u>	32	31	5	2	16	59		0	.27
Bencomo, Omar	4 6	3.86		/	0 0		56.0	60		32	24		3	18	41		0	.27
Burdi, Nick	1 (3 5	0	0 0	0	3.0 7.2			3	3	0	0	<u>l</u>	1 5		0	.30
Busenitz, Alan	0 0		5	0	0 0		7.2		}	3	3	0	2	1		0	0	.31
Chargois, J.T.	0 0	1.54	11	0	0 0	7	11.2	8	3	3	2	1	0	5	14	0	0	.19
ades, Ryan	6 5	4.61 3.55	26	19	0 0	0	113.1	112	2	63	58	4	5	44	91 29	7	0	.26
ernandez, Raul		3.55	26	0	0 0	6	38.0	35	5	15	15	2	2	15	29	5	0	.25
Gonsalves, Stephen	8 1	1.82	13	13	1 0	0	74.1	43	3	17	15	1	4	37	89	5	0	.17
Greenwood, Nick	3 1	4.09		5	0 0	0	33.0	37	7	15	15	4	0	2	16	0	0	.28
lildenberger, Trevor	2 3	0.70	5 32	0	0 0		38.2	21		4	3	2	1	2 6	45		0	.15
lurlbut, David	7 7	3.51	23	23	1 0		136.0	21 161	·····	68	53	11	5	26	90			.29
ay, Tyler	0 0		5		0 0		14.0	13		10	9	2	0	5	9		0	.24
ones, Zack	2 2	2.53	21	0	0 0	2	32.0	22	······	9	9	1		5 15	46	2	0	.19
orge, Felix	3 5	4.12	11	11	1 0		74.1	83	5	34	34			12	32			29
								0	2			0	1	4			0	.16
eBlanc, Randy	1 0	0.00		1			10.0	12	<u></u>	9	0			3	9			
ee, Brett	0 0	8.59	6	0			7.1	14	<u></u>	9	/	0	0	3	/	<u>1</u> 5	1	36
Aelotakis, Mason	1 2	2.97	36	0	0 0		33.1	36		12	11	3		12	42			.27
eterson, Brandon	1 2	4.15	16	0	0 0		26.0	20)	12	12	l	l	15	31	3		.21
leed, Jake	3 3			0	0 0		60.0	51		29	26	2	6	22	64			.23
losario, Randy	0 1	10.50		0	0 0		6.0	()	7	7	1	0	5	10		0	.25
legers, Aaron	10 7	3.41	25	25	0 0		145.1	137	7	61	55	11	12	46	104	5		.25
tewart, Kohl	9 6	3.03	16	16	1 0		92.0	91	677	40	31	4	6	44	47	6		.26
trong, Mike	0 3	8.66	16	0	0 0		17.2	22)	17	17	1	1	13	10		0	.31
an Steensel, Todd	1 0			0	0 0		8.0			2	2	1	0			1	0	.20
Valden, Marcus	0 0		5	0	0 0		10.1	6	}	2	2	0	1	3	7 7	0		.09
Vestphal, Luke	1 0		18	0	0 0		30.0	35		21	18	3	1	23	37	3	0	.29
	1 1	1.88	10				24.0	20	······	0			1	3	22		0	.22
/heeler, Jason	1 1		22	4	0 0	0		30		9 17	5	0	1	26	27	2		.23
Villiams, Corey	2 0	4.14		0	0 0		37.0			1/	/	6	4	26			0	23
Vimmers, Alex EAM TOTAL	0 1 75 65	6.43	6	0	0 0 5 11	<u>0</u>	7.0 1241.2	10 1190		5 59	5 496	78	62	433	1009			.34 .25
		3.60	140	140														

TRIPLE-A	DOUBLE-A	CLASS-A ADVANCED	CLASS-A	ROOKIE ADVANCED	ROOKIE
Rochester, 2003- Edmonton, 2001-02 Salt Lake, 1994-00 Portland, 1987-93 Toledo, 1978-86 Tacoma, 1972-77 Portland, 1971 Evanswille, 1970 Denver, 1965-69 Atlanta, 1964 Dallas-FW, 1962-63 Syracuse, 1961	Chattanooga, 2015- New Britain, 1995-2014 Nashville, 1992-94 Orlando, 1973-91 Charlotte, 1962-72 Nashville, 1961	Ft. Myers, 1991- Visalia, 1977-90 Reno, 1975-76 Lynchburg, 1970-74 Red Springs, 1969 Wilson, 1962-68 Charlotte, 1961	Cedar Rapids, 2013- Beloit, 2005-12 Quad Cities, 1999-04 Ft. Wayne, 1993-98 Kenosha, 1984-98 Wis. Rapids, 1972-83 Ft. Lauderdale, 1973 Charlotte, 1972 Orlando, 1972 St. Cloud, 1965-71 Wis. Rapids, 1964-70 Auburn, 1967-70 Orlando, 1963-70 Thomasville, 1965-66 BisMan, 1962-64 Erie, 1961-63 Ft. Walton, 1961-62 Wilson, 1961	Elizabethton, 1974- Geneva, 1973 Sarasota, 1964-72 Wytheville, 1961-63	GCL (Ft.M.), 1990- Sarasota, 1989 Bradenton, 1965 Melbourne, 1964



SINGLE-A FT. MYERS

FT. MYERS MIRACLE

Florida State League - Single-A (26th year)
Miracle 2016 Record: 70-68 (3rd in South)

14400 Six Mile Cypress Parkway Ft. Myers, FL 33912 (239) 768-4210 FAX: (239) 768-4211

 Chief Operation Officer
 Ben Hemmen

 General Manager
 Andrew Seymour

 Media Relations
 Brice Zimmerman

 Stadium
 Hammond Stadium

 Capacity
 8,730

Manager	Doug Mientkiewicz
Pitching Coach	Henry Bonilla
Hitting Coach	
Trainer	



DOUGMIENTKIEWICZ Manager

Born June 19, 1975...wife, Jodi...son, Steele...resides in Islamorada, FL... returns to Ft. Myers as manager after managing the Miracle from 2013-14... spent 2015-16 as manager at Double-A Chattanooga...took his team to their respective league championship in both 2014 with Single-A Ft. Myers and 2015

		ILLOUILD AC	, ,,,,,,,,,,,,,,,,,,,,,,,,,,,,,,,,,,,,,			
Year	Club	League	W	-L	Pct.	Finish (Div/Overall)
2013	Ft. Myers	Florida State	79	56	.585	1st/1st
2014	Ft. Myers	Florida State	82	57	.590	1st/1st
2015	Chattanooga	Southern	76	61	.555	1st/3rd
2016	Chattanooga	Southern	75	65	.536	3rd/4th
Minor	League Totals		312	239	.566	

RECORD AS MANAGER

POSTSEASON PLAY

with Double-A Chattanooga...led the Lookouts to the Southern League Championship, defeating Biloxi in the decisive fifth game to take the 3-2 series in 2015...in his first season in the Twins organization, led the Miracle to a first place finish...in his second season led the Miracle to a first place finish, best record in the Florida State League and a

W L Pct. Finish Club League 2013 Ft. Myers Florida State .000 Lost in semi's to Charlotte ...833 2014 Ft. Myers Florida State Beat Daytona 3-1 in finals .500 Beat Biloxi 3-2 in finals 2015 Chattanooga Southern **Postseason Totals**

Florida State League championship, the first in the franchise's 22 years...made his coaching debut in 2012 in the Dodgers organization as the hitting coach for Rookie Ogden...played parts of 12 major league seasons with Minnesota (1998-2004), Boston (2004), the Mets (2005), Kansas City (2006), the Yankees (2007), Pittsburgh (2008) and the Dodgers (2009)...won a gold medal with Team USA at the 2000 Olympic Games in Sydney...is one of only five American major league players to win a World Series and Olympic gold medal...was originally selected by Minnesota in the fifth round of the 1995 First-Year Player Draft out of Florida State University...was elected to the FSU Athletics Hall of Fame in 2005.



STEVESINGLETON HITTING COACH

Born September 12, 1985 in San Francisco, CA...begins his first season as a coach with Single-AFt. Myers...spent 2016 as the hitting coach for the GCL Twins...played parts of six season in the minor leagues in the Twins and Phillies systems...combined to hit .281 (673-for-2397) with 156 doubles, 27 triples, 38 home runs and 262 RBI in 654 minor

league games...was a 2008 Midwest League All-Star, 2009 Florida State League All-Star and 2010 MILB.com organizational All-Star..attended the University of San Diego...originally drafted by the Twins in the 11th round of the 2006 First-Year Player Draft.



HENRY BONILLA

Born August 16, 1978 in San Salvador, El Salvador...wife, Leslie...son, Daylen...resides in Greensboro, NC...begins his sixth seasonas a coach at the professional level and second with Ft. Myers...spent 2015 as pitching coach with Cedar Rapids and the previous two in the same position with Rookie Elizabethton... spent 2012 as a pitching coach for the GCL

Twins...pitched in 10 minor league seasons, including seven with Minnesota (2000-06), two with the Los Angeles Angels (2007-08) and one with the Los Angeles Dodgers (2009)...went 41-50, 4.23 ERA (676.1 IP, 318 ER) with 415 strikeouts and 209 walks during his time in the Twins organization...played in the Midwest League All-Star Game in 2001 for Quad Cities and later named to Midwest League Postseason All-Star team...selected in the eighth round of the 2000 First-Year Player Draft by Minnesota...1996 graduate of Galena (NV) High School...attended Lassen (CA) CC and Tulane (LA) University.

MINOR LEAGUE TRAINERS

Head Minor League Trainer/Rehab Coordinator ... Chad Jackson Rochester Red Wings. Larry Bennese Chattanooga Lookouts ... Chris Johnson Ft. Myers Miracle ... Alan Rail

 Cedar Rapids Kernels
 Stephen Taylor

 Elizabethton Twins
 Davey La Croix

 GCL Twins
 Axel Lopez

			G	<u>016</u>	I I. I'	YER	3 L IIV	AL	STAT	<u>ISTIC</u>	J		1104.0.00				0.12
LAYER	AVG	G	AB	R	H	2B	3B	HR	RBI	SF S		BB	SO	SB	CS	E	0
hristensen, Chad	.190 .266	42 74	116	13	22 71	13	1 5	6	7	0	4 2		34 51 27 47	6 6 3	3	1	3
orcino, Edgar	.266	/4	267	41	/1	13	5	b	32	0	0 1		51	b	<u>l</u>	4	3
iemer, Austin	.16/	30	84 119	10	14	2	0	ļ	4	ļ	1 4	1 20	21		3	0	2
nglish, Tanner	.167 .235 .364	30 33 3	119	24	14 28 4	3	4	4	10	<u>l</u>	į <u>į</u>	20	4/	10	0	I	.2
scobar, Eduardo	.364	3	11	1	4	<u>İ</u>	<u>l</u>	0	0		00	<u>1</u>	<u>l</u>	0	0	0	4
arcia, Kevin	.250 .280 .291 .200 .203 .259 .263	16	44	4	11	3	0	0	8		0 3	3	9	0			3
oodrum, Niko	.280	6 116	25 461	5	134	4	0	<u>†</u>	52	0	00	1	/	19		1	.3
ordon, Nick	.291	116	461	56		23	b	3	52	0	1 8	Z3	87	19	13	26	5
artong, Brad parra, Christian ihle, Daniel	.200	23 21 41	55 79 108	/	11 16 28	<u>†</u> .			0 9 16	0	J 5	4	12 12 32	I	0		.3
hlo Doniel	.203	<u>Z1</u>	100	9 20	10				16		2 5	11	12	<u>U</u> .	0	·····- †	2
nie, Daniei	.209		100	30	69	17	<u>1</u>	<u>Ł</u>	35	1	Z 3	20	91		4	····· †	
aloney, Joe artinez, Luis iller, Sean	.203	7.5	262	30	09	1/	4			4		20	91	0	4	T	3
altillez, Luis	106	18	9	4	4	9	0				1 1		1			0	.2
iller, Sean	.100		175	20	11		0		5 16 16 21 3		11	1	14	j.		4	2
urphy, Max	.257 .209 .197	49	175 187 229	20	45 39 45 8	8			10		U Z	8	34 42 51	4	I	<u>1</u>	.2
urray, A.J.	.209		10/	24 20	39	10 8		4	10	2	1 2	16	42	I			2
avarreto, Brian	.197	12		20	45	0	0		41	2	1 0	11	31			9	2
son, Brian	.250 .219 .242	49 55 72 15 92	32 338 198	2 33 21	74	2 14	0	0	36	<u>†</u>	ī Ā	5	9 86	U.	I	10	.3
nul, Chris	.219	92	338	33	74		3	2	36 16		25	22 31	86	4	0	10	2
erez, Alex	100	69	138	41	48	6	0			0	9 0		41	3		5	5
ouffe, Trevor	.125		105	U	I	0	0	<u>V</u>	0	<u>, </u>	0 0	0	2	Ų	<u>U</u>	0	1
eal, Alex odriguez, Reynaldo	.249	51 4	185	T.	46	/	V	5	23	<u> </u>	,I	10	39 4			2	2
Juliguez, Reyllaluo	.300	3	13	ک	4		0		4	0	00	3	4			0	4
intana, Danny	.200	3	10	4	<u>Z</u>			I	<u>i</u>	<u>V</u>	0 1	0		I		I	4
ntana, Danny vim, Alex vra, Trey	.200 .204 .230 .200 .318 .209	28 125	108 430	38	4 2 22 99	5			8		U 1	38	2 12 83	<u>V</u>		5	.2
vra, irey	.230	125	430	38	99	1/	0	8	40		11/	38	83	b	4	ŏ	5
elma, Engelb	.200	8	25 110	5 17	5 35 42	0	0	0	0	0	0 0	5 10	8	<u>4</u> .		5	3
ide, LaMonte	.318	32 55	. 110	1/	35	8		4	24 19	3	0 4	10	1/	<u>.</u>	I		3
ade, Logan	.209	55	201	14	42	b	4	<u>l</u>		Z	įį	10	48	4	3	8	2
alker, Ryan	.262	24	. 84	10	22	0	2	0	4	Ü	0 0	10	20	ļ.	l	3	3
alker, Ryan hite, T.J. itt, Tanner	.262 .274 .246	24 59 68	84 234 224	3/	22 64 55	12	2	/	30 20	5	I8	18 25	20 51 42	3	3	3 15	3
itt, lanner	.246	68	224	25	55	- 11	1	2			3 2	25		2	0	1	.0
EAM TOTAL	.241																
		- 100	4490	515	1083	192	35		463	37 3		355	1014	86	42	138	.3
	N I	L ERA	G	GS	CG SH	SV	IP	4 11	Н	R E	R HR	355 HB	BB	SC) WI	P BK	В
	N I	L ERA	G	GS	CG SH	SV	IP 37.2	4 11	H	R E	R HR	No. of the	BB	SC) WI	P BK 2 0	В
nderson, Nick ard, Luke	V L 0 3 3 1	ERA 3 3.58 1 3.40	30 35	GS 0	CG SH 0 0	SV 10 2	37.2 50.1	3 4	H 3 1 7 2	R E	R HR	HB 1 2	13 20	\$0 47 41) WI	P BK 2 0 4 0	B 2
nderson, Nick ard, Luke ooser, Cam	N I	ERA 3 3.58 1 3.40	30 35	GS 0 0	CG SH	SV 10 2	37.2 50.1	3 4	H 3 1 7 2	R E 16 1 21 1	R HR	No. of the	13 20	\$0 47 41) WI	P BK 2 0 4 0	.2 .2 .2
nderson, Nick ard, Luke ooser, Cam ay, Sam	V L 0 3 3 1	ERA 3 3.58 1 3.40	30 35 9	GS 0	0 0 0 0 0 0 1 0	SV 10 2	37.2 50.1	3 4	H 3 1 7 2 8	R E 16 1 21 1 7 34 3	R HR 5 2 9 0 7 2 1 2	HB 1 2	13 20	\$0 47 41) WI	P BK 2 0 4 0 1 2 6 0	.2 .2 .1 .3
iderson, Nick ard, Luke Joser, Cam ay, Sam artiss, John	V L 0 3 3 1	ERA 3 3.58 1 3.40	30 35	GS 0 0	0 0 0 0 0 0 0 0 0 0 0 0 0 0 0 0 0 0 0	SV 10 2 0 0 3	37.2 50.1	3 4	H 3 1 7 2 8 1 3	R E 16 1 21 1 7 34 3 20 1	R HR	HB 1 2	88 13 20 8 29 23	\$0 47 45 20 32 68) WI	P BK 2 0 4 0 1 2 6 0 5 0	.2 .2 .1 .3
iderson, Nick ard, Luke Joser, Cam ay, Sam urtiss, John rnandez, Raul	V L 0 3 3 1	ERA 3 3.58 1 3.40	30 35 9	GS 0 0	0 0 0 0 0 0 1 0	SV 10 2	37.2 50.1	3 4	H 3 1 7 2 8 1 3 2 4	R E 16 1 21 1 7 34 3	R HR 5 2 9 0 7 2 1 2	HB 1 2	13 20	\$0 45 20 32 68 18) WI	P BK 2 0 4 0 1 2 6 0 5 0	.2 .2 .1 .3
iderson, Nick ard, Luke Joser, Cam ay, Sam urtiss, John rnandez, Raul	N I 0 3 3 1 0 2 1 3 0 2 1 1 1 0 0 0	ERA 3 3.58 1 3.40	30 35 9 10 38 17	6S 0 0 0 10 0 0 2	CG SH 0 0 0 0 1 0 0 0 0 0 0 0 0 0	SV 10 2 0 0 3 0	37.2 50.1	3 4	H 3 1 7 2 8 1 3 2 2 4	R E 16 1 21 1 7 34 3 20 1	R HR 5 2 9 0 7 2 1 2	HB 1 2 0 3 2 0 0	88 13 20 8 29 23	\$0 45 45 20 32 68 18) WI	P BK 2 0 4 0 1 2 6 0 5 0 2 0 1 0	.2 .2 .1 .3
iderson, Nick ard, Luke looser, Cam ay, Sam irtiss, John rnandez, Raul bson, Kyle lbert, Brian	N I 0 3 3 1 0 2 1 3 0 2 1 1 1 0 0 0 0 0 0	ERA 3 3.58 1 3.40	30 35 9 10 38 17 2 24	GS 0 0	0 0 0 0 0 0 0 0 0 0 0 0 0 0 0 0 0 0 0	SV 10 10 2 0 0 0 0 0 0 0 0	37.2 50.1 13.0 41.0 53.0 27.0 9.1 27.2	3 4 5 4 2	H 3 1 7 2 8 1 3 2 4 9 9	R E 16 1 7 34 3 20 1 8 1 21 1	R HR 5 2 9 0 7 2 1 2 8 0 7 3 1 0 7 3	HB 1 2	88 20 8 29 23 8 1 27	\$0 47 45 20 32 68 18) WI	P BK 2 0 4 0 1 2 6 0 5 0 2 0 1 0 6 0	.2 .2 .1 .3 .2 .2 .2
derson, Nick Ird, Luke oser, Cam ay, Sam Irtiss, John rnandez, Raul bson, Kyle Ibert, Brian nsalves, Stephen	N I 0 3 3 1 0 2 1 3 0 2 1 1 1 0 0 0	ERA 3 3.58 1 3.40	30 35 9 10 38 17 2 24	6S 0 0 0 10 0 0 2 0	CG SH 0 0 0 0 1 0 0 0 0 0 0 0 0 0	SV 10 2 0 0 3 0	37.2 50.1 13.0 41.0 53.0 27.0 9.1 27.2 65.2	3 4	H 3 1 7 2 8 1 5 1 5 2 4 9 9 2	R E 16 1 7 34 3 20 1 8 1 21 1	R HR 5 2 9 0 7 2 1 2 8 0 7 3 1 0 7 3	HB 1 2 0 3 2 0 0	88 20 8 29 23 8 1 27 20	\$0 4, 4, 20 32 68 18 19 66) WI	P BK 2 0 4 0 1 2 6 0 5 0 2 0 1 0 6 0	2 .2 .1 .3 .2 .2 .2 .2
derson, Nick rd, Luke ooser, Cam ay, Sam ritiss, John rrandez, Raul bson, Kyle bert, Brian nsalves, Stephen Idenberger, Irevor	N I 0 3 3 1 0 2 1 3 0 2 1 1 1 0 0 0 0 0 0 0 0 0 0 0 0 5 4 1 1 1 1 1	ERA 3 3.58 1 3.40 2 4.85 3 6.80 2 3.06 1 2.33 0 0.96 0 5.53 4 2.33 0 0.96	30 35 9 10 38 17 2 24	6S 0 0 0 10 0 0 2 0	CG SH 0 0 0 0 1 0 0 0 0 0 0 0 0 0 1 0 0 0 0	SV 10 10 2 0 0 0 0 0 0 0 0	1P 37.2 50.1 13.0 41.0 53.0 27.0 9.1 27.2 65.2 9.1	3 4 5 4 2 2	H 3 1 7 2 8 1 1 3 2 2 4 9 9 2 3 1	R E 16 1 7 34 3 20 1 8 1 21 1	R HR 5 29 0 7 22 1 28 0 7 3 1 0 7 3 7 2 1 0	HB 1 2 0 3 2 0 0	88 20 8 29 23 8 1 27 20 0	\$0 4, 4, 20 32 68 18 19 66) WI	P BK 2 0 4 0 1 2 6 0 5 0 2 0 1 0 6 0	2 2 2 3 3 2 2 2 2 2 2 2 2
derson, Nick rd, Luke osser, Cam ay, Sam rtriss, John rnandez, Raul bson, Kyle bbert, Brian nsalves, Stephen denberger, Trevor y, Tyler	N I 0 3 3 1 0 2 1 3 0 2 1 1 1 0 0 0 0 0 0 0 0 0 0 0 0 5 4 1 1 1 1 1	ERA 3 3.58 1 3.40 2 4.85 3 6.80 2 3.06 1 2.33 0 0.96 0 5.53 4 2.33 0 0.96	30 35 9 10 38 17 2 24 11 6	90 0 0 0 10 0 0 2 0 11 0 13	CG SH 0 0 0 0 1 0 0 0 0 0 0 0 0 0 0 0	SV 10 2 0 0 3 0 0 0 3 0 0 3 0 0	1P 37.2 50.1 13.0 41.0 53.0 27.0 9.1 27.2 65.2 9.1 69.2	3 4 5 4 2 2 4 1 6	H 3 1 7 2 8 1 1 2 4 9 9 2 3 1 1 2	R E 16 1 7 34 3 20 1 8 1 21 1 19 1 2 2	R HR 5 2 9 0 7 2 1 2 8 0 7 3 1 0 7 3 7 2 1 0 2 5	HB 1 2 0 3 2 0 0	88 29 23 8 1 27 20 0 21	\$0 4, 4, 20 32 68 18 19 66 66) WI	P BK 2 0 4 0 1 2 6 0 5 0 2 0 1 0 6 0 4 2 0 0 5 0	2 2 2 3 2 2 2 2 2 2 2 2 2 2 2 2 2 2 2 2
derson, Nick rd, Luke oser, Cam ay, Sam ritiss, John rnandez, Raul bson, Kyle bert, Brian nsalves, Stephen denberger, Trevor y, Tyler ge, Felix	N I 0 3 3 1 0 2 1 3 0 2 1 1 1 0 0 0 0 0 0 0 0 0 0 0 0 5 4 1 1 1 1 1	ERA 3 3.58 1 3.40 2 4.85 3 6.80 2 3.06 1 2.33 0 0.96 0 5.53 4 2.33 0 0.96	30 35 9 10 38 17 2 24 11 6 13	90 0 0 0 10 0 0 2 0 11 0 13	CG SH 0 0 0 0 1 0 0 0 0 0 0 0 0 0 0 0	SV 10 10 2 0 0 0 0 0 0 0 0	1P 37.2 50.1 13.0 41.0 53.0 27.0 9.1 27.2 65.2 9.1 69.2	3 4 5 4 2 2 4 1 6	H 3 1 7 2 8 1 1 2 4 9 9 2 3 1 1 2	R E 16 1 7 34 3 20 1 8 1 21 1 19 1 2 2	R HR 5 2 9 0 7 2 1 2 8 0 7 3 1 0 7 3 7 2 1 0 2 5	HB 1 2 0 3 2 0 0	88 29 23 8 1 27 20 0 21	\$0 4, 4, 20 32 68 18 19 66 66) WI	P BK 2 0 4 0 1 2 6 0 5 0 2 0 1 0 6 0	2 2 2 3 2 2 2 2 2 2 2 2 2 2 2 2 2 2 2 2
derson, Nick rd, Luke osser, Cam ay, Sam ritiss, John rmandez, Raul oson, Kyle bert, Brian denberger, Trevor 6, Tyler ger 10, Yele 10, Yele 10, Yele 11, Yel 11, Yel	N I 0 3 3 1 0 2 1 3 0 2 1 1 1 0 0 0 0 0 0 0 0 0 0 0 0 5 4 1 1 1 1 1	ERA 3 3.58 3 3.58 2 4.85 3 6.80 2 3.06 1 2.33 0 0.96 0 5.53 4 2.33 1 0.96 3 2.84 3 1.54	30 35 9 10 38 17 2 24 11 6 13 14	9 0 0 0 0 0 0 0 0 0 0 0 0 0 0 0 0 0 0 0	CG SH 0 0 0 0 0 0 1 0 0 0 0 0 0 0 0 0	SV 10 2 0 0 3 0 0 0 3 0 0 3 0 0	1P 37.2 50.1 13.0 41.0 53.0 27.0 9.1 27.2 65.2 9.1 69.2 93.0 41.2	3 4 5 4 2 2 4 1 6 7	H 3 7 2 8 1 1 2 2 2 4 9 9 2 3 1 1 4 2 6 1 9 1	R E 16 1 7 34 3 20 1 8 1 21 1	R HR 5 2 9 0 7 2 1 2 8 0 7 3 1 0 7 3 7 2 1 0 2 5	HB 1 2 0 3 2 0 0	88 29 23 8 1 27 20 0 21	\$0 4, 4, 20 32 68 18 19 66) WI	P BK 2 0 4 0 1 2 6 0 5 0 2 0 1 0 6 0 4 2 0 0 5 0 5 0	2 2 2 2 2 2 2 2 2 2 2 2 2 2 2 2 2 2 2
derson, Nick rd, Luke oser, Cam ay, Sam rtiss, John rnandez, Raul oson, Kyle bert, Brian nsalves, Stephen denberger, Irevor ge, Felix nda, Yorman ra, Confesor	N I 0 3 3 1 0 2 1 3 0 2 1 1 1 0 0 0 0 0 0 0 0 0 0 0 0 5 4 1 1 1 1 1	ERA 3 3.58 3 3.58 2 4.85 3 6.80 2 3.06 1 2.33 0 0.96 0 5.53 4 2.33 1 0.96 3 2.84 3 1.54	30 35 9 10 38 17 2 24 11 6 13 14	9 0 0 0 0 0 0 0 0 0 0 0 0 0 0 0 0 0 0 0	CG SH 0 0 0 0 1 0 0 0 0 0 0 0 0 0 0 0	SV 10 2 0 0 0 0 0 0 0 0	1P 37.2 50.1 13.0 41.0 53.0 27.0 9.1 27.2 65.2 9.1 69.2 93.0 41.2	3 4 5 4 2 2 4 1 6 7 3	H 3 7 8 1 2 4 9 9 9 2 3 1 4 2 6 6 9 1	R E 6 1 21 1 7 34 3 80 1 8 1 1 1 1 1 2 2 9 1 8 1 2 2	R HR 5 29 0 7 22 1 28 0 7 3 7 3 7 3 7 2 1 0 2 5 6 3 5 0 1 0	HB 1 2 0 3 2 0 0	8B 13 20 8 8 29 23 8 1 27 20 0 21 11 12	\$0 4, 4, 20 32 68 18 19 66 66) WI	P BK 2 0 4 0 1 2 6 0 5 0 2 0 1 0 6 0 4 2 0 0 5 0 3 0 2 1 1 0	2 2 2 2 2 2 2 2 2 2 2 2 2 2 2 2 2 2 2
derson, Nick rd, Luke oser, Cam ay, Sam rtiss, John rnandez, Raul oson, Kyle bert, Brian nsalves, Stephen denberger, Irevor ge, Felix nda, Yorman ra, Confesor	N I 0 33 1 0 2 1 1 3 0 0 2 1 1 1 1 1 1 1 1 1 1 1 1 1 1 1 1 1	ERA 3 3.58 3 3.58 2 4.85 3 6.80 2 3.06 1 2.33 0 0.96 0 5.53 4 2.33 1 0.96 3 2.84 3 1.54	30 35 9 10 38 17 2 24 11 6 13	9 0 0 0 0 0 0 0 0 0 0 0 0 0 0 0 0 0 0 0	CG SH 0 0 0 0 0 0 1 0	SV 10 2 0 0 0 0 0 0 0 0	1P 37.2 50.1 13.0 41.0 53.0 27.0 9.1 27.2 65.2 9.1 69.2 93.0 41.2	3 4 5 4 2 2 4 1 6 7 3	H 3 7 8 1 2 4 9 9 9 2 3 1 4 2 6 6 9 1	R E 16 1 7 34 3 20 1 8 1 21 1 19 1 2 2	R HR 5 29 0 7 22 1 28 0 7 3 7 3 7 3 7 2 1 0 2 5 6 3 5 0 1 0	HB 1 2 0 3 2 0 0	8B 13 20 8 29 23 8 1 1 27 20 0 21 11 22 1 22	\$0 4, 4, 20 32 68 18 19 66 66) WI	P BK 2 0 4 0 1 2 6 0 5 0 2 0 1 0 6 0 4 2 0 0 5 0 3 0 2 1 1 0	E
derson, Nick rd, Luke oser, Cam ay, Sam ritiss, John rritiss, John rritiss, John rrandez, Raul bson, Kyle bert, Brian nsalves, Stephen denberger, Trevor y, Tyler ge, Felix nda, Yorman ta, Confesor Blanc, Randy	N I 0 3 3 1 0 2 1 3 0 2 1 1 1 0 0 0 0 0 0 0 0 0 0 0 0 5 4 1 1 1 1 1	ERA 3 3.58 1 3.40 2 4.85 3 6.80 2 2.33 3 0.96 1 2.33 1 2.33 1 2.33 1 2.33 1 2.33 1 1.55 2 3.24 3 1.55 2 3.24 3 1.37 7 4.70 7 3.38	30 35 9 10 38 17 2 24 11 6 13 14	90 0 0 0 10 0 0 2 0 11 0 13	CG SH 0 0 0 0 0 0 1 0 0 0 0 0 0 0 0 0 0 0 0 0 0 1 0	SV 10 2 0 0 0 0 0 0 0 0	1P 37.2 50.1 13.0 41.0 53.0 27.0 9.1 27.2 65.2 93.0 41.2 8.0 69.0 2.2	3 4 5 4 2 2 2 4 1 6 7 3	H 3 7 8 1 2 4 9 9 9 2 3 1 4 2 6 6 9 1	R E 6 1 21 1 7 34 3 80 1 8 1 1 1 1 1 2 2 9 1 8 1 2 2	R HR 5 29 0 7 22 1 28 0 7 3 7 3 7 3 7 2 1 0 2 5 6 3 5 0 1 0	HB 1 2 0 3 2 0 0	8B 13 20 8 8 29 23 8 1 27 20 0 21 11 12	\$6 42 20 32 68 18 19 66 67 77) WI	P BK 2 0 4 0 1 2 6 0 5 0 2 0 1 0 6 0 4 2 0 0 5 0 5 0	E
derson, Nick rd, Luke oser, Cam ay, Sam rtiss, John rmandez, Raul sson, Kyle bert, Brian nsalves, Stephen denberger, Irevor t, Vyler ge, Felix nda, Yorman ra, Confesor Blanc, Randy mbana, Logan ian, Hector	N I 0 33 1 0 2 1 1 3 0 0 2 1 1 1 1 1 1 1 1 1 1 1 1 1 1 1 1 1	ERA 3 3.58 1 3.40 2 4.85 3 6.80 2 2.33 3 0.96 1 2.33 1 2.33 1 2.33 1 2.33 1 2.33 1 1.55 2 3.24 3 1.55 2 3.24 3 1.37 7 4.70 7 3.38	30 35 9 10 38 17 2 24 11 6 13 14	9 0 0 0 0 0 0 0 0 0 0 0 0 0 0 0 0 0 0 0	CG SH 0	SV 10 2 0 0 0 0 0 0 0 0	1P 37.2 50.1 13.0 41.0 53.0 27.0 9.1 27.2 65.2 93.0 41.2 8.0 69.0 2.2	3 4 5 4 2 2 2 4 1 6 7 3	H 3 7 8 1 2 4 9 9 9 2 3 1 4 2 6 6 9 1	R E 66 1 1 7 34 3 80 1 8 8 1 21 1 1 99 1 24 2 99 1 8 1 20 3 1 1	R HR 9 09 0 7 22 1 28 0 7 31 0 7 37 20 1 0 2 55 6 35 0 1 0 0 1 0 1	HB 1 2 0 3 2 0 0	8B 13 20 8 29 23 8 1 1 27 20 0 0 21 11 22 2 2	\$6 42 20 32 68 18 19 66 67 77) WI	P BK 2 0 4 0 1 2 6 0 5 0 5 0 2 0 6 0 6 0 6 0 6 0 7 0 8 0 9 0 9 0 1 0 1 0 1 0 1 0 1 0 1 0 1 0 1 0 1 0 1	E
derson, Nick rd, Luke oser, Cam ay, Sam rtiss, John rmandez, Raul sson, Kyle bert, Brian nsalves, Stephen denberger, Irevor t, Vyler ge, Felix nda, Yorman ra, Confesor Blanc, Randy mbana, Logan ian, Hector	N I 0 33 1 0 2 1 1 3 0 0 2 1 1 1 1 1 1 1 1 1 1 1 1 1 1 1 1 1	ERA 3 3.58 1 3.40 2 4.85 3 6.80 2 2.33 3 0.96 1 2.33 1 2.33 1 2.33 1 2.33 1 2.33 1 1.55 2 3.24 3 1.55 2 3.24 3 1.37 7 4.70 7 3.38	30 35 9 10 38 17 2 24 11 6 13 14	0 0 0 10 0 2 0 11 0 13 14 0 0 13	CG SH 0 0 0 0 0 0 1 0 0 0 0 0 0 0 0 0 0 0 0 0 0 1 0	SV 10 2 10 3 0 0 0 3 0 0 7 1 0 0 0 0 0 0 0 0 0	1P 37.2 50.1 13.0 41.0 53.0 27.0 9.1 27.2 65.2 93.0 41.2 8.0 69.0 2.2	3 4 5 4 2 2 2 4 1 6 7 3	H 33 1 37 2 8 1 1 2 2 4 9 9 3 1 4 2 4 6 6 9 1 3	R E 16 1 17 34 3 20 1 8 8 21 1 19 1 21 1 22 9 1 24 2 9 1 2 9 1 2 9 1 2 9 1 2 9 1 2 1 3 1 2 1 3 1 4 2 9 1 7 2 9 1 7 3 8 8 8 8 8 8 8 8 8 8 8 8 8 8 8 8 8 8 8	R HR 9 09 00 7 22 1 22 8 00 7 33 1 00 7 33 7 20 1 00 2 55 6 33 5 00 1 0 6 3 1 0 1 1 1 1 1 3 3 3 3	HB 1 2 0 3 2 0 0	88 29 23 8 1 27 20 0 0 21 11 22 1 22 2 0 0	\$60 \$4,44 \$2,00 \$60 \$60 \$60 \$60 \$7,7) WI	P BKK 22 004 4 004 1 22 2 004 1 22 2 004 1 22 2 004 1 22 2 004 1 005 1 0	B 2 2 2 2 2 2 2 2 2 2 2 2 2 2 2 4 4
derson, Nick rd, Luke oser, Cam ay, Sam rtiss, John rmandez, Raul sson, Kyle bert, Brian nsalves, Stephen denberger, Irevor t, Vyler ge, Felix nda, Yorman ra, Confesor Blanc, Randy mbana, Logan ian, Hector	N L 3 3 3 1 3 3 1 3 3 1 3 3 1 3 3 3 1 3	ERA 3 3.58 1 3.40 2 4.85 3 6.80 2 2.33 3 0.96 1 2.33 1 2.33 1 2.33 1 2.33 1 2.33 1 1.55 2 3.24 3 1.55 2 3.24 3 1.37 7 4.70 7 3.38	30 35 9 10 38 17 2 24 11 6 13 14	0 0 0 10 0 2 0 11 0 13 14 0 0 13	CG SH 0	SV 10 20 3 0 0 3 0 0 7 1 0 0 0 0 0 0 0 0 0	1P 372501 13.0 41.0 53.0 27.0 9.1 27.2 65.2 93.0 41.2 8.0 69.0 2.2 37.0 34.0	3 4 5 4 2 2 4 1 6 7 3	H 33 3 1 37 2 8 1 2 2 4 4 9 9 2 1 4 2 1 6 9 1 1 6 9 1 1 7 8 8 8 1 1 1 1 1 1 1 1 1 1 1 1 1 1 1	R E 16 1 1 7 34 3 20 1 8 1 1 1 1 1 1 1 2 2 2 3 1 8 1 2 3 1 8 1 1 1 1 1 1 1 1 2 1 1 3 1 1 3 1 1 4 2 1 5 1 1 7 7 7 7 7 7 7 7 7 7 7 7 7 7 7 7 7 7 7	R HR 55 29 00 7 22 11 22 88 00 7 33 1 00 7 33 7 22 1 00 5 5 6 33 1 00 1 00 6 33 1 00 1 00 1 00 1 00 1 00 1 00 1 00 1	HB 1 2 0 3 2 0 0	88 29 23 8 1 27 20 20 21 11 22 2 2 0 0 13 14	\$66 66 68 68 68 68 68 68 68 68 68 68 68 6) WI	P BK 2 0 4 0 1 2 6 0 5 0 5 0 2 0 6 0 6 0 6 0 6 0 7 0 8 0 9 0 9 0 1 0 1 0 1 0 1 0 1 0 1 0 1 0 1 0 1 0 1	E
derson, Nick rd, Luke oser, Cam ay, Sam rtiss, John rnandez, Raul sson, Kyle bert, Brian nsalves, Stephen denberger, Irevor , Iyler ge, Felix nda, Yorman ra, Confesor Blanc, Randy mbana, Logan jan, Hector derson, Brandon	N L 3 3 3 1 3 3 1 3 3 1 3 3 1 3 3 3 1 3	ERA 3 3.58 1 3.40 2 4.85 3 6.80 2 2.33 3 0.96 1 2.33 1 2.33 1 2.33 1 2.33 1 2.33 1 1.55 2 3.24 3 1.55 2 3.24 3 1.37 7 4.70 7 3.38	30 35 9 10 38 17 2 24 11 6 13 14	0 0 0 10 0 2 0 11 0 13 14 0 0 13	CG SH 0 0 0 0 0 0 1 0	SV 10 20 3 0 0 3 0 0 7 1 0 0 0 0 0 0 0 0 0	1P 372501 13.0 41.0 53.0 27.0 9.1 27.2 65.2 93.0 41.2 8.0 69.0 2.2 37.0 34.0	3 4 5 4 2 2 4 1 6 7 3	H 33 3 2 8 1 2 2 4 9 2 4 9 2 4 1 4 6 1 1 6 6 9 1 1 6 6 1 1 7 7 8 8 8 8 8 8 8 8 8 8 8 8 8 8 8 8 8	R E 16 1 1 7 34 3 20 1 8 1 1 1 1 1 1 1 2 2 2 3 1 8 1 2 3 1 8 1 1 1 1 1 1 1 1 2 1 1 3 1 1 3 1 1 4 2 1 5 1 1 7 7 7 7 7 7 7 7 7 7 7 7 7 7 7 7 7 7 7	R HR 55 29 00 7 22 11 22 88 00 7 33 1 00 7 33 7 22 1 00 5 5 6 33 1 00 1 00 6 33 1 00 1 00 1 00 1 00 1 00 1 00 1 00 1	HB 1 2 0 3 2 0 0	88 29 23 8 1 27 20 20 21 11 22 2 2 0 0 13 14	\$66 66 68 68 68 68 68 68 68 68 68 68 68 6) WI	P BKK 22 00 14 10 14 10 14 16 16 16 16 16 16 16 16 16 16 16 16 16	E
derson, Nick rd, Luke oser, Cam sy, Sam rtiss, John rnandez, Raul sson, Kyle bert, Brian nsalves, Stephen denberger, Irevor t, Iyler ge, Felix nda, Yorman ra, Confesor Blanc, Randy nbana, Logan ran, Hector rdgren, Miles erson, Brandon driguez, Dereck	N L 3 3 3 1 3 3 1 3 3 1 3 3 1 3 3 3 1 3	ERA 3 3.58 1 3.40 2 4.85 3 6.80 2 2.33 3 0.96 1 2.33 1 2.33 1 2.33 1 2.33 1 2.33 1 1.55 2 3.24 3 1.55 2 3.24 3 1.37 7 4.70 7 3.38	30 35 9 10 38 17 22 24 11 6 6 13 14 31 5 13 14 7 7 22 5	9	CG SH 0	SV 10 10 10 10 10 10 10 1	IPP 37.25 37.2 37.2 37.2 37.2 37.2 37.2 37.2 37.2 37.2 37.2 37.2 37.2 37.2 37.2 37.2 37.2 37.2 37.2 37.2 37.2 37.2 37.2 37.2 37.2 37.2 37.2 37.2 37.2 37.2 37.2 37.2 37.2 37.2 37.2 37.2 37.2 37.2 37.2 37.2 37.2 37.2 37.2 37.2 37.2 37.2 37.2 37.2 37.2 37.2 37.2 37.2 37.2 37.2 37.2 37.2 37.2 37.2 37.2 37.2 37.2 37.2 37.2 37.2 37.2 37.2 37.2 37.2 37.2 37.2 37.2 37.2 37.2 37.2 37.2 37.2 37.2 37.2 37.2 37.2 37.2 37.2 37.2 37.2 3	33 44 22 22 44 11 66 77 7 33 7 7 44 22 24 44	H 33 3 2 8 1 2 2 4 9 2 4 9 2 4 1 4 6 1 1 6 6 9 1 1 6 6 1 1 7 7 8 8 8 8 8 8 8 8 8 8 8 8 8 8 8 8 8	R E 16 1 1 7 34 3 20 1 8 1 1 1 1 1 1 1 2 2 2 3 1 8 1 2 3 1 8 1 1 1 1 1 1 1 1 2 1 1 3 1 1 3 1 1 4 2 1 5 1 1 7 7 7 7 7 7 7 7 7 7 7 7 7 7 7 7 7 7 7	R HR 55 29 00 7 22 11 22 88 00 7 33 1 00 7 33 7 22 1 00 5 5 6 33 1 00 1 00 6 33 1 00 1 00 1 00 1 00 1 00 1 00 1 00 1	HB 1 2 0 3 2 0 0	BB 13 20 8 8 29 23 8 1 1 27 20 0 21 1 12 22 2 2 0 13 14 4 2 2 10	\$\\$\\$\\$\\$\\$\\$\\$\\$\\$\\$\\$\\$\\$\\$\\$\\$\\$\\$\\$) WI	P BKK 2 004 4 00 11 1 2 2 0 1 1 1 2 2 0 1 1 1 2 2 0 1 1 1 2 2 0 1 1 1 1	E
derson, Nick rd, Luke oser, Cam y, Sam rtiss, John rnandez, Raul oson, Kyle bert, Brian ssalves, Stephen denberger, Trevor , Tyler ge, Felix nda, Yorman a, Confesor Janc, Randy mbana, Logan an, Hector rdgren, Miles terson, Brandon driguez, Dereck mero, Fernando	N L 3 3 3 1 3 3 1 3 3 1 3 3 1 3 3 3 1 3	ERA 3 3.58 4 3.40 2 3.66 3 6.80 2 3.06 4 2 3.31 5 5.53 1 2 3.31 1 2 3.31 1 2 3.31 1 2 3.31 1 2 3.31 1 2 3.31 1 2 3.31 1 2 3.31 1 2 3.31 1 2 3.31 1 2 3.31 1 2 3.31 1 2 3.31 1 2 3.31 1 2 3.31 1 3 3 3.31 1 3 3 3.31 1 3 3 3 3 3 3 3 3 3 3 3 3 3 3 3 3 3 3	30 35 9 10 38 17 22 24 11 6 6 13 14 31 5 13 14 7 7 22 5	9	CG SH 0 0 0 0 0 0 1 0	SV 10 10 10 10 10 10 10 1	IPP 37.25 37.2 37.2 37.2 37.2 37.2 37.2 37.2 37.2 37.2 37.2 37.2 37.2 37.2 37.2 37.2 37.2 37.2 37.2 37.2 37.2 37.2 37.2 37.2 37.2 37.2 37.2 37.2 37.2 37.2 37.2 37.2 37.2 37.2 37.2 37.2 37.2 37.2 37.2 37.2 37.2 37.2 37.2 37.2 37.2 37.2 37.2 37.2 37.2 37.2 37.2 37.2 37.2 37.2 37.2 37.2 37.2 37.2 37.2 37.2 37.2 37.2 37.2 37.2 37.2 37.2 37.2 37.2 37.2 37.2 37.2 37.2 37.2 37.2 37.2 37.2 37.2 37.2 37.2 37.2 37.2 37.2 37.2 37.2 3	33 44 22 22 44 11 66 77 7 33 7 7 44 22 24 44	H 33 3 2 8 1 2 2 4 9 2 4 9 2 4 1 4 6 1 1 6 6 9 1 1 6 6 1 1 7 7 8 8 8 8 8 8 8 8 8 8 8 8 8 8 8 8 8	R E 16 1 1 7 34 3 20 1 8 1 1 1 1 1 1 1 2 2 2 3 1 8 1 2 3 1 8 1 1 1 1 1 1 1 1 2 1 1 3 1 1 3 1 1 4 2 1 5 1 1 7 7 7 7 7 7 7 7 7 7 7 7 7 7 7 7 7 7 7	R HR 55 29 00 7 22 11 22 88 00 7 33 1 00 7 33 7 22 1 00 5 5 6 33 1 00 1 00 6 33 1 00 1 00 1 00 1 00 1 00 1 00 1 00 1	HB 1 2 0 3 2 0 0	BB 13 20 8 8 29 23 8 1 1 27 20 0 21 1 12 22 2 2 0 13 14 4 2 2 10	\$\\$\\$\\$\\$\\$\\$\\$\\$\\$\\$\\$\\$\\$\\$\\$\\$\\$\\$\\$) WI	P BKK 2 004 4 00 11 1 2 2 0 1 1 1 2 2 0 1 1 1 2 2 0 1 1 1 2 2 0 1 1 1 1	E
derson, Nick rd, Luke oser, Cam ay, Sam rtiss, John rnandez, Raul sson, Kyle bert, Brian nsalves, Stephen denberger, Irevor 6. Tyler ge, Felix nda, Yorman ra, Confesor Blanc, Randy mbana, Logan an, Hector rdgren, Miles terson, Brandon driguez, Dereck mendo sario, Randy	N 1 1 1 1 1 1 1 1 1 1 1 1 1 1 1 1 1 1 1	ERA 3 3.58 4 3.40 2 3.66 3 6.80 2 3.06 4 2 3.31 5 5.53 1 2 3.31 1 2 3.31 1 2 3.31 1 2 3.31 1 2 3.31 1 2 3.31 1 2 3.31 1 2 3.31 1 2 3.31 1 2 3.31 1 2 3.31 1 2 3.31 1 2 3.31 1 2 3.31 1 2 3.31 1 3 3 3.31 1 3 3 3.31 1 3 3 3 3 3 3 3 3 3 3 3 3 3 3 3 3 3 3	\$\frac{\mathbf{G}}{30}\$ \$\frac{30}{35}\$ \$\frac{9}{9}\$ \$\frac{10}{38}\$ \$\frac{10}{38}\$ \$\frac{17}{10}\$ \$\frac{7}{22}\$ \$\frac{11}{10}\$ \$\frac{1}{5}\$ \$\frac{1}	9	CG SH 0 0 0 0 0 0 0 0 0 0 0 0 0 0 0 0 0 0	SV 10 2 0 0 0 0 0 0 0 0	P 37.25 50.1 13.0 41.0 53.0 65.2 65.2 65.2 69.0 69.0 69.0 37.2 62.1 62	33 44 22 24 44 42 22 44 110 10 10 10 10 10 10 10 10 10 10 10 10	H 33 1 2 3 3 1 1 2 3 3 3 1 3 3 3 1 3 3 3 3	R E 16 1 17 34 3 20 1 8 8 21 1 19 1 21 1 22 9 1 24 2 9 1 2 9 1 2 9 1 2 9 1 2 9 1 2 1 3 1 2 1 3 1 4 2 9 1 7 2 9 1 7 3 8 8 8 8 8 8 8 8 8 8 8 8 8 8 8 8 8 8 8	R HR 55 29 00 7 22 11 22 88 00 7 33 1 00 7 33 7 22 1 00 5 5 6 33 1 00 1 00 6 33 1 00 1 00 1 00 1 00 1 00 1 00 1 00 1	HB 1 2 0 3 2 0 0	BB 13 20 8 29 23 8 1 27 20 0 21 11 22 2 2 2 2 3 14 2 10 34 34	\$\\$\\$\\$\\$\\$\\$\\$\\$\\$\\$\\$\\$\\$\\$\\$\\$\\$\\$\\$) WI	P BKK 2 00 4 4 00 4 4 00 1 1 2 2 0 0 0 0 0 0 0 0 0 0 0 0 0 0	22 22 22 22 22 22 22 22 22 22 22 22 22
derson, Nick rd, Luke osser, Cam ay, Sam ritiss, John rnandez, Raul bson, Kyle libert, Brian nsalves, Stephen Idenberger, Trevor y, Tyler ge, Felix nda, Yorman ra, Confesor Blanc, Randy mbana, Logan jan, Hector rdgren, Brandon driguez, Dereck imero, Fernando sario, Randy sanba, Randy	N 1 2 3 3 1 1 2 3 3 3 1 1 2 2 3 3 3 1 1 2 2 3 3 3 3	ERA 3 3.58 1 3.40 3 4.85 3 6.80 2 3.06 1 5.53 1 0.96 1 5.53 1 2.84 2 3.24 2 1.13 2 3.24 2 1.13 2 3.24 3 1.55 2 3.24 3 1.55 5 2.56 6 2.36 6 2.36 6 2.36 6 3.36 6 3.36 6 3.36	\$\frac{\mathbf{G}}{30}\$ \$\frac{30}{35}\$ \$\frac{9}{9}\$ \$100 \$\frac{38}{388}\$ \$177 \$\frac{22}{24}\$ \$111 \$\frac{6}{31}\$ \$131 \$\frac{1}{1}\$ \$\frac{7}{7}\$ \$22 \$\frac{5}{5}\$ \$11 \$21 \$23 \$3	\$\begin{array}{c} \text{GS} \\ 0 \\ 0 \\ 0 \\ 0 \\ 0 \\ 0 \\ 0 \\	CG SH 0 0 0 0 0 0 0 0 0 0 0 0 0 0 0 0 0 0	SV 10 2 3 3 3 3 3 3 3 3 3	P P 37.25 13.0 13.0 13.0 14.0 15.0	33 44 55 44 11 66 77 73 33 77 44 22 24 41 11 11 11 11 11 11 11 11 11 11 11 11	H 33 77 7 7 7 7 7 7 7 7 7 7 7 7 7 7 7 7	R E 66 1 1 1 1 7 7 8 8 8 1 1 1 1 1 1 1 1 1 1 1	R HR 55 2 9 0 0 0 0 7 2 2 2 1 2 1 2	HB 1 2 0 3 2 0 0	BB 13 20 29 23 8 8 1 27 20 0 21 11 22 22 0 13 13 14 2 10 34 3 3	\$\\$\ \\ \\ \\ \\ \\ \\ \\ \\ \\ \\ \\ \\) WI	P BKK 22 0 0 0 1 1 2 2 0 0 0 0 0 0 0 0 0 0 0 0	22 22 22 22 22 22 22 22 22 22 22 22 22
derson, Nick rd, Luke oser, Cam ay, Sam ritiss, John ritiss, John ritiss, John ritiss, John son, Kyle bert, Brian salves, Stephen denberger, Trevor y, Tyler ge, Felix nda, Yorman ra, Confesor Blanc, Randy mbana, Logan jan, Hector rdgren, Miles terson, Brandon driguez, Dereck mero, Fernando sario, Randy sario, Randy sario, Randy sario, Randy sario, Randy sario, Randy sario, Randy salak, Cody	N 1 2 3 3 1 1 2 2 2 2 2 2 2 2 2 2 2 2 2 2	ERA 3 358 3 358 3 358 3 368 3 4 85 6 880 6 80 7 96 7 96 7 13 7 470 7 338 7 470 7 338 7 470 7 470 7 338 7 470	30 35 9 10 38 17 2 24 1 11 6 6 13 14 31 1 7 7 22 25 1 1 1 2 1 3 1 3 1 3 1 3 1 3 1 3 1 3 1 3	\$\begin{array}{c} \text{GS} \\ 0 \\ 0 \\ 0 \\ 0 \\ 0 \\ 0 \\ 0 \\	CG SH 0 0 0 0 0 0 0 0 0 0 0 0 0 0 0 0 0 0	SV 10 10 10 10 10 10 10 1	P P 37.25 50.1 13.0 13.0 13.0 14.0 15.0	33 44 22 24 44 11 66 77 33 77 44 22 24 44 110 113	H 33 7 7 7 7 7 7 7 8 8 1 1 1 2 2 2 2 4 4 9 9 9 9 3 1 1 4 4 7 7 8 8 9 9 9 9 9 9 9 9 9 9 9 9 9 9 9 9	R E 6 1 1 1 1 1 1 1 1 1 1 1 1 1 1 1 1 1 1	R HR	#BB 11 22 00 00 00 00 00 00 00 00 00 00 00 00	8BB 13 20 29 23 8 8 1 27 20 21 11 22 2 1 22 1 34 40	\$\frac{\sqrt{\sq}}}}}}}\sqrt{\sqrt{\sqrt{\sqrt{\sqrt{\sqrt{\sqrt{\sqrt{\sqrt{\sqrt{\sqrt{\sqrt{\sqrt{\sqrt{\sqrt{\sqrt{\sqrt{\sq}}}}}}}\sqrt{\sint}}}}}}}}}}}}}}}}}}}}}}}}}}}}}}}}}}}}) WI	P BK	BB
derson, Nick rd, Luke osser, Cam ay, Sam rthiss, John rnandez, Raul bson, Kyle bert, Brian nsalves, Stephen idenberger, Trevor y, Tyler ge, Felix nda, Yorman ra, Confesor Blanc, Randy mbana, Logan jan, Hector rdgren, Miles terson, Brandon driguez, Dereck mero, Fernando ssario, Randy ashak, Cody sele, Keaton	N 1 2 3 3 1 1 2 2 2 2 2 2 2 2 2 2 2 2 2 2	ERA 3 3.58 3 3.58 3 3.58 3 3.58 3 3.58 3 6.80 2 3.06 1 5.53 1 2.36 1 0.96 1 5.53 1 2.37 1 3.38 1 2.37 1 3.38 1 9.00 1 2.56 2 2.56 2 3.54 1 3.38 1 9.00 1 2.56 2 3.54 1 3.5	30 35 9 10 38 17 2 24 11 13 14 31 5 13 11 7 22 25 11 21 21 33 33 11 7	\$\begin{array}{c} \textbf{GS} \textbf{QS}	CG SH	SV 10 10 10 10 10 10 10 1	P 37.25 3	33 44 4 22 24 44 11 66 77 77 22 22 24 44 100 113 33	H 33	R E 6 1 1 1 1 34 3 00 1 8 1 1 1 1 19 1 24 2 9 1 1 2 1 2 1 3 1 1 1 1 2 1 1 1 2 1 1 1 1 1 2 1 3 1 1 1 1 1 1 1 1 1 2 1 3 1 3 1 3 1 3 1 4 2 1 5 1 7 7 7 7 7 7 7 7 7 7 7 7 7 7 8 8 1 7 7 7 8 7 7 8 7 7 7 8 7 7 7 8 7 7 7 8 7 7 7 7	R HR 55 29 00 00 00 00 00 00 00 00 00 00 00 00 00	#BB 1 1 2 2 2 0 0 0 0 0 0 0 0 0 0 0 0 0 0 0	BB 13 20 8 29 23 8 1 27 20 0 21 1 22 2 2 0 0 3 14 20 34 30 40 19	\$\frac{\sqrt{\sq}}}}}}}\sqrt{\sq}}}}}}}\sqrt{\sqrt{\sqrt{\sqrt{\sqrt{\sqrt{\sq}}}}}}\sqrt{\signat\sint{\sint\sint{\sint\sinq}}}}}}}\signt{\sintitita}}}}}}}}}}}}}}}}}}}}}}}}}}}}}}}}) WI	P BK	BB 22 22 22 22 22 22 22 22 22 22 22 22 2
iderson, Nick rd, Luke ooser, Cam ay, Sam rutiss, John rnandez, Raul bson, Kyle libert, Brian insalves, Stephen idenberger, Trevor y, Tyler ge, Felix nda, Yorman ra, Confesor Blanc, Randy mbana, Logan jan, Hector ordgren, Miles terson, Brandon odriguez, Dereck imero, Fernando isario, Randy sashak, Cody eele, Keaton eewart, Kohl leofanopoulos, Michael	N	ERA 3 3.58 3 3.58 3 3.58 3 3.58 3 3.58 3 6.80 2 3.06 1 5.53 1 2.36 1 0.96 1 5.53 1 2.37 1 3.38 1 2.37 1 3.38 1 9.00 1 2.56 2 2.56 2 3.54 1 3.38 1 9.00 1 2.56 2 3.54 1 3.5	\$\begin{array}{c} \begin{array}{c} \ \ \ \ \ \ \ \ \ \ \ \ \ \ \ \ \ \ \	GS 0 0 0 0 0 0 0 0 0 0 0 0 0 0 0 0 0 0 0	CG SH O C C C SH O C C SH O C C SH O C C SH O C C SH O C C SH O C C SH O	SV 10 2 2 3 3 3 3 3 3 3 3	### 37.25 50.1 13.0 41.0 27.0 91.1 53.0 27.0 91.2 65.2 65.2 69.2 2.2 1.3 34.0 94.1 16.2 2.1 132.1 132.2 333.0	33 44 22 24 41 166 77 77 33 77 44 22 24 41 10 11 13 33 22	H 33 1 1 1 2 2 2 2 2 2 2 2 2 2 2 2 2 2 2	R E 6 1 1 1 1 1 1 1 1 1 1 1 1 1 1 1 1 1 1	R HR HR HR HR HR HR HR HR HR HR HR HR HR	#B 1 2 2 0 0 0 0 0 0 0 0 0 0 0 0 0 0 0 0 0	BB 13 20 8 29 23 8 1 27 27 20 21 11 22 2 2 2 2 2 2 13 14 2 2 2 2 2 3 3 4 4 0 19 8 18	\$\frac{\sqrt{\sq}}}}}}}\sqrt{\sqrt{\sqrt{\sqrt{\sqrt{\sqrt{\sqrt{\sqrt{\sqrt{\sqrt{\sqrt{\sqrt{\sqrt{\sqrt{\sqrt{\sqrt{\sq}}}}}}}\sqrt{\sqrt{\sint}}}}}}}}}}}}}}}}}}}}}}}}}}}}}}}}}}}}	0 WI	P BK 22 0 0 1 1 2 2 2 0 1 1 0 0 1 1 0 1 0 1	BB 22 22 22 22 22 22 22 22 22 22 22 22 2
iderson, Nick ard, Luke ooser, Cam ay, Sam ay, Sam ay, Sam ay, Sam ay, Sam ay, Sam ay, Sam ay, Sam ay, Sam ay, Sam ay, Sam ay, Sam ay, Sam ay, Sephen lden, Stephen ldenberger, Trevor ay, Tyler age, Felix anda, Yorman ay, Confesor Bilanc, Randy ambana, Logan ayn, Hector ardgren, Miles aynero, Fernando aynero, Fernando aynero, Fernando ayario, Randy ashak, Cody eele, Keaton ewart, Kohl eelanopoulos, Michael an Steensel, Todd	N	ERA 3 3.58 3 3.58 3 3.58 3 3.58 3 3.58 3 6.80 2 3.06 1 5.53 1 2.36 1 0.96 1 5.53 1 2.37 1 3.38 1 2.37 1 3.38 1 9.00 1 2.56 2 2.56 2 3.54 1 3.38 1 9.00 1 2.56 2 3.54 1 3.5	\$\begin{array}{c} \begin{array}{c} \ \ \ \ \ \ \ \ \ \ \ \ \ \ \ \ \ \ \	\$\begin{array}{c} \textbf{GS} \textbf{QS}	C6 SH 0 0 0 0 0 0 0 0 0 0 0 0 0 0 0 0 0 0	SV 10 10 10 10 10 10 10 1	P P 37.2 50.1 13.0 6.2 6.5 2.7 6.5 2.7 6.5 2.7	33 34 4 2 2 2 4 4 1 1 6 6 7 7 3 3 3 7 7 7 2 2 2 2 4 4 1 1 1 3 3 3 3 2 2 4 4 4 4	H 33 1 1 1 2 2 2 2 2 2 2 2 2 2 2 2 2 2 2	R E 6 1 1 1 1 1 1 1 1 1 1 1 1 1 1 1 1 1 1	R HR HR HR HR HR HR HR HR HR HR HR HR HR	#B 1 2 2 0 0 0 0 0 0 0 0 0 0 0 0 0 0 0 0 0	BB 13 20 8 29 23 8 1 27 27 20 21 11 22 2 2 2 2 2 13 14 2 2 10 34 3 3 40 19 18	\$\frac{\sqrt{\sq}}}}}}}\sqrt{\sqrt{\sqrt{\sqrt{\sqrt{\sqrt{\sqrt{\sqrt{\sqrt{\sqrt{\sqrt{\sqrt{\sqrt{\sqrt{\sqrt{\sqrt{\sq}}}}}}}\sqrt{\sqrt{\sint}}}}}}}}}}}}}}}}}}}}}}}}}}}}}}}}}}}}	0 WI	P BK 22 0 0 1 1 2 2 2 0 1 1 0 0 1 1 0 1 0 1	BB 22 22 22 22 22 22 22 22 22 22 22 22 2
derson, Nick rd, Luke osser, Cam ay, Sam rtiss, John rnandez, Raul sson, Kyle bert, Brian nsalves, Stephen idenberger, Trevor y, Tyler rge, Felix nda, Yorman ra, Confesor Blanc, Randy mbana, Logan jan, Hector rdgren, Miles terson, Brandon driguez, Dereck mero, Fernandy ashak, Cody eele, Keaton ewart, Kohl eofanopoulos, Michael in Steensel, Todd estphal, Luke	N	ERA 3 3 58 3 3 58 2 4 85 3 6 80 2 3 3 6 2 3 3 6 2 3 3 6 3 1 55 3 1 2 3 3 4 7 0 3 1 1 3 3 4 7 0 3 1 1 3 3 4 7 0 3 1 1 3 3 4 7 0 3 1 1 5 5 6 5 1 2 3 6 6 1 3 3 4 6 1 3 3 6 6 1 3 3 6 7 3 3 6 7 3 3 6 7 3 3 6 7 3 3 6 7 3 3 6	30 35 9 10 38 17 2 24 11 13 14 31 5 13 11 7 22 25 11 21 21 33 33 11 7	GS 0 0 0 0 0 0 0 0 0 0 0 0 0 0 0 0 0 0 0	CG SH O C C C SH O C C SH O C C SH O C C SH O C C SH O C C SH O C C SH O	SV 10 10 10 10 10 10 10 1	### 37.25 50.1 13.0 41.0 27.0 91.1 53.0 27.0 91.2 65.2 65.2 69.2 2.2 1.3 34.0 94.1 16.2 2.1 132.1 132.2 333.0	33 34 44 22 24 44 11 66 77 77 77 22 22 44 11 13 33 33 32 24 44 11 11 11 11 11 11 11 11 11 11 11 11	H 33 1 2 2 4 4 4 4 4 4 4 4 4 4 4 4 4 4 4 4 4	R E 6 1 1 1 1 1 1 1 1 1 1 1 1 1 1 1 1 1 1	R HR HR HR HR HR HR HR HR HR HR HR HR HR	#BB 1	BB 13 3 200 20 8 8 29 9 23 3 8 8 7 20 20 20 1 1 1 1 1 2 2 2 2 2 2 2 2 2 2	\$\frac{\sqrt{\sq}}}}}}}\sqrt{\sq}}}}}}}\sqrt{\sqrt{\sqrt{\sqrt{\sqrt{\sqrt{\sq}}}}}}\sqrt{\signat\sint{\sint\sint{\sint\sinq}}}}}}}\signt{\sintitita}}}}}}}}}}}}}}}}}}}}}}}}}}}}}}}}	0 WI	P BK	22 22 22 22 22 22 22 22 22 22 22 22 22

PLAYER	POS	RANK	CATEGORY
Jose Berrios	RHP	15th	Prospect in International League
Travis Blanke	enhorn 2B	18th	Prospect in Appalachian League
Byron Buxton	OF OF	2nd	Prospect in International League
Stephen Gon:	salves LHP	10th	Prospect in Florida State League
		13th	Prospect in Southern League
Nick Gordon	SS	4th	Prospect in Florida State League
Zack Granite	OF	17th	Prospect in Southern League
Alex Kirilloff	OF .	6th	Prospect in Appalachian League
Fernando Roi	mero RHP	13th	Prospect in Florida State League



SINGLE-A CEDAR RAPIDS

CEDAR RAPIDS KERNELS

Midwest League - Single-A (5th year) Kernels 2016 Record: 78-61 (2nd in Western) 950 Rockford Road SW Cedar Rapids, Iowa 52404 (319) 363-3887 FAX: (319) 363-5631

President	Greg Sevfer
Chief Executive Officer	
General Manager	Scott Wilson
Media Relations/Play-by-Play Radio	Morgan Hawk
Baseball Communications	Andrew Pantini

Stadium	Veterans Memorial Stadium
Capacity	5,300
	Tommy Watkins
Pitching Coach	J.P. Martinez
Hitting Coach	Brian Dinkelman
Trainer	Stephen Taylor



TOMMY WATKINS Manager

Born June 18, 1980...resides in Ft. Myers, FL...begins his first season as a minor league manager, and first season with Single-A Cedar Rapids...spent the previous seven seasons as a coach in the Twins organization, including 2016 as hitting coach for Double-A Chattanooga...was hitting coach for the Twins Single-A affiliate from 2010-15...was selected by Minnesota in the 38th round of the 1998 First-Year Player Draft from Riverdale High School in Florida...played 12 seasons in the Twins organization and appeared in nine games for the Twins in 2007, playing a majority at third base prior to being disabled with a lower abdominal strain in late August...hit .248 with 134 doubles, 31 home runs, 290 RBI and 426 runs scored in the Twins minor league system from 1998-2009.



BRIANDINKELMAN HITTING COACH

Born November 10, 1983 in Centralia, IL..resides in Centralia, IL..begins third season as a coach in the Twins organization and second as hitting coach for Single-A Cedar Rapids...spent 2015 as coach for GCL Twins...drafted by Twins in eighth round of 2006 First-Year Player Draft out of McKendree University (IL)...played eight

seasons in the Twins organization from 2006-13, including 23 games in 2011 for Minnesota where he hit .301 (22-for-73) with a double and four RBI.



J.P.MARTINEZ PITCHING COACH

Born June 8, 1982 in Metairie, LA...resides in Metairie, LA...begins third season as coach in Twins system and second as Single-A Cedar Rapids pitching coach... begancoaching career as the pitching coach for the GCL Twins in 2015...spent 2013-14 as head coach at Pope John Paul II High School in Stidell. 1A...drafted by Twins in

ninth round of 2004 First-Year Player Draft and played five seasons in the Twins organization from 2004-07 and in Baltimore's organization in 2008.

TWINS 2016 FULL SEASON LEADERS

Rochester - Chattanooga - Ft. Myers - Cedar Rapids BATTING PITCHING AVC Luis Arraez, Cedar Rapids..... Stephen Gonsalves, Chattanooga/Ft. Myers...... Dereck Rodriguez, Ft. Myers/Cedar Rapids..... AB Stephen Gonsalves, Chattanooga/Ft. Myers..... Zack Granite, Chattanooga.......526 R David Hurlbut, Roch./ Chatt. & Jason Wheeler, Roch./ Chatt. н Luis Arraez, Cedar Rapids......165 GS 2B Luis Arraez, Cedar Rapids......31 CG Felix Jorge, Chattanooga/Ft. Myers......3 3R Edgar Corcino, Chattanooga/ Ft. Myers......11 SV Trevor Hildenberger, Chattanooga/ Ft. Myers HR Daniel Palka, Rochester/ Chattanooga34 IP RBI Daniel Palka, Rochester/ Chattanooga 90 Kennys Vargas, Rochester 66 Sam Clay, Ft. Myers BB Adam Brett Walker, Chattanooga..... Sn QUALIFICATIONS: Batters (350-plus at-bats), Pitchers (100.0-plus innings) SB Zack Granite, Chattanooga..... *56 SIG Daniel Palka, Rochester/ Chattanooga 521 *led all full season minor leagues

	2000		201	6 CE	DAR	RAPI	OS F	INAL	STAT	ISTIC	25						
PLAYER	AVG	G	AB	R	Н	2B	3B	HR F	RBI S	F SH	НВ	BB	SO	SB	CS	Ε	OBP
Arraez, Luis	.347	114	475	67	165	31	3	3		3 4		31	51	3	3	10	.386
Blankenhorn, Travis	.286	25	91	11	26	5	2	1	12	0 1	2	8	28	2	1	1	.356
Cavaness, Christian	.201 .250	68	219	28	44	2	3	0	13	0 3	2	27	84	4	4	1	.294
Davis, Jaylin	.250	52	192	32	48	13	1	9	29	0 0	2 5	21	64	3	0	4	.339
Diemer, Austin	.222	10	36	3	8	1	0	1	3	0 0	0	3	12	- 1	1	0	.282
Fernandez, J.J.		117	435	50	98	26	2	10	52	6 0	8	36	115	2	2	8	.293
Garcia, Kevin	.248	38	145	12	36	8	0	1	11	0 0	2	7	29	1	0	8	.292
Guzman, Manuel	.182	30	88	14	16	1	0	0	3	1 0	0	14	12	4	3	3	.291
Hartong, Brad	.256	35	129	16	33	7	1	0	9	2 2	3	3	22	2	0	1	.285
Hayman, Bryant	.121	12	33	2 17	4	0	0	0	2	1 0	1	4	15	0	0	0	.231
Ibarra, Christian	.264	35	125	17	33	6	1	2		0 0	2	20	23	0	0	6	.374
Kihle, Daniel		49	193	35	50	5	0	2	17	1 1	3	14	50	5	2	1	.318
Lopez, Brandon	.286	18	70	8	20	3	0	0	7	1 0	2	- 11	16	0	0	4	.393
Miller, Sean	000	90	361	48	95	17	4	4	50	7 5	5	10	56	7	5	9	.287
Molina, Nelson		94	333	37	100	15	3	2	43	3 5	3	38	53	5	1	14	.374
Murphy, Max	.159	18	63	7	10	1	2	0	8	0 0	2	6	20	3	Ô	0	.254
Murray, A.J.		59	229	27	60	15	1	6	33	3 0	7	24	64	0	0	6	.346
Olson, Brian	.211	21	76	13	16	6	0	0	10	1 0		7	24	0	0	1	.274
Palacios, Jermaine	.222	71	261	34	58	8	3	1	28	1 2	3	18	39	3	4	1/1	.276
Paul, Chris		7	26	6	9	1	1	0	4	0 0	0	3	6	0	0	1	.414
Perez, Alex	.262	18	61	8	16	······	1	0	10	1 1	1	14	11	0	0	1	.403
Scoggins, Casey	.243	52	202	27	49		·····‡··	0	13	2 4	0	25	45	3	2	·····	.323
	.230	37	126	20	29	3	1	0		0 0		11	32	0	2	<u>1</u>	.297
Silva, Rainis Valera, Rafael P	.261	30	115	16	30	<u>S</u>	0	0		0 0	I	17	30	0	0	4	.366
						9	3				4	44			<u>)</u>		
Wade, LaMonte	.280	56	207	32	58	6	3	19	27	5 0 6 3		55	27		3	17	.410
Wiel, Zander	.259	128	501	75	130	27							125	00	0.5	17	.333
TEAM TOTAL	.259	139	4792	645	1241	223	44	65 5	72 4	7 31	63	471	1053	60	35	131	.330
PITCHER V		L ERA	G	GS	CG SH		IP		R	ER		HB	BB	SO	WP		BAA
	3 1	2.62	6	6	0 0		34.1		12	10		1	7	19	1	0	.285
	4 (12	0	0 0		20.0		3	2	0	0	3	28	0	0	.090
Beardsley, Tyler	$\begin{bmatrix} 1 & 2 \\ 0 & 2 \end{bmatrix}$	3.86	5 12	5	0 0		25.2	21	13	11	1	0	9	13	2	0	.219
		2 12.41		0	0 0		12.1	12	19	17	1	3	23	14	6		.267
Cederoth, Michael	4 (30	0	0 0		47.2		15	13		1	33	61	5	0	.200
Clay, Sam	5 4	3.39	14	14	0 0		74.1		32	28		5	38	83	7 5	1	.240
Cordy, Max Curtiss, John	1 2	3.00	15	0	0 0		27.0	23	12	9 0	1	3	15	33	5		.228
Curtiss, John	0 (6	0	0 0	2	8.0		0			1	2	17	2	0	.077
Cutura, Andro	3 1	5.14	6	6	0 0		28.0	25	17	16	0	3	15	28	6	0	.231
	0 (0.00	2	0	0 0		2.0	0	0	0		0	2	3	0		.000
Del Rosario, Eduardo	6 2	3.67	16	16	0 0	0	83.1	75 0 1 115	34	34	7	5	32	81	12	3	.244
Garcia, Kevin	1 (1	0 15	0 0	0	2.0	0	0	0	0	0	0	2	0	0	.000
Gibbons, Sam	7 (4.71	30	15	0 0		107.0	115	71	56	10	7	47	69	8		.276
Hackimer, Tom	1 3	2.39	21	0	0 0	5	26.1	21	12	7	1	7	12	26	0	0	.223
Irby, C.K.	1 2	2.53	14	0	0 0	1	21.1	18	8	6	1	0	7	24 37	3	0	.240
	6 2	0.74	9	9	1 1	0	61.0		6	5	0	7	11	37	5	0	.189
Lo, Kuo Hua) 2	2 60	25	0	0 0		45.0		24	13	4	3	31	42	7		.213
Lombana, Logan) (14	0	0 0		26.2	27	15	15	2		11 12	27	7 2 1	1	.262
			31	0	0 0		52.1	46	19	15	2	2	12	55	····- 1	0	.238
McIver, Anthony		2.58	31	U		10											.262
		2.58									2	2	22				
Nordgren, Miles) 2	2.58	17	13	1 0	0	89.2 17.0	92 11	39	29	2	2 2 2	22	80	8		
Nordgren, Miles Poppen, Sean		2 2.58 5 2.91 1 2.12	17 4	13	1 0	0	89.2 17.0	92 11	39 4	29	2 1	2 0 4	22	80 19		0	.180
Nordgren, Miles Poppen, Sean Ramirez, Williams	0 2 4 6 1 1 3 1	2 2.58 5 2.91 1 2.12 1 2.62	17 4 29	13 3 0	1 0 0 0 0 0	0 0 4	89.2 17.0 55.0	92 11 24	39 4 16	29 4 16	2 1 1 7	0	22 6 34	80 19 66	8 2 5	0	.180 .134
Nordgren, Miles Poppen, Sean Ramirez, Williams Rodriguez, Dereck		2 2.58 5 2.91 1 2.12 1 2.62 1 5.08	17 4 29 18	13 3 0 18	1 0 0 0 0 0 0 0	0 0 4 0	89.2 17.0 55.0 101.0	92 11 124 198	39 4 16 64	29 4 16 57	1 1 7	0	22 6 34 38	80 19 66 93		0 1 0	.180 .134 .254
Nordgren, Miles Poppen, Sean Ramirez, Williams Rodriguez, Dereck Romero, Fernando	0 2 4 6 1 1 3 1	2 2.58 5 2.91 1 2.12 1 2.62 1 5.08 1 1.93	17 4 29 18 5	13 3 0 18	1 0 0 0 0 0 0 0	0 0 4 0	89.2 17.0 55.0 101.0 28.0	92 11 24 98 18	39 4 16 64 6	29 4 16 57 6	1 1 7 0	0	22 6 34 38 5	80 19 66 93 25	8 2 5	0 1 0	.180 .134 .254 .186
Nordgren, Miles Poppen, Sean Ramirez, Williams Rodriguez, Dereck Romero, Fernando Stashak, Cody	0 2 4 6 1 1 3 1 4 1 4 1 8 5	2 2.58 5 2.91 1 2.12 1 2.62 1 5.08 1 1.93 5 3.16	17 4 29 18 5 18	13 3 0 18 5 17	1 0 0 0 0 0 0 0 0 0	0 0 4 0 0	89.2 17.0 55.0 101.0 28.0 105.1	92 11 24 98 18 90	39 4 16 64 6 38	29 4 16 57 6 37	4	0 4 7 1 3	22 6 34 38 5 30	80 19 66 93 25 80	8 2 5 11 3 7	0 1 0 1 0	.180 .134 .254 .186 .233
Nordgren, Miles Poppen, Sean Ramirez, Williams Rodriguez, Dereck Romero, Fernando Stashak, Cody Theofanopoulos, Michael	0 2 4 6 1 1 3 1 4 1 4 1 8 5	2 2.58 5 2.91 1 2.12 1 2.62 1 5.08 1 1.93 5 3.16 0 1.67	17 4 29 18 5 18 21	13 3 0 18 5 17	1 0 0 0 0 0 0 0 0 0 0 0	0 0 4 0 0 1	89.2 17.0 55.0 101.0 28.0 105.1 32.1	92 111 24 98 18 90 1 18	39 4 16 64 6 38 8	29 4 16 57 6 37 6	4 1	0 4 7 1 3	22 6 34 38 5 30 16	80 19 66 93 25 80 45	8 2 5 11 3 7 4	0 1 0 1 0	.180 .134 .254 .186 .233 .153
Nordgren, Miles Poppen, Sean Ramirez, Williams Rodriguez, Dereck Romero, Fernando Stashak, Cody Theofanopoulos, Michael Tillery, Zach	0 2 4 6 1 1 3 1 4 1 4 1 8 5 3 (2 2.58 5 2.91 1 2.12 1 2.62 1 5.08 1 1.93 5 3.16 0 1.67 1 8.10	17 4 29 18 5 18 21 6	13 3 0 18 5 17 0	1 0 0 0 0 0 0 0 0 0 0 0 0 0	0 0 4 0 0 1 0 2	89.2 17.0 55.0 101.0 28.0 105.1 32.1	92 111 24 98 18 90 1 18	39 4 16 64 6 38 8	29 4 16 57 6 37 6	4 1 0	0 4 7 1 3 0	22 6 34 38 5 30 16 10	80 19 66 93 25 80 45	8 2 5 11 3 7 4	0 1 0 1 0 0	.180 .134 .254 .186 .233 .153 .316
Nordgren, Miles Poppen, Sean Ramirez, Williams Rodriguez, Dereck Romero, Fernando Stashak, Cody Theofanopoulos, Michael Tillery, Zach Vasquez, Andrew	0 2 4 6 1 1 3 1 4 11 4 1 8 5 3 0	2 2.58 3 2.91 1 2.12 1 2.62 1 5.08 1 1.93 3 1.6 0 1.67 1 8.10 0 1.59	17 4 29 18 5 18 21 6 13	13 3 0 18 5 17 0	1 0 0 0 0 0 0 0 0 0 0 0 0 0 0 0 0 0 0 0	0 4 0 0 1 1 2 0 1	89.2 17.0 55.0 101.0 28.0 105.1 32.1 10.0 28.1	92 11 24 98 18 90 1 18 0 12 13	39 4 16 64 6 38 8 9 7	29 4 16 57 6 37 6 9	4 1 0 0	0 4 7 1 3 0 0 4	22 6 34 38 5 30 16 10	80 19 66 93 25 80 45 12	8 2 5 11 3 7 4 2	0 1 0 1 0 0	.180 .134 .254 .186 .233 .153 .316 .134
Nordgren, Miles Poppen, Sean Ramirez, Williams Rodriguez, Dereck Romero, Fernando Stashak, Cody Theofanopoulos, Michael Tillery, Zach Vasquez, Andrew	0 2 4 6 1 1 3 1 4 1 4 1 8 5 3 0 1 0	2 2.58 2 2.91 1 2.12 1 2.62 1 5.08 1 1.93 5 3.16 0 1.67 1 8.10 0 1.59 4 1.77	17 4 29 18 5 18 21 6	13 3 0 18 5 17 0	1 0 0 0 0 0 0 0 0 0 0 0 0 0	0 0 4 0 0 1) 2) 0) 1	89.2 17.0 55.0 101.0 28.0 105.1 32.1	92 11 24 98 18 90 1 18 0 12 1 13	39 4 16 64 6 38 8	29 4 16 57 6 37 6	4 1 0 0 4	0 4 7 1 3 0 0 4	22 6 34 38 5 30 16 10	80 19 66 93 25 80 45	8 2 5 11 3 7 4 2 2	0 1 0 1 0 0 0	.180 .134 .254 .186 .233 .153 .316

Year	Player J.T. Bruett	SB	Year 1999	Player	SB Year 2008	Player
1990	J.T. Bruett	52	1999	Cleatus Davidson		Ben Revere4
991	David Rivera		2000	Michael Restovich	. 19 2009	Ben Revere4
992	David Rivera	48	2001	Rafael Boitel	36 2010	Ben Revere3
993	Pat Howell	36	2002	Lew Ford	. 28 2011	Brian Dozier 2
994	Matt Lawton	42	2003	Jason Bartlett	41	Danny Santana2
995	Carlos Garcia	38	2004 2005	Josh Rabe	26 2012	Aaron Hicks
996	Armann Brown		2005	Scott Whitrock	25 2013	Byron Buxton5
997 998	Anthony Felston		2006	Alexi Casilla		Niko Goodrum3
998	Anthony Felston	*88	2007	Estarlin de los Santos		Tanner English 3
	nor leagues		2001	Steve Tolleson		Zack Granite*5



ROOKIE ELIZABETHTON

ELIZABETHTON TWINS

Appalachian League - Rookie (44th year) E-Twins 2016 Record: 36-31 (2nd in West) 136 South Sycamore Street Elizabethton, TN 37643 (423) 547-6441 FAX: (423) 547-6442

President Harold Mains
General Manager Mike Mains
Stadium Joe O'Brien Field
Canacity 2 500

Manager	Ray Smith
	Luis Ramirez
	Jeff Reed
Trainer	Davey La Croix



RAYSMITH MANAGER

Named manager 1/28/02, replacing Rudy Hernandez...born September 18, 1955...wife, Shelly...daughter, Hannah...resides in Johnson City, TM...begins 24th season overall as Elizabethton manager and 31st season on the E-town staff...led the 2016 E-Twins to his 14th postseason as manager, losing in the first round to Johnson City...led the E-Twins to the Appy League playoffs for 11 consecutive seasons 1992-2012...won his sixth Appy League title in 2012 and has led the club to the finals 11 times...won his first Appalachian League championship in 1989, followed by Appy League championships in 2003, 05, 07 and 08...named Rookie League Manager of the Year by Baseball America in 2005 after Elizabethton won the Appy League Championship, and again in 2006...was also named Appalachian League Manager of the Year in four consecutive seasons from 1989-92...signed with Twins as an undrafted free agent in 1977 and advanced to major leagues

in 1981...graduate of the University of Oregon.

RECORD AS MANAGER

RECORD AS MANAGER									
Year	Club	League	W	L	Pct.	Finish			
1987	Elizabethton	Appalachian	30	39	.435	2nd			
1988	Elizabethton	Appalachian	33	37	.471	4th			
1989	Elizabethton	Appalachian	47	21	.691	1st			
1990	Elizabethton	Appalachian	51	16	.761	1st			
1991	Elizabethton	Appalachian	39	29	.574	3rd			
1992	Elizabethton	Appalachian	49	17	.742	1st			
1993	Elizabethton	Appalachian	37	30	.552	1st			
1994	Elizabethton	Appalachian	36	30	.545	2nd			
2002	Elizabethton	Appalachian	37	30	.552	2nd			
2003	Elizabethton	Appalachian	42	24	.636	1st			
2004	Elizabethton	Appalachian	38	29	.567	2nd			
2005	Elizabethton	Appalachian	48	19	.716	1st			
2006	Elizabethton	Appalachian	42	26	.618	1st			
2007	Elizabethton	Appalachian	50	18	.735	1st			
2008	Elizabethton	Appalachian	41	25	.621	1st			
2009	Elizabethton	Appalachian	45	32	.584	1st			
2010	Elizabethton	Appalachian	41	25	.621	2nd			
2011	Elizabethton	Appalachian	42	26	.618	2nd			
2012	Elizabethton	Appalachian	43	22	.662	1st			
2013	Elizabethton	Appalachian	37	31	.544	3rd			
2014	Elizabethton	Appalachian	38	30	.559	1st			
2015	Elizabethton	Appalachian	34	34	.500	3rd			
2016	Elizabethton	Appalachian	36	31	.590	2nd			
Minor	League Totals		936	621	.601				

POSTSEASON PLAY

Year	Club	League	W	L	Pct.	Finish
1989	Elizabethton	Appalachian	2	0	1.000	Beat Pulaski 2-0 in finals
1992	Elizabethton	Appalachian	1	2	.000	Lost 2-1 to Bluefield in finals
1993	Elizabethton	Appalachian	0	2	.000	Lost 2-0 to Burlington in finals
2003	Elizabethton	Appalachian	2	1	.667	Beat Martinsville 2-1 finals
2005	Elizabethton	Appalachian	2	1	.667	Beat Danville 2-1 in finals
2006	Elizabethton	Appalachian	1	2	.333	Lost 2-1 to Danville in finals
2007	Elizabethton	Appalachian	2	0	1.000	Beat Danville 2-0 in finals
2008	Elizabethton	Appalachian	2	0	1.000	Beat Pulaski 2-0 in finals
2009	Elizabethton	Appalachian	0	2	.000	Lost to Danville 2-0 in finals
2010	Elizabethton	Appalachian	0	2	.000	Lost to Johnson City 2-0 in finals
2011	Elizabethton	Appalachian	1	2	.333	Lost to Bluefield 2-1 in 1st rd
2012	Elizabethton	Appalachian	4	2	.667	Beat Burlington 2-1 in finals
2014	Elizabethton	Appalachian	1	2	.333	Lost to Johnson City 2-1 in semi's
2016	Elizabethton	Appalachian	1	2	.333	Lost to Johnson City 2-1 in semi's
Postse	ason Totals		19	20	.487	



JEFFREED HITTING COACH

Born November 12, 1962...wife, Karen...son, Lance, and daughters, Lynzie and Lacie... resides in Elizabethton, TN...begins 16th season as coach at Elizabethton...member of Cincinnati's World Championship team in 1990...hit first major league home run June 4, 1986 off Toronto's Jim Acker...had first major league hit April 6, 1984 off Baltimore's Mike

Boddicker...selected by Minnesota in first round (12th overall) of the 1980 First-Year Player Draft...traded to Montreal along with pitchers Al Cardwood, Neal Heaton and Yorkis Perez in exchange for catcher Tom Nieto and pitcher Jeff Reardon February 3, 1987...brother Curt was a minor league outfielder in the San Diego and Chicago-NL organizations.



LUISRAMIREZ

Born June 20, 1973...resides in Valencia, VZ...begins third season as pitching coach for Elizabethton...spent two seasons as a coach forthe GCL Twins from 2013-14...spent 2006-13 as the pitching coordinator for the Twins Venezuelan Academy...also coaches in the Venezuelan Winter League for Tigres de Aragua since 2006...was a Caribbean

World Series bullpen coach for the Tigres four times...played 15 seasons of professional baseball in the Unites States, Venezuela, Columbia and Taiwan.

		201	6 E	LIZABI	10	ON F	INAL	STAT	STIC	:5						
AVG	G	AB	R	Н	2B	3B			SH	НВ	BB	SO	SB	CS	Ε	OBI
.297	34		30		7	1	9 2	29 1	0	2	8	33	3	0	7	.34
.204	31	98	16	20	5	1	2	8 0	0	2	11	38	2	1	9	.29
.275	55	207	21	57	14	2	6 2	29 3	0	2	7	42	3	1	2	.30
	6		4	4	0	0			0	0	3	4	0	0	0	.35
	12				1	0	7	12 0	0	- 1	4		2	0	0	.34
					15	2			0	0	12		0	0	4	.35
	24		7	17	Δ	1	1			0	4	29	3		5	.25
			1		1	0	<u>.</u>					2	0		3	.40
			25		7		2 1			3			2	1	5	.35
							1			1			<u>2</u>		3	.21
			16			1	2	15 0			13		1	1	3	.33
						·····-	4			2			I		3	.34
						1				4			0	1	4	
	45									4						.30
						<u>į</u>				3			4	0	b	.47
													2		<u>l</u> .	.31
					8					0					5	31
					1	0	0		0	2			0		3	.20
		187	33	56	4	1	0 1	3 1	1	. 0	13	34	. 7	6	8	.34
		61	8	9	1	2	0	3 0	0	1	7	18	0	0	0	.24
.250	13	40	2	10	0	0	0	7 0	1	1	5	2	0	0	3	.34
.167	4	12	0	2	0	0	0	0 0	0	0	0	7	0	0	0	.16
.255	67	2232	323	569	102	15	60 28			25	203	565	29	12	93	.32
wı	FRA	G	29	CG SH	CV	IP	н	R	FR	HR	HR	RR	cn.	WP	RK	BA
		7			1											.24
n 1		/	9							2			12			.17
1 7		12	2					22	27	2				7		.31
1/	2.10	14												/		.36
	3.10	3		0 0	<u>V</u>	3.2	9	4				4	9			.30
		15						/	/	0		0	43	4		
0 2		4							b	1	Z.			2	U	.22
2 2		13	0			25.2	21		11	2		13	28	5		.22
	4.15						15					1	8	2	0	.38
		19	0				39		21					1	3	.27
1 5	7.88	11			0		76	49	42	8			26	6	1	.36
3 2			9		1			31		5	3		32	5	0	.29
2 0	2.77	18	0	0 0	9		23	9	8	1	2	10		4	0	.240
2 3	2.97	8	8	0 0		36.1	34	18	12	2	6	18	38	4	0	.250
2 1	5.04	19	0	0 0	3	30.1	24	21	17	1	4	21	29	4 15	1	.21
	3.00	15	2	0 0	0	33.0	19	15	11	2	7	34	52	3	0	.162
0 1	3.00						45	29	28	3	0	15	40			
0 1			8	1 1	()	AX II						15	44	5	100	2/1
5 2	5.25	-11	8	1 1	0	48.0	ΔΛ	20			9		49 30	5 6	1	.24
5 2 5 0	5.25 5.40	11 16	0	1 1 0 0	0	31.2	44	24	19	3	1	14	30	5 6	0	.33
5 2	5.25	-11	8 0 0 10	1 1 0 0 0 0	0		45 44 6 40	24 24 2 22			1 2 4		49 30 15 59		0 0 0	.24 .33 .18 .22
	297 204 275 235 277 310 221 333 207 194 243 306 245 337 223 223 223 225 135 299 167 255 W L 2 0 0 1 1 7 1 0 0 2 2 2 2 2 2 3 3 0 0 2 2 2 2 2 1 3 5 2 9 0 2 2 2 2 2 3 3 0 0 2 2 2 2 2 2 3 3 0 0 2 2 2 2	297 34 204 31 275 55 235 6 277 12 310 46 221 24 333 5 207 45 194 31 243 36 306 55 245 43 337 27 223 34 135 25 299 47 225 48 135 25 299 47 255 67 W L ERA 2 0 2.65 6 7 W L ERA 2 0 2.65 6 7 W L ERA 2 0 2.65 6 7	AVG G AB 297 34 138 204 31 98 275 55 207 235 6 17 277 12 47 310 46 174 221 24 77 333 5 18 207 45 140 194 31 103 243 36 107 306 55 216 245 43 163 337 27 92 223 34 94 222 48 167 135 25 74 299 47 187 148 20 61 250 13 40 167 4 12 255 67 2232 W L ERA G 2 0 2 65 7 0 1 2 38 2 1 7 4 83 12 1 0 3 18 3 0 2 3 26 13 0 2 3 300 4 2 2 3 36 13 0 2 3 300 4 2 2 3 36 13 0 2 3 300 4 2 2 3 36 13 0 2 3 300 4 2 2 3 36 13 0 2 3 300 4 2 2 3 36 13 0 2 3 300 4 2 2 3 36 13 0 2 3 300 4 2 3 3 5 38 19 1 5 7.88 11 3 0 5 35 19 1 5 7.88 11 3 0 5 77 18	AVG 6 AB R 297 34 138 30 204 31 98 16 275 55 207 21 235 6 17 4 277 12 47 12 310 46 174 26 221 24 77 7 333 5 18 1 207 45 140 25 194 31 103 40 243 36 107 16 306 55 216 33 245 43 163 23 337 27 92 20 223 34 94 16 222 48 167 20 135 25 74 6 299 47 187 33 148 20 61 8 250 13 40 2 167 4 12 0 255 67 232 323 W L ERA 6 CS 2 0 2.65 7 5 0 1 2.38 2 2 1 7 4.83 12 8 1 0 3.18 3 0 0 2 3.26 13 0	AVG 6 AB R H 297 34 138 30 41 204 31 98 16 20 275 55 207 21 57 235 6 17 4 4 277 12 47 12 13 310 46 174 26 54 221 24 77 7 17 333 5 18 1 6 207 45 140 25 29 194 31 103 4 20 243 36 107 16 26 306 55 216 33 66 245 43 163 23 40 337 27 92 20 31 223 34 94 16 21 222 48 167 20 37 135 25 74 6 10 299 47 187 33 56 148 20 61 8 9 250 13 40 2 10 167 4 12 0 2 255 67 223 32 569 W L ERA 6 CS CG SH 2 0 2 65 7 5 0 0 1 2 38 2 2 0 0 1 7 4 83 12 8 1 0 1 0 3 18 3 0 0 0 0 1 2 3 86 13 0 0 0 0 2 3 30 4 4 0 0 0 2 3 30 4 4 0 0 0 2 3 30 4 4 0 0 0 2 3 30 4 4 0 0 0 2 3 30 4 4 0 0 0 2 3 30 4 4 0 0 0 2 3 30 4 4 0 0 0 2 3 30 4 4 0 0 0 2 3 30 4 4 0 0 0 2 3 36 13 0 0 0 0 0 2 3 30 4 4 0 0 0 1 4 15 4 0 0 0 0 0 1 4 15 4 0 0 0 0 1 4 15 4 0 0 0 0 1 4 15 4 0 0 0 0 1 4 15 7 88 11 11 0 0 3 0 5 35 19 0 0 0 0 1 4 15 7 88 11 11 0 0 3 2 5 33 11 9 1 0 2 0 2 77 18 0 0 0	AVG G AB R H 2B 297 34 138 30 41 7 204 31 98 16 20 5 275 55 207 21 57 14 235 6 17 4 4 0 277 12 47 12 13 1 310 46 174 26 54 15 221 24 77 7 17 4 333 5 18 1 6 1 207 45 140 25 29 7 194 31 103 4 20 5 243 36 107 16 26 6 306 55 216 33 66 6 337 27 92 20 31 5 223 34 94 16 <	AVG G AB R H 28 38 297 34 138 30 41 7 1 204 31 98 16 20 5 1 275 55 207 21 57 14 0 0 275 55 207 21 57 14 0 0 277 12 47 12 13 1 0 0 310 46 174 26 54 15 2 221 24 77 7 17 4 1 3333 5 18 1 6 1 0 207 45 140 25 29 7 2 20 1 24 1 103 4 20 5 0 243 36 107 16 26 6 1 3 306 9 1 2 243 36 10 </td <td>AVG G AB R H 2B 3B HR R 297 34 138 30 41 7 1 9 6 204 31 98 16 20 5 1 2 275 55 207 21 57 14 2 6 6 235 6 17 4 4 0 0 0 0 277 12 47 12 13 1 0 7 310 46 174 26 54 15 2 9 5 221 24 77 7 17 4 1 1 3333 5 18 1 6 1 0 0 0 207 45 140 25 29 7 2 2 194 31 103 4 20 5 0 1 243 36 107 16 26 6 1 2 3306 55 216 33 66 9 1 7 244 3 163 23 40 6 0 4 3337 27 92 20 31 5 1 0 223 34 94 16 21 3 0 0 223 34 94 16 21 3 0 0 2222 48 167 20 37 8 0 10 135 25 74 6 10 1 0 0 299 47 187 33 56 4 1 0 255 13 40 2 10 0 0 0 255 67 223 323 569 102 15 60 26 W L ERA G GS CG SH SV IP H 2 0 2 65 7 5 0 0 1 34 0 26 250 13 40 2 10 0 0 0 0 255 67 232 323 569 102 15 60 26 W L ERA G GS CG SH SV IP H 2 0 2 65 7 5 0 0 1 34 0 26 2 0 2 65 7 5 0 0 1 34 0 26 2 0 3 36 13 0 0 0 5 5 2 6 2 0 2 3 36 13 0 0 0 0 5 19 1 11 0 2 3 300 4 4 0 0 0 18 0 14 2 2 3 36 13 0 0 0 0 5 2 9 0 2 3 36 13 0 0 0 0 5 2 9 1 4 15 4 0 0 0 0 8 2 15 3 0 5 35 19 0 0 0 3 3 35 1 39 1 5 7 88 11 11 0 0 0 48 0 78 2 0 2 77 18 0 0 0 9 26 0 28</td> <td>AVG G AB R H 2B 3B HR RBI SE 297 34 138 30 41 7 1 9 29 1 204 31 98 16 20 5 1 2 8 0 275 55 207 21 57 14 2 6 29 3 235 6 17 4 4 0 0 0 0 0 0 0 277 12 47 12 13 1 0 7 12 0 3310 46 174 26 54 15 2 9 37 12 0 221 24 77 7 17 4 1 1 1 7 7 3333 5 18 1 6 1 0 0 1 1 7 0 221 24 77 7 17 4 1 1 7 7 0 3333 5 18 1 6 1 0 0 1 0 1 0 207 45 140 25 29 7 2 2 15 0 1 9 3 243 36 107 16 26 6 1 2 15 0 306 55 216 33 66 9 1 7 33 3 245 43 163 23 40 6 0 4 15 1 3337 27 92 20 31 5 1 0 9 1 222 3 4 76 20 31 5 1 0 9 1 223 34 94 16 21 3 0 0 3 0 3 0 2222 48 167 20 37 8 0 10 32 1 2229 48 167 20 37 8 0 10 32 1 2220 48 167 20 37 8 0 10 32 1 225 0 13 40 2 10 0 0 5 0 3 10 250 13 40 2 10 1 0 0 5 0 250 13 40 2 10 1 0 0 0 7 0 255 67 223 32 323 569 102 15 60 282 14 W L ERA G GS CG SH SV IP H R 2 0 2 265 7 5 0 0 1 34.0 32 14 3 1 2 8 1 0 1 50.1 63 32 14 3 0 5 35 19 0 0 0 5 52 21 11 3 0 2 3 36 13 0 0 0 5 52 2 14 3 0 5 35 19 0 0 0 0 3 35.1 39 25 1 5 7 88 11 11 0 0 0 48.0 76 49 3 0 5 33 1 9 1 10 0 0 0 8 2 11 3 0 5 35 19 0 0 0 0 3 35.1 39 25 1 5 7 88 11 11 0 0 0 48.0 76 49 3 2 5 33 11 9 1 0 1 49.0 58 31 2 0 2 77 18 0 0 0 9 26.0 23 9</td> <td>AVG G AB R H 2B 3B HR RBI SF SH 297 34 138 30 41 7 1 9 29 1 0 204 31 98 16 20 5 1 2 8 0 0 275 55 207 21 57 14 2 6 29 3 0 235 6 17 4 4 0</td> <td>AVG G AB R H 2B 3B HR RBI SF SH HB 297 34 138 30 41 7 1 9 29 1 0 2 204 31 98 16 20 5 1 2 8 0 0 2 275 55 207 21 57 14 2 6 29 3 0 2 235 6 17 4 4 0 0 0 0 0 0 0 0 0 0 277 12 47 12 13 1 0 7 12 0 0 1 3310 46 174 26 54 15 2 9 37 1 0 0 221 24 77 7 17 4 1 1 7 7 0 0 0 3333 5 18 1 6 1 0 0 1 0 0 1 0 0 0 0 207 45 140 25 29 7 2 2 15 0 1 9 3 0 1 243 36 107 16 26 6 1 2 15 0 1 9 3 0 1 244 3 16 3 3 6 6 9 1 7 3 3 3 0 2 2 245 3 4 16 21 3 0 0 3 3 0 1 243 36 107 16 26 6 1 2 15 0 0 3 3 0 1 244 3 163 23 40 6 0 4 15 0 0 2 3366 55 216 33 66 9 1 7 3 3 3 0 2 2 245 43 163 23 40 6 0 4 15 0 0 2 337 27 92 20 31 5 1 0 9 1 0 3 222 3 48 16 20 3 3 8 60 9 1 7 33 3 0 2 224 8 16 20 3 3 56 4 1 0 1 3 0 0 3 0 1 1 222 48 16 20 3 3 8 10 1 1 0 0 0 1 0 0 135 25 74 6 10 1 0 0 5 0 0 2 299 47 187 33 56 4 1 0 13 1 1 0 148 20 61 8 9 1 2 0 3 1 1 0 148 20 61 8 9 1 2 0 3 0 0 3 0 1 1 250 13 40 2 10 0 0 0 7 0 7 0 1 1 167 4 12 0 2 0 0 0 0 0 7 0 1 1 167 4 12 0 2 0 0 0 0 0 0 0 0 0 0 0 255 67 223 23 323 569 102 15 60 282 14 4 25 W L ERA G GS CG SH SV IP H R R ER HR 2 0 2 265 7 5 0 0 1 340 32 12 0 0 0 2 3.86 13 0 0 0 5 52 2 2 1 12 11 2 3 0 5 3.86 13 0 0 0 0 55 2 2 1 12 11 2 3 0 5 3.86 13 0 0 0 0 55 2 2 1 12 11 2 3 0 5 3.86 13 0 0 0 0 55 2 2 1 12 11 2 3 0 5 3.86 13 0 0 0 0 55 2 2 1 12 11 2 3 0 5 3.86 13 0 0 0 0 8 25 2 2 1 12 11 2 3 0 1 4 4 0 0 0 0 18.0 14 8 6 1 2 2 3 86 13 0 0 0 0 55 2 2 1 12 11 2 3 0 5 3.86 13 0 0 0 0 8 25 2 2 1 12 11 2 3 0 5 3.81 11 10 0 0 48.0 76 49 42 8 3 2 5 3.31 11 9 1 0 1 490 58 31 29 5 2 0 2 77 18 0 0 0 9 26.0 23 9 8 8</td> <td>AVG G AB R H 2B 3B HR RBI SF SH HB BB 297 34 138 30 41 7 1 9 29 1 0 2 8 204 31 98 16 20 5 1 2 8 0 0 2 1 275 55 207 21 57 14 2 6 29 3 0 2 7 235 6 17 4 4 0 0 0 0 0 0 1 4 310 46 174 26 54 15 2 9 37 1 0 0 12 221 24 77 7 17 4 1 1 0 0 1 0 0 1 2 2 2 15 0 0</td> <td>AVG G AB R H 2B 3B HR RBI SF SH HB BB SQ 297 34 138 30 41 7 1 9 29 1 0 2 8 33 204 31 98 16 20 5 1 2 8 0 0 2 11 38 275 55 207 21 57 14 2 6 29 3 0 2 7 42 235 6 17 4 4 0 0 0 0 0 0 0 0 0 0 3 4 277 12 47 12 133 1 0 7 12 0 0 1 4 23 310 46 174 26 54 15 2 9 37 1 0 0 12 35 221 24 77 7 17 4 1 1 1 7 0 0 0 0 4 29 33 33 5 18 1 6 1 0 0 1 1 0 0 1 0 0 0 2 2 2 2 207 45 140 25 29 37 1 0 0 12 35 333 5 18 1 6 1 0 0 1 1 0 0 1 0 0 0 2 2 2 2 207 45 140 25 29 7 2 2 15 0 1 3 3 28 44 194 31 103 4 20 5 0 1 9 3 3 0 1 2 44 6 24 3 36 107 16 26 6 6 1 2 15 0 0 1 3 3 28 44 194 31 103 4 20 5 0 1 9 3 3 0 1 2 44 6 24 3 163 23 40 6 0 4 15 0 0 2 1 3 2 2 1 3 3 1 0 2 1 1 32 2 2 2 3 34 94 16 21 3 0 0 3 3 0 1 1 1 1 1 7 2 2 2 2 4 16 2 2 3 3 4 94 16 21 3 0 0 3 0 1 1 1 1 1 1 1 1 1 2 2 2 2 3 3 4 94 16 21 3 0 0 3 0 1 1 1 1 1 1 1 1 1 2 2 2 2 3 3 4 94 16 21 3 0 0 3 0 0 1 1 1 1 1 1 1 1 1 1 2 2 2 2 3 3 4 94 16 21 3 0 0 3 0 0 0 0 2 2 4 16 2 2 3 3 4 0 2 10 0 0 0 0 0 2 4 2 4 16 2 2 3 3 0 0 3 0 1 1 1 1 1 1 1 1 1 1 1 1 1 1</td> <td>AVG G AB R H 28 3B HR RBI SF SH HB BB SO SB 297 34 138 30 41 7 1 9 29 1 0 2 8 33 3 204 31 98 16 20 5 1 2 8 0 0 2 11 38 2 275 55 207 21 57 14 2 6 29 3 0 2 7 42 3 235 6 17 4 4 0 0 0 0 0 0 0 0 0 3 4 0 277 12 47 12 13 1 0 7 12 0 0 1 4 23 2 310 46 174 26 54 15 2 9 37 1 0 0 12 35 0 221 24 77 7 17 4 1 1 1 7 0 0 0 4 29 3 333 5 18 1 6 1 6 1 0 0 1 0 0 1 0 0 2 2 2 0 207 45 140 25 29 7 2 2 2 15 0 1 3 28 44 2 243 36 107 16 26 6 1 2 15 0 1 3 28 44 2 243 36 107 16 26 6 1 2 15 0 0 2 11 32 46 0 244 3 163 23 40 6 0 4 15 0 0 9 1 0 3 21 1 32 0 245 43 163 23 40 6 0 4 15 0 0 2 11 32 0 3337 27 92 20 31 5 1 0 9 1 7 33 3 0 2 11 32 0 3337 27 92 20 31 5 1 0 9 1 7 33 3 0 2 11 32 0 3337 27 92 20 31 5 1 0 9 1 7 33 3 0 2 11 32 0 3337 27 92 20 31 5 1 0 9 1 7 33 3 0 2 11 32 0 3337 27 92 20 31 5 1 0 9 1 7 33 3 0 1 1 1 1 7 2 2222 48 167 20 37 8 0 10 3 2 1 0 0 2 2 3 0 235 67 232 323 569 102 15 60 282 14 4 25 203 565 29 W L ERA G GS CG SH SV IP H R RBI SF SH HB BB SO 2 0 2 65 7 5 0 0 1 3 40 2 10 0 0 0 0 0 0 0 0 0 0 0 0 0 0 0 0 0</td> <td>AVG G AB R H 2B 3B HR RBI SF SH HB BB SO SB CS 297 34 138 30 41 7 1 9 29 1 0 2 8 33 3 0 204 31 98 16 20 5 1 2 8 0 0 2 11 38 2 1 275 55 207 21 57 14 2 6 29 3 0 2 7 42 3 1 235 6 17 4 4 0 0 0 0 0 0 0 0 0 3 4 0 0 277 12 47 12 13 1 0 7 12 0 0 1 4 23 2 0 3310 46 174 26 54 15 2 9 37 1 0 0 12 35 0 0 221 24 77 7 17 4 1 1 7 7 0 0 0 4 29 3 0 3333 5 18 1 6 1 0 0 1 0 0 0 0 0 2 2 2 0 0 207 45 140 25 29 7 2 2 2 15 0 1 3 28 44 2 0 243 36 107 16 26 6 1 2 15 0 1 3 3 3 0 2 11 32 0 1 346 37 92 20 31 5 1 0 9 1 0 0 2 13 41 1 1 306 55 216 33 66 9 1 7 33 3 0 2 11 32 10 0 223 34 36 107 16 26 6 1 2 15 0 0 2 13 41 1 1 306 55 26 37 92 20 31 5 1 0 9 1 0 3 21 19 4 0 223 34 94 16 21 3 0 0 3 0 1 1 11 17 2 1 222 48 16 20 37 8 0 10 32 1 0 0 233 37 27 92 20 31 5 1 0 9 1 0 3 21 19 4 0 223 34 94 16 21 3 0 0 3 0 1 1 11 17 2 1 222 48 16 20 37 8 0 10 32 1 0 0 2 33 34 7 6 239 47 187 33 56 4 1 0 13 1 1 17 17 2 1 222 48 16 20 37 8 0 10 32 1 0 0 2 4 16 0 0 243 36 107 16 26 6 1 2 15 0 0 2 13 41 1 1 306 55 216 33 66 9 1 7 33 3 0 2 11 32 0 1 244 3 163 35 64 9 1 7 33 3 0 2 11 32 0 0 3337 27 92 20 31 5 1 0 9 1 0 3 21 19 4 0 223 34 94 16 21 3 0 0 3 0 1 1 11 17 2 1 2222 48 16 20 37 8 0 10 32 1 0 0 2 4 16 0 0 299 47 187 33 56 4 1 0 13 1 1 11 17 2 1 2222 48 16 20 37 8 0 10 32 1 0 0 2 4 16 0 0 2550 13 40 2 10 0 0 0 7 0 1 1 5 2 0 0 2550 13 40 2 10 0 0 0 0 0 0 0 0 0 0 0 0</td> <td>AVG G AB R H 2B 3B HR RBI SF SH HB BB SO SB CS E 297 34 138 30 41 7 1 9 29 1 0 2 8 33 3 0 7 204 31 98 16 20 5 1 2 8 0 0 2 11 38 2 1 9 275 55 207 21 57 14 2 6 29 3 0 0 2 7 42 3 1 2 235 6 17 4 4 0 0 0 0 0 0 0 0 0 0 3 4 0 0 0 277 12 47 12 13 1 0 7 12 0 0 1 4 23 2 0 0 3310 46 174 26 54 15 2 9 37 1 0 0 12 35 0 0 4 221 24 77 7 17 4 1 1 1 7 0 0 0 4 29 3 0 5 3333 5 18 1 6 1 6 1 0 0 1 0 0 0 0 0 2 2 2 0 0 3 207 45 140 25 29 7 2 2 15 0 1 3 28 44 2 1 5 336 107 16 26 6 1 2 15 0 1 3 3 0 2 1 3 41 1 1 3 306 55 216 33 66 9 1 7 33 3 0 2 11 32 2 1 0 0 5 3337 27 92 20 31 5 1 0 9 1 7 33 3 0 2 11 32 2 1 0 0 5 3337 27 92 20 31 5 1 0 9 1 7 33 3 0 2 11 1 1 1 7 2 1 1 2222 48 167 20 37 8 0 10 3 2 1 1 1 1 1 7 2 1 1 2224 48 16 20 3 3 66 9 1 7 33 3 0 2 1 1 32 2 1 0 0 5 3337 27 92 20 31 5 1 0 9 1 1 0 3 2 1 1 1 1 1 7 2 1 1 2222 48 16 20 3 3 56 4 1 0 3 0 0 3 0 1 1 1 1 1 7 2 1 1 2224 48 16 20 3 3 7 8 0 10 32 1 0 0 2 1 3 3 1 1 1 1 7 2 1 1 2222 48 16 7 20 3 3 8 0 10 3 2 1 0 0 2 2 3 2 0 0 3 299 47 187 33 56 4 1 0 13 1 1 0 0 1 1 1 5 2 0 0 2 3 299 47 187 33 36 6 9 1 2 0 5 0 1 9 3 0 1 1 1 1 1 7 2 1 1 2222 48 167 20 3 3 8 0 10 32 1 0 0 2 2 3 3 3 4 0 0 3 299 47 187 33 56 4 1 0 3 3 1 1 1 1 1 7 2 1 1 2222 48 167 20 3 7 8 0 10 32 1 0 0 2 2 3 2 0 0 3 299 47 187 33 56 4 1 0 3 3 1 1 3 1 1 7 5 2 0 0 3 3 299 47 187 33 56 4 1 0 3 3 1 1 1 1 1 7 7 0 0 0 2 4 6 0 0 0 3 250 13 40 2 10 0 0 0 0 7 0 1 1 5 2 2 6 3 3 4 0 250 13 40 2 10 0 0 0 0 0 0 0 0 0 0 0 0 0 0 0 0 0</td>	AVG G AB R H 2B 3B HR R 297 34 138 30 41 7 1 9 6 204 31 98 16 20 5 1 2 275 55 207 21 57 14 2 6 6 235 6 17 4 4 0 0 0 0 277 12 47 12 13 1 0 7 310 46 174 26 54 15 2 9 5 221 24 77 7 17 4 1 1 3333 5 18 1 6 1 0 0 0 207 45 140 25 29 7 2 2 194 31 103 4 20 5 0 1 243 36 107 16 26 6 1 2 3306 55 216 33 66 9 1 7 244 3 163 23 40 6 0 4 3337 27 92 20 31 5 1 0 223 34 94 16 21 3 0 0 223 34 94 16 21 3 0 0 2222 48 167 20 37 8 0 10 135 25 74 6 10 1 0 0 299 47 187 33 56 4 1 0 255 13 40 2 10 0 0 0 255 67 223 323 569 102 15 60 26 W L ERA G GS CG SH SV IP H 2 0 2 65 7 5 0 0 1 34 0 26 250 13 40 2 10 0 0 0 0 255 67 232 323 569 102 15 60 26 W L ERA G GS CG SH SV IP H 2 0 2 65 7 5 0 0 1 34 0 26 2 0 2 65 7 5 0 0 1 34 0 26 2 0 3 36 13 0 0 0 5 5 2 6 2 0 2 3 36 13 0 0 0 0 5 19 1 11 0 2 3 300 4 4 0 0 0 18 0 14 2 2 3 36 13 0 0 0 0 5 2 9 0 2 3 36 13 0 0 0 0 5 2 9 1 4 15 4 0 0 0 0 8 2 15 3 0 5 35 19 0 0 0 3 3 35 1 39 1 5 7 88 11 11 0 0 0 48 0 78 2 0 2 77 18 0 0 0 9 26 0 28	AVG G AB R H 2B 3B HR RBI SE 297 34 138 30 41 7 1 9 29 1 204 31 98 16 20 5 1 2 8 0 275 55 207 21 57 14 2 6 29 3 235 6 17 4 4 0 0 0 0 0 0 0 277 12 47 12 13 1 0 7 12 0 3310 46 174 26 54 15 2 9 37 12 0 221 24 77 7 17 4 1 1 1 7 7 3333 5 18 1 6 1 0 0 1 1 7 0 221 24 77 7 17 4 1 1 7 7 0 3333 5 18 1 6 1 0 0 1 0 1 0 207 45 140 25 29 7 2 2 15 0 1 9 3 243 36 107 16 26 6 1 2 15 0 306 55 216 33 66 9 1 7 33 3 245 43 163 23 40 6 0 4 15 1 3337 27 92 20 31 5 1 0 9 1 222 3 4 76 20 31 5 1 0 9 1 223 34 94 16 21 3 0 0 3 0 3 0 2222 48 167 20 37 8 0 10 32 1 2229 48 167 20 37 8 0 10 32 1 2220 48 167 20 37 8 0 10 32 1 225 0 13 40 2 10 0 0 5 0 3 10 250 13 40 2 10 1 0 0 5 0 250 13 40 2 10 1 0 0 0 7 0 255 67 223 32 323 569 102 15 60 282 14 W L ERA G GS CG SH SV IP H R 2 0 2 265 7 5 0 0 1 34.0 32 14 3 1 2 8 1 0 1 50.1 63 32 14 3 0 5 35 19 0 0 0 5 52 21 11 3 0 2 3 36 13 0 0 0 5 52 2 14 3 0 5 35 19 0 0 0 0 3 35.1 39 25 1 5 7 88 11 11 0 0 0 48.0 76 49 3 0 5 33 1 9 1 10 0 0 0 8 2 11 3 0 5 35 19 0 0 0 0 3 35.1 39 25 1 5 7 88 11 11 0 0 0 48.0 76 49 3 2 5 33 11 9 1 0 1 49.0 58 31 2 0 2 77 18 0 0 0 9 26.0 23 9	AVG G AB R H 2B 3B HR RBI SF SH 297 34 138 30 41 7 1 9 29 1 0 204 31 98 16 20 5 1 2 8 0 0 275 55 207 21 57 14 2 6 29 3 0 235 6 17 4 4 0	AVG G AB R H 2B 3B HR RBI SF SH HB 297 34 138 30 41 7 1 9 29 1 0 2 204 31 98 16 20 5 1 2 8 0 0 2 275 55 207 21 57 14 2 6 29 3 0 2 235 6 17 4 4 0 0 0 0 0 0 0 0 0 0 277 12 47 12 13 1 0 7 12 0 0 1 3310 46 174 26 54 15 2 9 37 1 0 0 221 24 77 7 17 4 1 1 7 7 0 0 0 3333 5 18 1 6 1 0 0 1 0 0 1 0 0 0 0 207 45 140 25 29 7 2 2 15 0 1 9 3 0 1 243 36 107 16 26 6 1 2 15 0 1 9 3 0 1 244 3 16 3 3 6 6 9 1 7 3 3 3 0 2 2 245 3 4 16 21 3 0 0 3 3 0 1 243 36 107 16 26 6 1 2 15 0 0 3 3 0 1 244 3 163 23 40 6 0 4 15 0 0 2 3366 55 216 33 66 9 1 7 3 3 3 0 2 2 245 43 163 23 40 6 0 4 15 0 0 2 337 27 92 20 31 5 1 0 9 1 0 3 222 3 48 16 20 3 3 8 60 9 1 7 33 3 0 2 224 8 16 20 3 3 56 4 1 0 1 3 0 0 3 0 1 1 222 48 16 20 3 3 8 10 1 1 0 0 0 1 0 0 135 25 74 6 10 1 0 0 5 0 0 2 299 47 187 33 56 4 1 0 13 1 1 0 148 20 61 8 9 1 2 0 3 1 1 0 148 20 61 8 9 1 2 0 3 0 0 3 0 1 1 250 13 40 2 10 0 0 0 7 0 7 0 1 1 167 4 12 0 2 0 0 0 0 0 7 0 1 1 167 4 12 0 2 0 0 0 0 0 0 0 0 0 0 0 255 67 223 23 323 569 102 15 60 282 14 4 25 W L ERA G GS CG SH SV IP H R R ER HR 2 0 2 265 7 5 0 0 1 340 32 12 0 0 0 2 3.86 13 0 0 0 5 52 2 2 1 12 11 2 3 0 5 3.86 13 0 0 0 0 55 2 2 1 12 11 2 3 0 5 3.86 13 0 0 0 0 55 2 2 1 12 11 2 3 0 5 3.86 13 0 0 0 0 55 2 2 1 12 11 2 3 0 5 3.86 13 0 0 0 0 55 2 2 1 12 11 2 3 0 5 3.86 13 0 0 0 0 8 25 2 2 1 12 11 2 3 0 1 4 4 0 0 0 0 18.0 14 8 6 1 2 2 3 86 13 0 0 0 0 55 2 2 1 12 11 2 3 0 5 3.86 13 0 0 0 0 8 25 2 2 1 12 11 2 3 0 5 3.81 11 10 0 0 48.0 76 49 42 8 3 2 5 3.31 11 9 1 0 1 490 58 31 29 5 2 0 2 77 18 0 0 0 9 26.0 23 9 8 8	AVG G AB R H 2B 3B HR RBI SF SH HB BB 297 34 138 30 41 7 1 9 29 1 0 2 8 204 31 98 16 20 5 1 2 8 0 0 2 1 275 55 207 21 57 14 2 6 29 3 0 2 7 235 6 17 4 4 0 0 0 0 0 0 1 4 310 46 174 26 54 15 2 9 37 1 0 0 12 221 24 77 7 17 4 1 1 0 0 1 0 0 1 2 2 2 15 0 0	AVG G AB R H 2B 3B HR RBI SF SH HB BB SQ 297 34 138 30 41 7 1 9 29 1 0 2 8 33 204 31 98 16 20 5 1 2 8 0 0 2 11 38 275 55 207 21 57 14 2 6 29 3 0 2 7 42 235 6 17 4 4 0 0 0 0 0 0 0 0 0 0 3 4 277 12 47 12 133 1 0 7 12 0 0 1 4 23 310 46 174 26 54 15 2 9 37 1 0 0 12 35 221 24 77 7 17 4 1 1 1 7 0 0 0 0 4 29 33 33 5 18 1 6 1 0 0 1 1 0 0 1 0 0 0 2 2 2 2 207 45 140 25 29 37 1 0 0 12 35 333 5 18 1 6 1 0 0 1 1 0 0 1 0 0 0 2 2 2 2 207 45 140 25 29 7 2 2 15 0 1 3 3 28 44 194 31 103 4 20 5 0 1 9 3 3 0 1 2 44 6 24 3 36 107 16 26 6 6 1 2 15 0 0 1 3 3 28 44 194 31 103 4 20 5 0 1 9 3 3 0 1 2 44 6 24 3 163 23 40 6 0 4 15 0 0 2 1 3 2 2 1 3 3 1 0 2 1 1 32 2 2 2 3 34 94 16 21 3 0 0 3 3 0 1 1 1 1 1 7 2 2 2 2 4 16 2 2 3 3 4 94 16 21 3 0 0 3 0 1 1 1 1 1 1 1 1 1 2 2 2 2 3 3 4 94 16 21 3 0 0 3 0 1 1 1 1 1 1 1 1 1 2 2 2 2 3 3 4 94 16 21 3 0 0 3 0 0 1 1 1 1 1 1 1 1 1 1 2 2 2 2 3 3 4 94 16 21 3 0 0 3 0 0 0 0 2 2 4 16 2 2 3 3 4 0 2 10 0 0 0 0 0 2 4 2 4 16 2 2 3 3 0 0 3 0 1 1 1 1 1 1 1 1 1 1 1 1 1 1	AVG G AB R H 28 3B HR RBI SF SH HB BB SO SB 297 34 138 30 41 7 1 9 29 1 0 2 8 33 3 204 31 98 16 20 5 1 2 8 0 0 2 11 38 2 275 55 207 21 57 14 2 6 29 3 0 2 7 42 3 235 6 17 4 4 0 0 0 0 0 0 0 0 0 3 4 0 277 12 47 12 13 1 0 7 12 0 0 1 4 23 2 310 46 174 26 54 15 2 9 37 1 0 0 12 35 0 221 24 77 7 17 4 1 1 1 7 0 0 0 4 29 3 333 5 18 1 6 1 6 1 0 0 1 0 0 1 0 0 2 2 2 0 207 45 140 25 29 7 2 2 2 15 0 1 3 28 44 2 243 36 107 16 26 6 1 2 15 0 1 3 28 44 2 243 36 107 16 26 6 1 2 15 0 0 2 11 32 46 0 244 3 163 23 40 6 0 4 15 0 0 9 1 0 3 21 1 32 0 245 43 163 23 40 6 0 4 15 0 0 2 11 32 0 3337 27 92 20 31 5 1 0 9 1 7 33 3 0 2 11 32 0 3337 27 92 20 31 5 1 0 9 1 7 33 3 0 2 11 32 0 3337 27 92 20 31 5 1 0 9 1 7 33 3 0 2 11 32 0 3337 27 92 20 31 5 1 0 9 1 7 33 3 0 2 11 32 0 3337 27 92 20 31 5 1 0 9 1 7 33 3 0 1 1 1 1 7 2 2222 48 167 20 37 8 0 10 3 2 1 0 0 2 2 3 0 235 67 232 323 569 102 15 60 282 14 4 25 203 565 29 W L ERA G GS CG SH SV IP H R RBI SF SH HB BB SO 2 0 2 65 7 5 0 0 1 3 40 2 10 0 0 0 0 0 0 0 0 0 0 0 0 0 0 0 0 0	AVG G AB R H 2B 3B HR RBI SF SH HB BB SO SB CS 297 34 138 30 41 7 1 9 29 1 0 2 8 33 3 0 204 31 98 16 20 5 1 2 8 0 0 2 11 38 2 1 275 55 207 21 57 14 2 6 29 3 0 2 7 42 3 1 235 6 17 4 4 0 0 0 0 0 0 0 0 0 3 4 0 0 277 12 47 12 13 1 0 7 12 0 0 1 4 23 2 0 3310 46 174 26 54 15 2 9 37 1 0 0 12 35 0 0 221 24 77 7 17 4 1 1 7 7 0 0 0 4 29 3 0 3333 5 18 1 6 1 0 0 1 0 0 0 0 0 2 2 2 0 0 207 45 140 25 29 7 2 2 2 15 0 1 3 28 44 2 0 243 36 107 16 26 6 1 2 15 0 1 3 3 3 0 2 11 32 0 1 346 37 92 20 31 5 1 0 9 1 0 0 2 13 41 1 1 306 55 216 33 66 9 1 7 33 3 0 2 11 32 10 0 223 34 36 107 16 26 6 1 2 15 0 0 2 13 41 1 1 306 55 26 37 92 20 31 5 1 0 9 1 0 3 21 19 4 0 223 34 94 16 21 3 0 0 3 0 1 1 11 17 2 1 222 48 16 20 37 8 0 10 32 1 0 0 233 37 27 92 20 31 5 1 0 9 1 0 3 21 19 4 0 223 34 94 16 21 3 0 0 3 0 1 1 11 17 2 1 222 48 16 20 37 8 0 10 32 1 0 0 2 33 34 7 6 239 47 187 33 56 4 1 0 13 1 1 17 17 2 1 222 48 16 20 37 8 0 10 32 1 0 0 2 4 16 0 0 243 36 107 16 26 6 1 2 15 0 0 2 13 41 1 1 306 55 216 33 66 9 1 7 33 3 0 2 11 32 0 1 244 3 163 35 64 9 1 7 33 3 0 2 11 32 0 0 3337 27 92 20 31 5 1 0 9 1 0 3 21 19 4 0 223 34 94 16 21 3 0 0 3 0 1 1 11 17 2 1 2222 48 16 20 37 8 0 10 32 1 0 0 2 4 16 0 0 299 47 187 33 56 4 1 0 13 1 1 11 17 2 1 2222 48 16 20 37 8 0 10 32 1 0 0 2 4 16 0 0 2550 13 40 2 10 0 0 0 7 0 1 1 5 2 0 0 2550 13 40 2 10 0 0 0 0 0 0 0 0 0 0 0 0	AVG G AB R H 2B 3B HR RBI SF SH HB BB SO SB CS E 297 34 138 30 41 7 1 9 29 1 0 2 8 33 3 0 7 204 31 98 16 20 5 1 2 8 0 0 2 11 38 2 1 9 275 55 207 21 57 14 2 6 29 3 0 0 2 7 42 3 1 2 235 6 17 4 4 0 0 0 0 0 0 0 0 0 0 3 4 0 0 0 277 12 47 12 13 1 0 7 12 0 0 1 4 23 2 0 0 3310 46 174 26 54 15 2 9 37 1 0 0 12 35 0 0 4 221 24 77 7 17 4 1 1 1 7 0 0 0 4 29 3 0 5 3333 5 18 1 6 1 6 1 0 0 1 0 0 0 0 0 2 2 2 0 0 3 207 45 140 25 29 7 2 2 15 0 1 3 28 44 2 1 5 336 107 16 26 6 1 2 15 0 1 3 3 0 2 1 3 41 1 1 3 306 55 216 33 66 9 1 7 33 3 0 2 11 32 2 1 0 0 5 3337 27 92 20 31 5 1 0 9 1 7 33 3 0 2 11 32 2 1 0 0 5 3337 27 92 20 31 5 1 0 9 1 7 33 3 0 2 11 1 1 1 7 2 1 1 2222 48 167 20 37 8 0 10 3 2 1 1 1 1 1 7 2 1 1 2224 48 16 20 3 3 66 9 1 7 33 3 0 2 1 1 32 2 1 0 0 5 3337 27 92 20 31 5 1 0 9 1 1 0 3 2 1 1 1 1 1 7 2 1 1 2222 48 16 20 3 3 56 4 1 0 3 0 0 3 0 1 1 1 1 1 7 2 1 1 2224 48 16 20 3 3 7 8 0 10 32 1 0 0 2 1 3 3 1 1 1 1 7 2 1 1 2222 48 16 7 20 3 3 8 0 10 3 2 1 0 0 2 2 3 2 0 0 3 299 47 187 33 56 4 1 0 13 1 1 0 0 1 1 1 5 2 0 0 2 3 299 47 187 33 36 6 9 1 2 0 5 0 1 9 3 0 1 1 1 1 1 7 2 1 1 2222 48 167 20 3 3 8 0 10 32 1 0 0 2 2 3 3 3 4 0 0 3 299 47 187 33 56 4 1 0 3 3 1 1 1 1 1 7 2 1 1 2222 48 167 20 3 7 8 0 10 32 1 0 0 2 2 3 2 0 0 3 299 47 187 33 56 4 1 0 3 3 1 1 3 1 1 7 5 2 0 0 3 3 299 47 187 33 56 4 1 0 3 3 1 1 1 1 1 7 7 0 0 0 2 4 6 0 0 0 3 250 13 40 2 10 0 0 0 0 7 0 1 1 5 2 2 6 3 3 4 0 250 13 40 2 10 0 0 0 0 0 0 0 0 0 0 0 0 0 0 0 0 0

	TWINS FARM CLUBS YEAR-BY-YEAR OVERALL RECORDS													
YEAR	AFFILIATES	WON	LOST	PCT.	YEAR	AFFILIATES	WON	LOST	PCT.	YEAR	AFFILIATES	WON	LOST	PCT.
1961	7	436	457	.488	1981	5	329	296	.526	2001	6	368	312	.541
962	7	417	444	.484	1982	5	304	326	.483	2002	6	368	313	.540
963	7	426	458	.482	1983	5	316	317	.499	2003	6	343	339	.503
964	7	365	493	.426	1984	5	329	299	.524	2004	6	341	338	.502
965	8	508	426	.544	1985	5	319	317	.502	2005	6	364	316	.535
966	8	489	432	.531	1986	5	290	340	.460	2006	6	355	309	.535
967	8	488	390	.556	1987	5	285	350	.449	2007	6	382	307	.554
968	8	483	405	.544	1988	6	336	299	.529	2008	6	362	319	.532
969	8	410	463	.470	1989	6	364	326	.528	2009	6	358	328	.522
970	8	416	455	.478	1990	6	375	316	.543	2010	6	303	378	.445
971	8	444	425	.511	1991	6	334	349	.489	2011	6	372	387	.490
972	7	423	446	.487	1992*	6	360	319	.530	2012	6	360	326	.525
973	6	382	363	.513	1993	6	342	338	.503	2013	6	411	345	.544
974	5	347	264	.568	1994	6	343	340	.502	2014	6	409	354	.536
975	5	349	268	.566	1995	6	347	328	.514	2015	6	403	356	.531
976	5	320	301	.515	1996	6	357	329	.520	2016	6	416	351	.542
977	5	304	323	.485	1997	6	357	330	.520	TOTALS	A FINE	20,680	19,585	.514
978	5	356	273	.566	1998	6	378	312	.548	* Door	not include Mi	raala (Ca O	n toom)	09.47
979	5	306	316	.492	1999	6	342	347	.496	- Does	not include Mi	iacie (CO-O	p (eaiii)	
980	5	322	310	.509	2000	6	367	317	.537	5 To 1				



GULF COAST LEAGUE

GULF COAST LEAGUE TWINS

Gulf Coast League - Rookie (28th year) GCL Twins 2016 Record: 39-29 (2nd in South)

Club

14110 Six Mile Cypress Parkway Ft. Myers, FL 33912 (239) 533-7640 FAX: (239) 485-2448

Finich

StadiumBill Smith Field at CenturyLink Sports Complex
ManagerRamon Borrego
Pitching CoachVirgil Vasquez

Pitching Coach	Cibney Bello
Hitting Coach	Toby Gardenhire
Trainer	Axel Lopez



RAMONBORREGO MANAGER

Named manager 7/7/10, replacing Chris Heintz..born June 7, 1978 in Maracay, VZ...resides in Mariara, 2009 Carabobo, VZ...begins his seventh season as manager of the GCL Twins and eighth overall season with the club 2013 after coaching GCL in 2010...was the field manager of the Twins Dominican 2016

2009	DSL Twins	DR Academy	46	23	.667	3rd in division
2011	GCL Twins	Gulf Coast	31	29	.517	2nd in division
2012	GCL Twins	Gulf Coast	33	27	.550	2nd in division
2013	GCL Twins	Gulf Coast	33	27	.467	3rd in division
2014	GCL Twins	Gulf Coast	23	37	.383	4th in division
2015	GCL Twins	Gulf Coast	27	32	.458	3rd in division
2016	GCL Twins	Gulf Coast	39	29	.574	2nd in division
Minor	232	204	.532	All Services		

RECORD AS MANAGER

Republic Baseball Academy in 2009...was the coach of the Twins Venezuelan Baseball Academy from 2004-08...was a player in the

Twins organization from 1996-2002...originally signed by Minnesota as an undrafted free agent October 9, 1995.



VIRGIL VASQUEZ PITCHING COACH

Born June 7, 1982 in Santa Barbara, CA... beginning his third season as pitching coach for GCL Twins...ended his playing career with the Twins as a pitcher with Double-A New Britain and Triple-A Rochester in 2014... selected by the Tigers in the seventh round of the 2003 First-Year Player Draft out of UC Santa Barbara...signed by the Twins

as a minor league free agent December 11, 2012 and played two seasons between Double-A and Triple-A...played seven seasons in the minor leagues going 100-86, 4.23 ERA (1627.0 IP, 765 ER)...spent parts of two seasons in the majors with Detroit (2007) and Pittsburgh (2009), going 2-6, 6.60 ERA (61.1 IP, 45 ER) in 19 appearances (10 starts).



CIBNEYBELLO PITCHING CDACH/REHAB

Born September 10, 1982 in La Guaira, Venezuela...resides in Gilbert, AZ with his wife and children...begins his second season as coach in the Twins organization, both with the GCL Twins...spent two seasons as pitching coach for Single-A Clinton in the Mariners organization..spent the 2012-13 seasons with the Arizona League Mariners...

originally signed as an undrafted free agent in 2000 with the Seattle Mariners...spent a total of eight seasons in the minor league system...played in the Mexican League in 2008...in 2009 and 2010, he had various stints within the Can-American and Golden Independent Leagues...in 2011, was a pitching coach intern for the AZL Mariners working under Gary Wheelock.



TOBYGARDENHIRE

Begins first season as a coach in the Twins organization...head coach at UW-Stout from 2012-16...finished with an 81-117 overall record...during his tenure Stout earned 14 All-WIAC selections and three players were selected as WIAC Scholar-Athletes... spent summer of 2016 working with the GCL Twins...has been a hitting and fielding

instructor with the Twins Training Academy in Blaine, as a hitting and fielding instructor from 2009-11, and was a defensive fielding instructor with LPA Baseball in Roseville from 2005-09...played with the German National Baseball Team in attempt to qualify for the World Baseball Classic... played college ball at the University of Arkansas-Fort Smith Junior College, Southwest Missouri State and University of Illinois...played summer ball for Rochester in the Northwoods League, earning the most inspirational player award in 2005...drafted by the Twins in 2002 and again in 2005... played in the Twins organization from 2005-11...wife, Lindsay...son of former Twins manager and current Diamondbacks bench coach Ron Gardenhire.

			5	016	GCL T	WIN	5 FI	NAL	STA	TIS	ICS							
PLAYERS	AVG	G	AB	R	Н	2B	3B	HR	RBI	SF	SH	НВ	BB	SO	SB	CS	E	OBP
Aluko, Isaiah	.133	5	15	3	2	0	0	1	2	0	0	0	2	7	0	0	0	.235
Alvarez, Jhon	.259	25	58	6	15	2	0	0	3	1	0	0	11	11	0	0	2	.371
Andrade, Jorge	.239	14	46	8	11	4	- 1	0	6	- 1	2	0	9	16	5	2	2	.357
Arias, Jean Carlos	.202	45	124	14	25	4	2	0	9	1	3	1	10	28	7	3	0	.265
Baddoo, Akil	.178	38	107	15	19	0	2	2	15	- 1	0	1	18	36	8	1	2	.299
Blanco, Dominic	.300	7	20	0	6	1	0	0	3	0	0	Û	3	8	0	0	2	.391
Cronin, Joe	.198	24	81	6	16	1	0	1	7	1	1	5	9	17	7	3	1	.313
Davis, Tyree	.216	34	97	10	21		2	1	Λ	Ü.		j	o	44	Λ	5		.290
English, Tanner	.333	3	9	1	3	0	2	-	4	0	0	T		5	4		0	.455
		34	99			<u>V</u>	1	1		1	0	0	4	42	0	0	0	
Featherstone, Zach	.212		20	9	21		1	0	0	1		3		42	<u>†</u>	1		.295
Gamez, Juan		7		2	<u>3</u>	0	0	<u>V</u>		0	I		2		<u>þ</u>			.261
Guzman, Manuel	.200	l Ĭ	35	4	/	0	0	0	İ	0	Q	j	3	4	5	4	<u>l</u> .	.282
Hartong, Brad	.333	2	6	2.	2	0	0	0	0	0	0	0			2	0	0	.429
Hazard, Justin	.280	25	93	9	26	6	0	1	8	1	1	0	1	16	1	1	0	.284
Hutcheon, Dane	.216	34	97	15	21	2	. 0	0	6	0	3	1	14	21	5	2	3	.321
Kendrick, Kolton	.073	14	41	1	3	0	0	1	1	0	0	1	. 7	24	0	. 1	4	.224
Marrero, Lean	.290	36	107	10	31	6	1	2	12	1	2	0	5	16	5	3	1	.319
Martinez, Luis	.357	4	14	2	5	3	0	0	2	0	0	0	2	4	1	1	0	.438
Meneses, Heiker	.257	13	35	6	9	0	0	0	4	0	0	2	6	8	1	1	1	.395
Miranda, Jose	.227	55	185	14	42	7	1	1	20	3	2	Δ	19	36	Δ	5	8	.308
Morel, Emmanuel	.116	32	86	7	10	2	0	0	4	1	Δ		13	36	Λ	3	3	.230
Munoz, Gorge	.256	54	199	23	51	13	1	2	18	<u>-</u>	1	6	13	37	13	3	10	.314
	.375	3	133	25	3	2	1	0	2	0	0	0	113	2	15	0	10	.444
Murphy, Max				·····		4	0				0	0	<u>†</u>				U	
Olson, Brian	.217	10	23	<u>1</u> .	5	3		0	0	0	U	U	2	9	0	0	I	.357
Rortvedt, Ben	.203	20	59	3	12	3	0	0	3	0	İ	······Ť	<u>S</u>	8	0	0	Ŭ	.277
Salva, Kidany	.179	18	56	4	10	ļ		0	6	I	0	0	3	13	<u>l</u>	0	0	.217
Tapia, Roni	.127	20	55	5	7	1	0	3	5	0	0	0	3	29	0	l	2	.172
Valera, Rafael P	.250	1	4	l	1	1	0	0	1	. 0	0	0	1	2	<u> </u>	0	0	.400
Whitefield, Aaron	.298	51	191	30	57	7	0	2	17	2	- 1	4	19	47	31	9	5	.370
TEAM TOTAL	.225	61	1970	212	444	80	12	18	169	20	23	32	205	530	107	49	61	.306
PITCHER	W L	ERA	G	GS	CG SH	SV	IP		н	R	ER	HR	НВ	ВВ	SO	WP	ВК	BAA
Anderson, Brady	2 0	0.98		4	0 0	0	27.2		8	3	3	0	2		25			.182
Balazovic, Jordan		1.97		6	0 0		32.0			0	7			2 5 8	16			.217
Beeker, Clark	2 1 2 1	2.51	12	0	0 0	1 2	32.1	2	7	9 11	9	0	/		40		1	.218
	1 4	2.47	11	10	0 0		43.2	2			12	0	6	26	47		3	.176
Clemensia, Taylor	1 4			10		0			/	24		0	6					
De Jesus, Miguel	3 1	2.06	/	/	0 0	0	35.0		3	8 13	8	2		11	34		0	.183
Farfan, Onas	1 2	3.48	19	0	0 0	4	31.0	2	3	13	12		4	12	36	3	0	.215
Fox, Tyler	2 3	3.10		10	0 0	1	52.1	4	2	20	18	1	3	11	36	1	0	.215
Gamez, Juan	0 0	2.45	3	0	0 0	0	3.2	3	2	1	1	0	0	3	27 27	1	0	.167
Gomez, Moises	4 0	1.19	14	1	0 0	0	37.2	3	4	7	5	0	3	12	27	4	0	.246
Grogan, Quin	0 1	2.25	1	1	0 0	0	4.0		3	1	1	0	0	1	4	1	0	.214
Hellquist, Bo	5 3	2.25	- 11	10	0 0	0	52.0	4	9	17	13	2	2	7	46	Δ	1	.245
rby, C.K.	1 0	0.00		0	0 0	0	1.0			0	0	0	0	0			0	.000
	0 2	17.18		0	0 0	0	3.2	······	2	7	7	1	0	8	2 5	3	0	.182
Innes Matt		3.67		0	0 0	3	27.0	2	1	11	11	0	1	11	29		0	.240
lones, Matt	1 2	0.07	10				17.1	2	7	17	17	0		6	17		0	.240
Kelly, Garrett	1 3	0 00	19				17.1		1	1/	1/	U	1 100					
Kelly, Garrett Martinez, Daniel	2 0	8.83		0	0 0		E 0		2	0	Δ.	^	0			4		
Kelly, Garrett Martinez, Daniel McGuff, Patrick	2 0 0 0	8.83 0.00	4	0	0 0	2	5.2		3	0	0	0	0	0	9			.158
Kelly, Garrett Martinez, Daniel McGuff, Patrick Pearce, Callan	2 0 0 0	8.83 0.00 1.99	4 18	0	0 0	2	5.2 31.2	2	7	13	0 7	0	3	0 12	9 28	2	0	.158
Kelly, Garrett Martinez, Daniel McGuff, Patrick Pearce, Callan Schutte, Matz	2 0 0 0 2 2 1 0	8.83 0.00 1.99 3.00	18 13	0 0 0	0 0 0 0 0 0	2	5.2 31.2 21.0	2	7 6	13 9	7 7	0		0 12 7	9 28 11	3	0 1 0	.158 .233 .213
Kelly, Garrett Martinez, Daniel McGuff, Patrick Pearce, Callan Schutte, Matz Strecker, Zach	2 0 0 0 2 2 1 0 0 1	8.83 0.00 1.99 3.00 3.27	4 18 13 17	0 0 0	0 0 0 0 0 0 0 0	2 0 6	5.2 31.2 21.0 33.0	2 1 3	7 6 5	13 9 15	7 7 12	0	3 5 1	0 12 7 8	28 11 28	2 3 4	0 1 0 2	.158 .233 .213 .278
Kelly, Garrett Martinez, Daniel McGuff, Patrick Pearce, Callan Schutte, Matz	2 0 0 0 2 2 1 0	8.83 0.00 1.99 3.00	4 18 13 17	0 0 0	0 0 0 0 0 0	2	5.2 31.2 21.0	2 1 3	7 6 5 4	13 9	7 7	0	3	0 12 7	9 28 11	3	0 1 0 2	.158 .233 .213

PROFESSIONAL DEBUT IN THE TWINS ORGANIZATION TWINS 40-MAN ROSTER AND SPRING INVITES WHO MADE THEIR PROFESSIONAL DEBUT IN THE TWINS ORGANIZATION

Player	Pro Debut
Jose Berrios	6/29/12 with GCL Twins
Byron Buxton	6/22/12 with GCL Twins
J.T. Chargois	7/11/12 with Elizabethton
Brian Dozier	6/30/09 with GCL Twins
Tyler Duffey	7/11/12 with Elizabethton
Mitch Garver	6/22/13 with Elizabethton
Kyle Gibson	4/8/10 with Ft. Myers
Stephen Gonsal	ves 7/5/13 with GCL Twins
Niko Goodrum	6/25/10 with GCL Twins
Nick Gordon	6/19/14 with Elizabethton

Player	Pro Debut
Zack Granite	.6/21/13 with Elizabethton
Felix Jorge	6/3/11 with DSL Twins
Max Kepler	6/21/10 with GCL Twins
Joe Mauer	.7/23/01 with Elizabethton
Mason Melotakis	6/20/12 with Elizabethton
Ryan O'Rourke	.6/24/10 with Elizabethton
Glen Perkins	7/6/04 with Elizabethton
Jorge Polanco	5/29/10 with DSL Twins
	.6/22/14 with Elizabethton
Taylor Rogers	.6/23/12 with Elizabethton

Player	Pro Debut
	6/2/12 with DSL Twins
	6/21/10 with GCL Twins
	5/28/11 with DSL Twins
Miguel Sano	7/5/10 with GCL Twins
Danny Santana	5/31/08 with DSL Twins
	7/11/13 with Elizabethton
Michael Tonkin	8/3/08 with GCL Twins
Kennys Vargas	6/23/09 with GCL Twins
Engelb Vielma	6/2/12 with DSL Twins
Alex Wimmers	8/21/10 with Ft. Myers

DOMINICAN SUMMER LEAGUE TWINS

2017 DOMINICAN REPUBLIC DEVELOPMENT ACADEMY STAFF

Asdrubal Estrada	Manager
Manuel Santana	Pitching Coach
Jimmy Alvarez	
Leury Bonilla	Hitting Coach
Jairo Rodriguez	
Wladimir Morales	Trainer
Juan Carlos Pinto	Strength & Conditioning Coach
Fred Guerrero	Coordinator of Latin American Scouting

Luis Lajara	Scout - Southwest D.R.
Eduardo Soriano	
Manuel Luciano	Scout - Santiago
Eury Luis	Scout - Eastern D.R.
Francisco Solano	Academy Administrator
Carlos Naut	Academy Assistant
	Clubhouse/Laundry
	Kitchen and Housekeeping Provider
	Education Provider
	English Language Services Provider

2016 DSL FINAL STATISTICS																	
PLAYER	AVG	G	AB	R	Н	2B	3B	HR RB	I SF	SH	НВ	BB	SO	SB	CS	E	OBP
Calcano, Mariano	.206	32	102	9	21	4	1	4 15		0	3	9	41	0	0	- 1	.287
Cuesto, Darling	.245	44	143	23	35	. 5	1	1 16		0	5	25	27	6	2	9	.376
De La Cruz, Yeremi	.244	38	135	19	33	6	1	3 21	1 3	0	2	9	25	1	1	9	.295
Duran, Moris	.208	34	101	17	21	6	1	1 9	2	2	2	14	28 17	5	3	8	.295 .311
Encarnacion, Yeltsin	.220	43	159	22	35	6	1	0 17	7 0	1	3	14 23	17	7	5	15	.330
Henriquez, Zaino	.161	22	62	4	10	1	0	0 2	2 1	1	1	7	14	2	1	2	.254
Herrera, Edgar	.317	51 9	186	32	59	11	3	0 14	1 0	0	2	15	14 5	2	2	2	.374
Javier, Wander	.308	9	26	7	8	3	0	2 (6 0	0	0	4	5	0	0	1	.400
Maldonado, Humberto	.283	48	166	21	47	11	3	1 24	4 4	0	2	21	56	14	10	4	.363
Marte, Agustin	.263	46	160	23	42	4	1	0 14	4 0	0 5	0	21 25	37	15	5	14	.362
Martinez, Juan	.242	41	124	18	30	8	2	1 19	9 3	0	3	22	31	2	4	1	.362
Parra, Jorge	.294	45	160	17	47	5	4	0 23	3 4	0	1	12 5	30	7	6	2	.339
Perez, Yeison	.272	31	103	11	28	7	0	3 13	3 1	1	4	5	13	0	0	7	.327
Santana, Ruben	.248	44	145	16	36	3	2	0 13	3 3	2	1	11	26	5	6	10	.300
Tademo, Victor	.311	51	177	42	55	16	1	1 22	2 1	0	4	19	22	21	4	13	.388
Tejada, Oliver	.273	3	11	0	3	0	0	0 (0	0	0	1	0	- 0	0	.273
Tovar, Antonio	.270	52	189	24	51	10	1	2 24		1	3	21	30	0 5	3	0	.350
Vasquez, Samuel	.181	49	138	25	25	4	3	0 1		2	4	21 15	35	8	4	3	.277
TEAM TOTAL	.256	70	2287	330	586	110	25	19 263	3 26	15	40	257	452	100	56	122	.338
PITCHER	W L	ERA	G		CG SH	SV	IP	Н	R	ER	HR	НВ	BB	SO	WP	BK	BAA
Acosta, Melvi	5 2	3.20	14	14	0 0	0	70.1	74	32	25	0	3	14	57	8	0	.273
Balbuena, Erick	0 1	11.00	7	0	0 0	0	9.0	12	12	11	1	1	10	6	8	0	.343
Bellorin, Luis	0 5	6.87	13	10	0 0	0	36.2		22	20	2	1					
Bermudez, Jose								40	32	28			22	31	8	0	.278
	1 4	6.07	20	0	0 0	5	29.2	35	22	20	1	2	14	31 26	8	0	.292
Castro, Cristian	1 4 0 0	6.07 9.82	20 11	0	0 0 0 0	5 0	29.2 11.0	35 19	22 18	20 12	1 0	2 2	14 9	26 7	4		.292
Colina, Edwar	0 0 1 3	6.07 9.82 2.30	20 11 14	0 0 13	0 0 0 0 0 0	0	29.2 11.0 58.2	35 19 43	22 18 21	20 12 15	1 0 1	2 2 3	14 9 26	26 7 52		0 2 0	.292 .388 .200
Colina, Edwar Cruz, Amilcar		6.07 9.82 2.30 4.09	20 11 14 16	0 0 13 0	0 0 0 0 0 0 0 0	0	29.2 11.0 58.2 33.0	35 19 43 38	22 18	20 12 15 15	1 0 1 1	3 1	14 9 26 9	26 7 52 25	4		.292 .388 .200 .284
Colina, Edwar Cruz, Amilcar Feliz, Danny	0 0 1 3	6.07 9.82 2.30 4.09 2.30	20 11 14 16 10	0 0 13 0	0 0 0 0 0 0 0 0 0 0	0	29.2 11.0 58.2 33.0 15.2	35 19 43 38 9	22 18 21 19 7	20 12 15 15	1 0 1 1 2	2 2 3 1 0	14 9 26 9	26 7 52 25 12	4	0 2 0	.292 .388 .200 .284 .164
Colina, Edwar Cruz, Amilcar Feliz, Danny Garcia, Pedro	0 0 1 3 2 2 1 1 5 1	6.07 9.82 2.30 4.09 2.30 2.17	20 11 14 16	0 0 13 0 0	0 0 0 0 0 0 0 0 0 0 0 0	0 0 0 1	29.2 11.0 58.2 33.0 15.2 62.1	35 19 43 38	22 18 21 19 7 17	20 12 15 15 4 15	1 0 1 1 2	3 1 0 5	14 9 26 9 10 24	26 7 52 25 12 69	4 2 8 7 7 2	0 2 0	.292 .388 .200 .284 .164
Colina, Edwar Cruz, Amilcar Feliz, Danny Garcia, Pedro Herrera, Edgar	0 0 1 3 2 2 1 1 5 1 0 0	6.07 9.82 2.30 4.09 2.30 2.17 0.00	20 11 14 16 10 14	0 0 13 0 0 14	0 0 0 0 0 0 0 0 0 0 0 0 0 0	0 0 0 1 0	29.2 11.0 58.2 33.0 15.2 62.1 0.1	35 19 43 38 9 39	22 18 21 19 7 17	20 12 15 15 4 15	1 1 2 1 0	3 1 0 5	14 9 26 9 10 24	26 7 52 25 12 69 0	4 2 8 7 7 2 0	0 2 0	.292 .388 .200 .284 .164 .181
Colina, Edwar Cruz, Amilcar Feliz, Danny Garcia, Pedro	0 0 1 3 2 2 1 1 5 1	6.07 9.82 2.30 4.09 2.30 2.17 0.00 2.88	20 11 14 16 10 14 1	0 0 13 0 0 14 0	0 0 0 0 0 0 0 0 0 0 0 0	0 0 0 1	29.2 11.0 58.2 33.0 15.2 62.1 0.1 40.2	35 19 43 38 9 39 1 40	22 18 21 19 7 17 0 16	20 12 15 15 4 15 0	1 0 1 1 2 1 0 2	3 1 0 5	14 9 26 9 10 24 0	26 7 52 25 12 69 0	4 2 8 7 7 2	0 2 0	.292 .388 .200 .284 .164 .181 .500
Colina, Edwar Cruz, Amilcar Feliz, Danny Garcia, Pedro Herrera, Edgar Marin, Andriu Mojica, Juan	0 0 1 3 2 2 1 1 5 1 0 0	6.07 9.82 2.30 4.09 2.30 2.17 0.00 2.88 2.47	20 11 14 16 10 14 1 20 14	0 0 13 0 0 14 0 0	0 0 0 0 0 0 0 0 0 0 0 0 0 0 0 0	0 0 0 1 0	29.2 11.0 58.2 33.0 15.2 62.1 0.1 40.2 62.0	35 19 43 38 9 39 1 40 43	22 18 21 19 7 17 0 16 17	20 12 15 15 4 15 0 13	1 1 2 1 0	3 1 0 5 0 4 4	14 9 26 9 10 24 0 15	26 7 52 25 12 69 0 36 73	4 2 8 7 7 2 0 4 4	0 2 0	.292 .388 .200 .284 .164 .181 .500 .248
Colina, Edwar Cruz, Amilicar Feliz, Danny Garcia, Pedro Herrera, Edgar Marin, Andriu Mojica, Juan Pena, Juan	0 0 1 3 2 2 1 1 5 1 0 0 4 3 5 2 0 1	6.07 9.82 2.30 4.09 2.30 2.17 0.00 2.88 2.47 31.35	20 11 14 16 10 14 1 20 14	0 0 13 0 0 14 0 0 13	0 0 0 0 0 0 0 0 0 0 0 0 0 0 0 0 0 0	0 0 0 1 0 0 4 0	29.2 11.0 58.2 33.0 15.2 62.1 0.1 40.2 62.0 10.1	35 19 43 38 9 39 1 40 43	22 18 21 19 7 17 0 16 17 42	20 12 15 15 4 15 0 13 17 36	1 1 2 1 0	3 1 0 5 0 4 4 4	14 9 26 9 10 24 0 15 22 39	26 7 52 25 12 69 0 36 73	4 2 8 7 7 2 0	0 2 0 0 1 0 0 1 1	.292 .388 .200 .284 .164 .181 .500 .248 .197 .349
Colina, Edwar Cruz, Amilear Feliz, Danny Garcia, Pedro Herrera, Edgar Marin, Andriu Mojica, Juan Pena, Juan Ramirez, Daulin	0 0 1 3 2 2 1 1 5 1 0 0 4 3 5 2 0 1 0 3	6.07 9.82 2.30 4.09 2.30 2.17 0.00 2.88 2.47 31.35 10.57	20 11 14 16 10 14 1 20 14 15 14	0 0 13 0 0 14 0 0 13 0	0 0 0 0 0 0 0 0 0 0 0 0 0 0 0 0 0 0 0	0 0 0 1 0 0 4	29.2 11.0 58.2 33.0 15.2 62.1 0.1 40.2 62.0 10.1 15.1	35 19 43 38 9 39 1 40 43 15	22 18 21 19 7 17 0 16 17 42 21	20 12 15 15 4 15 0 13 17 36 18	1 1 2 1 0 2 3	3 1 0 5 0 4 4	14 9 26 9 10 24 0 15 22 39	26 7 52 25 12 69 0 36 73 8	4 2 8 7 7 2 0 4 4	0 2 0	.292 .388 .200 .284 .164 .181 .500 .248 .197 .349
Colina, Edwar Cruz, Amilcar Feliz, Danny Garcia, Pedro Herrera, Edgar Marin, Andriu Mojica, Juan Pena, Juan Ramirez, Daulin Rivas, Elvis	0 0 1 3 2 2 1 1 5 1 0 0 4 3 5 2 0 1	6.07 9.82 2.30 4.09 2.30 2.17 0.00 2.88 2.47 31.35 10.57 3.90	20 11 14 16 10 14 1 20 14 15 14	0 0 13 0 0 14 0 0 13 0	0 0 0 0 0 0 0 0 0 0 0 0 0 0 0 0 0 0 0	0 0 0 1 0 0 4 0	29.2 11.0 58.2 33.0 15.2 62.1 0.1 40.2 62.0 10.1 15.1 27.2	35 19 43 38 9 39 1 40 43 15 20	22 18 21 19 7 17 0 16 17 42 21	20 12 15 15 4 15 0 13 17 36 18	1 2 1 0 2 3 0 2	3 1 0 5 0 4 4 4	14 9 26 9 10 24 0 15 22 39 19	26 7 52 25 12 69 0 36 73 8 19	4 2 8 7 7 2 0 4 4	0 2 0 0 1 0 0 1 1 1 0 0	.292 .388 .200 .284 .164 .181 .500 .248 .197 .349 .308
Colina, Edwar Cruz, Amilcar Feliz, Danny Garcia, Pedro Herrera, Edgar Marin, Andriu Mojica, Juan Pena, Juan Ramirez, Daulin Rivas, Elvis Soto, Fredderi	0 0 1 3 2 2 1 1 5 1 0 0 4 3 5 2 0 1 0 3 2 1 2 2	6.07 9.82 2.30 4.09 2.30 2.17 0.00 2.88 2.47 31.35 10.57 3.90 4.26	20 11 14 16 10 14 1 20 14 15 14 19 23	0 0 13 0 0 14 0 0 13 0 0	0 0 0 0 0 0 0 0 0 0 0 0 0 0 0 0 0 0 0	0 0 0 1 0 0 4 0	29.2 11.0 58.2 33.0 15.2 62.1 0.1 40.2 62.0 10.1 15.1 27.2 38.0	35 19 43 38 9 39 1 40 43 15 20 18	22 18 21 19 7 17 0 16 17 42 21 12	20 12 15 15 4 15 0 13 17 36 18 12	1 2 1 0 2 3 0 2 1 4	3 1 0 5 0 4 4 9 3	14 9 26 9 10 24 0 15 22 39 19 25	26 7 52 25 12 69 0 36 73 8 19 22 15	4 2 8 7 7 2 0 4 4 28 7 14	0 2 0 0 1 0 0 1 1 1 0 0	.292 .388 .200 .284 .164 .181 .500 .248 .197 .349 .308 .188 .264
Colina, Edwar Cruz, Amilcar Feliz, Danny Garcia, Pedro Herrera, Edgar Marin, Andriu Mojica, Juan Pena, Juan Ramirez, Daulin Rivas, Elvis Soto, Fredderi Suniaga, Carlos	0 0 1 3 2 2 1 1 5 1 0 0 4 3 5 2 0 1 0 3 2 1 2 2 7 3	6.07 9.82 2.30 4.09 2.30 2.17 0.00 2.88 2.47 31.35 10.57 3.90 4.26 2.03	20 11 14 16 10 14 20 14 15 14 19 23	0 0 13 0 0 14 0 0 13 0 0 0	0 0 0 0 0 0 0 0 0 0 0 0 0 0 0 0 0 0 0	0 0 0 1 0 0 4 0 0 0 1 4	29 2 11 0 58 2 33 0 15 2 62 1 40 2 62 0 10 1 15 1 27 2 38 0 57 2	35 19 43 38 9 39 1 40 43 15 20 18 37	22 18 21 19 7 17 0 16 17 42 21 12 24 18	20 12 15 15 4 15 0 13 17 36 18 12 18	1 2 1 0 2 3 0 2 1 4	3 1 0 5 0 4 4 9 3	14 9 26 9 10 24 0 15 22 39 19 25 17	26 7 52 25 12 69 0 36 73 8 19 22 15	4 2 8 7 7 2 0 4 4 28 7 14 3	0 2 0 0 1 0 0 1 1 0 0 0	.292 .388 .200 .284 .164 .181 .500 .248 .197 .349 .308 .188 .264 .209
Colina, Edwar Cruz, Amilcar Feliz, Danny Garcia, Pedro Herrera, Edgar Marin, Andriu Mojica, Juan Pena, Juan Ramirez, Daulin Rivas, Elvis Soto, Fredderi	0 0 1 3 2 2 1 1 5 1 0 0 4 3 5 2 0 1 0 3 2 1 2 2	6.07 9.82 2.30 4.09 2.30 2.17 0.00 2.88 2.47 31.35 10.57 3.90 4.26	20 11 14 16 10 14 1 20 14 15 14 19 23	0 0 13 0 0 14 0 0 13 0 0	0 0 0 0 0 0 0 0 0 0 0 0 0 0 0 0 0 0 0	0 0 0 1 0 0 4 0	29.2 11.0 58.2 33.0 15.2 62.1 0.1 40.2 62.0 10.1 15.1 27.2 38.0	35 19 43 38 9 39 1 40 43 15 20 18	22 18 21 19 7 17 0 16 17 42 21 12	20 12 15 15 4 15 0 13 17 36 18 12	1 2 1 0 2 3 0 2 1 4	3 1 0 5 0 4 4 9 3	14 9 26 9 10 24 0 15 22 39 19 25	26 7 52 25 12 69 0 36 73 8 19 22 15	4 2 8 7 7 2 0 4 4 28 7 14	0 2 0 0 1 0 0 1 1 1 0 0	.292 .388 .200 .284 .164 .181 .500 .248 .197 .349 .308 .188 .264

DOMINICAN REPUBLIC DEVELOPMENT ACADEMY

FACTS AND CONSTRUCTION PROJECT HISTORY...

- * Located in Boca Chica, Dominican Republic,
- Twins and Phillies entered agreement in 2014 to purchase land and construct a dual academy.
- In 2015, the Twins and Phillies purchased 45 acres of property combined; land cost was \$9.00/sq meter which
 equates to approximately \$1.8M combined cost.
- * General Contractor: Elmufdi Construction Co (Juan Elmufdi/owner); La Romana, DR.
- * Architect: JMF Associates (Jose Mella/owner); Santo Domingo, DR.
- In July 2015, the Phillies and Twins broke ground on acquired property.
- In January 2017, both academies were completed.
- * Total cost for dual academy approximately \$18M (\$9M per club).

TWINS HISTORY IN DOMINICAN ACADEMIES

1998-99 Hernamos Alou Field, Santo Domingo

2000-01 Cotui

2002-03 Santana

2004-14 Baseball City, Boca Chica 2015-16 Las America. Boca Chica





TWINS ACADEMY CONSISTS OF THE FOLLOWING...

- # 18,000 square foot Administrative/Clubhouse/Training Facility consisting of seven administrative offices (200 sf each), two conference rooms (450 sf each), Video Coaching room (235 sf), staff locker room (550 sf), player locker room (1,650 sf), weight room (1,950 sf), training room (1,000 sf) plus hydrotherapy room (320 sf), two equipment rooms, and laundry room.
- 17,500 square foot Dormitory/Classroom/Recreational Facility that will house up to 78 players and 10 staff. It includes a dining room (1,235 sf), entertainment room (1,300 sf), TV room (720 sf), computer lab with 14 computer stations (635 sf) and two classrooms (975 sf each).
- * Observation tower overlooking three full playing fields including 14 bullpen mounds at the fields.
- 8,500 square foot covered batting cage facility including four batting tunnels and up to 12
 pitching mounds.
- # 60 yard agility field.

TWINS/PHILLIES WILL SHARE FOLLOWING COMMON FACILITIES...

- Dining/Kitchen facility located in center of both academies. Both clubs will have individual
 dining rooms separate from each other. One large commercial kitchen will be located between
 the two dining rooms and will be jointly operated by the clubs.
- Auditorium (11,000 sf) consisting of 98 seats in tiered theatre-style design with full audiovisual capabilities.
- Maintenance Building for field maintenance equipment and staff including two offices and dormitory facilities for field maintenance, kitchen and housekeeping staff.







FACILITY AMENITIES IN DETAIL...

- * New academy will consist of approximately 50,000 total square feet in building capacity.
- Weight Room floor space includes all new state of the art equipment and outdoor medicine ball workout area. Same conditioning equipment that is used in Fort Myers and at Target Field in Minneapolis.
- Training Room includes adjacent private hydrotherapy room with three whirlpools plus office space for Athletic Training and Strength & Conditioning staff.
- space for Athletic Training and Strength & Conditioning staff.

 Classroom capacity has increased from one small room to two large classrooms plus a computer lab with 16 work stations. This will greatly enhance the growth of ESL and general educational
- Player entertainment area includes a TV room, living room, and recreation room with pool tables, ping pong tables, domino tables and video game areas.
- Administrative offices include four administrative offices and three offices for field staff plus a reception area with seating area for visitors.
- Conference rooms include one for the administrative staff and guests and a separate room for the field staff.
- Player Locker Room/Clubhouse has 67 lockers plus an additional private room with 11 lockers for visiting tryout players.
- Staff Locker Room area includes 15 lockers with private shower/toilet facility, plus additional four lockers and private shower/toilet room for manager and coordinators.
- Dining Room has 10 tables and a capacity to feed 80 people at a time.

TECHNOLOGY & IT INFRASTRUCTURE...

The Academy contains state of the art technology, wi-fi throughout and high-tech video systems for player instruction.

programming.

- # High speed fiber optic cable/internet service.
- Closed Circuit Security Camera system.
- Fully integrated phone system with direct connect to Minnesota and Fort Myers extensions/landlines.
- Video Coaching system will include the BATS program with CF, 1B, 3B and high home camera capabilities on the game field, pitching development mounds and batting cages. Cameras will have a direct feed into a Video Coaching room that will include nine computer work stations.

2017 MINOR LEAGUE SCHEDULES

TOTAL TIMOR CERCOL CONCEDED										
AA	AA - R	ROCHESTER	AA - C	HATTANOOGA	A -	FT. MYERS	A - CI	DAR RAPIDS	R - EL	IZABETHTON
4/6-9		@Syracuse	4/6-10	Mobile	4/6-7	@Jupiter	4/6-7	@Beloit	6/22-24	Danville
4/10-	13	@Buffalo	4/12-16	@Jacksonville	4/8-9	Jupiter	4/8-9	Beloit	6/25-27	Pulaski
4/14-	16	Syracuse	4/17-21	Biloxi	4/10-12	@Tampa	4/10-12	@Kane County	6/28-30	@Kingsport
4/18-	20	@Gwinnett	4/22-26	Tennessee	4/13-16	@Daytona	4/13-15	Wisconsin	7/1-3	@Danville
4/21-	23	@Charlotte	4/27-5/1	@Jackson	4/17-20	Florida	4/17-19	@Peoria	7/4-6	Princeton
4/25-	27	Gwinnett	5/3-7	Pensacola	4/21-23	@Dunedin	4/20-23	Kane County	7/7-10	Johnson City
4/28-	30	Louisville	5/8-12	@Montgomery	4/25-27	Bradenton	4/24-26	Burlington	7/12-14	@Burlington
5/2-4		@Buffalo	8/13-17	Birmingham	4/28-30	Dunedin	4/27-30	@Peoria	7/15-17	@Greeneville
5/5-7		Pawtucket	8/18-22	@Biloxi	5/1-4	Daytona	5/2-4	Lake County	7/18-20	Bristol
5/8-1	0 (@Lehigh Valley	8/24-28	Montgomery	5/5-7	@St. Lucie	5/5-7	Fort Wayne	7/21-23	Bluefield
5/11-	14	@Pawtucket	8/30-6/3	@Birmingham	5/8-10	Palm Beach	5/8-10	@Dayton	7/24-26	@Pulaski
5/15-	18	Lehigh Valley	6/4-8	Jackson	5/11-13	@Charlotte	5/11-13	@Bowling Green	7/27-29	@Princeton
5/19-	21 (@Scranton/WB	6/9-13	@Montgomery	5/15-18	Clearwater	5/15-17	Peoria	7/30-8/1	Kingsport
5/23-	25	Durham	6/14-18	@Tennessee	5/19-21	Bradenton	5/18-21	@Wisconsin	8/3-5	Burlington
5/26-	29	Indianapolis	6/22-26	Pensacola	5/22-25	@Dunedin	5/22-25	Clinton	8/6-8	@Bluefield
5/30-	6/1	@Durham	6/28-7/3	@Mississippi	5/26-28	@Charlotte	5/26-29	@Kane County	8/9-11	Greeneville
6/2-4		@Norfolk	7/4-8	Tennessee	5/30	Bradenton	5/30-6/1	Quad Cities	8/12-15	@Johnson City
6/5-7		Scranton/WB	7/9-12	@Pensacola	5/31-6/2	@Bradenton	6/2-4	@Burlington	8/17-19	@Bristol
6/8-1	1	Syracuse	7/13-17	Jacksonville	6/3-6	@Palm Beach	6/6-8	@Clinton	8/20-22	Johnson City
6/13-	15	@Scranton/WB	7/19-23	@Mobile	6/7-10	Tampa	6/9-12	Burlington	8/23-25	Bristol
6/16-	18	@Pawtucket	7/25-29	Birmingham	6/12-15	Charlotte	6/13-15	@Quad Cities	8/26-28	@Greeneville
6/19-	21	Buffalo	7/30-8/3	@Montgomery	6/19-21	@Jupiter	6/16-18	Clinton	8/29-31	@Kingsport
6/22-	25	Lehigh Valley	8/4-8	Jackson	6/22-25	@Florida	6/22-25	@Quad Cities		
6/26-	29	@Buffalo	8/10-14	@Birmingham	6/27-29	Clearwater	6/26-29	Burlington		
6/30-	7/3 (@Lehigh Valley	8/16-20	@Tennessee	6/30-7/3	St. Lucie	6/30-7/3	@Clinton		
7/4-6		Pawtucket	8/21-25	Mississippi	7/4-6	@Tampa	7/4-6	Wisconsin		
7/7-9		Syracuse	8/26-30	@Jackson	7/7-10	Palm Beach	7/7-10	Peoria		
7/13-	16 (@Lehigh Valley	8/31-9/4	Montgomery	7/12-14	@Charlotte	7/12-14	@West Michigan		
7/17-	19	Charlotte			7/15-17	St. Lucie	7/15-17	@South Bend		
7/20-	23	Toledo			7/18-20	@Bradenton	7/19-21	Great Lakes	0.00	
7/24-	27	@Indianapolis		#9 (ONE	7/21-24	Tampa	7/22-24	Lansing	(
7/28-		@Toledo			7/25-28	@Lakeland	7/26-28	@Peoria		
8/1-3		Lehigh Valley		the first	7/29-8/1	@Clearwater	7/29-7/1	Clinton		
8/4-6		@Syracuse			8/3-6	Jupiter	8/2-4	Kane County		
8/7-9		Columbus			8/7-9	@Palm Beach	8/5-8	@Wisconsin	conic.	
8/10-		Norfolk			8/10-13	Dunedin	8/10-13	Quad Cities	OHIO	
8/15-		@Columbus	010011		8/14-17	Lakeland	8/14-17	@Burlington	5 FYG.	
8/18-		@Louisville		15.5 %	8/18-20	@Tampa	8/18-21	Beloit		
8/21-		Scranton/WB			8/22-24	@Clearwater	8/22-24	@Kane County	3.00	
8/25-		Buffalo			8/25-27	Charlotte	8/25-28	@Quad Cities		
8/28-		@Scranton/WB			8/28-30	@St. Lucie	8/30-9/1	Burlington		
9/1-4		Pawtucket			8/31-9/1	@Jupiter	9/2-4	@Beloit		
					8/2-3	Jupiter			8 8 3 3	
									3.	
							10 11 1			
								RESIDENCE		
							2119			
									1 98	
				CORPORATION OF THE PARTY			9		000000	

R - GCL TWINS

TBA

MINOR LEAGUES

2016 TWINS MINOR LEAGUE PLAYER AND PITCHER OF THE YEAR ZACK GRANITE AND STEPHEN GONSALVES

Outfielder Zack Granite was named the 2016 Sherry Robertson Award winner as the Twins Minor League Player of the Year and left-handed pitcher Stephen Gonsalves was named the 2016 Jim Rantz Award winner as the Twins Minor League Pitcher of the Year.

Granite, 24, spent the entire season at Double-A Chattanooga hitting .295 (155-for-526) with 18 doubles, eight triples, four home runs, 52 RBI, 86 runs scored and 56 stolen bases in 127 games. He ranked tied for first in minor league baseball in stolen bases and was most recently named a Southern League Postseason All-Star.

The Staten Island, New York native was drafted by the Twins in the 14th round of the 2013 First-Year Player Draft out of Seton Hall University. In four minor league seasons, he has hit .282 (369-for-1309) with 39 doubles, 20 triples, 109 RBI and 102 stolen bases in 337 games.



Gonsalves, 22, began the season at Single-A Ft. Myers, going 5-4 with a 2.33 ERA (65.2

IP, 17 ER), 20 walks and 66 strikeouts. He was promoted to Double-A Chattanooga in early June and went 8-1 with a 1.82 ERA (74.1 IP, 15 ER), 37 walks and 89 strikeouts. He earned Southern League Pitcher of the Week in late August, was named to Florida State League Midseason All-Star team and most recently named one of the Twins MLBPipeline. com's Prospects of the Year.

The San Diego, California native was selected by the Twins in the fourth round of the 2013 First-Year Player Draft out of Cathedral Catholic High School. He became just the third left-handed pitcher to win the Jim Rantz Award since it was created in 2002, joining Francisco Liriano (2005) and Andrew Albers (2013).

	SI	IERRY ROBE	RTSON AV	/ARD	
Year	Player	Pos	Year Year	Player	Pos
1970	Mark Wiley	P	1994	LaTroy Hawkins	Р
1971	Steve Brye	0F	1995	Javier Valentin	C
1972	Tom Smithson	C	1996	Todd Walker	3B-2B
1973	Craig Kusick	1B	1997	David Ortiz	1B
1974	Butch Wynegar	Č	1998	Doug Mientkiewicz	1B
1975	Steve Luebber	P	1999	Michael Restovich	0F
1976	Dan Graham	Ċ	2000	John Barnes	OF
1977	Greg Field	P	2001	Michael Cuddyer	3B
1978	Steve Douglas	0F	2002	Lew Ford	OF
1979	Steve Green	P	2003	Joe Mauer	C
1980	Bob Konopa	P	2004	Jason Kubel	0F
1981	Kent Hrbek	1B	2005	David Winfree	3B
1982	Jeff Reed	C	2006	Alexi Casilla	IF.
1983	Tim Teufel	2B	2007	Brian Buscher	3B
1984	Curt Wardle	P	2008	Ben Revere	OF
1985	Mark Davidson	0F	2009	Ben Revere	OF
1986	Gene Larkin	1B	2010	Joe Benson	OF .
1987	Mike Dver	Р	2011	Brian Dozier	SS
1988	Pete Delkus	P	2012	Oswaldo Arcia	OF
1989	Paul Sorrento	1B	2013	Byron Buxton	OF
1990	Denny Neagle	P	2014	Kennys Vargas	1B/DH
1991	Pat Mahomes	P	2015	Max Kepler	OF/1B
1992	Marty Cordova	0F	2016	Zack Granite	OF
1993	LaTroy Hawkins	P			
S A D nel			A	The second second	

	JIM RANTZ AWARD	
Year 2002 2003 2004 2005 2006 2007 2008 2009 2010 2011 2012 2013 2014 2015 2016	Player J.D. Durbin Jesse Crain Scott Baker Francisco Liriano Matt Garza Kevin Slowey Anthony Slama David Bromberg Kyle Gibson Liam Hendriks B.J. Hermsen Andrew Albers Jose Berrios Jose Berrios Stephen Gonsalves	

TWINS 2016 MINOR LEAGUE AWARDS

SHERRY ROBERTSON MINOR LEAGUE PLAYER OF THE YEAR

Zack Granite, OF - Chattanooga

JIM RANTZ MINOR LEAGUE PITCHER OF THE YEAR

Stephen Gonsalves, LHP - Ft. Myers/Chattanooga

MINOR LEAGUE PLAYER OF THE MONTH

MONTH	NAME	POS	Н	AB	AVG	R	RBI	2B	HR	AFFILIATE
April	Daniel Palka	OF	27	80	.338	10	15	7	3	Chattanooga
May	Edgar Corcino	OF	35	109	.321	20	19	5	4	Ft. Myers
June	Daniel Palka	OF	29	96	.302	20	30	3	13	Chattanooga
July	Zander Wiel	1B	31	100	.310	21	24	9	8	Cedar Rapids
August	Luis Arraez	INF	48	113	.425	13	18	7	0	Cedar Rapids

MINOR LEAGUE PITCHER OF THE MONTH

LILIMON	FIRMUN LEAGUE ITTEREN OF THE FIGNIS												
MONTH	NAME	W-L-S	ERA	G/GS	IP	H/9	R	ER	\$0/9	AFFILIATE			
April	Stephen Gonsalves	2-1-0	1.44	4/4	25.0	4.3	4	4	8.6	Ft. Myers			
May	Randy LeBlanc	4-0-0	0.24	5/5	37.0	5.8	1	1	5.1	Cedar Rapids			
June	Jose Berrios	4-1-0	2.02	5/5	35.2	4.0	9	8	9.6	Rochester			
July	Trevor Hildenberger	0-1-0	0.00	11/0	12.1	5.1	1	0	11.7	Chattanooga			
August	Stephen Gonsalves	4-0-0	0.28	5/5	32.2	3.6	3	1	10.2	Chattanooga			

MINOR LEAGUE PLAYER OF THE WEEK

WEEK	NAME	POS	STATISTICS	AFFILIATE
April 16	Nick Gordon	INF	6 G, .444 (12-for-27), 5 R, 5 2B, 1 HR, 4 RBI, 1 BB, 2 SB	Ft. Myers
April 23	Stephen Gonsalves	LHP	1 G, 1-0-0, 7.0 IP, 5 H, 2 R, 1 ER, 1 BB, 8 K	Ft. Myers
April 30	Daniel Palka	0F	6 G, .619 (13-for-21), 6 R, 4 2B, 2 HR, 8 RBI, 6 BB	Chattanooga
May 7	Yorman Landa	RHP	3 G, 0-0-2, 4.0 IP, 2 H, 0 R, 0 BB, 5 K	Ft. Myers
May 14	A.J. Murray	C	5 G, .565 (13-for-23), 8 R, 3 2B, 2 HR, 8 RBI, 2 BB	Cedar Rapids
May 21	Kennys Vargas	1B	5 G, .440 (11-for-25), 6 R, 2 2B, 4 HR, 10 RBI	Rochester
May 28	Byron Buxton	0F	6 G, .478 11-for-23), 8 R, 3 2B, 3 HR, 5 RBI, 3 BB	Rochester
June 4	Trevor Hildenberger	RHP	3 G, 0-0-2, 3.0 IP, 0 H, 0 R, 0 BB, 2 K	Chattanooga
June 11	Daniel Palka	0F	7 G, .320 (8-for-25), 8R, 2 3B, 4 HR, 11 RBI, 6 BB	Chattanooga
June 18	Felix Jorge	RHP	1 G, 1-0-0, 7.2 IP, 6 H, 1 ER, 0 BB, 6 K	Ft. Myers
June 25	Jose Berrios	RHP	1 G, 1-0-0, 8.0 IP, 3 H, 0 R, 2 BB, 9 K	Rochester
July 2	Jaylin Davis	OF	7 G, .320 (8-for-25), 8 R, 5 HR, 9 RBI, 3 BB	Elizabethton
July 9	Mitch Garver	C	6 G, .455 (10-for-22), 7 R, 4 2B, 1 HR, 5 RBI, 6 BB	Chattanooga
July 16	Zander Wiel	1B	5 G, .444 (8-for-18), 6 R, 1 2B, 3 HR, 12 RBI, 4 BB	Cedar Rapids
July 23	Andrew Albers	LHP	2 G, 2-0-0, 15.0 IP, 14 H, 0 R, 2 BB, 7 K	Rochester
July 30	Lachlan Wells	LHP	1 G, 1-0-0, 8.0 IP, 2 H, 0 R, 1 BB, 9 K	Cedar Rapids
August 6	Luis Arraez	INF	6 G, .455 (10-for-22), 6 R, 1 2B, 4 RBI, 1 BB	Cedar Rapids
August 13	Fernando Romero	RHP	1 G, 0-0-0, 7.0 IP, 6 H, 0 R, 0 BB, 11 K	Ft. Myers
August 20	Tanner English	0F	6 G, .391 (9-for-23), 8 R, 2 3B, 3 HR, 4 BB	Ft. Myers
August 27	Zack Granite	0F	7 G, .357 (10-for-28), 6 R, 2 2B, 2 RBI, 1 BB, 6 SB	Chattanooga
September 3	Aaron Slegers	RHP	2 G, 1-0-0, 14.0 IP, 2 ER, 3 BB, 13 K	Chattanooga



STEPHEN GONSALVES

Left-handed pitcher Stephen Gonsalves split his season between Single-A Ft. Myers and Double-A Chattanooga. He went a combined 13-5 with a 2.06 ERA (140.0 IP, 32 ER) with 57 walks and 155 strikeouts. He was named Southern League Pitcher of the Week August 21, a Midseason All-Star for the Florida State League and Twins organizational Pitcher of the Month for August.

MINOR LEAGUES

TWINS SCOUTING STAFF

Sean Johnson - SeanJohnson@twinsbaseball.com	Director of Scoutin
Vern Followell - VernFollowell@twinsbaseball.com	Pro Scouting Coordinate
Manda Daley - Amanda Daley (Willishacaball com	Reprior Manager Scouting and International Administration
Deron Johnson - DeronJohnson@twinsbaseball.com Amanda Daley - AmandaDaley@twinsbaseball.com Brittany Minder - BrittanyMinder@twinsbaseball.com	Δdministrative Δecietant to Cooling Administrative Δecietant to Cooling
CONTINE CIL	DEDVICADE
SCOUTING SU silly Corrigan - BillyCorrigan@twinsbaseball.com Illiott Strankman - ElliottStrankman@twinsbaseball.com lark Quimuyog - MarkQuimuyog@twinsbaseball.com	Southeast Superviso
Elliott Strankman - ElliottStrankman@twinsbaseball.com	
Mark Quimuyog - MarkQuimuyog@twinsbaseball.com	
AIKE KUTN - MIKEKUTN@TWINSDASEDAII.COM	Midwest Superviso
SCOU Cary Broder - CaryBroder@twinsbaseball.com	TS
rary broder - CaryBroder@twinsbaseball.com revor Brown - TrevorBrown@twinsbaseball.com	
Vait Burrows - WaitBurrows@twinsdasedail.com	
avlor Cameron - TaylorCameron@twinsbaseball.com	Central and Southern Californi
Cen Compton - KenCompton@twinsbaseball.com	
arry Corrigan - LarryCorrigan@twinsbaseball.com R. DiMercurio - JRDiMercurio@twinsbaseball.com	Arkansas Kanaas Missauri Oklaham
.m. ווויט:וווט:וווט:וווט:וויט:שנשוווטשנשוווטאנים וווט:וווט:וווט:וווט:וווט:וווט:וווט:ווו	AINdIISAS, NAIISAS, WIISSUUTI, UKIANOM Northern Florid
Brett Dowdy - BrettDowdy@twinsbaseball.com Derrick Dunbar - DerrickDunbar@twinsbaseball.com	Kentucky, Mississinni, Tennesse
Marty Esposito - MartyEsposito@twinsbaseball.com arl Frishman - EarlFrishman@twinsbaseball.com Glenn Godwin - GlennGodwin@twinsbaseball.com	Tex?
arl Frishman - EarlFrishman@twinsbaseball.com	Special Assignment Sco
lenn Godwin - GlennGodwin@twinsbaseball.com	Europe and South Afric
oon Hegman - BootHegman@twinsbaseball.com	
red Guerrero - FredGuerrero@twinsbaseball.com bob Hegman - BobHegman@twinsbaseball.com Javid Kim - DavidKim@twinsbaseball.com Vayne Krivsky - WayneKrivsky@twinsbaseball.com Jike Larson - Mikel arson@twinsbaseball.com Juis Lajara - LuisLajara@twinsbaseball.com	Major Loogue Soo
tayuc mitshy - vtayucmitshy@iwiisbaseball.com Mike Larson - MikeLarson@twinshaseball.com	International/Professional Sco
uis Laiara - LuisLaiara@twinsbasehall.com	Dominican Renubl
nhn l eavitt - lohnl eavitt(a)twinshasehall com	Southern Californ
ose Leon - JoseLeon@twinsbaseball.com	Venezuela Coordinator of Scoutin
ose Leon - JoseLeon@twinsbaseball.com Manuel Luciano - ManuelLuciano@twinsbaseball.com	
ury Luis - FuryLuis@twinshasehall.com	Dominican Republ
Sill Mele - BillMele@twinsbaseball.com Marty Miller- MartyMiller@twinsbaseball.com	Professional Sco
marty miller - MartyMiller@twinsdasedall.com	Professional Scot
Bill Milos - BillMilos@twinsbaseball.com Seth Moir - SethMoir@twinsbaseball.com	North Carolina South Carolina Western Virgin
Marlon Nava - MarlonNava@twinsbaseball.com	Vanazija
Tim O'Neil - TimONeil@twinshasehall.com	National Crosscheck
reg Orr - GregOrr@twinsbaseball.com Howard Norsetter - HowardNorsetter@twinsbaseball.com	Professional Sco
loward Norsetter - HowardNorsetter@twinsbaseball.com	International Scouting Coordinat
eff Pohl - JeffPohl@twinsbaseball.com ack Powell - JackPowell@twinsbaseball.com dichael Quesada - MichaelQuesada@twinsbaseball.com	Michigan, Indiana, Illino
ack Powell - JackPowell@twinsbaseball.com	Florida Panhandle, Georgia, Alabam
niciiaei quesaua - Miciiaeiquesaua@twinsbaseball.com	
llan Sandhero - AlanSandhero@twinshasehall.com	Ohio West Virginia Pennsylvania Unstate New Yo
Greg Runser - GregRunser@twinsbaseball.com Llan Sandberg - AlanSandberg@twinsbaseball.com Eduardo Soriano - EduardoSoriano@twinsbaseball.com	Dominican Renubl
(eith Stohr - KeithStohr@twinshasehall.com	Professional Sco
raddia Than Fraddia Than @twinshasahall cam	Puorto Pico and Couthorn Florid
Jswaldo Troconis - OswaldoTroconis@twinsbaseball.com	Venezue
ed Williams - ledWilliams@twinsbaseball.com	Arizona, New Mexico, Colorado, Wyoming, Utah, Clark County (N
UIII WIISUII - JOHNWIISON@EWINSDASEDAIL.COM	recticut, New Jersey, East New York, Massachusetts, Eastern Virgini
Iswaldo Troconis - OswaldoTroconis@twinsbaseball.com ed Williams - TedWilliams@twinsbaseball.com	North Dakota South Dakota Nebraska Jowa Wisconsin Minness
ari winn - Eariwinn@twinsbaseball.com	Protessional Sco
PART-TIME	SCUITS
lector Barrios	Panan
Gavin Bennett	South Afric
lavid Bergman	Netherland
ohn Cortese	
Indy Johnson	
lenny Su	Taiwa
(oji Takahashi	
ester Victoria	
uan PadillaASSOCIATE	SCUUIS
ranklin Parra	
	VGIIGZUGI
Pablo Torres	Vanazual

TWINS FIRST ROUND DRAFT PICKS

	JUNE			JANUARY	
	R PHASE				
1965	Eddie Leon		400		
1966	Buzz Stephen		1965	(No Selection)	
1967	Steve Brye	OF	1965	(No Selection)	
1968	Alex Rowell		1966	Charles Chase	
1969	Paul Powell		1966	Robert Crosby	
1970	Bob Gorinski		1967	Leonard Weems	
1971	Dale Soderholm		1967	Clifford Foster	
1972	Dick Ruthven		1968	David Hoot	
1973	Eddie Bane		1968	Eric Soderholm	
1974	Ted Shipley		1969	Gary Wilburn	
1975	Rick Sofield		1969	John Hurley	
1976	Jamie Allen		1970	Sayle Brown	
1977	Paul Croft		1970	George Pugh	
1978	Lenny Faedo		1971	Jerry Maberry	
1979	Kevin Brandt		1971	Jeff Hooper	
1980	Jeff Reed		1972	Lew Lerner	
1981	Mike Sodders	3B	1972	Bob Koeppel	
1982	Bryan Oelkers		1973	Joseph Honce	
1983	Tim Belcher	RHP	1973	Dennis Sherow	
1984	Jay Bell		1974	Mark Lockwood	LHP
1985	Jeff Bumgarner	RHP	1974	Jerry Garvin	LHP
1986	Derek Parks		1975	Donald Albares	
1987	Willie Banks		1975	Mark Wilson	
1988	Johnny Ard		1976	Bob Veselic	RHP
1989	Chuck Knoblauch		1976	Pete Redfern	
1990	Todd Ritchie		1977	Lance Hallberg	
1991	David McCarty		1977	Mike Walters	
1992	Dan Serafini		1978	Ralph Citarella	
1993	Torii Hunter		1978	Keith Isaacs	
1333	Jason Varitek		1979	Joseph McCarthy	
1994	Todd Walker		1979	Joseph Plummer	
			1979		
1995	Mark Redman			Jeff Barnard	
1996	Travis Lee		1980	Nattie George	
1997	Michael Cuddyer		1981	Peter Kutsukos	
	Matthew LeCroy		1981	Rhett Whisman	3В
1998	Ryan Mills	LHP	1982	Kirby Puckett	
1999	B.J. Garbe		1982	Mark Margis	LHP
2000	Adam Johnson		1983	Kevin Hammond	
2001	Joe Mauer		1983	Coe Brier	
2002	Denard Span		1984	Carl Cox	
2003	Matt Moses	3B	1984	Alan Sontag	RHP
2004	Trevor Plouffe	22	1985	Tony Faryniarz	RHP
	Glen Perkins	LHP	1985	Garnett O'Connor	RHP
	Kyle Waldrop	RHP	1986	Jarvis Brown	2B
	Matthew Fox	RHP	1986	Toby Nivens	RHP
	Jay Rainville			(January Draft Ended)	
2005	Matt Garza				
2000	Henry Sanchez				
2006	Chris Parmelee				
2007	Ben Revere			Bold indicates signed pla	vers
2007	Aaron Hicks			Doid maioateo oigned pia	,0.0
2009					
2009	Kyle GibsonAlex Wimmers				
2010	Levi Michael				
2012	Byron Buxton		05, 100, 000, 100		
	Kohl Stewart		NOTE WE & ROLL		
2014	Nick Gordon				
2015	Tyler Jay		HETE WAR IN THE		
2016	Alex Kirilloff	OF	to the second second		
SECOND	ARY PHASE ————				
1965	(No selection)		1976	Gregory Vogel	2R
1966	Bob Jones	3B	1977	Frank Ferroni	
1967	Ken Szotkiewicz		1978	Bruce Kastelic	
1968	Danny Thompson		1979	Gary Gaetti	
1969	Ralph Dick		1979		
1970	Daniel Guerrero		1980	John Palica	
1971	Glenn Borgmann			John Salery	UF
13/1	Randolph Delerio		1982	Curt Kindred	
1972			1983	Oddibe McDowell	
	John Eichholtz		1984	Eddy Yanes	
1973	Wayne Williams		1985	Dewayne Coleman	
1974	Gary Bishop		1986	James McClellan	
1975	Hosken Powell	Uf		(Secondary Phase Ended)	

SCOUT

Weitzel

Thon

Powell

M Wilson

T. Williams

J. Wilson

Burrows

J. Wilson

Leavitt

Thon **DiMurcurio**

Powell

Weitzel

Leavitt

Runser

Leavitt

J. Wilson

Sandberg

Runser

Weitzel

Brown

Taylor

Runser

Cameron

Burrows

Powell

Brown

Taylor

M. Wilson

M. Wilson

J. Wilson

DiMercurio

Sandberg

Strankman

Sandberg

Dowdy

Pohl

Pohl

Strankman

Strankman

Strankman

Strankman

TWINS 2016 FIRST-YEAR PLAYER DRAFT

1 (15) Alex Kirilloff OF L/L 6-2 195 11/9/97 New Kensington, PA Plum (New Kensington, PA 2 (56) Ben Rortvedt C L/R 5-10 190 9/25/97 New Glarus, WI Verona Area (WI) HS LB (73) Jose Miranda SS R/R 6-2 180 6/29/98 Caguas, PR Leadership Christian (PR) LB (74) Akil Baddoo OF L/L 5-11 195 8/16/98 Conyers, GA Salem (6A) HS 3 (93) Griffin Jax RHP R/R 6-2 195 11/22/94 Englewood, CO U.S. Air Force Academy 4 (123) Thomas Hackimer RHP R/R 5-11 195 6/28/94 Floral Park, NY St. John's University (NY)	
LB (73) Jose Miranda SS R/R 6-2 180 6/29/98 Caguas, PR Leadership Christian (PR) LB (74) Akil Baddoo OF L/L 5-11 195 8/16/98 Conyers, GA Salem (GA) HS 3 (93) Griffin Jax RHP R/R 6-2 195 11/22/94 Englewood, CO U.S. Air Force Academy 4 (123) Thomas Hackimer RHP R/R 5-11 195 6/28/94 Floral Park, NY St. John's University (NY)	Acad
LB (74) Akil Baddoo OF L/L 5-11 195 8/16/98 Conyers, GA Salem (GA) HS 3 (93) Griffin Jax RHP R/R 6-2 195 11/22/94 Englewood, CO U.S. Air Force Academy 4 (123) Thomas Hackimer RHP R/R 5-11 195 6/28/94 Floral Park, NY St. John's University (NY)	Acad
3 (93) Griffin Jax RHP R/R 6-2 195 11/22/94 Englewood, CO U.S. Air Force Academy 4 (123) Thomas Hackimer RHP R/R 5-11 195 6/28/94 Floral Park, NY St. John's University (NY)	
4 (123) Thomas Hackimer RHP R/R 5-11 195 6/28/94 Floral Park, NY St. John's University (NY)	
E (152) Lender Belevenia DUD D/D C 4 175 0/17/00 Mississana ON CAN CO Maria	
5 (153) Jordan Balazovic RHP R/R 6-4 175 9/17/98 Mississauga, ON, CAN St. Martin SS (CAN)	
6 (183) Alex Schick RHP R/R 6-6 210 12/1/94 San Diego, CA U of California, Berkeley	
7 (213) Matthew Albanese OF R/R 6-2 200 7/26/95 East Haddam, CT Bryant University	
8 (243) Shane Carrier OF R/R 6-2 220 6/3/96 Anaheim, CA Fullerton College	
9 (273) Mitchell Kranson INF L/R 5-10 200 1/11/94 Danville, CA U of California, Berkeley	
10 (303) Brandon Lopez SS R/R 6-1 190 9/9/93 Miramar, FL University of Miami	
11 (333) Tyler Benninghoff RHP R/R 6-4 185 9/17/97 Overland Park, KS Rockhurst (Kansas City, M	(O) HS
12 (363) Zach Featherstone OF L/L 6-2 215 12/18/95 Charlotte, NC Tallahassee CC (FL)	
13 (393) Ryan Mason RHP R/R 6-6 215 10/4/94 Berkeley, CA U of California, Berkeley	
14 (423) Andre Jernigan SS R/R 6-0 205 11/16/93 Ft. Wayne, IN Xavier University (OH)	
15 (453) Tyler Wells RHP R/R 6-7 255 8/26/94 Calimesa, CA Cal State, San Bernardino	
16 (483) Tyler Beardsley RHP R/R 6-3 210 5/17/94 Tehachapi, CA Cal State, Sacramento	
17 (513) Kidany Salva C S/R 5-11 180 8/24/98 Alta Vega, PR Klein Forest (Houston, TX)	HS
18 (543) Tim Richards SS R/R 6-0 190 2/10/95 Long Beach, CA Cal State, Fullerton	
19 (573) Sean Poppen RHP R/R 6-3 205 3/15/94 Chesapeake, VA Harvard University	
20 (603) Shamoy Christopher C S/R 6-1 205 10/6/97 Harriman, TN Roane State CC (TN)	
21 (633) Domenick Carlini IV LHP L/L 6-2 180 11/19/93 Nesbit, MS Southeastern Louisiana U	
22 (663) Hank Morrison OF R/R 6-2 225 3/25/94 Warren, PA Mercyhurst College (PA)	
23 (693) Caleb Hamilton INF R/R 6-0 190 2/5/95 Woodinville, WA Oregon State University	
24 (723) Matthew Byars C R/R 6-1 185 7/31/95 Poynette, WI Michigan State University	
25 (753) Colton Davis RHP R/R 6-1 195 1/5/94 Commerce, GA Western Carolina Universi	ity
26 (783) Gregory Deichmann 3B L/R 6-1 190 5/31/95 Metairie, LA Louisiana State University	Ē.
27 (813) Scott Ogrin OF R/R 6-1 200 10/23/97 Valencia, CA Valencia (Newhall, CA) HS	
28 (843) Matthew Jones LHP R/L 6-4 190 10/16/98 Whitby, ON, CAN Sinclair SS (CAN)	
29 (873) Dane Hutcheon INF L/R 5-9 177 7/14/94 Colorado Springs, CO University of Montevallo	
30 (903) Quinton Grogan RHP R/R 6-2 190 6/11/93 Stanfield, OR Lewis & Clark State College	ge
31 (933) Juan Gamez C R/R 5-11 220 3/7/94 Tucson, AZ North Dakota State Univer	rsity
32 (963) Matthew Wallner RHP L/R 6-4 220 12/12/97 Forest Lake, MN Forest Lake (MN) HS	100
33 (993) Clark Beeker RHP R/R 6-3 205 11/22/92 Lexington, NC Davidson College	
34 (1023) Joseph Cronin INF R/R 5-10 185 5/15/94 Scarborough, ME Boston College	
35 (1053) Austin Tribby LHP R/L 6-5 225 7/9/94 Springfield, MO University of Missouri Col	umbia
36 (1083) Patrick McGuff RHP R/R 6-2 200 3/30/94 Hamilton, OH Morehead State University	
37 (1113) Daniel Mayer OF R/R 6-5 240 11/20/95 Downers Grove, IL University of the Pacific	200
38 (1143) Terry Rooker OF R/R 6-3 220 11/1/94 Cove Eads, TN Mississippi State Universit	y
39 (1173) Casey Scoggins OF L/L 5-10 185 3/14/94 Port St. Lucie, FL University of Tampa	3.8
40 (1203) Timothy Collett C L/R 6-0 225 6/26/97 Terre Haute, IN Terre Haute North (IN) HS	

Verona Area (WI) HS Leadership Christian (PR) Academy Salem (GA) HS U.S. Air Force Academy St. John's University (NY) N St. Martin SS (CAN) U of California, Berkeley **Bryant University Fullerton College** U of California, Berkeley University of Miami Rockhurst (Kansas City, MO) HS Tallahassee CC (FL) U of California, Berkeley Xavier University (OH) Cal State, San Bernardino Cal State. Sacramento Klein Forest (Houston, TX) HS Cal State, Fullerton **Harvard University** Roane State CC (TN) Southeastern Louisiana U Mercyhurst College (PA) **Oregon State University** Michigan State University **Western Carolina University** Louisiana State University Valencia (Newhall, CA) HS Sinclair SS (CAN) University of Montevallo Lewis & Clark State College North Dakota State University Forest Lake (MN) HS **Davidson College**

BOLD indicates signed player

* The Twins signed 33 players from the 2016 First-Year Player Draft.

ALEX KIRILLOFF

Outfielder Alex Kirilloff was selected by the Twins in the first round, 15th overall, in the 2016 First-Year Player Draft out of Plum High School in New Kensington, PA. Kirilloff made his professional debut with Rookie Level Elizabethton, hitting .306 (66-for-216) with nine doubles, a triple, seven home runs and 33 RBI in 55 games for the E-Twins. He was named the Appalachian League Player of the Year, Postseason All-Star and a Player of the Week, July 24.





ORGANIZATION PLAYERS

ACOSTA, MELVI JOSE PITCHER

HEIGHT: 6-1 BATS: R BORN: 6/2/1995 in Guiria, Sucre, VZ
WEIGHT: 188 THROWS: R RESIDES: San Felix, Bolivar, VZ
SIGNED BY: Jose Leon SCHOOL: --

HOW OBTAINED: Signed as an undrafted free agent, September 29, 2015.

2016: Began professional career with the DSL Twins...went 4-0 with a 1.75 ERA (36.0 IP, 7 ER) with seven walks and 35 strikeouts in seven starts prior to the All-Star break...tossed 17.0 scoreless inning sin three starts from July 5-22.

YEAR TEAM W-L ERA G GS CG SH SV IP H R ER HR HB BB SO K/9 BAA 2016 DSL Twins 5-2 3 20 1/ 1/ 0 0 0 70 1 71 32 25 0 3 1/ 57 8 73 .273 74 **Minor League Totals** 5-2 3.20 14 14 N n n 70 1 32 25 n 3 14 57 8 7.3 .273

ALBANESE, MATTHEW JOHN [MATT]

OUTFIELDER

HEIGHT: 6-2 BATS: R
WEIGHT: 200 THROWS: R
SCHOOL: Bryant University (RI)
HOW OBTAINED: Selected by Twins in 7th round of 2016 First-Year Player Draft.

2016: Missed the entire season due to injury following the draft...AMATEUR CAREER: Was ranked as the top prospect in the state of Rhode Island and 431st best prospect overall by Baseball America entering the draft...as a junior in 2016, was named First-Team All-NEC after hitting .366 with 13 doubles, 11 home runs, 52 RBI, 56 runs scored and 28 walks...as a sophomore in 2015, was named Second-Team All-NEC and Third-Team All-New England...as a freshman, was named a Louisville Slugger Freshman All-American and the NEC Rookie of the Year after hitting .322 with 69 hits, 16 doubles, four triples, two home runs, 36 RBI, 53 runs scored and 11 stolen bases...PERSONAL: Attended Xavier High School in Middletown, CT and was a three-year varsity letter winner.

YEAR TEAM AVG G AB R H 2B 3B HR RBI SH SF HB BB SO SB CS OBP OPS

2016 DID NOT PLAY - INJURED

ALUKO, STEPHEN ISAIAH [ISAIAH]

OUTFIELDER
HEIGHT: 6-4

BATS: L

BORN: 11/24/1993 in New Brunswick, NJ

WEIGHT: 230 THROWS: L RESIDES: Aceworth, GA

SIGNED BY: Elliott Strankman SCHOOL: Valdosta State University (GA)

HOW OBTAINED: Signed as an undrafted free agent, August 18, 2016.

YEAR TEAM AVG G AB H 3B RBI BB SO SB **OBP** OPS 2016 GCL Twins .133 5 15 3 2 0 0 2 .235 .568 0 2 0 0 **Minor League Totals** .133 5 15 3 2 0 2 0 .235 .569

ALVAREZ, JHONATHAN DAVID (JHON) CATCHER

HOW OBTAINED: Signed as an undrafted free agent, July 9, 2012.

2016: Spent entire season with GCL Twins...on disabled list June 24-July 11...drew three walks July 19 vs. DSL Rays.

YEAR	TEAM	AVG	G	AB	R	H	2B	3B	HR	RBI	SH	SF	HB	BB	SO	SB	CS	OBP	OPS
2013	DSL Twins	.138	34	87	10	12	3	0	1	6	0	- 0	4	13	31	1	2	.279	.486
2014	DSL Twins	.211	34	109	14	23	1	1	0	9	1	0	2	20	27	0	2	.344	.583
2015	DSL Twins	.250	39	128	19	32	7	0	3	15	2	1	5	11	18	2	2	.331	.706
2016	GCL Twins	.259	25	58	6	15	2	0	0	3	0	1	0	11	11	0	0	.371	.664
Minor	League Totals	.215	132	382	49	82	13	1	4	33	3	2	11	55	87	3	6	.329	.614

HEIGHT: 5-11 BATS: R BORN: 11/10/1992 in Arcadia, FL WEIGHT: 181 THROWS: R RESIDES: Arcadia, FL

SIGNED BY: Freddie Thon SCHOOL: Florida Gulf Coast University

HOW OBTAINED: Signed as an undrafted free agent, June 18, 2016.

2016: Began professional career with GCL Twins in the bullpen...tossed 3.2 scoreless innings before making four starts for the Twins...transferred to Single-A Cedar Rapids where he finished the season making six starts, allowing runs in just three of the starts...PERSONAL: Signed as an undrafted free agent by the Twins June 18, 2016...attended Florida Gulf Coast University...finished 2016 second in the ASUN with 99.2 innings, and was seventh with a 3.97 ERA...holds the FGCU record in innings pitched (292.2) and ranks in top 10 in starts (35), wins (16), saves (11) and strikeouts (1901...) played for Willmar Stingers of the Northwoods League in summer of 2012.

YEAR	TEAM	W-L	ERA	G	GS	CG	SH	SV	IP	Н	R	ER	HR	НВ	BB	SO	WP	K/9	BAA
2016	GCL Twins	2-0	0.98	8	4	0	0	0	27.2	18	3	3	0	2	2	25	0	8.1	.182
	Cedar Rapids	3-1	2.62	6	6	0	0	0	34.1	37	12	10	1	1	7	19	1	5.0	.285
Minor	League Totals	5-1	1.89	14	10	0	0	0	62.0	55	15	13	2.1	3	9	44	1	6.4	.240

ANDERSON, NICK PAUL PITCHER

 HEIGHT: 6-5
 BATS: R
 BORN: 7/5/1990 in Crosby, MN

 WEIGHT: 200
 THROWS: R
 RESIDES: Brainerd, MN

SIGNED BY: Bill Milos SCHOOL: Mayville State University (ND) HOW OBTAINED: Signed as an undrafted free agent, August 7, 2015.

2016: Began season with Single-A Ft. Myers...transferred to Single-A Cedar Rapids May 24...allowed one earned run while striking out 11 in first 8.0 IP with the Miracle... finished the season with a combined record of 4-3 with 13 saves in 16 opportunities, a 2.65 ERA (57.2 IP, 17 ER), 16 walks and 75 strikeouts while opponents hit .191 in 42 relief appearances...2015: Signed with the Twins out of the Independent Frontier League on August 7 after going 2-0, 0.65 ERA (27.2 IP, 2 ER) with 13 saves, six walks and 35 strikeouts for the Frontier Greys...made nine appearances for Single-A Cedar Rapids, including converting all four of his save opportunities...did not walk a batter in 12.0 innings while striking out 12...2014: Did not play professional baseball...2013: Played in the Independent Frontier League for Rockford...2012: Played in the Independent Frontier League for Rockford...PERSONAL: Originally selected by the Brewers in the 32nd round of the 2012 First-Year Player Draft but did

not sign...played collegiate baseball at Mayville State University (ND), where he was First-Team All-Conference in 2012 after posting a 1.95 ERA (60.0 IP, 13 ER) with nine walks and 70 strikeouts, began his collegiate career playing three seasons at St. Cloud State before transferring to Mayville State

YEAR	TEAM	W-L	ERA	G	GS	CG	SH	SV	IP	Н	R	ER	HR	НВ	BB	SO	WP	K/9	BAA
2012	Rockford	1-4	7.71	7	7	0	0	0	32.2	42	35	28	5	0	21	20	4	5.5	
2013	Rockford	5-10	6.42	16	16	0	0	0	81.1	94	67	58	11	5	38	69	11	7.6	
2015	Frontier	2-0	0.65	25	. 0	0	0	13	27.2	17	2	2	0	0	6	35	0	11.4	
2015	Cedar Rapids	0-1	0.75	9	0	0	0	4	12.0	7	1	1	1	1	0	12	0	9.0	.167
2016	Cedar Rapids	4-0	0.90	12	0	0	0	3	20.0	6	3	2	0	0	3	28	0	12.6	.090
	Ft. Myers	0-3	3.58	30	0	0	0	10	37.2	33	16	15	2	1	13	47	2	11.2	.241
Indep	endent League Totals	8-14	5.59	48	23	0	0	13	141.2	153	104	88	16	5	65	124	15	7.9	
Minor	League Totals	4-4	2.33	51	0	0	0	17	69.2	46	20	18	3	2	16	87	2	11.2	.187

ARIAS. JEAN CARLOS DE JESUS (JEAN CARLOS)

OUTFIELDER

 HEIGHT: 5-11
 BATS: L
 BORN: 1/14/1998 in Santiago de los Caballeros, Santiago, DR

 WEIGHT: 171
 THROWS: L
 RESIDES: Licey, Santiago, DR

WEIGHT: 171 THROWS: L
SIGNED BY: Manuel Luciano SCHOOL: - HOW OBTAINED: Signed as an undrafted free agent, July 2, 2014.

2016: Spent entire season with GCL Twins...went 2-for-5 with a double and a triple July 5 at GCL Rays...2015: Spent first professional season with the DSL Twins where he led the club in average. RBL doubles and triples, and was second in runs scored, his nine triples were the second most in the DSL.

YEAR	TEAM		AVG	G	AB	R	Н	2B	3B	HR	RBI	SH	SF	НВ	BB	SO	SB	CS	OBP	OPS
2015	DSL Twins		.311	44	164	41	51	13	9	2	37	1	4	2	18	30	11	6	.378	.915
2016	GCL Twins		.202	45	124	14	25	4	2	0	9	3	1	1	10	28	7	3	.265	.531
Minor	League Totals	0500	.264	89	288	55	76	17	-11	2	46	4	5	3	28	58	18	9	.330	.750

ARRAEZ, LUIS SANGEL INFIELDER

HEIGHT: 5-10

BATS: L

BORN: 4/9/1997 in San Felipe, Yaracuy, VZ

WEIGHT: 177

THROWS: R

SIGNED BY: Jose Leon

SCHOOL: --

HOW OBTAINED: Signed as an undrafted free agent, November 5, 2013.

2016: Spent entire season with Single-A Cedar Rapids...youngest player on the Kernels onster was named to the Midwest League Mid-and Postseason All-Star teams... first and second career home runs in back-to-back games April 14 and 15...batting average reached .300 on May 4 and never dipped below...scored game-winning run on walk-off wild pitch July 6...first five-hit game August 2 at Burlington...named Twins minor league Player of the Week August 6 after going 10-for-22 (.455) with a double, four RBI and six runs in six games...16-game hit-streak August 12-27...named Twins minor league Player of the Month for August after hitting. .425 (.48-for-113) with seven doubles, 18 RBI and 13 runs scored...earmed Midwest League batting tile, hitting...347 (.165-for-475) ahead of Will Maddox (.339)...finished second in MML in hits and fourth with .386 OBP...went 7-for-9 with two triples and three RBI in two-game sweep of Clinton in the MML quarterfinals...hit. .550 (.11-for-20) in five Postseason games...led the MML with a .347 batting average in the regular season...led the Kernels in hits and doubles...rated as the best hitter for average and best strike zone discipline in the Twins organization by Baseball America following the season....2015: Spent first season with the GCL miss...de the GCL in games and at-bats, was second in doubles, third in hits, fourth in total bases (81) and sixth in batting average...his 23.30 TPA/SO ratio was the highest in the GCL and third highest in all of the minor leagues...also led the GCL Twins in runs and RBI...played in 57 of the Twins 59 games...named a GCL Postseason All-Star and Baseball America Rookie All-Star...named the second baseman on the Twins Organization All-Star team by MiLB.com...played for Navegantes del Magallanes in the Venzuelan Winter League.

YEAR	TEAM	AVG	G	AB	R	Н	2B	3B	HR	RBI	SH	SF	НВ	BB	SO	SB	CS	OBP	OPS
2014	DSL Twins	.348	31	115	23	40	6	0	0	15	1	1	2	16	9	10	5	.433	.833
2015	GCL Twins	.309	57	207	23	64	15	1	0	19	2	1	4	19	10	8	8	.377	.768
2016	Cedar Rapids	.347	114	475	67	165	31	3	3	66	4	3	1	31	51	3	3	.386	.830
Minor	League Totals	.338	202	797	113	269	52	4	3	100	7	5	7	66	70	21	16	.391	.815

BADDOO, AKIL NEOMON OUTFIELDER

HEIGHT: 5-11 BORN: 8/16/1998 in Silver Springs, MD BATS: I WEIGHT: 195 THROWS: L RESIDES: Convers. GA

SIGNED BY: Jack Powell SCHOOL: Salem (GA) High School

HOW OBTAINED: Selected by Twins in lottery round B (74th overall) in 2016 First-Year Player Draft.

2016: Began career with GCL Twins...on disabled list July 12-20...PERSONAL: Was rated the 63rd best prospect by Baseball America and the 72nd best prospect by MLB.com entering the 2016 draft...in 2015, was a Perfect Game Underclass High Honorable Mention...in 2016, was named a Rawlings-Perfect Game Second-Team All-American, and named to the Southeast - All Region First-Team.

YEAR	TEAM		AVG	G	AB	R	Н	2B	3B	HR	RBI	SH	SF	HB	BB	SO	SB	CS	OBP	OPS
2016	GCL Twins	Wb.	.178	38	107	15	19	0	2	2	15	0	1	1	18	36	8	- 1	.299	.570
Minor	League Totals	4500	.178	38	107	15	19	0	2	2	15	0	1	- 1	18	36	8	101	.299	.570

BALAN, VADIM PITCHER

HEIGHT: 6-1 BATS: R BORN: 5/25/1993 in Tiraspol, Moldova WEIGHT: 198 THROWS. R RESIDES: Tiraspol, Moldova

SIGNED BY: Glenn Godwin SCHOOL: -HOW OBTAINED: Signed as an undrafted free agent, June 1, 2015.

2016: Missed entire season on the disabled list...PERSONAL: Is the first player ever to sign from Moldova...pitched for the Ostrava Arrows in the Czech Extraleague... was in the MLB European Academy in 2013.

YEAR TEAM	W-L	ERA	G	GS	CG	SH	SV	IP	Н	R	ER	HR	НВ	BB	SO	WP	K/9	BAA
2015 GCL Twins	0-0	0.00	1	0	0	0	0	1.2	0	0	0	0	1	0	4	0	21.6	.000
2016						D	ID NO	T PLAY - I	NJURE	D								
Minor League Totals	0-0	0.00	1	0	0	0	0	1.2	0	0	0	0	1	0	4	. 0	21.6	.000

BALAZOVIC. JORDAN BLAKE PITCHER

HEIGHT: 6-4 BATS- R BORN: 9/17/1998 in Oakville, ONT, CAN WEIGHT: 175 THROWS: R RESIDES: Mississauga, ONT, CAN

SIGNED BY: Walt Burrows SCHOOL: St. Martin Secondary School (CAN)

HOW OBTAINED: Selected by Twins in 5th round of 2016 First-Year Player Draft.

2016: Began professional career with GCL Twins making two relief appearances before finishing season with six starts... PERSONAL: Was ranked as the highest prep school Canadian and the 134th best prospect in the draft by Baseball America, and also as the 127th overall prospect by MLB.com...played for the Canadian Junior National Team and tossed 9.0 scoreless innings with three hits allowed, no walks and eight strikeouts in a two-game trip to the Dominican Republic in 2016... grandfather Joe Balazovic played two seasons in the Cleveland system, including making his professional debut in 1957 with the Fargo-Moorhead Twins...was named the Rawlings-Perfect Game All-Region selection from the Canada/Puerto Rico region in 2016...in 2015, he earned all-tournament honors at the Perfect Game World Wood Bat Championship after tossing a complete game allowing two walks and six hits with five strikeouts.

YEAR TEAM	W-L	ERA	G	GS	CG	SH	SV	IP	H	R	ER	HR	HB	BB	SO	WP	K/9	BAA
2016 GCL Twins	2-1	1.97	8	6	0	0	1	32.0	26	9	7	0	7	5	16	0	4.5	.217
Minor League Totals	2-1	1.97	8	6	0	0	1	32.0	26	9	7	0	7	5	16	0	4.5	.217

BALBUENA, ERICK MANUEL			PITCHER
HEIGHT: 6-3 WEIGHT: 188	BATS: R THROWS: R	BORN: 6/4/1996 in Nagua, DR	

SIGNED BY: Fred Guerrero SCHOOL: - -

HOW OBTAINED: Signed as an undrafted free agent, September 3, 2013.

YEAR TE	AM	W-L	ERA	G	GS	CG	SH	SV	IP	Н	R	ER	HR	HB	BB	SO	WP	K/9	BAA
2014 DS	SL Twins	1-2	7.17	17	0	0	0	1	21.1	15	25	17	0	4	23	22	16	9.3	.183
2015 DS	SL Twins	1-1	10.80	18	0	0	0	0	21.2	33	32	26	2	. 5	19	11	14	4.6	.367
2016 DS	SL Twins	0-1	11.00	7	0	0	0	0	9.0	12	12	11	1	1	10	6	8	6.0	.343
Minor Lea	gue Totals	2-4	9.35	42	0	0	0	1	52.0	60	69	54	3	10	52	39	38	6.8	.290

BARD, LUKE FRANCIS PITCHER

HEIGHT: 6-3 BATS: R BORN: 11/13/1990 in Charlotte, NC WEIGHT, 202 THROWS- R RESIDES: Orange Park, FL SIGNED BY: Jack Powell SCHOOL: Georgia Tech

HOW OBTAINED: Selected by Twins in compensation round pick (42nd overall) in the 2012 First-Year Player Draft.

2016: Split season between Single-A Ft, Myers and Double-A Chattanooga, ...pitched in a career-high 35 games for the Miracle, ...transferred to Chattanooga May 23... sent back to Ft. Myers May 31...tossed 11.0 scoreless innings for Miracle and transferred back to Chattanooga where he finished the season...combined to go 3-1, 3.74 ERA (65.0 IP, 27 ER) with 28 walks and 57 strikeouts in 44 appearances between the two stops...2015: Spent the entire season with Single-A Cedar Rapids... set career-highs in every category...began the season earning three wins in his first five appearances...won seven straight games from May 24 to August 13...tossed at least 1.0 inning in each of his 28 appearances, including more than 1.0 inning in 20 appearances...2014: Missed entire season due to injury...had arthroscopic shoulder surgery in his labrum following 2013 season...2013: Ranked 14th among Twins prospects by MLB.com entering the 2013 season...ranked the 23rd best prospect in the Twins system by Baseball America entering 2014...2012: Ranked 23rd best prospect in Twins organization by Baseball America entering the 2013 season...Ranked as the 12th best prospect in the Twins organization by Baseball America entering 2012...PERSONAL: Brother of former major leaguer Daniel Bard... father played at Tufts University and also in the Orioles and Dodgers organizations...originally selected by the Red Sox in the 16th round of the 2009 Draft...posted a 0.99 ERA in 27.1 innings as a senior at Georgia Tech in 2012, both as a starter and a reliever...had 26 strikeouts, six walks and zero home runs allowed...as a sophomore in 2011 posted a 2.72 ERA with eight saves, 46 strikeouts, 19 walks and only two home runs allowed in 49.2 innings...Baseball America rated him as the 11th best prospect in the Atlantic Coast Conference heading into the season 2011 season...a three-sport standout at Charlotte Christian School as a four-year letterwinner in baseball and football, and a two-year letterwinner in basketball for coach Shan Brown...two-year captain of the baseball team...earned Louisville Slugger and National Christian School Athletic Association All-America honors as a senior...named North Carolina Independent Schools Athletic Association Player of the Year and Charlotte Weekly Player of the Year in 2009 after posting a perfect 10-0 record with 90 strikeouts and a 0.37 ERA ...also hit .336 with four home runs at the plate...team posted a 30-3 record and finished the season ranked No. 13 in the nation, according to Baseball America...a three-time All-State and All-Conference

performer helped his high school win two state championships (2007 and 09)...a highly-touted quarterback in high school, threw for 45 career touchdowns and ran for another 13 while leading his team to the 2009 state title.

YEAR	TEAM	W-L	ERA	G	GS	CG	SH	SV	IP	Н	R	ER	HR	НВ	BB	SO	WP	K/9	BAA
2012	GCL Twins	0-0	6.75	3	1	0	0	0	4.0	3	3	3	0	1	5	3	0	6.8	.231
	Elizabethton	0-0	0.00	4	0	0	0	1	3.0	2	0	0	0	0	2	4	0	12.0	.200
2013	GCL Twins	0-0	12.00	4	0	0	0	0	3.0	5	5	4	0	0	3	1	0	3.0	.333
	Elizabethton	1-0	1.08	7	0	0	0	0	8.1	2	1	1	0	1	6	6	1	6.5	.091
1 . T	Ft. Myers	0-0	0.00	1	0	0	0	0	1.0	0	0	0	0	0	0	2	0	18.0	.000
2014							D	D NO	T PLAY -	INJURE	D								10153
2015	Cedar Rapids	7-1	2.41	28	0	0	0	0	52.1	45	15	14	1	5	15	47	4	8.1	.234
2016	Ft. Myers	3-1	3.40	35	0	0	0	2	50.1	47	21	19	0	2	20	45	4	8.0	.246
	Chattanooga	0-0	4.91	9	0	0	0	0	14.2	16	8	8	1	1	8	12	1	7.4	.281
Minor	League Totals	11-2	3.23	91	X-1	0	0	3	136.2	120	53	49	2	10	59	120	10	7.9	.239

BAXENDALE, DOUGLAS JAMES [D.J.]

PITCHER

HEIGHT: 6-2 RATS. R BORN: 12/8/1990 in Arkadelphia, AR WEIGHT: 210 THROWS: R RESIDES: Rogers, AR

SIGNED BY: J.R. DiMercurio SCHOOL: University of Arkansas HOW OBTAINED: Selected by Twins in 10th round of 2012 First-Year Player Draft.

2016: Split the season between Double-A Chattanooga and Triple-A Rochester...began season with the Lookouts, making 14 starts...transferred to Rochester June 22 and finished the season with the Red Wings making 23 relief appearances...did not allow a run in first 10 appearances with Rochester (12.1 IP, 4 H, 12 K)...named a Southern League Midseason All-Star for the Lookouts...combined to go 8-8, 2.79 ERA (116.0 IP, 36 ER) with 24 walks and 99 strikeouts between the two clubs...2015: Spent the entire season with Double-A Chattanooga making 23 appearances (21 starts)...won three of his first six starts and three of his last five starts on the season...led the Lookouts in starts and innings pitched, and was tied second in strikeouts...pitched for Aguilas del Zulia in the Venezuelan Winter League...2014: Began season at Double-A New Britain and made four straight starts before moving to the bullpen...went 0-3, 6.64 ERA (20.1 IP, 15 ER) in those four starts...allowed one run in 4.2 innings of relief for the Rock Cats...transferred to Single-A Ft. Myers June 1 and made 11 straight starts, including a 7.0-inning complete game July 13...named the Twins minor league Player of the Week June 20 after tossing a 6.0-inning shutout, allowing four hits and no walks while striking out five...placed on the disabled list July 25, made two rehab outings with the GCL Twins and was reinstated August 21... was the starter in both of the Miracle's series-clinching wins, leading to the FSL crown...finished the postseason going 1-0, 0.00 (12.2 IP) with four walks and 12 strikeouts...2013: Began season at Single-A Ft. Myers where he won seven of his nine starts, not allowing more than two runs in any start and tossing at least 5.0 innings in each start...was named the Florida State League Pitcher of the Week May 12 after tossing 14.0 scoreless innings in two starts with 16 strikeouts and one walk...named a Florida State League Midseason All-Star...transferred to Double-A New Britain where he finished the season making 16 starts, third-most among all Rock Cats starters...tossed first career complete game August 13...12 wins were most in the Twins minor league system and his 112 strikeouts were fourth most...PERSONAL: Attended the University of Arkansas where he was named preseason SEC Pitcher of the Year as a junior in 2012...went 8-5, 3.11 ERA in his final season with the Razorbacks, leading the team in starts (20), innings (107.0) and strikeouts (96)...was named by College Baseball Daily as a Second-Team All-American.

YEAR	TEAM	W-L	ERA	G	GS	CG	SH	SV	IP	H	R	ER	HR	HB	BB	SO	WP	K/9	BAA
2012	Elizabethton	0-0	0.00	6	0	0	0	0	7.2	1	0	0	0	0	1	16	1	18.8	.042
	Beloit	0-0	1.64	11	0	0	0	2	11.0	12	3	2	0	0	1	15	0	12.3	.279
2013	Ft. Myers	7-0	1.10	9	9	0	0	0	57.1	34	9	7	2	2	11	48	3	7.5	.171
	New Britain	5-7	5.63	16	16	1	0	0	92.2	110	65	58	13	2	22	64	6	6.2	.293
2014	New Britain	0-3	5.76	7	4	0	0	0	25.0	32	20	16	2	0	5	14	0	5.0	.311
	GCL Twins	0-0	0.00	2	1	0	0	0	7.0	1	1	0	0	0	2	8	0	10.3	.045
	Ft. Myers	4-4	6.02	11	11	1	0	0	58.1	70	39	39	7	4	12	41	3	6.3	.297
2015	Chattanooga	7-5	3.80	23	21	- 0	0	0	118.1	126	53	50	8	2	40	92	3	7.0	.273
2016	Chattanooga	6-7	3.44	14	14	1	0	0	81.0	82	32	31	4	2	16	59	1	6.6	.270
	Rochester	2-1	1.29	23	0	0	0	0	35.0	28	9	5	1	1	8	40	2	10.3	.214
Minor	League Totals	31-27	3.79	122	76	3	0	2	493.1	496	231	208	37	13	118	397	19	7.2	.261

BEARDSLEY, TYLER THOMAS

PITCHER

HEIGHT: 6-3 BORN: 5/17/1994 in Lancaster, CA BATS- R WEIGHT: 210 THROWS: R RESIDES: Tehachapi, CA

SCHOOL: Cal State, Sacramento SIGNED BY: Elliott Strankman HOW OBTAINED: Selected by Twins in 16th round of 2016 First-Year Player Draft.

2016: Began professional career with Rookie Elizabethton...transferred to Single-A Cedar Rapids August 4...on disabled list September 7-13...PERSONAL: Played two seasons with Cal State Sacramento in relief...also attended College of the Sequoias from 2013-14...graduate of Tehachapi (CA) High School where he also played haskethall as a senior

YEAR	TEAM	W-L	ERA	G	GS	CG	SH	SV	IP	H	R	ER	HR	HB	BB	SO	WP	K/9	BAA
2016	Elizabethton	2-0	2.65	7	5	0	0	1	34.0	32	12	10	2	2	6	33	4	8.7	.246
	Cedar Rapids	1-2	3.86	5	5	0	0	0	25.2	21	13	- 11	1	0	9	13	2	4.6	.219
Minor	League Totals	3-2	3.17	12	10	0	0	1	59.2	53	25	21	3	2	15	46	6	6.9	.235

BEEKER. CLARK ANDREW

PITCHER

HEIGHT: 6-3 RATS: R BORN: 11/22/1992 in High Point, NC WEIGHT: 205 THROWS: R **RESIDES:** Lexington, NC SIGNED BY: Ricky Taylor SCHOOL: Davidson College

HOW OBTAINED: Selected by Twins in 33rd round of 2016 First-Year Player Draft.

Minor League Totals

2-8 5.45 31 10

PERSONAL: Finished the 2016 regular season at Davidson College with a 9-3 record and a 1.94 ERA, including a 1.73 in conference play...started all 15 games as Davidson's ace...allowed just 23 earned runs in a conference-best 106.2 innings pitched, while ranking sixth in the nation with six complete games...recorded 70 strikeouts and two complete-game shutouts...was a recipient of the T. Henry Wilson Baseball Scholarship...is the 23rd Wildcat to be drafted and the 10th under head coach Dick Cooke...named to the All-Atlantic 10 First Team and All-Academic Team in 2016...ended 2016 with a 2.55 ERA which ranked fifth in the A-10...pitched two shutouts and six complete games, which ranked tied for sixth in the NCAA.

YEAR	TEAM	W-L	ERA	G	GS	CG	SH	SV	IP	H	R	ER	HR	HB	BB	SO	WP	K/9	BAA
2016	GCL Twins	2-1	2.51	12	- 1	0	0	2	32.1	27	11	9	2	3	8	40	3	11.1	.218
	Elizabethton	0-1	2.38	2	2	0	0	0	11.1	7	3	3	2	0	2	12	0	9.5	.179
Minor	League Totals	2-2	2 47	14	3	n	n	2	43.2	34	14	12	4	3	10	52	3	10.7	209

BELLORIN, LUIS AL	FREDO																PIT	CHER
HEIGHT: 6-1	01.0010	В	ATS: L	80.7			- 339	BO	DRN: 9/	18/199	7 in Cu	mana,	Sucre, 1	٧Z	199	1188	1000	
WEIGHT: 167		T	HROWS	L.				RE	SIDES	: Sucre	, VZ							
SIGNED BY: Jose Leon		S	CHOOL:	290														
HOW OBTAINED: Signed a	s an undraf	fted free a	agent, J	uly 9, 2	014.													
YEAR TEAM	W-L	ERA	G	GS	CG	SH	SV	IP	H	R	ER	HR	HB	BB	SO	WP	K/9	BAA
2015 DSL Twins	2-3	4.00	18	0	0	0	1	36.0	35	23	16	0	1	21	28	13	7.0	.254
2016 DSI Twins	0-5	6.87	13	10	0	0	0	36.2	40	32	28	2	1	22	31	8	7.6	278

BELZA, THOMAS (TOM) INFIELDER

72.2

75

21 7.3 .266

HEIGHT: 6-0 BATS: L BORN: 7/31/1989 in Louisville, KY
WEIGHT: 190 THROWS: R
RESIDES: Dallas, TX
SCHOOL: Oklahoma State University
HOW OBTAINED: Signed as a minor league free agent, January 27, 2017.

2016: Split season between Double-A Mobile in Arizona organization and Double-A Biloxi in Milwaukee organization...declared minor league free agent following season... signed by Twins as minor league free agent January 27, 2017...2014: Southern League Postseason All-Star...2013. Named an organizational all-star by MILB.com... PERSONAL: 2007 Ohio HS First Team All-State. Cincinnat HS POY, Louisville Slugger HS All-American honorable mention... signed by Diamondbacks scout Kyle Denney.

YEAR	TEAM	AVG	G	AB	R	H	2B	3B	HR	RBI	SH	SF	HB	BB	SO	SB	CS	OBP	OPS
2010	Yakima	.212	43	99	12	21	2	0	0	7	3	2	0	16	18	3	3	.316	.548
2011	Missoula	.316	63	237	48	75	19	3	7	30	0	0	0	22	51	8	0	.375	.886
2012	South Bend	.260	130	511	76	133	18	10	9	80	5	6	4	56	98	12	2	.334	.721
2013	Reno	.500	2	4	0	2	1	0	0	0	0	0	0	0	0	0	0	.500	1.250
	Visalia	.300	128	476	73	143	21	5	10	63	6	3	2	51	93	12	7	.368	.797
2014	Mobile	.305	123	413	56	126	21	5	1	31	5	3	- 7	50	89	9	3	.387	.774
2015	Reno	.162	16	37	4	6	1	0	0	1	0	0	0	5	12	0	2	.262	.451
	Mobile	.229	92	279	35	64	13	2	4	17	5	0	1	27	72	5	4	.300	.633
2016	Mobile	.232	40	95	10	22	7	0	0	4	1	0	1	10	24	3	2	.311	.616
	Biloxi	.233	31	86	8	20	4	1	1	10	0	- 1	1	7	24	1	1	.295	.632
Minor	League Totals	.274	668	2237	322	612	107	26	32	243	25	15	16	244	481	53	24	.347	.735

BENNINGHOFF, TYLER JOSEPH PITCHER

HEIGHT: 6-4 BATS: R BORN: 9/17/1997 in Kansas City, MO

WEIGHT: 185 THROWS: R RESIDES: Ft. Myers, FL
SIGNED BY: J.R. DiMurcurio SCHOOL: Rockhurst (MO) High School

HOW OBTAINED: Selected by Twins in 11th round of 2016 First-Year Player Draft.

1-4 6.07 20 0 0 0 5 29.2 35

1-4 6.07 20 0

2016: Missed entire season due to biceps injury.

YEAR TEAM W-L ERA G GS CG SH SV IP H R ER HR HB BB SO WP K/9 BAA

2016 DID NOT PLAY - INJURED

BERMUDEZ, JOSE ALBERT PITCHER HEIGHT: 6-4 BATS: R BORN: 1/8/1998 in Maracaibo, VZ WEIGHT: 190 THROWS: R RESIDES: Maracaibo, VZ SIGNED BY: Marlon Nava SCHOOL: -HOW OBTAINED: Signed as an undrafted free agent, July 15, 2014. 2016: Made transition from outfielder to pitcher prior to the season...2014: Played for Zulia in the Venezuelan Winter League. YEAR TEAM AVG G AB H 2B 3B HR RRI SO SB CS **ORP** OPS 2015 DSL Twins .114 37 105 10 12 0 16 38 2 .232 .403 2 8 3 **Minor League Totals** .114 37 105 10 12 0 0 2 8 0 3 1 16 38 1 2 .232 .403 YEAR TEAM W-L **ERA** GS CG SH SV IP H ER HR HB BB SO WP K/9 BAA

29.2

22 20

2

2

14 26 4 7.9 .292

.292

1

2016 DSL Twins

Minor League Totals

BERROA, PRELANDER PITCHER

HEIGHT: 6-0 BATS: R BORN: 4/18/2000 in Santo Domingo Centro, DR WEIGHT: 170 THROWS: R RESIDES: Santo Domingo Norte, DR

SIGNED BY: Fred Guerrero SCHOOL: - -

HOW OBTAINED: Signed as an undrafted free agent, July 2, 2016.

YEAR TEAM W-L ERA G GS CG SH SV IP H R ER HR HB BB SO WP K/9 BAA

2017 will be his first season in professional baseball.

_	RY, QUINTIN LONI	ELL							Complete								and the same	OUTFIE	LDER
HEIGH WEIGH	T: 195		10	BATS: L Throws					R	ESIDES	: San D	84 in Si iego, CA	1819						
	NALLY DRAFTED BY: P							er Draft.	S	CHOOL:	San Di	ego Sta	te Univ	ersity					
HUW U Year	BTAINED: Signed as TEAM	a minor le	ague fr	ee agent AB	t, Febru R	ary /, 2	2B	3B	HR	RBI	SH	SF	НВ	BB	SO	SB	CS	OBP	OPS
2006	Batavia	.219	62	210	34	46	20	2	0	13	5	2	5	25	51	19	4	.314	.562
2007	Lakewood	.312	126	487	86	152	<u>2</u>	4	3	44	12	2	12	61	85	55	18	.395	.781
2007	Clearwater	.272	134	511	63	132	24	4	3	44	7	1	6	65	103	51	14	.360	.701
2009	Reading	.266	135	516	89	137	17	2	 5	28	10	0	9	63	118	48	14	.355	
									2			2							.690
2010	Reading	.210	66	238	35	50	10	2	2	25	9		3	33	50	23	6	.312	.606
0011	San Antonio	.209	33	110	11	23	11		1	8	1	0	3	10	28	4	2	.293	.557
2011	Carolina	.297	93	320	64	95	16	1	6	41	2	1	3	52	83	40	7	.399	.808
	Louisville	.056	4	18	2	1	0	0	0	0	1	0	0	0	4	2	0	.056	.112
2012	Toledo	.270	39	159	18	43	8	0	0	11	2	1	3	22	46	19	3	.368	.689
	DETROIT	.258	94	291	44	75	10	6	2	29	6	1	. 7	25	80	21	0	.330	.684
2013	Toledo	.168	49	167	16	28	8	0	1	15	5	1	3	23	45	15	2	.278	.512
	Omaha	.222	48	144	18	32	2	1	2	16	0	1	1	26	34	13	2	.343	.635
	Pawtucket	.125	3	8	1	1	0	0	0	0	0	0	1	1	2	2	0	.300	.425
	BOSTON	.625	13	8	5	5	0	0	. 1	4	0	0	0	1	2	3	0	.667	1.667
2014	Norfolk	.285	112	365	53	104	19	1	3	35	5	3	2	57	84	25	6	.382	.749
	BALTIMORE	.000	10	2	3	0	0	0	0	0	0	0	0	0	1	1	0	.000	.000
2015	Pawtucket	.228	106	359	44	82	7	1	4	36	6	5	5	51	89	35	6	.329	.616
	lowa	.143	5	14	0	2	0	0	0	2	1	0	0	2	7	0	0	.250	.393
	CHICAGO	.000	8	1	1	0	0	0	0	0	0	0	0	0	1	2	1	.000	.000
2016	Salt Lake	.270	100	345	46	93	12	2	1	32	4	3	5	38	79	35	10	.348	.673
	Buffalo	.105	5	19	2	2	0	0	0	0	1	0	1	2	7	0	0	.227	.332
Minor	League Totals	.258	1120	3990	582	1030	145	18	31	349	71	29	62	531	915	386	94	.352	.679
Major	League Totals	.265	125	302	53	80	10	6	3	33	6	1	7	26	84	27	1	.336	.704

BLANCO, DOMINIC CATCHER

HEIGHT: 6-3 BATS: L BORN: 11/10/1995 in Naples, FL
WEIGHT: 220 THROWS: R
RESIDES: Naples, FL
ORIGINALLY DRAFTED BY: Seattle in 28th round of 2014 First-Year Player Draft.
SCHOOL: Gulf Coast (FL) High School

HOW OBTAINED: Signed as a minor league free agent, July 14, 2016.

HOW OBTAINED: Selected by Twins in 3rd round of 2015 First-Year Player Draft.

2016: Began season with the AZL Mariners...released by Seattle July 15...signed by Twins July 27 and spent remainder of season with GCL Twins...2015: Appeared in 33 games with the AZL Mariners in the Arizona League...recorded 10 of 17 hits over a five-game span, July 30-August 13 (.667, 10-for-15, four runs, three doubles, a triple, five RBI and three walks)...2014: Spent season with the AZL Mariners, but also appeared in one game with Single-A High Desert...PERSONAL: Graduated from Gulf Coast (FQ) High School in 2014...signed by Mariners scout Noel Sevilla.

YEAR	TEAM	AVG	G	AB	R	Н	2B	3B	HR	RBI	SH	SF	НВ	BB	SO	SB	CS	OBP	OPS
2014	AZL Mariners	.296	17	27	2	8	1	1	0	2	0	0	2	5	15	0	0	.441	.848
	High Desert	.000	1	2	0	0	0	0	0	0	0	0	0	1	2	0	0	.333	.333
2015	AZL Mariners	.258	33	66	9	17	4	1	0	5	1	0	0	13	22	0	3	.380	.728
2016	AZL Mariners	.286	5	7	0	2	1	0	0	0	0	0	0	1	1	0	0	.375	.804
	GCL Twins	.300	7	20	0	6	1	0	0	3	0	0	0	3	8	0	0	.391	.741
Minor	League Totals	.270	63	122	-11	33	7	2	0	10	1.1	0	2	23	48	0	3	.395	.755

BLANKENHORN, TRAVIS

INFIELDER

HEIGHT: 6-2 BATS: L BORN: 8/3/1996 in Pottsville, PA
WEIGHT: 208 THROWS: R RESIDES: Pottsville, PA
SIGNED BY: Jay Weitzel SCHOOL: Pottsville Area (PA) HS

2016: Began the season with Rookie Level Elizabethton...homered in first two games of the season...first career two-homer game July 25...transferred to Single-A Cedar Rapids August 9...hit .350 (7-for-20) in five postseason games...named 10th best prospect in Twins organization by Baseball America following the season...2015: Began his professional career with the GCL Twins...first career hit was a triple in his first game...transferred to Rookie Elizabethton July 11 and finished the season there...played solely third base with Elizabethton after seeing time at first base, third base, shortstop and lettfield with the GCL Twins...rated as the 26th best prospect in the Twins system by Baseball America following the season...PERSONAL: As a high school shortstop committed to play at the University of Kentucky...was ranked as the 75th overall prospect by Baseball America entering the draft and was listed as a "sleeper prospect" at third base by Bleacher Report...was a Perfect Game First-Team All-American...also played basketball at Pottsville HS, where he averaged 16.3 points-per-game, and football, where he accumulated 1,211 yards and eight touchdowns as a wide receiver...hit .467 (35-for-75) with six doubles, five triples, six home runs, 11 stolen bases and 24 RBI as a senior in 2015.

BLANK	ENHORN continued																		
YEAR	TEAM	AVG	G	AB	R	H	2B	3B	HR	RBI	SH	SF	HB	BB	SO	SB	CS	OBP	OPS
2015	GCL Twins	.245	14	49	6	12	4	2	0	3	0	0	2	7	- 11	2	0	.362	.770
	Elizabethton	.243	39	144	14	35	3	0	3	20	1	0	2	11	32	1	0	.306	.632
2016	Elizabethton	.297	34	138	30	41	7	1	9	29	0	1	2	8	33	3	0	.342	.900
	Cedar Rapids	.286	25	91	11	26	5	2	1	12	1	0	2	8	28	2	1	.356	.774
Minor	League Totals	.270	112	422	61	114	19	5	13	64	2	1	8	34	104	8	1	.335	.767

BOOSER, CAMERON JOSEPH [CAM]

PITCHER

HEIGHT: 6-4 BATS: L BORN: 5/4/1992 in Seattle, WA
WEIGHT: 228 THROWS: L RESIDES: Milton, WA

SIGNED BY: Trevor Brown

SCHOOL: Central Arizona College
HOW OBTAINED: Signed as an undrafted free agent, August 12, 2013.

2016: Split the season between Single-A Ft. Myers and Single-A Cedar Rapids...on disabled list April 7-May 31 with left shoulder injury...2015: Spent the entire season with Single-A Cedar Rapids...converted 10-of-13 save opportunities, second most saves on the team...named Midwest League Midseason All-Star after going 1-1, 1.57 ERA (28.2 IP, 5 ER) with seven saves in 21 first half appearances...placed on the disabled list August 4 and missed the remainder of the season due to a left shoulder injury...2014: Spent the entire season with Rookie Elizabethton...posted a 2.01 ERA in 19 appearances, walking 14 and striking out 42 for a strikeout-per-9.0 linning rate of 12.06.

YEAR	TEAM	W-L	ERA	G	GS	CG	SH	SV	IP	Н	R	ER	HR	НВ	BB	SO	WP	K/9	BAA
2013	GCL Twins	0-0	2.45	3	0	0	0	0	3.2	3	2	1	- 0	0	0	3	0	7.4	.200
2014	Elizabethton	1-5	2.01	19	0	0	0	2	31.1	28	22	7	0	2	14	42	- 5	12.1	.231
2015	Cedar Rapids	1-2	3.72	32	0	0	0	10	46.0	31	23	19	1	1	40	64	9	12.5	.194
2016	Cedar Rapids	0-2	12.41	12	0	0	0	0	12.1	12	19	17	1	3	23	14	6	10.2	.267
	Ft. Myers	0-2	4.85	9	0	0	0	0	13.0	8	7	7	2	0	8	20	1	13.8	.174
Minor	League Totals	2-11	4.32	75	0	0	0	12	106.1	82	73	51	4	6	85	143	21	12.1	.212

BRESLOW, CRAIG ANDREW

PITCHER

SEE PAGES 39-40

BURDI, NICHOLAS EDWARD

PITCHER

HEIGHT: 6-5

BATS: R

WEIGHT: 220

THROWS: R

SIGNED BY: Alan Sandberg

SCHOOL: University of Louisville

HOW OBTAINED: Selected by Twins in second round (46th overall) of 2014 First-Year Player Draft.

2016: Attended Twins spring training...reassigned to minor league camp March 17 and began season with Double-A Chattanooga...appeared in just three games with the Lookouts due to two stints on the disabled list April 7-22 and May 5 to end of the season...2015: Began second professional season with Double-A Chattanooga... posted a 5.93 ERA (30.1 IP, 20 ER) with 22 walks and 33 strikeouts in 22 games for the Lookouts to begin the season before being transferred to Single-A Ft. Myers June 30...11 of 13 appearances for the Miracle were scoreless, recording 29 strikeouts and three walks in 20.0 innings in those 13, and was promoted back to Chattanooga August 13...combined to record 83 strikeouts and 35 walks in 43 games between both levels; recorded multiple strikeouts in 27 of 43 appearances... held right-handed hitters to a .179 (25-for-140) average at both levels combined, while left-handed batters hit .293 (27-for-92)...pitched for Scottsdale in the Arizona Fall League, pitching 8.0 shutout innings with two hits allowed, one walk and 11 strikeouts in eight games...ranked 10th best prospect in Twins system by Baseball America, entering 2016...2014: Split his first professional season between Single-A affiliates Cedar Rapids and Ft. Myers...allowed six runs in first six appearances with Cedar Rapids but allowed no runs on four hits in next seven appearances (8.0 IP) before being promoted to Ft. Myers August 12...combined to record 38 strikeouts with 10 walks in 20.1 innings between both levels...ranked as having the best fastball in the Midwest League, and best fastball and best slider in the Twins system according to Baseball America's Best Tools survey...named Twins seventh best prospect entering 2015 by Baseball America...AMATEUR CAREER: Pitched three seasons for University of Louisville from 2012-14, going 7-6, 1.80 ERA (95.0 IP, 19 ER) with 33 walks, 141 strikeouts and 34 saves in 74 career games (3 starts)...holds Louisville single-season (18 in 2014) and career records (34) in saves...named Golden Spikes Award finalist in 2014 after posting an 0.49 ERA (37.0 IP, 2 ER) with 10 walks, 65 strikeouts and 18 saves in 32 games as a junior in 2014...named 2014 NCBWA Stopper of the Year, First-Team Louisville Slugger All-America, First-Team NCBWA All-America, First-Team Perfect Game All-America, First-Team ABCA All-America, First-Team All-America Conference selection, and Golden Spikes Award 30-man Watch List...named 2013 First-Team Perfect Game All-America, Second-Team NCBWA All-America and First-Team All-Big East...ranked 31st overall prospect entering the draft by MLB.com and 36th overall by Baseball America...PERSONAL: Nicholas Edward Burdi (pronounced BURR-dee)...2011 graduate of Downers Grove (IL) South High School, where he was a three-year letterwinner in baseball...ranked by Perfect Game USA as one of the top 50 players in the nation in the class of 2011...named Most Valuable Player for the East Team at the 2010 Under Armour All-American Game...earned All-American, All-State and All-Conference honors and was 22-2 in his high school career...as a senior in 2011, he went 7-1 with a 1.21 ERA and 70 strikeouts...as junior in 2010, went 9-0 with a 0.89 ERA, two saves and 90 strikeouts...also earned two letters in football as a quarterback...originally selected by Twins in 24th round of 2011 Draft.

YEAR	TEAM	W-L	ERA	G	GS	CG	SH	SV	IP	H	R	ER	HR	HB	BB	SO	WP	K/9	BAA
2014	Cedar Rapids	0-0	4.15	13	0	0	0	4	13.0	8	6	6	0	0	8	26	2	18.0	.174
	Ft. Myers	2-0	0.00	7	0	0	0	- 1	7.1	5	0	0	0	1	2	12	2	14.7	.208
2015	Ft. Myers	2-2	2.25	13	0	0	0	2	20.0	12	7	5	1	0	3	29	5	13.1	.179
0.000	Chattanooga	3-4	4.53	30	0	0	0	2	43.2	40	25	22	3	1	32	54	3	11.1	.242
2016	Chattanooga	1-0	9.00	3	0	0	0	. 0	3.0	4	3	3	0	0	1	1	0	3.0	.308
Minor	League Totals	8-6	3.72	66	0	0	0	9	87.0	69	41	36	4	2	46	122	12	12.6	.219

BUSENITZ, ALAN PAUL PITCHER

 HEIGHT: 6-3
 BATS: R
 BORN: 8/22/1990 in Covington, GA

 WEIGHT: 200
 THROWS: R
 RESIDES: Watkinsville, GA

ORIGINALLY DRAFTED BY: Angels in 25th round of 2013 First-Year Player Draft. SCHOOL: Kennesaw State University (GA)

HOW OBTAINED: Trade from Los Angeles-AL along with LHP Hector Santiago in exchange for RHPs Ricky Nolasco and Alex Meyer, August 1, 2016.

2016: Began season Double-A Arkansas in the Angels organization...transferred to Triple-A Salt Lake City June 26...acquired by Minnesota along with LHP Hector Santiago in exchange for RHPs Ricky Nolasco and Alex Meyer August 1...reported to Double-A Chattanoga where he made five relief appearances...transferred to Triple-A Rochester August 21 and finished the season in the Red Wings bullpen...2015: Split season between Arkansas and Inland Empire...only career starts came in eight starts with Arkansas...went 1-4, 6.28 ERA (38.2 IP, 27 ER) in those eight starts...2014: Spent entire season with Burlington, making 49 appearances out of the bullpen...2013: Bigan career with Orem...PERSONAL: Selected by Los Angeles-AL in 25th round of 2013 First-Year Player Draft...attended Kennesaw State University from 2012-13...also attended Georgia Perimeter College and helped GPC win the 2009 conference championship from 2009-10.

BUSEN	IITZ continued																		
YEAR	TEAM	W-L	ERA	G	GS	CG	SH	SV	IP	Н	R	ER	HR	HB	BB	SO	WP	K/9	BAA
2013	Orem	5-2	2.33	21	0	0	0	1	38.2	37	13	10	3	1	4	27	2	6.3	.253
2014	Burlington	4-5	1.94	49	0	0	0	17	69.2	55	18	15	2	1	21	62	8	8.0	.217
2015	Arkansas	1-5	6.75	16	8	1	0	0	53.1	80	43	40	7	1	16	38	7	6.4	.357
	Inland Empire	0-2	3.30	21	0	0	0	2	46.1	49	17	17	2	4	16	44	6	8.5	.278
2016	Arkansas	0-1	1.93	24	0	0	0	3	32.2	29	7	7	2	2	5	32	1	8.8	.244
	Salt Lake	0-1	7.62	10	0	0	0	0	13.0	16	13	11	1	2	5	13	1	9.0	.308
	Chattanooga	0-0	3.52	5	0	0	0	0	7.2	9	3	3	0	2	1	5	0	5.9	.310
	Rochester	2-0	3.52	6	0	0	0	1	7.2	8	3	3	0	0	4	5	0	5.9	.267
Minor	League Totals	12-16	3.55	152	8	1.01	0	24	269.0	283	117	106	17	13	72	226	25	7.6	.275

CABBAGE, TREY AARON INFIELDER

HEIGHT: 6-3 BATS: L BORN: 5/3/1997 in Knoxville, TN WFIGHT: 204 THROWS- R RESIDES: Blaine, TN SIGNED BY: Alan Sandberg SCHOOL: Grainger (TN) High School

HOW OBTAINED: Selected by Twins in 4th round of 2015 First-Year Player Draft.

2016: Spent entire season with Rookie Level Elizabethton...on disabled list June 23-30...hit first career triple July 30 and followed with first two home runs of career August 1...went 2-for-5 with a triple in two Postseason games...2015: Spent entire season with the GCL Twins as the primary third baseman...PERSONAL: Ranked as the 72nd best prospect entering the draft by MLB.com and 111th by Baseball America...was a four-year multi-sport athlete in baseball and basketball for Grainger High School...hit .464 with 11 doubles, six triples, eight home runs and 50 RBI as a junior, and also stole 23 bases...on the mound, posted a 2.06 ERA with 106 strikeouts...was named a three-time All-District and All-State player, as well as Freshman of the Year in 2012...played travel ball with the Team Elite Roadrunners and was a 2014 Perfect Game Preseason Championship participant with Team Elite.

YEAR	TEAM	AVG	G	AB	R	Н	2B	3B	HR	RBI	SH	SF	НВ	BB	SO	SB	CS	OBP	OPS
2015	GCL Twins	.252	33	119	8	30	2	0	0	13	0	1	2	7	37	1	5	.302	.571
2016	Elizabethton	.204	31	98	16	20	5	1	2	8	0	0	2	11	38	2	1	.297	.634
Minor	League Totals	.230	64	217	24	50	7	. 1	2	21	0	- 1	4	18	75	3	6	.300	.600

CALCANO, MARIANO /	ALBERTO																INFIE	LDER
HEIGHT: 6-3 WEIGHT: 220 SIGNED BY: Fred Guerrero	8	1	BATS: R HROWS: CHOOL:	201					ORN: 9/ ESIDES			Roman OR	a, DR					
HOW OBTAINED: Signed as a	an undrafte	1.00			er 16, 2	015.												
YEAR TEAM	AVG	G	AB	R	Н	2B	3B	HR	RBI	SH	SF	HB	BB	SO	SB	CS	OBP	OPS
2016 DSL Twins	.206	32	102	9	21	4	1	4	15	0	1	3	9	41	0	0	.287	.669
Minor League Totals	.206	32	102	9	21	4	1	4	15	0	1	3	9	41	0	0	.287	.669

CAMACHO. KERBY JORDAN CATCHER HEIGHT: 5-10 BATS: S BORN: 11/24/1997 in Arecibo, PR WEIGHT: 175 THROWS: R **RESIDES:** Camuy, PR

SCHOOL: Carlos Beltran Baseball Academy (PR) SIGNED BY: Freddie Thon

HOW OBTAINED: Selected by Twins in 11th round of 2015 First-Year Player Draft.

2016: Missed entire season on restricted list... 2015: Began professional career with GCI Twins... first career hit was a grand slam in his second career game.

YEAR	TEAM	AVG	G	AB	R	Н	2B	3B	HR	RBI	SH	SF	HB	BB	SO	SB	CS	OBP	OPS
2015	GCL Twins	.111	19	54	2	6	- 1	0	1	5	0	0	- 1	4	13	0	0	.186	.390
2016						D	ID NOT	PLAY -	RESTI	RICTED	LIST								
Minor	League Totals	111	19	54	2	6	1	n	1	- 5	n	n	1	4	13	. 0	n	186	390

CARLINI IV, DOMENICK PITCHER

BATS: L HEIGHT: 6-2 BORN: 11/19/1993 in Nesbit, MS WFIGHT: 180 THROWS- I RESIDES: Neshit MS

SIGNED BY: Greg Runser SCHOOL: Southeastern Louisiana University HOW OBTAINED: Selected by Twins in 21st round of 2016 First-Year Player Draft.

PERSONAL: Attended Southeastern Louisiana University where he tossed 97.1 innings with 36 walks and 63 strikeouts in 2016...earned Southland Conference All-Academic First-Team and All-Southland Conference Second Team...attended Northwest Mississippi Community College prior to SLU.

YEAR	TEAM	W-L	ERA	G	GS	CG	SH	SV	IP	H	R	ER	HR	HB	BB	SO	WP	K/9	BAA
2016	Elizabethton	1-7	4.83	12	8	1	0	1	50.1	63	32	27	3	2	10	41	7	7.3	.310
Minor	League Totals	1-7	4.83	12	8	1	0	1	50.1	63	32	27	3	2	10	41	7	7.3	.310

CARRIER, SHANE ANDREW OUTFIELDER

HEIGHT: 6-2 BATS: R BORN: 6/3/1996 in Orange, CA WFIGHT: 220 THROWS- R RESIDES: Anaheim, CA

SIGNED BY: John Leavitt SCHOOL: Fullerton College (CA) HOW OBTAINED: Selected by Twins in 8th round of 2016 First-Year Player Draft.

2016: Began professional career with Rookie Elizabethton...was second among all E-Twins in hits and doubles...PERSONAL: Attended Fullerton College and Id the Orange Empire Conference in hits (72), home runs (12) and RBI (59) and was third with a .387 batting average...hit 17 doubles, two triples and scored 44 runs in 42 games in 2016...was selected First-Team All-State and named to the Academic All-American Team in Fresno...also named Fullerton College Athlete of the Year in 2016 and also earned the Fullerton College Academic Athlete award

YEAR	TEAM	AVG	G	AB	R	Н	2B	3B	HR	RBI	SH	SF	НВ	BB	SO	SB	CS	OBP	OPS
2016	Elizabethton	.275	55	207	21	57	14	2	6	29	0	3	2	7	42	3	1	.301	.750
Minor	League Totals	.275	55	207	21	57	14	2	6	29	0	3	2	7	42	3	1	.301	.751

CARRILLO, BRAHIAP ADRIAN OUTFIELDER HEIGHT: 6-0 BATS: L BORN: 4/26/1999 in Maracav, VZ THROWS: L RESIDES: Maracav, VZ WEIGHT: 165

SIGNED BY: Jose Leon SCHOOL: - -HOW OBTAINED: Signed as an undrafted free agent, July 8, 2016.

YEAR TEAM AVG G AB R 2B 3R RBI SH SF HR RR SO SB CS **NRP** OPS

2017 will be his first season in professional baseball.

PITCHER CASTRO, CRISTIAN FERNANDO HEIGHT: 6-3 BATS: R BORN: 4/21/1998 in Mao, Valverde, DR WEIGHT: 210 THROWS. R RESIDES: Mao, Valverde, DR SIGNED BY: Eduardo Soriano SCHOOL -HOW OBTAINED: Signed as an undrafted free agent, January 13, 2016. YEAR TEAM W-L **ERA** G GS CG SH SV IP H R ER HR HB RR SO WP K/9 BAA 2016 DSL Twins 0-0 9 82 11 n n 0 11.0 19 18 12 n 2 q 2 5 7 388 n Minor League Totals 0-0 9.82 0 n n n 18 12 2 q 7 2 5 7 388 11 11.0 19 n

CASTRO, LEANDRO OUTFIELDER

HEIGHT: 5-11 BATS: R BORN: 6/15/1989 in La Romana, DR WEIGHT: 175 THROWS- R RESIDES: La Romana, DR ORIGINALLY SIGNED BY: Phillies as an undrafted free agent, March 7, 2007. SCHOOL - -

HOW OBTAINED: Signed as minor league free agent, December 27, 2016.

2016: Split the season between Laredo of the Independent American Association and Rockland of the Canadian-American Association...signed as a minor league free agent with Minnesota December 27... 2015: Played entire season with New Jersey of the Independent Canadian-American Association... 2014: Attended Phillies spring training...spent the entire season with Triple-A Lehigh Valley...declared minor league free agency following the season...2013: Spent the entire season with Triple-A Lehigh Valley...named Phillies Minor League Player of the Week June 2...batted .328 vs. lefties as opposed to .228 vs. righties...had walk-off hits in back-to-back games May 3-4 vs. Indianapolis...slugged a walk-off home run June 3 vs Gwinnett...was on the DL June 21-July 1 (left fifth finger dislocation)...played for Estrellas de Oriente in the Dominican Winter League... 2012: Spent entire season with Double-A Reading...tied second in the Eastern League in doubles (35), tied eighth in RBI (71), ninth in games (133) and 10th in hits (137)...named to the EL Midseason All-Star team...hit .326 vs. lefties as opposed to .271 vs. righties...batted .376 (35-for-93) in 26 June games...played for Estrellas de Oriente in the Dominican Winter League... 2011: Spent the season with Single-A Clearwater...hit two home runs with four RBI June 14 at Dunedin...was on the DL with left shin inflammation June 25 through the remainder of the season...played in five games for Estrellas de Oriente in the Dominican Winter League...2010: Tied second in South Atlantic League in triples (9) for Single-A Lakewood...hit .500 (8--for-16) with the bases loaded...had 25 RBI in 28 May games, including a season-high five RBI May 14 at Greenville...was on the DL July 20-26 (left oblique strain)...2009: Began the season with Lakewood... transferred to Single-A Williamsport May 25...led the New York-Penn League in hits (81) and total bases (131), tied second in RBI (43) and runs (48), fourth in average (.316), and tied fifth in doubles (19) and home runs (7)...named a NYPL Midseason All-Star...Phillies Minor League Player of the Week August 2...hit safely in 19 of 20 games July 21-August 11 (.452, 8 2B, 4 HR, 19 RBI)...participated in Florida Instructional League... 2008: Spent the season with the GCL Phillies...participated in FIL...2007: Began his pro career with the DSL Phillies...PERSONAL: Leandro Castro...signed by Phillies scout Wil Tejada.

YEAR	TEAM	AVG	G	AB	R	Н	2B	3B	HR	RBI	SH	SF	НВ	BB	SO	SB	CS	OBP	OPS
2007	DSL Phillies	.278	59	223	41	62	3	5	6	37	2	5	6	26	39	24	9	.362	.779
2008	GCL Phillies	.298	44	161	25	48	9	1	3	19	1	1	- 1	4	25	9	4	.317	.740
2009	Williamsport	.316	66	256	48	81	19	5	7	43	1	4	3	13	49	18	9	.351	.863
	Lakewood	.152	22	66	9	10	4	0	0	6	0	1	2	5	15	2	1	.230	.442
2010	Lakewood	.257	124	502	78	129	27	9	10	81	6	9	5	34	92	22	13	.305	.712
2011	Clearwater	.277	56	231	38	64	11	3	10	31	3	0	4	5	33	10	2	.304	.785
2012	Reading	.287	133	478	66	137	35	1	10	71	1	8	7	17	70	13	9	.316	.742
2013	Lehigh Valley	.256	117	438	48	112	23	1	8	55	4	1	0	15	77	20	7	.280	.647
2014	Lehigh Valley	.259	117	425	59	110	20	4	6	48	8	5	5	27	70	7	7	.307	.674
2015	New Jersey (Ind.)	.322	91	345	68	111	23	5	13	68	2	5	4	22	35	21	2	.364	.895
2016	Laredo (Ind.)	.316	40	174	36	55	14	1	9	26	1	0	4	7	25	5	4	.357	.920
	Rockland (Ind.)	.316	18	76	13	24	3	0	2	10	0	0	1	3	4	3	2	.350	.784
Indep	endent League Totals	.319	149	595	117	190	40	6	24	104	3	5	9	32	64	29	8	.360	.888
Minor	League Totals	.271	738	2780	412	753	151	29	60	391	26	34	33	146	470	125	61	.311	.722

 HEIGHT: 6-2
 BATS: L
 BORN: 3/16/1994 in Cape Girardeau; MO

 WEIGHT: 187
 THROWS: L
 RESIDES: Cape Girardeau; MO

SIGNED BY: Trevor Brown SCHOOL: Lindenwood University (IL)

HOW OBTAINED: Signed as an undrafted free agent, July 28, 2015.

2016: Spent majority of season with Single-A Cedar Rapids...transferred to Rookie Level Elizabethton for six games in late June...2015: Began professional career with the GCL Twins...transferred to Rookie Elizabethton August 28...PERSONAL: Attended Lindenwood University (IL) from 2013-15...as a junior in 2015 led the team in batting average (.395), hits (66), runs (64), triples (10), home runs (11), total bases (129), RBI (48), walks (33) and stolen bases (23-25)...was a three time American Midwest Conference Player of the Week...set single season records in hits, games played, runs, triples, home runs, RBI, stolen bases and total bases... All-AMC First-Team...AMC Gold Glove Award.

YEAR	TEAM	AVG	G	AB	R	Н	2B	3B	HR	RBI	SH	SF	HB	BB	SO	SB	CS	OBP	OPS
2015	GCL Twins	.333	20	54	-11	18	6	3	0	8	0	0	2	7	13	5	2	.429	.985
	Elizabethton	.273	4	11	2	3	0	1	0	2	0	0	0	2	3	1	1	.385	.840
2016	Elizabethton	.235	6	17	4	4	0	0	0	0	0	0	0	3	4	0	0	.350	.585
	Cedar Rapids	.201	68	219	28	44	2	3	0	13	3	0	2	27	84	4	4	.294	.531
Minor	League Totals	.229	98	301	45	69	8	7	0	23	3	0	4	39	104	10	7	.326	.628

CEDEROTH, MICHAEL SEAN PITCHER

HEIGHT: 6-6 BATS: R BORN: 11/25/1992 in Santa Ana, CA
WEIGHT: 214 THROWS: R RESIDES: EI Cajon, CA

SIGNED BY: John Leavitt SCHOOL: San Diego State University HOW OBTAINED: Selected by Twins in 3rd round of 2014 First-Year Player Draft.

2016: Spent the entire season with Single-A Cedar Rapids...on disabled list with left oblique strain April 7-May 9...began season with four scoreless outings (5.1 IP) with only one hit allowed...did not allow a run over seven appearances from June 8-July 6...tossed 5.0 shutout innings in two Postseason appearances...2015: Spent the entire season with Single-A Cedar Rapids...began the season in the starting rotation, making isx straight starts before moving to the bullpen for his final five appearances of the season...posted a 5.00 ERA (27.0 IP, 15 ER) as a starter and a 1.08 ERA (8.1 IP, 1 ER) as a reliever, including walking just two and striking out 11 in relief...placed on the disabled list in early June and missed the remainder of the season...2014: Spent his first professional season with Rookie Elizabethton...made 10 straight starts and ended the season with a 1.0-inning relief appearance...struckout seven batters over 4.0 innings August 1...named the 23rd best prospect in the Wins system by Baseball America entering 2015. PERSONAL: Named a First-Team Louisville Stugger All-American by Collegiate Baseball newspaper and the 46th overall prospect in the draft by Baseball America...was the San Diego State closer as a junior in 2014...prior to 2014 season was named to the Baseball America Preseason All-America Third Team, the No. 11 junior prospect in the nation by Baseball America and was named to the College Sports Madness Preseason All-Mountain West First-Team...posted a 6-2 record with 20 saves, a 2.28 ERA (61.1 IP, 13 ER), 55 strikeouts, 28 walk and a 2.05 batting average against in 31 appearances (1 start)...was originally selected by Arizona in the 41st round of the 2011 Draft...tvo-year baseball letterman at Steele Canyon High School in Spring Valley, CA... as a senior went 4-4 with one save and a 2.35 ERA...tossed five complete games and recorded 104 strikeouts over 72.0 innings...was a First-Team All-East County selection...named to All-Grossmont Hills League for the 2009-10 campaign and was a team

YEAR	TEAM	W-L	ERA	G	GS	CG	SH	SV	IP	Н	R	ER	HR	HB	BB	SO	WP	K/9	BAA
2014	Elizabethton	4-2	3.55	11	10	0	0	0	45.2	41	26	18	1	7	18	42	7	8.3	.227
2015	Cedar Rapids	1-4	4.08	11	6	0	0	0	35.1	33	23	16	2	2	18	37	4	9.4	.232
2016	Cedar Rapids	4-0	2.45	30	0	0	0	0	47.2	35	15	13	3	1	33	61	5	11.5	.200
Minor	League Totals	9-6	3.29	52	16	0	0	0	128.2	109	64	47	6	10	69	140	16	9.8	.219

CENTENO, HENRY JESUS YSAIH

PITCHER

HEIGHT: 6-2 BATS: R BORN: 8/24/1994 in Araya, Sucre, VZ
WEIGHT: 165 THROWS: R RESIDES: Cumana, Sucre, VZ
ORIGINALIY SIGNED BY: Tampa Bay as an undrafted free agent. December 14: 2010. SCHOOL: --

ORIGINALLY SIGNED BY: Tampa Bay as an undrafted free agent, December 14, 2010. **HOW OBTAINED:** Signed as minor league free agent, December 13, 2016.

2016: Began season with Bowling Green...transferred to Charlotte May 29...on disabled list July 13- August 6, including rehab stint with GCL Rays...finished season with Charlotte, splitting time between bullpen and rotation...released by Tampa Bay September 21...signed by Minnesota as a minor league free agent December 13...2014:
Named GCL Postseason All-Star with the Rays...named by Baseball America as an Appalachian League Rookie All-Star...PERSONAL: Signed by Rays scout Ronnie Blanco.

YEAR	TEAM	W-L	ERA	G	GS	CG	SH	SV	IP	Н	R	ER	HR	HB	BB	SO	WP	K/9	BAA
2011	VSL Rays	4-3	3.24	14	3	0	0	0	41.2	30	18	15	4	1	19	24	4	5.2	.201
2012	VSL Rays	0-5	4.31	13	13	0	0	0	48.0	61	34	23	3	6	23	33	3	6.2	.308
2013	VSL Rays	2-2	2.62	10	10	0	0	0	34.1	27	11	10	0	4	7	24	4	6.3	.213
2014	GCL Rays	4-2	1.50	11	11	0	0	0	54.0	38	18	9	0	9	11	51	3	8.5	.203
	Princeton	1-0	3.60	1	1	0	0	0	5.0	6	2	2	0	1	0	4	0	7.2	.353
2015	Bowling Green	8-8	3.89	23	23	0	0	0	122.2	118	65	53	7	9	47	91	10	6.7	.254
2016	Bowling Green	5-1	1.34	9	6	0	0	0	47.0	36	9	7	1	2	9	50	2	9.6	.214
	GCL Rays	0-0	0.00	1	1	0	0	0	3.0	2	0	0	0	0	0	2	0	6.0	.200
	Charlotte	3-3	2.72	13	9	0	0	0	43.0	43	16	13	0	3	20	31	2	6.5	.274
Minor	League Totals	27-24	2 98	95	77	n	n	n	398 2	361	173	132	15	35	136	310	28	7.0	244

CLAY, SAMUEL THOMAS HUNTER [SAM]

PITCHER

HEIGHT: 6-3 BATS: L BORN: 6/21/1993 in Knoxville, TN
WEIGHT: 216 THROWS: L RESIDES: Davenport, FL

SIGNED BY: Jack Powell SCHOOL: Georgia Tech

HOW OBTAINED: Selected by Twins in 4th round of 2014 First-Year Player Draft.

2016: Began the season with Single-A Cedar Rapids...named Kernels Pitcher of the Month in April after going 2-0, 0.79 ERA in four starts...went 3-1, 1.10 ERA in first seven starts on the season...allowed just one hit in 7.0 innings May 31...named a Midwest League Midseason All-Star...transferred to Single-A Ft. Myers July 7...tossed first career complete game July 22, going 6.0 innings...rated as having the best curveball in Twins organization by Baseball America following the season...2015. Began the season with Single-A Cedar Rapids...made nine relief appearances before being transferred to Rookie Elizabethton May 18...made three relief appearances and was put into the rotation and made seven starts for the E-Twins...transferred back to Cedar Rapids August 26 and made three starts for the Kernels to end the season...2014. Began his professional career with Elizabethton...tied for the team lead with 19 appearances...posted a 13.66 K/9.0 IP rate..finished the season with season 2.26 ERA (57.0 IP, 8 ER), 29 walks and 64 strikeouts while holding hitters to a 1.97 batting average in 31 appearances for the Yellow Jackets in 2014...his 1.26 ERA was the second best single-season mark in school history...in 54 appearances (1 start) in two seasons at Georgia Tech he went 6-1, 2.91 ERA (80.1 IP, 26 ER) with 49 walks and 81 strikeouts...was ranked as the 144th best prospect in the draft by *Baseball America*...three-year letterwinner in baseball and four-year tootball letterwinner at Buford (6A) High School...finished senior year going 6-2, 1.29 ERA with 102 strikeouts in 65.0 innings...was named ESPNU's 2012 All-State baseball team...won state football titles his freshman, sophomore and junior seasons as the team's quarterback.

YEAR	TEAM	W-L	ERA	G	GS	CG	SH	SV	IP	H	R	ER	HR	НВ	BB	SO	WP	K/9	BAA
2014	Elizabethton	2-1	5.59	19	0	0	0	0	29.0	35	20	18	0	4	17	44	10	13.7	.285
2015	Elizabethton	1-3	3.00	10	7	0	0	0	39.0	36	17	13	1	3	12	44	3	10.2	.245
1000	Cedar Rapids	0-3	4.32	12	3	0	0	0	33.1	36	19	16	2	2	26	29	6	7.8	.293
2016	Cedar Rapids	5-4	3.39	14	14	0	0	0	74.1	65	32	28	0	5	38	83	7	10.0	.240
	Ft. Myers	1-3	6.80	10	10	1	0	0	41.0	51	34	31	2	3	29	32	6	7.0	.315
Minor	League Totals	9-14	4.40	65	34	- 1	0	0	216.2	223	122	106	5	17	122	232	32	9.6	.270

CLEMENSIA, TAYLOR CHRISTOPHER

Minor League Totals

PITCHER

8 8.0 .200

26 52

HEIGHT: 6-1 BATS: L BORN: 2/20/1997 in Amsterdam, Netherlands
WEIGHT: 185 THROWS: L RESIDES: Almere. Netherlands

SIGNED BY: Glenn Godwin

SCHOOL: -HOW OBTAINED: Signed as an undrafted free agent, July 1, 2015.

2016: Spent first professional season with the GCL Twins...struckout 10 in 4.2 innings July 29 vs. GCL Red Sox...finished second in the GCL with 26 walks...PERSONAL: Played for the Vaessen Pioniers in the Dutch Hoofdklasse, and has played for the Netherlands U18 national team and at the MLB European Academy.

YEAR TEAM		W-L	ERA	G	GS	CG	SH	SV	IP	H	R	ER	HR	HB	BB	SO	WP	K/9	BAA
2016 GCL Tw	rins	1-4	2.47	11	10	0	0	0	43.2	27	24	12	0	6	26	47	8	9.7	.176
Minor League	Totals	1-4	2.47	11	10	0	0	0	43.2	27	24	12	0	6	26	47	8	9.7	.176

COLINA, EDWAR PITCHER HEIGHT: 5-11 BATS: R BORN: 5/3/1997 in Caracas, V7 WEIGHT: 182 THROWS: R RESIDES: Guarenas, VZ SIGNED BY- lose Leon SCHOOL -HOW OBTAINED: Signed as an undrafted free agent, September 29, 2015 YEAR TEAM W-L **ERA** G GS CG SH SV IP H FR HR BB SO WP K/9 BAA 2016 **DSL Twins** 1-3 2 30 1/ 13 58 2 13 21 15 2 26 8 2 0 200 n 0 52

CORCINO, EDGAR A. DUTFIELDER

n

58 2

21 15 1 3

13

HEIGHT: 6-2 BATS: S BORN: 6/7/1992 in Santo Doming, DR

n n

WEIGHT: 207 THROWS: R RESIDES: Toa Baja, PR

12

DRAFTED BY: Tigers 26th round of 2009 First-Year Player Draft. SCHOOL: Adolfina Irizarry De Puig High School (PR)

HOW OBTAINED: Signed as a minor league free agent, January 16, 2015.

1_3 230 14

2016: Began season with Single-A Ft. Myers...named Florida State League Offensive Player of the Week May 8 after hitting .522 (12-for-23) with a triple, two home runs and 12 RBI...named Twins minor league Player of the Month for May after hitting .321 (35-for-109) with five doubles, four home runs, 19 RBI and 20 runs scored...named a Florida State League Midseason All-Star...transferred to Double-A Chattanooga July 7 and finished season with the Lookouts...2015: Spent the entire season with Single-A Cedar Rapids...began the season with a nine-game hitting streak...played a majority of his games in rightfield but also saw time in center... played for Mayaguez in the Puerto Rican Winter League...2014: Spent the entire season with Rockford of the independent Fortier League...2013: Released by Detroit March 28...Split the season between fookford and independent FI Paso of the American Association...2012: Split the season between foor stops in the Tigers system.

	NO continued	AVO	G	AB	R	Н	2B	3B	ш	DDI	SH	SF	НВ	BB	SO	SB	CS	000	one
YEAR	TEAM	AVG	-			11000	ZB		HR	RBI	211						2.2.07	OBP	OPS
2009	GCL Tigers	.160	8	25	2	4	1	0	1	4	1	0	0	. 4	10	0	0	.276	.596
2010	GCL Tigers	.218	27	87	8	19	3	0	0	9	1	0	0	8	27	2	1	.284	.537
2011	GCL Tigers	.201	51	174	23	35	9	0	5	15	1	1	4	20	51	3	2	.296	.635
	Connecticut	.278	6	18	1	5	1	0	0	1	1	0	0	1	7	0	0	.316	.649
2012	Lakeland	.400	2	5	1	2	0	0	1	1	0	0	0	0	1	0	0	.400	1.400
	West Michigan	.219	19	73	9	16	1	1	2	6	2	0	0	6	20	0	1	.278	.620
	Toledo	.250	3	4	0	1	0	0	0	0	1	0	0	0	1	0	0	.250	.500
	Connecticut	.179	42	140	21	25	2	6	1	12	2	2	2	15	27	4	4	.264	.564
2013	Rockford	.312	58	218	34	68	13	3	6	28	1	1	1	25	34	9	2	.384	.865
	El Paso	.232	33	112	12	26	5	3	2	15	0	2	1	13	26	0	2	.313	.696
2014	Rockford	.302	95	371	63	112	12	6	11	51	2	2	3	26	57	10	2	.351	.806
2015	Cedar Rapids	.273	84	330	38	90	16	3	4	41	5	3	1	34	61	9	3	.340	.716
2016	Ft. Myers	.266	74	267	41	71	13	5	6	32	0	0	1	29	51	6	1	.340	.759
	Chattanooga	.284	50	183	26	52	7	6	2	27	0	1	1	13	35	1	1	.333	.754
Indep	endent League Totals	.294	186	701	109	206	30	12	19	94	3	5	5	64	117	19	6	.355	.807
Minor	League Totals	.245	366	1306	170	320	53	21	22	148	14	7	9	130	291	25	13	.316	.684

CORDY, MAX DONALD PITCHER

HEIGHT: 6-4 BATS: R BORN: 6/9/1993 in Sacramento, CA
WEIGHT: 220 THROWS: R RESIDES: Sacramento, CA

SIGNED BY: Elliott Strankman SCHOOL: University of California-Davis HOW OBTAINED: Selected by Twins in 40th round of 2015 First-Year Player Draft.

HOW OBTAINED: Selected by Twins in 34th round of 2016 First-Year Player Draft.

2016: Began season with Rookie Elizabethton...made three appearances and transferred to Single-A Cedar Rapids...first career save July 14, allowing one run in 3.0 innings...tossed 1.0 shutout inning in the Postseason...2015: Spent his first professional season with the GCL Twins...did not allow a run in his first five appearances, allowing just two hits in 5.2 innings...made two starts allowing one run in 8.0 innings...PERSONAL: Played three seasons with UC Davis after redshirting in 2012 and finished with a record of 14-14, 5.26 ERA (150.2 IP, 88 ER) with 102 walks and 117 strikeouts...began the 2015 season as the Aggies regular mid-week starter before moving into the weekend rotation as the Sunday starter...led the team in wins, finishing 8-5 overall with a 5.51 ERA...struck out 54 batters in 67.0 linnings, second on the team...won his first seven decisions on the season, the most consecutive wins for a UC Davis pitcher in the Division I era, and the most since Vince DeCoito won the same number in 2004...it was the best start since Colby Craig opened 11-0 in 1994...graduated from C.K. McClatchy HS in Sacramento, CA...selected as Metro Conference MVP as a senior...named to Sacramento Bee All-Metro squad, batting .436 with four home runs and 48 RBI...also finished 4-2 with 2.32 ERA and 61 strikeouts as a pitcher in 2011...tossed a no-hitter vs. Rio Americano as a senior...made NorCall*Preps Top 40 list.

YEAR	TEAM	W-L	ERA	G	GS	CG	SH	SV	IP	Н	R	ER	HR	НВ	BB	SO	WP	K/9	BAA
2015	GCL Twins	1-1	1.66	12	2	0	0	0	21.2	12	4	4	0	3	14	25	4	10.4	.169
2016	Elizabethton	1-0	3.18	3	0	0	0	0	5.2	9	2	2	0	0	4	9	0	14.3	.360
5 11	Cedar Rapids	1-2	3.00	15	0	0	0	1	27.0	23	12	9	1	3	15	33	5	11.0	.228
Minor	League Totals	3-3	2.48	30	2	0	0	1	54.1	44	18	15	05.1.	6	33	67	9	11.1	.223

CRONIN, JOSEPH PATRICK (JOE)

THIRD BASEMAN

HEIGHT: 5-10 BATS: R BORN: 5/15/1994 in Manchester, CT
WEIGHT: 185 THROWS: R RESIDES: Scarborough, ME
SIGNED BY: John Wilson SCHOOL: Boston College

2016: Began professional career with GCL Twins...PERSONAL: Attended Boston College for four years...named to the New England Intercollegiate Baseball Association (NEIBA) All-New England Second Team...started all 57 games for the Eagles, 24 at first base, 32 at third and one in leftfield...recorded a 267 batting average with a team-high. 429 slugging percentage...led the Eagles with 36 RBIs, three triples, four home runs and 90 total bases...finished career at BC hitting, 246 (180-for-731) with 52 doubles, six triples, nine home runs, 88 RBI and a school-record 114 walks...graduate of Scarborough (ME) High School where he was All-State as a senior... named to the 2012 Rawlings/Perfect Game Preseason Northeast Region All High School Senior Second Team...also played hockey.

YEAR	TEAM	AVG	G	AB	R	Н	2B	3B	HR	RBI	SH	SF	HB	BB	SO	SB	CS	OBP	OPS
2016	GCL Twins	.198	24	81	6	16	1	0	1	7	1	1	5	9	17	7	3	.313	.560
Minor	League Totals	.198	24	81	6	16	1	0	1	7	1.	1	- 5	9	17	7	3	.313	.559

CRU	Z, AMILCAR JOSE																	PIT	CHER
SIGNE	T: 6-2 HT: 187 D BY: Eduardo Soriano DBTAINED: Signed as a		TI S	ATS: R HROWS CHOOL: Igent. N		2016.				ORN: 3/ SIDES:		6 in Ma OR	o, DR						
YEAR	TEAM	W-L	ERA	G	GS	CG	SH	SV	IP	Н	R	ER	HR	НВ	BB	SO	WP	K/9	BAA
2016	DSL Twins	2-2	4.09	16	0	0	0	0	33.0	38	19	15	1	1	9	25	7	6.8	.284
Minor	League Totals	2-2	4.09	16	0	0	0	0	33.0	38	19	15	1	1	9	25	7	6.8	.284

CUESTO, DARLING FRANCISCO CATCHER

HEIGHT: 6-0 BATS: R BORN: 10/12/1997 in Moca, Espaillat, DR WEIGHT: 192 THROWS: R RESIDES: Moca, Espaillat, DR

SIGNED BY: Luis Lajara SCHOOL -

HOW OBTAINED: Signed as an undrafted free agent, July 2, 2014.

.262 88 286 47 75 11

Minor League Totals

AVG G AB 2B 3R RBI SH SF HB BB SO SB CS OBP OPS YEAR TEAM R 2015 DSL Twins .280 44 143 24 40 6 17 1 24 48 3 3 .395 752 1 1 5 0 5 2 2016 DSL Twins 245 44 143 23 35 1 16 25 27 6 376 691

> 2 33

9 49 75 9 5 .386 .721

2 **CURTISS, JOHN PICKENS** PITCHER

HEIGHT- 6-4 BATS- R BORN: 4/5/1993 in Dallas TX WFIGHT: 210 THROWS- R RESIDES: Southlake TX

SIGNED BY: Marty Esposito SCHOOL: University of Texas HOW OBTAINED: Selected by Twins in 6th round of 2014 First-Year Player Draft.

2016: Began the season with Single-A Cedar Rapids...made six appearances, tossing 8.0 scoreless innings and going 2-for-2 in save opportunities before being transferred to Single-A Ft. Myers...made 23 second-half relief appearances for the Miracle, posting a 1.80 ERA (30.0 IP, 6 ER) in that span...2015; Began the season with Single-A Cedar Rapids in the starting rotation, making seven starts...placed on the disabled list May 26 with a concussion...went on rehab assignment with the GCL Twins and made five relief appearances...reinstated from the disabled list August 5 and moved to the Kernels bullpen for the remainder of the season...2014: Spent first professional season with Rookie Elizabethton...made three straight relief appearances and ended the season making six straight starts...PERSONAL: Made 23 appearances (1 start) for the University of Texas as a redshirt sophomore in 2014, going 2-3 with nine saves, a 2.28 ERA (43.1 IP, 11 ER), 33 strikeouts and 15 walks as the Longhorn closer...underwent "Tommy John" surgery in the summer of 2012 and sat out the entire 2013 season...in 56 career appearances (5 starts) with Texas he went 4-6 with 11 saves, a 3.01 ERA (107.2 IP, 36 ER), 81 strikeouts and 40 walks...was originally selected by the Rockies in the 30th round of the 2011 Draft...was a double-major (History and English), and was named to the Capital One Academic All-America First-Team (named by CoSIDA) in 2014 as well as named to the Big 12 Commissioner's Honor Roll...lettered twice at Southlake (TX) High School...was team captain his senior year...won the Team Hustle Award as a junior...named District 7-5A Pitcher of the Year for his senior season...was a USA Today Second-Team All-American as a senior...also a Rawlings Preseason Second-Team All-American...compiled a 9-0 record through 72.2 innings pitched with a 0.96 ERA and 101 strikeouts as a senior...also played for Logan Stout and the Dallas Patriots in the AABC Summer League.

YEAR	TEAM	W-L	ERA	G	GS	CG	SH	SV	IP	H	R	ER	HR	HB	BB	SO	WP	K/9	BAA
2014	Elizabethton	2-1	2.30	9	6	0	0	0	31.1	33	8	8	1	0	7	41	3	11.8	.273
2015	GCL Twins	1-0	1.13	5	0	0	0	0	8.0	7	2	1	0	1	4	7	1	7.9	.233
	Cedar Rapids	3-3	6.07	16	7	0	0	2	46.0	62	33	31	10	3	10	44	3	8.6	.323
2016	Cedar Rapids	0-0	0.00	6	0	0	0	2	8.0	2	0	0	0	- 1	2	17	2	19.1	.077
	Ft. Myers	0-2	3.06	38	0	0	0	3	53.0	42	20	18	0	2	23	68	5	11.5	.220
Minor	League Totals	6-6	3.57	74	13	0	0	7	146.1	146	63	58	11	7	46	177	14	10.9	.261

CUTURA, ANDRO THOMAS PITCHER

HEIGHT: 6-0 BATS: R BORN: 8/22/1993 in Slidell, LA WEIGHT: 195 THROWS: R RESIDES: Pearl River, LA

SIGNED BY: Greg Runser SCHOOL: Southeastern Louisiana University

HOW OBTAINED: Selected by Twins in 6th round of 2014 First-Year Player Draft.

2016: Spent entire season with Single-A Cedar Rapids in the starting rotation until being placed on disabled list May 13 for the remainder of the season...2015: Spent the entire season with Rookie Elizabethton in the starting rotation, his first professional action after missing the entire 2014 season...did not allow more than two earned runs in any of his 11 starts...tossed at least 5.0 innings in nine of his 11 starts...led the E-Twins in ERA and WHIP and was second in innings pitched...2014: Missed the entire season due to injury...PERSONAL: Last name pronounced chu-TWORR-ah...went 10-2 with three complete games and one shutout while posting a 1.95 ERA (106.0 IP, 23 ER) and striking out 99 compared to walking 21 in 16 starts for Southeastern Louisiana University in 2014...in three seasons for the Lions he combined to go 17-7 with four complete games, one shutout, a 3.00 ERA (215.2 IP, 72 ER), 159 strikeouts and 54 walks in 40 appearances (35 starts)...was named First-Team All-Southland Conference in 2014...pitched for Wareham in the Cape Cod League in 2013, going 2-3, 3.91 ERA (43.2 IP, 19 ER) with 29 strikeouts and 10 walks in nine appearances (7 starts)...is a first generation American, parents are from Bosnia...was a First-Team All-District as a junior and senior at Pearl River (LA) High School...honorable mention All-State as a junior...earned two letters each in baseball and soccer at Pearl River...earned two letters in baseball at Pope John Paul HS in Slidell, LA... member of Mu Alpha Theta, National Honor Society and Beta Club.

YEAR	TEAM	W-L	ERA	G	GS	CG	SH	SV	IP	H	R	ER	HR	HB	BB	SO	WP	K/9	BAA
2014		10/3				1200	D	ID NOT	PLAY -	INJURE	D	100	d in	187	FIR			Some	The little
2015	Elizabethton	3-2	1.34	11	11	0	0	0	60.2	46	19	9	2	4	15	49	2	7.3	.209
2016	Cedar Rapids	3-1	5.14	6	6	0	0	0	28.0	25	17	16	0	3	15	28	6	9.0	.231
Minor	League Totals	6-3	2 54	17	17	0	0	n	88.2	71	36	25	2	7	30	77	8	7.8	216

DAVIS, COLTON RILEY PITCHER

HEIGHT: 6-1 BATS: R BORN: 1/5/1994 in Athens, GA
WEIGHT: 195 THROWS: R RESIDES: Commerce, GA

SIGNED BY: Ricky Taylor SCHOOL: Western Carolina University HOW OBTAINED: Selected by Twins in 25th round of 2016 First-Year Player Draft.

HOW OBTAINED: Selected by Twins in 24th round of 2015 First-Year Player Draft.

Minor League Totals

244

2016: Began professional career with Rookie Elizabethton...transferred to Single-A Cedar Rapids September 1 and finished season with Kernels...PERSONAL: Played four seasons at Western Carolina University...finished his Career with 90 appearances — fifth in program history..posted a 12-8 all-time record with four saves...his 177 career strikeouts rank him 20th in the school's ledgers...finished his WOU career with a 10.89 K/9.0 II.P...played for Vermont in the New England Baseball League in summer of 2015 and Forest City of the Coastal Plain League in summer 2013...graduate of Commerce (GA) High School where he finished his prep career by posting a 5-2 record on the mound with a 0.44 ERA, helping Commerce High to a 21-8 record and advancing to the second round of the Class A state playoffs in 2012... tallied 88 strikeouts as a senior at Commerce...additionally hit. 468 with four home runs and 36 RBI...named to the Athens Banner-Herald All-Area team....as a junior, named the Region 8-A Pitcher of the Year after leading the Tigers to the playoffs with a 6-3 record...recorded 198 strikeouts and a 2.19 ERA while batting. 420 with 30 RBI.

YEAR	TEAM	W-L	ERA	G	GS	CG	SH	SV	IP	Н	R	ER	HR	НВ	BB	SO	WP	K/9	BAA
2016	Elizabethton	0-2	3.26	13	0	0	0	5	19.1	11	7	7	0	2	8	23	4	10.7	.169
	Cedar Rapids	0-0	0.00	2	0	0	0	0	2.0	0	0	0	0	0	2	3	0	13.5	.000
Minor	League Totals	0-2	2.95	15	0	0	0	5	21.1	11	7	7	0	2	10	26	4	11.0	.155

DAVIS, JAYLIN MALIK OUTFIELDER

HEIGHT: 6-1 BATS: R BORN: 7/1/1994 in Greensboro, NC
WEIGHT: 195 THROWS: R RESIDES: McLeansville, NC
SIGNED BY: Ricky Taylor SCHOOL: Appalachian State

2016: Began season with Rookie Elizabethton...in first professional game went 2-for-4 with a home run...hit seven home runs in first 10 games with the E-Twins... named Twins minor league Player of the Week July 2 after going 8-for-25 (.320) with five home runs and nine RBI in seven games...transferred to Single-A Cedar Rapids July 5...had seven-game hit-streak July 24-31 with 1 hits and three home runs...ent 3-for-18 in five Posteason games...2015. Missed entire season due to right shoulder surgery suffered March 14 while playing with Appalachian State...PERSONAL: Played three seasons for Appalachian State...in 2013, became the third freshman All-American in Appalachian State history, earning Louisville Slugger freshman All-America recognition from Collegiate Baseball newspaper...named Southern Conference Freshman of the Year, becoming only the fourth Appalachian State player to earn the honor and the first in 20 years (since Kenny Osborne in 1993)...hit .257 with 12 doubles, four triples, four home runs, 36 RBI, 32 runs scored and 12 stolen bases...appeared in all 54 games as a true freshman and made 53 starts in centerfield... on the first pitch he faced in his collegiate career, hit a three-run home run off All-American Carlos Rodon (also hit three-run homer off Rodon 12/21/14)...ranked by Perfect Game Crosschecker as one of the top 500 recruits in the nation and by Impact Baseball as one of the top 35 players in the state of North Carolina...hit over .400 all three seasons of his prep career (.453 as a sophomore, .468 as a junior and .483 as a senior)...named All-State and conference Player of the Year as a senior...two-time All-Conference and All-Area honoree...teamed with Appalachian State teammate Caleb McCann to help lead Northeast Guilford to back-to-back league championships and final game of the 2011 North Carolina 3-hate championships series....epresented Region 5 in the North Carolina Baseball Academy Golden Spikes.

YEAR	TEAM	AVG	G	AB	R	Н	2B	3B	HR	RBI	SH	SF	НВ	BB	SO	SB	CS	OBP	OPS
2015	Signature A		37.7				DI	D NOT	PLAY -	INJUR	ED			300	PUD	OF.			31(3)
2016	Elizabethton	.277	12	47	12	13	1	0	7	12	0	0	1	4	23	2	0	.346	1.091
	Cedar Rapids	.250	52	192	32	48	13	1	9	29	0	0	5	21	64	3	0	.339	.808
Minor	League Totals	.255	64	239	44	61	14	1	16	41	0	0	6	25	87	5	0	.341	.864

DE JESUS, MIGUEL ANGEL PITCHER

 HEIGHT: 6-2
 BATS: R
 BORN: 9/20/1995 in Santo Domingo Centro, DR

 WEIGHT: 195
 THROWS: R
 RESIDES: Santo Domingo Norte, DR

 SIGNED BY: Fred Guerrero
 SCHOOL: -

HOW OBTAINED: Signed as an undrafted free agent, July 2, 2014.

2016: Split season between Rookie Elizabethton and GCL Twins...tossed 16.1 scoreless innings in three starts July 14-26 with the GCL Twins...transferred to E-Town August 5...received a no-decision in only Postseason start September 3, giving up three runs on four hits in 5.0 innings...held opposing right-handers to a .094 average.

YEAR	TEAM	W-L	ERA	G	GS	CG	SH	SV	IP	H	R	ER	HR	HB	BB	SO	WP	K/9	BAA
2015	DSL Twins	6-6	4.30	18	7	0	0	1	58.2	62	34	28	2	4	11	58	12	8.9	.265
2016	GCL Twins	3-1	2.06	7	7	0	0	0	35.0	23	8	8	2	1	11	34	2	8.7	.183
il file	Elizabethton	0-2	3.00	4	4	0	0	0	18.0	14	8	6	1	2	8	13	2	6.5	.222
Minor	League Totals	9-9	3.39	29	18	0	0	1	111.2	99	50	42	5	7	30	105	16	8.5	.234

DE I	A CRUZ, YEREMI																	CAT	CHER
HEIGH WEIGH SIGNE			T	ATS: R HROWS: CHOOL:									nto Dom go Este,	ningo Est DR	e, DR				
HOW 0	BTAINED: Signed as a	n undrafte	d free	agent, S	eptemb	per 15,	2015.												
YEAR	TEAM	AVG	G	AB	R	H	2B	3B	HR	RBI	SH	SF	HB	BB	SO	SB	CS	OBP	OPS
2016	DSL Twins	.244	38	135	19	33	6	1	3	21	0	3	2	9	25	1	1	.295	.665

PITCHER

OUTFIELDER

HEIGHT: 6-0 BATS: R BORN: 5/19/1995 in Yamasa, DR
WEIGHT: 171 THROWS: R RESIDES: Yamasa, DR

SIGNED BY: Fred Guerrero SCHOOL: -

HOW OBTAINED: Signed as an undrafted free agent, December 21, 2012.

2016: Spent entire season with Single-A Cedar Rapids in the starting rotation...named Midwest League Pitcher of the Week July 31 after pitching 6.0 two-hit innings with 11 strikeouts July 29 at Kane County...went 3-0 with a 1.69 ERA (26.2 IP, 5 ER) in five August starts...won his only postseason start September 8 vs. Wisconsin, pitching 6.0 innings of five-hit, one-run ball while striking out five... 2015: Began the season with the GCL Twins where he made 10 starts posting a 1.90 ERA (47.1 IP, 10 ER), the most starts of his career...finished second among GCL Twins in starts (10), strikeouts (50) and tied third in innings pitched (47.1)...transferred to Rookie Elizabethton August 26 and made one start for the E-Twins to end the season...2014: Spent his second professional season with the GCL Twins, his first season in the states...four wins were second most on the team...2013: Played entire season with DSL Twins...tied for the team lead with nine starts.

YEAR	TEAM	W-L	ERA	G	GS	CG	SH	SV	IP	Н	R	ER	HR	НВ	BB	SO	WP	K/9	BAA
2013	DSL Twins	2-3	2.03	15	9	0	0	1	44.1	22	19	10	1	6	25	30	10	6.1	.154
2014	GCL Twins	4-1	3.49	17	0	0	0	1	28.1	27	17	11	1	1	9	25	4	7.9	.237
2015	GCL Twins	3-2	1.90	10	10	0	0	0	47.1	36	13	10	0	5	9	50	3	9.5	.218
= 1186	Elizabethton	0-0	6.75	1	1	0	0	0	4.0	6	3	3	1	0	0	3	0	6.8	.375
2016	Cedar Rapids	6-2	3.67	16	16	0	0	0	83.1	75	34	34	7	5	32	81	12	8.7	.244
Minor	League Totals	15-8	2.95	59	36	0	0	2	207.1	166	86	68	10	17	75	189	29	8.2	.223

DIAZ, LEWIN JOSE OUTFIELDER

 HEIGHT: 6-3
 BATS: L
 BORN: 11/19/1996 in Santiago de los Caballeros, DR

 WEIGHT: 254
 THROWS: L
 RESIDES: Santiago de los Caballeros, DR

SIGNED BY: Fred Guerrero SCHOOL: -HOW OBTAINED: Signed as an undrafted free agent, July 2, 2013.

2016: Spent entire season with Rookie Elizabethton...went 2-for-4 with a double and a home run in his first game of the season...had 14-game hitting streak July 4-2...went 3-for-4 with a double and a grand slam July 22 vs. Johnson City...finished second in the Appy League in both slugging percentage (.575) and extra-base hits (26), and 10th in batting average (.310)...batted .500 (7-for-14) with two home runs and three doubles in three postseason games against Johnson City...named an Appalachian League Postseason All-Star...2015: Began season with the GCL Twins...transferred to Rookie Elizabethton August 9 and finished the season with the E-Twins...rated as the 21st best prospect in the Twins system by Baseball America following the season...2014: Spent entire season with DSL Twins...hit five of the DSL Twins seven home runs on the season...finished second on the club in doubles and OPS (.836)...finished the season strong, batting .500 (5-for-10) with two doubles, two home runs and five RBI in his final three games...named the 18th best prospect in the Twins system by Baseball America entering 2014.

Named the 21st best prospect in the Twins system by Baseball America entering 2014.

YEAR	TEAM	AVG	G	AB	R	Н	2B	3B	HR	RBI	SH	SF	НВ	BB	SO	SB	CS	OBP	OPS
2014	DSL Twins	.257	43	144	17	37	13	0	5	27	0	0	4	26	24	0	0	.385	.836
2015	GCL Twins	.261	33	111	12	29	7	1	1	15	0	0	2	14	24	2	0	.354	.723
	Elizabethton	.167	14	48	7	8	1	0	3	5	0	0	2	3	17	0	0	.245	.620
2016	Elizabethton	.310	46	174	26	54	15	2	9	37	0	1	0	12	35	0	0	.353	.928
Minor	League Totals	.268	136	477	62	128	36	3	18	84	0	1	8	55	100	2	0	.353	.823

DIEMER, AUSTIN WILLIAM

HEIGHT: 6-1

BATS: R BORN: 4/28/1993 in Carmichael, CA

RESIDES: Rocklin, CA

WEIGHT: 196 THROWS: R

SIGNED BY: John Leavitt
SCHOOL: Cal State Fullerton
HOW OBTAINED: Selected by Twins in 28th round of 2014 First-Year Player Draft.

2016: Began the season with Single-A Ft. Myers...transferred to Single-A Cedar Rapids June 22....placed on disabled list July 5 for remainder of season...2015: Began the season with Rookie Elizabethton...hit two home runs and drove in four runs in his first game of the season...played 20 games with the E-Twins before being transferred to Single-A Cedar Rapids where he finished the season playing 35 games in the outfield for the Kernels...2014: Spent his first professional season with Rookie Elizabethton...hit his first career home run in his first game, June 19...PERSOMAL: Was a three-year letterwinner at Rocklin (CA) High School...was inducted into the Rocklin Athletic Hall of Fame in 2011 after completing his playing career that also included outstanding academic achievement (Scholar-Athlete, a California Scholarship Federation member from 2008-11, 2010 Honor Guard and four years of straight "A"s)...was a First-Team Alf-Sierra Foothill League selection in 2010 after intiting 3.374 with a home run, 10 doubles, four triples and 38 runs scored...as a senior in 2011, hit .415 with 20 RBI, six triples and 26 stolen bases and was named the SFL's MVP...was a two-time Alf-Sac Metro honoree, a two-time RHS offensive player of the year, and was an Alf-State Second-Teamer as a senior...set career and

season records for Rocklin High School in triples (10 in his career and six in 2011) and also set a single-season school record in stolen bases (26 in 2011)...originally drafted by Cleveland in the 26th round of the 2011 First-Year Player Draft.

27.7.22	-,																		
YEAR	TEAM	AVG	G	AB	R	Н	2B	3B	HR	RBI	SH	SF	НВ	BB	SO	SB	CS	OBP	OPS
2014	Elizabethton	.227	55	203	26	46	6	0	2	12	1	0	12	- 11	53	10	2	.305	.591
2015	Elizabethton	.254	20	71	10	18	4	1	3	8	0	0	0	1	28	1	0	.264	.729
	Cedar Rapids	.280	37	132	20	37	8	3	2	15	0	0	6	4	37	0	1	.331	.763
2016	Ft. Myers	.167	30	84	10	14	2	0	1	4	1	1	4	1	27	3	3	.211	.437
	Cedar Rapids	.222	10	36	3	8	1	0	1	3	0	0	0	3	12	1	1	.282	.615
Minor	League Totals	234	152	526	69	123	21	4	q	42	2	- 1	22	20	157	15	7	290	630

EADES, RYAN NELSON PITCHER

HEIGHT: 6-3 BATS: S BORN: 12/15/1991 in Slidell, LA WEIGHT: 201 THROWS: R RESIDES: Slidell, LA

SIGNED BY: Greg Runser SCHOOL: Louisiana State University HOW OBTAINED: Selected by Twins in 2nd round of 2013 First-Year Player Draft.

2016: Spent entire season with Double-A Chattanooga...tossed 7.0 shutout innings May 8...on disabled list May 25-June 5...tossed 13.0 scoreless innings in two starts June 11-16...2015: Spent entire season with Single-A Ft. Myers in the starting rotation...named a Florida State League Midseason All-Star after going 4-1, 3.09 ERA (67.0 IP, 23 ER) in 11 starts before the break...tossed 1.0 inning earning a hold in the FSL All-Star Game...allowed just two runs and 11 hits in 15.1 IP (1.17 ERA) in his final three starts of the season before being placed on the disabled list with an oblique injury...finished the season with the sixth best ERA (3.11) in the Florida State League and 10th best ERA in the Twins minor league system...his 11.60 baserunners-per-9.0 IP was fifth lowest in the FSL...2014: Spent his second professional season with Single-A Cedar Rapids in the starting rotation...tossed a complete game shutout in his fifth start of the season April 12, a 6.0 inning outing allowing three hits and one walk while striking out six...nine of his 25 starts were quality, four of which he did not allow an earned run...went 3-0, 2.86 ERA (28.1 IP, 9 ER) in five appearances (4 starts) in August...led Kernels in appearances, starts, innings and wins...10 wins were tied third most in the Midwest League...2013: Appeared in 10 games as a reliever in his first professional season...PERSONAL Attended Louisiana State University where he went 8-1, 2.81 ERA (96.0 IP, 30 ER) with 30 walks and 77 strikeouts in 16 starts for Tigers in 2013 as a junior...was 17-5, 3.59 ERA (233.0 IP, 93 ER), 76 walks and 171 strikeouts in 51 career appearances (39 starts) over three seasons from 2011-13...named the 2011 Cape Cod League Pitcher of the Year as he posted a 3-0 mark and a 0.84 ERA in 32.1 innings with seven walks and 23 strikeouts...was a two-way player in high school that led Northshore High School to the state title as a junior in 2009...was a 2008 and 2009 First-Team All-State and 2009 First-Team All-State and 2009 First-Team All-Sout

YEAR	TEAM	W-L	ERA	G	GS	CG	SH	SV	IP	Н	R	ER	HR	НВ	BB	SO	WP	K/9	BAA
2013	Elizabethton	0-0	4.60	10	0	0	0	0	15.2	13	9	8	0	2	12	13	3	7.5	.236
2014	Cedar Rapids	10-11	5.14	26	25	1	1	0	133.0	147	85	76	11	10	50	98	13	6.6	.285
2015	Ft. Myers	6-3	3.11	20	20	0	0	0	118.2	109	43	41	5	6	38	80	3	6.1	.250
2016	Chattanooga	6-5	4.61	26	19	0	0	0	113.1	112	63	58	4	5	44	91	7	7.2	.264
Minor	League Totals	22-19	4.33	82	64	- 1	1	0	380.2	381	200	183	20	23	144	282	26	6.7	.266

ENCARNACION, YELTS	IN																INFIE	LDER
HEIGHT: 6-0 WEIGHT: 152 SIGNED BY: Fred Guerrero HOW OBTAINED: Signed as a	n undrafte	I	ATS: L HROWS CHOOL: agent. F	11.	v 23. 20	15.				28/199 : Azua,		ıa, DR					(0.00 111.00	
YEAR TEAM	AVG	G	AB	R	H	2B	3B	HR	RBI	SH	SF	HB	BB	SO	SB	CS	OBP	OPS
2015 DSL Twins	.286	42	147	21	42	3	2	0	15	2	1	2	22	27	3	6	.384	.717
2016 DSL Twins	.220	43	159	22	35	6	1	0	17	1	0	3	23	- 17	7	5	.330	.600
Minor League Totals	252	85	306	43	77	9	3	n	32	3	1	5	45	44	10	11	356	656

ENGLISH, TANNER ALAN OUTFIELDER

HEIGHT: 5-10 BATS: R BORN: 3/11/1993 in Pittsburgh, PA
WEIGHT: 171 THROWS: R RESIDES: Murrells Inlet, SC

SIGNED BY: Ricky Taylor SCHOOL: University of South Carolina HOW OBTAINED: Selected by Twins in 11th round of 2014 First-Year Player Draft.

2016: Began season with Single-A Ft. Myers...placed on disabled list April 22-August 5...played three games for the GCL Twins on rehab assignment going 4-for-9 with a home run and three RBI...named Twins minor league Player of the Week August 20 after going 9-for-23 (391) with two triples, three home runs and eight runs scored in six games...transferred to Triple-A Rochester September 1 and finished season with the Red Wings...rated as having the best outfield arm in Twins organization by Baseball America following the season...2015: Spent the entire season with Single-A Cedar Rapids as the Kernels primary centerfielder...named the Midwest League Player of the Week August 10 after hitting .520 (13-for-25) with five doubles, a triple, four RBI, eight runs scored and two stolen bases in six games... missed time in late August after being placed on the disabled list with a thumb sprain...finished the season with 37 stolen bases, which led the Twins organization and was fourth in the Midwest League...the 37 steals were the most by a Twins minor leaguer since Byron Buxhon had 55 in 2013...his .265 batting average was 10th best among Twins minor leaguers...2014: Spent first professional season with Rookie Elizabethton...played 26 games in centerfield...hit his first career home run in his first game, a solo shot, June 26...went 4-for-5 in that game...PERSONAL: Played for the University of South Carolina from 2012-14, batting .389 (182-for-629) with 26 doubles, eight triples, two home runs, 73 RBI and 42 stolen bases...named to the SEC All-Defensive Team in 2014, SEC All-Freshman Team in 2012 and SEC Academic Honor ROll in 2013 and 14...helped lead St. James High School to Class AAA state championship...was 2011 South Carolina AAA All-State and a SC/NC Select All-Star Game selection...rated No. 50 best high school prospect in the nation and No. 3 best high school prospect in state of South Carolina by Diamond Prospects...hit. 412 his senior season with seven home runs and 23 RBI with 28 stolen bases...originally selec

YEAR	TEAM	AVG	G	AB	R	H	2B	3B	HR	RBI	SH	SF	HB	BB	SO	SB	CS	OBP	OPS
2014	Elizabethton	.316	32	114	20	36	5	2	3	16	2	0	7	18	27	5	1	.439	.913
2015	Cedar Rapids	.265	104	377	70	100	22	8	5	36	- 8	2	8	48	87	37	7	.359	.765
2016	GCL Twins	.333	3	9	1	3	0	0	1	3	0	0	0	2	5	0	0	.455	1.122
	Ft. Myers	.235	33	119	24	28	3	4	4	10	1	1	1	20	47	10	0	.348	.777
	Rochester	.294	5	17	1	5	- 1	0	0	0	1	0	0	1	5	2	0	.333	.686
Minor	League Totals	.270	177	636	116	172	31	14	13	65	12	3	16	89	171	54	8	.372	.797

FEATHERSTONE, ZACHARY BRYAN [ZACH] FIRST BASEMAN

HEIGHT: 6-2 BORN: 12/18/1995 in Cleveland, OH WEIGHT: 215 THROWS: L RESIDES: Tallahassee, FL

SCHOOL: Tallahassee CC (FL) SIGNED BY: Jack Powell

HOW OBTAINED: Selected by Twins in 12th round of 2016 First-Year Player Draft.

AVG G AB R 2B HR RBI SF BB SO OBP OPS 2016 GCL Twins .212 34 99 9 21 5 0 6 3 9 42 .295 .578 1 1 1 1

N

3 9 42 1 295 577

FELIZ, DANNY OSCAR PITCHER

HEIGHT: 6-0 BATS: R BORN: 12/12/1996 in Santo Domingo Centro, DR

21 5

9

WEIGHT: 178 THROWS: R RESIDES: Santo Domingo Oeste, DR SIGNED BY: Eduardo Soriano SCHOOL: -

HOW OBTAINED: Signed as an undrafted free agent, July 2, 2014.

212 34

Minor League Totals

SO YEAR TEAM W-L **ERA** SH SV IP H R ER HR HB BB WP BAA G GS CG K/9 1-3 2015 DSL Twins 4.61 10 0 0 54.2 45 34 28 3 25 40 20 6.6 .226 0 4 Minor League Totals 1_3 4 61 17 10 n n n 54 2 45 34 28 3 4 25 40 20 66 .226

FELIZ. JESUS RAMON INFIELDER HEIGHT: 6-1 BATS: R BORN: 6/7/2000 in Monte Plata, DR

RESIDES: Monte Plata, DR

WEIGHT: 170 THROWS: R SIGNED BY: Fred Guerrero SCHOOL: -

HOW OBTAINED: Signed as an undrafted free agent, July 2, 2016. AVG G AB 2B RBI SH SF HB BB SO SB CS OBP OPS

2017 will be his first year in professional baseball.

FERNANDEZ, JORGE JHAMIL (J.J.) CATCHER

HEIGHT: 6-3 BATS: S BORN: 3/30/1994 in Caguas, PR WEIGHT: 210 THROWS: R RESIDES: Yabucoa, PR

SCHOOL: Colegio Hector Urdaneta (PR) High School SIGNED BY: - -HOW OBTAINED: Selected by Twins in 7th round of 2012 First-Year Player Draft.

2016: Spent second entire season with Single-A Cedar Rapids as primary rightfielder...2015: Spent entire season with Cedar Rapids...made two different stints on the disabled list with a concussion and hand fracture...2014: Spent the entire season with Rookie Elizabethton...his .321 average was second on the team...placed on the 7-day disabled list July 1; reinstated July 21.

YEAR	TEAM	AVG	G	AB	R	Н	2B	3B	HR	RBI	SH	SF	НВ	BB	SO	SB	CS	OBP	OPS
2012	GCL Twins	.263	30	99	9	26	2	0	0	10	1	1	1	3	27	1	- 0	.288	.571
2013	GCL Twins	.236	36	123	14	29	7	2	3	19	0	3	2	6	19	2	1	.276	.674
2014	Elizabethton	.321	33	109	13	35	6	2	1	25	0	2	0	8	23	1	1	.361	.801
2015	Cedar Rapids	.215	56	214	24	46	14	2	3	25	0	1	3	13	67	2	1	.268	.609
2016	Cedar Rapids	.225	117	435	50	98	26	2	10	52	0	6	8	36	115	2	2	.293	.656
Minor	League Totals	.239	272	980	110	234	- 55	8	17	131	1	13	14	66	251	8	5	.293	.656

FERNANDEZ, RAUL A. **PITCHER**

SEE PAGE 56

FIELD, THOMAS S. (TOMMY) INFIELDER

SEE PAGES 57-58

FOX. TYLER WILLIAMS PITCHER

HEIGHT: 6-1 BATS- R BORN: 11/22/1993 in Saint Joseph, MI

WEIGHT: 180 THROWS: R RESIDES: Parker, CO

SIGNED BY: Mark Wilson SCHOOL: University of Nebraska, Omaha

HOW OBTAINED: Signed as an undrafted free agent, June 18, 2016.

2016: Began professional career with GCL Twins...finished fourth in the GCL with a .215 opponent average and fifth with a 1.01 WHIP...PERSONAL: Attended University of Nebraska, Omaha for four seasons...named Summit League Pitcher of the Year in 2014...graduate of Mountain Range High School in Thornton, CO...named First-Team All-Conference and All-State honorable mention as a senior...split time as a pitcher and third baseman...selected as Front Range Pitcher of the Year...named academic all-conference...also played for Playball Sports and Davy Jones Baseball for Coach Derek Hines...helped his squad to three NBC tournament berths... represented Team USA in American Samoa in December 2011.

YEAI	R IEAM	W-L	ERA	li	65	Uli	2H	SV	IP.	H	R	ER	HK	HR	RR	20	WP	K/9	RAA
2016	GCL Twins	2-3	3.10	13	10	0	0	1	52.1	42	20	18	1	3	- 11	36	1	6.2	.215
Mino	r League Totals	2-3	3.10	13	10	0	0	1	52.1	42	20	18	- 1	3	11	36	- 1	6.2	.215

HEIGHT: 5-11

WEIGHT: 205

THROWS: R

ORIGINALLY DRAFTED BY: Pittsburgh in 6th round of 2011 First-Year Player Draft.

HOW OBTAINED: Signed as minor league free agent, December 15, 2016

BORN: 11/20/1990 in Newport, RI RESIDES: Kansas City, MO SCHOOL: Auburn University

2016: Spent entire season with Triple-A Indianapolis...released by Pittsburgh September 12...signed by Twins as minor league free agent December 15... 2015: Ranked fourth among all Pittsburgh minor league players in batting average after hitting a combined .312 (108-for-346) in 104 games between Double-A Altoona and Triple-A Indianapolis...was named to the Eastern League Midseason All-Star team, where he won the home run derby at Portland's Hadlock Field...his first home run of the season was a pinch-hit, two-run shot on May 8 at Harrisburg...hit .512 (21-for-41) during a career-high 12-game hitting streak from May 7-25...produced a .382 batting average (26-for-68) in May after hitting .077 in 11 games during the month of April...went 5-for-5 with a home run, two RBI and three runs scored on May 25 at New Hampshire; the first five-hit game for a Curve player since Melvin Dorta in 2008 (also tied a Curve single-game club record)...hit .382 (34-for-89) during the month of July with Altoona...promoted to Indianapolis July 31...hit safely in five of his first six games at the Triple-A level...recorded first three-hit game with Indianapolis in his second game...made a total of 57 appearances at third base, 15 at second base and 15 at first base between Altoona and Indianapolis... played in three games for Hermosillo in the Mexican Pacific League during the offseason...2014: Began season recovering from a broken right foot suffered during spring training on a foul ball...appeared in a total of seven rehab games between the GCL Pirates and Jamestown before spending the rest of the campaign with Altoona...played for Scottsdale in the Arizona Fall League, where hit .186 (11-for-59) in 17 games...2013: Ranked second among Pirates minor leaguers in games played while spending season with Bradenton...2012: Led all South Atlantic League second basemen in total chances (521) and putouts (211) while spending the entire campaign with West Virginia...2011: Made his professional debut with the Gulf Coast League Pirates on August 3 after being selected by Pittsburgh in the sixth round of the First-Year Player Draft earlier in the summer...hit first career home run while collecting a career-high tying four RBI on August 27...PERSONAL: Daniel Joseph Gamache, pronounced (gah-MOSH)...is a 2008 graduate of Bishop Hendricken High School in Warwick, RI, where he was a three-time all-state selection while playing baseball...helped Hendricken to the 2008 state championship and was named the MVP of the championship during his senior season...hit four home runs in the state playoffs in 2008, including a walkoff homer to lead off the bottom of the seventh in the semifinals...hit .299 with 13 doubles, two triples, five home runs, 29 RBI and 35 runs scored as a junior at Auburn University...hit .337 during his career with Auburn with 31 doubles, three triples, 16 home runs 77 RBI, 97 runs scored, a 535 slugging percentage and .438 on-base percentage...produced a .365 average, 15 doubles, eight home runs and 37 runs scored as a sophomore at Auburn...signed by Pirates scout Darren Mazeroski.

YEAR	TEAM	AVG	G	AB	R	Н	2B	3B	HR	RBI	SH	SF	НВ	BB	SO	SB	CS	OBP	OPS
2011	GCL Pirates	.350	6	20	6	7	0	0	0	4	0	- 1	1	3	5	0	0	.440	.790
	State College	.231	20	65	6	15	2	1	1	12	0	1	1	5	13	1	1	.292	.630
2012	West Virginia	.285	125	449	70	128	40	5	5	52	2	4	6	41	95	7	4	.350	.780
2013	Bradenton	.258	133	480	58	124	34	3	5	54	6	4	5	58	139	8	9	.342	.715
2014	GCL Pirates	.286	2	7	0	2	0	0	0	1	0	0	0	0	0	0	0	.286	.572
	Jamestown	.235	5	17	1	4	0	0	0	1	1	0	1	2	2	0	0	.350	.585
	Altoona	.275	39	138	22	38	11	0	6	27	2	1	3	11	32	0	1	.340	.826
2015	Altoona	.335	74	245	32	82	13	1	5	37	1	2	1	17	36	3	6	.377	.834
	Indianapolis	.257	30	101	10	26	5	0	0	11	1	2	1	6	24	1	0	.300	.607
2016	Indianapolis	.244	79	176	23	43	8	0	2	22	0	2	0	26	50	0	3	.338	.662
Minor	League Totals	.276	513	1698	228	469	113	10	24	221	13	17	19	169	396	20	24	.345	.742

GAMEZ, JUAN MANUEL PITCHER

HEIGHT: 5-11 BATS: R BORN: 3/7/1994 in Tucson, AZ
WEIGHT: 220 THROWS: R RESIDES: Tucson, AZ

SIGNED BY: Mark Wilson SCHOOL: North Dakota State University HOW OBTAINED: Selected by Twins in 31st round of 2016 First-Year Player Draft.

2016: Began professional career with GCL Twins...started season as catcher and transferred to pitcher in August...PERSONAL: Played two seasons at North Dakota State University from 2015-16...started 82 games as catcher in two seasons...hit a team-high eight home runs in 2015 as a junior...attended Pima Community College in Tucson, AZ from 2013-14...graduate of Cienga High School in Vail, AZ...selected to the Senior All-Star game after hitting .475 with five homers and 43 RBI in 32 games played as a senior...batted .406 with eight home runs and 38 RBI in 32 games as a junior...father, Francisco, spent time in Milwaukee's minor league system in 90s and the Mexican League with Monterrey.

YEAR TEAM	W-L	ERA	G	GS	CG	SH	SV	IP	H	R	ER	HR	НВ	BB	SO	WP	K/9	BAA
2016 GCL Twins	0-0	2.45	3	0	0	0	0	3.2	2	1	1	0	0	3	2	1	4.9	.167
Minor League Totals	0-0	2.45	3	0	0	0	0	3.2	2	1	1	0	0	3	2	1	4.9	.167
YEAR TEAM	AVG	G	AB	R	Н	2B	3B	HR	RBI	SH	SF	НВ	BB	SO	SB	CS	OBP	OPS
2016 GCL Twins	.150	7	20	2	3	0	0	0	1	1	0	1	2	3	1	0	.261	.411
Minor League Totals	.150	7	20	2	3	0	0	0	1	1	0	1	2	3	1	0	.261	.411

GARCIA, KEVIN CATCHER

SCHOOL: Loyola Marymount University

 HEIGHT: 5-8
 BATS: R
 BORN: 9/17/1992 in El Centro, CA

 WEIGHT: 200
 THROWS: R
 RESIDES: Calexico, CA

ORIGINALLY DRAFTED BY: Toronto in 30th round of 2014 First-Year Player Draft. HOW OBTAINED: Signed as minor league free agent, February 23, 2016.

2016: Split season between Single-A Ft. Myers and Single-A Cedar Rapids...signed as minor league free agent by Twins February 23...2015: Spent entire season with Vancouver...released by Toronto October 31...2014: Began professional career splitting the season between Vancouver and Bluefield...PERSONAL: Played two seasons at Loyola Marymount University...also attended San Diego City College...was First-Team All-Pacific Coast Conference selection in 2012 and a honorable mention selection in 2011 at San Diego City College.

YEAR	TEAM	AVG	G	AB	R	H	2B	3B	HR	RBI	SH	SF	HB	BB	SO	SB	CS	OBP	OPS
2014	Vancouver	.269	10	26	4	7	1	0	0	2	0	2	1	3	5	0	0	.344	.652
1 H 7	Bluefield	.250	23	72	11	18	2	0	1	7	1	0	2	5	9	0	1	.316	.635
2015	Vancouver	.255	36	110	10	28	5	0	0	9	1	1	2	14	19	1	0	.346	.646
2016	Ft. Myers	.250	16	44	4	11	3	0	0	8	0	1	3	3	9	0	0	.333	.651
	Cedar Rapids	.248	38	145	12	36	8	0	1	11	0	0	2	7	29	1	0	.292	.616
Minor	League Totals	.252	123	397	41	100	19	0	2	37	2	4	10	32	71	2	1	.321	.635

GARCIA. PEDRO LUIS PITCHER

HEIGHT: 6-2 BATS: R BORN: 7/21/1995 in Santo Domingo Este, DR

WEIGHT: 180 THROWS: R RESIDES: San Cristobal, DR

SIGNED BY: Fred Guerrero SCHOOL -

HOW OBTAINED: Signed as an undrafted free agent, October 11, 2015.

2016: Spent first professional season with the DSL Twins...made 14 starts going 5-1, which were second most wins among DSL Twins...posted 1.01 WHIP, tied for team-lead...his .181 opponent average was fourth best in the DSL and 9.96 K/9.0 IP was third best in the DSL.

YEAR TEAM	W-L	ERA	G	GS	CG	SH	SV	IP	H	R	ER	HR	НВ	BB	SO	WP	K/9	BAA
2016 DSL Twins	5-1	2.17	14	14	0	0	0	62.1	39	17	15	1	5	24	69	2	10.0	.181
Minor League Totals	5-1	2.17	14	14	0	0	0	62.1	39	17	15	1	5	24	69	2	10.0	.181

GARCIA, YEREMI INGINIO PITCHER

HEIGHT: 6-2 BATS- R BORN: 11/16/1999 in San Felipe, VZ

WEIGHT: 175 THROWS: R RESIDES: Palmarejo, VZ

SIGNED BY: Marlon Nava SCHOOL: -HOW OBTAINED: Signed as an undrafted free agent, July 4, 2016.

YEAR TEAM W-L ERA G GS CG SH SV IP H R ER HR HB BB SO WP K/9 BAA

2017 will be his first season of professional baseball.

PITCHER GERMAN, OSIRIS

HEIGHT: 6-1 BATS: R BORN: 11/2/1998 in San Cristobal, DR WEIGHT: 170 THROWS: R RESIDES: San Cristobal, DR

SIGNED BY: Fred Guerrero SCHOOL-HOW OBTAINED: Signed as an undrafted free agent, July 2, 2016.

W-L ERA G GS CG SH SV HR WP ER HB SO K/9 BAA

2017 will be his first season of professional baseball.

GIL, LUIS ANGEL PITCHER

BORN: 6/3/1998 in Azua, DR HEIGHT- 6-3 BATS- R WEIGHT: 161 THROWS: R RESIDES: Azua, DR SIGNED BY: Luis Laiara SCHOOL: - -

HOW OBTAINED: Signed as an undrafted free agent, February 13, 2015.

2016: Missed entire season on the disabled list.

W-L **ERA** G GS CG SH IP H R ER HR HB BB SO K/9 BAA 2015 DSL Twins 1-2 4.63 16 0 0 0 2 23.1 15 15 12 2 1 26 24 5 9.3 .190 2016 DID NOT PLAY - INJURED .190 **Minor League Totals** 1-2 4.63 16 n n 2 23.1 15 12 2 26 24 5 93 n 15 1

GIMENEZ, CHRISTOPHER PAUL (CHRIS)

CATCHER

SEE PAGES 62-63

GOMEZ. MOISES ANTONIO PITCHER HEIGHT: 6-1 BATS: R BORN: 2/8/1997 in Valencia, VZ WEIGHT: 193 THROWS: R RESIDES: Valencia, VZ

SIGNED BY: Luis Lajara SCHOOL-HOW OBTAINED: Signed as an undrafted free agent, April 9, 2014.

W-L IP H WP BAA YEAR TEAM ERA G GS CG SH SV R ER HR HB BB SO K/9 2014 DSL Twins 1-2 2.03 9 5 0 0 0 26.2 26 11 6 1 1 10 30 2 10.1 .252 2015 GCL Twins 0 - 23.00 15 0 0 24.0 17 8 1 14 12 8 4.5 .210 2016 GCL Twins 4-0 1.19 14 1 0 0 0 37.2 34 7 5 0 3 12 27 4 6.5 .246 Minor League Totals 5-4 1.94 38 0 0 0 88.1 77 28 19 2 5 36 69 14 7.0 .239 ĥ

GONSALVES. STEPHEN W. PITCHER

SEE PAGE 64

GONZALEZ. BENJAMIN A. [BENGIE] INFIELDER SEE PAGES 65

GONZALEZ, JOSE ANTONIO CATCHER

HEIGHT: 6-1 BATS: R BORN: 6/23/1987 in Caracas, VZ WEIGHT: 215 THROWS- R RESIDES: Guarenas Miranda V7

SCHOOL: --ORIGINALLY SIGNED BY: Colorad as an undrafted free agent, July 16, 2004. HOW OBTAINED: Signed as a minor league free agent, February 7, 2017.

YEAR	LEZ, JOSE continued TEAM	AVG	G	AB	R	Н	2B	3B	HR	RBI	SH	SF	НВ	BB	SO	SB	CS	OBP	OPS
2005	DSL Rockies	.184	43	147	16	27	4	2	1	16	0	2	11	10	37	4	2	.282	.541
2006	DSL Rockies	.262	48	130	18	34	3	1	1	9	8	0	6	16	21	2	2	.368	.691
2007	DSL Rockies	.202	61	208	26	42	8	2	2	24	6	1	9	34	62	3	1	.337	.625
2008	Casper	.279	26	68	12	19	7	0	2	14	0	0	3	12	18	1	3	.410	.881
2009	Tulsa	.211	12	38	6	8	2	1	1	4	0	1	0	3	8	1	0	.262	.657
	Tri-City	.178	35	118	10	21	3	0	0	14	8	1	0	13	29	2	0	.258	.461
2010	Asheville	.228	53	193	22	44	11	0	1	15	2	2	2	11	49	3	3	.274	.575
2011	Modesto	.210	69	214	27	45	3	0	1	15	8	2	5	24	47	2	2	.302	.540
2012	Tulsa	.230	51	174	20	40	7	0	1	12	3	1	2	11	40	1	2	.282	.569
2013	Tulsa	.194	38	129	15	25	5	0	3	9	1	0	3	9	42	1	2	.262	.564
	Colorado Springs	.185	32	92	7	17	1	1	1	10	1	1	2	12	25	1	1	.290	.540
2014	Tulsa	.238	25	80	6	19	2	2	0	9	1	1	0	11	24	1	0	.326	.639
	Colorado Springs	.500	2	4	2	2	0	0	1	3	0	0	0	1	1	0	0	.600	1.850
2015	Springfield	.083	4	12	4	1	0	0	1	2	0	0	0	2	2	0	0	.214	.333
	Palm Beach	.159	32	107	8	17	3	0	1	3	10	0	0	10	32	0	4	.244	.215
2016			120		1 300		DI	D NOT	PLAY								200	10000	
Minor	League Totals	.213	495	1595	187	343	56	9	15	154	38	12	43	167	403	22	18	.304	.594

GON	ZALEZ, ROBERTO	ANIBAL																OUTFIE	LDER
	T: 204 D BY: Brett Dowdy		I	BATS: L Hrows Chool:	Univer					ORN: 3/ Esides			onx, NY						
HOW O	BTAINED: Selected by TEAM	Twins in 1:	5th rou G	ind of 20)14 Firs R	st-Year H	Player I 2B	Oraft.	HR	RBI	SH	SF	НВ	BB	SO	SB	cs	OBP	OPS
2014	GCL Twins	.233	13	43	3	10	3	0	0	6	0	0	0	5	19	4	1	.313	.615
2015	GCL Twins	.265	38	117	13	31	3	0	0	7	0	0	2	13	31	8	3	.348	.639
2016	Elizabethton	.221	24	77	7	17	4	1	1	7	0	0	0	4	29	3	0	.259	.597
Minor	League Totals	.245	75	237	23	58	10	-1	1	20	0	0	2	22	79	15	4	.314	.622

GOODRUM, CARTIER NIKO (NIKO)

INFIELDER

SEE PAGES 66

GORDON, NICHOLAS C. (NICK)

INFIELDER

SEE PAGES 67

GRATEROL, BRUSDAF	JAVIER																PIT	CHER
HEIGHT: 6-1 WEIGHT: 203 SIGNED BY: Jose Leon		TH	TS: R ROWS HOOL:						DRN: 8/2 Esides:			labozo,	VZ					
HOW OBTAINED: Signed as YEAR TEAM	an undraf W-L				29, 201 CG	4. SH	SV	IP	Н	R	ER	HR	НВ	BB	SO	WP	K/9	BAA
2015 DSL Twins	0-1	2.45	4	4	0	0	0	11.0	12	4	3	0	2	1	17	1	13.9	.273
2016						D	ID NOT	PLAY - I	NJURE)								
Minor League Totals	0-1	2 45	4	4	n	n	0	11.0	12	4	3	n	2	1	17	1	13 9	273

GREENWOOD, NICOLAS (NICK)

PITCHER

HEIGHT: 6-1 BATS: R
WEIGHT: 200 THROWS: L
ORIGINALLY DRAFTED BY: San Diego in 14th round of 2009 First-Year Player Draft.

BATS: R
THROWS: L
RESIDES: Rockey Hill, CT
SCHOOL: University of Rhode Island

HOW OBTAINED: Signed as minor league free agent, December 22, 2016.

2016: Began season with Double-A Chattanooga and went 3-1 with a 4.09 ERA in five starts for the Lookouts before he was transferred to Rochester June 5...was 6-3 with one save and a 2.84 ERA in 16 games, 11 starts, with Rochester..allowed 76 hits, 26 runs, 25 earned runs, five home runs and 11 walks while striking out 41 batters and inducing 18 double plays over 79.1 innings with the Red Wings...pitched at least 7.0 innings over his final seven starts of the season and allowed runs or fewer in each of his final six games...opened the season with the New Britain Bees of the Independent Atlantic League and did not allow a run in three starts over 19.0 innings before signing with the fwins on May 5....signed by Chicago-NL January 23, released by Cubs March 24...2015: Declared a minor league free agent November 6...2014: Made his major league debut, appearing in 19 games with St. Louis...2010: Traded from San Diego to St. Louis July 31 as a part of a three-team trade that sent Corey Kluber to Cleveland, Jake Westbrook to St. Louis and Ryan Ludwick to San Diego...2009: Named a Northwest League Postseason All-Star with Eugene...AMATEUR CAREER: Named to the A-10 All-Championship team in 2009...led the Atlantic 10 with 95 strikeouts in 2008...PERSONAL: Selected by San Diego in 14th round of the 2009 Draft...graduated from Xavier (CT) High School.

GREEN YEAR	IWOOD continued TEAM	W-L	ERA	G	GS	CG	SH	SV	IP	Н	R	ER	HR	НВ	BB	SO	WP	K/9	BAA
2009	Eugene	4-1	1.71	17	9	0	0	5	63.1	52	18	12	1	4	16	50	5	7.1	.224
	Fort Wayne	0-0	0.00	3	0	0	0	0	3.0	2	0	0	0	0	1	3	0	9.0	.222
2010	Fort Wayne	4-4	4.15	21	17	0	0	1	95.1	109	48	44	4	7	19	65	6	6.1	.288
	Quad Cities	1-0	1.16	11	0	0	0	0	23.1	20	5	3	0	0	9	16	3	6.2	.233
2011	Palm Beach	0-0	9.00	2	0	0	0	0	3.0	3	3	3	1	1	0	3	0	9.0	.250
	Memphis	0-0	9.00	- 1	0	0	0	0	2.0	4	2	2	0	0	0	2	0	9.0	.400
	Springfield	2-4	4.31	59	0	0	0	2	77.1	79	42	37	9	5	21	52	5	6.1	.266
2012	Memphis	4-3	4.40	49	4	0	0	0	77.2	87	43	38	6	5	23	47	5	5.4	.288
2013	Springfield	3-4	3.98	11	7	1	0	0	40.2	50	25	18	3	2	11	22	2	4.9	.301
	Memphis	2-8	5.63	22	7	0	0	0	54.1	65	39	34	9	1	19	24	2	4.0	.305
2014	Memphis	4-4	3.02	27	5	0	0	0	50.2	42	18	17	4	2	10	37	5	6.6	.230
	ST. LOUIS	2-1	4.75	19	1	0	0	0	36.0	36	19	19	5	1	5	17	0	4.3	.259
2015	ST. LOUIS	0-1	INF	1	0	0	0	0	0.0	2	2	2	1	0	0	0	0	0.0	1.000
	Memphis	13-6	5.79	32	22	0	0	0	129.0	166	88	83	16	5	25	60	6	4.2	.313
2016	Chattanooga	3-1	4.09	5	5	0	0	0	33.0	37	15	15	4	0	2	16	0	4.4	.287
	Rochester	6-3	2.84	16	11	0	0	1	79.1	76	26	25	5	0	11	41	1	4.7	.261
Minor	League Totals	46-38	4.07	276	87	-1	0	9	732.0	792	372	331	62	32	167	438	40	5.4	.279
Major	League Totals	2-2	5.25	20	1	0	0	0	36.0	38	21	21	6	1	5	17	0	4.3	.270
YEAR	TEAM	AVG	G	AB	R	Н	2B	3B	HR	RBI	SH	SF	НВ	BB	SO	SB	CS	OBP	OPS
2011	Springfield	.000	26	4	1	0	0	0	0	0	0	0	0	0	1	0	0	.000	.000
2012	Memphis	.167	33	6	1	1	1	0	0	1	1	0	0	0	4	0	0	.167	.500
2013	Springfield	1.000	4	1	0	1	0	0	- 0	0	1	0	0	0	0	0	0	1.000	2.000
	Memphis	.167	13	6	0	1	0	0	0	0	3	0	0	0	1	0	0	.167	.334
2014	Memphis	.000	13	4	0	0	0	0	0	0	1	0	0	0	1	0	0	.000	.000
	ST. LOUIS	.000	18	5	0	0	0	0	0	0	1	0	0	0	0	0	0	.000	.000
2015	Memphis	.250	19	28	2	7	2	0	0	3	3	0	0	2	6	0	0	.300	.621
Minor	League Totals	.204	108	49	4	10	3	0	0	4	9	0	0	2	13	0	0	.235	.501
Major	League Totals	.000	18	5	0	0	0	0	0	0	1	0	0	0	0	0	0	.000	.000

GROGAN, QUINTON JEFFREY (QUIN)

PITCHER

HEIGHT: 6-2 BATS: R BORN: 6/11/1993 in Kennicwick, WA
WEIGHT: 190 THROWS: R RESIDES: Stanfield. OR

SIGNED BY: Trevor Brown
SCHOOL: Lewis & Clark State College (ID)
HOW OBTAINED: Selected by Twins in 30th round of 2016 First-Year Player Draft.

2016: Spent majority of his first professional season in the Rookie Elizabethton bullpen...PERSONAL: Appeared in 14 games, starting 12, but earned the win in relief in the World Series championship game with Lewis & Clark College...he finished the season 5-1 with a 1.91 ERA in 75.1 innings in 2016...his 83 strikeouts led the team and he tallied two complete games including a no-hitter...ranked third in the NAIA in opponent batting average (.175) and fourth in hits allowed per nine innings (5.26).

YEAR	TEAM	W-L	ERA	G	GS	CG	SH	SV	IP	Н	R	ER	HR	HB	BB	SO	WP	K/9	BAA
2016	GCL Twins	0-1	2.25	1	1	0	0	0	4.0	3	1	1	0	0	1	4	1	9.0	.214
	Elizabethton	2-2	3.86	13	0	0	0	0	25.2	21	12	11	2	4	13	28	5	9.8	.223
Minor	Jeanua Totale	2-3	3 64	1/	1	n	n	n	20.2	24	12	12	2	1	1/	22	G	0.7	222

GUTIERREZ, ROBERT JOSE PITCHER

 HEIGHT: 6-0
 BATS: R
 BORN: 6/16/1998 in Araure, VZ

 WEIGHT: 180
 THROWS: R
 RESIDES: Turen, VZ

SIGNED BY: Fred Guerrero SCHOOL: - -

HOW OBTAINED: Signed as an undrafted free agent, November 15, 2016.

YEAR TEAM W-L ERA G GS CG SH SV IP H R ER HR HB BB SO WP K/9 BAA

2017 will be his first season in professional baseball.

HACKIMER, THOMAS GEORGE [TOM] PITCHER

HEIGHT: 5-11 BATS: R BORN: 6/28.1994 in Hyde Park, NY WEIGHT: 195 THROWS: R RESIDES: Floral Park, NY

SIGNED BY: John Wilson SCHOOL: St. John's University (NY)

HOW OBTAINED: Selected by Twins in 4th round (123rd overall) of 2016 First-Year Player Draft.

2016: Began professional career making 21 appearances out of the bullpen with Single-A Cedar Rapids...five saves were second among all Kernels...PERSONAL: Went 7-3, 1.17 ERA (53.2 IP, 7 ER) with eight saves, 19 walks and 71 strikeouts as a senior in 2016...earned Big East Pitcher of the Year, the first reliever to do so since 2005...as a junior went 4-1 with a 1.92 ERA while recording a school record 15 saves and held hitters to a .094 batting average in a Big East Conference leading 35 appearances...was also named First-Team CoSIDA Academic All-District...was originally drafted in the 15th round of the 2015 First-Year Player Draft by the Mets... attended Archbishop Molloy High School in Briarwood, INY where he was a four-year letter winner and also played basketball.

YEAR	TEAM	W-L	ERA	G	GS	CG	SH	SV	IP	Н	R	ER	HR	HB	BB	SO	WP	K/9	BAA
2016	Cedar Rapids	1-3	2.39	21	0	0	0	5	26.1	21	12	7	1	7	12	26	0	8.9	.223
Minor	League Totals	1-3	2.39	21	0	0	0	5	26.1	21	12	7	1	7	12	26	0	8.9	.223

HAGUE, MATTHEW D. INFIELDER

SEE PAGES 71-72

HAMILTON, CALEB BRODERICK INFIELDER

 HEIGHT: 6-0
 BATS: R
 BORN: 2/5/1995 in Kirkland, WA

 WEIGHT: 190
 THROWS: R
 RESIDES: Redmond, WA

SIGNED BY: Trevor Brown

SCHOOL: Oregon State University

HOW OBTAINED: Selected by Twins in 23rd round of 2016 First-Year Player Draft.

2016: Began professional career with Rookie Elizabethton...PERSOMAL: Originally signed by Washington in 38th round of 2013 First-Year Player Draft, but did not sign...Dayed three seasons at Oregon State University...graduated from Woodinville (WA) High School where he lettered for three years...was Seattle Times All-Area as senior after hitting, 486 with four home runs...was the quarterback of the football team.

YEAR	TEAM		AVG	G	AB	R	H	2B	3B	HR	RBI	SH	SF	HB	BB	SO	SB	CS	OBP	OPS
2016	Elizabethton		.207	45	140	25	29	7	2	2	15	1	0	3	28	44	2	- 1	.351	.680
Minor	League Totals	514	.207	45	140	25	29	7	2	2	15	1	0	3	28	44	2	1	.351	.679

HARRISON, TRAVIS JOHN OUTFIELDER

 HEIGHT: 6-2
 BATS: R
 BORN: 10/17/1992 in Orange, CA

 WEIGHT: 215
 THROWS: R
 RESIDES: Ft. Myers, FL

 SIGNED BY: John Leavitt
 SCHOOL: Tustin (CA) High School

HOW OBTAINED: Selected by Twins in compensation round pick (50th overall) in the 2011 First-Year Player Draft.

2016: Spent entire season with Double-A Chattanooga as the primary leftfielder...on disabled list July 15-28...2015: Spent entire season with Chattanooga as the primary rightfielder...placed on the disabled list July 5 with stomach inflammation and spent two days in the hospital...reinstated from the DL July 12 and set a career-high with five RBI in his first game back...2014: Spent entire season with Single-A Ft. Myers...scored 80 runs, which led the Miracle and was third in the Florida State League...also led the Miracle in walks and doubles, and was second in hits behind only Adam Brett Walker (124)...played 15 games at third base and made the transition to playing leftfield, appearing in 98 games in the outfield...64 walks were the third most in the Twins organization behind Brian Dozier (89) and Aaron Hicks (73)...named the 30th best prospect in the Twins system by Baseball America entering 2015...2013: Spent entire season with Single-A Cedar Rapids where he was the primary third baseman starting 112 games...15 home runs were second among all Kernels behind Adam Brett Walker (27)...tied for first on the team in games and third in hits...named a Midwest League Midseason All-Star...named the 25th best prospect in the Twins system by Baseball America entering 2014...2012: Ranked No. 15 among Twins prospects by MI.B. com entering the 2013 season...ranked 17th best prospect in Twins organization by Baseball America entering 2013...2011: Ranked 11th best prospect in Twins organization by Baseball America entering 2016....PERSONAL: Hit .444 (130-for-293) with 32 home runs, 36 doubles, four triples and 95 RBI in 106 games in four seasons for Tustin (CA) High School from 2007-11.

YEAR	TEAM	AVG	G	AB	R	H	2B	3B	HR	RBI	SH	SF	НВ	BB	SO	SB	CS	OBP	OPS
2012	Elizabethton	.301	60	219	39	66	12	4	5	27	0	3	7	24	51	3	0	.383	.844
2013	Cedar Rapids	.253	129	450	66	114	28	0	15	59	2	3	14	68	125	2	4	.366	.782
2014	Ft. Myers	.269	129	458	80	123	33	1	3	59	0	8	7	64	86	7	5	.361	.726
2015	Chattanooga	.240	115	396	64	95	23	4	5	54	0	4	14	65	102	3	9	.363	.719
2016	Chattanooga	.230	120	434	62	100	22	2	7	52	0	3	11	61	126	15	11	.338	.677
Minor	League Totals	.254	553	1957	311	498	118	11	35	251	2	21	53	282	490	30	29	.360	.740

HAYMAN, BRYANT CATCHER BORN: 10/13/1992 in Waycross, GA HEIGHT: 6-0 BATS: R WEIGHT: 235 THROWS: R RESIDES: Waycross, GA SIGNED BY: Jack Powell SCHOOL: Ware County (GA) HS HOW OBTAINED: Signed as an undrafted free agent, June 18, 2015 YEAR TEAM AVG G AB R Н 2B 3B HR RBI SH SF HB BB SO SB 23 OBP OPS 2015 **GCL Twins** 222 22 qq 16 22 2 2 11 33 0 322 716 0 1 Λ 1 Cedar Rapids 12 23 2 0 0 2 0 15 0 0 231 352 2016 4 4 Elizabethton 194 103 4 20 5 0 9 0 3 2 46 0 0 .211 483 Minor League Totals .564 196 76 235 22 46 12 2 3 22 n 5 ĥ 17 N N 262

HAZARD, JUSTIN S. CATCHER

HEIGHT: 6-3 BATS: L BORN: 9/9/1993 in Chicago, IL WEIGHT: 195 THROWS: R RESIDES: Tustin, CA

SIGNED BY: Elliott Strankman SCHOOL: University of Nevada, Reno

HOW OBTAINED: Signed as an undrafted free agent, July 19, 2016.

2016: Began professional career with GCL Twins...PERSONAL: Played one season at University of Nevada, hitting .339 batting average with 64 hits, 25 runs and 36 RBL..limited opponents to 16-of-27 stealing against him while helping Nevada lead the conference in fewest stolen bases allowed...named to the Johnny Bench Award watch list...also posted 13 doubles, two triples and three home runs for a .476 slugging percentage...posted a .378 on base percentage with 64 hits, 13 walks and two hit by pitch...tallied a .986 fielding percentage with just four errors in 279 chances...posted 21 multi-hit games and six multi-RBI games...led Nevada to its first MW tournament finals appearance in program history, batting .522 with 12 hits, six runs and eight RBI in six postseason games...also helped Nevada post a 20-4 record in its final 24 games of the season, batting .364 in that stretch...started in 39 games as a catcher, seven as the designated hitter and three at first base... played three seasons at UCLA from 2012-15...was a member of two regional teams and the 2013 College World Series Championship team at UCLA. redshirted in his first season with the Bruins...made his collegiate debut in 2013, appearing in 14 games with six starts...batted .333 in 21-at bats as a redshirt-freshman...played in 28 games with 14 starts as a sophomore in 2014...hit .344 with six runs, dour doubles, one triple and 14 RBL..hit .385 in PAC-12 play...appeared in 24 games with nine starts as a junior in 2015...tallied a perfect 1.000 fielding percentage as a junior while hitting .220 with two runs and four RBI...graduate of Beckman High School in Tustin, CA where he also played football.

YEAR	TEAM	AVG	G	AB	R	Н	2B	3B	HR	RBI	SH	SF	HB	BB	SO	SB	CS	OBP	OPS
2016	GCL Twins	.280	25	93	9	26	6	0	1	8	1	1	0	- 1	16	1	1	.284	.660
Minor	League Totals	.280	25	93	9	26	6	0	1	8	1	1	0	10	16	1	1	.284	.661

HELLQUIST, BO MATTHEW PITCHER

HEIGHT: 6-2 BATS: L BORN: 4/5/1994 in Edina, MN WEIGHT: 204 THROWS: L RESIDES: Savage, MN

SIGNED BY: Mark Wilson SCHOOL: University of Minnesota-Duluth

HOW OBTAINED: Signed as an undrafted free agent, June 18, 2016.

2016: Began professional career with GCL Twins...finished season with sixth lowest ERA in the GCL, second lowest BB/9.0 IP (1.12) and fifth best K/9.0 IP rate (8.01)... PERSONAL: Native of Savage, Minnesota and graduate of Burnsville High School...attended University of Minnesota-Duluth...was the 10th Buildog to ever join the professional ranks and second to ever sign with the Twins joining another hurler, Jason Malec ('94)...served as UMD's ace from 2013-15, racking up 190 strikeouts, second-most all-time in program history...his 35 career starts and nine career complete games are modern Bulldog records...he was a Second-Team All-Northern Sun Intercollegiate Conference choice this past season and landed on the NSIC's All-Tournament team in 2015 and 2016.

YEAR	TEAM		W-L	ERA	G	GS	CG	SH	SV	IP	H	R	ER	HR	НВ	BB	SO	WP	K/9	BAA
2016	GCL Twins		5-3	2.25	11	10	0	0	0	52.0	49	17	13	2	2	7	46	4	8.0	.245
Minor	League Totals	Bo)	5-3	2.25	11	10	0	0	0	52.0	49	17	13	2	2	7	46	4	8.0	.245

HENRIQUEZ, ZAINO NAS	SIB																SHORT	STOP
HEIGHT: 5-11 WEIGHT: 166 SIGNED BY: Lester Victoria HOW OBTAINED: Signed as an	ı undrafte	1	BATS: R HROWS CHOOL:	220	28 201	Δ						emstad, Curacao	, Curaca)				
YEAR TEAM	AVG	G	AB	R	Н	2B	3B	HR	RBI	SH	SF	НВ	BB	SO	SB	CS	OBP	OPS
2015 DSL Twins	.182	45	137	21	25	1	1	0	10	1	2	2	12	35	2	2	.255	.459
2016 DSL Twins	.161	22	62	4	10	1	0	0	2	1	1	1	7	14	2	1	.254	.431
Minor League Totals	.176	67	199	25	35	2	0.1	0	12	2	3	3	19	49	4	3	.254	.450

HEREDIA. VICTOR E. CATCHER HEIGHT: 6-2 BATS: R BORN: 6/1/2000 in Acarigua, VZ WEIGHT: 211 THROWS: R RESIDES: Araure, VZ

SIGNED BY: Jose Leon SCHOOL:

Minor League Totals

HOW OBTAINED: Signed as an undrafted free agent, July 4, 2016.

SF 2B RBI **OBP** OPS YEAR TEAM AVG G AB 3R SH HB BB SO SB CS 2017 will be his first season of professional baseball.

HER	RERA, EDGAR ADR	IAN																OUTFIE	LDER
HEIGH.				BATS: L Hrows	:L						19/199 : Guare		arenas,	VZ					
HOW 0	D BY: Jose Leon BTAINED: Signed as a		d free		uly 4, 2														
YEAR	TEAM	AVG	G	AB	R	Н	2B	3B	HR	RBI	SH	SF	HB	BB	SO	SB	CS	OBP	OPS
2014	DSL Twins	.259	43	139	17	36	2	2	0	15	1	3	1	23	23	5	5	.361	.663
2015	DSL Twins	.255	54	192	22	49	8	0	0	20	2	2	4	15	18	4	8	.319	.616
2016	DSL Twins	.317	51	186	32	59	11	3	0	14	0	0	2	15	14	2	2	.374	.783

5 HILDENBERGER, TREVOR SEAN PITCHER

0 49 3 5 53

11 15

.351 .689

HEIGHT: 6-2 BATS: R BORN: 12/15/1990 in Mountain View, CA

21

71 144

WEIGHT, 211 THROWS- R RESIDES: San Jose, CA

SIGNED RY. Fllint Strankman SCHOOL: University of California - Berkeley HOW OBTAINED: Selected by Twins in 22nd round of 2014 First-Year Player Draft.

.279 148 517

2016: Began season with Single-A Ft. Myers...transferred to Double-A Chattanooga April 28 and finished the season with the Lookouts...named a Southern League Midseason All-Star after posting a 0.75 ERA (24.0 IP, 2 ER) and converting 11-of-11 save opportunities in 19 appearances...earned Twins minor league Player of the Week honors June 4 after tossing 3.0 perfect innings with two strikeouts and two saves in three outings...named Twins minor league Pitcher of the Month for July after tossing 12.1 scoreless innings over 11 appearances...placed on disabled list July 30, ending his season...16 saves were tied fourth most in the Southern League... following the season was named a MiLB.com Organizational All-Star for the second consecutive season...2015: Began season with Single-A Cedar Rapids...converted first eight save opportunities and 14 of his 15 total save opps with the Kernels...named a Midwest League Midseason All-Star after going 2-1, 0.51 ERA (35.1 IP, 2 ER) with eight saves, 46 strikeouts and five walks in 20 appearances...transferred to Single-A Ft. Myers July 22 and converted three of his five save opportunities with the Miracle...led the Twins minor league system with 17 saves on the season...following the season was named a Low Class-A All-Star and 27th best prospect in the Twins system by Baseball America, and the relief pitcher on the Twins Organization All-Star team by MiLB.com... 2014: Began season with the GCL Twins. made a league-high 23 appearances and a share of the league lead with 10 saves...was named a GCL All-Star...PERSONAL: Tied a Cal-Berkeley school record with 10 single-season saves as a senior in 2014, going 3-3, 2.83 ERA and 48 strikeouts and 11 walks in 47.2 innings...honorable mention All-PAC-12 and honorable mention PAC-12 All-Academic...picked up 10th save in last collegiate game, throwing 3.0 innings with one hit and three strikeouts May 24 at Oregon...ended career with 12 saves, ninth on the all-time Cal list...attended Archbishop Mitty (CA) High School...finished 8-6 as a senior with 60 strikeouts and a 3.79 ERA...was a member of the Milwaukee Brewers 2008 Area Code Team.

YEAR	TEAM	W-L	ERA	G	GS	CG	SH	SV	IP.	H	R	ER	HR	HB	BB	SO	WP	K/9	BAA
2014	GCL Twins	1-4	2.57	23	0	0	0	10	28.0	27	12	8	1	1	5	30	0	9.6	.243
	Elizabethton	0-0	0.00	1	0	0	0	0	1.0	0	0	0	0	0	0	2	0	18.0	.000
2015	Cedar Rapids	2-1	0.80	28	0	0	0	14	45.0	24	6	4	0	1	5	59	2	11.8	.153
	Ft. Myers	1-1	3.32	13	0	0	0	3	19.0	15	7	7	0	1	2	21	2	9.9	.231
2016	Ft. Myers	1-1	0.96	6	0	0	0	3	9.1	11	2	1	0	0	0	8	0	7.7	.282
	Chattanooga	2-3	0.70	32	0	0	0	16	38.2	21	4	3	2	1	6	45	0	10.5	.157
Minor	League Totals	7-10	1.47	103	0	0	0	46	141.0	98	31	23	3	4	18	165	4	10.5	.193

HURLBUT, DAVID JAMES PITCHER

HEIGHT: 6-3 BATS: L BORN: 11/24/1989 in Fullerton, CA
WEIGHT: 223 THROWS: L RESIDES: Concord, CA

SIGNED BY: John Leavitt
SCHOOL: Cal State Fullerton
HOW OBTAINED: Selected by Twins in 28th round of 2011 First-Year Player Draft.

2016: Began season with Double-A Chattanooga in the starting rotation...fourth career complete game August 3...transferred to Triple-A Rochester August 14 and finished the season making five starts for the Red Wings...his 3.51 ERA with Chattanooga was 10th best in the Southern League, second among Lookouts behind Slegers 3.41...also posted a 1.72 BB/9.0 IP ration that was lowest in the SL...2015: Began the season on the disabled list and was reinstated May 11, joining Single-A Ft. Myers...made two appearances with the Miracle not allowing an earned run in 12.0 innings...transferred to Double-A Chattanooga May 22...named Twins minor league Player of the Week June 12 after going 2-0, 0.64 ERA (14.0 IP, 1 ER) with three walks and nine strikeouts in two starts for the Lookouts...made 17 starts for the Lookouts, including two complete games July 8 and August 6...made 12 starts following the All-Star break for Chattanooga, going 8-4, 3.11 ERA (72.1 IP, 25 ER)... transferred to Triple-A Rochester August 15 and made one start before being transferred back to Chattanooga where he finished the season...made two starts in the Southern League Postseason, going 2-0, 2.08 ERA (13.0 IP, 3 ER)...finished tied third in the Souther League in wins (11)...2014: Began the season with Single-A Ft. Myers...placed on the 7-day disabled list June 3...rehab assignment for the GCL Twins making three starts to end the season...2013: Began season with Single-A Cedar Rapids making 21 relief appearances and three starts...converted six of eight save opportunities...transferred to Single-A Ft. Myers August 13 and finished the season with the Miracle making four starts...PERSONAL: Originally selected by the Twins in the 35th round of the 2009 Draft but did not sign.

YEAR	CLUB	W-L	ERA	G	GS	CG	SH	SV	IP	Н	R	ER	HR	НВ	BB	SO	WP	K/9	BAA
2012	Beloit	6-6	2.76	25	15	0	0	1	111.0	105	47	34	5	5	25	85	7	6.9	.249
2013	Cedar Rapids	3-1	2.52	24	3	0	0	6	50.0	40	20	14	3	1	8	46	3	8.3	.207
01 305	Ft. Myers	1-1	3.54	4	4	0	0	0	20.1	25	9	8	0	0	5	18	0	8.0	.309
2014	Ft. Myers	3-3	2.05	11	8	1	0	0	57.0	53	19	13	2	0	11	31	3	4.9	.249
	GCL Twins	0-1	3.24	3	3	0	0	0	8.1	9	4	3	0	0	2	4	0	4.3	.265
2015	Ft. Myers	0-1	0.00	2	1	0	0	0	12.0	6	4	0	0	1	3	9	2	6.8	.143
	Rochester	0-0	2.70	-1	1	0	0	0	6.2	9	2	2	0	1	0	2	1	2.7	.346
	Chattanooga	11-6	3.59	17	17	2	0	0	100.1	106	44	40	4	2	35	59	0	5.3	.278
2016	Chattanooga	7-7	3.51	23	23	1	0	0	136.0	161	68	53	11	5	26	90	3	6.0	.295
	Rochester	0-2	4.50	5	5	0	0	0	26.0	37	14	13	0	0	3	14	0	4.8	.336
Minor	League Totals	34-34	3.23	128	92	4	0	7	593.2	633	270	213	32	17	130	409	23	6.2	.273

HUTCHEON, DANE MICHAEL

INFIELDER

HEIGHT: 5-9 BATS: L BORN: 7/14/1994 in McKinney, TX
WEIGHT: 177 THROWS: R RESIDES: Colorado Springs, CO

SIGNED BY: Jack Powell SCHOOL: University of Montevallo (AL)
HOW OBTAINED: Selected by Twins in 29th round of 2016 First-Year Player Draft.

2016: Began professional career with GCL Twins...PERSONAL: Attended University of Montevallo in Alabama...was named a Silver Scholar on the Peach Belt Conference Presidential Honor Roll...was named to the Peach Belt Conference All-Academic team...started all 53 games for the Falcons during his junior season...posted a .365 batting average with three home runs and drove in 43 runs...scored 58 runs and stole 16 bases in 17 attempts...played for Green Bay in the Northwoods League in summer of 2014...graduated from Pine Creek High School in Colorado Springs, CO in the spring of 2013...was named first team All-Conference and All-Area...was named a two-time All-Star..earned Academic Honors all four years during his high school career.

YEAR	TEAM	AVG	G	AB	R	Н	2B	3B	HR	RBI	SH	SF	НВ	BB	SO	SB	CS	OBP	OPS
2016	GCL Twins	.216	34	97	15	21	2	0	0	6	3	0	- 1	14	21	5	2	.321	.558
Minor	League Totals	.216	34	97	15	21	2	0	0	6	3	0	1	14	21	5	2	.321	.559

IBARRA. CHRISTIAN INFIELDER

HEIGHT: 5-7 BATS: R BORN: 9/10/1992 in La Quenta, LA
WEIGHT: 196 THROWS: R RESIDES: La Puente, CA

SIGNED BY: Billy Milos SCHOOL: Louisiana State University

HOW OBTAINED: Signed as an undrafted free agent, June 11, 2016.

2016: Began the season with Lincoln of the Independent American Association...signed by Twins as minor league free agent June 11 and reported to Single-A Ft. Myers...transferred to Single-A Cedar Rapids September 5...2015: Played for Amarillo in the Independent American Association...PERSONAL: Played three seasons at SUJ...earned 2013 SEC All-Defensive Team selections...regarded as the best junior college shortstop in California in 2012 while playing at Rio Hondo College in Whittier, CA...batted .396 (72-for-182) in 2012 as a JUCO sophomore with 20 doubles, six homers, 50 RBI, 40 runs scored and a .469 on-base percentage in 45 games...made only six errors in 229 chances while playing shortstop in 2012...also an All-Star performer at South Hills High School in West Covina, CA, where he was a three-time team MVP, a league MVP, All-Valley MVP and a Gold Glove Award recipient....originally selected by Pittsburgh in 32nd round of 2013 First-Year Player Draft, but did not sign.

TEAM	AVG	G	AB	R	H	2B	3B	HR	RBI	SH	SF	HB	BB	SO	SB	CS	OBP	OPS
Amarillo (Ind.)	.278	58	187	30	52	9	1	8	22	1	1	4	30	34	1	1	.387	.853
Lincoln (Ind.)	.371	19	70	15	26	8	0	5	13	0	0	1	13	13	0	0	.476	1.176
Ft. Myers	.203	21	79	9	16	5	1	1	9	0	0	1	6	12	0	0	.267	.596
Cedar Rapids	.264	35	125	17	33	6	1	2	13	0	0	2	20	23	0	0	.374	.750
ndent League Totals	.304	77	257	45	78	17	1	13	35	- 1	- 1	5	43	47	1	1.	.412	.941
eague Totals	.240	56	204	26	49	. 11	2	3	22	0	0	3	26	35	0	0	.335	.693
	Amarillo (Ind.) Lincoln (Ind.) Ft. Myers Cedar Rapids ndent League Totals	Amarillo (Ind.) .278 Lincoln (Ind.) .371 Ft. Myers .203 Cedar Rapids .264 ndent League Totals .304	Amarillo (Ind.) 278 58 Lincoln (Ind.) 371 19 Ft. Myers 203 21 Cedar Rapids 264 35 ndent League Totals 304 77	Amarillo (Ind.) .278 58 187 Lincoln (Ind.) .371 19 70 Ft. Myers .203 21 79 Cedar Rapids .264 35 125 ndent League Totals .304 77 257	Amarillo (Ind.) .278 58 187 30 Lincoln (Ind.) .371 19 70 15 Ft. Myers .203 21 79 9 Cedar Rapids .264 35 125 17 ndent League Totals .304 77 257 45	Amarillo (Ind.) 278 58 187 30 52 Lincoln (Ind.) 371 19 70 15 26 Ft. Myers 203 21 79 9 16 Cedar Rapids 264 35 125 17 33 ndent League Totals 304 77 257 45 78	Amarillo (Ind.) .278 58 187 30 52 9 Lincoln (Ind.) .371 19 70 15 26 8 Ft. Myers .203 .21 79 9 16 5 Cedar Rapids .264 .35 .125 .17 .33 6 ndent League Totals .304 .77 .257 .45 .78 .17	Amarillo (Ind.) 278 58 187 30 52 9 1 Lincoln (Ind.) .371 19 70 15 26 8 0 Ft. Myers .203 21 79 9 16 5 1 Cedar Rapids .264 35 125 17 33 6 1 ndent League Totals .304 77 257 45 78 17 1	Amarillo (Ind.) .278 58 187 30 52 9 1 8 Lincoln (Ind.) .371 19 70 15 26 8 0 5 Ft. Myers .203 21 79 9 16 5 1 1 Cedar Rapids .264 35 125 17 33 6 1 2 Indent League Totals .304 77 257 45 78 17 1 13	Amarillo (Ind.) 278 58 187 30 52 9 1 8 22 Lincoln (Ind.) .371 19 70 15 26 8 0 5 13 Ft. Myers .203 21 79 9 16 5 1 1 9 Cedar Rapids .264 35 125 17 33 6 1 2 13 ndent League Totals .304 77 257 45 78 17 1 13 35	Amarillo (Ind.) .278 58 187 30 52 9 1 8 22 1 Lincoln (Ind.) .371 19 70 15 26 8 0 5 13 0 Ft. Myers .203 21 79 9 16 5 1 1 9 0 Cedar Rapids .264 35 125 17 33 6 1 2 13 0 ndent League Totals .304 77 257 45 78 17 1 13 35 1	Amarillo (Ind.) .278 58 187 30 52 9 1 8 22 1 1 Lincoln (Ind.) .371 19 70 15 26 8 0 5 13 0 0 Ft. Myers .203 21 79 9 16 5 1 1 9 0 0 Cedar Rapids .264 35 125 17 33 6 1 2 13 0 0 ndent League Totals .304 77 257 45 78 17 1 13 35 1 1	Amarillo (Ind.) .278 58 187 30 52 9 1 8 22 1 1 4 Lincoln (Ind.) .371 19 70 15 26 8 0 5 13 0 0 1 Ft. Myers .203 21 79 9 16 5 1 1 9 0 0 1 Cedar Rapids .264 35 125 17 33 6 1 2 13 0 0 2 ndent League Totals .304 77 257 45 78 17 1 13 35 1 1 5	Amarillo (Ind.) 278 58 187 30 52 9 1 8 22 1 1 4 30 Lincoln (Ind.) .371 19 70 15 26 8 0 5 13 0 0 1 13 Ft. Myers .203 21 79 9 16 5 1 1 9 0 0 1 6 Cedar Rapids .264 35 125 17 33 6 1 2 13 0 0 2 20 ndent League Totals .304 77 257 45 78 17 1 13 35 1 1 5 43	Amarillo (Ind.) .278 58 187 30 52 9 1 8 22 1 1 4 30 34 Lincoln (Ind.) .371 19 70 15 26 8 0 5 13 0 0 1 13 13 Ft. Myers .203 21 79 9 16 5 1 1 9 0 0 1 6 12 Cedar Rapids .264 35 125 17 33 6 1 2 13 0 0 2 20 23 ndent League Totals .304 .77 .257 .45 .78 .17 1 .13 .35 1 .1 .5 .43 .47	Amarillo (Ind.) .278 58 187 30 52 9 1 8 22 1 1 4 30 34 1 Lincoln (Ind.) .371 19 70 15 26 8 0 5 13 0 0 1 13 13 0 Ft. Myers .203 21 79 9 16 5 1 1 9 0 0 1 6 12 0 Cedar Rapids .264 35 125 17 33 6 1 2 13 0 0 2 20 23 0 ndent League Totals .304 77 257 45 78 17 1 13 35 1 1 5 43 47 1	Amarillo (Ind.) 278 58 187 30 52 9 1 8 22 1 1 4 30 34 1 1 Lincoln (Ind.) .371 19 70 15 26 8 0 5 13 0 0 1 13 13 0 0 Ft. Myers .203 21 79 9 16 5 1 1 9 0 0 1 6 12 0 0 Cedar Rapids .264 35 125 17 33 6 1 2 13 0 0 2 20 23 0 0 ndent League Totals .304 77 257 45 78 17 1 13 35 1 1 5 43 47 1 1	Amarillo (Ind.) .278 58 187 30 52 9 1 8 22 1 1 4 30 34 1 1 .387 Lincoln (Ind.) .371 19 70 15 26 8 0 5 13 0 0 1 13 13 0 0 476 Ft. Myers 203 21 79 9 16 5 1 1 9 0 0 1 6 12 0 0 267 Cedar Rapids .264 35 125 17 33 6 1 2 13 0 0 2 20 23 0 0 .374 ndent League Totals .304 77 257 45 78 17 1 13 35 1 1 5 43 47 1 1 .412

JAVIER, WANDER INFIELDER

 HEIGHT: 6-1
 BATS: R
 BORN: 12/29/1998 in Banao, DR

 WEIGHT: 165
 THROWS: R
 RESIDES: Bonao, DR

SIGNED BY: Fred Guerrero SCHOOL: --

HOW OBTAINED: Signed as an undrafted free agent, July 2, 2015.

2016: Made his professional debut with DSL Twins...on disabled list twice, June 21-29 and July 2 to end of season...PERSONAL: Rated as the ninth best prospect in the 2015 international class by Baseball America. fifth by Fangraphs and eighth by MLB.com...trained with Josue Mateo...played in the Dominican Prospect League... rated as the 11th best prospect in the Twins system by Baseball America entering 2016.

YEAR TEAM	AVG	G	AB	R	Н	2B	3B	HR	RBI	SH	SF	HB	BB	SO	SB	CS	OBP	OPS
2016 DSL Twins	.308	9	26	7	8	3	0	2	6	0	0	0	4	5	0	0	.400	1.054
Minor League Totals	.308	9	26	1	8	3	0	2	6	0	0	0	4	5	0	0	.400	1.054

JAX, JAMES GRIFFIN (GRIFFIN)

PITCHER I

HEIGHT: 6-2 BATS: R BORN: 11/22/1994 in Phoenix, AZ
WEIGHT: 195 THROWS: R RESIDES: Dallas. TX

SIGNED BY: Ted Williams SCHOOL: U.S. Air Force Academy

HOW OBTAINED: Selected by Twins in 3rd round (93rd overall) of 2016 First-Year Player Draft.

2016: Began professional career with Rookie Elizabethton...PERSONAL: Was rated the 95th ranked prospect entering the draft by Baseball America...finished his junior season at the U.S. Air Force Academy going 9-2 with a school record 2.05 ERA (105.1 IP, 24 ER), 20 walks and 90 strikeouts in 15 starts...in 2016, was named he Mountain West co-Pitcher of the Year and All-Mountain West first-Team after leading the MWC in ERA, innings, complete games (6) and shutouts (2)...in three season with the Falcons went 15-20 with a 4.28 ERA (298.2 IP, 142 ER), 76 walks and 205 strikeouts in 46 appearances (44 starts)...is the son of former NFL offensive lineman Garth Jax who spent 11 years playing between Arizona and Dallas...was originally drafted by the Phillies in the 12th round of the 2013 First-Year Player Draft after being named the 2013 Gatorade Player of the Year in Colorado and a Louisville Slugger High School First-Team All-American...went 7-1, 1.74 ERA with 57 strikeouts and two walks as a senior for Cherry Creek High School in 2013.

YEAR TE	AM	W-L	ERA	G	GS	CG	SH	SV	IP	H	R	ER	HR	HB	BB	SO	WP	K/9	BAA
2016 Eli	izabethton	0-1	4.15	4	0	0	0	0	8.2	15	4	4	2	0	1	8	2	8.3	.385
Minor Lea	gue Totals	0-1	4.15	4	0	0	0	0	8.2	15	4	4	2	0	- 1	8	2	8.3	.385

JAY, TYLER RYAN PITCHER

 HEIGHT: 6-1
 BATS: L
 BORN: 4/19/1994 in Hindsale, IL

 WEIGHT: 185
 THROWS: L
 RESIDES: St. Petersburg, FL

SIGNED BY: Jeff Pohl SCHOOL: University of Illinois

HOW OBTAINED: Selected by Twins in 1st round pick (6th overall) in the 2015 First-Year Player Draft.

2016: Began season with Single-A Ft. Myers in the starting rotation...earned Florida State League Pitcher of the Week honors June 6 after allowing two hits and striking out 11 in 8.0 innings vs. St. Lucie...named a Florida State League Midseason All-Star after going 5-5, 2.97 ERA (60.2 IP, 20 ER) with 18 walks and 61 strikeouts in 11 starts...transferred to Double-A Chattanooga July 10...made two starts for the Lookouts followed by three relief outings before being placed on disabled list for remainder of the season August 1...named fifth best prospect, and as having the best slider, in Twins organization by Baseball America following the season...2015. Began professional career with Single-A Ft. Myers...made 19 appearances, with 17 of them being 1.0 inning...held left-handers to a. 150 (3-for-20) average with just one double, no walks and seven strikeouts...right-handers hit. 283 (15-for-53)...rated as the fifth best prospect in the Twins system by Baseball America as having the best breaking ball, best command and closest to the majors in the 2015 First-Year Player Draft... attended the University of Illinois...went 5-2 with a 1.08 ERA (66.2 IP, 8 ER), 76 strikeouts and seven walks in 30 appearances (2 starts) over three seasons for Illinois...was named the Big Ten Pitcher of the Year, Louisville Slugger First-Team All-America and a semifinalist for the Disk Howser Trophy, Golden Spikes Award and National Pitcher of the Year...was the Illini closer and holds the school record for saves in a single-season (14, 2015) and saves in a career (24).

YEAR TEAM	W-L	ERA	G	GS	CG	SH	SV	IP	Н	R	ER	HR	HB	BB	SO	WP	K/9	BAA
2015 Ft. Myers	0-1	3.93	19	0	0	0	1	18.1	18	10	8	0	0	8	22	0	10.8	.247
2016 Ft. Myers	5-5	2.84	13	13	0	0	0	69.2	64	24	22	5	4	21	68	5	8.8	.248
Chattanooga	0-0	5.79	- 5	2	0	0	0	14.0	13	10	9	2	0	5	9	1	5.8	.245
Minor League Totals	5-6	3.44	37	15	0	0	- 1	102.0	95	44	39	7	4	34	99	6	8.7	.247

JERNIGAN, ANDRE JAMAL INFIELDER

 HEIGHT: 6-0
 BATS: R
 BORN: 11/16/1993 in Muncie, IN

 WEIGHT: 205
 THROWS: R
 RESIDES: Ft. Wayne, IN

SIGNED BY: Jay Weitzel SCHOOL: Xavier University

HOW OBTAINED: Selected by Twins in 14th round of 2016 First-Year Player Draft.

2016: Began professional career with Rookie Elizabethton...PERSONAL: Played four seasons at Xavier University...was a Louisville Slugger All-American Third-Team, 2016 BIG EAST Player of the Year, All-BIG EAST First-Team, BIG EAST All-Tournament Team and All-Academic Team in 2016...was one of the nation's top power-hitting shortstops in 2016 after leading the BIG EAST and ranked 45th in the nation with 14 homers...led XU in doubles (17) and triples (4)...led the BIG EAST slugging percentage (.557) by a wide margin and also stood out defensively for Xavier, as the Musketeers tied a school record for fielding percentage and ranked 31st nationally in doubles plays turned...helped the Musketeers rip off wins in 18 of their final 22 games, sweeping the BIG EAST regular season and tournament titles for the first time in program history...three year varsity letterwinner for Homestead High School in Fort Wayner...father. Frankie, olaved baseball at University of Nebraska.

YEAR 1	ГЕАМ	AVG	G	AB	R	H	2B	3B	HR	RBI	SH	SF	HB	BB	SO	SB	CS	OBP	OPS
2016 E	Elizabethton	.243	36	107	16	26	6	1	2	15	0	0	2	13	41	1	1	.336	.710
Minor Le	eague Totals	.243	36	107	16	26	6	1	2	15	0	0	- 2	13	41	- 1	- 1	.336	.710

PITCHER

PITCHER

JONES, MATTHEW CHRISTOPHER [MATT]

HEIGHT: 6-4 BATS: R BORN: 10/16/1998 in Markham, ONT, CAN WEIGHT: 190 THROWS: L RESIDES: Whitby, ONT, CAN

SIGNED BY: Walt Burrows SCHOOL: Sinclair Secondary School (CAN)
HOW OBTAINED: Selected by Twins in 28th round of 2016 First-Year Player Draft.

HOW OBTAINED: Selected by Twins in 4th round of 2012 First-Year Player Draft.

W-L **ERA** G GS CG SH SO K/9 BAA BB 2016 GCL Twins 0-2 17.18 5 0 0 0 0 3.2 2 7 0 8 5 3 12.3 .182 7 Minor League Totals 0-2 17 18 5 n N N n 32 2 7 n 8 5 3 123 .182

JONES, ZACHARY J. (ZACK) PITCHER

HEIGHT: 6-1 BATS: R BORN: 12/4/1990 in San Jose, CA
WEIGHT: 210 THROWS: R
SIGNED BY: Elliott Strankman SCHOOL: San Jose State University

2016: Spring training invite with Milwaukee...began season with Brevard County on rehab assignment...reinstated from DL and reported to Triple-A Colorado Springs June 14...returned to Twins organization by Brewers June 19 and reported to Double-A Chattanooga...placed on disabled list September 3 finished the season on the DL...2015: Went a combined 5-4 with a 4.18 ERA and 12 saves in 45 relief appearances between Double-A Chattanooga and Single-A Ft. Myers...held opponents to a .204 batting average with 68 strikeouts in just 51.2 innings...began the season at Chattanooga, where he went 3-2 with a 6.00 ERA and 10 saves in 27 appearances....was transferred to Fort Myers on July 12, where he remained the rest of the season, and went 2-2 with a 2.19 ERA and 2 saves in 18 appearances... selected by Milwaukee from Minnesota in the Major League phase of the Rule 5 Draft on December 10...2014: Began the season on the 7-day disabled list and made rehab assignment with GCL Wins...was reinstated from the DL August 17 and reported to Single-A Ft. Myers...ended the season making five socreless appearances (5.0 IP), with three hits and three saves...named the 25th best prospect in the Twins system by Baseball America entering 2015...2013: Spent entire season with Ft. Myers as the primary closer...14 saves led all Miracle and were second most in the Twins minor league system...finished fifth in the Florida State League with 35 games finished...led all Miracle pitchers in appearances...ranked the 28th best prospect in the Twins system by Baseball America entering 2014...PERSONAL: Finished the 2012 season with San Jose State as the team leader in strikeouts with 60...had a 3.5-to-1 strikeouts-to-walks ratio and averaged 10.00 strikeouts-per-9.0 innings during his 19 appearances...also led the Spartans with seven saves and pushed his school-record career total to 22...was named the Western Athletic Conference Preseason Pitcher of the Year and was named to the National Collegiate Baseball Writers Association "Stopper of the Year"

YEAR	TEAM	W-L	ERA	G	GS	CG	SH	SV	IP	H	R	ER	HR	HB	BB	SO	WP	K/9	BAA
2012	Elizabethton	0-0	0.00	6	0	0	0	0	6.0	2	0	0	0	0	4	9	2	13.5	.100
	Beloit	0-0	3.21	12	0	0	0	4	14.0	9	7	5	1	0	7	25	2	16.1	.184
2013	Ft. Myers	4-3	1.85	39	0	0	0	14	48.2	28	11	10	2	2	28	70	3	12.9	.172
2014	GCL Twins	0-0	3.38	6	1	0	0	0	5.1	3	2	2	0	0	4	9	0	15.2	.158
	Ft. Myers	0-0	0.00	5	0	0	0	3	5.0	3	0	0	0	0	2	5	0	9.0	.167
2015	Chattanooga	3-2	6.00	27	0	0	0	10	27.0	24	18	18	3	1	18	30	3	10.0	.247
	Ft. Myers	2-2	2.19	18	0	0	0	2	24.2	14	8	6	0	3	10	38	1	13.9	.157
2016	Brevard County	0-0	8.10	3	0	0	0	0	3.1	2	3	3	0	0	3	4	1	10.8	.182
	Colorado Springs	0-0	18.00	2	0	0	0	0	1.0	2	2	2	0	0	3	0	0	0.0	.500
W 1	Chattanooga	2-2	2.53	21	0	0	0	2	32.0	22	9	9	1	2	15	46	2	12.9	.198
Minor	League Totals	11-9	2.96	139	1	n	n	35	167.0	109	60	55	7	8	94	236	14	127	188

KELLY, GARRETT FRANKLIN

 HEIGHT: 6-1
 BATS: R
 BORN: 8/2/1994 in Downey, CA

 WEIGHT: 201
 THROWS: R
 RESIDES: Fresno, CA

SIGNED BY: Ricky Taylor SCHOOL: Wake Forest University

HOW OBTAINED: Signed as an undrafted free agent, June 18, 2016.

PERSONAL: Began his career at Wake Forest University as a catcher only...made transition into a dual role before eventually settling in as a pitcher only his senior year, and developed into one of the team's most reliable set-up men...concluded his career with a 2-8 record and 6.11 ERA in 51 appearances and five starts, striking out 71 batters in 70.2 innings...competed at Edison High School in Fresno, CA...three-time all-league selection and first-team all-league five...all-Regional selection and All-State nominee...captain of the team for two years...won the Central Section Championship...2011 Oakland Athletics Area Code participant in Long Beach... on the San Francisco Giants scout team...played for the CC Baseball Academy for three years...earned three variety letters in both baseball and football...all-League selection in football as a linebacker and was the team captain...father, Timothy, competed in the high jump at Cal State Long Beach.

YEAR	TEAM	W-L	ERA	G	GS	CG	SH	SV	IP	Н	R	ER	HR	НВ	BB	SO	WP	K/9	BAA
2016	GCL Twins	1-3	3.67	18	0	0	0	3	27.0	24	11	11	0	1	11	29	5	9.7	.240
Minor	League Totals	1-3	3.67	18	0	0	0	3	27.0	24	11	- 11	0	- 1	11	29	5	9.7	.240

KENDRICK, KOLTON BRADLEY INFIELDER

HEIGHT: 6-3 BATS: L BORN: 8/10/1996 in Loranger, LA WEIGHT: 216 THROWS: R RESIDES: Loranger, LA

SIGNED BY: Greg Runser SCHOOL: Oak Forest Academy (LA)
HOW OBTAINED: Selected by Twins in 8th round of 2015 First-Year Player Draft.

PERSONAL: Rated as the 62nd overall prospect in the 2015 First-Year Player Draft by Baseball America and the 177th best prospect by MLB.com...hit 15 home runs with an aluminum bat as a junior at Loranger High School (LA) before transferring to Oak Forest Academy (Amite, LA) where he hit. 420 with nine home runs, 14 doubles, 35 RBI and 50 walks compared to 11 strikeouts, primarily with a wood bat...was an all-district selection and conference All-Star...led Oak Forest to a district championship and state runner-up in his senior season.

YEAR	TEAM	AVG	G	AB	R	Н	2B	3B	HR	RBI	SH	SF	HB	BB	SO	SB	CS	OBP	OPS
2015	GCL Twins	.200	24	70	7	14	3	1	0	5	0	0	1	18	24	0	0	.371	.642
2016	GCL Twins	.073	14	41	-1	3	0	0	1	1	0	0	1	7	24	0	1	.224	.370
Minor	League Totals	.153	38	111	8	17	3	1	1	6	0	0	2	25	48	0	1	.319	.544

KENNEDY. SHANE HILTON INFIELDER

HEIGHT: 6-3 BATS: R
WEIGHT: 205 THROWS: R
ORIGINALLY SIGNED BY: Chicago-NL as an undrafted free agent, February 25, 2015. SCHOOL: Clemson University

HOW OBTAINED: Signed by Twins as minor league free agent, October 3, 2016.

2016: Spent entire season with Southern Illinois ... PERSONAL: Played two seasons at Clemson University, 2013-14... a career .293 hitter with a .375 on-base percentage in 146 games (139 starts) over three seasons (one at North Florida and two at Clemson) at the collegiate level...had 21 doubles, eight triples, eight homers, 72 RBI, 101 runs, 64 walks, seven hit-by-pitches and 32 staals...Second-Team All-ACC in 2013...freshman All-American at North Florida in 2011...originally signed by Chicago-NI. as an undrafted free agent. February 25, 2015.

		-0,		,,															
YEAR	TEAM A	AVG	G	AB	R	Н	2B	3B	HR	RBI	SH	SF	HB	BB	SO	SB	CS	OBP	OPS
2016	Southern Illinois (Ind) .3	363	76	273	68	99	24	1	5	47	1	1	9	44	70	34	5	.465	.978
Indep	endent League Totals .3	363	76	273	68	99	24	- 1	5	47	1	. 1	9	44	70	34	5	.465	.978

KIHLE, DANIEL LEE OUTFIELDER

HEIGHT: 6-0 BATS: R BORN: 10/1/1993 in Andale, KS
WEIGHT: 189 THROWS: L RESIDES: Goddard, KS
SIGNED BY J.R. DeMercurio SCHOOL: Witchita State

HOW OBTAINED: Selected by Twins in 18th round of 2015 First-Year Player Draft.

2016: Split season between Single-A Ft. Myers and Single-A Cedar Rapids...hit .259 at each stop...on disabled list April 30-May 9...first career two-home run game May 20, driving in six runs...2015: Began professional career with Rookie Elizabethton...PERSONAL: Attended Wichita State University...played summer ball in 2014 for the Hyannis Harbor Hawks...named a Cape Cod League All-Star...named to the AV's honor roll for all three years at Wichita State...attended Andale (KS) High School... bettered four years in baseball and three years in baseball and three years in baseball and three years in baseball and three was as a pitcher...named First-Team All-State two times...member of team that was league champions during sophomore and junior seasons...member of the high honor roll.

YEAR TEAM		AVG	G	AB	R	Н	2B	3B	HR	RBI	SH	SF	НВ	BB	SO	SB	CS	OBP	OPS
2015 Elizab	ethton	.273	45	143	26	39	7	2	2	21	2	2	8	25	45	5	1	.404	.796
2016 Cedar	Rapids	.259	49	193	35	50	5	0	2	17	1	1	3	14	50	5	2	.318	.634
Ft. My	ers	.259	41	108	20	28	4	1	2	16	2	1	5	11	32	3	4	.352	.722
Minor League	Totals	.264	135	444	81	117	16	3	6	54	5	4	16	50	127	13	7	.356	.710

KIRILLOFF, ALEXANDER DAVID [ALEX]

OUTFIELDER

HEIGHT: 6-2 BATS: L BORN: 11/9/1997 in Pittsburgh, PA
WEIGHT: 195 THROWS: L RESIDES: Venice. FL

SIGNED BY: Jay Weitzel SCHOOL: Plum (PA) High School

HOW OBTAINED: Selected by Twins in 1st round (15th overall) in 2016 First-Year Player Draft.

2016: Began professional career with Rookie Elizabethton...named Appalachian League Player of the Year and AL Postseason All-Star...earned AL Player of the Week honors July 24...named third best prospect in Twins organization by Baseball America following the season...PERSONAL: Was rated as the 15th best prospect in the draft by Baseball America...hit. 544 with a .645 on-base percentage, 1.000 slugging percentage, three home runs and 23 RBI as a high school senior at Plum HS in New Kensington, PA...has 17 extra-base hits and has walked 17 times and struckout once...was named a 2016 Rawlings-Perfect Game First-Team All-American and Atlantic All-Region First-Team selection...primarily played first base, and also pitched, throughout high school...won the 2015 Perfect Game All-American Classic Home Run Challenge, hitting 34 home runs at Fowler Park at the University of San Diego and PETCO Park...married to wife, Jordan, in 2016 offseason.

YEAR	TEAM	AVG	G	AB	R	H	2B	3B	HR	RBI	SH	SF	HB	BB	SO	SB	CS	OBP	OPS
2016	Elizabethton	.306	55	216	33	66	9	1	7	33	0	3	2	- 11	32	0	1	.341	.795
Minor	League Totals	.306	55	216	33	66	9	1	7	33	0	3	- 2	11	32	0	-1	.341	.794

KRANSON, MITCHELL JEFFREY

INFIELDER

HEIGHT: 5-10 BATS: L BORN: 1/11/1994 in Redwood City, CA

WEIGHT: 200 THROWS: R RESIDES: Danville, CA

SIGNED BY: Elliott Strankman SCHOOL: University of California, Berkeley HOW OBTAINED: Selected by Twins in 9th round of 2016 First-Year Player Draft.

2016: Spert first professional season with Rookie Elizabethton...PERSONAL: Was ranked as the 86th best prospect in the state of California by Baseball America entering the draft...as a senior at Cal in 2016, earned All-PAC 12 First-Team honors after batting. 333 with 71 hits, 15 doubles, five home runs, 36 RBI, 38 runs scored and 15 walks...as a junior batted. 273 with a team-high 12 doubles, one triple, six home runs and 21 RBI...named to the College Station Regional All-Tournament Team...in his sophomore year he hit .231 with nine doubles and 11 RBI...batted. 279 with five doubles, a home run and 11 RBI his freshman season...attended De La Salle High School and as a senior was the East Bay Athletic League MVP. First-Team All-League, NorCal First-Team and All-California Second-Team...was a member of the 14U USA National Team that traveled to Guatemala Gity, Gustemala.

YEAR TEAM	AVG	G	AB	R	Н	2B	3B	HR	RBI	SH	SF	HB	BB	SO	SB	CS	OBP	OPS
2016 Elizabethton	.245	43	163	23	40	6	0	4	15	0	0	2	13	21	0	0	.309	.665
Minor League Totals	.245	43	163	23	40	6	0	4	15	0	0	2	13	21	0	0	.309	.665

MINOR League Iotais .245 43 163 23 40 6 0 4 15 0 0 2 13 21 0 0 309 .668.

LAKSO. Blair Griffin

 HEIGHT: 6-2
 BATS: R
 BORN: 8/23/1994 in Buffalo, NY

 WEIGHT: 225
 THROWS: R
 RESIDES: Hamburg, NY

SIGNED BY: Jay Weitzel
HOW OBTAINED: Signed as an undrafted free agent, August 26, 2016.

YEAR TEAM W-L ERA G GS CG SH SV IP H R ER HR HB BB SO WP K/9 BAA

2017 will be his first season of professional baseball.

LARA, CONFESOR PITCHER

HEIGHT: 6-2 BATS: R BORN: 8/7/1990 in Bani, DR WEIGHT: 196 THROWS: R RESIDES: Santo Domingo, DR DRIGINALITY SIGNED RY. Detroit as an undrated free agent March 26 2010 SCHOOL - -

ORIGINALLY SIGNED BY: Detroit as an undrafted free agent, March 26, 2010. HOW OBTAINED: Signed as minor league free agent, August 20, 2016.

2016: Split beginning of season between Erie and Lakeland in Tigers organization...released by Detroit August 5...signed by Twins as minor league free agent August 20...2015: Posted a 2-1 record and 2.57 ERA (14.0IP/4ER) with eight strikeouts over 10 games with Estrellas de Oriente of the Dominican Winter League...2012: Tabbed the Dominican Summer League Tigers Pitcher of the Year...selected to the Dominican Summer League's midseason all-star squad...led the league with 16 saves...second among all league relievers with a .149 batting average against and 6.52 baserunners per nine innings...2011: Fourth in the Dominican Summer League with 79 strikeouts.

YEAR	TEAM	W-L	ERA	G	GS	CG	SH	SV	IP	H	R	ER	HR	HB	BB	SO	WP	K/9	BAA
2012	DSL Tigers	0-1	0.93	26	0	0	0	16	29.0	15	3	3	1	0	6	15	4	4.7	.149
2013	GCL Tigers	3-2	3.76	11	11	0	0	0	52.2	54	26	22	3	3	22	46	8	7.9	.265
2014	GCL Tigers	1-0	0.00	1	1	0	0	0	6.0	5	1	0	0	0	1	4	0	6.0	.250
	Connecticut	2-2	2.70	13	3	0	0	0	56.2	44	26	17	3	2	21	43	3	6.8	.203
2015	Lakeland	1-0	1.10	9	0	0	0	3	16.1	10	2	2	1	0	3	20	1	11.0	.175
	Erie	1-2	4.68	26	0	0	0	0	42.1	51	31	22	3	2	11	23	1	4.9	.293
2016	Erie	1-2	8.47	12	1	0	0	0	17.0	24	16	16	2	1	7	15	1	7.9	.348
	Lakeland	2-2	4.28	21	0	0	0	2	27.1	27	14	13	2	1	15	30	3	9.9	.250
	Ft. Myers	1-0	1.13	5	0	0	0	1	8.0	6	2	1	0	0	1	5	1	5.6	.200
Minor	League Totals	12-11	3.38	124	16	0	0	22	255.1	236	121	96	15	9	87	201	22	7.1	.241

LEBLANC, RANDY PAUL PITCHER

HEIGHT: 6-4

BATS: R

BORN: 3/7/1992 in Covington, LA

WEIGHT: 211

THROWS: R

SIGNED BY: Gree Runser

SCHOOL: Tulane University

2016: Began season with Single-A Cedar Rapids...allowed five earned runs in nine starts, including his first career complete game and shutout May 11, allowing four hits and two walks while striking out six in 9.0 innings vs. Kane County...earned Midwest League Player of the Week following that outing...named Twins minor league Pitcher of the Month for May after going 4-0, 0.24 ERA (37.0 IP, 1 ER) in five starts...transferred to Single- A Ft. Myers June 5...transferred to Double-A Chattanoga August 29 and finished the season there...2015: Spent entire season with Single-A Cedar Rapids...began season in the Kernels bullpen...tossed more than 1.0 inning in all but two of his 28 relief appearances...tossed 24.1 scoreless innings over 11 appearances May 13-June 21...finished the season making five starts...went 7-4, 2.48 ERA (65.1 IP, 18 ER) with one save, 19 walks and 53 strikeouts in 28 relief outings compared to 2-1, 4.56 ERA (23.2 IP, 12 ER) with nine walks and 16 strikeouts

August 29 and finished the season there... 2015: Spent entire season with Single-A Cedar Rapids...began season in the Kernels bullpen...tossed more than 1.0 inning in all but two of his 28 relief appearances...tossed 24.1 scoreless innings over 11 appearances May 13-June 21...finished the season making five starts...went 7-4, 2.48 ERA (65.1 IP, 18 ER) with one save, 19 walks and 53 strikeouts in 28 relief outings compared to 2-1, 4.56 ERA (23.2 IP, 12 ER) with nine walks and 16 strikeouts in five starts...2014: Began his professional career with Rookie Elizabethton...ended the year on a season-best 8.2 innings scoreless streak (3 appearances, 1 start) with just six hits, no walks and 11 strikeouts...PERSOMAL Made 14 starts for Tulane as a redshirt junior in 2014, going 4-5, 2.46 ERA (91.1 IP, 25 ER), including two complete games and 66 strikeouts compared to 20 walks...in four seasons with Tulane he combined to gloss. II IP, 87 ER) with 144 strikeouts and 74 walks in 41 appearances (33 starts)...was originally selected by the Marlins in the 16th round of the 2010 draft out of Covington High School in Abita Springs, LA.

YEAR	TEAM	W-L	ERA	G	GS	CG	SH	SV	IP	H	R	ER	HR	HB	BB	SO	WP	K/9	BAA
2014	Elizabethton	1-3	2.70	17	2	0	0	1	36.2	40	20	11	1	5	4	34	7	8.3	.278
2015	Cedar Rapids	9-5	3.03	33	5	0	0	1	89.0	78	35	30	4	8	28	69	10	7.0	.240
2016	Cedar Rapids	6-2	0.74	9	9	1	1	0	61.0	39	6	5	0	7	11	37	5	5.5	.189
	Ft. Myers	5-7	4.70	13	13	1	0	0	69.0	79	40	36	3	6	22	41	3	5.3	.294
	Chattanooga	1-0	0.00	2	1	0	0	1	10.0	5	0	0	0	0	4	9	0	8.1	.161
Minor	League Totals	22-17	2.78	74	30	2	1	3	265.2	241	101	82	8	26	69	190	25	6.4	.247

LOMBANA, LOGAN ALEXANDER PITCHER

HEIGHT: 6-3 BATS: R BORN: 7/17/1994 in Daly City, CA
WEIGHT: 220 THROWS: R RESIDES: Newark, CA

SIGNED BY: John Leavitt SCHOOL: Cal State Long Beach

HOW OBTAINED: Selected by Twins in 10th round of 2014 First-Year Player Draft.

HOW OBTAINED: Selected by Twins in 25th round of 2015 First-Year Player Draft.

2015: Began professional career with Rookie Elizabethton...finished tied second in the Appalachian League with four holds...allowed more than one run in just one of his 15 appearances and tossed at least 1.0 inning in 14 of his 15 outings...PERSONAL: Attended Cal State Long Beach where he played for three seasons...in 2015 went 1-1, 4.34 ERA (29.0 IP, 14 ER) with hine walks and 27 strikeouts in 26 relief appearances...made 19 appearances out of the bullpen in 2014...ended the season with an 0-2 record but recorded his first collegiate save, posting a 4.63 ERA...struck out 18 while walking nine and limiting opponents to a .205 batting average... made seven appearances out of the bullpen in 2013...graduate of Newark (CA) Memorial High School and was a two-sport athlete, earning four letters in both soccar and baseball... was a three-time First-Team All-League pick in soccer.

YEAR	TEAM	W-L	ERA	G	GS	CG	SH	SV	IP	Н	R	ER	HR	НВ	BB	SO	WP	K/9	BAA
2015	Elizabethton	1-2	2.25	15	0	0	0	1	32.0	31	- 8	8	3	4	12	34	3	9.6	.261
2016	Cedar Rapids	0-0	5.06	14	0	0	0	0	26.2	27	15	15	2	2	11	27	2	9.1	.262
	Ft. Myers	0-0	3.38	1	0	0	0	0	2.2	5	1	1	0	0	2	1	0	3.4	.417
Minor	League Totals	1-2	3.52	30	0	0	- 0	. 1	61.1	63	24	24	5	6	25	62	5	9.1	.269

LOPEZ, BRANDON ALEXANDER INFIELDER

BATS: R BORN: 9/9/1993 in Miramar, FL WEIGHT: 190 THROWS: R RESIDES: Miramar, FL

SIGNED BY: Freddie Thon SCHOOL: University of Miami HOW OBTAINED: Selected by Twins in 10th round of 2016 First-Year Player Draft.

2016: Split his first professional season between Rookie Elizabethton and Single-A Cedar Rapids...PERSONAL: Was rated the 57th best prospect in Florida and the 432nd best prospect overall by Baseball America entering the draft...was named Third-Team All-ACC as a senior and earned 2016 Coral Gables Regional All-Tournament Team honors...one of 11 semifinalists for Brooks Wallace Award honoring nation's top shortstop...as a senior he hit team-best .392 and set career highs in nearly every offensive category, including hits (76), runs (46), doubles (13), home runs (two), RBI (41), total bases (95), slugging percentage (.490) and on-base percentage (.467)...his junior season he batted .303 with nine doubles, two triples and 23 RBI making 47 starts at shortstop...batted .233 with six doubles, one triple, 29 RBI and 23 runs scored in 56 games during his sophomore season...started 58 games at shortstop as a freshman...ranked the No. 13 freshman in the nation by Baseball America entering the 2013 season...originally selected by Toronto in the 34th round of the 2012 MLB First-Year Player Draft.

YEAR	TEAM	AVG	G	AB	R	H	2B	3B	HR	RBI	SH	SF	НВ	BB	SO	SB	CS	OBP	OPS
2016	Elizabethton	.337	27	92	20	31	5	1	0	9	0	1	3	21	19	4	0	.470	.883
	Cedar Rapids	.286	18	70	8	20	3	0	0	7	0	1	2	11	16	0	0	.393	.722
Minor	League Totals	.315	45	162	28	51	8	1	0	16	0	2	5	32	35	- 4	0	.438	.814

PITCHER LUJAN, HECTOR

HEIGHT: 6-3 BATS: S BORN: 8/23/1994 in Corona. CA WEIGHT: 229 THROWS: L RESIDES: Mira Loma, CA SIGNED BY: Taylor Cameron SCHOOL: Westmont College (CA)

HOW OBTAINED: Selected by Twins in 35th round of 2015 First-Year Player Draft.

2016: Tied for the Appalachian League lead in appearances...PERSONAL: Was taken three rounds after his college teammate Andrew Vasquez...pitching as a reliever had a 4.30 ERA with 25 strikeouts and 15 walks in 23.0 innings with Westmont College in 2015...attended UC Santa Barbara in 2013 and posted a 7.82 ERA in 12.2 IP...graduated from Jurupa Valley (CA) High School...compiled 21 wins and 200 strikeouts between his junior and senior seasons...earned First-Team All-Sunkist League as a junior...awarded League MVP and First-Team All-County as a senior.

YEAR	TEAM	W-L	ERA	G	GS	CG	SH	SV	IP	H	R	ER	HR	HB	BB	SO	WP	K/9	BAA
2015	GCL Twins	1-2	5.00	15	0	0	0	1	18.0	20	12	10	0	2	5	16	5	8.0	.286
2016	Ft. Myers	0-1	9.00	1	0	0	0	0	1.0	1	1	1	1	0	0	1	0	9.0	.250
	Elizabethton	3-0	5.35	19	0	0	0	3	35.1	- 39	25	21	5	4	10	30	1	7.6	.271
Minor	League Totals	4-3	5.30	35	0	0	0	4	54.1	60	38	32	6	6	15	47	6	7.8	.275

HEIGHT: 6-3 BATS: S BORN: 12/30/1997 in San Pedro de Macoris. DR WEIGHT: 180 THROWS: R RESIDES: San Pedro de Macoris, DR

SCHOOL: -SIGNED BY: Fred Guerrero

HOW OBTAINED: Signed as an undrafted free agent, November 27, 2015

AVG G AR R H 2R 3R HR RRI SH SF HR RR SO SB CS **NRP NPS** DSL Twins 283 48 166 21 47 3 24 0 4 2 21 56 14 363 767 **Minor League Totals** .283 166 47 3 24 2 21 14 .363 .766

MARIN. ANDRIU AUGUSTO PITCHER

BORN: 7/6/1998 in Barcelona, V7 HEIGHT: 6-1 BATS- R WEIGHT: 219 THROWS: R RESIDES: Barcelona, VZ SCHOOL:

SIGNED BY: Jose Leon HOW OBTAINED: Signed as an undrafted free agent, November 17, 2014.

2015: Began professional career with the DSL Twins where he led the club in saves (5).

YEAR TEAM W-I **ERA** CG SV H R ER HR HR BB SO WP K/9 BAA 2015 **DSL Twins** 3-0 4.54 20 0 0 0 5 37.2 49 25 19 2 39 5 9.3 302 DSL Twins 2 88 0 2016 4-3 20 0 0 4 40 2 40 16 13 2 4 15 36 4 80 248

Minor League Totals	7-3 3.68 40	0 0	9 78.1 89 4	11 32 4	5 22	75	9 8.	6 .276
						1.50		
MARRERO, LEAN CAR	LOS						OUT	IELDER
HEIGHT: 6-0	BATS: L		BORN: 9/19/	1997 in Bayamon,	PR			

WEIGHT: 190 THROWS: R RESIDES: Bayamon, PR SIGNED BY: Freddie Thon SCHOOL: Leadership Christian Academy (PR)

HOW OBTAINED: Selected by Twins in 16th round of 2015 First-Year Player Draft.

YEAR TEAM AVG G AB R H 2B 3B HR RBI SH SF HB BB SO SB CS OBP OPS GCI Twins 159 24 63 4 10 1 1 3 0 0 16 5 2 .243 .481 2016 GCL Twins 290 36 107 10 31 6 1 2 12 2 1 0 5 16 5 3 319 .740 **Minor League Totals** 241 170 14 G 2 3 3 n 12 10 5 290 643 BN 41 15 1 22

MARTE, AGUSTIN ADOLFO INFIELDER

HFIGHT: 5-11 BATS: S BORN: 12/9/1998 in Monte Plata, DR

WFIGHT: 150 THROWS- R RESIDES: Monte Plata, DR

SIGNED BY: Fred Guerrero SCHOOL: - -HOW OBTAINED: Signed as an undrafted free agent, February 25, 2016.

YEAR TEAM AVG AB RRI SH SF HR RR CS NRP **NPS** R H 3R HR Sn SB 2016 DSL Twins 263 46 160 23 12 4 1 0 1/ 5 0 0 25 37 15 362 662 **Minor League Totals** 263 46 160 23 42 1 0 14 5 0 0 25 37 15 5 .362 .662 4

MARTINEZ, FRANCISCO ALBERTO OUTFIELDER

HEIGHT: 6-4 BORN: 4/25/1999 in Bani, DR BATS: S

WEIGHT: 205 THROWS: R RESIDES: Bani, DR SIGNED BY: Luis Lajara SCHOOL-

HOW OBTAINED: Signed as an undrafted free agent, July 2, 2016.

AVG G AB 2B SB CS OPS

2017 will be first season of professional baseball.

MARTINEZ, JOSE MANUEL PITCHER

HEIGHT: 6-2 BATS: R BORN: 10/29/1996 in San Felipe, Yaracuy, VZ WFIGHT- 192 THROWS. R RESIDES: Palmarejo, Yaracuy, VZ

SIGNED BY: Jose Leon SCHOOL: - -HOW OBTAINED: Signed as an undrafted free agent, August 3, 2013.

2016: Spent entire season with Rookie Elizabethton in the starting rotation...2015: Spent entire season with the GCL Twins in the starting rotation...11 starts were tied second most in the GCL...ranked fourth in the GCL in walks-per-9.0 IP (2.81), and was fifth in opponent batting average (.267), strikeouts-per-9.0 IP (6.00) and baserunners-per-9.0 IP (13.31)...2014: Started career working out of the DSL Twins bullpen...made eight straight relief appearances before starting seven of his final eight games...1-2, 1.59 ERA (34.0 IP, 6 ER) as a starter.

YEAR	TEAM	W-L	ERA	G	GS	CG	SH	SV	IP	H	R	ER	HR	НВ	BB	SO	WP	K/9	BAA
2014	DSL Twins	2-2	1.91	16	7	0	0	0	56.2	46	22	12	1	5	11	33	3	5.2	.221
2015	GCL Twins	1-5	4.31	11	11	0	0	0	48.0	50	26	23	1	5	16	32	2	6.0	.267
2016	Elizabethton	1-5	7.88	11	11	0	0	0	48.0	76	49	42	8	2	18	26	6	4.9	.365
Minor	League Totals	4-12	4.54	38	29	0	0	0	152.2	172	97	77	10	12	45	91	11	5.4	.285

MARTINEZ, JUAN EDUARDO OUTFIELDER HEIGHT: 6-1 BATS: R BORN: 9/30/1996 in San Pedro de Macoris, DR WEIGHT: 190 THROWS: R RESIDES: Quisqueya, San Pedro de Macoris, DR SIGNED BY: Fred Guerrero SCHOOL: -HOW OBTAINED: Signed as an undrafted free agent, September 15, 2015. YEAR TEAM AVG G AB R Н 2R 3B HR RBI SH SF HB BB SO SB CS OBP OPS 2016 DSL Twins 242 41 124 18 30 8 2 19 0 3 3 22 31 2 1 362 **Minor League Totals** 242 41 124 18 30 8 2 1 19 n 2 3 22 31 2 1 362 .725

MASON, RYAN PATRICK PITCHER

HEIGHT: 6-6 BATS: R BORN: 10/4/1994 in Auburn, CA

WEIGHT: 215 THROWS. R RESIDES: Auburn, CA

SIGNED BY: Elliott Strankman SCHOOL: University of California, Berkeley HOW OBTAINED: Selected by Twins in 13th round of 2016 First-Year Player Draft.

PERSONAL: Attended University of California, Berkeley from 2013-16...combined in four seasons for a 3.24 ERA (263.2 IP, 95 ER) with 64 walks and 135 strikeouts... graduate of Placer High School in Auburn, CA...as a senior was 9-0 with a 1.36 ERA and 99 strikeouts, setting a school record with six consecutive complete games helped lead Placer High School to the 2012 Pioneer Valley League title...threw a no-hitter and a one-hitter as a high school sophomore, finishing that year with a 2.26 ERA and 61 strikeouts in 59.0 innings...earned 2010 all-league honors and was selected his school's Male Athlete of the Year...in the summer of 2011 was a member of the Colorado Rockies Scout Team and was selected to the All-Star Scout Team among Sacramento and Bay Area teams, as well as invited to the Rawlings NorCal World Series team for Sacramento, the Area Code Games in Stockton and the Hard 90 Showcase in Granite Bay

YEAR	TEAM	W-L	ERA	G	GS	CG	SH	SV	IP	Н	R	ER	HR	НВ	BB	SO	WP	K/9	BAA
2016	Elizabethton	3-2	5.33	11	9	1	0	1	49.0	58	31	29	5	3	8	32	5	5.9	.297
Minor	League Totals	3-2	5.33	11	9	90010	n	0.1	49 0	58	31	29	5	3	8	32	5	5.9	297

MCGUFF, PATRICK LED PITCHER

HEIGHT: 6-2 BORN: 3/30/1994 in Cincinnati, OH BATS- R

WFIGHT: 200 THROWS- R RESIDES: Hamilton, OH

SIGNED BY: Alan Sandberg SCHOOL: Morehead State University (KY) HOW OBTAINED: Selected by Twins in 36th round of 2016 First-Year Player Draft.

2016: Began professional career with GCL Twins...made four relief appearances and transferred to Rookie Elizabethton July 8...named an Appalachian League Postseason All-Star. Jed the Appy League in saves and tied for league lead in games finished.

YEAR	TEAM		W-L	ERA	G	GS	CG	SH	SV	IP	H	R	ER	HR	HB	BB	SO	WP	K/9	BAA
2016	GCL Twins	-3,	0-0	0.00	4	0	0	0	2	5.2	3	0	0	0	0	0	9	0	14.3	.158
	Elizabethton		2-0	2.77	18	0	0	0	9	26.0	23	9	8	1	2	10	33	4	11.4	.240
Minor	League Totals	38	2-0	2.27	22	0	0	0	11	31.2	26	9	8	1	2	10	42	4	11.9	.226

MCIVER, ANTHONY MICHAEL PITCHER HEIGHT: 6-5 BATS: L BORN: 4/8/1992 in Vista, CA

WEIGHT, 21/ THROWS. I RESIDES: San Diego, CA SIGNED BY: John Leavitt SCHOOL: University of San Diego

HOW OBTAINED: Selected by Twins in 15th round of 2015 First-Year Player Draft.

2016: Spent entire season in the Single-A Ft. Myers bullpen...converted 10-of-11 save opportunities for the Miracle...2015: Began professional career with Rookie Elizabethton, making 15 relief appearances...PERSONAL: Attended the University of San Diego from 2014-15...as a senior in 2015 went 3-2, 3.55 (33.0 IP, 13 ER). made two appearances as a junior and had a 7.71 ERA with three strikeouts, one walk and two runs...as a sophomore played at Palomar College, posting a 5-1 record in 14 starts with a 2.38 ERA...recorded 56 strikeouts, while only walking 22 in 94.1 innings of work...helped lead his team to the Pacific Coast Conference championship...redshirted at Palomar College in 2012...as a freshman attended the University of Notre Dame...posted an overall record of 2-5 in 21 appearances (4

starts)...posted a 3.77 ERA with 33 strikeouts and issued 21 walks in 43.0 innings of work...Graduated from Rancho Buena Vista (CA) High School...lettered three years in baseball...as a senior, posted a 3.08 ERA and 46 strikeouts in 52.1 innings pitched...as a junior, was named to the San Diego Union Tribune All-Academic Team...as a sophomore, was named to the San Diego Union Tribune All-Academic Team...awarded the Rancho Buena Vista High School pitcher's award and Rancho Buena Vista High School coaches award (basketball)...named Rancho Buena Vista High School Most Valuable Player (basketball)...as a freshman, earned the Rancho Buena Vista High School coaches award and Rancho Buena Vista High School coaches award (basketball).

YEAR	TEAM	W-L	ERA	G	GS	CG	SH	SV	IP	H	R	ER	HR	НВ	BB	SO	WP	K/9	BAA
2015	Elizabethton	3-1	4.61	15	0	0	0	1	27.1	33	15	14	1	0	8	31	2	10.2	.289
2016	Cedar Rapids	0-2	2.58	31	0	0	0	10	52.1	46	19	15	2	2	12	55	1	9.5	.238
Minor	League Totals	3-3	3.28	46	0	0	0	- 11	79.2	79	34	29	3	2	20	86	3	9.7	.257

MICHAEL, LEVI BURT INFIELDER

HEIGHT- 5-10 BATS S BORN: 2/9/1991 in Winston-Salem, NC WEIGHT: 182 THROWS: R RESIDES: Ft. Myers. Fl.

SIGNED BY: Ricky Taylor SCHOOL: University of North Carolina

HOW OBTAINED: Selected by Twins in 1st round pick (30th overall) in the 2011 First-Year Player Draft.

2016: Spent second season with Double-A Chattanooga as the Lookouts primary second baseman...played in 96 games, most since playing in 117 in 2012...2015: Spent entire season with Double-A Chattanooga as the Lookouts primary second baseman...placed on the disabled list two different times, May 6-June 18 and August 1-11...set career-high with five home runs and five triples...2014; Began the season with Single-A Ft. Myers before being placed on the disabled list May 9...made rehab assignment with GCL Twins; reinstated July 24...transferred to Double-A New Britain August 12 and finished season with the Rock Cats...his .313 combined average was second highest in the Twins organization (Trey Vavra - .319)...PERSONAL: Hit .297 (66-for-222) with 14 doubles, three triples, five home runs and 48 RBI in 60 games for the Tar Heels in 2011...walked 47 times, struck out 41 times and was 15-for-16 in stolen base attempts...as a junior started all 60 games for the Tar Heels in 2010 and led the club in batting (.346) while scoring 76 runs, which ranked 12th in the nation...played in the Cape Cod League following the 2010 season and was named to the Eastern Division All-Star Team, while also earning Baseball America Top 30 Cape Cod Prospect honors...in 2009 was named to the Louisville Slugger Freshman All-American Team and was also named to the NCBWA Freshman All-American Second-Team...in 185 career games at North Carolina, he hit .309 (216-for-698) with 43 doubles, 11 triples, 27 home runs, 159 RBI, 117 walks, 182 runs scored and 40 steals...rated as the No. 1 prospect in North Carolina by Impact Baseball and the No. 63 prospect in the country by Perfect Game as a senior at North Davidson High School in Lexington, NC...was All-State selection as a junior, three-time all-conference pick and a North Carolina State Games participant and earned a silver medal...played basketball as a freshman.

YEAR	TEAM	AVG	G	AB	R	H	2B	3B	HR	RBI	SH	SF	HB	BB	SO	SB	CS	OBP	OPS
2012	Ft. Myers	.246	117	431	58	106	14	4	2	38	11	6	8	56	82	6	0	.339	.650
2013	Ft. Myers	.229	94	315	40	72	15	4	4	28	3	6	2	49	67	21	2	.331	.671
2014	GCL Twins	.308	5	13	1	4	1	0	0	2	0	2	0	2	0	0	1	.353	.738
	Ft. Myers	.305	45	177	28	54	9	2	1	21	1	2	2	19	25	6	4	.375	.770
	New Britain	.340	15	53	13	18	1	0	0	1	0	0	3	7	11	4	1	.444	.802
2015	Chattanooga	.267	63	221	43	59	12	5	5	31	4	2	6	31	53	18	3	.369	.803
2016	Chattanooga	.215	96	316	41	68	4	7	2	27	6	1	12	23	83	5	2	.293	.584
Minor	League Totals	.250	435	1526	224	381	56	22	14	148	25	19	33	187	321	60	13	.341	.683

MILLER, JAMES MATTHEW [JIM]

PITCHER

HEIGHT: 6-0 BATS: R BORN: 4/28/1982 in Randolph, NJ WEIGHT: 215 THROWS: R

RESIDES: Valrico, FL ORIGINALLY DRAFTED BY: Colorado in 8th round of 2004 First-Year Player Draft.

HOW OBTAINED: Signed as minor league free agent, January 5, 2017.

SCHOOL: University of Louisiana, Monroe

2016: Opened 2016 with Triple-A Colorado Springs and was 1-0 with a 7.41 ERA in 11 games before being released on May 17...signed by Somerset of the Independent Atlantic League on July 21 and surrendered just eight hits, two walks and two unearned runs with 24 strikeouts over 25.0 innings in 26 relief outings with the Patriots...signed as a minor league free agent by the Twins January 5, 2017...2015: Led the International League in lowest walks per 9 IP ratio at 1.45 (74.1 IP. 12 BB) and fewest baserunners per 9 IP ratio with a 10.17 mark (74.1 IP, 84 runners)...following the All-Star break, maintained a 1.59 ERA (22.2 IP, 4 ER) with two walks and 26 strikeouts...2014: Played the majority of the season with Triple-A Scranton/Wilkes-Barre where he owned a 4-2 record with two saves and a 2.85 ERA (41.0 IP, 13 ER) with 17 walks and 43 strikeouts in 26 appearances prior to the All-Star break...selected by the Yankees and appeared in two games for the club in July...designated for assignment July 11...released from the organization on August 23...2013: Was 6-for-9 in save opportunities...allowed a combined nine earned runs in his first two games, but surrendered one or fewer in 38 of his final 41 games...had a 1.84 ERA (29.1 IP, 6 ER) and held opponents to a .196 batting average (21-for-107) in his final 22 games of the season...compiled a 0.45 ERA (20.0 IP, 1 ER) in 15 games from July 12-August 29...2012: Began the year as a non-roster invitee with Oakland and went 2-1 with a 2.59 ERA (48.2 IP, 14 ER) in 33 relief outings over four stints with the A's...2011: Tied for the Pacific Coast League lead in games pitched (65) and tied for third in all of Minor League Baseball and tied for second in the league in saves (24)...led the Rockies' farm system in saves...2010: Following the season, pitched for Hermosillo in the Mexican Winter League (0-1, 12.60 ERA)...2009: Was third in the International League in appearances (54) and fourth in saves (17)....was named to the International League midseason All-Star team, going 2-2 with 16 saves and a 2.65 ERA (37.1 IP, 11 ER) in 34 games before the break...2008: Made his Major League debut on September 1...went 0-2 with a 1.17 ERA (7.2 IP, 1 ER) in eight games with Baltimore...2007: Went a combined 3-5 with seven saves, a 3.39 ERA (66.1 IP, 25 ER) and 79 strikeouts in 52 games with Double-A Bowie and Triple-A Norfolk...2006: Spent the entire season at Double-A Tulsa in the Rockies organization...went 0-2 with a 2.30 ERA (15.2 IP, 4 ER) in 15 games before the All-Star break...recorded all 12 saves in July and August...played for Grand Canyon in the Arizona Fall League following the season...2005: Went 2-4 with a 3.02 ERA combined between Single-A Modesto and Triple-A Toledo...was named the top reliever in the California League by Baseball America and won the Doug Million Award as the Rockies' most outstanding minor league performer...was selected to the California League Midseason All-Star team... played for Peoria in the Arizona Fall League following the season...2004: Went 1-1 with a league-leading 17 saves and a 0.97 ERA with Rookie Tri-City...won the Northwest League Rolaids Relief Man Award...led the league in appearances (34), games finished (32) and K/9.0IP (15.8)...named to Baseball America's Short-Season Class-A All-Star team and the Northwest League All-Star team...named Rockies Organizational Pitcher of the Month and Rolaids' Relief Pitcher of the Month in July after going 1-1 with eight saves and a 1.88 ERA...PERSONAL: Originally drafted by Colorado in 8th round of 2004 First-Year Player Draft (Damon lannelli)...married to Tasha and has a son and daughter, Ethan James, and Alexis Ann...attended Mars Hill (NC) College and transferred Louisiana-Monroe for his final two seasons.

YEAR	R, JIM continued TEAM	W-L	ERA	G	GS	CG	SH	SV	IP	Н	R	ER	HR	НВ	ВВ	SO	WP	K/9	BAA
2004	Tri-City	1-1	0.97	34	0	0	0	17	37.0	21	6	4	1	2	11	65	1	15.8	.159
2005	Modesto	1-3	3.78	48	0	0	0	25	47.2	39	22	20	3	1	17	68	3	12.8	.213
	Tulsa	1-1	0.60	16	0	0	0	9	15.0	6	5	1	2	2	8	19	2	11.4	.118
2006	Tulsa	0-3	3.86	45	0	0	0	12	44.1	50	23	19	10	5	14	41	1	8.3	.275
2007	Bowie	2-3	2.79	30	0	0	0	4	38.2	26	13	12	0	3	25	49	3	11.4	.188
	Norfolk	1-2	4.23	22	0	0	0	3	27.2	25	13	13	3	1	16	30	2	9.8	.234
2008	Bowie	0-1	3.46	7	0	0	0	0	13.0	11	5	5	1	3	5	17	0	11.8	.229
	Norfolk	3-5	3.09	49	0	0	0	10	67.0	50	26	23	4	0	22	79	1	10.6	.205
	BALTIMORE	0-2	1.17	8	0	0	0	1	7.2	9	3	- 1	0	- 1	5	8	- 1	9.4	.290
2009	Norfolk	4-4	2.64	54	0	0	0	17	64.2	64	20	19	3	1	19	59	0	8.2	.256
2010	Norfolk	1-0	4.84	33	0	0	0	0	57.2	60	33	31	9	0	18	53	3	8.3	.271
2011	Colorado Springs	8-5	5.25	65	0	0	0	24	72.0	93	48	42	7	5	21	73	3	9.1	.314
	COLORADO	0-0	2.57	6	0	0	0	0	7.0	3	2	2	0	0	4	5	0	6.4	.130
2012	Sacramento	0-3	2.79	16	0	0	0	6	19.1	15	6	6	0	0	4	21	0	9.8	.208
	OAKLAND	2-1	2.59	33	0	0	0	0	48.2	39	15	14	6	3	27	44	1	8.1	.217
2013	Scranton/W-B	3-5	3.55	43	1	0	0	6	63.1	55	27	25	8	2	25	92	1	13.1	.229
	NEW YORK-AL	0-0	20.25	1	0	0	0	0	1.1	3	3	3	1	0	1	0	0	0.0	.500
2014	NEW YORK-AL	0-0	20.25	2	0	0	0	0	2.2	7	6	6	3	0	2	2	0	6.8	.500
	Scranton/W-B	6-4	3.30	36	0	0	0	2	57.1	56	24	21	3	2	20	60	2	9.4	.252
2015	Durham	4-3	2.91	44	0	0	0	4	74.1	70	28	24	10	2	12	65	6	7.9	.245
2016	Colorado Springs	1-0	7.41	11	0	0	0	0	17.0	20	16	14	3	0	11	19	2	10.1	.282
Minor	League Totals	36-43	3.51	553	1	0	0	139	716.0	661	315	279	67	29	248	810	30	10.2	.241
Major	League Totals	2-3	3.48	50	0	0	0	1	67.1	61	29	26	10	4	39	59	2	7.9	.240

MILLER, SEAN PATRICK INFIELDER

 HEIGHT: 5-11
 BATS: R
 BORN: 10/10/1994 in Crofton, MD

 WEIGHT: 170
 THROWS: R
 RESIDES: Crofton, MD

SIGNED BY: Ricky Taylor SCHOOL: University of South Carolina-Aiken HOW OBTAINED: Selected by Twins in 10th round of 2015 First-Year Player Draft.

2016: Began season with Single-A Cedar Rapids...made two stints with Single-A Ft. Myers, finishing the season with the Miracle from August 16...hit four home runs with the Kernels, the first home runs of his career...2015: Began the season with Rookie Elizabethton...transferred to Single-A Cedar Rapids July 11...placed on disabled list August 3 with a right thumb contusion; reinstated August 15...PERSONAL: Named Second-Team All-Peach Belt Conference in 2015 for the University of South Carolina, Aiken...batted .326 (70-for-215) on the season and started all but one game while collecting 13 doubles, one triple, four home runs, 37 RBI and 39 runs...as a freshman, was the Peach Belt Conference Freshman of the Year after hitting .281 (59-for-210) with nine doubles, two triples and 35 RBI...in three seasons with the Pacers, hit .327 (203-for-620) with 29 doubles, six triples, six home runs, 109 RBI, 28 walks, 73 strikeouts, 25 stolen bases and 109 runs in 158 games... his father, Steve, played in the Giants and Padres organizations.

YEAR	TEAM	AVG	G	AB	R	Н	2B	3B	HR	RBI	SH	SF	HB	BB	SO	SB	CS	OBP	OPS
2015	Elizabethton	.209	11	43	4	9	0	1	0	1	1	0	1	2	7	0	2	.261	.517
	Cedar Rapids	.284	26	102	13	29	4	0	0	5	1	0	0	4	15	1	0	.311	.635
2016	Cedar Rapids	.263	90	361	48	95	17	4	4	50	5	7	5	10	56	7	5	.287	.653
	Ft. Myers	.186	18	59	7	- 11	3	0	0	5	1	1	1	1	12	1	1	.210	.447
Minor	League Totals	.255	145	565	72	144	24	5	4	61	8	8	7	17	90	9	8	.281	.618

MINIER, GERMAN AMAURYS [AMAURYS]

INFIELDER

HEIGHT: 6-2 BATS: S BORN: 1/30/1996 in San Cristobal, DR WEIGHT: 227 THROWS: R RESIDES: Santo Domingo Este, DR SIGNET BY Fred Guerrern SCHOOL - -

SIGNED BY: Fred Guerrero SCHOOL: --HOW OBTAINED: Signed as an undrafted free agent, July 2, 2012.

2016: Spent entire season with Rookie Elizabethton...set career-high with 10 home runs, which was fourth most in the Appy League...2015: Began season with Elizabethton as the E-Twins primary first baseman..transferred to the GCL Twins for two games June 22; transferred back June 25...finished with the third most strikeouts (66) in the Appalachian League...rated as the 30th best prospect in the Twins system by Baseball America following the season...2014: Spent the entire season with the GCL Twins...his.292 average was the fifth best among Twins minor leaguers...led the GCL in home runs, was tied second in extra-base hits, and third in slugging percentage...also led the GCL Twins in RBI, doubles, runs and walks...named to the Gulf Coast League All-Star team...selected as a Rookie All-Star by Baseball America..named an MiLB.com organizational All-Star as a utility player...named the 26th best prospect in the Twins system by Baseball America entering 2015...2013: Began professional career with the GCL Twins where he led the team in home runs and was tied first in the GCL...ranked the 24th best prospect in the Twins system by Baseball America entering 2014.

YEAR	TEAM	AVG	G	AB	R	Н	2B	3B	HR	RBI	SH	SF	НВ	BB	SO	SB	CS	OBP	OPS
2013	GCL Twins	.214	31	112	10	24	5	2	6	17	0	1	0	6	29	1	1	.252	.707
2014	GCL Twins	.292	53	171	25	50	11	2	8	33	0	1	4	29	52	2	2	.405	.925
2015	GCL Twins	.333	2	6	1	2	0	0	0	0	0	0	0	0	2	0	0	.333	.666
0.11	Elizabethton	.194	50	175	19	34	9	0	2	21	0	4	4	18	66	0	1	.279	.559
2016	Elizabethton	.222	48	167	20	37	8	0	10	32	0	1	0	24	62	0	0	.318	.767
Minor	League Totals	.233	184	631	75	147	33	4	26	103	0	7	8	77	211	3	4	.321	.742

MIRANDA, JOSE FRANCISCO INFIELDER

HEIGHT: 6-2 BATS: R BORN: 6/29/1998 in Vega Alta, PR WEIGHT: 180 THROWS: R RESIDES: Vega Alta, PR

SIGNED BY: Freddie Thon SCHOOL: Leadership Christian Academy (PR) HOW OBTAINED: Selected by Twins in Lottery Round B (73rd overall) of 2016 First-Year Player Draft.

PERSONAL: Miranda was ranked as the 113th best prospect from Puerto Rico in the draft by Baseball America...was a member of the Team Puerto Rico squad that won a gold medal at the 14-U World Championships and a gold medal at the 16-U World Championships...also won back-to-back MVPs as a member of the USSSA Elite World Series Championship team...was also recognized as the Rookie of the Year at the Liga de Béisbol Juvenil Double-A de Puerto Rico (Double-A Youth Baseball League of Puerto Rico) in 2014...in 2015, was named the champion bat at the Double-A Youth League with a batting average of .664.

YEAR	TEAM	AVG	G	AB	R	Н	2B	3B	HR	RBI	SH	SF	HB	BB	SO	SB	CS	OBP	OPS
2016	GCL Twins	.227	55	185	14	42	7	1	1	20	2	3	4	19	36	4	5	.308	.600
Minor L	eague Totals	.227	55	185	14	42	7	1	1	20	2	3	4	19	36	4	5	.308	.600

MOJICA, JUAN LUIS																	PIT	CHER
HEIGHT: 6-3 WEIGHT: 195			ATS: R Hrows	: R							5 in El ido, Bar		Bani, D	R				
SIGNED BY: Luis Lajara HOW OBTAINED: Signed as	an undraf	7.0	CHOOL:		15, 20	16.												
YEAR TEAM	W-L	ERA	G	GS	CG	SH	SV	IP	H	R	ER	HR	HB	BB	SO	WP	K/9	BAA
2016 DSL Twins	5-2	2.47	14	13	0	0	0	62.0	43	17	17	3	4	22	73	4	10.6	.197

0 62.0 MOLINA. NELSON DOMIEL SHORTSTOP

43 17 17

22 73

3 4

HR

HB RR SO

FR

10.6

4

WP

K/9 BAA

HEIGHT: 6-3 BORN: 4/30/1995 in Arecibo, PR BATS: L

0 0

WEIGHT: 165 THROWS: R RESIDES: Arecibo, PR

SIGNED BY: Freddie Thon SCHOOL: Antonio Lucchetti (PR) High School HOW OBTAINED: Selected by Twins in 11th round of 2013 First-Year Player Draft.

5-2 2.47 14 13

Minor League Totals

2016: Spent entire season with Single-A Cedar Rapids...finished second among Kernels in batting average...following the season was named a MiLB.com Organizational All-Star.

YEAR	TEAM	AVG	G	AB	R	Н	2B	3B	HR	RBI	SH	SF	НВ	BB	SO	SB	CS	OBP	OPS
2013	GCL Twins	.110	36	109	13	12	-1	0	0	3	2	0	3	6	15	2	3	.178	.297
2014	GCL Twins	.243	45	136	15	33	0	3	0	12	4	2	0	13	19	12	2	.305	.592
2015	Elizabethton	.207	37	116	14	24	0	1	1	10	1	2	1	10	13	2	2	.271	.521
2016	Cedar Rapids	.300	94	333	37	100	15	3	2	43	5	3	3	38	53	5	1	.374	.755
Minor	League Totals	.244	212	694	79	169	16	7	3	68	12	7	7	67	100	21	8	.314	.613

MOLINA, ROB	ERT ALFONSO																CAT	CHER
HEIGHT: 5-11 WEIGHT: 175 SIGNED BY: Jose L HOW OBTAINED: S	eon igned as an undraf		BATS: S THROWS SCHOOL agent, J		013.							nta Car Icon, VZ	don, Falc	con, VZ				
YEAR TEAM	AVG	G	AB	R	Н	2B	3B	HR	RBI	SH	SF	НВ	BB	SO	SB	CS	OBP	OPS
2014 DSL Twin	s .206	43	141	14	29	7	2	0	11	0	0	2	20	25	3	2	.313	.597
2015 GCL Twin	s .235	37	119	11	28	4	0	1	15	0	0	2	7	16	4	0	.289	.583
2016 Elizabeth	ton .135	25	74	6	10	1	0	0	5	0	0	2	4	16	0	0	.200	.349
Minor League To	tals .201	105	334	31	67	12	2	1	31	0	0	6	31	57	7	2	.280	.538

MONTERO, MICHAEL FRAN	ICISCO	PITCHER
HEIGHT: 6-3	BATS: R	BORN: 1/6/2000 in Valencia, VZ
WEIGHT: 175	THROWS: R	RESIDES: Valencia, VZ
SIGNED BY: Jose Leon	SCHOOL:	
HOW OBTAINED: Signed as an un	drafted free agent, July 4, 2016.	

SV IP H R

2017 will be his first season of professional baseball.

W-L ERA G GS CG SH

MON	ITESINO, ARIEL																	INFIE	LDER
	T: 165 D BY: Fred Guerrero		I	BATS: S Hrows Chool:							'21/199 : Mao, C		o, DR						
HOW O	BTAINED: Signed as an TEAM	n undrafte AVG	ed free G	agent, N AB	Лау 8, 1 R	2013. H	2B	3B	HR	RBI	SH	SF	НВ	BB	SO	SB	CS	OBP	OPS
2013	DSL Twins	.270	23	74	10	20	2	3	1	11	- 1	0	3	12	19	8	2	.393	.812
2014	GCL Twins	.165	43	109	15	18	4	1	0	10	1	- 1	0	10	24	10	3	.233	.453
2015	Elizabethton	.200	13	45	3	9	2	0	0	5	0	0	0	5	9	1	1	.280	.524
	GCL Twins	.243	28	74	17	18	3	0	1	10	2	2	1	11	6	3	2	.341	.665
2016	Elizabethton	.299	47	187	33	56	4	1	0	13	1	1	0	13	34	7	6	.343	.675
Minor	League Totals	.247	154	489	78	121	15	5	2	49	5	4	4	51	92	29	14	.321	.632

YEAR TEAM

MORALES, JEFERSON DANIEL CATCHER

HEIGHT: 5-10 BATS: R BORN: 5/13/1999 in La Victoria, VZ
WEIGHT: 175 THROWS: R RESIDES: La Victoria V7

WEIGHT: 175 THROWS: R
SIGNED BY: Oswaldo Troconis SCHOOL: - -

SIGNED BY: Oswaldo Troconis SCHOOL: --HOW OBTAINED: Signed as an undrafted free agent, October 6, 2016.

YEAR TEAM AVG G AB R H 2B 3B HR RBI SH SF HB BB SO SB CS OBP OPS

2017 will be his first season of professional baseball.

MORAN, JOVANI PITCHER

 HEIGHT: 6-1
 BATS: L
 BORN: 4/24/1997 in Mayaguez, PR

 WEIGHT: 167
 THROWS: L
 RESIDES: Sabana Grande, PR

SIGNED BY: Freddie Thon SCHOOL: Carlos Beltran Academy (PR) HOW OBTAINED: Selected by Twins in 7th round of 2015 First-Year Player Draft.

PERSONAL: Was rated as the second best prospect out of Puerto Rico, and the 300th overall prospect, by Baseball America entering the 2015 Draft...attended the Carlos Beltran Baseball Academy in Puerto Rico and was a University of South Florida recruit.

YEAR	TEAM	W-L	ERA	G	GS	CG	SH	SV	IP	Н	R	ER	HR	HB	BB	SO	WP	K/9	BAA
2015	GCL Twins	0-2	4.12	6	6	0	0	0	19.2	16	9	9	0	1	9	17	2	7.8	.219
2016			ilus II		300		D	ID NO	T PLAY -	INJURE	D							1600	
Minor	League Totals	0-2	4.12	6	6	0	0	0	19.2	16	9	9	0	1	9	17	2	7.8	.219

MOREL, EMMANUEL DE JESUS

SHORTSTOP

 HEIGHT: 5-10
 BATS: S
 BORN: 5/4/1997 in Santo Domingo Centro, DR

 WEIGHT: 166
 THROWS: R
 RESIDES: Santo Domingo Norte, DR

SIGNED BY: Fred Guerrero SCHOOL: --HOW OBTAINED: Signed as an undrafted free agent, July 8, 2013.

2015: Spent entire season with the DSL Twins...placed on disabled list August 13 with a right shoulder strain and missed the remainder of the season.

										0									
YEAR	TEAM	AVG	G	AB	R	Н	2B	3B	HR	RBI	SH	SF	HB	BB	SO	SB	CS	OBP	OPS
2014	DSL Twins	.240	55	171	34	41	2	3	1	29	6	3	6	19	39	7	2	.332	.636
2015	DSL Twins	.282	48	181	44	51	6	5	0	19	1	1	1	46	43	24	11	.428	.798
2016	GCL Twins	.116	32	86	7	10	2	0	0	4	4	1	0	13	36	4	3	.230	.370
Minor	League Totals	233	135	438	85	102	10	8	1	52	11	5	7	78	118	35	16	354	653

MORRISON, HENRY W. [HANK]

OUTFIELDER

HEIGHT: 6-2 BATS: R BORN: 3/25/1994 in Warren, PA
WEIGHT: 225 THROWS: R RESIDES: Warren, PA

SIGNED BY: Jay Weitzel SCHOOL: Mercyhurst College (PA)
HOW OBTAINED: Selected by Twins in 22nd round of 2016 First-Year Player Draft.

PERSONAL: Played four seasons at Mercyhurst College...2014 ECAC Second-Team All-Star...played baseball and basketball at Warren Area (PA) High School...was a Second-Team All-Region selection as an outfielder during junior season...as a senior, was named First Team All-District and Second Team All-Region at third base... was a Second Team All-District member in basketball as a senior.

YEAR TEAM	AVG	G	AB	R	Н	2B	3B	HR	RBI	SH	SF	HB	BB	SO	SB	CS	OBP	OPS
2016 Elizabethton	.148	20	61	8	9	1	2	0	3	0	0	1	7	18	0	0	.246	.476
Minor League Totals	.148	20	61	8	9	1	2	0	3	0	0	1	7	18	0	0	.246	.476

MUNOZ. GORGE LUIS SHORTSTOP

HEIGHT: 6-1 BATS: R BORN: 6/21/1996 in Bani, DR
WEIGHT: 180 THROWS: R RESIDES: Bani, DR
SIGNED BY: Luis Lajara SCHOOL: --

HOW OBTAINED: Signed as an undrafted free agent, April 12, 2014.

2016: Finished tied second in the GCL in games played and was fourth in at-bats...2015: Led the DSL Twins in batting average (.315) and was second in stolen bases (22).

YEAR	TEAM	AVG	G	AB	R	Н	2B	3B	HR	RBI	SH	SF	НВ	BB	SO	SB	CS	OBP	OPS
2014		388				9	DI	D NOT	PLAY -	RESTR	RICTED	LIST		158	33	344		1	
2015	DSL Twins	.315	46	168	37	53	9	2	2	26	1	5	9	23	24	22	11	.415	.844
2016	GCL Twins	.256	54	199	23	51	13	1	2	18	1	5	6	13	37	13	3	.314	.676
Minor	League Totals	.283	100	367	60	104	22	3	4	44	2	10	15	36	61	35	14	.362	.755

MUREN, ALEXANDER RICHARD (ALEX)

PITCHER

HEIGHT: 6-3 BATS: R BORN: 11/6/1991 in Poway, CA
WEIGHT: 204 THROWS: R RESIDES: Las Vegas, NV
SIGNED BY: Taylor Cameron SCHOOL: Cal State Northridge

HOW OBTAINED: Selected by Twins in 12th round of 2012 First-Year Player Draft.

2016: Missed entire season on the disabled list...2015: Began the season with Single-A Ft. Myers...made 26 appearances in relief for the Miracle...transferred to Double-A Chattanooga June 30 and made 14 relief appearances for the Lookouts...transferred back to Ft. Myers August 22 and finished the season with four relief outlings...2014: Began the season with Single-A Cedar Rapids...made 29 relief appearances, 24 of which were at least 2.0 innings...transferred to Single-A Ft. Myers July 22...placed on the 7-day disabled list September 9 and finished the season on the DL...2013: Spent entire season with Cedar Rapids...led team in appearances and innings pitched among relievers...PERSONAL: Made 14 appearances, all starts, with a 5-8 record and a 5.03 ERA as a junior at Northridge...tossed the most innings (91.2) among Northridge pitchers...pitched two complete games that season...earned four letters as a member of the Ramona High School baseball team as an outfielder and a pitcher from 2006-09...was a quarterback, punter and kicker during his two years on the football team...earned a spot in Rivals.com top 100 high school baseball prospects (#79) during the 2009 season...was named Most Valuable Player by his football teammaters in 2007 and earned numerous baseball

honors including All-League from 2007-09, Most Valuable Player in 09, All-American recognition in 09, and was named to the All-CIF North County team in 08 and 09...his football team was league champions in 06, and was a member of two league championship-winning baseball squads in 06 and 08...stole a school-record 53 total bases in four seasons and finished his senior season batting .516.

YEAR	TEAM	W-L	ERA	G	GS	CG	SH	SV	IP	H	R	ER	HR	HB	BB	SO	WP	K/9	BAA
2012	GCL Twins	3-2	1.46	15	0	0	0	4	24.2	12	5	4	0	0	9	12	0	4.4	.143
2013	Cedar Rapids	6-1	2.85	33	0	0	0	2	60.0	50	24	19	3	0	18	36	4	5.4	.223
2014	Cedar Rapids	3-1	2.89	29	0	0	0	1	56.0	47	19	18	2	2	8	44	2	7.1	.232
	Ft. Myers	1-1	2.41	13	0	0	0	0	18.2	18	6	5	1	1	4	11	2	5.4	.250
2015	Ft. Myers	2-3	2.20	30	0	0	0	2	49.0	41	15	12	2	0	15	43	4	7.9	.227
	Chattanooga	1-0	4.84	14	0	0	0	3	22.1	21	13	12	1	1	9	11	2	4.4	.244
2016							D	ID NO	TPLAY -	INJURE	D								
Minor	League Totals	16-8	2.73	134	0	0	0	12	230.2	189	82	70	9	4	63	157	14	6.1	.222

MURPHY, MAX MICHAEL

OUTFIELDER

HEIGHT: 5-11 BATS: R BORN: 11/17/1992 in Robbinsdale, MN WEIGHT: 196 THROWS: R RESIDES: Robbinsdale, MN SIGNED BY: Jeff Pohl SCHOOL: Bradley University

HOW OBTAINED: Selected by Twins in 9th round of 2014 First-Year Player Draft.

HOW OBTAINED: Selected by Twins in 14th round of 2015 First-Year Player Draft.

2016: Began season with Single-A Cedar Rapids...Lransferred to Single-A Ft. Myers April 29...on disabled list May 28-June 19 and July 3-August 16...2015: Spent entire season with Single-A Cedar Rapids...placed on the disabled list July 19 with an oblique strain; reinstated August 21...2014: Began his first professional season with Rowlie Elizabethton...named the Appalachian League Player of the Week July 14 after hitting. 500 (12-76-24) with two home runs, three doubles, eight R81 and nine runs scored in seven games...was also named the Appy League Player of the Month for July...transferred to Single-A Cedar Rapids July 28 and finished the season with the Kernels...hit homers in back-to-back games three times on the season (June 28-29; July 6-7, August 13-14)...led the entire Twins organization with a 556 slugging percentage and .958 OPS...his. 309 combined average was the fourth highest in the entire Twins organization and 14 homer runs were 10th most...played all three outfield positions on the season...was named an Appalachian League All-Star as well as the league Player of the Year...selected to the Rookie All-Star team by Baseball America...named an MilB.com Organizational All-Star...PERSONAL: Hit. 314 (61-for-194) with 15 doubles, two triples, 12 homer runs, 42 RBI, 23 walks and 10 stolen bases in 51 games for Bradley University in 2014...was named a Second-Team All-Missouri Valley Conference outfielder and one of the league's three All-Defense outfielders as a junior in 2014...named Louisville Slugger and NCAA National Player of the Week after hitting three home runs in one game March 1 vs. Dayton...hit. 293 (169-for-577) with 37 doubles, six triples, 27 home runs, 114 RBI, 113 runs, 56 walks and 21 stolen bases in 154 games in three Seasons with the Braves...was a three-sport athlete at Robbinsdade Cooper (Will) High School where he also played soccer and football.

YEAR	TEAM	AVG	G	AB	R	Н	2B	3B	HR	RBI	SH	SF	НВ	BB	SO	SB	CS	OBP	OPS
2014	Elizabethton	.378	35	119	34	45	7	2	10	26	0	4	6	22	34	4	0	.483	1.206
90-0	Cedar Rapids	.242	32	124	15	30	7	0	4	15	0	0	5	8	40	1	1	.314	.709
2015	Cedar Rapids	.225	93	347	54	78	15	8	4	36	0	2	12	27	87	8	2	.302	.651
2016	Cedar Rapids	.159	18	63	7	10	1	2	0	8	0	0	2	6	20	3	0	.254	.492
	GCL Twins	.375	3	8	1	3	2	0	0	2	0	0	- 0	1	2	0	0	.444	1.069
	Ft. Myers	.257	49	175	20	45	8	0	5	16	0	1	2	8	34	2	1	.296	.685
Minor	League Totals	.252	230	836	131	211	40	12	23	103	0	7	27	72	217	18	4	.329	.741

MURRAY, ANDREW JOHN [A.J.]

CATCHER

HEIGHT: 6-2 BATS: R BORN: 4/4/1993 in Rahway, NJ
WEIGHT: 215 THROWS: R RESIDES: Westfield, NJ
SIGNED BY: Jack Powell SCHOOL: Georgia Tech

2016: Split season between Single-A Ft. Myers and Single-A Cedar Rapids...named Midwest League Player of the Week and Twins minor league Player of the Week May 15 after going 13-for-23 (.565) with three doubles, two home runs and eight RBI in five games...named a MWL Midseason All-Star...2015: Began professional career with Rookie Elizabethton...hit first career home run in his second career game June 25...finished with the second most doubles and tied for second most home runs on the E-Twins....PERSONAL: Attended Georgia Tech where he finished his career hitting .274 (186-for-679) with 42 doubles, five triples, 24 home runs, 120 RBI and 120 runs in 193 games from 2012-15...was Third-Team All-ACC and the team captain in 2015 as a senior and hit. 279, matched his career-highs in home runs (15), RBI (51), runs (49) and slugging (.582)...named the 2014 Cape Cod Leagues Manny Robello 10th Player Award, which recognizes a player who has demonstrated dedication both on and off the field, and 2014 Chatham A's Most Outstanding Player of the Year...was the East MVP of the 2014 Cape Cod League All-Star Game...was a three-time Cape Cod League Player of the Year...was the Cast MVP of the 2014 Cape Cod League All-Star Game...was a sophomore and hit. 271 with 10 doubles, two triples, five home runs, 35 RBI and four stolen bases...was a three-year letterwinner and one-year captain at Westfield (NI) High School...state sectional champion in 2011...named the New Jersey Gatorade Player of the Year, the New Jersey Star Ledger Player of the Year and First Team All-State in 2011...was a First Team All-Area from 2009-2011...owns the Westfield record for home runs, hits and runs...as a senior, hit .540 with nine homers, 12 doubles and 54 runs, all of which were school single-season records...ranked as the No. 77 recruit in the nation and No. 3 in the State of New Jersey by Perfect Game...was a three-year standout in football as a running back and linebacker...earmed football All-State honors in 2011 and All-Area honors from 2009-11..

YEAR	TEAM	AVG	G	AB	R	Н	2B	3B	HR	RBI	SH	SF	HB	BB	SO	SB	CS	OBP	OPS
2015	Elizabethton	.264	51	159	28	42	11	0	4	18	0	- 1	4	22	41	0	1	.366	.775
2016	Cedar Rapids	.262	59	229	27	60	15	1	6	33	0	3	7	24	64	0	0	.346	.761
	Ft. Myers	.209	55	187	24	39	10	1	4	16	1	2	5	16	42	1	0	.286	.623
Minor	League Totals	.245	165	575	79	141	36	2	14	67	1	6	16	62	147	1	1	.332	.720

Michael, was a standout catcher at Wake Forest and played in the San Francisco Giants organization...sister Brittany played softball for the University of Maryland.

PITCHER

SIGNED BY: Brent Shelton SCHOOL: Arlington Country (FL) Day School HOW OBTAINED: Selected by Twins in 6th round of 2013 First-Year Player Draft.

2016: Spent season with Single-A Ft. Myers...placed on 7-day disabled list April 25 with a right knee sprain; reinstated May 10...reach base safely in 10 straight games for the Miracle June 13-July 2...placed on 7-day disabled list against July 18 with a concussion; reinstated July 27...led the Miracle in games caught (70); made of 7 starts...threw out 52% (33-for-64) of potential base stealers...2015: Spent season with Single-A Cedar Rapids as the Kernels primary catcher...placed on 7-day disabled list May 4 with a left wrist sprain; reinstated May 26...caught 84 games for the Kernels and played one game at first base...hit the walk-off single in the decisive Game 3 of the Midwest League semi-finals to advance the Kernels to the Midwest League Championship Series...2014: Spent season with Rookie Elizabethton, playing in just 31 games...caught 27 games (25 starts) for the E-Twins, throwing out 59% (11-for-16) of potential base stealers...2013: Began his professional career with the GCL Twins, hitting. 226 (31-for-137), leading the GCL Twins in doubles (10)...played 19 games (18 starts) at catcher, 19 games (17 starts) at first base and four games (3 starts) at third base...threw out 34% (10-for-29) of potential base stealers...PERSONAL: Brian Eduardo Navarreto...2013 graduate of Arlington Country (FL) Day School...born in Bayamon, Puerto Rico, same city as pitcher Jose Berrios.

YEAR	TEAM	AVG	G	AB	R	Н	2B	3B	HR	RBI	SH	SF	HB	BB	SO	SB	CS	OBP	OPS
2013	GCL Twins	.226	42	137	15	31	10	0	3	16	1	1	4	15	35	3	1	.318	.683
2014	Elizabethton	.194	31	108	16	21	8	1	3	15	0	1	0	7	33	0	0	.241	.611
2015	Cedar Rapids	.217	86	299	28	65	11	1	2	28	3	1	2	14	62	0	0	.256	.537
2016	Ft. Myers	.197	72	229	20	45	8	0	2	21	1	2	5	11	51	0	0	.247	.505
Minor	League Totals	.210	231	773	79	162	37	2	10	80	5	5	11	47	181	3	1	.263	.565

NAVAS, JUNIOR ALBERTO

HEIGHT: 6-4

BATS: R

BORN: 9/8/1999 in Maracaibo, VZ

WEIGHT: 170

THROWS: R

RESIDES: Maracaibo, VZ

SIGNED BY: Marlon Nava SCHOOL: --

HOW OBTAINED: Signed as an undrafted free agent, July 4, 2016.

YEAR TEAM W-L ERA G GS CG SH SV IP H R ER HR HB BB SO WP K/9 BAA

2017 will be his first season in professional baseball.

NUÑEZ, ALBERONI OUTFIELDER

 HEIGHT: 6-1
 BATS: R
 BORN: 2/17/1999 in Santo Domingo Centro, DR

 WEIGHT: 180
 THROWS: R
 RESIDES: Santo Domingo Norte, DR

SIGNED BY: Fred Guerrero SCHOOL: - -

HOW OBTAINED: Signed as an undrafted free agent, July 2, 2016. YEAR TEAM 2R 3R HR RRI SH HR RR SO SB CS ORP OPS AVG G AB R

2017 will be his first season in professional baseball.

OLSON, BRIAN GRANT CATCHER

HEIGHT: 6-0 BATS: R BORN: 1/21/1993 in Renton, WA
WEIGHT: 190 THROWS: R RESIDES: Black Diamond, WA

SIGNED BY: Trevor Brown

SCHOOL: Seattle University

HOW OBTAINED: Selected by Twins in 34th round of 2015 First-Year Player Draft.

2016: Appeared in games with four Twins affiliates...spent most time with Single-A Cedar Rapids as the clubs catcher...also saw time at first base with the GCL Twins...2015: Began professional caracer with the GCC Twins...transferred to Rookies Elizabethton July 31...PERSONAL. Attended Seattle University from 2012-15...atom 2015 (5-for-206) with 27 runs, 14 doubles, one triple, three home runs, 29 RBI, 38 walks and two stolen bases as a senior in 2015...named First-Team All-WAC as a junior in 2014 after hitting .320 (65-for-203) with 15 doubles, two triples, three home runs and 47 RBI...graduate of Tahoma High School where he was a three year varsity starter for the Bears...helped the team reach the state playoffs at Safeco Field his sophomore year and the preliminary rounds his junior and senior years... amade All-State catcher in 2011 by The Seattle Times and named First-Team All-Division in 2009 and 2011...made the division's second team in 2010...was also given the Underclassman Award, the 2009 Batting Championship and Gold Gloves in 2010 and 2011...hit .485 his sophomore year, and helped the Bears win all but one league game his senior year...was given the All-Academic award his three years on the varsity team...played with the JBA Cubs from 2009 to 2011...was the team captain all three years and helped the team win the Connie Mack State Championships in 2009...played in the Area Code Games, Mariner Cup Fall team, Perfect Game All World team and the Arizona Fall Classic in addition to trying out for BBNW Team USA.

YEAR	TEAM	AVG	G	AB	R	H	2B	3B	HR	RBI	SH	SF	HB	BB	SO	SB	CS	OBP	OPS
2015	GCL Twins	.273	17	55	11	15	1	1	0	3	0	1	2	12	10	0	0	.414	.741
	Elizabethton	.333	15	51	9	17	3	0	2	8	0	0	0	7	8	0	0	.414	.924
2016	Cedar Rapids	.211	21	76	13	16	6	0	0	10	0	1	0	7	24	0	0	.274	.563
0000	GCL Twins	.217	10	23	- 1	5	3	0	0	0	0	0	0	5	9	0	0	.357	.705
1	Ft. Myers	.250	15	32	2	8	2	0	0	3	1	1	0	5	9	0	1	.342	.655
	Rochester	.000	1	3	0	0	0	0	0	0	0	0	0	0	0	0	0	.000	.000
Minor	League Totals	.254	79	240	36	61	-15	- 1	2	24	1	3	2	36	60	0	1	.352	.702

PALACIOS, JERMAINE MANUEL

SHORTSTOP

 HEIGHT: 6-0
 BATS: R
 BORN: 7/19/1996 in Barquisimeto, VZ

 WEIGHT: 167
 THROWS: R
 RESIDES: Barquisimeto, VZ

SIGNED BY: Jose Leon SCHOOL: - -

HOW OBTAINED: Signed as an undrafted free agent, September 6, 2013.

2015: Spent entire season with Single-A Cedar Rapids...on disabled list July 17 to end of season...2015: Began season with the GCL Twins...collected one hit in first five games and went on to collect multiple hits in 13 of his next 15 games...transferred to Rookie Elizabethton July 31...collected multiple hits in four of his first five games and seven of his first 11 games with the E-Twins...had a 15-game hit-streak to begin his time with Elizabethton, July 31-August 11...named shortstop on the Twins organizational All-Star team by MiLB.com...named the third best prospect in the Appalachian League and 19th best prospect in the Twins system following the season by Baseball America...2014: Began professional career with the DSL Twins.

YEAR	TEAM	AVG	G	AB	R	Н	2B	3B	HR	RBI	SH	SF	НВ	BB	SO	SB	CS	OBP	OPS
2014	DSL Twins	.270	49	178	40	48	- 11	6	0	29	2	3	7	35	37	14	3	.404	.803
2015	GCL Twins	.421	26	95	13	40	9	2	1	14	0	1	1	9	11	4	2	.472	1.061
	Elizabethton	.336	31	140	23	47	14	2	2	23	0	2	0	3	20	5	2	.345	.852
2016	Cedar Rapids	.222	71	261	34	58	8	3	1	28	2	4	3	18	39	3	4	.276	.563
Minor	League Totals	.286	177	674	110	193	42	13	4	94	- 4	10	11	65	107	26	11	.354	.759

PARK, BYUNG HO INFIELDER

SEE PAGES 97-98

PAUL, CHRIS DANA INFIELDER

 HEIGHT: 6-2
 BATS: R
 BORN: 10/12/1992 in Irvine, CA

 WEIGHT: 200
 THROWS: R
 RESIDES: Aliso Viejo, CA

SIGNED BY: Elliott Strankman SCHOOL: University of California - Berkeley HOW OBTAINED: Selected by Twins in 6th round of 2015 First-Year Player Draft.

2016: Began season with Single-A Cedar Rapids...transferred to Single-A Ft. Myers April 14 and finished the season with the Miracle...on disabled list two times with Miracle, July 1-13 and August 16 to end of season. 2015: Began season with Rookie Elizabethtom...named Twins minor league Player of the Week August 7 after hitting 357 (10-for-28) with three doubles, two home runs and 12 RBI in six games for the E-Twins...transferred to Single-A Cedar Rapids August 9...placed on disabled list August 21; reinstated September 2...PERSONAL: Attended the University of California-Berkeley...was a First-Team All-Pac-12 selection his senior season for the Bears in 2015 after hitting. 325 (66-for-203) with nine home runs and a team-high 45 RBI...was twice named Pac-12 Player of the Week in 2015...in four seasons with Cal, hit .236 (151-for-563) with 27 doubles, seven triples, 18 home runs and 12 stolen bases in 166 games...attended Laguna Beach High School where he hit .495 as a senior and was the Orange Coast League MVP as a sophomore.

YEAR	TEAM	AVG	G	AB	R	Н	2B	3B	HR	RBI	SH	SF	НВ	BB	SO	SB	CS	OBP	OPS
2015	Elizabethton	.302	21	86	12	26	7	0	3	16	0	0	6	4	15	2	0	.375	.863
	Cedar Rapids	.244	12	45	3	11	3	1	0	5	0	0	2	0	13	0	0	.277	.633
2016	Cedar Rapids	.346	- 7	26	6	9	1	1	0	4	0	0	0	3	6	0	. 0	.414	.876
	Ft. Myers	.219	92	338	33	74	14	3	2	36	2	5	5	22	86	4	0	.273	.569
Minor	League Totals	.242	132	495	54	120	25	5	5	61	2	5	13	29	120	6	0	.299	.642

PAULSEN, BENJAMIN MICHAEL [BEN]

INFIELDER

SEE PAGES 99-100

PEARCE, CALLAN LEE PITCHER

HEIGHT: 6-3 BATS: R BORN: 8/1/1995 in Durban, South Africa
WEIGHT: 211 THROWS: R RESIDES: Durban, South Africa
SIGNED BY: Glenn Godwin SCHOOL: --

HOW OBTAINED: Signed as an undrafted free agent, July 2, 2013.

2016: Posted best professional season to date with the GCL Twins, setting career-highs in wins, ERA, games, saves, innings and strikeouts.

YEAR	TEAM	W-L	ERA	G	GS	CG	SH	SV	IP	H	R	ER	HR	НВ	BB	SO	WP	K/9	BAA
2014	GCL Twins	1-2	6.04	18	0	0	0	0	25.1	26	17	17	2	4	13	23	3	8.2	.268
2015	GCL Twins	0-1	4.67	15	0	0	0	0	17.1	19	9	9	1	3	11	11	3	5.7	.275
2016	GCL Twins	2-2	1.99	18	0	0	0	2	31.2	27	13	7	0	3	12	28	2	8.0	.233
Minor	League Totals	3-5	4.00	51	0	0	0	2	74.1	72	39	33	3	10	36	62	8	7.5	.255

PENA, JUAN ALBERTO
PITCHER
HEIGHT: 6-2
BATS: R
BORN: 9/16/1996 in San Jose de las Matas. DR

 HEIGHT: 6-2
 BATS: R
 BORN: 9/16/1996 in San Jose de las Matas, D

 WEIGHT: 170
 THROWS: R
 RESIDES: Mao, Valverde, DR

SIGNED BY: Fred Guerrero SCHOOL: --HOW OBTAINED: Signed as an undrafted free agent, April 24, 2015.

YEAR TEAM W-I FRA G GS CG SH SV R ER HR HB RR SO WP K/9 BAA DID NOT PLAY - RESTRICTED LIST 2015 0 2016 DSL Twins 0-1 31 35 15 0 0 101 15 42 36 0 9 39 8 28 7.0 349 **Minor League Totals** 31.35 n n n n 10 1 42 36 n 9 39 8 28 7 0 .349 N-1 15 15

PITCHER

PEREZ, ALEXANDER (ALEX) INFIELDER

 HEIGHT: 5-10
 BATS: L
 BORN: 10/24/1992 in Miami, FL

 WEIGHT: 170
 THROWS: R
 RESIDES: Miami, FL

SIGNED BY: Ricky Taylor SCHOOL: Virginia Tech

HOW OBTAINED: Selected by Twins in 23rd round of 2015 First-Year Player Draft.

2016: Began season with Single-A Cedar Rapids...transferred to Single-A Ft. Myers June 10...2015: Began professional career with Rookie Elizabethton...PERSONAL: Attended Virginia Tech from 2012-15 where he was a 2015 Gregg Olson Award semifinalist and John Olerud Two-May Player of the Year Award Watch List...finished his pitching career at Tech going 1-4, 7.47 ERA (15.2 IP, 13 ER) and hitting .260 (216-for-832) with 32 doubles, 14 triples, six home runs and 110 RBI in 224 games... holds a number of school records, including most consecutive starts in career (field with Spencer Harris, 224) and most consecutive starts to begin a career (224 – only Tech player to start every team game in four-year span)...was one of only two Tech student-athletes across all sports to start and play in every team game (min. 200 games) in career – Charisse Mariconda (softball, 249)...as a junior in 2014, passed Tirey McCoy (168) for the most consecutive starts to begin a career at the school...he and McCoy were the only Hokies to start and play every game at Tech through their junior season (since 1980)...had 15 career game-winning RBI and 20 career game-winning runs scored...in 2015 ranked in the NCAA in seven categories – eighth in triples, 15th in triples per game (0.13), 36th in runs per game (1.04), 55th in runs, 43rd in walks per game (0.74), 56th in walks and 171st in on-base percentage...in 2014, was one of four Hokies to start all 53 games – 50 at second, one at shortstop and two on the mound...was a four-year letter winner at Immaculata-LaSalle High School...named the school's athlete of the year as a senior and also garnered Miami Herald pitcher of the year, First-Team All-County and First-Team Miami-Dade recognition...as a senior, batted. 440 with two home runs, 12 doubles, 35 runs scored, 35 RBI in 29 games...on the mound, posted an 8-1 record with a 2.33 ERA and 102 strikeouts...was a Second-Team All-County in 2010.

YEAR	TEAM	AVG	G	AB	R	H	2B	3B	HR	RBI	SH	SF	HB	BB	SO	SB	CS	OBP	OPS
2015	Elizabethton	.239	41	142	21	34	7	1	0	12	0	1	3	17	35	0	1	.331	.634
2016	Cedar Rapids	.262	18	61	8	16	1	1	0	10	1	1	1	14	11	0	0	.403	.714
011	Ft. Myers	.242	69	198	21	48	6	0	0	16	9	0	0	31	41	3	1	.345	.618
Minor	League Totals	.244	128	401	50	98	14	2	0	38	10	2	4	62	87	3	2	.350	.639

PETERSON, BRANDON SCOTT

 HEIGHT: 6-1
 BATS: R
 BORN: 9/23/1991 in Savage, MN

 WEIGHT: 198
 THROWS: R
 RESIDES: Savage, MN

SIGNED BY: J.R. DiMercurio SCHOOL: Wichita State University
HOW OBTAINED: Selected by Twins in 13th round of 2013 First-Year Player Draft.

2016: Split time between Single-A Ft. Myers and Double-A Chattanooga...2015: Began season with Single-A Ft. Myers...made 21 relief appearances posting a 0.85 ERA (31.2 IP, 3 ER)...named Twins minor league Player of the Week June 5 after tossing 3.2 scoreless and hitless innings with one walk and seven strikeouts in two appearances...named the Twins minor league Player of the Month for June after going 1-0, 0.00 ERA (11.2 IP) with one save in seven relief appearances...named a Florida State League Midseason All-Start...did not allow a run in his final 11 appearances with the Miracle...transferred to Duble-A Chattanooga June 12...placed on the disabled list July 31 with a right ankle impingement; reinstated August 8...2014: Began the season with Single-A Cedar Rapids and made nine relief appearances, allowing just one earned run in 12.2 linnings...transferred to Single-A Ft. Myers May 5 and spent the rest of the year with the Miracle...allowed just seven earned runs in relief for the Miracle, the other two coming in his only career start....2013: Spent first professional season with Rookie Elizabethton...led Appalachian League with a 13.17 strikeouts-per-9.0 innings pitched and was fourth with a 10.21 baserunners-per-9.0 inning ratio...PERSONAL: Transferred to Wichita State and played his junior season for the Shockers...played for Des Moines Area Community College as a sophomore and went 6-4, 4.94 ERA with three saves...pitched 51.0 innings with 22 walks and 55 strikeouts...sa a freshman at Des Moines CC went 6-1, 3.50 ERA with six saves...pitched 36.0 innings with 13 walks and 49 strikeouts...finished as the ICCAC champions and made appearance in the World Series...attended Burnsville High School...earned all-state honors and was named to the State All-Tournament team...member of second place team at state tournament during senior season.

YEAR	TEAM	W-L	ERA	G	GS	CG	SH	SV	IP	H	R	ER	HR	HB	BB	SO	WP	K/9	BAA
2013	Elizabethton	0-2	2.96	19	0	0	0	5	27.1	22	9	9	3	0	9	40	2	13.2	.224
2014	Cedar Rapids	1-0	0.71	9	0	0	0	3	12.2	9	1	1	0	0	2	19	1	13.5	.196
	Ft. Myers	1-1	1.80	31	1	0	0	1	45.0	28	10	9	0	0	17	65	5	13.0	.177
2015	Ft. Myers	1-0	0.85	21	0	0	0	3	31.2	14	3	3	0	0	15	44	3	12.5	.135
	Chattanooga	2-1	3.38	20	0	0	0	2	29.1	30	13	11	1	1	13	33	3	10.1	.261
2016	Ft. Myers	3-0	2.65	22	0	0	0	4	34.0	20	- 11	10	1	1	14	44	7	11.6	.171
	Chattanooga	1-2	4.15	16	0	0	0	0	26.0	20	12	12	1	1	15	31	3	10.7	.211
Minor	League Totals	9-6	2.40	138	- 1	0	0	18	206.0	143	59	55	6	3	85	276	24	12.1	.195

PINO, YOHAN JOSE PITCHER

2016: Spent entire season in the Korea Baseball Organization with KT Wiz...made 12 appearances, eight starts, going 2-3, 7.15 ERA...signed by Twins as minor league

HEIGHT: 6-2 BATS: R BORN: 12/26/1983
WEIGHT: 190 THROWS: R RESIDES: Aragua, VZ
ORIGINALLY SIGNED BY: Twins as an undrafted free agent, May 12, 2004. SCHOOL: --

HOW OBTAINED: Signed as minor league free agent, January 13, 2017.

free agent following the season...2015. Signed as a free agent with Kansas City prior to the season...optioned March 23 and begin season with Triple-A Omaha...spiti season between Omaha starting rotation and Kansas City's bullpen, being recalled and optioned four times before being placed on the disabled list with Omaha July 27...designated for assignment September 7 and outrighted to Omaha September 10..elected free agency following season...2014. Was an invite to Twins spring training, reassigned to minor league camp March 9 and began season at Triple-A Rochester...split April and May between Rochester's bullpen and rotation...threw 11th career complete game April 17 vs. Pawtucket, tossing 7.0 shutout innings with one hit allowed...threw career complete game shutout May 3 vs. Louisville, allowing three hits and no walks...went 9-1, 1.92 ERA (61.0 IP, 13 ER) with opponents hitting. 187 in first 14 games (7 starts) and had contract selected by Minnesota June 19 as the Twins moved Samuel Deduno to the bullpen...made major league debut in a start June 19 vs. Chicago-AL, allowing two runs on five hits in 7.0 innings pitched with seven strikeouts...according to Elias, at 30 years 175 days old, became the oldest pitcher in Twins franchise to make his MLB debut as a starting pitcher since bull Thesenga for the Senators at Yankee Stadium September 1, 1944; Jug was 30 years, 127 days old...optioned to Triple-A Rochester June 26 (Taxi Squad) and recalled the next day...earned first major league win July 10 at Seattle, allowing one run on seven hits in 5.0 innings pitched with two walks and four strikeouts...optioned back to Triple-A Rochester immediately following the start...made one start for the Red Wings and was reclaided July 22...made five starts for the Twins July 22.-August 12, posting a 6.28 ERA (28.2 IP, 20 ER) and was optioned back to Rochester as the Twins activated Ricky Molasco from the DL...recalled as "76th man" August 23 for double header with Detroit and made start in Game 1, earning the win, allowing

allowed and no walks in 11.0 innings pitched...promoted to Triple-A Louisville April 18...recorded season-high 10 strikeouts (6.2 IP) July 3 vs. Indianapolis...went 2-0, 1.24 ERA (36.1 IP, 5 ER) with 31 strikeouts in six July games (5 starts), including a two-hit complete game shutout July 25 at Syracuse...went 1-2, 2.60 ERA (27.2 IP,

8 ER) with six saves in 15 relief appearances for the Bats and 4-5, 3.46 ERA (93.2 IP, 36 ER) with one complete games as a starter...held right-handed hitters to a .214 (60-for-281) average at Louisville and lefties to a .300 (54-for-180) average...signed as a minor league free agent with Minnesota December 12...2012: Spent majority of season with Double-A New Hampshire (Toronto) but had three different stints with Triple-A Las Vegas, where he allowed 23 runs in 9.1 innings pitched over three starts...pitched two complete games — July 8 vs. New Britain (7.0 IP) and July 27 at Altoona (6.0 IP)...went 5-1, 1.89 ERA (38.0 IP, 8 ER) in six August starts for New Hampshire...recorded season-high 10 strikeouts (7.0 IP) August 29 vs. Portland...played for Tigres de Aragua in the Venezuelan Winter League, going 4-5, 4.54 ERA (41.2 IP, 21 ER) with six walks and 35 strikeouts in 27 games...declared minor league free agency following the season...2011: Started season with Double-A Akron (Cleveland) and pitched in three games before being acquired by Toronto via trade in exchange for cash considerations; reported to Double-A New Hampshire.. pitched complete game August 19 at New Britain, allowing three runs (2 earned) on seven hits and was dealt the loss...set season-high and tied career-high with 10 strikeouts in next start August 25 vs. Harrisburg...posted a 3.15 ERA (34.1 IP, 12 ER) with just four walks and 38 strikeouts in seven August games (5 starts)...2010: Spent entire season with Triple-A Columbus (Cleveland)...went 4-0, 3.60 ERA (30.0 IP, 12 ER) in first five starts April 11-May 2 and went 6-9, 6.18 ERA (118.0 IP, 81 ER) in final 21 games from May 8 on...placed on 7-day disabled list July 20 with right elbow inflammation; reinstated July 30...pitched 6.0-inning complete game August 10 at Syracuse, but was dealt the loss...recorded season-high and tied career-high with 10 strikeouts (6.0 IP) August 25 at Toledo...allowed a career-high 25 home runs, 14 by right-handers and 11 by left-handers...pitched for Aragua in Venezuelan Winter League, going 1-0, 2.61 ERA (10.1 IP, 3 ER) in six games...2009: Began the season at Double-A New Britain (Minnesota)...went 5-1 with a 3.19 ERA in 32 games (4 starts) before being promoted to Triple-A Rochester July 20...made eight starts for the Red Wings, going 2-2, 2,82 ERA (51.0 IP, 16 ER)...was Player to Be Named Later in a trade to Cleveland in exchange for right-handed pitcher Carl Pavano which originally took place August 7; was officially traded to Cleveland August 28...combined to go 7-3, 3.03 ERA (113.0 IP, 38 ER) in 40 games (12 starts) between both levels of Minnesota organization at time of trade...the 3.03 ERA was the sixth lowest in the Twins system at the time of the trade...made two starts for Triple-A Columbus...combined to go 9-3, 2.83 ERA (127.0 IP, 40 ER) with opponents hitting .232 (110-for-475), 29 walks and 122 strikeouts in 42 games (14 starts) overall on the season...pitched 14 games for Aragua in the VWL, going, 3-3, 3.65 ERA (56.2 IP, 23 ER)...2008: Spent entire season at Double-A New Britain...posted a 1.80 ERA (25.0 IP, 5 ER) in six April games (4 starts)...placed on 7-day disabled list May 16-June 10 with a right shoulder strain...posted a 2.60 ERA (17.1 IP, 5 ER) in eight relief appearances and 4.91 ERA (91.2 IP, 50 ER) in 18 starts...2007: Started season with Single-A Ft. Myers...named Florida State League Pitcher of the Week June 18-24, going 1-0, 0.00 ERA (15.0 IP) with 13 strikeouts...named Twins minor league Player of the Week July 6-12, after pitching a 7.0 inning no-hitter with seven strikeouts, earning the victory...promoted to New Britain July 20, where he finished the season... 2006: Spent second professional season with Single-A Beloit...named Midwest League All-Star...named Twins minor league Player of the Week July 28-August 4, going 2-0, 1.64 ERA (11.0 IP, 2 ER) with nine strikeouts...finished second in the minor league in wins (14) and second in Twins organization...named postseason Low-A All-Star by Baseball America...2005: Spent first professional season with Rookie Elizabethton...named Appalachian League Pitcher of the Week August 22-29...led Appalachian League in wins (9) and was third in innings pitched (67.2)... PERSONAL: Originally signed by Minnesota as an undrafted free agent May 12, 2004 from Venezuela...2002 graduate of U.E. Ramon Bastidas.

YEAR	TEAM	W-L	ERA	G	GS	CG	SH	SV	IP.	Н	R	ER	HR	HB	BB	SO	WP	K/9	BAA
2004	DSL Twins	10-1	0.53	13	12	3	3	0	85.2	49	121	5	0	8	5	81	5	8.5	.161
2005	Elizabethton	9-2	3.72	12	12	1	0	0	67.2	68	31	28	3	2	13	64	3	8.5	.255
2006	Beloit	14-2	1.91	42	7	0	0	3	94.0	69	25	20	4	1	20	99	1	9.5	.198
2007	Ft. Myers	4-3	1.73	19	9	1	1	0	67.2	47	14	13	2	3	17	64	2	8.5	.192
	New Britain	2-4	5.13	9	8	0	0	0	47.1	57	28	27	6	2	9	40	0	7.6	.302
2008	New Britain	7-7	4.54	26	18	0	0	0	109.0	115	58	55	16	9	37	76	3	6.3	.274
2009	New Britain	5-1	3.19	32	4	0	0	0	62.0	61	24	22	4	5	16	64	2	9.3	.257
	Rochester	2-2	2.82	8	8	0	0	0	51.0	37	18	16	5	1	11	44	0	7.8	.199
	Columbus	2-0	1.29	2	2	0	0	0	14.0	12	2	2	0	0	2	14	1	9.0	.231
2010	Columbus	10-9	5.75	26	26	1	0	0	145.2	175	101	93	25	9	47	114	3	7.0	.294
2011	Akron	0-0	0.00	2	0	0	0	0	1.1	2	0	0	0	0	0	2	0	13.5	.400
	New Hampshire	4-8	4.14	36	10	1	0	0	95.2	90	47	44	15	3	14	104	3	9.8	.245
	Las Vegas	0-0	10.80	1	0	0	0	0	1.2	2	2	2	0	0	2	0	0	0.0	.286
2012	New Hampshire	10-8	3.56	25	22	2	0	0	134.0	122	58	53	17	7	29	111	4	7.5	.238
	Las Vegas	0-2	22.18	3	3	0	0	0	9.1	29	23	23	1	0	3	8	0	7.7	.518
2013	Pensacola	0-0	0.00	4	1	0	0	0	11.0	3	0	0	0	0	0	11	0	9.0	.086
	Louisville	5-7	3.26	31	16	1	1	6	121.1	114	52	44	7	1	30	107	2	7.9	.247
2014	Rochester	10-2	2.47	16	9	2	2	0	73.0	47	21	20	9	3	24	72	3	8.9	.180
	MINNESOTA	2-5	5.07	11	11	0	0	0	60.1	66	37	34	8	1	14	50	2	7.5	.278
2015	Omaha	6-3	4.69	16	14	1	0	0	78.2	83	41	41	12	1	20	69	1	7.9	.267
	KANSAS CITY	0-2	3.26	7	1	0	0	0	19.1	23	8	7	2	0	3	13	0	6.1	.291
2016	KT	2-3	7.15	12	8	0	0	0	39.0	62	36	31	4	4	15	23	3	5.3	
Minor	League Totals	90-60	3.82	310	169	10	4	9	1184.1	1133	545	503	126	47	294	1063	28	8.1	.249
Korea	n Totals	29-22	7.15	12	8	0	0	0	39.0	62	36	31	4	4	15	23	3	5.3	
Major	League Totals	2-7	4.63	18	12	0	0	0	79.2	89	45	41	10	1	17	63	2	7.1	.282

POPPEN, SEAN RUSSELL PITCHER

HEIGHT: 6-3 BATS: R BORN: 3/5/1994 in Virginia Beach, VA
WEIGHT: 205 THROWS: R
SCHOOL: Harvard University

HOW OBTAINED: Selected by Twins in 19th round of 2016 First-Year Player Draft.

PERSONAL: Graduate of Harvard University...played four seasons with the Crimson, posting a 4.39 ERA (211.1 IP, 103 ER) with 74 walks and 175 strikeouts in 39 appearances, 35 starts...graduate of Cape Henry Collegiate High School...four-year letterwinner at outfield and pitcher...two-time All-Tidewater Conference of Independent Schools selection...two-time all-state including a first team honor as a senior...member of two state championship teams...threw a no-hitter in the title game as a senior and member of Division I title as a senior...member of National Honor Society and National Spanish Honor Society...valedictorian of senior class...

National AP Scholar. President of drama club.

YEAR	TEAM	W-L	ERA	G	GS	CG	SH	SV	IP.	H	R	ER	HR	HB	BB	SO	WP	K/9	BAA
2016	Elizabethton	2-3	2.97	8	8	0	0	0	36.1	34	18	12	2	6	18	38	4	9.4	.250
	Cedar Rapids	1-1	2.12	4	3	0	0	0	17.0	11	4	4	1	0	6	19	2	10.1	.180
Minor	League Totals	3-4	2.70	12	11	0	0	0	53.1	45	22	16	3	6	24	57	6	9.6	.228

DUEZADA. JOHAN RAMON PITCHER HEIGHT: 6-9 BATS: R BORN: 8/25/1994 in Santo Domingo, DR WEIGHT: 217 THROWS: R RESIDES: Santo Domingo Este, DR SIGNED BY: Fred Guerrero SCHOOL-HOW OBTAINED: Signed as an undrafted free agent, September 10, 2012. W-L **ERA** ER HR HB BB SO WP K/9 BAA SH 2013 **DSL Twins** 0-1 10.29 5 0 0 0 14.0 14 21 16 0 2 28 12 14 7.7 .264 0 0 0 2014 DSI Twins 1-0 3 99 18 291 13 0 0 46 38 15 11.7 .135 2015 GCI Twins 2-1 3.38 19 0 0 0 7 21.1 14 9 8 0 12 23 13 9.7 189 2-1 5.04 19 0 24 21 17 21 29 15 8.6 214 2016 3 30 1 Elizabethton 1 **Minor League Totals** 5-3 5.12 67 5 0 0 10 95.0 65 68 54 2 107 102 57 9.7 .194 6

RAMIREZ, WILLIAMS LEONEL

PITCHER

HEIGHT: 6-1 BATS: R THROWS. R WEIGHT, 213 SCHOOL: - -SIGNED BY: Fred Guerrero

BORN: 8/8/1992 in San Juan de la Maguana, DR RESIDES: Esperanza, Valverde, DR

HOW OBTAINED: Signed as an undrafted free agent, December 19, 2012.

2016: Spent entire season with Single-A Cedar Rapids, his first season as a reliever...converted 4-of-6 save opportunities...2015: Spent entire season with the GCL Twins...made one relief appearance to start the season and then transferred to the starting rotation for the remainder of the season...allowed one earned run in his first five starts (24.1 IP)...led the GCL and the Twins organization with a 1.05 ERA, led the GCL with a 0.88 WHIP, .145 opponent average, 9.85 strikeouts-per-9.0 IP and 9.12 baserunners-per 9.0 IP, and was third in strikeouts (58)...2014: Spent entire season with the DSL Twins...led the team in starts and had the lowest ERA among DSL Twins...held opponents to a .176 batting average, third lowest among DSL pitchers.

YEAR	TEAM	W-L	ERA	G	GS	CG	SH	SV	IP	Н	R	ER	HR	НВ	BB	SO	WP	K/9	BAA
2013	DSL Twins	3-1	2.45	17	2	0	0	0	33.0	13	11	9	0	2	25	35	5	9.5	.123
2014	DSL Twins	4-1	1.81	16	15	0	0	0	74.2	46	31	15	1	3	33	81	12	9.8	.176
2015	GCL Twins	4-3	1.05	- 11	10	0	0	0	51.1	25	10	6	1	6	20	58	4	10.2	.145
2016	Cedar Rapids	3-1	2.62	29	0	0	0	4	55.0	24	16	16	1	4	34	66	5	10.8	.134
Minor	League Totals	14-6	1.93	73	27	0	0	4	214.0	108	68	46	3	15	112	240	26	10.1	.150

REED, JACOB HUBERT [JAKE]

PITCHER

SEE PAGE 109

REGINATTO. LEONARDO AFONSO

INFIELDER

SEE PAGE 110

REYES, FELIX MANUEL

OUTFIELDER

HEIGHT: 6-0 BATS: L WEIGHT: 170 THROWS: L SIGNED BY: Fred Guerrero SCHOOL: - BORN: 3/1/1999 in Santo Domingo Centro, DR RESIDES: Santo Domingo Norte, DR

> HR RR SO SB CS OBP OPS

HOW OBTAINED: Signed as an undrafted free agent, July 2, 2016.

SF

RBI SH

RESIDES: Maracaibo, VZ

YFAR TFAM AVG G AB R 2017 will be his first season in professional baseball.

RIVAS. ELVIS JOSE PITCHER HEIGHT: 5-11 BATS: R BORN: 2/16/1996 in Maracaibo, VZ

2B 3B

WEIGHT: 200 THROWS: R SIGNED BY: Jose Leon SCHOOL-

HOW OBTAINED: Signed as an undrafted free agent, November 25, 2015

IP R ER HR HB nz WP K/9 BAA YEAR TEAM W-L **ERA** G GS CG SH SV H RR 27.2 2016 DSL Twins 3.90 19 0 0 0 18 12 12 6 25 14 7.2 .188 **Minor League Totals** 3.90 19 n n 0 27.2 18 12 12 25 22 7.2 188

ROBINSON, ALEXANDER PETER [ALEX]

PITCHER

BORN: 8/11/1994 in Queens, NY HEIGHT: 6-3 RATS. I WEIGHT: 217 THROWS: L **RESIDES:** Hewlett, NY SIGNED BY: John Wilson

SCHOOL: University of Maryland HOW OBTAINED: Selected by Twins in 5th round of 2015 First-Year Player Draft.

2015: Began professional career making 10 appearances out of the bullpen for Rookie Elizabethton...PERSONAL: Attended the University of Maryland and was rated as the 74th best prospect by Baseball America entering the 2015 First-Year Player Draft...also rated as the 124th best prospect by MLB.com...made 25 appearances, all in relief, for the Terrapins as a junior in 2015 posting a record of 1-1 with a 1.63 ERA (27.2 IP, 5 ER), 20 walks and 32 strikeouts while collecting three saves...did not allow an earned run through 17.1 innings pitched to begin the season...attended Holy Trinity High School in Hewlett, NY where he was named the ESPN New York Player of the Year and was ranked the third overall prospect in New York by Perfect Game...helped lead his school to the 2012 league championship and won league MVP honors in the process...was a three-time selection as pitcher of the year and All-League...threw four no hitters in his high school career, including a 19-strikeout performance.

YEAR	TEAM	W-L	ERA	G	GS	CG	SH	SV	IP	Н	R	ER	HR	НВ	BB	SO	WP	K/9	BAA
2015	Elizabethton	0-3	9.00	10	0	0	0	0	12.0	10	13	12	0	4	16	15	4	11.3	.238
2016	Elizabethton	0-1	3.00	15	2	0	0	0	33.0	19	15	11	2	7	34	52	3	14.2	.162
Minor	League Totals	0-4	4.60	25	2	0	0	0	45.0	29	28	23	2	11	50	67	7	13.4	.182

SEE PAGES 111-112

RODRIGUEZ, IVAN DERECK [DERECK]

PITCHER

 HEIGHT:
 6-1
 BATS:
 R
 BORN:
 6/5/1992 in Arlington, TX

 WEIGHT:
 192
 THROWS:
 R
 RESIDES:
 Plantation, FL

SIGNED BY: Hector Otero SCHOOL: Monsignor Edward Pace (FL) High School

HOW OBTAINED: Selected by Twins in 6th round of 2011 First-Year Player Draft.

2016: Began season with Single-A Cedar Rapids...transferred to Single-A Ft. Myers August 7 and finished season making five starts for Miracle...2015: Spent second full season as a pitcher and made the transition from reliever to starter...made three stops on the season between Rookie Elizabethton, Single-A Cedar Rapids and Single-A Ft. Myers...began the season with Ft. Myers and made one appearance before moving to extended spring training...reported to Cedar Rapids June 2 and made two starts for the Kernels...transferred to Elizabethton June 17 and made 12 starts for the E-Twins...took an on-hitter into the seventh inning June 29 and finished with 7.0 shutout innings, allowing one hit and one walk while striking out seven...was named the Appalachian League Pitcher of the Week following that outing...named the starting pitcher on the Appalachian League All-Star team and the AL Pitcher of the Year...led the Appy League in innings pitched (66.1), was fourth in strikeouts (61) and WHIP (1.13), and sixth in ERA (2.85)...2014: In first full season as a pitcher made 17 appearances, logging five saves and allowing just three earned runs in 25.2 innings for Rookie Elizabethton...2013: Made the transition from outfielder to pitcher following the season...PERSONAL: Son of former major league catcher and Hall of Famer Ivan Rodriguez.

YEAR	TEAM	W-L	ERA	G	GS	CG	SH	SV	IP	H	R	ER	HR	HB	BB	SO	WP	K/9	BAA
2014	Elizabethton	2-2	1.05	17	0	0	0	5	25.2	19	6	3	0	3	8	19	1	6.7	.211
2015	Ft. Myers	0-0	0.00	1	0	0	0	0	2.0	1	0	0	0	0	2	2	1	9.0	.143
	Cedar Rapids	0-1	9.00	2	2	0	0	0	7.0	9	7	7	1	0	6	3	3	3.9	.300
	Elizabethton	6-3	2.85	12	12	0	0	0	66.1	64	28	21	5	3	-11	61	9	8.3	.250
2016	Cedar Rapids	4-11	5.08	18	18	0	0	- 0	101.0	98	64	57	7	7	38	93	11	8.3	.254
	Ft. Myers	1-2	2.56	5	5	0	0	0	31.2	29	12	9	4	1	2	18	2	5.1	.248
Minor	League Totals	13-19	3.74	55	37	0	0	5	233.2	220	117	97	17	14	67	196	27	7.5	.248
YEAR	TEAM	AVG	G	AB	R	Н	2B	3 E	HR	RBI	SH	SF	НВ	BB	SO	SB	CS	OBP	OPS
2011	GCL Twins	.156	29	90	4	14	4	C	0	5	-1	0	2	5	35	2	0	.216	.416
2012	GCL Twins	.263	30	99	13	26	8	C	3	12	0	0	2	11	31	6	2	.348	.782
2013	Elizabethton	.222	41	153	23	34	11	C	3	19	1	1	2	8	46	7	1	.268	.621
Minor	League Totals	.216	100	342	40	74	23	0	6	36	2	1	6	24	112	15	3	.279	.615

RODRIGUEZ, JONATHAN INFIELDER

 HEIGHT: 6-2
 BATS: R
 BORN: 8/21/1989 in San Juan, PR

 WEIGHT: 205
 THROWS: R
 RESIDES: San Juan, PR

ORIGINALLY DRAFTED BY: St. Louis in 17th round of 2009 First-Year Player Draft. SCHOOL: State College of Florida, Manatee-Sarasota

HOW OBTAINED: Signed as minor league free agent January 5, 2017.

2016: Solit season between Memphis and Springfield...declared free agency following the season...signed by Twins as minor league free agent January 5, 2017...2015: Played in 124 games in his second full season in Springfield, starting 112 at first base and four at third base...reached base safely via hit or walk in 97 of 124 games...ranked among Cardinals minor league leaders in runs scored (65, 6th), hits (125, 4th), doubles (24, T6th), home runs (13, T6th), runs batted in (65, 6th) and walks (56, 5th)...ranked tied eighth in the Texas League in walks (56) and RBI (65) and tied 10th in runs scored (65)...ran off a 12-game hitting streak from July 19 to August 1, batting .346 (18-46) during the streak...reached base safely in 20 consecutive road games from June 25 to August 1...posted 33 multi-hit games including eight three-hit games and a season high four hits at Frisco...batted .333 (39-for-117) against left-handed pitchers with four home runs and 19 RBI... played in five games (.300, 4 RBI) for Carolina in the Puerto Rican Winter League...2014: Named Cardinals Minor League Player of the Month for April batting .346 (27-for-78) with nine doubles, four home runs and 15 RBI...named to the Texas League All-Star Game North squad, entered as a defensive replacement at first base and was 0-for-1 in the game...Texas League Player of the Week April 27, batting .519 (14-for-27) with a home run, five doubles, six RBI and three three-hit games... led all Cardinals minor leaguers with 56 walks...hit two home runs June 26...posted an RBI in five consecutive games (August 5-9)...drew a walk in 49-of-114 games and multiple walks in six games... 2013: Honored as Cardinals Minor League Player of the Month for July, batting .382 with six home runs and 28 RBI, tallying an RBI in 17-of-25 games that month...named Florida State League Player of the Week August 5, batting .433 (13-for-30) with four home runs, 10 RBI and 10 runs scored.. selected to the Florida State League All-Star Game South squad and was 1-for-3 with a two-run home run, a walk and two runs scored as the starting designated hitter...ranked among FSL leaders in batting (.284, 9th), home runs (18, 5th), hits (129, T3rd), doubles (34, T2nd), slugging (.481, 2nd), extra-base hits (53, T3rd), runs (71, T3rd), total bases (219, T2nd), walks (60, 4th) and home runs to at-bat ratio (1 HR/25,28 AB), hit a home run in three consecutive games August 5-7...hit first professional grand slam vs. Tampa July 21 as part of a multi-HR game...led all Cardinals minor leaguers in doubles (34) and ranked second with a career-high 21 stolen bases... 2012: Missed half the season while playing for Palm Beach in the Florida State League due to a left wrist injury... played in 64 games...hit two home runs at Dunedin June 16)...2011: Ranked fourth in the Midwest League with 20 HR, third with 77 walks and fifth in on-base percentage (.389)...smacked two home runs vs. Clinton August 31 as part of a 4-for-5 game with four runs scored...enjoyed a prolific MWL playoff with a .385 BA, two home runs and a postseason high 11 RBI...had a five RBI game at Clinton on August 17 and again in the opening game of the MWL playoffs...2010: Tied for third in home runs (12) in the New York Penn League...ranked fifth among Cardinals minor leaguers in slugging percentage (.500)...led NY-Penn League in grounded into double plays (11)...posted first career multi-HR game at Jamestown hitting a pair of solo home runs... 2009: Led all Cardinals minor leaguers in on-base percentage (.421), ranked fifth in batting average (.309) and third in on-base + slugging (.858).

YEAR	TEAM	AVG	G	AB	R	Н	2B	3B	HR	RBI	SH	SF	HB	BB	SO	SB	CS	OBP	OPS
2009	GCL Cardinals	.351	30	97	12	34	8	1	0	15	0	0	2	18	14	3	0	.462	.916
	Johnson City	.250	24	68	9	17	5	0	2	7	0	0	1	11	18	1	1	.363	.775
2010	Batavia	.258	69	244	46	63	13	5	12	40	1	4	3	28	56	3	2	.337	.837
2011	Quad Cities	.251	118	394	67	99	27	0	20	70	0	3	14	77	109	4	5	.389	.861
2012	Palm Beach	.252	64	222	24	56	16	0	6	28	0	1	3	22	68	2	2	.327	.732
2013	Palm Beach	.284	126	455	71	129	34	1	18	72	0	2	6	60	101	21	4	.373	.854
2014	Springfield	.266	114	406	45	108	19	2	11	51	0	3	4	56	96	8	2	.358	.762
2015	Springfield	.275	124	454	65	125	24	0	13	65	0	2	1	56	100	9	4	.355	.769
2016	Memphis	.259	39	135	18	35	6	0	7	24	0	0	0	10	46	3	1	.310	.769
	Springfield	.255	81	302	43	77	14	1	8	36	0	2	3	40	86	1	4	.346	.733
Minor	League Totals	.268	789	2777	400	743	166	10	97	408	1	17	37	378	694	55	25	.361	.800

HEIGHT: 6-0 BATS: R BORN: 7/2/1986 in Cartegena, COL
WEIGHT: 195 THROWS: R RESIDES: Cartegena, COL

ORIGINALLY SIGNED BY: New York-AL as an undrafted free agent, December 1, 2003. SCHOOL: -

HOW OBTAINED: Signed as minor league free agent, December 20, 2016

2016: Began season with Single-A Ft. Myers...transferred to Triple-A Rochester July 25...resigned by the Twins December 20...2015: Spent entire season with Triple-A Rochester and was Red Wings primary first baseman...hit safely in a season-long 12 straight games April 15-27, hitting .429 (18-for-42) with seven extra-base hits and eight RBI during the stretch...hit grand slam July 10 at Syracuse, his first since 2010 with Greenville...named International League Player of the Week August 2, hitting .385 (10-for-26) with four doubles, one triple, two home runs, five RBI, six runs scored, one stolen base and four multi-hit games for the Red Wings...named International League Postseason All-Star...played 94 games (93 starts) at first base and 33 games (31 starts) in the outfield for Rochester...hit .309 (42-for-136) against left-handed pitching and .235 (86-for-366) against right-handed pitching...led the Red Wings in doubles (34), triples (7), extra-base hits (57), RBI (80), walks (39), runs scored (81), games (132) and total bases (224), and was second in home runs (16), hits (128) and stolen bases (13)...ILed the International League in runs scored, second in doubles, fourth in RBI, tied for fifth in triples, sixth in total bases, games and slugging percentage (.446)...named designated hitter/ utility player on Mil.B.com Twins organizational All-Star team...2014: Began the season with Double-A New Britain...named the Twins minor league Player of the Week May 16, hitting .462 (12-for-26) with three home runs and six RBI in six games for the Rock Cats...named Eastern League Player of the Week June 30-July 6... named the Twins minor league Player of the Month for June, hitting .311 (32-for-103) with eight doubles, six home runs and 18 RBI in 27 games...named Mid- and Postseason Eastern League All-Star...named to the MiLB.com Organizational All-Star team...finished second in Twins organization in doubles (37), trailing only Trevor Plouffe (40); ranked fourth in runs (83), fifth in home runs (22), sixth in hits (137) and 11th in RBI (70)...finished second in the Eastern League in extra-base hits (132), tied for second in runs (81), and fifth in slugging (510)...2013: Signed with the Twins as a minor league free agent December 7, 2012...spent entire season with Double-A New Britain as the every day first baseman and led the Rock Cats in runs scored (70), doubles (33) and strikeouts (108)...led the Eastern League in extra-base hits (58), was third in doubles, fourth in home runs per at-bat (1 HR/19.76 AB), and fifth in slugging percentage (.482)...2012: Spent entire season in the Red Sox organization, splitting time between Double-A Portland and Triple-A Pawtucket...placed on the disabled list on two different occasions, both times due to a hand fracture...promoted to Pawtucket August 1 after playing 90 games for Portland...2011: Split season between Single-A Salem and Double-A Pawtucket (Boston)...named to the Carolina League Mid- and Postseason All-Star teams...led Sox minor leaguers in doubles (39)...2010: Played for Single-A Greenville in first season in the Red Sox system...named South Atlantic League Player of the Week three-times...ranked second in SAL in OPS (.905) and third in slugging percentage (.518)...led Sox minor leaguers in slugging and was second in OPS...2009: Named the Independent Golden League's Rookie of the Year...after the season, ranked by Baseball America as the top Independent League prospect...hit .303 (54-for-178) with six homers and 34 RBI in 52 games with Monteria in the Colombian Winter League...2008: Did not play in a game and was released by the Yankees May 15...named MVP of Columbia Winter League...2007: Played with both Dominican Summer League Yankees teams, combining to hit .349 (45-for-129) with eight doubles, seven triples, three home runs and 26 RBI in 34 games...2006: Suffered an injury in his only game for the GCL Yankees April 5 and missed the duration of the season...PERSONAL: Reynaldo A. Rodriguez...originally signed by the Yankees in 2003 as a 17-year-old from Cartegena, Bolivar, Columbia...Minnesota marks his third organization (New York, 2006-07 and Boston, 2010-12); signed with Minnesota in December of 2012...also played 74 games of Independent Baseball with Yuma in 2009 of the Golden Baseball League in San Ramon, CA...Originally signed by New York-AL as undrafted free agent, December 1, 2003.

YEAR	TEAM	AVG	G	AB	R	Н	2B	3B	HR	RBI	SH	SF	HB	BB	SO	SB	CS	OBP	OPS
2006	GCL Yankees	.200	1	5	1	1	0	0	0	0	0	0	0	1	1	0	0	.333	.533
2007	DSL Yankees2	.313	8	32	4	10	2	0	0	2	0	0	0	3	3	6	3	.371	.746
	DSL Yankees1	.361	26	97	20	35	6	7	3	24	1	1	1	8	6	3	2	.411	1.071
2010	Greenville	.281	85	278	44	78	20	2	14	59	1	4	12	39	57	12	4	.387	.905
2011	Salem	.317	56	202	44	64	24	1	9	43	0	5	3	27	43	7	2	.397	.976
	GCL Red Sox	.000	1	2	0	0	0	0	0	0	0	0	0	0	1	0	0	.000	.000
	Lowell	.333	4	15	4	5	0	0	1	2	0	0	0	3	5	1	0	.444	.977
	Portland	.253	49	186	25	47	15	1	8	32	0	0	4	9	48	6	0	.302	.775
2012	Portland	.257	90	327	45	84	27	3	16	49	0	2	4	35	81	6	3	.334	.839
	Pawtucket	.186	12	43	8	8	3	0	0	4	0	1	1	4	12	1	0	.265	.521
2013	New Britain	.231	121	415	70	96	33	4	21	57	0	7	3	44	108	5	4	.305	.787
2014	Rochester	.156	10	32	2	5	1	0	1	4	0	0	0	3	8	0	0	.229	.510
	New Britain	.286	126	461	81	132	36	2	21	66	0	10	7	39	77	6	4	.344	.854
2015	Rochester	.255	132	502	81	128	34	7	16	80	0	8	2	39	82	13	5	.307	.753
2016	Ft. Myers	.308	4	13	2	4	0	0	2	2	0	0	0	3	4	0	0	.438	1.207
1011	Rochester	.220	50	173	21	38	7	0	4	12	0	0	0	21	45	3	0	.304	.633
Minor	League Totals	.264	775	2783	452	735	208	27	116	436	2	38	37	278	581	69	27	.335	.818

ROHLFING. DANIEL WAYNE [DANNY]

CATCHER

SEE PAGES 115-116

RORTVEDT, BENJAMIN THOMAS (BEN)

CATCHER

HEIGHT: 5-10 BATS: L BORN: 9/25/1997 in Madison, WI
WEIGHT: 190 THROWS: R RESIDES: New Glarus, WI

SIGNED BY: Mark Wilson SCHOOL: Verona Area (WI) High School

HOW OBTAINED: Selected by Twins in 2nd round (56th overall) of 2016 First-Year Player Draft.

2106: Began professional career with GCL Twins...transferred to Rookie Elizabethton July 28...PERSONAL: Was ranked as the best offensive high school catcher and 52nd overall prospect in the draft by MIB.com, the 55th overall prospect in the draft by Baseball America and the second best catcher in the draft by Perfect Game... as a senior at Verona Area (Wi) High School, hit. 406 with five doubles and three triples and 10 RBI. ..as a junior in 2015, he batted .437 with 10 doubles, two triples, five home runs and 29 runs batted in with a .770 slugging percentage...earned Wisconsin Baseball Coaches Association All-State First-Team as a junior...also played football for Verona as a running back, linebacker, kicker and punter.

YEAR	TEAM	AVG	G	AB	R	H	2B	3B	HR	RBI	SH	SF	HB	BB	SO	SB	CS	OBP	OPS
2016	GCL Twins	.203	20	59	3	12	3	0	0	3	1	0	1	5	8	0	0	.277	.531
HIT	Elizabethton	.250	13	40	2	10	0	0	0	7	1	0	1	5	2	0	0	.348	.598
Minor	League Totals	.222	33	99	5	22	3	0	0	10	2	0	2	10	10	0	0	.306	.559

PITCHER

SEE PAGES 121-122

SALVA. KIDANY CATCHER

HEIGHT: 5-11 BORN: 8/24/1998 in Bayamon, PR BATS S **RESIDES:** Houston, TX

WEIGHT: 180 THROWS: R

SIGNED BY: Greg Runser SCHOOL: Klein Forest (TX) High School

HOW OBTAINED: Selected by Twins in 17th round of 2016 First-Year Player Draft.

YEAR TEAM AVG G AB R H 2R 3R HR RBI SH SF HR RR n2 SR CS ORP OPS 2016 GCL Twins 56 217 .179 18 4 10 0 6 0 0 3 1 0 449 Minor League Totals .179 18 56 10 1 1 0 6 0 1 0 3 13 1 0 .217 .449 4

SANCHEZ. FERNANDO JOSE PITCHER

HEIGHT: 5-10 BATS: R BORN: 2/20/2000 in Acarigua, VZ RESIDES: Araure, VZ

WEIGHT: 165 THROWS: R SIGNED BY: Marlon Nava SCHOOL: -

HOW OBTAINED: Signed as an undrafted free agent, July 27, 2016.

W-L ERA G GS CG SH SV ER HR HB RR SO WP K/9 BAA

2017 will be his first season of professional baseball.

SANTANA, RUBEN FERNANDO

INFIELDER

HEIGHT: 5-9 BATS: S BORN: 11/30/1997 in Monte Plata, DR

WEIGHT: 160 THROWS: R RESIDES: Monte Plata. DR

SIGNED BY: Fred Guerrero SCHOOL: --HOW OBTAINED: Signed as an undrafted free agent, September 15, 2015.

2016: Began his professional career with the DSL Twins.

YEAR TEAM AVG G AB R H 2B 3B HR RBI SH SF HB BB SO OBP OPS SB CS 2016 DSL Twins 248 145 16 36 2 0 2 3 26 5 300 .597 44 3 13 1 6 Minor League Totals 248 44 145 16 36 2 26 6 300 597 3 n 13 2 3 1 5

SCHICK, ALEXANDER EMMERSON (ALEX)

PITCHER

OUTFIELDER

HEIGHT: 6-6 BORN: 12/1/1994 in San Diego, CA BATS- R

WEIGHT: 210 THROWS: R RESIDES: San Diego, CA SIGNED BY: Elliott Strankman SCHOOL: University of California, Berkeley

HOW OBTAINED: Selected by Twins in 6th round of 2016 First-Year Player Draft.

2016: Began professional career with Rookie Elizabethton...in third career start tossed a complete game shutout (5.0 IP, 2 hits, 1 BB, 3 K)...PERSONAL: Was ranked as the 498th best prospect by Baseball America entering the draft...as a junior in 2016, went 1-0 with a 2.03 ERA (13.1 IP, 3 ER) with four walks and nine strikeouts in seven appearances (2 starts) for the Bears...missed time in 2016 due to a knee injury...in 2015 as a sophomore, went 3-2, 4.21 ERA with 46 strikeouts in 36.1 innings... attended Cathedral Catholic High School in San Diego and went 4-1 with a 1.04 ERA, 38 strikeouts and a .212 opponent average in 40.1 innings as a junior in 2012.

YEAR	TEAM	W-L	ERA	G	GS	CG	SH	SV	IP	H	R	ER	HR	HB	BB	SO	WP	K/9	BAA
2016	Elizabethton	5-2	5.25	11	8	1	= 1	0	48.0	45	29	28	3	9	15	49	5	9.2	.247
Minor	League Totals	5-2	5.25	. 11	8	1	- 1	0	48.0	45	29	28	3	9	15	49	5	9.2	.247

SCHUTTE, MATZ BRIAN PITCHER

HEIGHT- 6-3 BATS- R BORN: 10/4/1997 in Almere Netherlands THROWS: R WEIGHT: 213 **RESIDES:** Almere, Netherlands

SIGNED BY: Glenn Godwin SCHOOL: - -

HOW OBTAINED: Signed as an undrafted free agent, September 19, 2014.

.238

2016: Spent entire season with GCL Twins...2015: Began professional career with GCL Twins...PERSONAL: Pitched for the Dutch Hoofdklasse club HCAW through his home town Almere and baseball academy Scimitars...also participated in the European Academy of Major League Baseball...was one of 11 Dutch players at the European Elite Camp in Tirrenia and also took part in the mini camp in Hoofddorp and the academies tournament...one of five players from the Dutch U18 National Team, which played in the 2013 European Championship in Prague, to be signed by an MLB club...signed by the Twins as a 16-year-old out of the Netherlands... participated in the Baseball Victoria Summer League following his signing.

YEAR TEAM	W-L	ERA	G	GS	CG	SH	SV	IP	Н	R	ER	HR	HB	BB	SO	WP	K/9	BAA
2015 GCL Twins	2-2	3.07	14	2	0	0	0	29.1	29	17	10	2	2	4	18	1	5.5	.257
2016 GCL Twins	1-0	3.00	13	0	0	0	0	21.0	16	9	7	0	5	7	11	3	4.7	.213
Minor League Totals	3.2	3 04	27	2	n	n	n	50.1	45	26	17	2	7	11	29	1	5.2	239

SCOGGINS, CASEY JOSEPH HEIGHT: 5-10 BATS- I BORN: 3/14/1994 in Port St. Lucie, FL WEIGHT: 185 RESIDES: Port St. Lucie. FL THROWS- I

SIGNED BY: Brett Dowdy SCHOOL: University of Tampa

> 214 27 51 ĥ

HOW OBTAINED: Selected by Twins in 39th round of 2016 First-Year Player Draft. 2B YEAR TEAM AVG G AR R H HR RBI SH SF HR RR Sn SB CS ORP OPS Elizabethton 167 4 12 0 2 0 0 0 0 0 0 0 0 7 0 0 167 .334 2 Cedar Rapids 243 202 27 49 1 0 13 4 2 0 25 3 323 605

> n 13

2 n 25 52 3 2 315 591

Minor League Totals

OUTFIELDER

SILVA. RAINIS ANTONIO CATCHER

HEIGHT: 6-1 BORN: 3/20/1996 in Barquisimeto, VZ BATS- R WEIGHT: 196 THROWS: R **RESIDES:** Barquisimeto, VZ SIGNED BY: Jose Leon SCHOOL - -

HOW OBTAINED: Signed as an undrafted free agent, July 9, 2012.

2016: Spent entire season with Single-A Cedar Rapids...2015: Began the season with Single-A Cedar Rapids...transferred to Elizabethton May 26...placed on disabled list July 28 with a fractured finger; reinstated August 18.

YEAR	TEAM	AVG	G	AB	R	Н	2B	3B	HR	RBI	SH	SF	НВ	BB	SO	SB	CS	OBP	OPS
2013	DSL Twins	.223	45	148	15	33	4	0	0	15	1	3	2	13	33	1	1	.289	.539
2014	GCL Twins	.270	41	152	11	41	9	1	0	20	0	2	0	6	25	0	0	.294	.636
2015	Cedar Rapids	.227	11	44	4	10	3	0	0	2	0	0	0	3	9	0	0	.277	.572
	Elizabethton	.230	32	113	14	26	5	0	2	10	0	1	2	- 11	33	0	0	.307	.634
2016	Cedar Rapids	.230	37	126	20	29	3	0	0	12	0	0	1	11	32	0	0	.297	.551
Minor	League Totals	.238	166	583	64	139	24	1	2	59	1	6	5	44	132	- 1	1	.295	.588

SLEGERS. AARON ALLAN PITCHER

SEE PAGE 134

SOTO, FREDDERI ARCIDES CORDERO PITCHER HEIGHT: 5-11 BATS: L BORN: 6/29/1998 in Bani, DR WEIGHT: 175 THROWS: I RESIDES: Bani, DR SIGNED BY: Luis Lajara SCHOOL: - -HOW OBTAINED: Signed as an undrafted free agent, January 8, 2015. WP YEAR TEAM W-L **ERA** GS CG SH SV IP H R ER HR HR BB SO K/9 BAA G 19.1 5 4 9.8 295 2015 DSL Twins 2.33 0 0 8 2016 DSL Twins 2-2 4.26 23 0 0 0 4 38.0 37 24 18 4 2 17 15 3 3.6 .264 3-2 34 0 0 **Minor League Totals** 3.61 n 4 57 1 BN 36 23 5 3 25 36 7 5 7 .275

STASHAK, CODY WILLIAM PITCHER

HEIGHT: 6-2 BATS: R BORN: 6/4/1994 in Somers Point, NJ **RESIDES:** Mays Landing, NJ WEIGHT: 180 THROWS: R SIGNED BY: John Wilson SCHOOL: St. John's University (NY)

HOW OBTAINED: Selected by Twins in 13th round of 2015 First-Year Player Draft.

2016: Split time between Single-A Cedar Rapids and Single-A Fort Myers...combined to go 10-5, 2.80 ERA (122.0 IP, 38 ER) between two levels...pitched 8.0 one-hit innings in 1-0 victory over Wisconsin July 7...eight wins in Cedar Rapids led team...transferred to Fort Myers August 4...placed on disabled list August 15 to August 24...did not allow a run over final 13.2 innings with the Miracle...2015: Made his professional debut with Rookie Elizabethton in the starting rotation...allowed one run in his first three starts (15.0 IP)...placed on disabled list August 2 with a right shoulder injury; reinstated August 11...did not allow an earned run in his two starts following reinstatement (10.0 IP), then allowed 10 runs in final two starts of the season (4.2 IP)...PERSONAL: Played his junior season for St. John's University where he went 7-4, 3.57 ERA (85.2 IP, 34 ER) with 69 strikeouts...attended Cumberland County College from 2013-14 and was a Third-Team NJCAA Division III All-American and First-Team All-Region XIX selection as a sophomore...made 27 appearances, including 21 starts, in two seasons with the Dukes...went 16-5 with one save and a 2.92 ERA...tossed two no-hitters and seven complete games...totaled 130 strikeouts in 129.1 innings...also hit .359 (124-for-345) with 23 doubles, seven triples, seven home runs and 91 RBI in 104 games... helped squad win 2014 Region XIX Championship and finish second at 2014 NJCAA Division III World Series...team reached No. 1 in national rankings and finished 2014 season with a 49-10 record...graduated from Oakcrest (NJ) High School where he was a three-time Cape-Atlantic League All-American Conference selection for the Falcons...was a Third-Team All-State honoree as a senior...earned First-Team All-Group 3, First-Team All-South Jersey and First-Team All-American Conference honors as a senior...was a Second-Team All-American Conference choice as a junior...earned honorable mention All-American Conference accolades as a sophomore.

YEAR	TEAM	W-L	ERA	G	GS	CG	SH	SV	IP	H	R	ER	HR	HB	BB	SO	WP	K/9	BAA
2015	Elizabethton	5-2	3.43	10	10	0	0	0	44.2	39	19	17	4	2	11	53	3	10.7	.234
2016	Cedar Rapids	8-5	3.16	18	17	0	0	1	105.1	90	38	37	4	3	30	80	7	6.8	.233
	Ft. Myers	2-0	0.54	3	3	0	0	0	16.2	13	1	1	0	0	3	10	0	5.4	.217
Minor	League Totals	15-7	2.97	31	30	0	0	1	166.2	142	58	55	8	5	44	143	10	7.7	.232

STEELE, KEATON DAVID PITCHER

HEIGHT: 6-3 BATS: R BORN: 10/30/91 in St. Joseph, MO WEIGHT: 223 THROWS: R RESIDES: St. Joseph, MO SIGNED BY- LR DiMercurio SCHOOL: University of Missouri

HOW OBTAINED: Selected by Twins in 8th round of 2014 First-Year Player Draft.

2016: Spent entire season with Single-A Fort Myers...allowed one hit over 7.0 innings in 5-0 win over Charlotte April 29...led team in starts, innings pitched and strikeouts...2015: Spent entire season with Single-A Cedar Rapids, primarily in the starting rotation...tossed 9.0 shutout innings June 18, allowing six hits and no walks with seven strikeouts...named the Midwest League Pitcher of the Week following that start...placed on the disabled list June 29; reinstated July 20...made two postseason starts, striking out nine and allowing one run on two hits in 8.0 innings September 12 and a 7.0 inning outing September 19 allowing one run on four hits with five strikeouts... 2014; Began his first professional season with Rookie Elizabethton where he tied a team-high making 19 relief appearances...pitched more than 1.0 inning in 10 games...had season-best monthly ERA in final month, August, where he allowed only three earned runs in 14.1 innings (1.88 ERA)...PERSONAL: Was a two-way player at Missouri...named a 2013 First-Team All-SEC at the DH spot after hitting .276 with five homers, 24 RBI and 22 runs scored; compiled a 2.83 ERA with a 5-3 record in 63.2 innings on the mound...ranked fourth in the SEC with nine saves while posting a 3.07 ERA (67.1 IP, 23 ER) and led the team with a 3.1 strikeout-to-walk ratio (56 K, 18 BB)...spent the majority of the 2014 season as the University of Missouri closer, making 22 relief appearances that season as a redshirt junior...also made three starts in 2014, two of which were complete game shutouts and the other he pitched into the ninth inning...played for lowa Western

Community College in 2012 where he hit .430 with four home runs and was named the MVP of the NJCAA National Tournament...was originally selected by Kansas City in the 40th round of the 2013 Draft and was also drafted by Tampa Bay in the 29th round of the 2012 Draft.

YEAR TEAM	W-L	ERA	G	GS	CG	SH	SV	IP	Н	R	ER	HR	НВ	BB	SO	WP	K/9	BAA
2014 Elizabethton	2-1	2.93	19	0	0	0	0	30.2	30	12	10	1	0	9	33	6	9.7	.254
2015 Cedar Rapids	7-4	3.41	15	14	0	0	0	89.2	80	37	34	6	4	21	60	3	6.0	.242
2016 Ft. Myers	8-11	3.60	23	23	1	0	0	132.1	137	61	53	3	1	40	85	- 6	5.8	.267
Minor League Totals	17-16	3.46	57	37	1	0	0	252.2	247	110	97	10	5	70	178	15	6.3	.257

STEWART, KOHL ROBERT PITCHER

 HEIGHT: 6-3
 BATS: R
 BORN: 10/7/1994 in Houston, TX

 WEIGHT: 210
 THROWS: R
 RESIDES: Tomball, TX

SIGNED BY: Greg Runser SCHOOL: St. Pius X (TX) High School

HOW OBTAINED: Selected by Twins in 1st round (4th overall) of 2013 First-Year Player Draft.

2016: Split time between Single-A Fort Myers and Double-A Chattanooga...combined to go 12-8, 2.88 ERA (143.2 IP, 46 ER) between two levels...began season with Fort Myers before being transferred to Chattanooga May 31...placed on 7-day disabled list August 27 to September 3 with right biceps tendinitis (retro to August 26)...8-4, 2.58 ERA (73.1 IP, 21 ER) in second half...named seventh best prospect in Twins organization by Baseball America following the season...2015: Spent entire season in the Single-A Ft. Myers starting rotation...placed on the disabled list April 22 with right elbow inflammation; reinstated May 11...tossed first career complete game with a 7.0 inning outing, allowing two runs on six hits, no walks and two strikeouts August 18...in his final five starts went 3-1, 1.95 ERA (32.1 IP, 7 ER) with 10 walks and 19 strikeouts...finished the season with the eighth lowest ERA in the Florida State League and the most innings among Miracle pitchers...rated as the eighth best prospect in the Twins system by Baseball America following the season...2014: Spent the entire season with Single-A Cedar Rapids...selected to the Midwest League Midseason All-Star team...placed on the 7-day disabled list with a right shoulder impingement July 25, activated August 13...in his second start back, pulled in the second inning as a precaution, August 19...finished the season on the DL...allowed two runs or less in 17 of his 19 starts...went 3-4, 1.81 ERA (38.1 IP, 12 ER) in 13 night starts compared to a 0-1, 4.28 ERA (27.1 IP, 13 ER) during the day...rated as the best pitching prospect in the Midwest League by Baseball America's Best Tools survey and as the fourth best prospect in the Twins organization entering 2015 by the same publication...ranked the 36th best prospect in baseball by MLB. come entering 2015...2013: Began his first professional season with the GCL Twins where he made three starts and three relief appearances...did not allow more than one earned run in any appearance...transferred to Rookie Elizabethton

YEAR	TEAM	W-L	ERA	G	GS	CG	SH	SV	IP	Н	R	ER	HR	НВ	BB	SO	WP	K/9	BAA
2013	GCL Twins	0-0	1.69	6	3	0	0	0	16.0	12	7	3	0	1	3	16	1	9.0	.188
	Elizabethton	0-0	0.00	1	1	0	0	0	4.0	1	0	0	0	1	1	8	0	18.0	.077
2014	Cedar Rapids	3-5	2.59	19	19	0	0	0	87.0	75	36	25	4	7	24	62	6	6.4	.233
2015	Ft. Myers	7-8	3.20	22	22	1	0	0	129.1	134	63	46	2	6	45	71	12	4.9	.273
2016	Ft. Myers	3-2	2.61	9	9	0	0	0	51.2	39	19	15	2	2	19	44	2	7.7	.207
1000	Chattanooga	9-6	3.03	16	16	1	0	0	92.0	91	40	31	4	6	44	47	6	4.6	.265
Minor	League Totals	22-21	2.84	73	70	2	0	0	380.0	352	165	120	12	23	136	248	27	5.9	.248

STRAUSBORGER, RYAN OUTFIELDER

HEIGHT: 6-0 BATS: R BORN: 3/4/1988 in Elkhart, IN WEIGHT: 190 THROWS: R RESIDES: Osceola, IN ORIGINALLY DRAFTED BY: Texas in 16th round of 2010 First-Year Player Draft. SCHOOL: Indiana State University

HOW OBTAINED: Signed as a minor league free agent, January 26, 2017.

2016: Began season with Triple-A Round Rock...on disabled list June 6-30...traded to Seattle for future considerations July 5...finished season with Triple-A Tacoma... elected free agency following season...signed by Twins as minor league free agent January 26, 2017...2015: Made his major league debut with the Rangers in August and served as a pinch runner and defensive replacement throughout September...spent season at Triple-A before joining the Rangers...was successful on 27 of 32 steal attempts, third highest steals total in PCL when promoted...led Express in runs, hits, and doubles, and ranked 5th on the club in RBI when promoted...batted .312/.360/.504/.864 vs. LHP in 2015 (139 PAs) at Triple-A...contract purchased from Round Rock August 4 and made 14 starts: 13 in LF and one in RF...made 12 of his 14 starts over a span of 19 team games from August 5-26 as club was seeking offense against left-handed starters...beginning August 27, would have just five plate appearances over 16 G/2 GS in team's final 37 contests, serving primarily as a pinch-runner...was 0-for-2 with sac bunt and run in ML debut on August 5 vs. HOU...first major league hit came off David Rollins on August 8 at Seattle...career-high three hits on August 16 vs. Seattle, including first career home run (off Drew Smyly in 4th), first multi-hit game, first RBI...outrighted October 21...2014: Reached Triple-A for the first time in his career, combining to bat .274 (99-361) with six home runs, 26 RBI, and 22 stolen bases in 96 games with Frisco and Round Rock...promoted to Round Rock on July 4 for the remainder of the season...had a pair of stays on the disabled list (July 16-22 with oblique muscle strain and August 2-8 with left elbow strain)...2013: Returned to Frisco and led the 'Riders in stolen bases, while also establishing a new career high in home runs...was 28 of 37 on steal attempts...2012; Spent full campaign with Frisco...recorded 25 stolen bases, the most without being caught of any minor league player...was T2nd in the Texas League with 11 triples...was on disabled list May 22-28 with thigh strain...2011: Spent the entire season with Myrtle Beach...earned spot on the Carolina League Postseason All-Star Team...selected as the best defensive outfielder in the Carolina League according to a Baseball America survey and was the Rangers minor league Defender of the Year...tied for the third most total chances (258) on the circuit, while committing just five errors and tallying 11 outfield assists, T4th most in the Carolina League...tied for the league lead in triples (9), while also ranking among the leaders in stolen bases (T4th, 31), hits (8th, 132), and doubles (T9th, 29)...batted .329 (24-for-73) with five doubles, a triple, two home runs, and 10 RBI over 21 games for the Surprise Saguaros in the Arizona Fall League... 2010: Spent first professional season with Spokane...led the Indians in stolen bases... PERSONAL: Hit .344 with three home runs, 40 RBI, and a team-high 41 stolen bases as a senior at Indiana State...was All-Missouri Valley Conference and honorable mention academic all-conference as a junior...recorded highest single-season average (.500) and the most three-point baskets made in a single game at Elkhart (IN) Memorial High School.

PITCHER

OUTFIELDER

OCCUPANT.	JSBORGER continued																		
YEAR	TEAM	AVG	G	AB	R	Н	2B	3B	HR	RBI	SH	SF	HB	BB	SO	SB	CS	OBP	OPS
2010	Spokane	.255	64	231	42	59	9	4	2	15	2	2	6	23	59	21	4	.336	.691
2011	Myrtle Beach	.270	126	488	71	132	29	9	8	57	6	5	15	45	91	31	12	.347	.763
2012	Frisco	.247	116	433	62	107	15	11	6	46	6	3	7	33	101	25	0	.309	.683
2013	Frisco	.217	133	461	50	100	20	5	10	51	11	1	7	38	102	28	9	.286	.633
2014	Frisco	.417	8	36	9	15	1	2	1	4	0	0	0	0	6	1	0	.417	1.056
	Round Rock	.258	88	325	50	84	17	4	5	22	2	2	2	29	55	21	0	.321	.703
2015	Round Rock	.278	86	345	54	96	21	2	10	34	7	2	3	24	66	27	5	.329	.767
	TEXAS	.200	31	45	9	9	0	0	1	3	- 1	2	0	3	11	2	1	.240	.507
2016	AZL Rangers	.333	1	3	1	1	0	1	0	0	0	0	0	0	1	0	0	.333	1.333
	Round Rock	.288	45	163	25	47	8	0	4	16	1	1	3	10	33	9	3	.339	.750
	Tacoma	.153	40	111	12	17	2	0	2	11	0	2	2	12	41	6	1	.244	.469
Minor	League Totals	.253	707	2596	376	658	122	38	48	256	35	18	45	214	555	169	34	.319	.704
Major	League Totals	.200	31	45	9	9	0	0	1	3	1	2	0	3	- 11	2	1	.240	.507

STRECKER, ZACHARY ADAM [ZACH]

HEIGHT: 6-4

BATS: R

BORN: 9/30/1993 in Louisville, KY

WEIGHT: 225

THROWS: R

RESIDES: Louisville, KY

SIGNED BY: Alan Sandberg SCHOOL: University of Kentucky

HOW OBTAINED: Signed as an undrafted free agent, June 18, 2016. YEAR TEAM W-L **ERA** G GS CG R ER HR BB SO K/9 BAA 2016 GCL Twins 0-1 3.27 17 0 0 0 33.0 35 15 12 8 28 4 7.6 .278 6 1 1 **Minor League Totals** 0-1 3.27 17 0 0 0 6 33.0 35 15 12 8 28 4 7.6 .278

STUBBS, ROBERT ANDREW [DREW]

SEE PAGES 135-136

SUNIAGA. CARLOS ALEJANDRO PITCHER

HEIGHT: 6-2 BATS: R BORN: 5/26/1997 in Margarita, VZ
WEIGHT: 193 THROWS: R RESIDES: La Asuncion, VZ
SIGNET BY Jose Leon

SIGNED BY: Jose Leon SCHOOL: -- HOW OBTAINED: Signed as an undrafted free agent, September 19, 2014.

2016: Spent entire season with DSL Twins...led team in wins...2015: Spent his first professional season with the DSL Twins.

YEAR TEAM **ERA** G CG SH IP ER BB SO K/9 BAA 2015 DSL Twins 2-1 6.48 23 0 0 0 2 50.0 71 37 36 6 6 35 9 6.3 .329 0 6 13 0 1 2016 DSL Twins 7-3 2.03 16 0 0 57.2 45 18 13 58 9.1 .209 **Minor League Totals** 4.10 39 N 3 107.2 116 55 49 93 13 7.8 .269 ĥ 19

TADEMO, VICTOR MANUEL INFIELDER

 HEIGHT: 6-1
 BATS: R
 BORN: 7/9/1999 in Valle de la Pascua, VZ

 WEIGHT: 170
 THROWS: R
 RESIDES: Valle de la Pascua, VZ

SIGNED BY: Marion Nava SCHOOL: --

HOW OBTAINED: Signed as an undrafted free agent, September 30, 2015.

2016: Spent his first professional season with the DSL Twins...led team in doubles and finished second in batting average.

YEAR TEAM AVG HR SF HB BB SO OBP OPS AB 2B 3B RBI SH SB CS 2016 DSL Twins 177 42 16 0 19 22 21 4 .388 .817 Minor League Totals .311 177 42 55 16 22 19 22 .388 .817

TAPIA, RONI ANTONIO THIRD BASEMAN

HEIGHT: 6-3 BATS: R BORN: 4/3/1997 in Jima Abajo, DR WEIGHT: 175 THROWS: R RESIDES: Puerto Plata, DR SIGNED BY; Fred Guerrero SCHOOL: --

HOW OBTAINED: Signed as an undrafted free agent, July 2, 2013.

2016: Spent entire season with the GCL Twins...2015: Spent entire season with the GCL Twins...2014: Spent his first professional season with the DSL Twins...led the club in hits and doubles.

YEAR	TEAM	AVG	G	AB	R	Н	2B	3B	HR	RBI	SH	SF	НВ	BB	SO	SB	CS	OBP	OPS
2014	DSL Twins	.269	50	197	19	53	15	4	0	26	0	1	1	10	56	0	1	.306	.692
2015	GCL Twins	.160	32	81	7	13	0	0	0	5	1	0	0	5	25	1	1	.209	.369
2016	GCL Twins	.127	20	55	5	7	1	0	3	5	0	0	0	3	29	0	1	.172	.481
Minor	League Totals	.219	102	333	31	73	16	4	3	36	1	1	1	18	110	. 1	3	.261	.579

TEJADA. OLIVER NAZARIO CATCHER

HEIGHT: 5-11 BATS: R BORN: 8/22/1997 in Santo Domingo Centro, DR WEIGHT: 195 THROWS: R RESIDES: Santo Domingo Centro, DR

SIGNED BY: Luis Lajara SCHOOL -

HOW OBTAINED: Signed as an undrafted free agent, April 1, 2015.

2016: Spent entire season with the DSL Twins...2015: Spent his first professional season with the DSL Twins.

YEAR	TEAM	AVG	G	AB	R	Н	2B	3B	HR	RBI	SH	SF	НВ	BB	SO	SB	CS	OBP	OPS
2015	DSL Twins	.229	10	35	6	8	2	0	0	2	0	0	3	0	5	1	1	.289	.575
2016	DSL Twins	.273	3	11	0	3	0	0	0	0	0	0	0	0	1	0	0	.273	.546
Minor	League Totals	.239	13	46	6	11	2	0	0	2	0	0	3	0	6	1	×1	.286	.568

TEPESCH, NICHOLAS JAMES (NICK)

PITCHER

SFF PAGES 137-138

THEOFANOPOULOS, MICHAEL VASILIOS

PITCHER

HEIGHT: 6-1 BORN: 8/5/1992 in Walnut Creek, CA BATS: I WFIGHT: 185 THROWS- I RESIDES: Pleasanton CA

SIGNED BY: Elliot Strankman SCHOOL: University of California - Berkeley HOW OBTAINED: Selected by Twins in 30th round of 2014 First-Year Player Draft.

2016: Split time between Single-A Cedar Rapids and Single-A Fort Myers...Went 5-3, 2.20 ERA (65.1 IP, 16 ER) across 44 relief appearances between two levels. Began season with Cedar Rapids before being assigned to Fort Myers on June 20...went eight appearances (8.2 IP) without allowing a run between Cedar Rapids and Fort Myers June 11 to July 2...2015: Spent entire season with Single-A Cedar Rapids...made 36 straight relief appearances and finished the season with one start... led the Kernels in appearances and led relievers in innings pitched...2014; Spent his first professional season with the GCL Twins, making five starts and six relief appearances...went 0-2, 6.46 ERA (15.1 IP, 11 ER) as a starter compared to a 2-1, 1.46 ERA (12.1 IP, 2 ER) as a reliever...PERSONAL: Attended Cal Berkeley from 2011-14 where he posted a 5.02 ERA (104.0 IP, 58 ER) with 58 walks and 77 strikeouts on the mound...also hit .283 (15-for-53) for the Bears...as a senior in 2015 was named honorable mention Pac-12 All-Academic...was 4-2 with a 3.26 ERA and 40 strikeouts in 34.1 innings as a junior at Foothill (CA) High School, earning Second-Team All-League honors...was a two-year high school team captain and helped pitch the Danville Hoots to the Connie Mack World Series in the summer of 2009.

YEAR	TEAM	W-L	ERA	G	GS	CG	SH	SV	IP	H	R	ER	HR	HB	BB	SO	WP	K/9	BAA
2014	GCL Twins	2-3	4.23	11	5	0	0	0	27.2	35	27	13	2	1	10	30	5	9.8	.292
2015	Cedar Rapids	5-3	3.82	37	1	0	0	1	68.1	68	31	29	3	2	29	74	9	9.7	.266
2016	Cedar Rapids	3-0	1.67	21	0	0	0	2	32.1	18	8	6	1	0	16	45	4	12.5	.153
	Ft. Myers	2-3	2.73	23	0	0	0	1	33.0	24	10	10	2	4	18	39	9	10.6	.205
Minor	League Totals	12-9	3.24	92	6	0	0	4	161.1	145	76	58	8	7	73	188	27	10.5	.237

THORPE. LEWIS JAMES PITCHER

HEIGHT: 6-1 BORN: 11/23/1995 in Melbourne, AUS BATS: R WEIGHT: 218 THROWS: I RESIDES: Melbourne, AUS SIGNED BY: Howard Norsetter SCHOOL - -

HOW OBTAINED: Signed as an undrafted free agent, July 12, 2012.

2016: Missed entire season recovering from "Tommy John" surgery...2015: Missed entire season recovering from "Tommy John" surgery in April...rated as the 13th best prospect in the Twins system by Baseball America following the season... 2014: Spent the entire season with Single-A Cedar Rapids as one of the team's primary starters...tossed a season-best 6.0 scoreless innings with seven strikeouts August 9 against Kane County...led the Kernels starting staff with a 10.11 strikeouts-per-9.0 innings...named the 11th best prospect in the Twins system by Baseball America entering 2015...2013: Spent his first professional season with the GCL Twins, making eight starts and four relief appearances...led the GCL with his 64 strikeouts...pitched for Melbourne in the Australian Baseball League following the season...ranked the seventh best prospect in the Gulf Coast League and seventh best prospect in the Twins organization by Baseball America...named the eighth best prospect in the Twins system by both MLB.com and Baseball Prospectus.

YEAR TEAM	W-L	ERA	G	GS	CG	SH	SV	IP	H	R	ER	HR	HB	BB	SO	WP	K/9	BAA
2013 GCL Twins	4-1	2.05	12	8	0	0	0	44.0	32	13	10	2	2	6	64	3	13.1	.203
2014 Cedar Rapids	3-2	3.52	16	16	0	0	0	71.2	62	37	28	7	5	36	80	8	10.0	.232
2015						D	ID NO	PLAY -	INJURE	D								
2016						D	ID NO	PLAY -	INJURE	D								
Minor League Totals	7-3	2.96	28	24	0	0	0	115.2	94	50	38	9	7	42	144	11	11.2	.221

TILLERY, ZACHARY STEPHEN [ZACH]

PITCHER

HEIGHT: 6-4 BATS: R BORN: 1/12/1993 in Naples, FL WFIGHT- 210 THROWS: R RESIDES: Naples, FL

SIGNED BY: Freddie Thon SCHOOL: Florida Gulf Coast University HOW OBTAINED: Selected by Twins in 13th round of 2014 First-Year Player Draft.

2016: Spent entire season with Single-A Cedar Rapids...placed on 7-day disabled list April 9 with right triceps tendinitis...activated April 20 before being placed on the disabled list May 11 until the end of the season... 2015: Spent entire season with Single-A Cedar Rapids...placed on disabled list with left calf strain July 10; reinstated July 22...went 3-2, 1.74 ERA (31.0 IP. 6 ER) with one save, eight walks and 30 strikeouts in 15 relief appearances compared to 2-3, 4.60 ERA (58.2 IP. 30 ER) with 22 walks and 43 strikeouts in 13 starts...2014: Spent his entire first professional season with GCL Twins despite a one-game stint with Rookie Elizabethton...1-1, 2.20 ERA (16.1 IP, 4 ER) in six relief appearances compared to a 1-2, 2.41 ERA (18.2 IP, 5 ER) in five starts...PERSONAL: Named to the Atlantic Sun All-Freshman team in 2012 for Florida Gulf Coast University...hit .314 in 50 games as the everyday third-baseman for the Eagles in 2014...picked up 58 hits, 10 doubles, one triple, six home runs and 39 RBI while building a .476 slugging percentage and a .388 on-base percentage...began season as starter before moving to bullpen...posted 4.04 ERA and a 2-2 record with five saves in 16 appearances as a junior...threw total of 35.2 innings, allowed 39 hits, gave up 16 earned runs and walked just 14 against 28 strikeouts...hit .279 in three seasons while collecting 142 hits, 17 doubles, two triples, eight home runs and drove in a total of 79 runs...on the mound, Tillery built a 3.94 career ERA with a 7-4 record and five saves in 33 appearances and 15 starts...struckout 56 batters and allow 42 earned runs while opponents hit .274.

TILLERY continued... YEAR TEAM W-I FRA G 22 CG SH IP H FR HR HR RR Sn K/g BAA 2014 **GCL Twins** 2-3 2.31 5 0 35.0 27 11 9 0 2 9 3 6.4 .214 11 0 0 0 0 Elizabethton 0-0 3.00 1 0 0 3.0 0 0 2 6.0 182 3 2 2015 Cedar Rapids 5-5 3.61 28 13 0 89.2 88 36 30 73 8 7.3 .258 6 0 0 0 0 10.0 12 9 9 0 0 10 12 2 2016 Cedar Rapids 8.10 10.8 .316 **Minor League Totals** 8-9 3.60 46 18 0 0 137.2 129 58 55 3 49 112 13 7.3 .250

TOLEDO, JESUS ALEJANDRO PITCHER

 HEIGHT: 5-11
 BATS: L
 BORN: 8/25/1999 in San Juan de los Morros, VZ

 WEIGHT: 170
 THROWS: L
 RESIDES: San Juan de los Morros, VZ

SIGNED BY: Marlon Nava SCHOOL: --HOW OBTAINED: Signed as an undrafted free agent, July 8, 2016.

W-L ERA G CG SH SV IP H R FR HR HB RR Sn WP K/9 BAA GS

2017 will be his first season in professional baseball.

PITCHER TORRES, FRANDY JAVIER HEIGHT: 5-11 BATS: R BORN: 8/4/1995 in Mao, DR WFIGHT: 160 THROWS- R RESIDES: Mao, DR SCHOOL: -SIGNED BY: Eduardo Soriano HOW OBTAINED: Signed as an undrafted free agent, May 30, 2016. W-L GS CG SH SV IP H R ER HR HB BB SO WP K/9 BAA YEAR TEAM **ERA** G 0 21 6 29 .198 2016 **DSL Twins** 1-0 1 80 0 5 30 0 6 0 12 3 87 **Minor League Totals** 1-0 1.80 17 0 0 0 5 30.0 21 ĥ ĥ N 1 12 29 3 8 7 .198

TRACY, MATTHEW J. (MATT) PITCHER

HEIGHT: 6-3 BATS: L
WEIGHT: 215 THROWS: L

ORIGINALLY DRAFTED BY: New York-AL in 24th round of 2011 First-Year Player Draft.

SCHOOL: University of Mississippi

HOW OBTAINED: Signed as minor league free agent, January 5, 2017.

2016: Spent season between three teams and two organizations while going 6-6 with a 4.61 ERA in 26 games, 11 starts, with 95 hits, 51 runs, 42 earned, 27 walks and 64 strikeouts in 82.0 innings...all 11 starts came with Double-A Jacksonville of the Miami organization after he was signed on June 23 following his release from the Yankees...2015: Made his Major League debut — and lone appearance for the Yankees — April 4...was signed to a Major League contract and selected to the Yankees' 25-man roster from Triple-A Scranton/Wilkes-Barre prior to the game...was designated for assignment April 12 and claimed off waivers by Miami April 18...did not pitch with the Marilins organization before being claimed back off waivers by the Yankees April 22 and optioned to Scranton/WB...in 13 appearances (six starts) with Scranton/WB, went 0-3 with a 5.72 ERA (39.1 IP, 25 ER)...also pitched for Double-A Trenton, going 1-3 with a 2.29 ERA (51.0 IP, 13 ER) in 16 games (five starts)...2014: Combined with Double-A Trenton (166/15GS) and Triple-A Scranton/Wilkes-Barre (12G/11GS) to go 9-8 with a 3.75 ERA (15.1 0 IP, 63 ER)...ranked fifth in the Yankees organization in wins and ninth in ERA...was named an Eastern League Midseason All-Star...went 5-0 with a 1.96 ERA (59.2 IP, 13 ER) in his final fine appearances. All Starts for Double-A Trenton, going 4-5 with a 5.51 ERA (63.2 IP, 39 ER)...did not allow an earned run in three consecutive starts from May 21-31 (17.0 IP)...2012: Made 18 starts with Single-A Tampa, going 5-7 with a 3.27 ERA (99.0 IP, 34 ER)...was promoted to Triple-A. 2013. Expetember 1 and earned the win in his only start...2011: Made his professional debut with short-season Single-A Staten Island, going 1-2 with a 3.04 ERA (47.1 IP, 16 ER) in 176/6GS...PERSONAL: Attended Ole Miss, where he went 4-3 with a 5.85 ERA (64.0 o.0 IP, 448 CR.8 BB).

YEAR	TEAM	W-L	ERA	G	GS	CG	SH	SV	IP	Н	R	ER	HR	HB	BB	SO	WP	K/9	BAA
2011	Staten Island	1-2	3.04	17	6	0	0	0	47.1	41	20	16	1	3	16	48	2	9.1	.232
2012	Tampa	5-7	3.27	18	18	2	0	0	99.0	88	47	36	3	5	39	64	5	5.8	.249
	Scranton/WB	1-0	1.80	1	1	0	0	0	5.0	3	1	1	0	0	3	4	2	7.2	.167
2013	Trenton	4-5	5.51	14	13	0	0	0	63.2	67	42	39	6	7	37	60	0	8.5	.279
2014	Trenton	8-2	3.26	16	15	0	0	0	88.1	97	35	32	3	4	34	50	5	5.1	.285
0.77	Scranton/WB	1-6	4.45	12	11	0	0	1	62.2	74	38	31	8	4	21	39	0	5.6	.298
2015	NEW YORK-AL	0-0	0.00	1	0	0	0	0	2.0	2	3	0	0	0	2	1	0	4.5	.222
	Scranton/WB	0-3	5.72	13	6	0	0	0	39.1	45	28	25	3	4	19	26	2	5.9	.298
I LL	Trenton	1-3	2.29	16	5	0	0	0	51.0	45	17	13	2	0	16	40	1	7.1	.241
2016	Trenton	3-1	5.11	13	0	0	0	0	24.2	30	14	14	0	1	10	23	0	8.4	.316
	Jupiter	1-0	0.00	1	0	0	0	0	2.2	2	0	0	0	0	0	3	0	10.1	.182
	Jacksonville	2-5	4.61	12	11	0	0	0	54.2	63	37	28	7	2	17	38	2	6.3	.288
Minor	League Totals	27-34	3.93	133	86	2	0	1	538.1	555	279	235	33	30	212	395	19	6.6	.272
Major	League Totals	0-0	0.00	1	0	0	0	0	2.0	2	3	0	0	0	2	1	0	4.5	.222

TRIBBY, AUSTIN CHARLES PITCHER

HEIGHT: 6-5 BATS: R BORN: 7/9/1994 in Pittsburgh, PA
WEIGHT: 225 THROWS: L
SIGNED BY: J.R. DiMercurio SCHOOL: University of Missouri, Columbia

HOW OBTAINED: Selected by Twins in 35th round of 2016 First-Year Player Draft.

2016: Posted a perfect 5-0 record in his first professional season with Rookie Elizabethton...PERSONAL: Played three seasons at University of Missouri...graduate of Springfield Catholic High School where he compiled a 23-4 overall record with a 1.02 ERA in 165.2 innings pitched...hit. 340 with four home runs and 36 RBI while posting a 10-0 record with a 0.55 ERA and 104 strikeouts in his senior season...First-Team All-State in 2011 and 2012 and was a First-Team All-Conference and All-District designation in both seasons as well...First-Team All-Ozarks in 2012 and was a second-team honoree in 2011...guided his team to a 2011 Conference Championship, a District Championship and a fourth-place finish in the MSHSAA State Tournament.

YEAR	TEAM	W-L	ERA	G	GS	CG	SH	SV	IP	Н	R	ER	HR	HB	BB	SO	WP	K/9	BAA	
2016	Elizabethton	5-0	5.40	16	0	0	0	0	31.2	44	24	19	3	1	14	30	6	8.5	.333	
Minor	League Totals	5-0	5.40	16	0	0	0	0	31.2	44	24	19	3	1	14	30	6	8.5	.333	

HEIGHT: 6-4 BATS: L BORN: 9/11/1989 in La Canada, CA
WEIGHT: 195 THROWS: L RESIDES: Gilbert, AZ

ORIGINALLY DRAFTED BY: New York-AL in 50th round of 2008 First-Year Player Draft. SCHOOL: Harvard-Westlake (CA) High School

HOW OBTAINED: Signed as minor league free agent October 21, 2016.

2016: Spring Training invite with the Chicago White Sox...released by Chicago-AL March 26...signed as a minor league free agent by Boston April 3...appeared in 20 games for Portland...released by Boston July 14...spent remainder of the season with Somerset of Independent Atlantic League...signed by Twins as minor league free agent October 21...2015: Spent the majority of the season with Triple-A Sacramento in the San Francisco organization...signed a minor league contract with the Giants December 5...limited left-handed hitters to a .160 (12-75) average, compared to a .253 (83-328) mark vs. right-handers...went 4-4 with a 3.81 ERA (59.0 IP, 25 ER) over 10 starts in the second half...was 4-4 with a 5.07 ERA (49.2 IP, 28 ER) over 10 starts before the break...was placed on the disabled list April 14 after suffering a laceration on his left index finger the previous night vs. Las Vegas, his first start of the season...was reinstated from the disabled list and transferred to San Jose May 25...was recalled back to Sacramento June 1...2014: Began the season on Triple-A Scranton/Wilkes-Barre's disabled list with left elbow inflammation... was granted his unconditional release April 28...was resigned by the Yankees May 5 and placed on Scranton/Wilkes-Barre's disabled list May 23 with a strained left elbow...appeared in one rehab game with the Gulf Coast League Yankees before being reinstated from the disabled list June 26...went 4-1 with a 2.53 (25.1 IP, 6 ER) and 16 strikeouts over his last five starts of the season...2013: Went a combined 11-8 with a 3.79 ERA and 141 strikeouts over 27 appearances (26 starts) between Trenton and Scranton/Wilkes-Barre...finished among the Eastern League leaders in opponents average (3rd, .230), strikeouts per 9.0 IP (4th, 8.93), wins (4th) and strikeouts (5th, 137)...ranked second among Yankees minor leaguers in strikeouts and tied for second in wins...limited lefties to a .176 (21-for-119) average... right-handed hitters batted .240 (100-for-417)...was promoted to the RailRiders May 13, making the start that day vs. Gwinnett...transferred back to Trenton on May 14 for the remainder of the season...2012: Combined to go 10-5 with a 3.15 ERA and 117 strikeouts over 24 appearances (22 starts) between Tampa and Trenton... was a Florida State League Postseason All-Star...ranked among the FSL leaders in ERA (1st, 2.89), strikeouts (4th, 116) and opponents average (4th, .235)...was on the Tampa disabled list from May 3-12 and May 19-June 11 with a blister on his left index finger...2011: Went 4-6 with a 2.81 ERA and 87 strikeouts over 17 starts between Charleston and Tampa...held left-handers to a .226 (14-for-62) average and righties to a .230 (62-for-269) mark...was promoted to Tampa from Charleston July 2...was placed on Tampa's disabled list July 12 with a fractured left hand and missed the remainder of the season... 2010: Combined to go 4-6 with a 3.86 ERA (72.1 IP, 31 ER) and 56 strikeouts in 15 games (14 starts) between the GCL Yankees and Staten Island...began the season with the GCL Yankees, making three appearances (two starts) before being promoted to Staten Island July 5...2009: Spent the entire season with the GCL Yankees...went 2-2 with a 2.80 ERA and 38 strikeouts over 10 starts...2008: Made just four appearances (one start) with the GCL Yankees in his first professional season...was selected by New York-AL in the 50th round of the First-Year Player Draft...PERSONAL: Wife, Rachel...has one son, Dave Andrew...2008 graduate of Harvard-Westlake High School in Studio City, CA.

PITCHER

YEAR	TEAM	W-L	ERA	G	GS	CG	SH	SV	IP	H	R	ER	HR	HB	BB	SO	WP	K/9	BAA
2008	GCL Yankees	2-1	1.13	4	1	0	0	0	8.0	6	1	1	0	1	0	13	0	14.6	.207
2009	GCL Yankees	2-3	2.82	11	10	0	0	0	54.1	45	21	17	1	6	23	46	9	7.6	.228
2010	GCL Yankees	0-2	0.84	3	2	0	0	0	10.2	11	7	1	0	0	2	9	0	7.6	.239
	Staten Island	4-4	4.38	12	12	1	0	0	61.2	57	36	30	0	2	29	47	4	6.9	.259
2011	Charleston	4-6	2.51	15	15	0	0	0	82.1	70	32	23	8	8	21	82	9	9.0	.224
	Tampa	0-0	6.14	2	2	0	0	0	7.1	11	8	5	1	- 1	1	5	0	6.1	.344
2012	Tampa	9-5	2.89	23	21	1	1	- 0	112.0	97	38	36	7	9	44	116	6	9.3	.235
	Trenton	1-0	5.40	1	1	0	0	0	5.0	8	3	3	0	1	1	1	0	1.8	.381
2013	Scranton/WB	0-0	1.50	1	1	0	0	0	6.0	2	1	1	0	0	3	4	1	6.0	.105
	Trenton	11-8	3.88	27	26	0	0	0	139.0	119	69	60	11	16	73	137	- 9	8.9	.230
2014	GCL Yankees1	0-0	1.93	1	1	0	0	0	4.2	4	3	1	0	1	2	4	0	7.7	.235
	Scranton/WB	5-3	4.62	13	12	0	0	0	60.1	55	36	31	8	9	43	44	7	6.6	.246
2015	San Jose	1-0	1.50	1	1	0	0	0	6.0	2	1	1	0	0	2	4	2	6.0	.100
	Sacramento	7-8	4.56	19	19	0	0	0	102.2	93	64	52	15	1	48	85	13	7.5	.243
2016	Somerset (Ind.)	7-8	4.56	10	8	0	0	0	49.0	32	15	11	4	2	13	66	3	12.1	
	Portland	1-2	4.29	20	2	0	0	2	35.2	26	20	17	3	2	28	48	9	12.1	.202
Indep	endent League Tot	tals 7-8	4.56	10	8	0	0	0	49.0	32	15	11	4	2	13	66	3	12.1	0
Minor	League Totals	47-42	3.61	153	126	2	1	2	695.2	606	340	279	54	57	320	645	69	8.3	.235

 HEIGHT: 6-0
 BATS: R
 BORN: 5/27/1999 in Santo Domingo, DR

 WEIGHT: 175
 THROWS: R
 RESIDES: Santo Domingo Este, DR

SIGNED BY: Fred Guerrero SCHOOL: --HOW OBTAINED: Signed as an undrafted free agent, July 2, 2016.

YEAR TEAM AVG G AB R H 2B 3B HR RBI SH SF HB BB SO SB CS OBP OPS

2017 will be his first season in professional baseball.

INFIELDER VALDEZ, WANDER HEIGHT: 6-2 BATS: R BORN: 11/22/1999 in Peravia, DR WEIGHT: 185 THROWS: R RESIDES: Peravia, DR SIGNED BY: Luis Laiara SCHOOL. HOW OBTAINED: Signed as an undrafted free agent, July 2, 2016. YEAR TEAM AVG G AB 2B 3R HR RBI SH SF HR BR SO SB CS **NRP** OPS

2017 will be his first season in professional baseball.

 HEIGHT: 5-11
 BATS: R
 BORN: 8/15/1994 in Barquisimeto, VZ

 WEIGHT: 180
 THROWS: R
 RESIDES: Barquisimeto, VZ

SIGNED BY: Jose Leon SCHOOL: - -HOW OBTAINED: Signed as an undrafted free agent, September 8, 2011.

2016: Split time between GCL Twins and Single-A Cedar Rapids...combined to bat .261 (31-for-119) in 31 games between clubs...began season with Cedar Rapids before being placed on the 7-day disabled list May 17...was sent on a rehab assignment to GCL Twins June 24, playing in one game...missed remainder of regular season...2015: Spent entire season with Single-A Cedar Rapids...led the Kernels in average...made appearance on the mound, tossing 1.0 inning with one hit, one walk and one strikeout.

YEAR	TEAM	AVG	G	AB	R	Н	2B	3B	HR	RBI	SH	SF	НВ	BB	SO	SB	CS	OBP	OPS
2012	DSL Twins	.244	40	131	23	32	3	1	0	12	1	1	3	22	29	8	4	.363	.645
2013	DSL Twins	.257	55	171	31	44	5	2	0	28	2	3	7	42	28	19	10	.417	.727
2014	Ft. Myers	.111	3	9	0	1	1	0	0	0	0	0	0	1	3	0	0	.200	.422
	GCL Twins	.254	47	138	23	35	8	2	0	14	1	1	5	21	17	13	2	.370	.711
2015	Cedar Rapids	.283	62	219	28	62	10	1	0	22	1	1	3	31	53	2	4	.378	.716
2016	Cedar Rapids	.261	30	115	16	30	9	4	0	-11	0	0	2	17	30	0	3	.366	.775
	GCL Twins	.250	1	4	1	1	1	0	0	1	0	0	0	1	2	1	0	.400	.900
Minor	League Totals	.260	238	787	122	205	37	10	0	88	5	6	20	135	162	43	23	.380	.713

VAN STEENSEL, TODD BERTRAM

PITCHER

HEIGHT: 6-1 BATS: R BORN: 1/14/1991 in Sydney New South Wales, AUS
WEIGHT: 215 THROWS: R RESIDES: Blacktown New South Wales, AUS
ORIGINALLY SIGNED BY: Phillies as an undrafted free agent. 1/16/08. SCHOOL: -

ORIGINALLY SIGNED BY: Phillies as an undrafted free agent, 1/16/08. HOW OBTAINED: Signed as a minor league free agent, February 6, 2014.

2016: Split season between Single-A Fort Myers and Double-A Chattanooga...went 5-2, 3.30 ERA (62.2 IP, 23 ER) in 44 relief appearances between two levels... began season with Fort Myers and was named Florida State League Mid-Season All-Star for second consecutive year... assigned to Chattanooga on August 18... 2015. Spent entire season with Single-A Ft. Myers as the Miracle Coser...named a Florida State League Midseason All-Star after going 8-for-10 in save opportunities with a 1.79 ERA (40.1 IP, 8 ER) in 24 appearances pre-ASG...converted 13-of-16 save opportunities, which were fifth in the Twins minor league system...finished second in the Florida State League in strikeouts-per-9.0 IP (11.05), tied third in appearances (46) and fourth in games finished (29)...2014; Started season with Single-A Cedar Rapids...notched a team-high eight saves despite appearing in only 23 games...allowed just two earned runs in his last 15.2 innings with the Kernels...named Twins minor league Player of the Week June 13; didn't allow an earned run over 3.1 innings with five strikeouts and two saves...promoted to Single-A Ft. Myers July 7 where he finished the year...three of his four earned runs he allowed for the Miracle were in his third appearance with the club...surrendered just one earned run in his final 20.2 innings...combined 1.39 ERA (58.1 IP, 9 ER) was second best in the entire Twins organization...PERSONAL: Has represented Australian the Australian Challenge, 2014 21U Baseball World Cup and 2017 World Baseball Classis qualifying round...played for Sydney Blue Sox of the Australian Baseball League 2010-2015.

YEAR	TEAM	W-L	ERA	G	GS	CG	SH	SV	IP	H	R	ER	HR	HB	BB	SO	WP	K/9	BAA
2009	GCL Phillies	2-1	5.83	12	5	0	0	0	29.1	38	21	19	3	2	8	29	3	8.9	.314
2010							D	ID NO	T PLAY										
2011	Elizabethton	5-2	5.68	13	10	0	0	0	57.0	60	40	36	10	3	17	58	6	9.2	.263
2012	Corendon Kinheim	0-0	2.79	6	0	0	0	0	9.2	10	3	3	1	1	1	12	1	11.2	
2013							D	ID NO	T PLAY	15							310		(1010)
2014	Cedar Rapids	0-0	1.30	23	0	0	0	8	34.2	23	5	5	4	4	9	45	2	-11.7	.189
	Ft. Myers	1-0	1.52	16	0	0	0	1	23.2	15	4	4	0	0	15	26	3	9.9	.181
2015	Ft. Myers	2-4	2.32	46	0	0	0	13	66.0	53	- 17	17	5	4	32	81	7	11.0	.223
2016	Ft. Myers	4-2	3.46	39	0	0	0	5	54.2	48	25	21	1	3	27	50	4	8.2	.238
	Chattanooga	1-0	2.25	5	0	0	0	0	8.0	6	2	2	- 1	0	2	7	1	7.9	.207
Minor	League Totals	15-9	3.42	154	15	0	0	27	273.1	243	114	104	24	16	110	296	26	9.7	.238

VASOUEZ. ANDREW JUDE

PITCHER

HEIGHT: 6-6 BATS: L BORN: 9/14/1993 in Riverside, CA
WEIGHT: 228 THROWS: L RESIDES: Alta Loma, CA

SIGNED BY: Taylor Cameron SCHOOL: Westmont College (CA)
HOW OBTAINED: Selected by Twins in 32nd round of 2015 First-Year Player Draft.

2016: Split time between Rookie Elizabethton and Single-A Fort Myers...combined to go 3-0, 1.41 ERA (38.11P, 6 ER) in 17 appearances between levels...began season at Elizabethton, throwing 9.0 scoreless innings across his first four appearances before giving up a run in the second inning of his final outing...assigned to Cedar Rapids on July 7...did not allow an earned run in his final six regular season outings, spanning 12.2 innings...earned a win in his only postseason appearance, tossing 4.0 one-hit shutout innings September 10 vs. Clinton...2015: Began professional career with the GCL Twins, making 12 relief appearances...PERSONAL: Attended Westmont College (CA) where he went 7-1, 3.06 ERA in his senior season for the Warriors...led the Warriors in strikeouts with 124 and held opponents to a .152 batting average.

YEAR	TEAM	W-L	ERA	G	GS	CG	SH	SV	IP	H	R	ER	HR	НВ	BB	SO	WP	K/9	BAA
2015	GCL Twins	0-0	2.92	12	0	0	- 0	0	12.1	10	10	4	0	4	15	22	7	16.1	.222
2016	Elizabethton	2-0	0.90	4	0	0	0	0	10.0	6	2	1	0	2	4	15	1	13.5	.182
CITE III	Cedar Rapids	1-0	1.59	13	0	0	0	1	28.1	13	7	5	0	4	12	36	2	11.4	.134
Minor	League Totals	3-0	1.78	29	0	0	0	. 1	50.2	29	19	10	0	10	31	73	10	13.0	.166

VASQUEZ, SAMUEL ELIAS OUTFIELDER

BORN: 1/15/1997 in Santiago de los Caballeros, DR HEIGHT: 5-9 RATS. I

WEIGHT: 160 THROWS: L RESIDES: Moca, Espaillat, DR SIGNED BY: Manuel Luciano SCHOOL: - -

HOW OBTAINED: Signed as an undrafted free agent, October 2, 2015.

2016: Began professional career with the DSL Twins.

YEAR	TEAM	AVG	G	AB	R	Н	2B	3B	HR	RBI	SH	SF	НВ	BB	SO	SB	CS	OBP	OPS
2016	DSL Twins	.181	49	138	25	25	4	3	0	11	2	2	4	15	35	8	4	.277	.531
Minor L	eague Totals	.181	49	138	25	25	4	3	0	11	2	2	4	15	35	8	4	.277	.530

VAVRA, TREYSEN HOWARD [TREY]

INFIELDER

HEIGHT: 6-2 BATS: R BORN: 9/17/1991 in Mesa, AZ WEIGHT: 200 THROWS: R RESIDES: Menomonie, WI

SCHOOL: Florida Southern College SIGNED BY: Brett Dowdy HOW OBTAINED: Selected by Twins in 33rd round of 2014 First-Year Player Draft.

2016: Spent entire season with Single-A Fort Myers...named Florida State League Mid-Season All-Star...led team in games played and home runs...2015: Spent entire season with Single-A Cedar Rapids...named the Midwest League Player of the Week April 27 after hitting .409 (9-for-22) with two doubles, a triple, a home run and seven RBI in six games...named Twins minor league Player of the Week May 8 after hitting .560 (10-for-19) in six games...named Twins minor league Player of the Month for May after hitting .398 (35-for-88) with six doubles, three home runs and 16 RBI in 24 games...named a Midwest League Midseason All-Star...placed on the disabled list May 27 with a left ankle sprain and missed the remainder of the season...played for Melbourne in the Australian Baseball League following the season...2014: Collected two hits and four RBI in his professional debut...hit his first professional home run July 12 against Danville...had a season-high three hits and six RBI July 28...20 doubles led the Appalachian League...led the E-Twins and finished fourth in the Appy League with a .319 average (59-for-185)...PERSONAL: Son of Twins bench coach loe Vavra

YEAR	TEAM	AVG	G	AB	R	Н	2B	3B	HR	RBI	SH	SF	НВ	BB	SO	SB	CS	OBP	OPS
2014	Elizabethton	.319	50	185	32	59	20	1	1	34	0	1	5	18	37	1	2	.392	.846
2015	Cedar Rapids	.346	42	156	29	54	10	- 1	6	28	1	2	4	13	30	2	0	.406	.944
2016	Ft. Myers	.230	125	430	38	99	17	0	8	40	1	2	17	38	83	6	4	.316	.642
Minor	League Totals	.275	217	771	99	212	47	2	- 15	102	2	5	26	69	150	9	6	.352	.752

VOGELSONG, RYAN ANDREW

PITCHER

SFF PAGES 144-146

WADE, LAMONTE AARON OUTFIELDER

HEIGHT: 6-1 BATS: L BORN: 1/1/1994 in Baltimore, MD THROWS. I WEIGHT, 189 RESIDES: Owings Mill, MD

SIGNED BY: John Wilson SCHOOL: University of Maryland HOW OBTAINED: Selected by Twins in 9th round of 2015 First-Year Player Draft.

2016: Split season between Single-A Cedar Rapids and Single-A Fort Myers...combined to bat .293 (93-for-317) with eight home runs and 51 RBI in 88 games between two levels...Began season with Cedar Rapids and was named Midwest League Mid-Season All-Star after leading the league with a .439 on-base percentage...collected a hit in first 12 games of the season, and reached base in 29 consecutive games April 20 to May 30...one of six participants in the Midwest League All-Star Game Home Run Derby...transferred to Fort Myers June 22 but was inactive until July 1...placed on disabled list August 9 through remainder of season with bruised left hand...named Twins Organization All-Star by MiLB.com...named 26th-best prospect in Twins organization following the 2016 season by MLB.com...rated as the best athlete in Twins organization by Baseball America following the season...2015; Began his first professional season with Rookie Elizabethton...hit a triple in each of his first two games...named the Appalachian League Player of the Week August 10...transferred to Single-A Cedar Rapids September 2 and finished the season playing four games with the Kernels...named to the Appy League Postseason All-Star team...finished the season with the third most games (64) and third highest on-base percentage (.428) in the Appy League, as well as fourth most RBI (44) and hits (72) and the ninth highest batting average (.312)... PERSONAL: Attended the University of Maryland...made the transfer from first base to centerfield as a junior in 2015...finished second on the team with a .335 (53-for-158) batting average while his .453 on-base percentage led all Terrapins...stole seven bases, walked 30 times compared to striking out 20 and made just one error in the field...in the 2015 NCAA Tournament, was named the LA Regional Most Outstanding Player after hitting .400 (6-for-15) with two home runs in four games...attended St. Paul High School in Brooklandville, MD where he was a four-year letter-winner in baseball and basketball and was named to the 2012 Preseason Under Armour All-American Team and the 2012 Baltimore Sun All-Metro First-Team.

YEAR	TEAM	AVG	G	AB	R	H	2B	3B	HR	RBI	SH	SF	HB	BB	80	SB	CS	OBP	OPS
2015	Elizabethton	.312	64	231	36	72	8	5	9	44	1	3	3	46	34	12	1	.428	.934
	Cedar Rapids	.143	4	14	1	2	0	0	0	1	0	0	1	1	2	0	0	.250	.393
2016	Cedar Rapids	.280	56	207	32	58	6	3	4	27	0	5	5	44	27	5	3	.410	.806
	Ft. Myers	.318	32	110	17	35	8	1	4	24	0	3	4	10	17	1	1	.386	.904
Minor	League Totals	.297	156	562	86	167	22	9	17	96	1	- 11	13	101	80	18	5	.409	.868

WALKER, RYAN JOEL SHORTSTOP

HEIGHT: 6-1 BATS: I BORN: 3/26/1992 in Arlington, TX WEIGHT: 162 THROWS: R RESIDES: Arlington, TX

SIGNED BY: Marty Esposito SCHOOL: University of Texas at Arlington

HOW OBTAINED: Selected by Twins in 18th round of 2013 First-Year Player Draft.

2016: Split season between Single-A Fort Myers and Double-A Chattanooga...combined to bat .271 (103-for-380) with two home runs and 34 RBI between levels...Began season at Fort Myers before assignment to Chattanooga May 4...suffered broken right hand August 29 and missed remainder of season... 2015: Began season on the disabled list after an appendectomy April 1; reinstated May 23...spent entire season with Single-A Ft. Myers as the Miracle primary second baseman...2014: Spent the entire season with Single-A Cedar Rapids...played 39 games at second base and 31 at shortstop...PERSONAL: Played three seasons for UT Arlington...named Louisville Slugger Freshman All-American team...named Second-Team All-Southland Conference and was a member of the pre-season All-Southland Conference team...was a two-year varsity letterwinner at Arlington Martin High School...named First-Team All-District shortstop...batted .444 as a senior and .513 as a junior.

PITCHER

YEAR	R continued TEAM	AVG	G	AB	R	Н	2B	3B	HR	RBI	SH	SF	НВ	ВВ	SO	SB	cs	OBP	OPS
2013	Elizabethton	.267	42	135	18	36	4	0	1	14	0	3	0	17	27	4	1	.342	.661
	Cedar Rapids	.250	6	20	3	5	1	0	0	2	1	0	1	0	4	0	0	.286	.586
2014	Cedar Rapids	.239	76	268	38	64	8	4	0	24	1	5	1	23	60	9	3	.296	.595
2015	Ft. Myers	.269	83	301	32	81	7	3	0	23	6	6	2	19	53	9	6	.311	.623
2016	Ft. Myers	.262	24	84	10	22	0	2	0	4	0	0	0	10	20	1	1	.340	.650
	Chattanooga	.274	83	296	49	81	10	4	2	30	3	3	4	32	63	13	5	.349	.704
Minor	League Totals	.262	314	1104	150	289	30	13	3	97	11	17	8	101	227	36	16	.324	.644

WELLS, LACHLAN ROBERT PITCHER

 HEIGHT: 5-8
 BATS: L
 BORN: 2/27/1997 in Newcastle, AUS

 WEIGHT: 165
 THROWS: L
 RESIDES: Belmont South, AUS

 SIGNED BY: Howard Norsetter
 SCHOOL: -

HOW OBTAINED: Signed as an undrafted free agent, August 11, 2014.

2016: Spent entire season with Single-A Cedar Rapids...assigned to Elizabethton Twins on June 23 but did not make an appearance and was transferred to Cedar Rapids June 24...named Twins Minor League Player of the Week for July 30 after pitching 8.0 innings of two-hit shutout baseball, striking out nine in a win over Dayton on July 25...did not allow an earned run in final four regular season starts August 13 to September 17 at Wisconsin Rapids (5.0 IR) 3 ER, 9 K)...named 28th best prospect in Twins organization after 2016 season by M.B.com...2015: Began professional career with the GCL Twins...made 10 appearances (9 starts) for the GCL Twins...finished third among Twins minor leaguers in ERA (2.09)...PERSONAL: Identical Twin brother, Alex, is pitcher in the Orioles organization...grew up playing cricket before introduction to baseball at age 10...spent 2013-2015 offseasons playing for Sydney Blue Sox of Australian Baseball League.

YEAR	TEAM	W-L	ERA	G	GS	CG	SH	SV	IP	H	R	ER	HR	HB	BB	SO	WP	K/9	BAA
2015	GCL Twins	5-2	2.09	10	9	0	0	0	47.1	35	12	11	4	3	11	49	4	9.3	.207
2016	Cedar Rapids	6-4	1.77	12	12	0	0	0	71.1	57	21	14	4	4	16	63	2	7.9	.218
Minor	League Totals	11-6	1.90	22	21	0	0	0	118.2	92	33	25	8	7	27	112	6	8.5	.214

WELLS, TYLER AUSTIN
PITCHER
HEIGHT: 6-7
BATS: R
BORN: 8/26/1994 in Tulsa, OK

HEIGHT: 6-/
BAIS: R
BURN: 8/26/1994 in luisa, (
WEIGHT: 255
SIGNED BY: John Leavitt
SCHOOL: Cal State, San Bernardino
HOW OBTAINED: Selected by Twins in 15th round of 2016 First-Year Player Draft.

2016: Spent first professional season with Rookie Elizabethton...made 10 starts, including first career complete game shutout August 22 (7.0 IP< 1 hit, 2 BB, 14 K)...PERSONAL: Played three seasons at Cal State San Bernardino...finished his senior season leading CCAA in strikeouts (89)...finished with a 4-6 record and 2.84 ERA in 15 games — all starts...ranked third in the conference in innings pitched (92 innings) and ninth in ERA...his 89 strikeouts rank fourth in CSUSB history and innings rank eighth in school history...totaled 191 career strikeouts, ranking third in school history...accolades include striking out a career-high 12 in the season opener at Sonoma State, a one-hit shutout in a 4-0 win over Stanislaus State and two CCAA Pitcher of the Week honors...became Coyotes' first All-CCAA first-team starting pitcher honoree in 10 seasons.

YEAR	TEAM	W-L	ERA	G	GS	CG	SH	SV	IP	Н	R	ER	HR	НВ	BB	SO	WP	K/9	BAA
2016	Elizabethton	5-2	3.23	10	10	1	1	0	47.1	40	22	17	0	4	17	59	9	11.2	.223
Minor	League Totals	5-2	3.23	10	10	0.1	1	0	47.1	40	22	17	0	4	17	59	9	11.2	.223

WHEELER, JASON MACDONALD

HEIGHT: 6-6 BATS: L BORN: 10/27/1990 in Torrance, CA

WEIGHT: 255 THROWS: L RESIDES: Torrance, CA

SIGNED BY: Mike Eaglin SCHOOL: Loyola Marymount University (CA)

HOW OBTAINED: Selected by Twins in 8th round of 2011 First-Year Player Draft.

2016: Split the season between Double-A Chattanooga and Triple-A Rochester...combined to go 12-7, 3.30 ERA (169.1 IP, 62 ER) in 28 starts between the two clubs... Began season with Chattanooga but was transferred to Rochester April 27 after four starts, including 7.0 shutout innings against Birmingham in his final start April 22...named International League Mid-Season All-Star after going 6-2, 2.80 ERA (90.0 IP, 28 ER) in 14 first-half starts...led team in starts, wins and innings pitched... finished fifth in International League in ERA and tied for league lead in wins...2015: Split the season between Double-A Chattanooga and Triple-A Rochester...combined to go 5-10, 5.43 ERA (137.2 IP, 83 ER) in 25 starts between the two clubs...named the Southern League Championship MVP after going 1-0, 1.06 ERA (17.0 IP, 2 ER) in three appearances (2 starts) for the Lookouts in the Southern League playoffs... 2014: Started season at Single-A Ft. Myers... pitched first professional complete game shutout April 28 vs. Bradenton, allowing two hits with no walks and three strikeouts, earning the win...tied minor league career-high with 10 strikeouts June 16 vs. Bradenton (6.0 IP)...promoted to Double-A New Britain June 19...earned win in first Double-A start June 21 vs. Reading, allowing two runs on seven hits in 6.1 innings pitched with one walk and seven strikeouts...pitched 6.0-plus innings in 10 of 12 starts for Rock Cats...promoted to Triple-A Rochester July 25, made one start that same day vs. Indianapolis, allowing two runs on five hits in 5.0 innings pitched and did not factor into the decision; transferred back to New Britain July 29...went 3-1, 1.44 ERA (31.1 IP, 5 ER) with five walks and 30 strikeouts in five August starts for Rock Cats...combined to go 11-9, 2.67 ERA (158.1 IP, 47 ER) with 37 walks and 115 strikeouts in 26 starts between all three levels combined...led Twins minor leaguers in innings pitched (158.1) and was fourth in entire organization behind Phil Hughes (209.2), Kyle Gibson (179.1) and Ricky Nolasco (168.1)...added to Twins 40-man roster November 20...2013: Spent entire season with Single-A Ft. Myers and began season with five-game winning streak April 5-May 18...went 3-0, 2.68 ERA (37.0 IP, 11 ER) in six May starts...had second career 10-strikeout game August 12 at Jupiter (7.0 IP)...led the Miracle in starts (26), innings pitched (143.1) and strikeouts (91)...tied for first in Florida State League in starts and fourth in innings pitched...2012: Spent entire first professional season with Single-A Beloit...earned first win April 20 at South Bend, allowing two runs (1 earned) on four hits in 6.0 innings pitched...named Midwest League Player of the Week May 7, after going 2-0, 0,00 ERA (12.0 IP) with two walks and 11 strikeouts in two starts...went 7-1, 3,23 ERA (64.0 IP, 23 ER) in first 11 starts...named Twins minor league Player of the Week June 1, going 2-0, 1.08 ERA (13.0 IP, 7 ER) with 10 strikeouts in two starts...named Midwest League midseason All-Star...went 4-0, 2.03 ERA (31.0 IP, 7 ER) in five July starts...recorded first professional double-digit strikeout game, fanning 10 in 8.0 innings pitched, August 4 vs. Wisconsin...named left-handed pitcher on Twins MiLB.com organizational All-Star team...AMATEUR CAREER: Named the Northwoods League Pitcher of the Year for St. Cloud in 2010...went 8-1 for the River Bats with a league-leading 1.35 ERA; had a league-high 74 strikeouts and struck out 10 or more batters twice that summer...PERSONAL: Jason MacDonald Wheeler...2008 graduate of Torrance (CA) High School, playing baseball and basketball...named All-Area, All-League and All-CIF as senior in baseball...named Torrance High School Athlete of the Year as senior...named Most Outstanding Player in the Pioneer League as senior in basketball...attended Loyola Marymount University from 2009-11, going 7-8, 5.05 ERA (148.0 IP, 83 ER) with 52 walks and 96 strikeouts in 43 games (17 starts)...older brother Ryan, who was a teammate at LMU in 2009, played 2014 in Colorado and Los Angeles-AL's organizations.

WHEEL	LER continued																		
YEAR	TEAM	W-L	ERA	G	GS	CG	SH	SV	IP	Н	R	ER	HR	HB	BB	SO	WP	K/9	BAA
2012	Beloit	14-6	3.45	27	27	0	0	0	156.2	170	75	60	12	6	43	115	- 6	6.6	.281
2013	Ft. Myers	9-4	3.70	26	26	0	0	0	143.1	156	72	59	16	10	58	91	5	5.7	.284
2014	Ft. Myers	6-5	2.51	13	13	1	1	0	79.0	77	31	22	2	1	19	57	2	6.5	.253
	Rochester	0-0	3.60	1	1	0	0	0	5.0	5	2	2	0	0	2	3	0	5.4	.263
	New Britain	5-4	2.78	12	12	1	0	0	74.1	69	23	23	9	4	16	- 55	1	6.7	.242
2015	Rochester	1-7	6.58	15	15	1	0	0	78.0	104	69	57	- 11	5	24	40	2	4.6	.324
	Chattanooga	4-3	3.92	10	10	0	0	0	59.2	58	28	26	7	3	16	50	2	7.5	.252
2016	Chattanooga	1-1	1.88	4	4	0	0	0	24.0	20	9	. 5	0	1	3	22	2	8.3	.220
	Rochester	11-6	3.53	24	24	1	0	0	145.1	137	60	57	13	3	37	113	5	7.0	.245
Minor	League Totals	51-36	3.66	132	132	4	- 1	0	765.1	796	369	311	70	33	218	546	25	6.4	.268

WHITE, TAYLOR JOSEPH [T.J.]

INFIELDER

 HEIGHT: 5-10
 BATS: R
 BORN: 1/24/1992 in Las Vegas, NV

 WEIGHT: 200
 THROWS: R
 RESIDES: Las Vegas, NV

SIGNED BY: Ted Williams SCHOOL: University of Nevada - Las Vegas HOW OBTAINED: Selected by Twins in 18th round of 2014 First-Year Player Draft.

2016: Split the season between Single-A Fort Myers and Double-A Chattanooga...combined to bat .248 (107-for-431) with seven home runs and 52 RBI in 117 games between two levels._assigned to Single-A Fort Myers April 4...transferred to Chattanooga April 14...transferred back to Fort Myers June 6 after batting .145 (16-for-10) in 34 games...returned to Chattanooga August 9 and batted .310 (27-for-87) in 24 games after assignment...2015: Began season with Single-A Cedar Rapids... transferred to Single-A Ft. Myers July 10...transferred back to Cedar Rapids August 3...finished the season with the fourth lowest plate appearance-per-strikeout rate in the Midwest League...hit .327 (52-for-159) with 19 extra-base hits the second half of the season...2014: Played in eight games for the GCI Twins before being transferred to Rookie Elizabethton August 18...PERSONAL: Was a two-time Second-Team All-Mountain West Conference at UNLV...finished 2014 with a .318 average and 38 RBI to go along with 46 runs...was a three-year letterman at national power Bishop Gorman High School, who won four consecutive Nevada State Championships and a No. 6 ranking by Baseball America in 2011...played every position in the infield for Gorman...went 16-2 with 120 strikeouts in 83.0 innings during his junior and senior seasons...hit 15 home runs and notched 116 RBI over his final two seasons...earned the Louisville Slugger award at the 2009 Legion World Series.

YEAR	TEAM	AVG	G	AB	R	Н	2B	3B	HR	RBI	SH	SF	НВ	BB	SO	SB	CS	OBP	OPS
2014	GCL Twins	.148	8	27	2	4	0	0	0	1	0	1	1	4	4	0	0	.273	.421
	Elizabethton	.294	5	17	2	5	1	0	0	1	0	0	0	4	2	0	0	.429	.782
2015	Ft. Myers	.171	20	70	4	12	1	0	0	2	0	2	0	3	17	0	1	.200	.386
	Cedar Rapids	.266	106	380	45	101	22	6	2	52	1	7	16	43	49	13	4	.359	.730
2016	Ft. Myers	.274	59	234	37	64	12	2	7	30	1	1	8	18	51	3	3	.345	.777
	Chattanooga	.218	58	197	29	43	6	4	0	22	0	2	6	16	48	9	0	.294	.583
Minor	League Totals	.248	256	925	119	229	42	12	9	108	2	13	31	88	171	25	8	.329	.677

WHITEFIELD, AARON JAMES

OUTFIELDER

 HEIGHT: 6-4
 BATS: R
 BORN: 9/2/1996 in Brisbane, Queensland, AUS

 WEIGHT: 200
 THROWS: R
 RESIDES: Alexandra Hills, Queensland, AUS

SIGNED BY: Howard Norsetter SCHOOL: -HOW OBTAINED: Signed as an undrafted free agent, May 19, 2015.

2016: Spent entire season with GCL Twins...led team in hits, walks and stolen bases...named Gulf Coast League Post-Season All-Star...batting average ranked fifth-best in GCL...assigned to Rookie Elizabethton from GCL Twins September 4...2015: Began career with GCL Twins...played in only seven games after visa issues delayed arrival...PERSOMAL: Played softball for the Australian national team prior to signing with Twins...spent 2015 offseason playing for Brisbane Bandits of the Australian Baseball League, earning a spot in the ABL All-Star Game.

YEAR	TEAM	AVG	G	AB	R	H	2B	3B	HR	RBI	SH	SF	НВ	BB	SO	SB	CS	OBP	OPS
2015	GCL Twins	.167	7	18	1	3	0	0	0	1	0	0	0	2	4	1	0	.250	.417
2016	GCL Twins	.298	51	191	30	57	7	0	2	17	1	2	4	19	47	31	9	.370	.736
Minor	League Totals	.287	58	209	31	60	7	0	2	18	2.13	2	4	21	51	32	9	.360	.709

SAVES RULE

Credit a pitcher with a save when he meets all three of the following conditions:

- (1) He is the finishing pitcher in a game won by his club; and
- (2) He is not the winning pitcher; and
- (3) He qualifies under one of the following conditions:
 - (a) He enters the game with a lead of no more than three runs and pitches for at least one inning; or
 - (b) He enters the game with the potential tying run either on base, at bat or on deck; or
 - (c) He pitches effectively for at least three innings.

No more than one save may be credited in each game.

It is considered a 'blown save' when a pitcher who has entered a game in a save situation departs with the save situation no longer in effect because he has given up the lead. If the save situation still exists when he leaves the game, he is not charged with a save opportunity. And, if he has not given up the lead when he leaves the game, even though the save situation may no longer exist, he is not charged with a save opportunity.

HEIGHT: 6-3 BATS: R BORN: 1/11/1993 in Murfreesboro, TN WEIGHT: 232 THROWS: R RESIDES: Murfreesboro, TN

SIGNED BY: Alan Sandberg SCHOOL: Vanderbilt University
HOW OBTAINED: Selected by Twins in 12th round of 2015 First-Year Player Draft.

2016. Assigned to Single-A Cedar Rapids April 3 and spent entire season there...named Twins Minor League Player of the Week July 16 after batting .444 (8-for-18) with three home runs and 12 RBI in five games...named Twins Minor League Player of the Month for July after batting .310 (31-for-100) with nine doubles, eight home runs and 24 RBI...led Midwest League in RBI and finished second in home runs, tied for second in total bases, third in extra-base hits, fourth in runs scored and and fifth in slugging percentage...11 of 86 RBI came in final four regular season games, including two home runs and seven RBI in final game September 5...named Midwest League Offensive Player of the Week for August 29 to September 5, batting, 333 (10-for-30) with four home runs, 11 RBI and seven runs...batted .268 (69-for-257) with 15 home runs in second half...batted .411 (7-for-17) with one double and two triples in five posteason games...named Twins Organization All-Star at first base by MiLB.com...2015. Began professional career with Rookie Elizabethton...PERSONAL: Attended Vanderbilt University from 2012-15, redshirting in 2012... led the 'Dores to back-to-back College World Series Title game appearances, losing to the University of Virginia in 2015 and defeating the Cavaliers in 2014...hit a seventh inning home run to break up a no-hit bid and lead Vanderbilt to a 1-0 victory over TCU during the 2015 College World Series...drove in a career-high six runs vs. Radford June 1 in NCAA regional championship game and was named to Nashville NCAA Regional All-Tournament team...hit. 316 on the season and led the 'Dores with 68 RBI and tied for the team lead in home runs (15)...hit .260 (61-for-235) with 14 doubles, three triples, five home runs and 44 RBI as a redshirt sophomore... went 3-for-23 with seven walks, three RBI and four runs scored during the College World Series while helping lead Vanderbilt University to their first NCAA baseball championship...earned Freshman All-SEC honors after batting .305 with five doubles, five hom

YEAR	TEAM	AVG	G	AB	R	H	2B	3B	HR	RBI	SH	SF	НВ	BB	SO	SB	CS	OBP	OPS
2015	Elizabethton	.194	13	36	5	7	2	0	1	8	0	1	1	7	13	0	0	.333	.666
2016	Cedar Rapids	.259	128	501	75	130	27	8	19	86	3	6	3	55	125	7	1	.333	.792
Minor	League Totals	.255	141	537	80	137	29	8	20	94	3	7	4	62	138	7	- 1	.333	.783

WIMMERS, ALEX MICHAEL

PITCHER

SEE PAGES 147-148

YNDA, HUASCAR JOSE PITCHER

HEIGHT: 6-3 BATS: R BORN: 5/28/1998 in Puerto Plata, DR
WEIGHT: 175 THROWS: R RESIDES: Puerto Plata, DR
SIGNED BY: Fred Guerrero SCHOOL: - -

HOW OBTAINED: Signed as an undrafted free agent, July 2, 2014

2016: Assigned to GCL Twins on June 3 and spent entire season there...led team in starts and strikeouts, and finished third in innings pitched...finished tied for second in games started among GCL pitchers, and .228 opponent batting average was fifth-best...9.0 strikeouts per nine innings ranked second in GCL among qualified pitchers...2015: Began professional career with the DSL Twins in the starting rotation...tied for team lead in starts, had the second lowest ERA among DSL Twins starters...rated as the 25th best prospect in the Twins system by Baseball America following the season...2014: Named the 27th best prospect in the Twins system by Baseball America entering 2015.

YEAR	TEAM	W-L	ERA	G	GS	CG	SH	SV	IP	H	R	ER	HR	НВ	BB	SO	WP	K/9	BAA
2015	DSL Twins	2-5	2.70	14	14	0	0	0	56.2	43	25	17	1	4	30	47	10	7.5	.207
2016	GCL Twins	3-5	3.18	11	11	0	0	0	51.0	44	22	18	1	4	12	51	3	9.0	.228
Minor	League Totals	5-10	2.93	25	25	0	0	0	107.2	87	47	35	2	8	42	98	13	8.2	.217

HARMON KILLEBREW AWARD - MINOR LEAGUE COMMUNITY SERVICE

Given annually to a player from each of the full season affiliates. Each player is nominated by their respective general manager for their service within the affiliate's community. A plaque is awarded, in addition to an on-field presentation.

2011

Rochester -- Kyle Gibson New Britain -- Bobby Lanigan Ft. Myers -- Reggie Williams Beloit -- Ryan O'Rourke

2012

Rochester -- JR Towles New Britain -- Shawn Roof Ft. Myers -- Andy Leer Beloit -- Corey Williams

2013

Rochester -- Brian Dinkelman New Britain -- Dan Rohlfing Ft. Myers -- Stephen Wickens Cedar Rapids -- Niko Goodrum

2014

Rochester -- Logan Darnell New Britain -- Tony Thomas Ft. Myers -- Tim Shibuya Cedar Rapids -- Tanner Vavra

2015

Rochester -- Logan Darnell Chattanooga -- Tim Shibuya Ft. Myers -- Tanner Vavra Cedar Rapids -- Jared Wilson

2016


Rochester -- Logan Darnell Chattanooga -- David Hurlbut Ft. Myers -- Trey Vavra Cedar Rapids -- Nelson Molina

TWINS TERRITORY, WE'VE GOT YOUR BASES COVERED.

Here's to a Fantastic 2017 season!







The Minnesota Twins moved into their new home, Target Field, prior to the beginning of the 2010 season. The ballpark is a modern architectural expression, a dichotomy of Minnesotans' cosmopolitan lifestyle so rooted in nature and the outdoors. The stone and glass landmark, topped by a metal-clad, sculpted roof canopy, is chiseled into downtown Minneapolis on one of Major League Baseball's smallest sites. The ballpark's urban appeal is enhanced with immediate access to light rail and commuter rail, bridging the site to its urban surroundings and spurring development in the western corner of downtown.

Target Field proved to be one of the premier sporting and entertainment venues in the Upper Midwest, and one of the most unique, spectacular parks in all of Major League Baseball. Here is a list of features that helped to make it unlike any other baseball experience in America.

Approximate Capacity

Seating in Lower Level

Seating in Upper Level

Seating in Club Level

Concourse Width

(main)

Concourse Width

(unner)

Restrooms

38.885

18.935

14 703

5.247

40 feet

26-44 feet

401 (w) 266 (m)

MATERIALS

Native Minnesota limestone forms the mass of the ballpark's exterior façade. Glass and metal details punctuate the limestone surface, creating a sophisticated composition. In addition, whenever possible, the ballpark and surrounding areas incorporated Minnesotanative flowers, trees and shrubs.

SEATING

Target Field features one of the closest seating bowls to the playing field in all of Major League Baseball. Seats in Target Field feature more leg room and are articulated towards the field of play. Target Field features more aisles with fewer seats per row.

CONCOURSE

The ballpark features a 360-degree open main concourse giving fans an uninterrupted view of the playing field.

CLIMATE/SHELTER

The Twins are committed to providing a comfortable experience for the fans—even when our weather is less than perfect. Fans are able to take advantage of heated concessions, restrooms, and restaurant and lounge areas found on each ballpark level including the Terrace level. Target Field's roof canopy—one of the largest in baseball—provides added protection.

CELEBRATING MINNESOTA'S RICH BASEBALL HERITAGE

Minnesota's new ballpark celebrates the heritage and history of the game across the Upper Midwest. The ballpark includes tributes to the great Twins teams and players from the past, as well as other Minnesota baseball icons.



TARGET FIELD PROJECT COSTS

BALLPARK Construction	MINNESOTA TWINS	HENNEPIN COUNTY	TOTAL
Original Budget	\$130 million	\$260 million	\$390 million
Ballpark Enhancements	\$50 million	\$0	\$50 million
Infrastructure	\$23 million	\$90 million	\$112 million
Total	\$203 million	\$350 million	\$552 million

- The Minnesota Twins approved increases of \$45.5 million for fan amenities and ballpark enhancements. Additionally, the Twins provided 4.5 million of funding for Target Plaza, which was matched by Target Corporation.
- The Minnesota Twins provided \$15 million of additional funding for public infrastructure costs in 2009-2010.
- Since Target Field opened in 2010, the Minnesota Twins have exclusively funded more than \$23 million in enhancements
 to the balloark and surrounding areas.
- In 2017, the Minnesota Ballpark Authority (MBA) approved allocation of \$1.625 million from the joint MBA-Twins Capital Reserve Fund to cover costs associated with the conversion to LED stadium lights.

TARGET OFIELD By The Numbers

ADDRESS 1 Twins Way, Minneapolis, MN 55403

OWNERS Minnesota Ballpark Authority

CONCESSIONAIRE Delaware North Sportservice

ARCHITECT Populous (Kansas City), in association with HGA Architects (Minneapolis)

- 297,864 architect hours spent designing the project
- Ballpark size is just over 1 million square feet (10.5 acres) built on an 8-acre site

CONSTRUCTION Mortenson (Minneapolis)

- 55,000 cubic vards of cast-in-place concrete used to build the ballpark
- . 4,900 tons of structural steel used
- . 500,000 masonry bricks used
- . 36,000 feet of field tubing to heat the playing field
- 352 miles of cable (a/v, broadcast, fiber optic) in the building
- 66,805 square feet of the canopy over the seating bowl
- 70.419 lineal feet of stadia risers
- 2,000,000 total labor hours; 3,500 total trades people; 800 peak workforce

PLAYING FIELD Four-way blend of Kentucky Bluegrass

FIELD LIGHTS LED technology; count of approximately 512

SUITES 51 Suites, 3 Skyline Suites, 8 Event Suites

ELEVATORS AND ESCALATORS 16 elevators / 11 escalators

6 retail stores on site

48 degrees, the minimum temperature at which the playing field is kept in season

46 feet, the height of the Minnie & Paul home run sign celebration sign

46 feet, the distance from home plate to the first row of seats

827 bicycle storage locations within 200 yards of the ballpark

55,000 flappers on "the Wave" art piece located on Target Plaza









MINNESOTA TWINS - DAKTRONICS SCOREBOARDS

	MAIN VIDEO BOARD	RIGHT FIELD VIDEO BOARD
• Display Size	57' high x 101' wide	28' high x 50' wide
 Resolution 	1,080 lines	552 lines by 984 columns

TARGET FIELD VIDEO	DISPLAY SIZE
Ribbon Board	8 displays totaling 1,230 linear feet
Out-of-Town Scoreboard	12' x 109' real-time display
Bullpen Board	8'6" x 16' display showing stats
Twins Tower	100' high x 5' wide x 11' deep 4,300 LED strips on all four sides



TARGET O FIELD

The Timeline

April 25, 2005 - Minnesota Twins and Hennepin County announce they have agreed on a proposal to fund and construct a new ballpark in downtown Minneapolis.

May 26, 2006 - Governor Tim Pawlenty signs ballpark bill in on-field ceremony.

November 17, 2006 – Twins announce the project team chosen to lead the construction of the new ballpark scheduled to open 2010. The team includes design architect HOK Sport, local architect HGA Architects, and construction manager Mortenson Construction.

April 12, 2007 — Design of the new Minnesota Twins-Hennepin County ballpark is officially presented to the Hennepin County Board.

May 15, 2007 - Twins announce the first site clearing activity has begun at the location of the new Twins ballpark in partnership with Hennepin County, the Minnesota Ballpark Authority and Mortenson Construction

August 1, 2007 - Twins reschedule the ballpark groundbreaking ceremony due to the collapse of the I-35W Bridge.

August 30, 2007 - Twins officially break ground at the new ballpark site in Minneapolis.

November 9, 2007 — Minnesota Ballpark Authority approves the final design plans for the new Twins ballpark. The authority also authorizes the final payment for the property.

November 27, 2007 - Wins announce that Vetter Stone Company of Mankato will supply the 100,000 square feet – or 100 semi-truck loads – of limestone that will cover the facade of the downtown ballpark.

January 23, 2008 – First main concourse concrete pour is conducted along the 7th Street bridge side of the site.

February 12, 2008 – Twins ownership announces that it will fund \$22 million in additional upgrades to the new ballpark, used to upgrade the exterior stone, the canopy and the scoreboard, as well as add more bathrooms and comfort areas.

April 8, 2008 — Twins announce an eight-year partnership with Delaware North Companies Sportservice to provide all food, beverage and retail merchandise service at the new ballpark in downtown Minneapolis.

September 15, 2008 - Target Corporation and the Minnesota Twins announce an agreement on an exclusive 25-year partnership that includes the naming rights for Target Field.

October 23, 2008 — Twins announce that Daktronics from Brookings.

S.D., has been selected to design and build a multi-million dollar, integrated video, scoring and advertising display system at Target Field.

February 11, 2009 — Twins and Target unveil design plans for Target

Plaza, the gateway to Target Field.

May 15, 2009 – Twins ownership approves \$55 million in additional funding for fan enhancements at Target Field.

June 5, 2009 - Twins and Mortenson hold a topping off ceremony where the final piece of structural steel is installed in the left field

canopy. Target Field's structure is now complete. August 24-28, 2009 - Field grass installation begins at Target Field. December 8, 2009 – Target Field project team recognized for developing unprecedented access for disabled fans.

December 23, 2009 - Official last day for Twins Front Office at the Metrodome

January 4, 2010 - Mortenson hands the key to Target Field over to the Twins on the first official day of business at the new ballpark. January 22, 2010 - The city of Minneapolis, the Twins, the Minnesota

Ballpark Authority and Hennepin County unveil "Twins Way," renaming a stretch of 3rd Avenue North in Downtown Minneapolis. March 27, 2010 — The Minnesota Golden Gophers baseball team hosts Louisiana Tech in an exhibition game at Target Field. It is the first time

Target Field is open to the general public.

April 2-3, 2010 – The Twins host the St. Louis Cardinals for two exhibition games at Target Field. The Cardinals won the first game 8-4 with the Twins prevailing in the second game by a score of 8-3. April 12, 2010 — The first official game is played at Target Field between the Twins and the Boston Red Sox. The Twins won the contest by a score of 5-4

September 21, 2010 — Twins clinch AL Central; attendance surpasses three million mark for the second time in club history.

November 10, 2010 - Target Field enhancements for 2011 announced; radiant heat, right field video board and Twins Tower.

September 21, 2011 - Twins surpass three million attendance mark for the third time in club history.

November 14, 2011 – Twins announce first Target Field concert to be held July 8, 2012 featuring Kenny Chesney and Tim McGraw.

December 13, 2011 – Twins earn LEED Silver certification for

operations/maintenance less than two years after receiving Silver certification for new construction. The Twins became the first professional sports franchise to earn both certifications.

January 24, 2012 – Thomson Reuters joins the elite roster of the Minnesota Twins, serving as the title sponsor for the Champions Club.

April 14, 2012 – The Minnesota Twins unveil a bronze statue of former Twins first baseman Kent Hrbek outside of Gate 14 at Target Field.

May 24, 2012 — The Minnesota Twins Community Fund and Roots for the Home Team announce a first-of-its-kind partnership that brings fresh, locally-grown produce to Target Field. Grown by youth from ethnically diverse areas of the Lwin Cities, the produce is used to create tasty salads available to fans at Target Field.

July 8, 2012 – Target Field hosts its first concert featuring Kenny Chesney and Tim McGraw's "Brothers of the Sun" tour. The inaugural concert draws 43,897 fans - at the time, an attendance record for the facility.

July 26, 2012 – The Minnesota Twins, in partnership with MLB Advanced Media (MLBAM), launch "At the Plate," MLB's first-ever team-based mobile application available only at Target Field.

August 29, 2012 - Commissioner Allan H. (Bud) Selig announces at a press conference at Target Field that the Minnesota Twins will host Major League Baseball's 2014 All-Star Game.

October 3, 2012 – The Minnesota Ballpark Authority approves upgrades to the right field bleacher section of Target Field.

April 2, 2013 — The Twins and Great Clips unveil the "Great Clips Great Seats" seating section at Target Field. Located in the right field corner, is designed to be an exciting destination for both group and single-game ticket purchasers; similar to the Budweiser Roof Deck

July 1, 2013— The Twins announce that they will host TwinsFest at Target Field for the first time ever in 2014.

July 12, 2013 – Target Field hosts its second concert featuring Kenny Chesney and Zac Brown Band's "No Shoes Nation" tour. 43,940 attended, setting a Target Field record.

July 26, 2013 – The Twins and 96.3 K-TWIN host the first-ever Skyline Music Festival at Target Field, drawing 6,752 fans for an amphitheatre-style concert featuring: "The LP" tour.

August 26, 2013 – Twins and Delaware North Sportservice launch their new food

truck, the "Taste of Target Field," bringing the heralded local fare at Target Field out into the community.

January 24-26, 2014 — The Twins host TwinsFest at Target Field for the first time in the event's longstanding history.

April 7, 2014 - Twins unveil the Twins Digital Clubhouse in the U.S. Bank Home Run Porch

May 17, 2014 – The Twins, Hennepin County, the City of Minneapolis and Metro Transit celebrate the Grand Opening of Target Field Station.

May 18, 2014 — The Twins dedicate the Press Conference Room at Target Field in Sid Hartman's name as part of their Sid Hartman Day celebration.

June 8, 2014 – The Twins unveil a bronze statue of longtime mascot T.C. on Target Plaza.

July 13, 2014 – The Twins and the City of Minneapolis unveil the new locations of Kirby Puckett Place and Rod Carew Drive. Formerly located near the H.H.H. Metrodome, the streets are relocated near the Twins' home at Target Field.

July 15, 2014 — Target Field and Major League Baseball host the 85th MLB All-Star Game, a 5-3 win by the American League. Twins closer Glen Perkins earns the save for the AL in front of 41,048 fans.

August 2, 2014 — Target Field hosts its third concert featuring Paul McCartney's "Out There" tour.

August 8-9, 2014 — The Twins host back-to-back nights of the Skyline Music Festival at Target Field. Indie Night on Friday, August 8 features Andrew Bird, The New Pornographers, Thao & The Get Down Stay Down, S. Carey and Martin Dosh. Night two of the Skyline Music Festival on August 9 featured Melissa Etheridge, O.A.R., The Rembrandts, Gear Daddies and The Honeydogs.

March 10, 2015 - The Twins and Barrio announce a new partnership that includes branding of a new bar/restaurant located adjacent to the left-field foul pole (inside Gate 6) at Target Field.

July 18-19, 2015 — The Twins host back-to-back nights of Kenny Chesney's "The Big Revival" tour and Jason Aldean's "Burn It Down" tour at Target Field. August 7, 2015 — The Twins and Go 96.3 FM host Go Fest '15 featuring Matt and Kim, Cold War Kids, Yelawolf, Big Data, MS MR, Meg Myers, Allan Kingdom, Enemy Planes and RAC.

October 26, 2015 – The Twins unveil plans for multi-level centerfield gathering spaces to be open in 2016 – upper level club for all fans called Minnie & Paul's and lower tier club for season ticket holders called CATCH.

December 16, 2015 - The Twins announce fan safety plans for 2016 season that include protective netting, extending approximately seven-feet high and run the length of first and third base dugouts.

May 28, 2016 - The Twins host Zac Brown's "Black Out the Sun" tour with guests Drake White & The Big Fire.

June 25, 2016 - The first-ever soccer game played between Minnesota United FC and Club Leon. Club Leon won the match by a score of 4-2. October 14, 2016 - The Twins announce plans to host a Division III football game between St. Thomas and Saint John's to be played on September 23, 2017. Off-season, 2016-17 - The Twins install new LED lighting technology reducing fixture count from 746 to approximately 512. Approximately reducing energy use by 55% for the field lighting. LED fixtures were also installed to light the underside of the canopy, allowing for flexibility to change colors as desired.

TARGET O FIELD Firsts

TARGET FIELD FIRST INFORMATION:

First Game	
Weather for First Game	65 degrees nartly cloudy
First Pitch	
First Game Attendance	
First Pitcher	
First Hit	
First Double	
	Jason Kubel, MIN – April 12 off Scott Atchison (7th inn.)
First Home Run by Opponent	Dustin Pedroia, BOS – April 14 off Kevin Slowey (5th inn.)
First Grand Slam	
First Inside-the-Park Home Run	Curtis Granderson, NYY — August 21, 2011 off Jose Mijares (7th inn.)
First Reviewed HR	April 12 – 4th inn., Mike Cameron foul ball stood as called
First RBI	Michael Cuddyer, MIN – April 12 (1st inn.)
First Walk	Denard Span, MIN – April 12 (1st inn.)
First Stolen Base	Nick Punto, MIN – April 12 vs. BOS (2nd inn.) off Lester
First Strikeout	Batter: David Ortiz, BOS, Pitcher: Carl Pavano, MIN– April 12 (2nd inn.)
First Loss	
First Complete Game	Nick Blackburn, MIN – May 4 vs. DET (9.0-11-3-3-1-2)
	BAL over MIN, 2-0 (Bergesen/Ohman/Uehara/Simon), May 6
First Triple Play	N/A
	April 12-15 – Minnesota over Boston, 2-1 in four days
First Series Sweep	May 3-5 — Minnesota over Detroit in three games



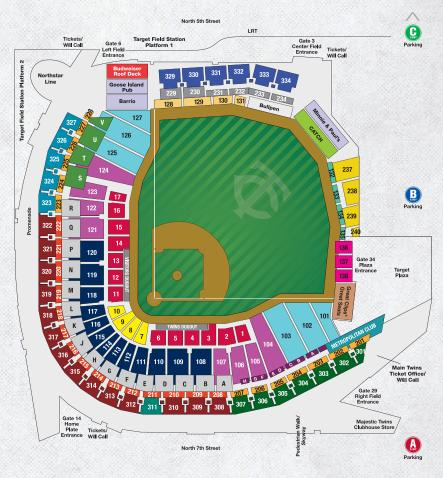
TARGET FIELD FIRST FOR TWINS PLAYER INFORMATION:

First Ditch	
First Ditchor	
First Potter	Denard Span – April 12 vs. BOS
	Orlando Hudson – April 12 vs. BOS off Jon Lester (1st inn.)
	Denard Span – April 12 vs. BOS (1st inn.)
	Joe Mauer – April 12 vs. BOS off Jon Lester (2nd inn.)
	Justin Morneau – April 12 vs. BOS 011 Juli Lester (211d 1111.)
First forme Run	
First bride the Deal Home Dun	
FIRST INSIDE-THE-PARK HOME KUN	Eduardo Nunez – June 2, 2016 vs. TB off Matt Moore (1st inn./leadoff)
FIRST RBI	Michael Cuddyer – April 12 (1st inn.)
	Denard Span – April 12 (1st inn.)
	Orlando Hudson – April 12 vs. BOS (2nd inn.) by Jon Lester
	Nick Punto – April 12 vs. BOS (2nd inn.) off Jon Lester
	Kevin Slowey – April 14 vs. BOS (5.0-5-3-3-4-5)
	Jon Rauch – April 12 vs. BOS (1.0-0-0-0-0)
First Complete Game	Nick Blackburn – May 4 vs. DET (9.0-11-3-3-1-2)
First Shutout	MIN over BAL, 6-0 (Blackburn/Guerrier/Rauch), May 9
First Triple Play	N/A
First Minnesota Twins Loss.	
	April 12-15 – Minnesota over Boston 2-1 in four days
First Minnesota Twins Series Sweep	

^{*} All dates are from the 2010 season, unless noted

TARGET O FIELD

Seating Diagram





TARGET OFIELD The Accolades



GREEN PROJECT OF THE YEAR AWARD

Awarded by Recycling Association of Minnesota to recognize a special green project in Minnesota demonstrating outstanding environmental results and innovation by reducing environmental issues

#1 SPORTS STADIUM EXPERIENCE IN NORTH AMERICA

Awarded by ESPN The Magazine as the #1 professional sports stadium, from a field of 122 venues BALLPARK OF THE YEAR

Awarded by Ballpark Digest for the best developments in baseball, based on nominations from the baseball community DESIGN HONOR AWARD

Awarded from the Minnesota Society of Landscape Architects

AMERICA'S TRANSPORTATION AWARD

Awarded for Innovative Management for Destination Target Field by American Association of State Highway and Transportation Officials

ACCESS AWARD

Awarded by Minnesota State Council on Disability on recognition of outstanding contributions on behalf of people with disabilities and for outstanding solutions that eliminate or reduce barriers for persons with disabilities

LEED SILVER CERTIFICATION FOR CONSTRUCTION AND OPERATIONS

Awarded by U.S. Green Building Council as the first professional sports facility to receive LEED (Leadership in Energy & Environmental Design) Silver Certification for both construction and operations

SPORTS FACILITY OF THE YEAR AWARD

Awarded by Sports Business Journal and Sports Business Daily to new, renovated or established sports facilities in North America whose primary function is hosting and staging sporting events

STORMREADY SUPPORTER

Awarded by the National Weather Service as the first sports facility in Minnesota to help arm America's communities with the communication and safety skills needed to save lives and property before and during the event

GRAND AWARD FOR ENGINEERING EXCELLENCE

Awarded from the American Council of Engineering Companies, ACEC called it the perfect "squeeze play". Challenged with transforming an 8.5-acre site characterized as "too small and virtually unbuildable," the project team devised structural components that extended the facility over an adjoining rail line, two commuter lines and a major highway





FOOD RECOVERY CHALLENGE ACHIEVEMENT AWARD

Awarded by United States Environmental Protection Agency for donating food and recycling food scraps to reduce waste, feed the needy and save money. Award winners have prevented more than 350 tons of food scraps from entering landfills

COMMUNITY INNOVATOR AWARD

Awarded by The Arc Minnesota to an individual, organization, or business that has developed a unique program, service, or idea that increased the community inclusion or self-determination of persons with intellectual and developmental disabilities and their families



THE CITY OF MINNEAPOLIS - ERIK PETERSON ADVOCACY AWARD

The City of Minneapolis' Advisory Committee on People with Disabilities brings awareness to disability employment issues as well as issues important to residents living with disabilities



MIDWEST'S BEST PROJECT

Presented by the Engineering News-Record, Target Field Station received an Award of Merit in recognition for outstanding design and construction in the Transportation category

HONOR AWARD FOR REGIONAL & URBAN DESIGN

Awarded by The American Institute of Architects, Target Field Station received the Institute Honor Award for its role in changing the culture of the transit model, especially as it relates to the ballpark and the surrounding district







THE "GREENEST" BALLPARK IN AMERICA

In 2010, the U.S. Green Building Council awarded Target Field **LEED** (Leadership in Energy & Environmental Design) Silver Certification for New Construction, making it the second major league ballpark in the United States to achieve that status. Less than two years after earning LEED Silver certification for New Construction, the Minnesota Twins became the first professional sports franchise to also attain LEED Silver Certification for the Operation and Maintenance of their facility.

gogreen gogreen

TWINS SUSTAINABILITY STATEMENT

The Minnesota Twins organization believes our future success-both on and off the field-is built on a business model that embraces operational efficiency, environmental stewardship and social responsibility. We honor the power of sport by leading through example, and we will continue to use sport to inspire, build the best fan experience and

cause no unnecessary harm, working with our fans, community, suppliers, partners and employees to have a positive influence in the world.

CAPTURING AND REUSING RAINWATER

Through a custom-designed Rain Water Recycle System provided by Minneapolis-based Pentair, the Minnesota Twins have captured, purified and reused more than 8,410,511 total gallons of rainwater, drastically reducing the use of municipal water at Target Field. The majority of the recycled rainwater was used to wash down the seating bowl attached to the main concourse.

RECYCLING AND CONVERTING WASTE TO ENERGY

Through aggressive recycling and waste-to-energy programs, the Twins have kept more than 8,255 tons of waste out of local landfills from 2011 to 2016.

- 2,755 tons of trash have been sent to the Hennepin Energy Recovery Center
- 3,213 tons of waste have been recycled from Target Field
- 2.288 tons of organic materials have been composted and diverted from landfills

In 2017, the Twins will seek help from fans in increasing the amount of recycled organic materials, further reducing the amount of waste produced at Target Field.

DONATING UNUSED FOOD TO LOCAL CHARITIES

The Minnesota Twins and concession partner Delaware North Companies Sportservice donated more than ten tons of food to local charities each season. Through a partnership with Rock and Wrap It Up! Inc., representatives from Joseph's Storehouse in Brooklyn Park boxed up all prepared but untouched meals at Target Field, donating the unused food from Target Field to local charities. Throughout the partnership, the Twins have donated:

- 213,622 hot dogs and brats
- 34,895 hamburgers
- . 16,599 chicken breasts

To date, these efforts have kept more than 39 TONS of waste out of local landfills.





TARGET O FIELD The Statues

Designed by Bill Mack, the Target Field statues depict eight of the greatest influences in Minnesota Twins history. Each person, while standing over seven feet tall, is featured in an iconic pose, from Harmon Killebrew's powerful swing to Kirby Puckett's signature World Series post-home run celebration. Located near the entrances to the ballpark, these Twins statues are on display to greet fans whenever they visit Target Field.

ABOUT THE ARTIST

Bill Mack, who makes his home in Minneapolis, has worked for over 20 years mostly as a commissioned artist. He has created works for the Figure Skating Hall of Fame, the Cowboy Hall of Fame and both the Hockey Hall of Fame in Canada and the U.S. Hockey Hall of Fame.



RODCAREW

Located outside Gate 29, near 7th Street, Carew's statue was dedicated on April 2, 2010.



HARMONKILLEBREW

Located on Target Plaza, Killebrew's statue was dedicated on April 3, 2010.



KIRBYPUCKETT

Located on Target Plaza, outside Gate 34, Puckett's statue was dedicated on Opening Day, April 12, 2010.



CARLGELOISEPOHLAD

Located on Target Plaza, outside Gate 34, Carl and Eloise Pohlad's statue was dedicated on October 3, 2010.



CALVINGRIFFITH

Located outside Gate 29, Griffith's statue was dedicated on September 3, 2010.



TONYOLIVA

Located outside Gate 6, Oliva's statue was dedicated on Opening Day, April 8, 2011.



KENTHRBEK

Located outside Gate 14, Hrbek's statue was dedicated on April 14, 2012.



TOMKELLY

Location and date to be announced during 2017 season.

	TARGET FIELD CONCERTS	
DATE	TOUR	ATTENDANCE
July 8, 2012	"Brothers of the Sun" tour featuring Kenny Chesney, Tim McGraw with	43,897
	Grace Potter & The Nocturnal and Jake Owen	
July 12, 2013	"No Shoes Nation" tour featuring Kenny Chesney, Zac Brown Band, Eli Young Band and	43,940
	Kacey Musgraves	
July 26, 2013	The Skyline Music Festival featuring "The LP" tour with Soul Asylum,	6,752
2000	Big Head Todd and the Monsters, Matthew Sweet and Gear Daddies	
August 2, 2014	Paul McCartney's "Out There" tour	
August 8, 2014	The Skyline Music Festival featuring Thao & The Get Down Stay Down, Dosh, S. Carey	2,967
0.1100.00	The New Pornographers and Andrew Bird	
August 9, 2014	The Skyline Music Festival featuring Melissa Etheridge, O.A.R., The Rembrandts, Gear Daddies and The Honeydogs	5,075
July 18, 2015	Kenny Chesney's "The Big Revival" tour and Jason Aldean's "The Burn It Down" tour	44,152
July 19, 2015	Kenny Chesney's "The Big Revival" tour and Jason Aldean's "The Burn It Down" tour	40,327
August 7, 2015	Go Fest '15 featuring Matt and Kim, Cold War Kids, Yelawolf, Big Data, MS MR, Meg Myers, Allan Kingdom, Enemy Planes and RAC	5,350
May 28, 2016	Zac Brown Band's "Black Out The Sun" tour	33,642

TARGET O FIELD

Target Field Station

Opened in Spring of 2014, Target Field Station connects people and places, this multi-modal transportation hub at 5th St. N. and 5th Ave. N. in downtown Minneapolis offers public green spaces, connections to 500 trains daily via the METRO Blue and Green lines, Northstar Commuter Rail, as well as access to the North Loop community. Target Field Station's more than 104,000 square feet of space includes a public plaza for year-round special events and activities, green space, a 1,000-seat amphitheater, office space, retail shops and a 286-car underground parking garage. The Minnesota Twins, Target and Hennepin County offer programming and special events in the public space.



IT PROVIDES a connection for commuters, baseball fans, downtown visitors and riders connecting to other Metro Transit services — including Blue and Green Line Light Rail service to St. Paul, the airport and Mall of America, the Northstar Commuter Rail Line, as well as bus service from the nearby 5th Street Transit Center. Future transit lines and plans to develop a transportation hub will create additional regional connections for Target Field commuters.



THE PURPOSE of Target Field Station is to provide high-quality transit service, and efficient access to Minneapolis and surrounding communities. This hub encourages greater use of public transportation within the Twin Cities due to a centrally-located facility, and improved multi-modal and pedestrian connections.





LOCATED on the north side of the park, connecting it to the North Loop Neighborhood. The name refers to the trolley line that once ran through the area, which is part of Minneapolis' Warehouse District. It connects the North Loop Neighborhood with its roots.



THE BLUE LINE runs from Target Field to the Mall of America. The Central Corridor — Green Line — runs down University Avenue to St. Paul's Union Depot.



TARGET OFIELD Renovations

Since opening in 2010, Target Field has undergone several renovations and additions. Below are some of the major renovations inside Target Field over the last seven seasons:



RIGHT FIELD VIDEO BOARD AND TWINS TOWER - Both built between the 2010 and 2011 seasons. Located next to eachother behind the right field grand stand. The video board is 28' high x '50 wide. The Twins Tower is 100' high x 5' wide x 11' deep.



GREAT CLIPS GREAT SEATS - Built between the 2012 and 2013 seasons. The Twins replaced regular seating and unveiled the "Great Clips Great Seats" seating section. Located in the right field corner, is designed to be an exciting destination for both group and single-game ticket purchasers; similar to the Budweiser Roof Deck in left field.





CATCH AND MINNIE & PAUL'S - Built between the 2015 and 2016 seasons. The Twins and Populous transformed the center field seating area into a multi-level fan gathering space. The upper level, called Minnie & Paul's, is a Twins-themed pub open to all fans. The lower tier, called CATCH, is an all-inclusive club with access to approximately 120 season ticket holders.

LED LIGHTING - Installed between the 2016 and 2017 seasons, the field lighting was upgraded to LED technology reducing fixture count from 746 to approximately 512. Approximately reduces energy use by 55% for the field lighting and provides an improved look for not only fans at the ballpark, but also for television viewers. LED fixtures were also installed to the underside of the canopy, allowing for flexibility to change colors as desired.





MODERN MUSIC AND NEWS MADE IN MINNESOTA
















ALTERNATIVE





MINNESOTA TWINS AND THE * AU-Star Game *

The Minnesota Twins hosted Major League Baseball's All-Star Game in 2014, marking the third time as the host city to one of Major League Baseball's jewel events.

All-Star game events began at the Minneapolis Convention Center on July 11, where the T-Mobile FanFest took place for five days. On July 13, events included the MLB All-Star Charity 5-K & Fun Run, Taco Bell All-Star & Celebrity Softball Game and the SiriusXM Futures Game, where Jose Berrios, Alex Meyer and Kennys Vargas represented the Twins organization. July 14 featured the State Farm Home Run Derby, won by Oakland's Yoenis Cespedes. Brian Dozier represented the Twins, hitting two home runs while former Twin Justin Morneau participated in his third career Home Run Derby. Major League Baseball's 85th All-Star Game took place on July 15, which signified Yankee shortstop Derek Jeter's 14th and final All-Star Game. Jeter went 2-for-2, recording the game's first hit and run in the first inning. The Angels Mike Trout earned the MVP Award, going 2-for-3 with two RBI and a run scored. The Twins were represented by catcher Kurt Suzuki and closer Glen Perkins, who combined to pitch and catch the ninth inning, giving Perkins the save in the American League's 5-3 victory. The game was played in front of 41,048, while attendance for the three days of events at Target Field was 121,169.

TWINS HOME RUN DERBY	PARTICIPANTS
PLAYER	YEAR
Tom Brunansky	1985
Gary Gaetti	1989
Torii Hunter	2002
Justin Morneau	2007
Justin Morneau	2008
Joe Mauer	2009
Brian Dozier	2014
Rold Denotes Home Run De	rhy Champion

Metropolitan Stadium hosted the 1965 All-Star Game on July 13, a 6-5 National League victory that featured 18 Hall of Famers, including Harmon Killebrew, Hank Aaron, Roberto Clemente, Bob Gibson, Sandy Koufax, Mickey Mantle, Juan Marichal, Willie Mays, Frank Robinson and Joe Torre. The Twins were represented by six players, marking the most in club history. The two starters for the Twins included Harmon Killebrew, who played first base and batted third and Earl Battey, who played catcher

and batted eighth. Killebrew went 1-for-3 with a two-run homer in the fifth inning off Cincinnati's Jim Maloney. Twins in a reserve role

included Tony Oliva, who went 1-for-2 with the game's only double; Zoilo Versalles; Jimmie Hall; and Jim "Mudcat" Grant, who allowed two runs in 2.0 innings of relief. The game was ultimately decided by a Ron Santo infield single, scoring Willie Mays in the seventh inning. Juan Marichal started for the NL, pitching 3.0 scoreless innings and earned the game's MVP Award. Sandy Koufax was the winning pitcher, Sam McDowell was the loser, Bob Gibson was credited with the save as the game lasted two hours and 45 minutes and was played in front of 46,706.

On July 16, 1985, the Hubert H. Humphrey Metrodome staged the 56th All-Star Game, a 6-1 NL victory that included Hall of Famers Bert Blyleven, George Brett, Wade Boggs, Carlton Fisk, Tony Gwynn, Rickey Henderson, Paul Molitor, Jim Rice, Cal Ripken Jr., Nolan Ryan, Ryne Sandberg, Ozzie Smith and Dave Winfield. The Twins lone representative was Tom Brunansky, who grounded out to short in his only at-bat in a reserve role; he continued on to play one inning in rightfield. The NL jumped out in front early with a Steve Garvey RBI-single in the second inning and held the lead throughout. LaMarr Hoyt started for the NL, allowing one unearned run in 3.0 innings pitched, earning the win and the game's MVP Award. Detroit's Jack Morris was the AL starter and suffered the loss. The game lasted two hours and 54 minutes and was played in front of 54,960.

The Dome also played host to the first ever All-Star Home Run Derby, including the Twins' own Tom Brunansky, who hit four home runs, good for second most among the 10 participants. Other participants were Jack Clark, Carlton Fisk, Steve Garvey, Eddie Murray, Dale Murphy, Home Run Derby Champion Dave Parker, Jim Rice, Cal Ripken, Jr. and Ryne Sandberg.

e and batted third and E	arl Battey, wh	o played catche
TWINS FUTURE	S GAME SELI	CTIONS
PLAYER	TEAM	YEAR
Oswaldo Arcia, OF	World	2012
Grant Balfour, RHP	World	2001
Jose Berrios, RHP	World	2014, 2015
Travis Bowyer, RHP	U.S.	2005
Byron Buxton, OF	U.S.	2013
Michael Cuddyer, IF	U.S.	1999
J.D. Durbin, RHP	U.S.	2003
Matt Garza, RHP+	U.S.	2007
Kyle Gibson, RHP	U.S.	2011
Liam Hendriks, RHP	World	2010, 2011
Luke Hughes, IF	World	2008
Max Kepler, OF+	World	2015
Jason Kubel, OF	U.S.	2004
Francisco Liriano, LHP	World	2005
Trevor May, RHP+	U.S.	2014
Joe Mauer, C	U.S.	2003
Alex Meyer, RHP	U.S.	2014
Justin Morneau, IF	World	2002, 2004
Trent Oeltjen, OF	World	2006
Michael Restovich, OF	U.S.	2002
Ben Revere, OF	U.S.	2010
Luis Rivas, IF	World	2000
J.C. Romero, LHP	World	1999
Miguel Sano, IF	World	2013
Anthony Slama, RHP	U.S.	2010
Denard Span, OF+	U.S.	2008
Brad Thomas, LHP	World	2000
Matt Tolbert, IF	U.S.	2007
Rene Tosoni, OF	World	2009
Kennys Vargas, 1B/DH	World	2014
J.T. Chargois, RHP	U.S.	2016
+ Did not participate		100



* 36th All-Star Game *

TUESDAY, JULY 13, 1965 AT METROPOLITAN STADIUM NATIONAL LEAGUE 6, AMERICAN LEAGUE 5

					00 100	-	6	11	0
merican			0	00	14 0 0 0 0		5	8	0
National	AB	R	н	RBI	American	AB	R	Н	RB
Willie Mays, cf	3	2	1	1	Dick McAuliffe, ss	3	2	2	2
Hank Aaron, rf					Sam McDowell, p				
Willie Stargell, If	3	2	2	2	Tony Oliva, ph-rf	2	0	1	0
Roberto Clemente, ph-If	2	0	0	0	Brooks Robinson, B, 3b				
Dick Allen, 3b					Max Alvis, 3b				
Ron Santo, 3b	2	0	1	1	Harmon Killebrew, 1b	3	1	1	2
Joe Torre, c					Rocky Colavito, rf				
Ernie Banks, 1b					Eddie Fisher, p				
Pete Rose, 2b	2	0	0	0	Joe Pepitone, ph				
Maury Wills, ss					Willie Horton, If				
Leo Cardenas, ss					Felix Mantilla, 3b				
Juan Marichal, p					Bobby Richardson, 2b				
Cookie Rojas, ph	1	0	0	0	Vic Davalillo, cf	2	0	1	0
Jim Maloney, p					Zoilo Versalles, ss				
Don Drysdale, p					Earl Battey, c				
Frank Robinson, ph					Bill Freehan, c				
Sandy Koufax, p	0	0	0	0	Milt Pappas, p	0	0	0	0
Turk Farrell, p					Jim 'Mudcat' Grant, p				
Billy Williams, ph					Al Kaline, ph				
Bob Gibson, p					Pete Richert, p				
illege and property of the second					Jimmie Hall, ph-cf	2	1	0	0
Totals	36	6	11	6	Totals				

LOB — National 7, American 8. 2B — Oliva. HR — Mays, Torre, Stargell, McAuliffe and Killebrew. SB — Rose. DP — National 1 (Wills, Rose and Banks), American 2 (B. Robinson, Mantilla and Killebrew), (McDowell, Richardson and Killebrew).

PITCHING

National	IP	Н	R	ER	BB	SO		American	IP .	H	R	ER	BB	SO
Juan Marichal	3.0	1	0	0	0	0	Service Control	Milt Pappas	1.0	4	3	3	1	0
Jim Maloney	1.2	5	5	5	2	1		Jim 'Mudcat' Grant	2.0	2	2	2	1	3
Don Drysdale	0.1	0	0	0	0	0		Pete Richert	2.0	1	0	0	0	2
Sandy Koufax (W)	1.0	0	0	0	2	1		Sam McDowell (L)	2.0	3	1	1	1	2
Turk Farrell	1.0	0	0	0	1	0		Eddie Fisher	2.0	1	0	0	0	0
Bob Gibson (S)	2.0	2	0	0	1	3								
Totals	9.0	8	5	5	6	5		Totals	9.0	11	6	6.	3	7

WP — Maloney. Umpires — Stevens, Weyer, DiMuro, Williams, Valentine and Kibler. T — $2{:}45.$ A — $46{,}706$



* 56th All-Star Game *

TUESDAY, JULY 16, 1985 AT H.H.H. METRODOME National League 6, American League 1

				6	9	1 0
					1000	
National	AB R H RBI	American	AB	R	Н	RB
	00	Rickey Henderson, cf				
	1 0 0 0	Paul Molitor, 3b-cf				
	000	Lou Whitaker, 2b				
Fom Herr, 2b	1 1 0	Damaso Garcia, 2b				
Nolan Ryan, p	1 0 0 0	George Brett, 3b	1	0	0	1
Tony Pena, c	1 0 0 0	Phil Bradley, cf	1	0	0	0
Steve Garvey, 1b		Dan Petry, p	0	0	0	0
Jack Clark, 1b	1 0 0 0	Willie Hernandez, p	0	0	0	0
Dale Murphy, cf		Eddie Murray, 1b	3	0	0	(
Willie McGee, cf	2	Tom Brunansky, rf	1	0	0	(
Darryl Strawberry, rf		Cal Ripken, ss	3	0	1	0
Dave Parker, rf	2 0 0 0	Alan Trammell, ss	1	0	0	(
Graig Nettles, 3b	2 0 0 0	Dave Winfield, rf	3	0	1	0
Tim Wallach, 3b		Donnie Moore, p	0	0	0	(
Terry Kennedy, c		Wade Boggs, 3b	0	0	0	(
Ozzie Virgil, c		Jim Rice, If	3	0	0	(
Fernando Valenzuela, p	000	Carlton Fisk, c	2	0	0	0
Pete Rose, ph	1 0 0 0	Ernie Whitt, c	0	0	0	0
Jeff Reardon, p	000	Gary Ward, ph	1	0	0	(
Glenn Wilson, ph	1 0 0 0	Rich Gedman, c	1	0	0	(
Rich Gossage, p	000	Jack Morris, p	0	0	0	(
Ozzie Smith, ss	4 0 0 0	Jimmy Key, p	0	0	0	(
aMarr Hoyt, p	00	Harold Baines, ph	1	0	1	(
Garry Templeton, ph		Bert Blyleven, p	0	0	0	(
Ryne Sandberg, 2b		Cecil Cooper, ph	0	0	0	0
		Dave Stieb, p	0	0	0	(
		Don Mattingly, 1b				
Totals	96	Totals	30	1	5	1

GW RBI — Garvey. E — Kennedy. LOB — National 10, American 7. 2B — Herr, Murphy, Wallach and McGee. SB — Henderson, Strawberry, Winfield, Cruz and Garcia. SF — Brett. DP — National 1 (Pena-Sandberg-Reardon-Wallach).

							PITCHING							
National	IP.	H	R	ER	BB	SO	T30-7	American	IP	H	R	ER	BB	SO
LaMarr Hoyt (W)	3.0	2	1	0	0	0		Jack Morris (L)	2.2	5	2	2	1	1
Nolan Ryan	3.0	2	0	0	2	2		Jimmy Key	0.1	0	0	0	0	0
Fernando Valenzuela	1.0	0	0	0	1	1		Bert Blyleven	2.0	3	2	2	1	1
Jeff Reardon	1.0	1	0	0	0	1		Dave Stieb	1.0	0	0	0	1	2
Rich Gossage	1.0	0	0	0	1	2		Donnie Moore	2.0	0	0	0	0	1
								Dan Petry	0.1	0	2	2	3	1
								Willie Hernandez	0.2	1	0	0	1	2
Totals	9.0	5	1	0	4	5		Totals	9.0	9	6	6	7	8

WP — Valenzuela. HBP — Strawberry (by Blyleven). Umpires — McCoy, Kibler, Bremigan, Williams, Coble and Marsh. T — 2.54. A — 54.960.



*85th All-Star Game *

TUESDAY, JULY 15, 2014 AT TARGET FIELD AMERICAN LEAGUE 5, NATIONAL LEAGUE 3

			10 0 0		3	8	1
merican		.3 00.	02 0 00	Х —	5	/	0
National	AB R	H RBI	American	AB	R	Н	RB
Andrew McCutchen, cf		0	Derek Jeter, ss	2	1	2	(
Charlie Blackmon, cf	2 0	0	Alexei Ramirez, ss	2	1	1	(
Yasiel Puig, rf		00	Erick Aybar, ss	0	0	0	(
Hunter Pence, rf	1 0	00	Mike Trout, If	3	1	2	2
Troy Tulowitzki, ss		10	Brandon Moss, rf	1	0	0	(
Starlin Castro, c		00	Robinson Cano, 2b	2	0	0	
Paul Goldschmidt, 1b		00	Jose Altuve, 2b	0	0	0	
Freddie Freeman, 1b	0	0	lan Kinsler, ph-2b				
Giancarlo Stanton, dh		00	Miguel Cabrera, 1b	3	1	1	
Anthony Rizzo, ph-dh		00	Jose Abreu, 1b				
Aramis Ramirez, 3b		0	Jose Bautista, rf	2	0	0	
Todd Frazier, 3b	00	00	Yoenis Cespedes, If	2	0	0	
Chase Utley, 2b			Nelson Cruz, dh	2	0	0	
Dee Gordon, pr-2b			Kyle Seager, ph-dh				
Daniel Murphy, 2b		00	Adam Jones, cf	2	0	0	
Jonathan Lucroy, c	2 0	22	Adrian Beltre, 3b	0	0	0	
Devin Mesoraco, c	1 0	00	Josh Donaldson, 3b				
Miguel Montero, c	1 0	00	Michael Brantley, cf	1	0	0	
Carlos Gomez, If			Salvador Perez, c				
Josh Harrison, If			Derek Norris, c				
			Kurt Suzuki, c				
Totals	35 3	83	Totals				

E — Freeman. LOB — National 7, American 4. 2B — Utley, Lucroy (2), Tulowitzki, Ar. Ramirez, Jeter, Trout. 3B — Trout. HR — Cabrera. SF — Altuve. SB — McCutchen, Al. Ramirez.

	CI		

National	IP	Н	R	ER	BB	SO	American	IP IP	Н	R	ER	BB	SO
Adam Wainwright	1.0	3	3	3	0	2	Felix Hernandez	1.0	1	0	0	0	2
Clayton Kershaw	1.0	0	0	0	0	1	Jon Lester	1.0	3	2	2	0	0
Alfredo Simon	1.0	1	0	0	0	1	Yu Darvish	1.0	0	0	0	0	1
Zack Greinke	1.0	0	0	0	0	2	Chris Sale	1.0	1	1	1	0	1
Pat Neshek (L)	0.1	3	2	2	0	0	Max Scherzer (W)	1.0	1	0	0	0	2
Tyler Clippard	0.2	0	0	0	0	0	Scott Kazmir	0.2	1	0	0	0	1
Francisco Rodriguez							Koji Uehara						
Craig Kimbrel							Greg Holland	1.0	0	0	0	0	1
Tony Watson	0.1	0	0	0	0	0	Sean Doolittle						
Aroldis Chapman	0.2	0	0	0	0	0	Fernando Rodney	0.1	0	0	0	1	1
							Glen Perkins (S)	1.0	0	0	0	0	1
Totals	8.0	7	5	5	1	9	Totals						

WP — Simon, Hernandez, HBP — Utley. Umpires — Cederstrom, Nelson, Davidson, Barry. T — 3:13:A-41,048

★ TWINS ALL-TIME ALL-STAR SELECTIONS ★

1961 Harmon Killebrew, 1B (x2)	
Camilo Pascual, SP	
1962 Earl Battey, C (x2)	
Jim Kaat, SP	
Camilo Pascual, SP (x2)	
Rich Rollins, 3B (x2)	
1963 Bob Allison, OF	
Earl Battey, C	
Harmon Killebrew, OF	
Zoilo Versalles, SS	
1964 Bob Allison, 1B	
Jimmie Hall, OF	
Harmon Killebrew, OF	
Tony Oliva, OF	
Camilo Pascual, SP	
1965 Earl Battey, C	
Jim Grant, SP	
Jimmie Hall, OF	
Harmon Killebrew, 1B	
Tony Oliva, OF	
Zoilo Versalles, SS	
1966 Earl Battey, C	
Jim Kaat, SP	
Harmon Killebrew, 3B	
Tony Oliva, OF	
1967 Rod Carew, 2B	
Dean Chance, SP	
Harmon Killebrew, 1B	
Tony Oliva, OF	
1968 Rod Carew, 2B	
Harmon Killebrew, 1B	
Tony Oliva, OF	
1969 Rod Carew, 2B	
Harmon Killebrew, 3B	
Tony Oliva, OF	
John Roseboro, C	
1970 Rod Carew, 2B	
Harmon Killebrew, 3B	
Tony Oliva, OF	
Jim Perry, SP	
1971 Leo Cardenas, SS	
Rod Carew, 2B	
Harmon Killebrew, 1B	
Tony Oliva, OF	
Jim Perry, SP	
1972 Rod Carew. 2B	

1975 Rod Carew, 2B
1976 Rod Carew, 1B
Butch Wynegar, C
1977 Rod Carew, 1B
Larry Hisle, OF
Butch Wynegar, C
1978 Rod Carew, 1B
1979 Roy Smalley, SS
1980 Ken Landreaux, OF
1981 Doug Corbett, RP
1982 Kent Hrbek, 1B
1983 Gary Ward, OF
1984 Dave Engle, C
1985 Tom Brunansky, OF
1986 Kirby Puckett, OF
1987 Kirby Puckett, OF
1988 Gary Gaetti, 3B
Tim Laudner, C
Kirby Puckett, OF
Jeff Reardon, RP
Frank Viola, SP
1989 Gary Gaetti, 3B
Kirby Puckett, OF
1990 Kirby Puckett, OF
1991 Rick Aguilera, RP
Scott Erickson, SP+
Jack Morris, SP
Kirby Puckett, OF
1992 Rick Aguilera, RP
Chuck Knoblauch, 2B
Kirby Puckett, OF
1993 Rick Aguilera, RP
Kirby Puckett, OF
1994 Chuck Knoblauch, 2B
Kirby Puckett, OF
1995 Kirby Puckett, OF
1996 Chuck Knoblauch, 2B
1997 Chuck Knoblauch, 2B
1998 Brad Radke, SP
1999 Ron Coomer, 3B
2000 Matt Lawton, OF
2001 Cristian Guzman, SS
Joe Mays, SP
F . MIII OD

B 0F an, SS Eric Milton, SP 2002 Eddie Guardado, RP Torii Hunter, OF A.J. Pierzynski, C 2003 Eddie Guardado, RP 2004 Joe Nathan, RP

2005 Joe Nathan, RP Johan Santana, SP 2006 Francisco Liriano. SP

Joe Mauer, C Johan Santana, SP

2007 Torii Hunter, OF Justin Morneau, 1B Johan Santana, SP

2008 Joe Nathan, RP Joe Mauer, C Justin Morneau, 1B

2009 Joe Nathan, RP Joe Mauer, C Justin Morneau, 1B

2010 Joe Mauer, C Justin Morneau, 1B+ 2011 Michael Cuddver. OF

2012 Joe Mauer, C 2013 Joe Mauer, C

Glen Perkins, RP 2014 Glen Perkins, RP

Kurt Suzuki C 2015 Glen Perkins, RP Brian Dozier, 2B

2016 Eduardo Nuñez, INF

Bold denotes voted as starter + Did not play due to injury

MANAGERS/COACHES

1965 Sam Mele, CH 1966 Sam Mele, MGR 1976 Gene Mauch, CH 1983 Billy Gardner, CH 1988 Tom Kelly, MGR 1991 Tom Kelly, CH 1992 Tom Kelly, MGR 2003 Ron Gardenhire, CH 2007 Ron Gardenhire, CH 2014 Ron Gardenhire, CH

FINAL VOTE NOMINATIONS

2004 Lew Ford. OF 2005 Torii Hunter, OF 2006 Francisco Liriano, SP+ 2007 Pat Neshek, RP 2010 Delmon Young, OF 2015 Brian Dozier, 2B+

+ Replaced injured player but was not voted in

TWINS CAREER ALL-STAR SELECTIONS				
1. Rod Carew	12			
2. Harmon Killebrew	11			
3. Kirby Puckett	10			
4. Tony Oliva				
5. Joe Mauer	6			

1973 Bert Blyleven, SP

1974 Rod Carew. 2B

Rod Carew, 2B

TW	INS CAREER ALL-STAR STARTING SELE	CTIONS
1.	Rod Carew	11
2.	Kirby Puckett	6
3.	Joe Mauer	4
Sid.	Harmon Killebrew	4
	Earl Battey	4



MINNESOTA TWINS IN THE COMMUNITY

The players, coaches, former players and employees of the Minnesota Twins support nonprofit organizations throughout the Upper Midwest and Southwest Florida. Through in-kind and cash donations, player appearances and promotional support, the Twins help raise needed funds for charity.











MINNESOTA TWINS COMMUNITY SUPPORT

- Twins Players » Raise funds for charities with events like TwinsFest, Glen Perkins' "15's 5K" for Cystic Fibrosis, Twins and Fins for The Leukemia Society, Mauer and Friends Kids Classic for Gillette Children's Specialty Healthcare, Brian Dozier's Celebrity Waiter Dinner benefitting the Boys and Girls Clubs of the Twin Cities, as well as hospital and school visits and community events.
- Former Players » Kent Hrbek, Rod Carew, Tony Oliva, Bert Blyleven and others raise funds for charities through their events and appearances.
- Educational Programs » Programs such as Perfect Attendance
 -Perfect Game, Learning Through Baseball: On the Road, Father of the Year Essay Contest, and partnerships with Athletes Committed to Educating Students (ACES) and Project Success.

- Homelessness » Fundraisers for local shelters and partnerships with People Serving People, Common Bond, Heading Home MN, Salvation Army Harbor Light and Mary's Place.
- Youth Recreation/Healthy Living » Programs such as the Hennepin County Step-to-it Challenge, Boys and Girls Clubs of the Twin Cities and Courage Center and the "Rolling Twins".
- In-Kind Giving » More than 3,500 auctions and fundraisers donated to in 2016 (autographs, game experience, etc).



For more information about the Twins Community Fund or a program, please visit www.twinscommunityfund.org or call 800-33-TWINS.

MINNESOTA TWINS IN THE COMMUNITY

2017 TWINS COMMUNITY FUND PROGRAMS

The Minnesota Twins Community Fund was chartered as an independent public charity in 1991 to lead the team's community work. The Fund's mission is:

"To enrich local and regional communities by providing resources for the healthy development of children and families through an association with baseball, softball and the Minnesota Twins."

The work of the Twins Community Fund is made possible by the generous support of the Minnesota Twins Baseball Club, our corporate partners Target, U.S. Bank, Treasure Island Resort & Casino, Delta Air Lines, Twins players and especially Twins fans.

The Fund will meet its mission through the operation of the following programs and activities benefiting Upper Midwest and Southwest Florida communities, including the distribution of more than \$1.4 million in 2017.

RECREATION PROGRAMS

- Fields for Kids grants renovate or construct youth baseball and softball fields.
- Twins Youth Clinics provide free youth baseball and softball instruction
- Play Ball! Minnesota is a collaboration of youth baseball and softball organizers working together to promote and improve baseball and softball (www.playballmn.com).
- Reviving Baseball in Inner Cities (R.B.I.) organizes summer youth baseball and softball programs in Minneapolis and St. Paul (www.twincitiesrbi.com).
- R.B.I. Academy provides baseball and softball skills training for R.B.I. participants.
- Summer Baseball/Softball Camp Scholarships provide economically disadvantaged youth the opportunity to attend summer baseball/softball advanced instructional camps.
- Youth Coaching Grants provide funds to pay college or high school students to coach or administer youth teams.
- Jr. Twins provides youth baseball and softball organizations in the Upper Midwest with monetary grants and educational resources they need to train coaches, run their leagues and get more kids in the game.

EDUCATION PROGRAMS

The R.B.I. Scholarship Program provides scholarships to college-bound R.B.I. participants.

RECOGNITION PROGRAM

- Carl R. Pohlad Award recognizes the outstanding community involvement and on-field performance of a current Twins player each season.
- Kirby Puckett Award recognizes a Twins alumni player or coach who best exemplifies Kirby's legacy of community service and involvement.

 Play Ball! Minnesota Terry Ryan Award recognizes a member of the Minnesota baseball and/or softball community that is a leader in supporting the game of youth baseball and/or softball by contributing to the advocacy and promotion of the game and its participants.

TICKET DONATION PROGRAM

TwinsCare is supported by Twins players and corporate partners who donate Twins home game tickets to youth-serving nonprofit

MAJOR FUNDRAISING EVENTS/INITIATIVES

- TwinsFest (January 27-29, 2017)
- Twins Welcome Home Luncheon (April 21, 2017)
- Broadcast Auction (May 9-10, 2017)
- TownBall Classic (June. 3 & 24, 2017)
- Catch on the Field (June 17 & July 8, 2017)
- Women's Baseball Experience (August 5, 2017)
- Hall of Fame Breakfast (August 19, 2017)
- Twins Split the Pot Raffle at Target Field (Every Twins home game)



For more information about the Twins Community Fund or a program, please visit www.twinscommunityfund.org or call 800-33-TWINS.

The Minnesota Twins Community Fund is governed by a board of directors comprised of a majority of members from the Upper Midwest. 2017 board members are:

COMMUNITY MEMBERS

Dan Johnson, Chair - Hopkins Public Schools Shellev Buck - Prairie Island Indian Community

Mike Echols - Carousel Motors Bob Jossart - RJM Construction

Tony Sertich - The Northland Foundation

Kelly Larson - Summit Brewing Company Bob McFarlin - Twin Metals Minnesota

Sam Verdeja - Semillas and Associates, LLC.

INSTITUTIONAL MEMBERS

Laura Day - Minnesota Twins Kent Stone - U.S. Bank Joe Mauer - Minnesota Twins Bernard Brinkley - Robins, Kaplan LLP Amy Dahl - The Toro Company

Neil Johnson - Shakopee Public Schools

Bill Lentsch - Chair, Delta Airlines

Tom Moudry - Martin Williams

Tiffany Richardson - University of Minnesota

Alex Rowell - Minnesota Amateur Sports Commission

Corev Koskie - Minnesota Twins Renee Dozier - Twins Wives Organization John Butcher - Target



TWINS RETIRED NUMBERS



HARMONKILLEBREW

3

One of the greatest home run hitters of all time, Harmon Killebrew will forever be remembered by Twins fans as the 'Killer' for his prolific clouts. A member of the Twins from their inaugural Minnesota season in 1961, Killebrew hit 573 career home runs, 475 of them in his 14 seasons with the Twins and ranks 12th on the all-time home run list and third (behind Babe Ruth and Alex Rodriguez) in American League history. He hit over 40 home runs on eight occasions, and 30-plus 10 times, while driving in 100-plus runs nine times.

Killebrew was the American League's Most Valuable Player in 1969 when he hit 49 home runs with an amazing 140 RBI and 145 walks, all team records that still stand. He was elected to the Baseball Hall of Fame in 1984, the first Twin to receive that honor. He had his number 3 formally retired May 4, 1975, was selected to the Twins 25th Anniversary Team in 1986 and 40th Season Anniversary All-

Time Team in 2000. He was inducted into the Twins Hall of Fame on August 12, 2000 and named one of the "50 Greatest Twins" in 2010. Killebrew passed away on May 17, 2011.



RODCAREW

29

No Twins fan will ever forget the graceful power of Rod Carew's hitting stroke. Nor will any baseball enthusiast ever forget the summer of 1977, when Carew made his determined run at the untouchable .400 mark, because, just as Killebrew embodied the power of the game, Carew represented its finesse.

He was a career .328 hitter over his 19 major league seasons and was the winner of seven American League batting titles, all during his 12 years with Minnesota. Carew hit .300 or better 15 consecutive seasons and finished his career with 3,053 hits, which places him 24th among the all-time hit leaders and makes him one of only 30 players to collect 3,000 or more career hits.

Carew, who won the American League Most Valuable Player award in 1977, was elected to the Baseball Hall of Fame on the first ballot in 1991. He had his number 29 retired July 19, 1987, was selected to the Twins 25th Anniversary Team in 1986 and the 40th Season Anniversary All-Time

Team in 2000. He was inducted into the Twins Hall of Fame on August 12, 2000 and was named one of the "50 Greatest Twins" in 2010.



TONYOLIVA

6

Pedro 'Tony' Oliva Jr., or 'Tony-O' to those who followed his 24-year career as a Twins player and coach, was a man who seemed to excel in all aspects of the game. He could hit for power and average, run, field and throw, and his versatility made him one of the most feared hitters of his day.

Tony-O collected 1,917 hits and retired with a .304 career average. He is the only player to win batting titles in his first two seasons and was the winner of three in his 15-year career, which still stands as the club's longevity mark. His prowess as a hitter was demonstrated in the fact that he led the league in hits five times and his 220 career home runs rank fourth all-time among Twins. If not for knee problems which cut his career short, Oliva would have been a certain choice for the National Baseball Hall of Fame.

Oliva, the 1964 American League Rookie of the Year, began his coaching career in 1976. He now works as a Twins hitting instructor at the major league and minor league level and scouts for the Cub. He had his number 6 retired July 14, 1991, was selected to the Twins 25th Anniversary Team in 1986 and the 40th Season Anniversary All-Time Team in 2000. He was inducted into the Twins Hall of Fame on August 12, 2000 and was named one of the "50 Greatest Twins" in 2010.



KENTHRBEK

14

Kent Hrbek grew up in the shadows of Metropolitan Stadium in Bloomington and was destined to become a Minnesota Twin. The big kid had more fun than most and treated Twins fans to much excitement from the day he donned a Twins uniform, homering in his major league debut in the 12th inning at Yankee Stadium to give the Twins a win on August 24, 1981. He finished his career with 293 home runs, 1,086 RBI and 838 walks, all good for second most in club history.

Hrbek, who was runner-up to Cal Ripken Jr. for American League Rookie of the Year in 1982, made his only All-Star appearance that season. He was most appreciated by his teammates and Twins fans for his upper-deck power, agility and for being one of the best ever to play first base. He is among club leaders in nearly every offensive category, but may be best remembered for his Game 6 grand slam in the 1987 World Series, or for his tag of Atlanta's Ron Gant in Game 2 of the 1991

World Series. He had his number 14 formally retired August 13, 1995 and was selected to the Twins 40th Season Anniversary All-Time Team in 2000. He was inducted into the Twins Hall of Fame on August 12, 2000, was selected to the All-Metrodome team in 2009 and named one of the "50 Greatest Twins" in 2010.

KIRBYPUCKETT



Considered by most to be the greatest Twin, 'Puck' was baseball's jewel for 12 incredible seasons. He was a hero from day one, when he became the ninth player in history to collect four hits in his first game May 8, 1984 at California. The dramatic entrance proved to be just the first of many heroic performances leading up to his shining moment on October 26, 1991, during Game 6 of the World Series versus Atlanta. He went 3-for-4, robbed Ron Gant of an extra-base hit and became the ninth player to end a World Series game with a home run on the final pitch, off Charlie Leibrandt, in the 11th inning to force a seventh game.

The 10-time All-Star, 6-time Gold Glove Award winner and 5-time Silver Slugger Award winner had his career cut short when he awoke with blurred vision caused by glaucoma on the morning of March 28, 1996. He was later forced to announce his retirement due to irreversible damage to the retina in his

right eye on July 12. He retired as the Twins all-time leader in hits (2,304), doubles (414), total bases (3,453), at-bats (7,244) and runs (1,071). Puckett was one of the game's greatest community leaders and was given Major League Baseball's Roberto Clemente Man of the Year Award in 1996. He was elected to the Baseball Hall of Fame on the first ballot in 2001 and became the third-youngest living electee in baseball history (behind Sandy Koufax and Lou Gehrig). He had his number 34 formally retired May 25, 1997 and was selected to the Twins 40th Season Anniversary All-Time Team in 2000. He was inducted into the Twins Hall of Fame on August 12, 2000, was selected to the All-Metrodome Team in 2009 and named one of the "50 Greatest Twins" in 2010. Puckett passed away on March 6, 2006.



BERTBLYLEVEN

28

After breaking into the big leagues at the age of 19, Blyleven would go on to pitch 11 of his 22 major league seasons with the Twins (1970-76 and 1985-88). His knee-buckling curve ball, competitive drive and his knack for being the clubhouse "prankster" are only a few reasons why Blyleven had a successful career.

Blyleven was named the 1970 American League Rookie Pitcher of the Year and was selected to the American League All-Star Team in 1973 and 1985. He finished his Twins career with a record of 149-138 and a 3.28 ERA. His 2,035 strikeouts are the most in Twins history, while his 149 wins rank second.

The winner of two World Series Championships (1979 with Pittsburgh and 1987 with Minnesota), Blyleven ranks fifth on the Major League Baseball's all-time strikeouts list with 3,701.

His number 28 was formally retired July 16, 2011, becoming the first Twins pitcher to have his number retired. Blyleven was selected to the Twins 40th Season Anniversary All-Time Team in 2000. He was inducted into the Twins Hall of Fame in 2002, was selected to the All-Metrodome Team in 2009 and named one of the "50 Greatest Twins" in 2010. Blyleven was inducted into the National Baseball Hall of Fame in Cooperstown, NY on July 24, 2011, becoming the first Hall of Famer born in the Netherlands.



TOMKELLY

10

"TK" took over the managerial duties for the Twins on September 12, 1986. In his first full season (1987) as the skipper, he led the Twins to their first World Series Championship. He led the club to their second ever World Series victory in 1991, which marked the first time in major league history that a team went from last place one season to World Champions the next.

Kelly had a managerial record of 1140-1244, which places him first on the Twins All-Time list in wins and games managed. At the time of his retirement after the 2001 season, Kelly was the longest tenured manager/coach in all of major sports. His number 10 was formally retired September 8, 2012, becoming the first Twins manager to have his number retired. Kelly was selected manager on the Twins 40th Season Anniversary All-Time Team in 2000 and one of the "50 Greatest Twins" in 2010.



JACKIEROBINSON

42

Jackie Robinson broke baseball's color barrier when Branch Rickey brought him up to the Brooklyn Dodgers in 1947. He brought a dynamic style of play to the game and terrorized the base paths. Robinson also proved to be an excellent hitter and a superb defensive infielder. He was voted the National League MVP in 1949 when he hit a league-leading .342 and drove in 124 runs. He batted .311 in his 10-year career and set several fielding records for second basemen.

In conjunction with the 50th anniversary celebration of Robinson breaking baseball's color barrier, Commissioner Bud Selig announced on April 15, 1997 at Shea Stadium that Major League Baseball will retire his uniform number 42 in perpetuity. The Minnesota Twins officially retired his number on May 23, 1997.

MINNESOTA TWINS HALL OF FAME

The Minnesota Twins Hall of Fame, which honors players, coaches and off-field personnel who have contributed to the organization's growth and success since the Twin Cities broke into the major leagues in 1961, was created as part of the club's 40th Season Celebration in 2000.

The inaugural class of Twins Hall of Famers, inducted on August 12, 2000, included Harmon Killebrew, Rod Carew, Tony Oliva, Kent Hrbek, Kirby Puckett and Calvin Griffith. The 2001 class included Herb Carneal and Jim Kaat while Bert Blyleven and Tom Kelly were inducted in 2002. Bob Allison and Bob Casey were inductees for 2003, Earl Battey was honored in 2004, Carl Pohlad and Frank Viola in 2005, Zoilo Versalles in 2006, Gary Gaetti and Jim Rantz in 2007, Rick Aguilera in 2008, Brad Radke and George Brophy in 2009, Greg Gagne in 2010, Jim Perry in 2011, Camilo Pascual in 2012, Eddie Guardado and Tom Mee in 2013, Chuck Knoblauch was elected in 2014, no player or non-player was elected in 2015, and Torii Hunter and John Gordon were elected in 2016.

Below is the criteria for the Minnesota Twins Hall of Fame.

Player – Service time of three seasons with Twins and retirement from Major League Baseball. Voting is conducted by a 67-member committee, which includes the fan vote as one "member." All vote getters with at least 60% of the vote are elected.

Non-Player — Will be elected by a 24-member veterans committee consisting of all living Twins Hall of Fame members, Twins front office personnel and local Twins historians. Those eligible to be voted into the Twins Hall of Fame via the Veterans Committee balloting include owners, managers, coaches, scouts, broadcasters, media and front office personnel. All vote getters with at least 60% of the vote are elected.

* CLASS OF 2000 *

HARMONKILLEBREW

FIRST BASEMAN, 1961-74 (SEE PAGE 408)

RODCAREW

SECOND BASEMAN, 1967-78 [SEE PAGE 408]

TONYOLIVA OUTFIELDER, 1962-76 (SEE PAGE 408)

KENTHRBEK FIRST BASEMAN, 1981-94 (SEE PAGE 408)

KIRBY PUCKETT OUTFIELD, 1984-95 (SEE PAGE 409)



CALVINGRIFFITH PRESIDENT & PRINCIPAL DWNER, 1961-1983

Griffith was instrumental in bringing Major League Baseball to the state of Minnesota. He moved the Washington Senators to the Twin Cities for the 1961 season, providing Minnesota with their first Major League Baseball team. In his 24 seasons as president and principal owner, the Twins were 1,930-1,887 with three American League

West Division championships (1965, 69 and 70), one AL pennant (1965) and one All-Star Game (1965) while attracting 25,664,104 fans. Griffith was involved in baseball for over 60 years and was known not only for his keen eye of baseball talent, but his deep passion for the game. He was a member of the inaugural class of the Twins Hall of Fame, inducted August 12, 2000. Griffith passed away from complications from a kidney infection on October 20, 1999. He was memorialized in the Metrodome with a row of seats from Metropolitan Stadium. "Calvin's Seats" hosted underprivileged families at every Twins home game.

* CLASS OF 2001 *



HERBCARNEAL RADIO BROADCASTER, 1962-2006

The dean of American League radio broadcasters, Carneal was a broadcaster of Twins games for 44 years. He was the 1996 recipient of the Ford C. Frick Award, the highest honor given to a baseball broadcaster, which is presented annually to broadcasters who make major contributions to baseball and its fans.

Hired away from the Baltimore Orioles in 1961, where he was part of the play-by-play team for five years, Carneal was behind the microphone for all but the first of the Twins' first 45 seasons in Minnesota. Carneal passed away on April 1, 2007. The H.H.H. Metrodome baseball pressbox was named in his legacy, as is the Target Field pressbox.



JIMKAAT Left-handed Pitcher. 1961-73

Kaat spent 13 of his 25 major league seasons with the Twins and won 10 or more games for the Twins in every season except his first (1961), when he won nine games. Kaat's best season of his career came in 1966 when he was selected to his second of three career All-Star appearances (1962 and 75). He finished the season 25-13 with a 2.75 ERA, leading the league in games started, wins, innings pitched and complete games. Kaat won 16

consecutive Rawlings Gold Gloves from 1962-77.

Kaat pitched in the postseason in two separate years for the Twins, the 1965 World Series and the 1970 American League Championship Series. He is the Twins all-time leader in wins (189), games started (422) and innings pitched (2959.1), and is second in complete games (133), shutouts (23) and strikeouts (1824). Kaat was also selected as the left-handed pitcher on the Twins 25th Anniversary Team in 1986 and on the Twins 40th Season Anniversary All-Time Team in 2000. In 2010, he was named one of the "50 Greatest Twins."

* CLASS OF 2002 *

BERTBLYLEVEN

RIGHT-HANDED PITCHER, 1970-76 & 85-88 (SEE PAGE 409)



* CLASS OF 2003 *



BOBALLISON OUTFIELDER, 1961-70

Allison was the American League Rookie of the Year and an All-Star while beginning his career with the Washington Senators in 1959. He continued his success in the major leagues when the Senators moved to Minnesota in 1961. Allison will be remembered most by Twins fans for his diving catch in Game 2 of the 1965 World Series. He was also selected to the All-Star team in the 1963 and 64 seasons. Allison was named the left fielder on the

Twins 25th Anniversary Team in 1986, as an outfielder on the Twins 40th Season Anniversary All-Time Team in 2000 and as one of the "50 Greatest Twins" in 2010. The Twins honored his legacy starting in 2005 with the Bob Allison Award for Leadership.

Allison passed away after a long battle with ataxia in 1995.



BOBCASEY
PUBLIC ADDRESS ANNOUNCER, 1961-2004

The only public address announcer the team had ever known, Casey was a part of the Twins since the move from Washington in 1961. With his voice being a fixture for Twins fans, he exuded enthusiasm and excitement game after game, year after year. From the first pitch at Metropolitan Stadium in 1961 to his final game in 2004, Casey was the man behind the microphone.

Casey passed away in 2005 from complications with liver cancer.

★ CLASS OF 2004 ★



EARLBATTEY CATCHER, 1961-67

Battey spent parts of 13 seasons in the big leagues including seven with Minnesota from 1961-67. In his seven seasons as a Twin, he batted .278 (768-for-2762) with 76 home runs and 350 RBI in 853 games. He was instrumental in the Twins 1965 World Series appearance vs. the Los Angeles Dodgers, after batting .297 in 131 games during the regular season.

Battey's numerous accolades include four All-Star appearances (1962, 63, 65 and 66), three Rawlings Gold Glove Awards as a catcher (1960, 61 and 62), three top ten American League MVP Award finishes (1960, 63 and 65) and the 1963 Calvin R. Griffith Award as Most Valuable Twin. Battey was selected as the catcher on the Twins 25th Anniversary Team in 1986 and on the Twins 40th Season Anniversary All-Time Team in 2000, and was named one of the "50 Greatest Twins" in 2010.

Battey passed away in 2003 from complications with cancer.

* CLASS OF 2005 *



CARLR.POHLAD OWNER, 1984-2009

With the franchise facing a possible move out of state, Pohlad purchased the Twins in 1984. He was motivated by a sense of community responsibility and a feeling that major league sports, particularly baseball, are important assets that contribute to the quality of life in the community.

Pohlad enjoyed great success upon taking ownership of the Twins by providing leadership that resulted in two World Series Championships in 1987 and 1991 and back-to-back-to-back American League Central Division Championships from 2002-04. The on-field success of the franchise was largely due to Pohlad's ability to build and manage an exceptional baseball organization with a strong emphasis on player development. In addition, the Pohlad family has given millions of dollars and countless hours of their time

back to the community and region through programs in the Twins Community Fund and the Carl and Eloise Pohlad Family Foundation.

Pohlad passed away on January 5, 2009.



FRANKVIOLA LEFT-HANDED PITCHER, 1982-89

"Sweet Music" was a mainstay in the Twins starting rotation from 1982-89, winning at least 16 games each season from 1984-88 and helping the Twins to their first World Series Championship in 1987.

Viola was named 1987 World Series MVP, posting wins in Games 1 and 7 and had his finest individual season in 1988 when he posted a 24-7 record with a 2.64 ERA to earn American League Cy Young Award honors.

Viola ranks among the top 10 in several Twins all-time pitching categories, including wins (112, 5th), games started (259, 4th), complete games (54, 6th), shutouts (10, tied for 7th), innings pitched (1,772.2, 5th), and strikeouts (1,214, 5th). Viola was named an American League All-Star in 1988, was selected along with Jim Kaat as left-handed pitchers on the Twins 40th Season Anniversary All-Time Team in 2000 and was named one of the "50 Greatest Twins" in 2010.

* CLASS OF 2006 *



ZOILOVERSALLES SHORTSTOP. 1961-67

Zoilo Versalles led the Twins to their first World Series appearance in 1965. He was a slick-fielding shortstop through his seven seasons (1961-67) as a Twin, winning the American League MVP award in 1965 when he hit .273 with 19 home runs and a career-high 77 RBI. Versalles also earned the second of two Rawlings Gold Glove Awards in 1965 and made the second of his two All-Star Game appearances that same season.

In 1965, Versalles led the American League in runs (126), total bases (308), doubles (45), triples (12) and extra-base hits (76). He spent 12 seasons in the major leagues, playing in 1,400 games with Washington (1959-60), Minnesota (1961-67), Los Angeles-AL (1968), Cleveland (1969). Washington Senators (1969) and Atlanta (1971). Versalles was named one of the "50 Greatest Twins" in 2010.

Versalles passed away on June 9, 1995.

★ CLASS OF 2007 ★



GARYGAETTI THIRD BASEMAN, 1981-90

Gaetti, a four-time Rawlings Gold Glove third baseman (1986-89), played 10 seasons for the Twins from 1981-90 and was the Opening Day third baseman nine consecutive years (1982-90). Gaetti helped guide the Twins to their first World Championship in 1987 as he hit 31 homers and drove in a team-high 109 runs.

During the 1987 ALCS against Detroit, Gaetti hit .300 (6-for-20) with two home runs, five RBI and was named the Series MVP. A two-time American League All-Star, Gaetti ranks seventh in RBI (758), eighth in games (1361), at-bats (4989), doubles (252) and home runs (201), ninth in total bases (2181) and hits (1276) and tied for 11th in runs scored (646) on the Twins all-time lists. His .977 fielding percentage in 1988 is still the highest single season percentage by a Twins third baseman.

Gaetti spent 20 seasons in the major leagues, playing in 2,507 games with Minnesota (1981-90), California (1991-93), Kansas City (1993-95), St. Louis (1996-98), Chicago-NL (1998-99) and Boston (2000). He was named one of the "50 Greatest Twins" in 2010.



JIMRANTZ PITCHER & FRONT OFFICE, 1961-2012

Jim Rantz was a member of the Twins since their inception in 1961 and retired after the 2012 season. The former Golden Gopher signed his first professional contract with the Washington Senators in 1960. After spending five years as a player and minor league manager, he joined the Twins front office following the 1965 season.

He spent four years as Assistant Public Relations Director before moving into the minor league and scouting department. Rantz was named Director of Minor League Operations in January of 1986 and assumed full administration of the Twins minor league baseball operations. In 1997, he was the TOPPS' Long and Meritorious Service Award winner. Under the guidance of Rantz, the Twins organization was named TOPPS' Organization of the Year in 2000 and again recognized by Baseball America as Organization of the Year in 2002 and 2004. In 2008, he was selected by Minor League Baseball as the first recipient of the Sheldon "Chief" Bender award for distinguished service, player development and fostering good relationships with the organization's affiliates. In 2015, he was named President of the Association of Professional Ballplayers of America.

* CLASS OF 2008 *



RICKAGUILERA RIGHT-HANDED PITCHER, 1989-95 & 96-99

Aguilera, a three-time All-Star pitcher (1991-93), played in parts of 11 seasons for the Twins from 1989-95 and 1996-99 and is second on the Twins franchise list with 254 saves. Aguilera helped guide the Twins to their second World Championship in 1991, as he posted a 2.35 ERA while recording 42 saves in 63 games. During the 1991 ALCS, "Aggie" recorded a save in three of the Twins four wins, including the decisive Game 5. He allowed

just one hit in 3.1 scoreless innings during the series.

Aguillera's career-high 42 saves in 1991 ranked third in the American League, and he recorded 30-or-more saves in five seasons with the Twins. Aguillera also ranks second all-time among Twins players with 490 career appearances.

He spent 16 seasons in the major leagues, appearing in 732 games (89 starts) with the New York Mets (1985-89), Minnesota, Boston (1995) and Chicago Cubs (1999-2000). Aguilera's 318 career saves rank 16th on Major League Baseball's all-time saves list. He was named one of the "50 Greatest Twins" in 2010.

* CLASS OF 2009 *



BRADRADKE RIGHT-HANDED PITCHER, 1995-2006

Radke, who was originally drafted in the eighth round of the 1991 First-Year Player Draft, played his entire career with the Twins (1995-2006) and was the Opening Day starter nine times, including seven consecutive seasons from 1999-2005. Radke won 11 games in his rookie campaign in 1995 and won a career-high 20 games in 1997. He was named the American League Pitcher of the Month two times in his career, including July of 1997

when he went 6-0 with a 1.57 ERA and again in April of 2001 when he posted a 6-0 record with a 2.23 ERA.

The Wisconsin native, who was named to the 1998 American League All-Star team, ranks second on the Twins all-time list in starts (377), third in wins (148), strikeouts (1,467) and innings pitched (2451.0), and seventh in games (378). Radke had a career 4.22 ERA and went 2-3 with a 3.60 ERA in six Postseason starts, including 2-0 in the 2002 Division Series vs. Oakland. He was named one of the "50 Greatest Twins" in 2010.



GEORGEBROPHY

Brophy was an original member of the Twins organization in 1961. When the Twins replaced the Class AAA Minneapolis Millers and the St. Paul Saints as the featured team in Minnesota in 1961, Brophy, who was the Millers general manager, went to work for Sherry Robertson in the minor league department.

After Robertson's death in 1969, Brophy was named the Twins Vice President in October of 1970 and oversaw the minor league system and scouting departments. Brophy held the position until 1985 when health problems triggered an early retirement from the Twins organization.

Brophy's duties included full administration of the minor league departments, including the working relationships with the Twins minor league affiliates. He was responsible for player moves at the minor league level and for the development of young talent for the major league club. Brophy also handled contract negotiations with minor league players. In 1984, he was named the Topps' Long Meritorious Service Award winner

Brophy, who also served as a special assignment scout for the Houston Astros before he retired in 1996, passed away in 1998 at the age of 72 from complications stemming from aplastic anemia.

★ CLASS OF 2010 ★



GREGGAGNE SHORTSTOP, 1983-92

Gagne, who was originally drafted in the fifth round of the 1979 First-Year Player Draft by the New York Yankees, was traded to Minnesota in April of 1982 and debuted with the Twins the following season.

The 15-year veteran played 10 seasons with the Twins (1983-92) and became the Twins everyday shortstop in 1985. Gagne appeared in 1,140 games for the Twins, while posting a .980 career fielding percentage as the Twins shortstop.

The Massachusetts native was a member of both 1987 and 1991 World Championship teams and did not commit an error in 37 total chances during the seven-game series vs. Atlanta in 1991. In Game 1 of that series, Gagne helped guide the Twins to a 5-2 victory with a three-run home run in the fifth inning off Braves starter Charlie Leibrandt.

In 2009, Gagne, was named to the Twins All-Metrodome Team commemorating the Twins era from 1982-2009 and was named one of the "50 Greatest Twins" in 2010.

* CLASS OF 2011 *



JIMPERRY RIGHT-HANDED PITCHER, 1963-72

Perry played 17 seasons in the major leagues, including 10 with the Twins from 1963-72. He made back-to-back All-Star appearances in 1970 and 71 and won the American League Cy Young Award in 1970, leading the league with 24 wins and 40 starts. He became the first Twin to win the award after going 24-12 with a 3.04 ERA and striking out 168 in 278.2 innings pitched.

Perry went 128-90 with a 3.15 ERA during his time with the Twins and ranks fourth on the Twins all-time list in wins and innings pitched (1,883.1), is fifth in starts (249) and complete games (61) and sixth in strikeouts (1,025). His 3.15 ERA ranks first among Twins with a minimum of 1,000.0 innings pitched. He posted double-digit victories in six of his 10 seasons with the Twins, including three consecutive seasons of 17-plus wins from 1969-71. The North Carolina native went 12-7 with a 2.63 ERA in 1965, guiding the Twins to their first World Series appearance. He was named to the 40th Anniversary All-Time Team in 2000 and one of the "50 Greatest Twins" in 2010.

Perry pitched in 630 games at the major league level from 1959-75, playing for Cleveland, Minnesota, Detroit and Oakland. Born in 1935, Perry is the second-oldest living member of the Twins Hall of Fame. His brother, Gaylord, was inducted into the National Baseball Hall of Fame in 1991.

* CLASS OF 2012 *



CAMILOPASCUAL RIGHT-HANDED PITCHER, 1961-66

Pascual played 18 seasons in the major leagues, including 13 with the Minnesota Twins and Washington Senators franchise from 1954-66. He was the first ever Twins All-Star in 1961 and has appeared in more All-Star games than any pitcher in franchise history since 1950, playing in five of six games from 1959-64.

He went 145-141 with a 3.66 ERA during his time with the Twins and Senators, ranking second on the franchise all-time list in shutouts (31), third in strikeouts (1,885), fourth in innings pitched (2,465.0) and fifth in wins (145) and starts (331). He went 88-57 with a 3.31 ERA in six seasons in a Twins uniform from 1961-66, ranking third in shutouts (18), seventh in strikeouts (994), and eighth in wins (88), innings pitched (1,284.2) and starts (179). He was the Twins first ever 20-game winner, recording 20 victories in 1962 and 21 in 1963, while leading the AL in complete games, shutouts and strikeouts in nearly every season from 1959-63. He pitched in 529 games at the major league level from 1954-71, playing for the Washington Senators, Minnesota Twins, Cincinnati, Los Angeles Dodgers and Cleveland.

Born in 1934, Pascual is the oldest living member of the Twins Hall of Fame. The Havana native is a member of the Latino Baseball Hall of Fame and Cuban Baseball Hall of Fame, ranking second to only Luis Tiant in strikeouts among Cuban-born major leaguers. Pascual was also selected to the Twins 25th anniversary team in 1986, the 40th anniversary team in 2000 and one of the "50 Greatest Twins" in 2010.

* CLASS OF 2013 *



EDDIEGUARDADO LEFT-HANDED PITCHER, 1993-2003 & DB

Guardado played 17 years in the major leagues, including 12 seasons with the Twins from 1993-2003 and was traded back to the Twins in 2008. "Every Day Eddie" is the Twins all-time leader in games, appearing in 648 throughout his career, recording at least 60 appearances in eight different seasons.

The two-time All-Star became the club's closer from 2001-03 and helped lead the club to two division titles. He led the American League with 45 saves in 2002, while his 116 career saves as a Twin rank third most in club history.

His 83 games in 1996 and 45 saves in 2002 both rank second on the Twins all-time single season lists. He is one of just three pitchers in Twins history to record 40-plus saves in consecutive seasons, having done it in 2002 (45) and 2003 (41). Additionally, he is the Twins all-time leader in innings (579.0) for a reliever, and ranks second among Twins relievers in strikeouts (550) and wins (34).

The Stockton, California native was drafted by the Twins in the 21st round of the 1990 First-Year Player Draft and spent parts of his major league career with Seattle, Cincinnati and Texas. The left-hander was named one of the "50 Greatest Twins" in 2010.



TOMMEE MEDIA RELATIONS, OFFICIAL SCORER & BROADCASTER, 1961–2007

Mee began his career in 1957 and was witness to the Twins first baseball game in 1961. Widely regarded as the organization's first employee, Mee had many roles within the organization, including serving as the club's backup radio and television announcer and public address speaker. He was most well-known for his role as Director of Media Relations, a position he held for 30 years.

The St. Paul native received the Robert O. Fischel award for Public Relations excellence in 1988 before retiring in 1991. He was the second ever recipient of the Herb Carneal Lifetime Achievement Award in 2007. Mee, who also served as the Twins official scorer after retirement, dedicated his life to baseball in Minnesota and is vastly responsible for the Twins rich history. The Tom Mee Library, which is located in the Baseball Communications office at Target Field, is named in his honor. Mee passed away in December of 2016.

* CLASS OF 2014 *



CHUCKKNOBLAUCH* SECOND BASEMAN, 1991-97

Knoblauch played 12 years in the major leagues, including seven seasons with the Twins from 1991-97. He finished his Twins career playing in 1,013 games, with 1,197 hits, 210 doubles, 51 triples, 43 home runs, 391 RBI, 513 walks and holds the Twins all-time career stolen base record with 272, including a Twins single season record of 62 steals in 1997. Additionally, his 140 runs scored in 1996 are still the Twins single-season club record, as

he hit .341 that year. The four-time All-Star became the club's everyday second baseman in 1991 when he appeared in 151 games, hitting .281 with 24 doubles, 25 stolen bases and a .351 on-base percentage, earning the 1991 American League Rookie of the Year honors. His 713 runs scored rank eighth on the Twins all-time list while his career .304 batting average ranks seventh.

The Houston, Texas native was drafted by the Twins in the first round (25th overall) of the 1989 First-Year Player Draft and spent parts of his major league career with the Yankees (1998-2001) and Kansas City (2002). The second baseman was named to the All-Metrodome Team in 2009 and named one of the "50 Greatest Twins" in 2010. He still remains the Twins all-time leader in several offensive categories by a second baseman.

*elected but not inducted

* CLASS OF 2016 *



JOHNGORDON Radio Broadcaster, 1987-2011

Gordon joined the Twins in 1987 and spent 25 seasons as the Twins Radio play-by-play voice. The Detroit native called both the Twins 1987 and 1991 World Championships and is widely known by Twins fans for his "Touch 'Em All" home run call, specifically Kirby Puckett's walk-off homer in Game 6 of the 1991 World Series.

He began his broadcasting career with the Spartanburg Phillies in 1965 and broadcasted for various sports and organizations, including the Baltimore Orioles, the University of Virginia, Triple-A Columbus and other affiliates of the Yankees organization. For his work with the Spartanburg Phillies, Gordon was inducted into the South Atlantic League's Hall of Fame on June 19, 2001. He was also inducted into the Minnesota Broadcasting Hall of Fame on October 10, 2008.

Gordon played a fictional Twins broadcaster, Wally Holland, in the 1994 movie *Little Big League*. He called his final game on September 28, 2011. The Twins still honor his legacy by awarding a radio affiliate throughout Twins Territory each season with the John Gordon Award, and in 2011, the Twins radio booth was named in his honor.



TORIHUNTER

Hunter played 19 years in the major leagues, including 12 seasons with the Twins from 1997-2007 and again in 2015. Hunter, who is considered one of the most popular players in club history both on and off the field, helped lead the Twins to three consecutive AL Central division titles in 2002, 03 and 04, then again in 06. In 2002, Hunter became the first Twin since Kirby Puckett (1995) to start an All-Star Game and created one of the most iconic

moments of his career, robbing Barry Bonds of a first inning home run. Known for his infectious smile and community efforts, Hunter was presented with the Branch Rickey Award in 2009, recognizing excellence in charity work.

He finished his Twins career playing in 1,373 games with 1,343 hits, 281 doubles, 26 triples, 214 home runs, 792 RBI, 739 runs scored, 354 walks and 128 stolen bases. Hunter was a five-time All-Star with the Twins, Angels and Tigers, won nine Rawlings Gold Glove Awards and won two Louisville Slugger Silver Slugger Awards over his 19-year career. He completed his Twins career ranking fifth on the Twins all-time list in home runs, sixth in RBI and extra-base hits (521), and seventh in games, hits, doubles, runs and total bases (2,318).

The Pine Bluff, AR native was drafted as a 17-year-old by the Twins in the first round (20th overall) of the 1993 First-Year Player Draft. He was named one of the "50 Greatest Twins" in 2010 and named to the "All-Metrodome" Team in 2009.

★ CLASS OF 2017 ★



ANDYMACPHAIL

MacPhail was named the third General Manager in Twins history following the 1985 season. He spent 10 seasons in the Twins Front Office, including nine seasons as the club's General Manager from 1986-94. During his tenure, he led the Twins to two World Championships, including the club's first in 1987.

He was named The Sporting News Executive of the Year in 1991 as the Twins clinched their second World Series title after a regular season record of 95-67, following 74 wins and a last-place finish the previous season. During his leadership, the Twins compiled a record of 710-699.

MacPhail has since gone on to serve as Chief Executive Officer for the Chicago Cubs from 1994-2006, President of Baseball Operations for the Baltimore Orioles from 2007-11, and President of the Philadelphia Phillies since June of 2015.



MICHAELCUDDYER OUTFIELDER, 2001-11

Cuddyer played 15 years in the major leagues, including 11 seasons with the Twins from 2001-11. Considered one of the most popular players in the clubhouse and the community during his time in a Twins uniform, Cuddyer was instrumental in helping lead the Twins to six division titles over a nine-year span from 2002-10. He played in 22 postseason games for the Twins, hitting, 338 with two home runs and eight RBI.

He finished his Twins career playing in 1,139 games with 1,106 hits, 239 doubles, 35 triples, 141 home runs, 580 RBI, 606 runs scored and 411 walks and was named to the 2011 American League All-Star team. He earned another All-Star berth while playing in Colorado in 2013 leading the National League with a .331 batting average and winning a Louisville Silver Slugger Award.

The Norfolk, VA, native was drafted by the Twins in the first round (9th overall) of the 1997 First-Year Player Draft and ranks ninth on the Twins all-time list in doubles. 10th in home runs and 11th in RBI. He is one of 23 Twins to play 10-or-more seasons with the club.



			TWINS H	ALL OF	FAMERS - ST	ATS AS TWI	NS			
PLAYER	AVG	G		AB	R	H	2B	3B	HR	RB
Killebrew	.258	2329	78		1258	2024	277	24	559	1540
Carew	.334	1635	62		950	2085	305	90	74	733
Oliva	.304	1676	63		870	1917	329	48	220	947
Hrbek	.282	1747	61		903	1749	312	18	293	1086
Puckett	.318	1783	72		1071	2304	414	57	207	1085
Allison	.254	1236	39		648	999	167	41	211	641
Battey	.277	990	32		346	894	139	12	91	410
Versalles	.250	1109	42		570	1061	190	58	87	406
Gaetti	.256	1361	49		646	1276	252	25	201	758
Gagne	.249	1140	33		452	844	183	35	69	335
Hunter	.268	1373	50		739	1343	281	26	214	792
Cuddyer	.272	1139	40	72	606	1106	239	35	141	580
	W-L	SV	ERA	G	IP .	H	R	ER	BB	SO
Blyleven	149-138	t f	3.28	348	2566.2	2369	1044	934	674	2035
Kaat	190-159	6	3.34	484	3014.1	2982	1343	1118	729	1851
Viola	112-93	054	3.86	260	1772.2	1775	842	760	521	1214
Aguilera	40-47	254	3.50	490	694.0	641	298	270	179	586
Radke	148-139		4.22	378	2451.0	2643	1233	1150	445	1467
Perry	128-90	5	3.14	376	1883.1	1711	736	659	541	1025
Pascual	145-141	10	3.66	432	2465.0	2283	1127	1002	909	1885
Guardado	37-48	116	4.53	648	704.2	674	368	355	270	610

HISTORY OF THE TWINS UNIFORMS



1961-71 Home



1961-71 Road



1972 Home



1972 Road



1973-86 Home



1973-86 Road



1987-2009 Home



1987-2009 Road



1997 Home Alternate



1997-09 Road Alternate

* TC and red hat also used



2000-09 Home Alternate
* Blue hat with "M" also used



2006-09 Home Alternate



HISTORY OF THE TWINS UNIFORMS



2009 Home Alternate



2010-13 Home Alternate



2010-14 Home



2010-Present Home Alternate



2010-Present Road



2011-Present Road Alternate



2015-Present Home * Kasota Gold outlines TC on hat



2016-Present Home Alternate * Kasota Gold outlines TC on hat

HISTORY OF THE TWINS PRIMARY LOGO



1961-75



1976-86



1987-93



1994-2009 * Change of red in PMS tone



2010-Present

HISTORY OF THE TWINS UNIFORMS

SLEEVE PATCHES



Home 1961-86 Road 1961-71, 73-86



1969



Road 1972



1986



Home 1987-93



Road 1987-93





1991



1994



Home 1994-2001



Road 1994-2009



1997



2000





2001



Post-September 11, 2001



Home 2002-09



2004 Memorial (Eloise Pohlad)



2005





2007 Memorial (Herb Carneal)



August 1, 2008 (135W Bridge Collapse) (Metrodome Final Season)



Home 2009



Alternate Home 2009-Present



2009 Memorial (Carl Pohlad)



2006 Memorial

(Kirby Puckett)

Home 2010-Present Alt Home 2010-Present



Road 2010-Present Alt Road 2010-Present



Home and Alternate 2010



Road and Alternate 2010



2011 Memorial (Harmon Killebrew)



2014



2015-Present



2016



MINNESOTA TWINS BALLPARKS

METROPOLITAN STADIUM



- » Construction began on June 20, 1955 and the facility opened in 1956 as the home of the Minneapolis Millers. Total cost of Metropolitan stadium was \$10.3 million
- » The Twins first game in Minnesota was played on April 21, 1961, a 5-3 loss to the Washington Senators.
- » The "Met" played host to the All-Star Game on July 13, 1965. The National League beat the American League 6-5.
- » Met Stadium also played host to the 1965 World Series and playoff games vs. Baltimore in 1969 and 1970.
- » A shared facility, Metropolitan Stadium was also the home of the Minnesota Vikings (1961) and Minnesota Kicks (1976).
- » Notable events such as a concert featuring the Eagles, Pablo Cruz and the Steve Miller Band (1978) as well as the Beatles (1965) took place at Met Stadium.
- » Jack Kralick and Dean Chance tossed the only two no-hitters by Twins pitchers at Metropolitan Stadium. Kralick's was on August 26, 1962 in a 1-0 win vs. Kansas City and Chance's was on August 6, 1967 in a 2-0 win vs. Boston.
- » On June 9, 1966 vs. Kansas City, the Twins set a major league record by hitting five home runs in one inning (Rich Rollins, Zoilo Versalles, Tony Oliva, Don Mincher and Harmon Killebrew).
- » The longest home run ever hit by a Twin was on June 3, 1967 when Harmon Killebrew hit a 520-foot shot off Lou Burdette of the California Angels.
- Several members of the Twins won Major League Baseball awards while playing at Met Stadium: Three MVP Awards (Zoilo Versalles in 1965, Harmon Killebrew in 1969 and Rod Carew in 1977); one Cy Young Award (Jim Perry in 1970); three Rookie of the Year Awards (Tony Oliva in 1964, Rod Carew in 1967 and John Castino in 1979); one Manager of the Year Award (Sam Mele in 1965).
- » On September 22, 1968, Cesar Tovar became the second player in major league history to play all nine positions in a game. He was also the first position player to start a game on the mound.

"MET" FIRSTS

GAME: April 21, 1961 vs. Washington Senators (WAS 5, MIN 3)

ATTENDANCE: 24.606

GAME TIME TEMP: 63 degrees

PITCHER: Camilo Pascual, Minnesota

BATTER: Marty Keough, Washington (singled)

TWINS BATTER: Zoilo Versalles (popped out)

HIT: Single by Keough, 1st inning

RUN: Keough, 1st inning

SINGLE: Keough, 1st inning

DOUBLE: Lenny Green, Minnesota, 6th inning

TRIPLE: Roy Sievers, Chicago White Sox, May 1, 1961

HOME RUN: Dale Long, Washington, 1st inning

GRAND SLAM: Mickey Mantle, Yankees, May 2, 1961, off Pascual

WALK: Danny O'Connell, Washington, 3rd inning

STRIKEOUT: Joe McClain, Washington, 3rd inning

STOLEN BASE: Jim Landis, Chicago White Sox, 7th inning

WINNING PITCHER: McClain

TWINS WIN: Saturday, April 22, 1961 (MIN 5, WAS 4)

"MET" LASTS

GAME: September 30, 1981 vs. Royals (KC 5, MIN 2)

ATTENDANCE: 15,900

GAME TIME TEMP: 56 degrees

PITCHER: Fredie Arroyo, Minnesota

BATTER: Roy Smalley, Minnesota (popped out)

TWINS BATTER: Smalley (pop up)

HIT: Single by Gary Ward, 9th inning

RUN: U.L. Washington, Kansas City, 4th inning

SINGLE: Ward in 9th inning

DOUBLE: Washington in 4th inning

TRIPLE: George Brett, Kansas City, September 9, 1981

HOME RUN: Clint Hurdle, Kansas City, 4th inning

GRAND SLAM: Lenny Randle, April 27, 1981, off Don Cooper

WALK: Darryl Motley, Kansas City, 9th inning

STRIKEOUT: Ward, 6th inning

STOLEN BASE: Washington, 2nd inning

WINNING PITCHER: Larry Gura, Kansas City

TWINS WIN: Sunday, September 27 (MIN 5, TEX 2)

MISC

MINNESOTA TWINS BALLPARKS

HUBERT H. HUMPHREY METRODOME



- » Opened April 3, 1982, the Hubert H. Humphrey Metrodome was home to the Twins for 28 years. It was the third domed facility in baseball and remained the only air-supported structure of its kind until its demolition in January of 2014.
- The Metrodome is the only stadium in the world to play host to the World Series (1987 and 1991), Major League Baseball's All-Star Game (1985), the Super Bowl (XXVI, 1992) and the NCAA Final Four Basketball Tournament (1992 and 2001).
- » Construction began on December 20, 1979 and was built by the state of Minnesota at a cost of approximately \$68 million.
- Field dimensions were 343' down the leftfield line, 385' to the leftfield power alley, 408' to dead centerfield, 367' to the rightfield power alley and 327' down the line in right. The fence in leftfield and centerfield was 7' high (plexi-glass was on the left field wall from 1985-94, which made the wall 13' high) and the one in rightfield was 23' high, including 16' of plastic tarp installed in 1983.
- » April 14, 1983: Roof deflated due to tear caused by heavy snow.
- » May 4, 1984: Oakland's Dave Kingman hit a ball into one of roof's drainage holes in a 4th inning at-bat. The ball never came down and Kingman was awarded a ground rule double.
- » April 26, 1986: Roof suffered slight tear due to high winds, causing a nine minute delay in the bottom of the seventh inning vs. Colifornia
- » August 29, 1992: A power outage in the third inning caused a 23 minute delay vs. New York.
- » August 5, 2001: A power outage in the area of Minneapolis surrounding the Metrodome caused the air conditioning to shut down, heating the inside of the dome during the game to a high temperature of 91 degrees, as the Twins fell to the Royals, 10-5.
- » October 2, 2004: The Twins and Indians were forced to suspend their game after the 11th inning due to a curfew rule in effect for the University of Minnesota football game.
- » October 2, 2005: Upon the conclusion of his 50th year of broadcasting baseball, the Twins re-named the baseball pressbox "The Herb Carneal Press Box" in honor of their long-time radio broadcaster. Carneal died on April 1, 2007.
- » August 2, 2007: The Twins and Royals postponed their 12:10 pm game, a day after Interstate 35W bridge collapse in Minneapolis.
- » October 11, 2009: The Twins lose to the Yankees in the ALDS, marking the club's final game in the Metrodome.
- » December 19, 2013: The Vikings defeat the Lions 14-13 in the final sporting event played in the Metrodome.
- January 18, 2014: As a portion of the demolition for the Minnesota Vikings' new stadium, the Metrodome roof is deflated. Demolition completed roughly mid-April of 2014.

METRODOME FIRSTS

GAME: April 6, 1982 vs. Seattle (SEA 11, MIN 7)

> POSTSEASON GAME: October 7, 1987 (LCS) vs. Detroit

ATTENDANCE: 52.279

GAME TIME TEMP: 70 in/28 out PITCHER: Pete Redfern, Minnesota BATTER: Julio Cruz, Seattle (struck out)

TWINS BATTER: Jim Eisenreich (grounded out)
HIT: Solo home run by Dave Engle, Minnesota, 1st inning

RUN: Engle in 1st inning

SINGLE: Jim Maler, Seattle, 3rd inning DOUBLE: Manny Castillo, Seattle, 3rd inning TRIPLE: Gary Gaetti, Minnesota, 2nd inning

HOME RUN: Engle in 1st inning

GRAND SLAM: Gary Ward, May 10, 1982, off Boston's Mike Torrez

WALK: Castillo in 5th inning STRIKEOUT: Cruz in 1st inning STOLEN BASE: Cruz in 5th inning

WINNING PITCHER: Floyd Bannister, Seattle

TWINS WIN: Wednesday, April 7, 1982 (MIN 7, SEA 5)

METRODOME LASTS

GAME: October 6, 2009 vs. Detroit (MIN 6, DET 5; 12 inn.) > POSTSEASON GAME: October 11, 2009 (ALDS) vs. New York

ATTENDANCE: 54,088

GAME TIME TEMP: 68 in/43 out PITCHER: Fernando Rodney, Detroit BATTER: Alexi Casilla (walk-off single) TWINS BATTER: Alexi Casilla (walk-off single) HIT: Single by Alexi Casilla, 12th inning

RUN: Carlos Gomez, 12th inning SINGLE: Alexi Casilla, 12th inning DOUBLE: Brandon Inge, Detroit, 10th inning

TRIPLE: Michael Cuddyer, 10th inning HOME RUN: Magglio Ordonez, Detroit 8th inning

GRAND SLAM: Delmon Young, October 2, 2009 off Lenny DiNardo

WALK: Delmon Young, 12th inning

STRIKEOUT: Gerald Laird, Detroit, 12th inning STOLEN BASE: Gomez, October 4, 2009

WINNING PITCHER: Bobby Keppel
TWINS WIN: Tuesday, October 6, 2009 (MIN 6, DET 5)

Regular season only

25TH ANNIVERSARY TEAM



In 1986, the Minnesota Twins celebrated 25 years of baseball in Minnesota. As part of that celebration, the Twins held a 25th Anniversary Reunion on July 31-August 3. The weekend began with a banquet in which the Silver Anniversary Team, voted by fans, was announced (see below). The weekend concluded with an Old Timers game, featuring the 1965 World Series Twins playing a team consisting of other former Twins, and a pre-game ceremony honoring the Silver Anniversary Team. Fans were treated to a Camera Night in which they were able to take pictures with their favorite former Twins and received a framable poster which was a collage of the team. Below is the 25th Anniversary Team.

POS	PLAYER	YEARS
LF	Bob Allison	1961-70
CF	Cesar Toyar	1965-72
RF	Tony Oliva	1962-76
3B	John Castino	1979-84
SS	Zoilo Versalles	1961-67
2B	Rod Carew	1967-78
1B	Harmon Killebrew	1961-74
C	Earl Battey	1961-67
LHP	Jim Kaat	1961-73
RHP	Camilo Pascual	1961-66
RP	Al Worthington	1964-69
MGR	Rilly Martin	1969

40TH SEASON ANNIVERSARY ALL-TIME TEAM



In 2000, the Minnesota Twins celebrated 40 years of baseball in Minnesota. As part of that celebration, the Twins announced the Twins All-Time Team as part of the ballclub's 40th Season Celebration.

Voting for the Twins All-Time Team was split into three phases, including: the fans, the Upper Midwest Media and the players (former/current Twins players and coaches). Each groups' vote counted one-third toward the final balloting results with the top vote recipients at each position automatically being named to the team. The All-Time Team selection committee reserved the right to name additional players to the final roster based upon overall vote totals.

The All-Time Team took part in an on-field pre-game ceremony on August 12, 2000 and a poster depicting the All-Time Team was given to the first 10,000 fans in attendance, courtesy of the Star Tribune.

A total of 93 Twins players and managers were featured on the All-Time Team ballot which included categories for each of the following: manager, catcher, first base, second base, third base, shortstop, outfield, right-handed starting pitcher, left-handed starting pitcher, relief pitcher, designated hitter, pinch hitter and utility player.

The Minnesota Twins 40th Season All-Time Team is comprised of 22 members of which ten were also on the club's 25th Anniversary Team in 1986 including catcher Earl Battey, first baseman Harmon Killebrew, second baseman Rod Carew, shortstop Zoilo Versalles, leftfielder Bob Allison, centerfielder Cesar Tovar, rightfielder Tony Oliva, right-handed pitcher Camilo Pascual, left-handed pitcher Jim Kaat and relief pitcher Al Worthington. The Minnesota Twins 40th Season Anniversary All-Time Team is listed below:

POS	PLAYER	YEARS	POS	PLAYER	YEARS
MGR	Tom Kelly	1986-01	RHP	Bert Blyleven	1970-76, 85-88
C	Earl Battey	1961-67	Thomas Stell	Jim Perry	1963-72
1B	Kent Hrbek	1981-94		Camilo Pascual	1961-66
2B	Rod Carew	1967-78	LHP	Jim Kaat	1961-73
3B	Harmon Killebrew	1961-74		Frank Viola	1982-89
	Gary Gaetti	1981-90	RP	Rick Aguilera	1989-99
SS	Greg Gagne	1983-92		Jeff Reardon	1987-89
	Zoilo Versalles	1961-67	384.8	Al Worthington	1964-69
OF	Bob Allison	1961-70	DH	Paul Molitor	1996-98
	Tony Oliva	1962-76	PH	Randy Bush	1982-93
	Kirby Puckett	1984-95	UTIL	Cesar Tovar	1965-72





ALL-METRODOME TEAM

In 2009, the Minnesota Twins celebrated the final season in the Hubert H. Humphrey Metrodome. As part of that celebration, the Twins held a "Farewell To The Metrodome" weekend during which the All-Metrodome Team was announced.


Voting for the Twins All-Metrodome Team was split into three phases, including the fans, the Upper Midwest media and a veteran's committee made up of Twins alumni, front office representatives and team historians. In total, more than 100,000 votes were cast by the fans at www.twinsbaseball.com.

The All-Metrodome team took part in an on-field ceremony following the Twins final scheduled regular season home game October 4, 2009 vs. the Kansas City Royals. Below are the players that make up the Twins All-Metrodome Team:

POS	PLAYER	YEARS	POS	PLAYER	YEARS
SP	Bert Blyleven	1985-89	2B	Chuck Knoblauch	1991-97
SP	Brad Radke	1995-2006	SS	Greg Gagne	1983-92
SP	Johan Santana	2000-07	3B	Gary Gaetti	1982-90
SP	Frank Viola	1982-89	LF	Dan Gladden	1987-91
RP	Rick Aguilera	1989-99	CF	Torii Hunter	1998-2007
RP	Joe Nathan	2004-09	CF	Kirby Puckett	1984-95
C	Joe Mauer	2004-09	RF	Tom Brunansky	1982-88
1B	Ken Hrbek	1982-94	DH	Paul Molitor	1996-98
1B	Justin Morneau	2003-09	MGR	Tom Kelly	1986-2001

ALL-TIME METRODOME LEADERS

STAT	PLAYER	YEARS	TOTAL	STAT	PLAYER	YEARS	TOTAL
Games	Kirby Puckett	1984-95	914	Wins	Brad Radke	1995-2006	85
At-Bats	Kirby Puckett	1984-95	3,689	Win %	Johan Santana	2000-07	.676
Hits	Kirby Puckett	1984-95	1,269	Saves	Joe Nathan	2004-09	125
Runs	Kirby Puckett	1984-95	626	Games	Eddie Guardado	1993-2003, '08	328
2B	Kirby Puckett	1984-95	239	Starts	Brad Radke	1995-2006	197
3B	Kirby Puckett	1984-95	38	CG	Frank Viola	1982-89	28
HR	Kent Hrbek	1982-94	156	IP IP	Brad Radke	1995-2006	1,309.1
RBI	Kent Hrbek	1982-94	623	Strikeouts	Brad Radke	1995-2006	839
BB	Kent Hrbek	1982-94	438	ERA	Joe Nathan	2004-09	1.86
AVG	Kirhy Puckett	1984-95	344				



50 GREATEST TWINS

In 2010, the Minnesota Twins celebrated 50 years of baseball in Minnesota. As part of that celebration, the Twins announced the "50 Greatest Twins." The 50 Greatest Twins. The to Greatest Twins players were voted upon by local media and Twins/Baseball historians. The team was introduced as part of the Twins 50th Anniversary Weekend and the All-Time Teamtook part in an on-field pre-game ceremony on September 3, 2010. Former Twins shortstop Greg Gagne, was the newest member inducted into the Twins Hall of Fame on September 4. Finally, members of the 50 Greatest Twins and local Twins alumni gathered to play the first ever Twins Legends Game on September 5. Below is the complete list of the 50 Greatest Minnesota Twins.

POSITION	PLAYER	YEARS	POSITION	PLAYER	YEARS
Pitcher	Rick Aguilera	1989-99	Outfield/Infield	Gene Larkin	1987-93
Outfield	Bob Allison	1961-70	Manager	Billy Martin	1969
Catcher	Earl Battey	1961-67	Manager	Gene Mauch	1976-80
Pitcher	Bert Blyleven	1970-76, 85-88	Catcher	Joe Mauer	2004-Present
Outfield	Lyman Bostock	1975-77	Manager	Sam Mele	1961-67
Outfield	Tom Brunansky	1982-88	Designated Hitter	Paul Molitor	1996-98
Infield	Rod Carew	1967-78	First Base	Justin Morneau	2003-13
Infield	John Castino	1979-84	Pitcher	Jack Morris	1991
Outfield/Infield	Michael Cuddyer	2001-11	Pitcher	Joe Nathan	2004-09
Third Base	Gary Gaetti	1981-90	Outfield	Tony Oliva	1962-76
Shortstop	Greg Gagne	1983-92	Pitcher	Camilo Pascual	1961-66
Manager/Coach	Ron Gardenhire	1991-2014	Pitcher	Jim Perry	1963-72
Outfield	Dan Gladden	1987-91	Outfield	Kirby Puckett	1984-95
Pitcher	Dave Goltz	1972-79	Manager	Frank Quilici	1972-75
Pitcher	Jim "Mudcat" Grant	1964-67	Pitcher	Brad Radke	1995-2006
Pitcher	Eddie Guardado	1993-2003, 08	Pitcher	Jeff Reardon	1987-89
Outfield	Larry Hisle	1973-77	Pitcher	Johan Santana	2000-07
First Base	Kent Hrbek	1981-94	Infield	Roy Smalley	1976-87
Outfield	Torii Hunter	1997-2007, '15	Coach	Rick Stelmaszek	1981-2012
Pitcher	Jim Kaat	1961-73	Pitcher	Kevin Tapani	1989-95
Manager	Tom Kelly	1986-01	Utility	Cesar Tovar	1965-72
Third Base	Harmon Killebrew	1961-74	Infield	Zoilo Versalles	1961-67
Second Base	Chuck Knoblauch	1991-97	Pitcher	Frank Viola	1982-89
Pitcher	Jerry Koosman	1979-81	Outfield/DH	Dave Winfield	1993-94
Third Base	Corey Koskie	1998-2004	Pitcher	Al Worthington	1964-69

TWINS BROADCAST TEAMS

1961:	WCCO & WTCN-TV —	1985:	WCCO —	2004:	WCCO —
	Ray Scott, Herb Carneal, Bob Wolff,		Carneal, Angel		Carneal, Gordon, Gladden
	Halsey Hall		KMSP-TV —		Victory Sports —
1962:	WCCO & WTCN-TV —		Kurtz, Killebrew		Bremer, Blyleven
	Scott, Carneal, Hall	4. Cart	SPECTRUM SPORTS —	2005:	WCCO —
1963:	WCCO & WTCN-TV —		Bremer, Killebrew		Carneal, Gordon, Gladden
	Scott, Carneal, Hall	1986:	WCCO —		FSN —
1964:	WCCO & WTCN-TV —	1 00 00	Carneal, Angel		Bremer, Blyleven
	Scott, Carneal, Hall		KMSP-TV —	2006:	WCCO —
1965:	WCCO & WTCN-TV —		Kurtz, Killebrew		Carneal, Gordon, Gladden
1000	Scott, Carneal, Hall	1987:	WCCO —		FSN —
1966:	WCCO & WTCN-TV —		Carneal, John Gordon, John Rooney KMSP-TV —	2007:	Bremer, Blyleven TRN —
1967:	Scott, Carneal, Hall WCCO & WTCN-TV —	5,000000	Killebrew, Rooney, Gordon	2007:	Gordon, Gladden, Jack Morris, Kris Atteberr
1307.	Scott, Carneal, Merle Harmon, Hall	100000	TWINSVISION —		FSN —
1968:	WCCO & WTCN-TV —		Bremer, Quilici		Bremer, Blyleven
	Scott, Carneal, Merle Harmon, Hall	1988:	WCCO—	2008:	TRN —
1969:	WCCO & WTCN-TV —	0.00	Carneal, Gordon		Gordon, Gladden, Morris, Atteberry
	Carneal, Merle Harmon, Hall	A Se	KMSP-TV —		FSN —
1970:	WCCO —		Robinson, Jim Kaat		Bremer, Blyleven
	Carneal, Ray Christensen,		TWINSVISION —	2009:	TRN —
	Al Shaver, Hall	1000000	Bremer, Killebrew	(0)	Gordon, Gladden, Morris, Atteberry
	WTCN-TV —	1989:	WCCO —	0.000	FSN —
	Carneal, Frank Buetel, Hall	E	Carneal, Gordon	0010	Bremer, Blyleven
1971:	WCCO —	10000	WCCO-TV/MSC —	2010:	TIBN —
	Carneal, Christensen, Hall WTCN-TV —	1990:	Robinson, Kaat, Bremer WCCO—		Gordon, Gladden, Morris, Atteberry FSN —
	Buetel, Bob Allison, Hall	1990:	Carneal, Gordon	800	Bremer, Blyleven
1972:	WCCO —	200	WCCO-TV/MSC —		SPANISH RADIO—
1072.	Carneal, Christensen, Hall	0.00	Robinson, Kaat, Bremer		Alfonso Fernandez
	WTCN-TV —	1991:	WCCO —		Tony Oliva
	Buetel, Lynn Faris, Hall	2000	Carneal, Gordon	2011:	TIBN —
1973:	WCCO —	0 0 0	WCCO-TV/MSC —		Gordon, Gladden, Morris, Atteberry,
	Carneal, Christensen	il one	Robinson, Kaat, Bremer		Bob Kurtz, Ted Robinson
	WCCO-TV —	1992:	WCCO—	8	FSN —
	Scott, Ralph Fritz	1000	Carneal, Gordon		Bremer, Blyleven
1974:	WCCO —		WCCO-TV/MSC —		SPANISH RADIO—
	Carneal, Larry Calton	1000	Robinson, Kaat, Bremer, Tom Mee	0010	Fernandez, Oliva
	WCCO-TV —	1993:	WCCO — Carneal, Gordon, Jim Powell	2012:	TIBN — Claddan Attabarn
1975:	Fritz, Calton WCCO —		WCCO-TV/MSC —		Cory Provus, Gladden, Atteberry FSN —
13/3:	Carneal, Calton		Kaat, Bremer, George Frazier, Mee		Bremer, Blyleven, Coomer, Smalley
	WTCN-TV —	1994:	WCCO —		SPANISH RADIO—
	Scott, Calton, Joe Boyle	1004.	Carneal, Gordon, Powell	to candid	Fernandez, Oliva
1976:	WCCO —	1007	WCCO-TV/MSC —	2013:	TIBN—
	Carneal, Frank Quilici		Bremer, Al Newman, Tommy John,		Provus, Gladden, Atteberry
	WTCN-TV —	10000	Bob Carpenter, Chad Hartman	1	FSN —
	Boyle, Harmon Killebrew	1995:	WCCO —	100000	Bremer, Blyleven, Coomer, Smalley, Morris
1977:	WCCO —		Carneal, Gordon		SPANISH RADIO—
	Carneal, Quilici		WCCO-TV/MSC —	0014	Fernandez, Oliva
	WTCN-TV —	3 3 3	Bremer, John, Hartman, Gene Larkin,	2014:	TIBN —
1070	Boyle, Killebrew WCCO —	3 100.00	Bert Blyleven, Kent Hrbek, Ryan	1 2 - 1	Provus, Gladden, Atteberry FSN —
1978:	Carneal, Joe McConnell	1996:	Lefebvre WCCO —		
	WTCN-TV —	1330:	Carneal, Gordon	E KIEW	Bremer, Blyleven, Morris, Smalley SPANISH RADIO—
	Boyle, Killebrew	100	WCCO-TV/MSC—	1, 2	Fernandez, Oliva
979:	WCCO —		Bremer, John, Blyleven, Lefebvre	2015:	TIBN —
	Carneal, McConnell	1997:	WCCO —	2010	Provus, Gladden, Atteberry
	KMSP-TV —		Carneal, Gordon	his one	FSN —
	Bob Kurtz, Larry Osterman, Killebrew		WCCO-TV/MSC —		Bremer, Blyleven, Morris, Smalley
1980:	WCCO —		Bremer, Blyleven, Lefebvre		SPANISH RADIO—
	Carneal, Quilici	1998:	WCCO —		Fernandez, Oliva
	KMSP-TV —	0.50	Carneal, Gordon, Lefebvre	2016:	TIBN —
	Kurtz, Osterman	1000	KMSP-TV/MSC —	1 2 3	Provus, Gladden, Atteberry
1981:	WCCO —	1000	Bremer, Blyleven, Lefebvre		FSN —
	Carneal, Quilici	1999:	WCCO —	100	Bremer, Blyleven, Morris, Smalley SPANISH RADIO—
	KMSP-TV — Kurtz, Osterman	10000100	Carneal, Gordon, Anthony LaPanta KMSP-TV/MSC —		Fernandez, Oliva
1982:	WCCO —	100	Bremer, Blyleven, Paul Molitor	2017:	TIBN —
1002.	Carneal, Quilici	2000:	WCCO —	2017.	Provus, Gladden, Atteberry
	KMSP-TV —	2000.	Carneal, Gordon, Dan Gladden		FSN —
	Kurtz, Osterman	100	KMSP-TV/MSC —		Bremer, Blyleven, Hawkins, Hunter, Morris,
1983:	WCCO —	647	Bremer, Blyleven		Smalley
	Carneal, Tim Moreland, Ron Weber,	2001:	WCCO —		SPANISH RADIO—
	Pat Hughes	livere:	Carneal, Gordon, Gladden	WA E	Fernandez, Oliva
	KMSP-TV —		KMSP-TV/MSC —	1 1 1 1 1 1	
	Kurtz, Osterman	0000	Bremer, Blyleven	3000 C	
	SPECTRUM SPORTS —	2002:	WCCO —		
1004	Dick Bremer, Hughes	Towns	Carneal, Gordon, Gladden	Long	
1984:	WCCO —		FSN —		
	Carneal, Joe Angel	2002	Bremer, Blyleven		
	KMSP-TV — Kurtz, Ted Robinson	2003:	WCCO — Carneal, Gordon, Gladden	3 10	
	SPECTRUM SPORTS —	12 20 10	FSN —	C (0): 900	



TREASURE ISLAND BASEBALL NETWORK



2017 marks the 11th season that the Minnesota Twins control their radio broadcast rights. More than 90 stations in the five-state area carry Twins games and comprise the Treasure Island Baseball Network. In the Minneapolis-St. Paul market, the Twins can be heard on Go 96.3. The move to 96.3 in 2013 marked the first time in franchise history that Twins games were broadcast on the FM spectrum in the metro area.

The Twins employ an in-house production team that produces the game broadcasts including pregame and post-game shows that air on network affiliates. In addition, the network team produces the off-season "Deep Cuts with the Minnesota Twins" that airs Wednesday nights starting in January and leading up to Opening Day hosted by preand post-game host Kris Atteberry. During the season, fans across Twins Territory can listen to "The Paul Molitor Show" on Sunday mornings. The manager's show is hosted by Kris Atteberry and former Twins great, Jack Morris. Also a staple

of Sunday morning baseball talk is "Inside Twins" which airs prior to Sunday pre-game shows featuring Twins Chief Baseball Officer Derek Falvey and other front office staff and is hosted by Twins play-by-play man Cory Provus. These two shows run all season and give fans a glimpse into the inner workings of Twins baseball.

In 2007 the Twins, in partnership with the Minnesota News Network, assumed control and development of the Twins Radio Network with Treasure Island Resort & Casino, becoming the first-ever naming rights partner for the network in 2010. Historically, the Treasure Island Baseball Network has been one of the largest in all of Major League Baseball with hometown radio partners bringing Twins baseball to fans across five states.

The Twins also broadcast 50 games in Spanish. Alfonso Fernandez begins his 12th season as play-by-play voice with Tony Oliva as the analyst. Games in Spanish can be heard in Minneapolis-St. Paul on La Raza AM 1400/1470/95.7 FM.

John Gordon Award — Twins Radio Affiliate of the Year

Named after legendary Twins broadcaster, John Gordon, this honor is awarded annually to the Twins radio affiliate that demonstrates the best of Twins Territory in its commitment to the Minnesota Twins and its community.

2012 -- KMGM in Montevideo, MN 2013 -- WELY in Elv. MN 2014 -- KROC in Rochester, MN 2015 -- WJON in St. Cloud, MN 2016 -- WYRQ in Little Falls, MN

TREASURE ISLAND BASEBALL NETWORK STATION STATION ON DIAL CITY ON DIAL CITY CITY STATION ON DIAL MINNESOTA: KMRS-AM 1230 **Mason City** 1300 Morris KGLO-AM **Twin Cities** KQGO-FM 96.3 **New Prague** KCHK-AM 1350 Spencer KICD-AM 1240/98.3 FM NORTH DAKOTA-KKIN-FM 94 3 New IIIm KNUJ-AM Aitkin 860 Albert Lea KATE-AM 1450 Northfield KYMN-AM 1080/95.1 FM **Bismarck** KXMR AM 710 Alexandria KULO-FM 94.3 Ortonville KDIO-AM 1350 Carrington KDAK-AM 1600 Austin KAUS-AM 1480 Owatonna KRFO-AM 1390 **Devils Lake** KDLR-AM 1240/99.7 FM Bagley / Fosston KKCQ-FM 96.7 Park Rapids KPRM-AM 870/100.5 FM Dickinson KLTC-AM 1460 1450/94.9 FM WCMP-FM 100.9 KFGO-AM **Pine City** 790/94 1 FM Bemidii **KBUN-AM** Fargo KBMO-AM Preston KFIL-FM **Grand Forks** KNOX-AM 1310/107.9 FM **Benson** 1290 103 1 **KBUN-FM** Red Wing Blackduck 104 5 KWNG-FM 105.9 Hettinger KNDC-AM 1490 Brainerd KUAL-FM 103.5 Rochester KROC-AM 1340 Jamestown KQDJ-AM 1400/97.1 FM Crookston KROX-AM 1260/105.7 FM Roseau KRWB-AM 1410/102.9 FM Mavville KMAV-FM 105.5 Dassel KARP-FM 106.9 St. Cloud WJON-AM 1240 Minot KCJB AM 910 **Detroit Lakes** KDLM-AM 1340/93.1 FM Sleepy Eye KNUJ-FM 107.3 **Oakes** KDDR-AM 1220/95.9 FM Duluth KDAL-AM 610/103 9 FM **Staples** KNSP-AM 1430 Valley City KOVC-AM 1490 Ely WELY-FM 94 5 Starbuck **KRVY FM** 97.3 Wahpeton KBMW-AM 1450/94.3 FM WELY-AM 1450 Thief River Falls KTRF-AM SOUTH DAKOTA: 1230 Ely Eveleth KRBT-AM 1340 Wabasha WBHA-AM 1190/99.7 FM Aberdeen KGIM-AM 1420/107.1 FM Fergus Falls KBRF-AM Wadena KWAD-AM Huron **KOKK-AM** 1210 1250 920 1570/96.3 FM 1060/107.1 FM Glencoe KGLB-AM 1310 Walker KAKK-AM Pierre KGFX-AM Willmar Glenwood KMGK-FM 107.1 KDJS-AM 1590 Sioux Falls KS00-AM 1140 **Grand Rapids** KOZY-AM 1320 Windom **KDOM-AM 1580** Watertown KWAT-AM 950 WMFG-AM Windom KDOM-FM WNAX-AM 570/99.9 FM Hibbing 1240 94.3 Yankton KWNO-AM 1230/98.7 FM Int'l Falls KSDM-FM 104.1 Winona WISCONSIN-Little Falls WYRQ-FM 92.1 Worthington KWOA-AM 730/100.3 FM **Balsam Lake** WLMX-FM 104.9 Mankato KTOE-AM 1420/102.7 FM Eau Claire WMEQ-AM 106.3 FM IOWA: Cedar Rapids WHSM-AM 910 Marshall KMHL-AM 1400/103.3 FM KZIA-FM 107 5 Havward Montevideo KMGM-FM 105.5 Iowa Falls KIFG-AM 1510 Menomonie WMEQ-AM 880 Moose Lake WM0Z-FM 106.9 Iowa Falls KIFG-FM 95.3

TWINS 2017 RADIO BROADCASTERS



CORYPROVUS PLAY-BY-PLAY/ANALYST

Cory Provus joined the Twins radio broadcast team in 2012, sharing play-by-play and analyst duties for all regular, postseason and spring training broadcasts, Provus, 38, was named 2015 Minnesota Sportscaster of the Year by the National Sports Media Association. He spent the previous three seasons (2009-11) in Milwaukee, where he did play-by-play with Hall of Famer Bob Uecker on WTMJ-AM and the Brewers Radio Network.

The Chicago native began his MLB broadcast career in 2007 as the Cubs pre- and post-game show host. He also handled play-by-play duties, backing up Pat Hughes during games and anchored the morning and afternoon drive

sportscasts as a reporter for WGN-AM in Chicago. In the offseason, Provus broadcasts college football and basketball for Big Ten Network and FS1. In June of 2006, Provus was named the voice of the University of Alabama-Birmingham Blazers, where he handled radio play-by-play for UAB football. men's basketball and baseball. While at UAB, he was named the 2006 Radio Sportscaster of the Year by the Alabama Broadcasters Association.

Provus also has various experience hosting studio shows, managing production and doing play-by-play for various International Sports Properties. He handled play-by-play for the Conference USA Football Championship Game, the ACC Men's Basketball Tournament and various play-by-play duties for Georgia Tech, Wake Forest and Virginia Tech baseball, football and basketball.

A graduate of the S.I. Newhouse School of Public Communications at Syracuse University, Provus also worked at WAER-FM in Syracuse from 1996-2000, handling radio play-by-play and acting as studio host for Orange football, basketball and lacrosse. Provus, his wife, Dana, son, Cooper (6/3/13) and daughter, Mia (10/24/15), make their home in Minnetonka, MN. This past year, Provus joined the board of directors for the nonprofit Roots for the Home Team. "Roots" partners with youth garden programs in ethnically diverse areas of the Twin Cities. Additionally, the Provus family has enjoyed participating in projects with Simpson Housing Services-which houses, supports and advocates for families experiencing homelessness.



DANGLADDEN PLAY-BY-PLAY/ANALYST

Former Twin Dan Gladden enters his 18th year in the Twins radio broadcast booth, his 14th as a full-time analyst. Gladden played in the major leagues for 11 years and retired from professional baseball following the 1994 season. He finished his career batting. 270 with 203 doubles, 40 triples, 74 home runs, 446 RBI and 222 stolen bases in 1,197 games. He made his big league debut in 1983 with the San Francisco Giants, with whom he played for three seasons, and was named to both Topps and Baseball Digest All-Rookie teams in 1984. He was acquired along with pitcher

David Blakely by Minnesota in exchange for pitchers Jose Dominguez, Bryan Hickerson and Ray Velasquez on

March 31, 1987 and spent five years with the Twins before signing as a free agent with Detroit in 1992. He spent his last year in professional baseball playing for the Yomiuri Giants of the Japanese Central League in 1994. From there, Gladden was a major league advance scout for the Colorado Rockies from 1996-98 and a minor league roving instructor for San Francisco in 1999.

Gladden was a key ingredient in the Twins 1987 and 1991 World Championship teams. His grand slam home run in Game 1 of the 1987 Series vs. St. Louis capped a seven-run 4th inning and he scored the game-winning run in the 10th inning in Game 7 of the 1991 Series vs. Atlanta. Dan and wife, Janice, make their home in Eden Prairie, MN. His daughter Ashley is married to Joe Gaetti, son of Twins Hall of Famer Gary Gaetti, and lives in San Diego. Daughter Whitney currently lives in Arizona.



KRISATTEBERRY STUDIO HOST/PLAY-BY-PLAY

Kris Atteberry begins his 11th season hosting the Pregame Lineup Card and Postgame Download on the Twins Radio Network as well as providing play-by-play and analysis for select games. Kris has also called men's and women's college basketball on CBS SportsNetwork.

Kris joined the Twins after spending five summers (2002-06) calling games on radio and television for the St. Paul Saints. Prior to joining the Saints, Kris spent three seasons as the lead broadcaster for the Sioux Falls Canaries. Additionally, he has broadcast men's basketball at Cal State Fullerton, as well as basketball, volleyball and baseball at Pepperdine

University. From 2002 to 2006 he served as the voice of Montana State football and basketball, twice earning Montana Sportscaster of the Year accolades. Atteberry, 44, is a native of Bozeman, MT and a 1996 graduate of Stanford University where, in addition to earning a degree in English Literature, he was awarded a National Association of Athletic Directors post-graduate scholarship for his broadcast work with Cardinal athletics. Kris, wife, Jennifer, and daughter, Jessica, reside in southwest Minneapolis, MN.

TREASURE ISLAND BASEBALL NETWORK PRODUCTION CREW

Executive Producer	Mark Genosky	Broadcast Manager	Andrew Halverson
Venue Engineer/Director	Kyle Hammer	Production Assistants E	an Barrett, Josh Kolojeski



SPANISH LANGUAGE RADIO BROADCAST



In December of 2015, The Twins announced a new Spanish language radio partnership with La Raza 95.7 FM/1400 AM/1470 AM, which will be home to 50 Twins games per season. Spanish broadcasts can be heard primarily Sunday and Tuesday games throughout the 2016 season.

La Raza 95.7 FM/1400 AM/1470 AM was founded in 2005 by Santamaria Broadcasting and is the only Latino owned and managed radio station in Minnesota. The Upper Midwest is the 16th most important Latino Radio market in the nation and together the two stations encompass 30 miles around the Twin Cities and into northern areas. The two simulcast Spanish-Language stations reach over 200,000 members

of the Minnesota Hispanic community 24 hours a day and seven days a week. Their mission is to empower and unite the Latino community through its community-oriented music, entertainment and informative programming.

The Twins, who were the first professional sports team in the Twin Cities market to broadcast games in Spanish, return Twins Hall of Famer and color analyst Tony Oliva, and play-by-play announcer Alfonso Fernandez, to the broadcast booth for their 11th season together. All 50 games will include a 15 minute pre and post-game show. In addition, these broadcasts will be transmitted via SAP (secondary audio program) on the Twins television partner Fox Sports North.



ALFONSOFERNANDEZ SPANISH RADIO, PLAY-BY-PLAY

Fernandez begins his 12th season in 2016 with the Minnesota Twins serving as the Spanish play-by-play announcer.

Fernandez also serves as the Spanish broadcast voice for the Minnesota Timberwolves since 2005.

Fernandez has called the action in Spanish for five other professional sports teams including the Minnesota Vikings (2005-09), the Los Angeles Clippers (1993-95), the Los Angeles Lakers (1988-90) and the Los Angeles Rams (1987-91).

He was the first to broadcast basketball in Spanish in the Los Angeles area and has spent 33 years behind the microphone. Fernandez and his wife, Rosalia, daughter, Angela, and son, Jared, make their home in White Bear Lake, MN.



TONYOLIVA Spanish radio. Analyst

Pedro 'Tony' Oliva Jr., or 'Tony-O' to those who followed his 24-year career as a Twins player and coach, was a man who seemed to excel in all aspects of the game. He could hit for power and average, run, field and throw, and his versatility made him one of the most feared hitters of his day.

Tony-O collected 1,917 hits and retired with a .304 career average. He is the only player to win batting titles in his first two seasons and was the winner of three in his 15-year career, which still stands as the club's longevity mark. His prowess as a hitter was demonstrated in the fact that he led the league in hits five times,

and his 220 career home runs rank fourth all-time among Twins. If not for knee problems which cut his career short, Oliva would have been a certain choice for the National Baseball Hall of Fame.

Oliva, the 1964 American League Rookie of the Year, began his coaching career in 1976. He also works as a hitting instructor in the Twins minor league system and scouts for the club. He had his number 6 retired July 14, 1991 and was selected to the Twins 25th Anniversary Team in 1986 and the 40th Season Anniversary All-Time Team in 2000. He was inducted into the Twins Hall of Fame on August 12, 2000, and was named one of the "50 Greatest Twins" in 2010. In 2013, he became the eighth ever recipient of the Herb Carneal "Lifetime Achievement" Award.



BERTBLYLEVEN
TWINS TELEVISION, COLOR ANALYST

This will be the Hall of Famer's 22nd full season as color commentator for the Twins. Blyleven pitched in the major leagues for 23 years, including 11 seasons for the Twins, from 1970-92. He was elected to the National Baseball Hall of Fame on January 5, 2011 and was inducted on July 24, 2011 in Cooperstown, NY. The native of Zeist, Holland, Bert is very proud to be the first Dutch born major league player to be inducted into the Baseball Hall of Fame. He served as the pitching coach for Team Netherlands in the 2009 and 2013 World Baseball Classic.

Blyleven is one of only three major league pitchers all-time to win a major league game before his 20th

birthday and after his 40th birthday (Herb Pennock and Mike Morgan). He also pitched at the major league level with Texas, Pittsburgh, Cleveland and California. He still holds the Twins club record for total strikeouts (2,035), shutouts (29) and complete games (141). In 1973, he went 20-17 with a 2.52 ERA, tossing 25 complete games in 40 starts, including nine shutouts and 325.0 innings. He posted double-digit wins in 17 different seasons. As a member of the Texas Rangers in 1977, Bert tossed a no-hitter, defeating the Angels at Anaheim Stadium.

On baseball's all-time list, Blyleven ranks fifth in strikeouts (3,701), 10th in games started (685), ninth in shutouts (60), third in complete game 1-0 wins (15), 14th in innings pitched (4,970.0), eighth in home runs allowed (430), and tied for 26th in wins (287). He was voted AL Rookie Pitcher of the Year in 1970 and AL Comeback Player of the Year in 1989. Bert pitched in two All-Star games and was a member of two Championship World Series teams (Pirates in 1979 and Twins in 1987).

Bert and his wife, Gayle, reside in Fort Myers, FL during the off-season and have six children and eight grandchildren. They are involved in helping raise funds for Parkinson's Association and other charitable organizations.



DICKBREMER TWING TELEVISION, PLAY-BY-PLAY

The 2017 season will be Dick Bremer's 34th season as a broadcaster for the Twins. The Minnesota native graduated from St. Cloud State University in 1978. Following his graduation he worked for three years in Cedar Rapids, IA as a sportscaster for WMT-Radio and TV (now KGAN-TV). While there, he began his play-by-play career doing University of lowa basketball for two years.

He was named weekend sportscaster at WTCN-TV (now KARE-11) in 1981. After two years, he left to begin his Twins play-by-play career with Spectrum Sports in 1983. He remained there until 1985 while also doing

Minnesota North Stars games. He rejoined the Twins broadcast team in 1987 and has remained there working for Twinsvision, Midwest Sports Channel and FS North.

In 2013, Dick was the recipient of the Silver Circle Emmy for Broadcast Excellence and inducted into the Minnesota Museum of Broadcasting Hall of Fame.

Throughout his career, he has also done Minnesota Vikings preseason football, University of Minnesota men's hockey, football and basketball, Big Ten basketball, and the Minnesota State High School League's football and girls' and boys' basketball tournaments.

Dick and his wife, Heidi, along with son Erik and daughter Hannah, make their home in St. Michael, MN.



ROYSMALLEY TWINS TELEVISION COLOR ANALYST

The 2017 season will be Roy Smalley's 15th season overall in some capacity with the Twins television broadcasts. Smalley played in the major leagues for 13 years, including 10 seasons for the Twins, from 1976-82 and '85-87. He was a part of the Twins first World Championship team in 1987 and named to the AL All-Star team in 1979.

Smalley also played at the major league level with Texas, New York-AL and Chicago-AL. As a Twin, he hit .262 with 1,046 hits, 184 doubles, 21 triples, 110 home runs, 485 RBI and 551 runs scored in 1,148 games and ranks near the top of many all-time Twins offensive categories. The Los Angeles, CA native played collegiately at the University of Southern California and was inducted into the USC Athletic Hall of Fame in 2007 and the College Baseball Hall of Fame in 2013.

Smalley currently makes his home in Edina, MN and is Senior Vice President, Portfolio Manager at Morgan Stanley Wealth Management. He serves as President on the Board of Directors for the nonprofit organization Pitch In For Baseball and is an advocate for the Boys & Girls Clubs of the Twin Cities.



JACKMORRIS TWINS TELEVISION ANALYST/TWINS RADIO

Morris begins his 11th season as a broadcaster for the Twins in 2017. The Minnesota native returned home in 2014 after spending 2013 as color analyst for Blue Jays radio broadcasts. He spent 2005-11 as a Twins radio analyst. Morris, 61, is a 1973 graduate of Highland Park High School in St. Paul. He went on to play three seasons at Brigham Young University in Provo, Utah, before being drafted in the fifth round of the 1976 Draft by the Detroit

Brigham Young University in Provo, Utah, before being drafted in the fifth round of the 1976 Draft by the Detroit Tigers. He played 14 years for the Tigers, one year for the Twins, two for the Toronto Blue Jays and finished his career in 1994 with the Cleveland Indians. In all, Morris won four World Series championships.

During his 18-year career, Morris had a record of 254-186, 3.90 ERA with 1,390 walks and 2,478 strikeouts in 549 career games (527 starts). He won 10-or-more games 14 times during his career and threw 10-or-more complete games in a season 11 times. A five-time All-Star, he was named the Most Valuable Player of the 1991 World Series after going 2 with a 1.17 ERA in three starts vs. the Atlanta Braves, including a 10-inning complete game victory to win Game 7 and the World Series for the Twins.

Jack and his wife, Jennifer, have a son Miles, and reside in Grant, MN. Morris also has two grown children, Austin and Erik.

MINNESOTA TWINS MEDIA POLICIES

CREDENTIALS

Credentials for accredited news media are available through https://credentials.mlb.com with the appropriate affiliate ID. All requests must be made 24 hours prior to game time. Daily credentials must be picked up at the press gate entrance off 7th Street near the box office on Target Plaza. The press gate will be staffed five hours prior to night games and three hours prior to day games. Daily and season credentials will be issued only to working members of the media and must be displayed at all times while in Target Field. A photo ID and signature are required to pick up credentials. The pressbox is located on the Club Level (2), while both clubhouses, interview room, press dining and field access are located on the Service Level (-2).

TWINSPRESSBOX.COM

All baseball information, including: media guide, game notes, daily clips, stat packs, minor league report, press releases, headshots and logos will be available at twinspressbox.com. This site also provides media with audio and video clips, along with information for the 29 other MLB clubs.

INTERVIEWS

Most interviews may be conducted on the field during batting practice where the manager, players and coaches are usually available, as long as the interview does not interrupt their pre-game routine. Members of the media must stay in foul territory between first and third base. In-depth interviews that require more time with a player should be pre-arranged through the Twins Communications department. Reporters and broadcasters must leave the field, with photographers reporting to their assigned photo positions, no later than one-half hour before game time.

CLUBHOUSE ACCESS

The Twins clubhouse will be open to media with clubhouse credentials until one hour prior to each game and no longer than 10 minutes following each game. All live television broadcast shots must be conducted outside the clubhouse. Television photographers are allowed in the clubhouse prior to batting practice and after games, but not between batting practice and game time. Still photographers are not allowed in the clubhouse at any time. On occasion of a team meeting, the clubhouse will be closed until the conclusion of the meeting. The training room, dining room and weight room are off-limits to everyone except the manager, coaches, players and Twins officials. The dugout is off limits during the game for everyone except the manager, coaches, players, trainers and certain club officials, in accordance with American League rules.

FIELD ACCESS

Members of the media must access the field through the Umpire/Star Dressing Room Tunnel. The tunnel is located between the Twins Communications office and the visiting clubhouse on the Service Level (-2).

HERB CARNEAL PRESSBOX

Space is available for accredited members of the media on assignment only. Guests are not allowed unless prior approval has been granted by the Twins Communications department. Wireless internet is available. To reach the Twins Communications office and visiting clubhouse, take the stairs or elevator down to the Service Level (-2) and turn left. To reach the media dining/interview room (Twins Room) and home clubhouse, turn right.

PRESS ROOM

The Twins Room, located on the Service Level (-2), is available for pre-game meals to media with appropriate credentials, for a \$11 charge, approximately two hours prior to, and up until, game time.

PHOTOGRAPHERS

Due to a lack of on-field photo spots, the first and third base photo pits are limited to local papers, wire services, Twins photographers and whomever is assigned for that particular game. Certain exceptions may be made depending on space availability. An alternative for photographers are the designated photo positions around the concourse. Photographers assigned to the on-field locations should remain in the photo pits at all times during the game. If necessary, photographers should leave between innings only. Photos are allowed during batting practice, but photographers must remain on the dirt in foul territory, between first and third base. No photographs are to be taken from the baseball press box.

PHOTO EDITING ROOM

Photographers can edit images before, during or after the game in the photo editing room located by the field entrance on the Service Level (-2).

AUTOGRAPHS

Credentialed media do NOT ask for autographs. Any media members asking for autographs will have their credentials revoked.

DADKING

There is no on-site parking available at Target Field, but municipal ramps and parking lots are available near the stadium. Because of proximity to the press box, ramp "A" is recommended for media to park in on a game-by-game basis.

FOR MORE INFORMATION regarding policies or questions about interviews, photo requests, statistical information, media ticket orders, news releases, etc., call Dustin Morse (612) 659-3472, Mitch Hestad (612) 659-3473, Mike Kennedy (612) 659-3475 or Cori Frankenberg (612) 659-3474.

12:10 PM START		1:10 PM START	
Twins Hitting	9:40-10:30	Twins Hitting	10:40-11:30
Visitors Hitting	10:30-11:20	Visitors Hitting	11:30-12:20
Twins Infield	11:20-11:30	Twins Infield	12:20-12:30
Visitors Infield	11:30-11:40	Visitors Infield	12:30-12:4
Field Preparation	11:40-Game Time	Field Preparation	12:40-Game Time
6:10 PM START		7:10 PM START	
Twins Hitting	3:40-4:30	Twins Hitting	4:40-5:30
Visitors Hitting	4:30-5:20	Visitors Hitting	5:30-6:2
Twins Infield	5:20-5:30	Twins Infield	6:20-6:30
Visitors Infield	5:30-5:40	Visitors Infield	6:30-6:4
Field Preparation	5:40-Game Time	Field Preparation	6:40-Game Time

CHAIRMEN - TWIN CITIES CHAPTER BASEBALL WRITERS' ASSOCIATION OF AMERICA

1961	Charles Johnson Minneapolis Star and Tribune
1962	Bill Boni St. Paul Dispatch-Pioneer Press
1963	Tom BriereMinneapolis Tribune
1964	Arno GoethelSt. Paul Pioneer Press
1965	Bob Martel United Press International
1966	Bill HengenMinneapolis Star
1967	Lew Ferguson
1968	Glenn RedmannSt. Paul Dispatch
1969	Sid HartmanMinneapolis Tribune
1970	Mike LameyMinneapolis Star
1971	Bob FowlerSt. Paul Pioneer Press
1972	Dick GordonMinneapolis Star
1973	Pat ThompsonAssociated Press
1974	Dan StonekingMinneapolis Star
1975	Patrick ReusseSt. Paul Pioneer Press
1976	Jon RoeMinneapolis Tribune
1977	Carl Peterson
1978	Max NicholsMinneapolis Star
1979	Mike AugustinSt. Paul Pioneer Press
1980	Scott PapillonAssociated Press
1981	Doug GrowMinneapolis Star
1982	Joe SoucherayMinneapolis Tribune
1983	Charley WaltersSt. Paul Pioneer Press
1984	Howard Sinker Minneapolis Star and Tribune
1985	Curt BrownSt. Paul Pioneer Press Dispatch
1986	Carrie Muskat United Press International
1987	Gregg WongSt. Paul Pioneer Press Dispatch
1988	Mike NadelAssociated Press
1989	Mark Vancil Minneapolis Star Tribune

1990	Tom Powers	St. Paul Pioneer Press Dispatch
1991		Star Tribune
1992	Jim Caple	St. Paul Pioneer Press
1993	Steve Aschburner	Star Tribune
1994	Bob Sansevere	St. Paul Pioneer Press
1995	Scott Miller	St. Paul Pioneer Press
1996	Ron Lesko	Associated Press
1997	Dan Barreiro	Star Tribune
1998		Star Tribune
1999	Greg Johnson	St. Paul Pioneer Press
2000	LaVelle E. Neal III	Star Tribune
2001	Gordon Wittenmyer.	St. Paul Pioneer Press
2002		Associated Press
2003		Star Tribune
2004		Star Tribune
2005		Star Tribune
2006	LaVelle E. Neal III	Star Tribune
2007	LaVelle E. Neal III	Star Tribune
2008		Star Tribune
2009		Star Tribune
2010		Star Tribune
2011		Star Tribune
2012	LaVelle E. Neal III	Star Tribune
2013		MinnPost.com
2014		MinnPost.com
2015		MinnPost.com
2016		Pioneer Press
2017	LaVelle E. Neal III	Star Tribune

BBWAA - TWIN CITIES CHAPTER

Mike Berardino St. Paul Pioneer Press

Rhett Bollinger MLB.com

Pat Borzi Honorary Member Dennis Brackin

Star Tribune

Dave Campbell

Associated Press

Joe Christensen Star Tribune **Glen Crevier** Star Tribune

Andy Greder St. Paul Pioneer Press

Barry Fritz Honorary Member

Sid Hartman Star Tribune

Jon Krawczynski Associated Press

Phil Miller Star Tribune LaVelle E. Neal III Star Tribune

Tom Powers St. Paul Pioneer Press

Glenn Redmann Honorary Member

Tad Reeve St. Paul Pioneer Press

Patrick Reusse Star Tribune

Bob Sansevere Honorary Member Howard Sinker Star Tribune

Jim Souhan Star Tribune

John Shipley St. Paul Pioneer Press

Charley Walters St. Paul Pioneer Press

Gregg Wong Honorary Member

ROBERT O. FISHEL AWARD - PUBLIC RELATIONS EXCELLENCE

YEAR	WINNER CLUB	YEAR	WINNER CLUB	YEAR	WINNER CLUB
1981	Robert O. FischelAL	1993	John BlakeTEX	2005	Randy AdamackSEA
1982	Robert W. Brown BAL	1994	Katy Feeney NL	2006	Rob ButcherCIN
1983	Larry ShenkPHI	1995	Howard StarkmanTOR	2007	Richard LevinMLB
1984	Arthur E. Patterson CAL	1996	Bill GuifoileHOF	2008	Scott ReifertCWS
1985	Jim FergusonCIN	1997	Dick BrescianiBOS	2009	Patrick CourtneyMLE
1986	Fred ClaireLAD	1998	Jay HorwitzNYM	2010	Jay Alves COI
1987	Jim ToomeySTL	1999	Bob DiBiasio CLE	2011	Jim TrdinichPI
1988	Tom Mee MIN	2000	Tim MeadANA	2012	Staci SlaughterSF
1989	Donald DavidsonHOU	2001	Rob MatwickHOU	2013	Tim HevlySEA
1990	Ned CollettiCHC	2002	Mike Swanson ARI	2014	Jason ZilloNYY
1991	Phyllis MerhigeAL	2003	Rick VaughnTB	2015	Brian BartowSTL
1992	Richard GriffinMON	2004	Jeff IdelsonHOF	2016	Bart SwainCLE

TWINS COMMUNICATIONS STAFF



SENIOR DIRECTOR OF COMMUNICATIONS

Dustin Morse was named Senior Director of Communications in 2015. A member of the Twins organization since 2006, he is responsible for all baseball and business communications, day-to-day baseball information, publications, photography, media relations, club archives and all player relations needs for the Minnesota Twins. He also oversees the Twins Hall of Fame Committee where he continues to grow the Twins brand.

Morse has spent 15 years working in Major League Baseball including an internship at the National Baseball Hall of Fame in Cooperstown, NY. The Twins mark his fourth different Major League organization having previously spent time with the San Diego Padres (2004-05), Texas Rangers (2003) and Chicago Cubs (2002). Prior to being hired by the Twins, Morse served as the Baseball Information Coordinator for the Padres where he was responsible for statistical research, day-to-day media relations needs and played a role in the opening of PETCO Park in 2004. In 2003, Morse spent the year working as the Texas Rangers Media Relations Assistant, working on a variety of projects that included baseball information and alumni relations. Additionally, Morse completed a media relations internship with the Chicago Cubs in 2002. Morse, 37, a graduate of the University of Wisconsin-Madison where he majored in Communications and Legal Studies, makes his home in Lakeville, MN along with his wife, Meghann, daughter, Madison, and son, Griffin.



SENIOR MANAGER OF COMMUNICATIONS

Mitch Hestad was named Senior Manager of Communications in December of 2015. He previously served as Senior Manager of Baseball Information in 2015 and Manager of Baseball Communications in 2014. He interned with the Twins Baseball Communications department in 2006-07 and was hired as Baseball Communications Coordinator in 2008.

Hestad, 34, assists the Senior Director of Communications in various areas and is responsible for all baseballrelated information within the department, including the club's official media guide, season summary, daily game notes and statistics. Additionally, he assists numerous departments within the organization in terms of Twins historical research, proofing and editing. Prior to joining the Twins, he worked for a year in the University of North Dakota's Sports Information partment and graduated from UND in 2005, earning a degree in Communication with a study of emphasis in Public Relations and Sports Marketing. Mitch currently resides in Eagan, MN with his wife, Megan.



MIKEKENNEUY MANAGER OF COMMUNICATIONS AND PUBLICATIONS

Mike Kennedy was named Manager of Communications and Publications in 2015. He joined the Twins in 2012 after working in Colorado Rockies' communications department from 2010 to 2012

Kennedy, 31, leads the non-baseball communications efforts of the Twins. He is responsible for all official Twins publications including the yearbook, scorecards, media guides and magazines. He also oversees official club photography and artwork while working to increase creative content projects. Additionally, he works closely with baseball media to fulfill inquiries and provide baseball information and analysis.

A Chaska, MN native, he graduated from the University of Wisconsin-Milwaukee in 2008, earning a degree in Journalism and Mass Communication with emphasis in Graphic Design and Sports Marketing. He is also a graduate of the Twins internship program, serving as a Baseball Communications Intern for the Twins in 2009. Mike currently lives in Minneapolis, MN with his wife Brittany and their son.



COMMUNICATIONS ASSISTANT

Cori Frankenberg joined the Twins Communications department in February of 2015. She spent 2014 working for the United States Olympic Committee as a Communications Intern. Prior to that, she worked for WLUK-FOX 11 in Green Bay, WI, as a Sports Intern in 2013 and spent five seasons with the Wisconsin Timber Rattlers minor league baseball club in the promotions department from 2008-12.

Frankenberg, 24, is responsible for assisting all aspects of Communications, specifically the MLB credentials and general office administration. Additionally, she works closely with the Senior Director of Communications and Senior Manager of Communications to maintain player-media needs and distribution of baseball information.

Cori graduated from Northern Illinois University in 2014 with a degree in Communications, where she also played soccer for four years. A native of Appleton, WI, Cori currently resides in Minneapolis, MN.



CARLOSFUNT COMMUNICATIONS ASSISTANT & TRANSLATOR

Carlos Font joined the Twins Communications department in February of 2016. He spent 2015 working for the Oklahoma City Dodgers, the Los Angeles Dodgers Triple-A affiliate, as a media relations intern. Prior to that, he worked for the Oklahoma City Thunder as a communications intern and spent one year in the Southern Nazarene University's sport communications department as a communications intern from 2014-2015

Font, 23, is responsible for assisting all aspects of Baseball Communications, specifically being the Spanish Interpreter. Additionally, he works with other departments in the organization translating and assisting in any Spanish language needs.

Carlos graduated from Southern Nazarene University in 2015 with a degree in Sport Communication, where he played baseball for three

years, and is currently completing his Master's in Sport Management and Administration.

A native of San Juan, Puerto Rico, Carlos currently resides in Minneapolis, MN.



BRACEHEMMELGARN TEAM PHOTOGRAPHER

Brace Hemmelgarn was named to his full-time role of Team Photographer in January of 2014 after spending

the previous three seasons in a part-time role with the club.

Hemmelgarn, 27, is responsible for photography needs throughout the organization, digital archiving, photography needs throughout the organization.

requests and graphic design.

After graduating from St. Cloud Cathedral High School, Hemmelgarn attended Saint John's University in Collegeville, MN, where he played baseball and graduated in 2012 with a degree in Communication. He has shot a variety of sports in a freelance role since 2008, working with the University of Minnesota athletic department along with USA Today Sports Images where he covers Vikings, Wild and Timberwolves. A native of St. Cloud, MN, Brace makes his home in Wayzata, MN.

CENTURYLINK SPORTS COMPLEX

The Twins will spend their 27th spring training season in Lee County at the recently renovated CenturyLink Sports Complex in 2017. Spurred by their first year in the state-of-the-art facility, the Twins won the 1991 World Series after enjoying their most successful Spring Training camp in history as they posted a record-high 21 wins. In the 26 years, the Twins have drawn at total of 2,732,586 fans for 414 dates, an average of 6,600 per game (total does not include 17 replacement games in 1995 - 49,240 fans).



Located south of the city of Fort Myers near Interstate 75, the CenturyLink Sports Complex is the spring training home to the Twins and their six minor league affiliates. The centerpiece of the facility is an 8,730-seat stadium in which the major league Twins play their exhibition games and conduct some of their daily workouts. The complex

also features five full practice fields and two half-fields.
On August 3, 2004, the Twins signed an extension with Lee County
for use of the complex through 2020, and on November 6, 2012 the Lee County Board of County Commissioners approved a \$42.5 million renovation and a new 30-year lease. Combined with the Twins contribution, the total for the renovations increased to \$48.5 million. The renovations prior to the 2015 season increased the seating capacity to 8,730 and include a new party deck, expanded gift shop and an outfield boardwalk around the playing field to create a 360-degree walk-around the stadium, similar to Target Field. The plan also renovated previously existing concession stands, restrooms, suites and press box areas.



A signature feature of the renovated facilities is the Twins Player Development Academy which includes a 58-room residence hall for players and staff, dining facilities, recreational spaces, meeting rooms, educational classrooms and Champions Hall, a 220 seat tiered theater used by players and staff for meetings, conferences and presentations throughout the year. The Academy contains state of the art technology, Wi-Fi throughout and high-tech video systems for player instruction for both major league and minor league players.

In addition to the Player Development Academy, the entire minor league building was renovated including expanded clubhouse with new lockers for players and staff, new 1,800 square foot training room, high tech video facilities, expanded office space and a new game field

for the minor league teams.

The major league facility team and player upgrades include new athletic training and strength and conditioning rooms, new lockers for players and staff, dedicated dining room space, state of the art video facilities and complete renovation of all office and meeting rooms. The overall project earned the Twins the Ballpark Digest's Best Major Renovations of 2015.

Continuing the renovations at Hammond Stadium prior to the 2016 season, Lee County and the Twins added a shade structure along the LF line of the Boardwalk and a permanent serving area on the 4th floor Sky Deck.



For the 2017 spring training, the old scoreboard has been replaced and fans will enjoy a new full-feature LED video board. The screen measures 18' x 35' and was installed by Daktronics of Brookings, SD. Additionally, the GCL Twins home playing field has been named "Bill Smith Field" in honor of the former Twins General Manager.

The CLSC is home to two Twins minor league affiliates, housing both the Ft. Myers Miracle of the Single-A Florida State League and

the Rookie Level Gulf Coast League Twins.

The main stadium was renamed Bill Hammond Stadium late in the 1994 spring season in honor of the longtime Deputy County Manager who was instrumental in getting the complex approved and bringing the Twins to Lee County



Major league home and visiting clubhouses are included in the stadium proper, and complete facilities for the minor league teams are contained in a building adjacent to their playing fields. Prior to the start of the 2005 spring training, a 6,000 square foot state-of-the-art fitness training room and conference center was built next to the minor league facility. During the winter of 2007, Lee County and the Twins implemented a variety of improvements to Hammond Stadium, including installation of a grass berm adjacent to right field; installation of a drink rail and party deck behind the grass berm; and installation of two new rows of seats (125 seats in total) at field level between the dugouts. Prior to the start of the 2008 spring schedule, new lights and seats were installed at Hammond Stadium.

The major league club's administrative offices are located in the stadium, with the minor league administrative offices in the building adjacent to its fields.

The facility also features a four-field softball complex and other athletic facilities for use by Lee County organizations and visiting amateur baseball and softball teams, plus an 11-acre watermanagement lake.

The Twins trained in Orlando, FL, from 1936 through 1990 (with the exception of the war years of 1943, 44 and 45, when they conditioned in College Park, MD) and their minor league clubs moved to Terry Park in Ft. Myers in 1990, after headquartering in Melbourne, FL, from 1964-89. The entire organization was united for the first time in Lee County in 1991

The Sports Complex, an \$18.2 million undertaking, was completed in February, 1991. Lescher and Mahoney, an architectural and engineering firm based in Tampa, FL, was the lead architect for the project, with design assistance from Ellerbe-Becket of Kansas City, Missouri. Case Contracting Company of Plant City, FL, was the contractor.



TWINS SPRING TRAINING MEDIA POLICIES

SPRING CREDENTIALS

Credentials for accredited news media for Spring Training games are available through an application at https://credentials.mlb.com. These will be issued only to daily newspaper reporters who will be covering the club, home and road and to area radio and TV sports reporters and camera crews who will be covering on a regular basis. All other media entities will be credentialed on a per-game basis (including parking) through an application at https://credentials.mlb.com.

No fax or email requests will be accepted unless approved by the Twins Communications department. Transfer of working press credential will result in the termination of coverage privileges for the individuals involved. A photo ID and signature are required for credential pick-up at the VIP Window.

FIELD ACCESS

Allowed during batting practice and other workouts during the early training period, but once the game schedule begins the field must be cleared at the end of visitors' batting practice. All reporters must confine themselves to foul territory between 1st and 3rd base. Workouts begin daily at approximately 9:00 a.m.

DINING ROOM ACCESS

Available only to those media credentialed to cover that day's game, for a \$6 charge. This room will open at 11:30 a.m. for day games (5:30 p.m. for night games) and will close at gametime. Working photographers will be permitted in the press dining room on the same basis as other reporters.

PRESSBOX ACCESS

Permitted only to members of the Baseball Writers' Association of America (BBWAA) and to coverage reporters of area daily newspapers and radio and TV stations. Weekly newspapers can be accommodated only on a space-available basis. Wireless internet is available.

CLUBHOUSE ACCESS

Limited to members of the Baseball Writers' Association of America (BBWAA) and to coverage reporters of area daily newspapers and radio and TV stations. The clubhouse will be open prior to and following workouts during the pre-schedule workout period with certain exceptions. During the game schedule, the clubhouses will be closed at the end of batting practice until five minutes after games. Clubhouse access is limited to the player-locker area and the manager's office. The training room, exercise room and equipment rooms are off-limits to all media. No still cameras are allowed in the clubhouse.

INTERVIEWS

Players will accommodate when possible where on-field interviews are concerned. Any in-studio appearances or appearances on the player's own time must be set up through the Twins Communications department.

RADIO & TV

Television cameras will be allowed in the clubhouse prior to games and workouts, as well as after games and workouts. Feature material should be filmed on the field during batting gractice. Post-game interviews may be conducted on the field or in the clubhouse for both TV and radio.

CAMERA POSITIONS

Several camera positions are available for shooting during the game, but no cameras will be allowed on the field itself. The center field position will be for game television cameras only, as will the low home position, unless cleared through the Twins Communications department. High and low, first and third base will be credentialed on a space-available basis. Any photographers shooting from the field photo pits will only be allowed to leave or change positions between innings.

PHOTOGRAPHERS

No still photographers will be allowed on the field during the game or in the clubhouse at any time. There are at least four positions from which photographers may shoot during games. On the first day of full squad workouts, photographers will be allowed the freedom of the field during the exercise period, but must stay in foul territory during the actual workout times. On all other days, all media personnel must stay in foul territory and no farther down the lines than first and third base. No photographs are to be taken from the pressbox.

MEDIA DAY

Will be on Tuesday, March 1, beginning at 7:30 a.m., sharp. All photographers and media seeking head shots and digital content are asked to cooperate by doing this on Media Day, when the players will be made available in an assembly line fashion to accommodate all accredited news services.

AUTOGRAPHS

Professional journalists do NOT ask for autographs. Any media members asking for autographs will have their credentials revoked.

TICKETS

May be purchased by coverage personnel out of a block held for this purpose. These tickets are for personal use only and advance notice is recommended to increase chance of availability.

FOR ADDITIONAL INFORMATION: Call or e-mail Dustin Morse (612) 325-8184 or dustinmorse@twinsbaseball.com, or Mitch Hestad (952) 240-2953 or mitchhestad@twinsbaseball.com.

1:05 PM Start		7:05 PM Start	
Twins Hitting	10:15 a.m11:15 a.m.	Twins Hitting	4:15-5:15
Visitors Hitting	11:15 a.m12:15 p.m.	Visitors Hitting	5:15-6:15
Twins Infield	12:15-12:30	Twins Infield	6:15-6:30
Visitors Infield	12:30-12:45	Visitors Infield	6:30-6:45
Field Preparation	12:45-1:05	Field Preparation	6:45-7:05

SPRING TRAINING RECORDS

INDIVIDUAL RECORDS

	All stats since 1965
CHING	
	5, Blyleven, 1975

Morris, 1991

	DAITING		FILCUING
Average (25+ AB)		Wins	
Games	28, Maxwell, 2000		O'Connor, 1983
	Tyner, 2007		Viola, 1985
At-Bats			Lohse, 2006
Runs	24, Gaetti, 1983	Losses	4, Grant and Kaat, 1967
Hits			Aldred, 1997
	67, Gaetti, 1983	Saves	Aldred, 1997
Singles			Sanders, 1973
Doubles	10, Koskie, 2001	Win Percentage	
	W. Ramirez, 2013		1.000 (4-0), Mays, 2002
Triples	5, Guzman, 2000		1.000 (5-0), Lohse, 2006
Home Runs		ERA (20.0+ IP)	
RBI		Innings Pitched	
Walks		Hits	
Strikeouts	22, Carew, 1967		Koosman, 1981
Stolen Bases	9, D. Santana, 2016	Runs	
Caught Stealing	4, Killebrew, 1971	Earned Runs	
	J. Nettles, 1973	Home Runs	
	Lawton, 1996		24, Decker, 1975
Sacrifice Hits		Games	
Sacrifice Flies	4, Darwin, 1974	Games Started	
	Hocking, 2001	Complete Games	
Hit-by-Pitch	4, Gaetti, 1988	Hit-Batsmen	
	Cordova, 1996	Wild Pitches	
			Morris, 1991

TEAM RECORDS

BATTING		PITC	HING
Average		Wins	
At-Bats		Losses	
Runs	199, 2001	Saves	12, 1972 and 73
Hits	363, 1998	Win Percentage	
Total Bases	546, 2001	ERA	
Singles		Innings Pitched	322.0, 1998
Doubles	74, 2004	Hits	
Triples	15, 1977	Runs	
Home Runs	36, 2003	Earned Runs	
RBI	180, 2001	Home Runs	
Walks		Walks	
Strikeouts	251, 2013	Strikeouts	224, 2012
Stolen Bases	32, 2016	Games Started	
Caught Stealing		Complete Games	
GIDP	49. 1996	Relief Appearances	
Sacrifice Hits	15, 1979	Shutouts	
Sacrifice Flies		Hit-Batsmen	
Hit-by-Pitch		Wild Pitches	26, 2001

MISCELLANEOUS RECORDS

One-run games, Won	14, 1989
One-run games, Lost	
Extra-Innings, Won	4, 1968 and 96
Extra-Innings, Lost	5. 1967
Night games, Won	5, 1973 and 75
Night games, Lost	
Day games, Won	20, 1991 and 2004
Day games, Lost	21, 1998
Home games, Won	13, 1991
Home games, Lost	11, 1997
Road games, Won	12, 2012
Road games, Lost	13, 1988
Vs. Right-handers, Won	15, 1996, 2001 and 04
Vs. Right-handers, Lost	17, 1999
Vs. Left-handers, Won	
Vs. Left-handers, Lost	12, 1974
Vs. AL, Won	
Vs. AL, Lost	15, 1998
Vs. NL, Won	11, 1973, 89 and 2004
Vs. NL, Lost	13, 1974 and 86
Double plays, Twins	41, 1991
Double plays, Opponent	49, 1996
Errors, Team	44, 1967
Errors, Opponent	47, 1991
Errors, Individual	Ferrer, 1974 and Meares, 1996
Left-on-base, Twins	258, 1998
Left-on-base, Opponent	257, 1998

RATTING

Attendance, Season	E) 2010 (true subjitition somes at Taxast Field)
	5), 2010 (two exhibition games at Target Field)
	118,111 (17), 1988
Florida	FO 700 (14) 1000
	58,796 (14), 1989
Lee County	129,543 (17), 2008
	124,733 (19), 2012
Average, Season	
Lee County	7,808 (16), 2007
Road	7,304 (16), 1996
Average, Florida	
	4,258 (12), 1988
Lee County	8,091 (16), 2011
Attendance, Game High	
Home	35,100, Chicago-NL
	April 1, 1989 at Metrodome
Road	
	March 30, 1996 at Denver
Florida	maron oo, 1000 at Bonron
	5,488, Los Angeles, March 29, 1964
Lee County	
Attendance, Game Low	10,030, at New York-AL, Water 21, 2013
NUdu	300, Montreal, March 14, 1974

2016 SPRING TRAINING FINAL BATTING STATISTICS

PLAYER	AVG	G	AB	R	Н	2B	3B	HR	RBI	BB	SO	SB	CS	OBP	SLG	OPS
Arcia, O	.200	25	55	6	- 11	3	0	2	6	6	19	2	0	.279	.364	.642
Benson, J	.125	10	16	3	2	1	0	0	1	3	3	1	0	.263	.188	.451
Beresford, J	.217	26	46	8	10	4	0	0	2	6	3 10	0	0	.308	.304	.612
Britton, B	.300	13	20	2	6	2	0	0	4	0	5	0	0	.364	.400	.764
Buxton, B	.268	19	56	8	15	3	0	0	3	3	20	2	1	.306	.321	.628
Centeno, J	.375	19	24	2	9	3	0	1	8	2	3	0	0	.444	.625	1.069
Corcino, E	.000	1	1	0	0	0	0	0	0	0	1	0	0	.000	.000	.000
Dozier, B	.362	19	58	14	21	5	0	4	6	5	12	2	0	.422	.655	1.077
English, T	.200	3	5	1	1	0	0	0	0	0	2	0	0	.200	.200	.400
Escobar, E	.232	20	56	Α	13	2	2	1	7	1	11	0	0	.246	.393	.638
Garver, M	.125	8	8	0	1	0		U	0		2	0	o	.125	.125	.250
	.000	2	2		0	0	0	0	0	0	0	0	0	.000	.000	.000
Goodrum, N Granite, Z	.000	2	4	0	0						1	******		.000	.000	.000
				3	0		0				1	0	0			.452
Harrison, T	.167	6	6	3		0	0	0			2	0	0	.286	167	
Hicks, D	.200	4	5	0	1	1	0	0	1	2	0	0	0	.429	.400	829
Hicks, J	.304	12	23	0	7	1	0	0	3	0	7	0	0	.292	.348	.639
Kepler, M	.233	15	30	4	7	0	0	0	2	1	6	1	0	.258	.233	.491
Mastroianni, D	.405	27	37	11	15	2	0	0	1	6	5	8	0	.500	.459	.959
Mauer, J	.295	17	44 10	5	13	4	0	2		5	4	0	0	.360	.523	.883
Meneses, H	.300	12	10	1	3	0	0	0	1	1	1	0	0	.364	.300	.664
Michael, L	.000	3	2	1	0	0	0	0	0	1	1	0	0	.333	.000	.333
Murphy, J	.139	15	36	5	5	0	0	0	1	9	9	0	0	.311	.139	.450
Nunez, E	.250	23	52	6	13	0	1	0	1	5	10	2	0	.316	.288	.604
Palka, D	.500	4	6	3	3	0	0	3	5	0	2	0	0	.500	2.000	2.500
Park, B	.259	20	58	7	15	3	0	3	13	1	17	0	0	.279	.466	.744
Paulino, C	.000	8	4	- 0	0	0	0	0	0	1	0	0	0	.200	.000	.200
Plouffe, T	.385	18	52	9	20	3	0	4	14	4	13	0	1	.421	.673	1.094
Polanco, J	.286	11	28	2	8	1	0	1	3	3	6	0	0	.355	.429	.783
Quentin, C	.250	15	28 36	6	9	3	0	2	7	4	7	0	0	.333	.500	.833
Rodriguez, J	1.000	1	1	1	1	0	0	0	0	0	0	0	0	1.000	1.000	2.000
Rodriguez, R	.250	9	12	Α	3	1	1	0	3	1	3	1	0	.438	.500	.938
Rosario, E	.333	20	60	Ω	20	A	2	3	12	2	10	2	1	.355	.617	.972
Sano, M	.250	20	52	9	13	7	2		7	11	20	4	1	.391	.462	.852
Santana, D	.391	21	64	10	10	J	2	4	13	11	12	9	1	.397	.563	.960
Suzuki. K	.310	13	20	10	25 9		0		5	5	6	0	0	.412	.759	1.170
			29 37	<u>°</u>	10	1	0	4			0	******	0			
Sweeney, R	.270	16			10	4	0	<u>v</u>	4	b.		0		.372	.378	.750
Swim, A	.333	3	3		1			0		0	<u>†</u>	0	0	.333	.333	.667
Tovar, W	.292	13	24	3	1	1		U	5	2	1			.346	333	679
Turner, S	.000	2	2	1	0	0	0	0	0	0	0	0	0	.333	.000	.333
Vargas, K	.083	11	24	3	2	0	0	0	3	5	8	0	0	.258	.083	.341
Vavra, T	.000	1	1	1	0	0	0	0	0	1	0	0	0	.500	.000	.500
Vielma, E	.455	7	11	2	5	0	1	0	2	0	0	. 0	0	.455	.636	1.091
Walker, A	.125	4	8	1	1	0	0	0	0	0	2	0	0	.125	.125	.250
Wickens, S	.333	4	3	1	1	0	0	0	0	1	1	0	0	.500	.333	.833
TEAM TOTALS	.277	522	1108	168	307	61	9	33	154	109	248	32	4	.345	.438	.783

ATTENDANCE AT HAMMOND STADIUM											
YEAR	DATES	ATTENDANCE	AVERAGE	YEAR	DATES	ATTENDANCE	AVERAGE				
1991	18	123,753	6,875	2005	15	111,691	7,446				
1992	17	119,920	7,054	2006	17	121,574	7,151				
1993	16	90,503	5,656	2007	17	129,543	7,620				
1994	15	100,930	6,729	2008	16	124,934	7,808				
1995*	7	18,737	2,677	2009	17	122,555	7,209				
1996	17	80,027	4,707	2010	13	104,712	8,054				
1997	18	89,743	4,986	2011	16	129,453	8,091				
1998	19	90,523	4,764	2012	16	117,503	7,344				
1999	16	82,527	5,158	2013	17	113,845	6,697				
2000	17	99,432	5,849	2014	14	107,806	7,700				
2001	18	94,513	5,251	2015	16	123,994	7,294				
2002	17	102,238	6,014	2016	15	121,005	8,067				
2003	15	106,209	7,081	TOTAL	414	2,732,586	6,600				
2004	15	110,331	7,355	* - does no	t include 17 replac	ement games which drew 49	9.240				

2016 SPRING TRAINING FINAL PITCHING STATISTICS

PITCHER	W	L	ERA	G	GS	SV	IP.	Н	R	ER	HR	BB	SO	BAA
Abad, F	1	0	2.61	10	0	0	10.1	12	3	3	. 1	0	5	.293
Berrios, J	0	0	0.00	2	0	0	4.1	2	0	0	0	3	3	.133
Boshers, B	0	0	3.86	6	0	0	7.0	5	3	3	1	4	3	.208
Burdi, N	0	0	0.00	3	0	0	3.0	1	0	0	0	0	1	.100
Chargois, J	0	0	0.00	4	0	0	4.0	1	1	0	0	3	2	.077
Darnell, L	1	1	5.40	6	1	0	6.2	6	4	4	1	1	7	.240
Dean, P	0	0	5.40	3	0	0	3.1	5	2	2	1	0	2	.385
Duffey, T	0	1	7.30	4	4	0	12.1	14	10	10	2	6	6	.280
Fien, C	1	2	6.00	9	0	0	9.0	6	6	6	2	3	7	.188
Gibson, K	3	1	2.78	6	6	0	22.2	21	8	7	3	7	22	.241
Graham, J	0	1	5.40	7	0	1	6.2	8	4	4	1	3	3	.296
Hildenberger, T	0	0	0.00	1	0	0	0.1	1	0	- 0	0	0	0	.500
Hughes, P	1	0	3.43	5	5	0	21.0	18	8	8	1	3	13	.231
Jepsen, K	0	0	1.29	7	0	0	7.0	3	1	1	1	0	4	.125
Kintzler, B	0	0	2.70	7	0	1	10.0	12	3	3	1	2	7	.324
Landa, Y	- 1	0	0.00	2	0	0	1.0	1	0	0	0	0	0	.333
May, T	3	1	4.61	10	1	0	13.2	20	8	7	0	3	13	.323
Melotakis, M	0	0	6.75	3	0	0	2.2	3	2	2	0	3	1	.273
Meyer, A	0	0	5.79	4	0	0	4.2	7	3	3	0	4	3	.438
Milone, T	1	0	2.57	5	5	0	21.0	17	6	6	2	3	12	.227
Nolasco, R	1	0	5.71	5	4	0	17.1	20	11	11	4	6	20	.290
O'Rourke, R	1	0	1.35	8	0	0	6.2	2	1	1	0	2	5	.100
Perkins, G	0	1	2.08	9	0	1	8.2	8	4	2	0	2	8	.242
Peterson, B	0	0	9.00	1	0	0	1.0	1	1	- 1	1	0	1	.250
Pressly, R	2	1	1.38	12	0	0	13.0	9	1	2	1	4	17	.191
Reed, J	0	0	2.25	5	0	1	4.0	1	1	1	0	3	1	.091
Rogers, T	0	1	3.52	6	1	0	7.2	8	3	3	0	3	5	.286
Rosario, R	0	1	5.40	2	0	0	1.2	3	1	1	0	0	3	.375
Runzler, D	1	0	2.00	8	0	1	9.0	8	2	2	. 0	2	3	.258
Santana, E	2	0	1.77	- 5	5	0	20.1	13	9	4	0	7	18	.173
Strong, M	0	0	6.75	4	0	0	4.0	6	4	3	0	2	2	.333
Thompson, A	0	0	9.95	7	0	1	6.1	10	7	7	0	2	4	.357
Tonkin, M	0	0	7.88	7	0	1	8.0	12	7	7	1	0	8	.343
Walden, M	0	0	0.00	1	. 0	1	1.0	1	0	0	0	0	0	.250
Williams, C	0	0	0.00	2	0	1	1.2	2	0	0	0	2	1	.286
Wimmers, A	0	0	0.00	1	0	1	1.0	0	0	0	0	0	0	.000
TEAM TOTALS	19	11	3.64	32	32	10	282.0	267	125	114	24	83	201	.250

			TWINS ANNUAL	SPRING RECOR	D		
YEAR	RECORD	YEAR	RECORD	YEAR	RECORD	YEAR	RECORD
1961	15-14	1976	10-5	1991	21-10	2006	19-13
1962	12-13	1977	14-15	1992	12-15-1	2007	14-17
1963	7-20	1978	15-10	1993	17-13	2008	15-15
1964	16-10	1979	13-13	1994	14-18	2009	19-13
1965	11-16	1980	15-6	1995	8-6	2010	16-14
1966	15-13	1981	15-13	1996	18-15	2011	20-12
1967	12-17	1982	9-16	1997	13-21	2012	18-15
1968	12-16	1983	17-6	1998	15-21-1	2013	17-16
1969	12-12	1984	13-13	1999	13-21	2014	9-16-3
1970	7-20	1985	13-16-1	2000	17-17	2015	13-16-3
1971	11-15	1986	11-19	2001	19-14	2016	19-11-2
1972	16-9	1987	14-10	2002	18-14-1	TOTALS	796-786-14
1973	15-14	1988	11-18	2003	19-13		
1974	5-22	1989	19-12	2004	20-11		
1975	17-13	1990	6-9	2005	15-14-2		



HEADQUARTERS:

Four Points by Sheraton 13600 Treeline Avenue South Ft. Myers, FL 33913

239-322-1399

STADIUM:

CenturyLink Sports Complex 14100 Six Mile Cypress Parkway Ft. Myers, FL 33912 239-533-7610 REPORTING DATES:

FIRST WORKOUTS:

MEDIA AND PHOTO DAY:

Pitchers & Catchers, February 14 Position Players, February 18

Pitchers & Catchers, February 15 Position Players, February 19


Thursday, February 23, 7:30 a.m.

EXHIBITION SCHEDULE —

DATE	DAY	OPPONENT	SITE	RADIO	TV	TIME
2/24	FRIDAY	TAMPA BAY	CENTURYLINK SPORTS COMPLEX	TIBN/Go 96.3		6:05 p.m.
2/25	Saturday	BOSTON	Jet Blue Park	TIBN/Go 96.3		12:05 p.m.
2/26	SUNDAY	WASHINGTON	CENTURYLINK SPORTS COMPLEX	TIBN/Go 96.3		12:05 p.m.
2/27	MONDAY	MIAMI	CENTURYLINK SPORTS COMPLEX			12:05 p.m.
2/28	Tuesday	Tampa Bay	Port Charlotte		4-	12:05 p.m.
3/1	MONDAY	PITTSBURGH	CENTURY LINK SPORTS COMPLEX	TIBN/Go 96.3		12:05 p.m.
3/2	Tuesday	Baltimore	Sarasota		+-	12:05 p.m.
3/3	Wednesday	Philadelphia	Clearwater			12:05 p.m.
3/4	THURSDAY	TORONTO	CENTURYLINK SPORTS COMPLEX	TIBN/Go 96.3	FSN0	12:05 p.m.
3/5	Sunday	Washington	West Palm Beach			12:05 p.m.
3/6	MONDAY	ST. LOUIS	CENTURYLINK SPORTS COMPLEX	TIBN	FSNO Plus	12:05 p.m.
3/7	TUESDAY	OFF DAY				
3/8	WEDNESDAY	TEAM USA	CENTURYLINK SPORTS COMPLEX	TIBN/ Go 96.3	FSNO	6:05 p.m.
3/9	THURSDAY	TEAM COLOMBIA	CENTURYLINK SPORTS COMPLEX			12:05 p.m.
3/10	Friday	Miami	Jupiter		2-	12:05 p.m.
3/11	SATURDAY	BOSTON	CENTURYLINK SPORTS COMPLEX	TIBN/Go 96.3	FSNO	12:05 p.m.
3/12	SUNDAY	BALTIMORE (ss)	CENTURYLINK SPORTS COMPLEX	TIBN/Go 96.3	FSNO	12:05 p.m.
		Pittsburgh	Bradenton			12:05 p.m.
3/13	MONDAY	TAMPA BAY	CENTURYLINK SPORTS COMPLEX	TIBN	FSN0	12:05 p.m.
3/14	Tuesday	OFF DAY				
3/15	WEDNESDAY	ST. LOUIS	CENTURYLINK SPORTS COMPLEX	TIBN/Go 96.3	FSN0	12:05 p.m.
3/16	Thursday	St. Louis	Jupiter		FSN0	12:05 p.m.
3/17	Friday	Tampa Bay	Port Charlotte			12:05 p.m.
3/18	SATURDAY	BOSTON	CENTURYLINK SPORTS COMPLEX	TIBN/Go 96.3		12:05 p.m.
3/19	Sunday	Boston	Jet Blue	TIBN/Go 96.3		12:05 p.m.
3/20	Monday	Toronto	Dunedin			12:07 p.m.
3/21	TUESDAY	PHILADELPHIA	CENTURYLINK SPORTS COMPLEX	TIBN		12:05 p.m.
3/22	Wednesday	Houston	West Palm Beach	415 T		12:05 p.m.
3/23	Thursday	Philadelphia	Clearwater			12:05 p.m.
3/24	FRIDAY	BALTIMORE	CENTURYLINK SPORTS COMPLEX	TIBN/Go 96.3	FSNO	6:05 p.m.
3/25	Saturday	Baltimore	Sarasota	TIBN/Go 96.3		6:05 p.m.
3/26	SUNDAY	BOSTON	CENTURYLINK SPORTS COMPLEX	TIBN/Go 96.3	FSNO	12:05 p.m.
3/27	Monday	Pittsburgh	Bradenton	TIBN/Go 96.3		5:05 p.m.
3/28	TUESDAY	TAMPA BAY	CENTURYLINK SPORTS COMPLEX		FSNO	12:05 p.m.
3/29	Wednesday	Boston	Jet Blue Park	TIBN/Go 96.3		11:05 p.m.
3/30	Thursday	Tampa Bay	Port Charlotte			12:05 p.m.
3/31	FRIDAY	ROCHESTER	CENTURYLINK SPORTS COMPLEX	TIBN		11:05 p.m.

NOTE: All times local ... schedule subject to change.

NATIONAL BASEBALL HALL OF FAME INFORMATION



NATIONAL BASEBALL HALL OF FAME AND MUSEUM

25 Main Street, Cooperstown, New York 13326 Phone: (607) 547-7200 Fax: (607) 547-2044

Public Relations: (607) 547-0215

E-mail Address: info@baseballhalloffame.org Website: baseballhall.org

Summer Hours: Memorial Day Weekend - Labor Day Weekend: 9 am to 9 pm

Regular Hours: 9 a.m. to 5 p.m.

Holiday Closings: Thanksgiving Day, Christmas Day and New Year's Day.

DIRECTORY

Jane Forbes Clark (Chairman), Joe Morgan (Vice Chairman), Jeff Idelson (President), Jeff Jones (Senior Vice President of Finance and Administration), Sean Gahagan (Vice President, Retail Merchandising & Licensing), Erik Strohl (Vice President of Exhibitions and Collections). Ken Meifert (Vice President, Sponsorship & Development), Jim Gates (Librarian), Jon Shestakofsky (Vice President, Communications & Education) and Craig Muder (Communications Director).

2017 HALL OF FAME WEEKEND - JULY 28-31

Induction Ceremony: Sunday, July 30 at 1:30 p.m. ET, Clark Sports Center — Awards: Saturday, July 29 at 4:30 p.m. ET, Doubleday Field BBWAA Class of 2017: Jeff Bagwell, Tim Raines, Ivan Rodriguez, John Schuerholz and Bud Selig

MINNESOTA TWINS IN THE HALL OF FAME

A total of seven former players to earn enshrinement in the Baseball Hall of Fame spent some of their professional careers with the Minnesota Twins. including 2011 BBWAA electee Bert Blyleven (1970-1976, 1985-1988), who joined Rod Carew (1967-1978), Harmon Killebrew (1961-1974) and Kirby Puckett (1984-1995) as Hall of Famers who spent the majority of their careers with the Twins. Paul Molitor (1996-1998), Steve Carlton (1987-1988) and Dave Winfield (1993-1994) also played for the Twins. For more information on Twins in the Hall of Fame, visit the Hall of Famers team pages at www.baseballhall.org.

NOTABLE TWINS ARTIFACTS AT THE HALL OF FAME

- Jersey worn by Brian Dozier on September 22, 2016 when he set a new AL record with his 40th home run of the year as a second baseman.
- Cap worn by Phil Hughes when he set a big league record with a strikeout-to-walk ratio of 11.63-to-1 during the 2014 season.
- Cap and ball from Francisco Liriano's no-hitter on May 3, 2011 against the White Sox.
- Jim Thome's 587th home run bat from September 11, 2010 to become eighth on the all-time list.
- Ball with grass stain hit by Boston's Marco Scutaro for the first regular-season hit at Target Field on April 12, 2010.
- Bat used by Jason Kubel to hit the first home run at Target Field on April 12, 2010.
- Dirt taken from the playing surface of Target Field on April 12, 2010, where the Twins played their first regular-season outdoor home game since September 30, 1981.
- Bat and jersey worn by 2009 AL MVP and batting champion Joe Mauer.
- Ticket, ball and third base from Game 163 when the Twins earned the division title in the final regular-season game at the Metrodome on October 6, 2009.
- . Bat used by Michael Cuddyer to hit for cycle on May 22, the second Twin to hit for the cycle and one of the record-tying eight in the majors during the 2009 season
- Bat used by Joe Mauer during the final game of 2006, to seal the AL batting title.
- Spikes worn by Paul Molitor when he collected his 3,000th career hit on September 16, 1996.
- . Bat used by Hall of Famer Kirby Puckett to go 6-for-6 on August 30, 1987, giving him an AL record 10 straight hits.
- . Batting gloves used by Hall of Famer and seven-time batting champion Rod Carew.
- Program and tickets from first game in the Hubert H. Humphrey Metrodome, April 6, 1982 vs. the Mariners.
- · 1964 Twins uniform worn by Hall of Famer Harmon Killebrew.

A LOOK AHEAD TO 2018

Ballots for the 2018 Hall of Fame/BBWAA election will be distributed following the 2017 season with results from the voting scheduled to be announced in January 2018. A partial list of first-year candidates for election includes: Andruw Jones, Chipper Jones, Jim Thome and Omar Vizquel. Historical information on past BBWAA elections and the election process can be accessed at www.baseballhall.org.

CONNECT TO COOPERSTOWN

- For up-to-the-minute news from Cooperstown, visit at www.baseballhall.org. Stay up-to-date on all the activity at the Hall of Fame's official site and through social networking on Facebook, Instagram, Twitter and YouTube.
- If you would like to receive interesting stories and timely news items direct from the Hall of Fame and get the inside track on the latest happenings in Cooperstown, sign up for Inside Pitch. There's no cost to receive our weekly electronic newsletter in your e-mail box at home or work and it's easy to enroll: Just log on to www.baseballhall.org/support.
- If you have an interest in receiving Around The Horn, the Hall's monthly media newsletter, please send an e-mail to info@baseballhall.org. Be sure to include your name, name of organization and e-mail address. Or visit www.baseballhall.org/media-info.

RESEARCH ASSISTANCE

The Hall of Fame is pleased to provide assistance in baseball research and members of the media are encouraged to utilize this valuable baseball resource whenever necessary by calling the Public Relations department at (607) 547-0215, or the Library Reference desk at (607) 547-0330.

MINNESOTA TWINS MAJOR LEAGUE ROSTER

MANAGER: 4 Paul Molitor; COAC	HES: 41 Neil Allen, 13 Gene Glynn, 18 Eddie Guardad	o, 63 Rudy Hernandez, 31 Jeff Pickler, 33 James Rowson, 40 Jeff Smith; T	RAINER: Dave Pruemer; ASST. TRAINERS: Tor	iny Leo, Lanning Tucker; STRENGTH & CONDITIONING: Perry Castellano; BULLPEN CATCHER: Nate Dammann
NO. PITCHERS (22):		BIRTHPLACE RESIDENCE	2016 CLUB	W L ERA G GS SV IP H R ER BB SO MLS
9 Belisle, Matt	R-R 6-3 230 6/6/80	Austin, TX Austin, TX	WASHINGTON	0 0 1.76 40 0 0 46.0 43 13 9 7 32 11.019
			Syracuse (AAA)	0 1 3.00 3 0 0 3.0 4 1 1 0 4
			Harrisburg (AA)	0 0 4.50 3 0 0 4.0 5 2 2 0 2
			Potomac (A)	0 0 4.50 3 0 0 4.0 6 2 2 1 5
17 Berrios, Jose	R-R 6-0 187 5/27/94	Bayamon, PR Bayamon, PR	MINNESOTA	3 7 8.02 14 14 0 58.1 74 56 52 35 49 0.074
			Rochester (AAA)	10 5 2.51 17 17 0 111.1 74 39 31 36 125
62 Boshers, Buddy	L-L 6-3 205 5/9/88	Huntsville, AL Huntsville, AL	MINNESOTA	2 0 4.25 37 0 0 36.0 35 21 17 7 37 1.010
			Rochester (AAA)	1 1 1.04 22 0 2 26.0 18 8 3 11 29
60 Chargois, J.T.	S-R 6-3 200 12/3/90	Sulphur, LA League City, TX	MINNESOTA	1 1 4.70 25 0 0 23.0 25 12 12 12 17 0.057
			Rochester (AAA)	2 1 1.29 28 0 9 35.0 27 7 5 8 41
			Chattanooga (AA)	0 0 1.54 11 0 7 11.2 8 3 2 5 14
56 Duffey, Tyler	R-R 6-3 222 12/27/90	Houston, TX Houston, TX	MINNESOTA	9 12 6.43 26 26 0 133.0 167 103 95 32 114 1.042
			Rochester (AAA)	1 1 2.93 5 5 0 30.2 24 10 10 12 25
44 Gibson, Kyle	R-R 6-6 216 10/23/87	Greenfield, IN Ft. Myers, FL	MINNESOTA	6 11 5.07 25 25 0 147.1 175 89 83 55 104 3.056
			Rochester (AAA)	1 0 1.50 1 1 0 6.0 7 2 1 3 2
<u></u>			Ft. Myers (A)	0 0 0.96 2 2 0 9.1 9 1 1 1 8
58 Haley, Justin	R-R 6-5 230 6/16/91	Orangevale, CA Orangevale, CA	Pawtucket (AAA)	8 6 3.59 15 14 0 85.1 70 34 34 26 67 0.000
R1,			Portland (AA)	5 4 2.20 12 12 0 61.1 49 15 15 19 59
45 Hughes, Phil		Mission Viejo, CA Laguna Beach, CA	MINNESOTA	1 7 5.95 12 11 0 59.0 76 40 39 13 34 9.113
76 Jorge, Felix	R-R 6-2 170 1/2/94	Santiago, DR Santiago, DR	Chattanooga (AA)	3 5 4.12 11 11 0 74.1 83 34 34 12 32 0.000
<u></u>			Ft. Myers (A)	9 3 1.55 14 14 0 93.0 76 19 16 11 77
27 Kintzler, Brandon	R-R 6-0 191 8/1/84	Las Vegas, NV Las Vegas, NV	MINNESOTA	0 2 3.15 54 0 17 54.1 59 22 19 8 35 5.003
			Rochester (AAA)	4 1 3.52 10 0 0 15.1 15 6 6 3 11
65 May, Trevor	R-R 6-5 240 9/23/89	Longview, WA Kelso, WA	MINNESOTA	2 2 5.27 44 0 0 42.2 39 26 25 17 60 2.051
			Rochester (AAA)	0 1 2.45 4 0 1 3.2 1 1 1 6
49 Mejia, Adalberto	R-L 6-3 210 6/20/93	Bonao, DR Bonao, DR	MINNESOTA	0 0 7.71 1 0 0 2.1 5 2 2 1 0 0.001
<u></u>			Rochester (AAA)	2 2 3.76 4 4 0 26.1 28 11 11 3 25
			Sacramento (AAA)	4 1 4.20 7 7 0 40.2 42 19 19 11 43
			Richmond (AA)	3 2 1.94 11 11 0 65.0 48 16 14 16 58
74 Melotakis, Mason		Bloomington, IN Colleyville, TX	Chattanooga (AA)	1 2 2.97 36 0 0 33.1 36 12 11 12 42 0.000
61 O'Rourke, Ryan	R-L 6-3 228 4/30/88	Worcester, MA Worcester, MA	MINNESOTA	0 1 3.96 26 0 0 25.0 18 13 11 10 24 1.006
			Rochester (AAA)	1 1 1.93 33 0 1 28.0 26 9 6 6 29
15 Perkins, Glen		St. Paul, MN Lakeville, MN	MINNESOTA	0 0 9.00 2 0 0 2.0 5 2 2 1 3 9.010
57 Pressly, Ryan		Dallas, TX Argyle, TX	MINNESOTA	6 7 3.70 72 0 1 75.1 79 34 31 23 67 3.053
55 Rogers, Taylor	L-L 6-3 170 12/17/90	Littleton, CO Littleton, CO	MINNESOTA	3 1 3.96 57 0 0 61.1 63 29 27 16 64 0.145
(h)			Rochester (AAA)	0 1 4.50 7 2 0 18.0 24 15 9 6 15
77 Romero, Fernando	R-R 6-0 215 12/24/94	San Juan de la Maguana, DR San Juan de la Maguana, DR	Ft. Myers (A)	5 2 1.88 11 11 0 62.1 48 15 13 10 65 0.000
			Cedar Rapids (A)	4 1 1.93 5 5 0 28.0 18 6 6 5 25
64 Rosario, Randy	L-L 6-1 200 5/18/94	Nagua, DR Rio San Juan, DR	Chattanooga (AA)	0 1 10.5 4 0 0 6.0 6 7 7 5 10 0.000
			Ft. Myers (A)	6 6 3.34 21 16 1 94.1 102 47 35 34 68
54 Santana, Ervin		San Cristobal, DR San Cristobal, DR	MINNESOTA	7 11 3.38 30 30 0 181.1 168 78 68 53 149 11.104
53 Santiago, Hector	R-L 6-0 215 12/16/87	Newark, NJ Goodyear, AZ	MINNESOTA	3 6 5.58 11 11 0 61.1 65 39 38 22 37 5.016
T			LOS ANGELES-AL	10 4 4.25 22 22 0 120.2 104 61 57 57 107
59 Tonkin, Michael	R-R 6-7 220 11/19/89	Glendale, CA Palmdale, CA	MINNESOTA	3 2 5.02 65 0 0 71.2 80 46 40 24 80 2.005

21 Castro, Jason L.R 6-3 212 6/18/87 Castro Valley, CA Houston, TX HOUSTON 210 113 329 43 Garver, Mitch R.R 6-1 220 1/15/91 Albuquerque, NM Albuquerque, NM Rochester (AAA) 329 22 76 12 Murphy, John Ryan R.R 5-11 205 5/13/91 Bradenton, FL Bradenton, FL MINNESOTA 1.16 26 82			69	16	3							
Chattenooga (AA) 257 95 358	6				3	11	1 32	32	45	123	2	6.104
		6	25	5	0	1	1 8	8	7	21	0	0.000
12 Murahy Jaha Pyan P. P. 5.11 205 5/12/01 Bradanton El Bradanton El MINNESOTA 146 26 92	3 44	4	92	25	0	11	66	66	43	86	1	
12 miniphy, John Nyan N-N 3-11 203 3/13/31 brauchiton, i.e. Diduction, i.e. Di	4	4	12	3	0	1	1 3	3	5	19	0	2.012
Rochester (AAA) 236 83 263	3 24	4	62	14	0	3	3 39	39	21	51	0	
				15.5								
NO. INFIELDERS (8): B-T HT. WT. BORN BIRTHPLACE RESIDENCE 2016 CLUB AVG G AB	R	R	Н	2B	3B	HR	R RB	BI	BB	SO	SB	
16 Adrianza, Ehire S-R 6-1 170 8/21/89 Guarenas, Miranda, VZ Guarenas, Miranda, VZ SAN FRANCISCO 254 40 63		3	16	2	0	2	2	7	2	13	0	2.131
Sacramento (AAA)	6	6	9	2	0	1		3	2	4	1	
San Jose (A) 333 9 33	8	8	11	3	0	5	1.		2	4	0	
2 Dozier, Brian R-R 5-11 198 5/15/87 Fulton, MS Hattiesburg, MS MINNESOTA 268 155 615	104	4 1	165	35	5	42	2 99	99	61	138	18	
5 Escobar, Eduardo S-R 5-10 185 1/5/89 Villa de Cura, VZ La Pica, Palo Negro, VZ MINNESOTA 236 105 352	32	2	83	14	2	6	3	37	21	72	1	4.128
Ft. Myers (A)	1	1	4	1	1	0) (0	1	1	0	
7 Mauer, Joe L-R 6-5 225 4/19/83 St. Paul, MN Ft. Myers, FL MINNESOTA 261 134 494	68	8 1	129	22	4	11	1 49	19	79	93	2	13.000
11 Polanco, Jorge S-R 5-11 198 7/5/93 San Pedro de Macoris, DR Santo Domingo, DR MINNESOTA 282 69 245		4	69	15	4	4	1 2	27	17	46	4	0.105
Rochester (AAA) 276 75 293	32		81	14	6	9	39	39	27	51	5	,
22 Sano, Miguel R-R 6-4 262 5/11/93 San Pedro de Macoris, DR San Pedro de Macoris, DR MINNESOTA 236 116 437		7 1	103	22	1	25	5 66	66	54	178	1	1.095
Rochester (AAA) . 160 8 25		×	4	1	0	2		2	5	10	0	
19 Vargas, Kennys S-R 6-5 289 8/1/90 Canovanas, PR Morovis, PR MINNESOTA 230 47 152		7	35	11	0	10) 20	20	24	57	0	1.064
Rochester (AAA) 233 96 330) 41	1	77	16	1	15	5 58	8	66	89	1	
1 Vielma, Engelb S-R 5-11 155 6/22/94 Maracaibo, VZ Maracaibo, VZ Chattanooga (AA) .271 90 314	47	7	85	7	4	0) 2:	21	34	62	10	0.000
Ft. Myers (A)	5	5	5	0	0	0) (0	5	8	2	
NO. OUTFIELDERS (7): B-T HT. WT. BORN BIRTHPLACE RESIDENCE 2016 CLUB AVG G AB		R	Н	2B	3B	HR			BB	SO	SB	MLS
25 Buxton, Byron R-R 6-2 189 12/18/93 Baxley, GA Baxley, GA MINNESOTA 225 92 298			67	19	6	10				118	10	1.064
Rochester (AAA) 305 49 190			58	11	3	11			14	58	7	
66 Granite, Zack L-L 6-1 175 9/17/92 Staten Island, NY Staten Island, NY Chattanooga (AA) . 295 127 526			155	18	8	4	·		42	43	56	,
36 Grossman, Robbie S-L 6-0 215 9/16/89 San Diego, CA Houston, TX MINNESOTA 280 99 332	49	9	93	19	1	11		37	55	96	2	2.060
Rochester (AAA) 250 1 4		1	1	0	0	0		1	0	1	1	
Columbus (AAA) 256 34 117			30	5	0	6	13		21	25	3	
26 Kepler, Max L-L 6-4 207 2/10/93 Berlin, Germany San Francisco, CA MINNESOTA 235 113 396			93	20	2	17			42	93	6	0.152
Rochester (AAA) 282 30 110			31	4	6	1	1. 19		16	14	1	
73 Palka, Daniel L-L 6-2 220 10/28/91 Greenville, SC Lynman, SC Rochester (AAA) 232 54 203			47	12	0	13			18	86	2	0.000
Chattanooga (AA)			81	12	4	21				100	7	
20 Rosario, Eddie L-R 6-1 180 9/28/91 Guayama, PR Guayama, PR MINNESOTA .269 92 335			90	17	2	10			12	91	5	1.120
Rochester (AAA) 319 41 160			51	14	0	. 7	7 2		7	25	5	
39 Santana, Danny S-R 5-11 185 11/7/90 Monte Plata, DR Monte Plata, DR MINNESOTA 240 75 233			56	10	2	2			12	55	12	2.111
Rochester (AAA) 364 3 11			4	0	0	0) (0	0	2	1	
Ft. Myers (A) 200 3 10) 2	2	2	0	0	1	l	1	0	2	1	

NON-ROSTER PLAYERS (22)

					HON-HOSTER I EAT	LNO (ZZ)	
NO. PITCHERS (9):	B-T HT.	WT.	BORN	BIRTHPLACE	RESIDENCE	2016 CLUB	W L ERA G GS SV IP H R ER BB SO MLS
47 Breslow, Craig	L-L 6-0	190	8/8/80	New Haven, CT	Trumbull, CT	MIAMI	0 2 4.50 15 0 0 14.0 21 9 7 4 7 8.129
						New Orleans (AAA)	1 3 6.46 14 0 2 23.2 34 18 17 11 29
						Round Rock (AAA)	0 0 13.50 3 0 0 2.0 5 3 3 2 0
81 Fernandez, Raul	R-R 6-2	180	6/22/90	Boca Chica, DR	Boca Chica, DR	Chattanooga (AA)	3 2 3.55 26 0 6 38.0 35 15 15 15 29 0.000
Research and the contract						Ft. Myers (A)	1 1 2.33 17 0 0 27.0 24 8 7 8 18
67 Gonsalves, Stephen	L-L 6-5	213	7/8/94	San Diego, CA	San Marcos, CA	Chattanooga (AA)	8 1 1.82 13 13 0 74.1 43 17 15 37 89 0.000
restalle Understebrille						Ft. Myers (A)	5 4 2.33 11 11 0 65.2 43 19 17 20 66
79 Reed, Jake	R-R 6-2	190	9/29/92	Tucson, AZ	La Mesa, CA	Rochester (AAA)	1 1 1.69 9 0 0 10.2 8 2 2 2 8 0.000
						Chattanooga (AA)	3 3 3.90 41 0 3 60.0 51 29 26 22 64
80 Rucinski, Drew	R-R 6-2	190	12/30/88	Neenah, WI	Columbus, OH	Iowa (AAA)	7 15 5.92 28 28 0 155.0 187 108 102 43 116 0.034
84 Slegers, Aaron	R-R 6-10	245	9/4/92	Long Beach, CA	Scottsdale, AZ	Chattanooga (AA)	10 7 3.41 25 25 0 145.1 137 61 55 46 104 0.000
23 Tepesch, Nick	R-R 6-4	240	10/12/88	Kansas City, MO	Blue Springs, MO	LOS ANGELES-NL	0 1 11.25 1 1 0 4.0 7 5 5 0 3 2.140
Managipan taxasa						Oklahoma City (AAA)	3 0 2.00 3 3 0 18.0 17 5 4 3 17
Green Karling Course						Nashville (AAA)	1 1 5.51 3 3 0 16.1 18 11 10 7 6
						Round Rock (AAA)	4 2 4.11 11 11 0 65.2 75 33 30 11 31
		,-1200				Omaha (AAA)	0 1 3.94 5 2 0 16.0 11 7 7 7 8
32 Vogelsong, Ryan	R-R 6-4	215	7/22/77	Charlotte, NC	Downingtown, PA	PITTSBURGH	3 7 4.81 24 14 0 82.1 80 51 44 40 61 10.020
		- 500				Indianapolis (AAA)	0 2 3.27 2 2 0 11.0 9 4 4 1 4
						Altoona (AA)	1 0 2.45 2 2 0 11.0 8 3 3 2 4
51 Wimmers, Alex	L-R 6-2	218	11/1/88	Cincinnati, OH	Cincinnati, OH	MINNESOTA	1 3 4.15 16 0 0 17.1 14 8 8 11 14 0.038
						Rochester (AAA)	2 1 3.62 39 0 11 49.2 42 22 20 24 50
						Chattanooga (AA)	0 1 6.43 6 0 0 7.0 10 5 5 1 6
in the second second second							
NO. CATCHERS (3):	B-T HT.	WT.	BORN	BIRTHPLACE	RESIDENCE	2016 CLUB	AVG G AB R H 2B 3B HR RBI BB SO SB MLS
38 Gimenez, Chris	R-R 6-2	230	12/27/82	Gilroy, CA	Reno, NV	CLEVELAND	.216 67 139 17 30 4 0 4 11 10 41 0 4.163
						Frisco (AA)	.240 7 25 3 6 0 0 1 4 3 8 0
70 Rodriguez, Eddy	R-R 6-0	205	12/1/85	Villa Clara, Cuba	Malabar, FL	Scranton/Wilkes-Barre (AAA)	.214 44 140 11 30 7 0 3 13 8 60 0 0.009
78 Rohlfing, Dan	R-R 6-0	205	2/12/89	St. Louis, MO	St. Louis, MO	Reno (AAA)	.289 43 135 22 39 10 0 5 18 9 39 0 0.000
						Mobile (AA)	.158 10 19 1 3 0 0 0 2 1 5 0
NO. INFIELDERS (8):	B-T HT.	WT.	BORN	BIRTHPLACE	RESIDENCE	2016 CLUB	AVG G AB R H 2B 3B HR RBI BB SO SB MLS
30 Field, Tommy	R-R 5-10	185	2/22/87	Austn, TX	Hewitt, TX	Rochester (AAA)	.235 82 281 33 66 13 2 11 42 26 59 1 0.094
						Toledo (AAA)	.162 15 37 5 6 1 0 0 2 5 12 1
68 Gonzalez, Bengie	S-R 5-11	160	1/16/90	Caguas, PR	Caguas, PR	Jackson (AA)	.271 129 502 78 136 33 5 5 59 57 83 19 0.000
71 Goodrum, Niko	S-R 6-3	198	2/28/92	Atlanta, GA	Jonesboro, GA	Chattanooga (AA)	.275 49 182 25 50 10 2 6 28 22 52 8 0.000
						Ft. Myers (A)	.280 6 25 3 7 4 0 1 5 1 7 1
83 Gordon, Nick	L-R 6-0	160	10/24/95	Avon Park, FL	Winter Garden, FL	Ft. Myers (A)	.291 116 461 56 134 23 6 3 52 23 87 19 0.000
37 Hague, Matt	R-R 6-3	225	8/20/85	Bellevue, WA	Kent, WA	Hanshin (Japan)	231 31 104 13 24 6 0 2 11 16 21 1 0.093
50 Paulsen, Ben	L-R 6-4	210	10/27/87	Plymouth, WI	Tempe, AZ	COLORADO	.217 39 92 8 20 5 0 1 11 5 27 0 1.066
						Albuquerque (AAA)	.278
52 Park, Byung Ho	R-R 6-1	220	7/10/86	Seoul, South Korea	Seoul, South Korea	MINNESOTA	.191 62 215 28 41 9 1 12 24 21 80 1 0.090
						Rochester (AAA)	.224 31 116 18 26 5 0 10 19 6 32 0
72 Reginatto, Leonardo	R-R 6-2	180	4/10/90	Curitiba, Brazil	Curitiba, Brazil	Rochester (AAA)	.241 23 79 2 19 3 0 0 9 3 19 0 0.000
Element in the last ten						Chattanooga (AA)	.270 109 404 44 109 17 2 2 37 31 66 9
,				DIDTUDIAGE	RESIDENCE	2016 CLUB	AVG G AB R H 2B 3B HR RBI BB SO SB MLS
NO. OUTFIELDERS (2):	B-T HT.	WT.	BORN	BIRTHPLACE	MEGIDENOL		
NO. OUTFIELDERS (2): 24 Shuck, J.B.	B-T HT. L-L 5-11	WT. 195	BORN 6/18/87	Westerville, OH	Galion, OH	CHICAGO-AL	.205 80 224 27 46 5 2 4 14 12 21 3 3.080
						CHICAGO-AL Charlotte (AAA)	205 80 224 27 46 5 2 4 14 12 21 3 3.080 299 37 154 20 46 9 2 2 17 11 13 4
24 Shuck, J.B.	L-L 5-11	195	6/18/87	Westerville, OH	Galion, OH	Charlotte (AAA)	.299 37 154 20 46 9 2 2 17 11 13 4
24 Shuck, J.B.	L-L 5-11	195	6/18/87	Westerville, OH	Galion, OH	Charlotte (AAA) ATLANTA	299 37 154 20 46 9 2 2 17 11 13 4 237 20 38 6 9 0 0 1 3 4 20 4 7.005 300 19 20 6 6 0 0 2 3 4 7 4 136 20 22 1 3 0 0 0 1 4 11 1
24 Shuck, J.B.	L-L 5-11	195	6/18/87	Westerville, OH	Galion, OH	Charlotte (AAA) ATLANTA TEXAS	299 37 154 20 46 9 2 2 17 11 13 4 237 20 38 6 9 0 0 1 3 4 20 4 7.005 300 19 20 6 6 0 0 2 3 4 7 4
24 Shuck, J.B.	L-L 5-11	195	6/18/87	Westerville, OH	Galion, OH	Charlotte (AAA) Atlanta Texas Baltimore	299 37 154 20 46 9 2 2 17 11 13 4 237 20 38 6 9 0 0 1 3 4 20 4 7.005 300 19 20 6 6 0 0 2 3 4 7 4 136 20 22 1 3 0 0 0 1 4 11 1

Here's to another unforgettable summer with our hometown team and the very best fans in baseball. Target, proud partner of the Minnesota Twins.



MINNESOTA TWINS 2017 SCHEDULE / TWINSBASEBALL.COM / 612 33-TWINS



All games on Go 96.3 and Treasure Island Baseball Network. All times Central. Schedule subject to change.